

The Aquatic Macrophyte Flora of the Pandeiros River Wildlife Sanctuary, Minas Gerais, Brazil

Marco Otávio Dias Pivari^{1*}, Pedro Lage Viana¹ and Felipe Sá Fortes Leite²

- 2 Universidade Federal de Minas Gerais, Departamento de Zoologia. Avenida Antônio Carlos 6621. CEP 31270-010. Belo Horizonte, MG, Brazil.
- * Corresponding author. E-mail: marcopivari@yahoo.com.br

ABSTRACT: The São Francisco River forms one of the main Brazilian hydrographic basins of ca. 645,000 km2. The Pandeiros River is a tributary situated on the left margin of the São Francisco and is considered a strategic component for conservation of biodiversity of that hydrographic basin. An inventory of the aquatic macrophyte flora of the Pandeiros River Wildlife Sanctuary was carried out, using collections of botanical samples and examination of specimens at the BHCB Herbarium. Aquatic environments in the study area were classified as follows: the Pandeiros riverbed, floodplains, oxbow lakes, and swamps. A total of 101 species was inventoried, distributed in 37 families (1 charophytes, 1 liverworts, 3 ferns and 32 angiosperms) and 71 genera. The species were classified into seven life forms, with the amphibian and rafted plants the more representative. The area shows a high diversity in its aquatic macrophytes and has an important role in the conservation of biodiversity of the region.

INTRODUCTION

Aquatic environments correspond to approximately 11% of the continental area of tropical regions (Rebouças et al. 1999). Brazil, with its largest hydrographic network in the world, has a high degree of habitat diversification, representing ecosystems that make up its natural landscape (Bove et al. 2003). However, several aquatic environments have been drained or eliminated in the last decades as a result of the expansion of agricultural activities, industrial development, urbanization, establishment of hydroelectric power reservoirs, and by attempts to eliminate breeding sites of disease vectors (Esteves 1988). These factors have been responsible for the disappearance of numerous habitats and, therefore, the plant diversity associated with them, potentially influencing fundamental ecologic processes, such as the nutrient cycling and primary productivity of water bodies.

The São Francisco forms one of the main Brazilian hydrographic basins with ca. 645,000 km² (7,5% of the country's area), of great social, economic, cultural, and biological relevance (Kohler 2003). Severe anthropic pressure of the last decades, such as the elimination of riparian forests and the transposition of its waters (a project carried out by the National Integration Ministry of the Brazilian Government) have had a negative impact on its biota that can be readily observed at several of its stretches.

The São Francisco rises in Minas Gerais, where several of its medium to large tributaries are found, accounting for more than 70% of its water (Kohler 2003). Some of those are located in the northern part of the state, an ecotonal area between the two important Brazilian biogeographic domains, the Caatinga and the Cerrado. A mosaic of different phyto-physiognomies is found in the region (Lombardi *et al.* 2005), composed of savannas, deciduous forests (associated with limestone outcrops), riparian forests, and several aquatic macrophyte environments, associated with watercourses (Barbosa and Maillard 2010).

Even though the need for special attention to preserve the biodiversity in northern Minas Gerais is strongly felt, very few efforts focusing on documenting its floristic diversity have been made so far. The present study aims to contribute to the knowledge of its regional flora, and more specifically, to the study of aquatic macrophytes of the Pandeiros River Wildlife Sanctuary.

MATERIALS AND METHODS

Study site

The Pandeiros River is a tributary situated on the left margin of the São Francisco and is considered a strategic component in the conservation of biodiversity of that hydrographic basin, particularly with respect to its ichthyofauna (Sato and Godinho 2003). The Pandeiros encompasses the most expressive swamp (known locally as pântano) in the state, extending to up to 5,000 ha during the rainy season (Nunes et al. 2009) and highly favorable to the establishment of aquatic macrophytes. This unique ecosystem is regarded as a priority area for the biodiversity conservation of the Cerrado domain (Conservação Internacional 1999) in the state (Drummond et al. 2005) and has two conservation units: the Pandeiros River Wildlife Sanctuary (with full protection) and the Environmental Protection Area of the Panderios River (with sustainable use).

The Pandeiros River Wildlife Sanctuary is located in the municipality of Januária, Minas Gerais, and is delimited by the coordinates of 15°30' to 15°42' S and 44°35' to 44°46' W, occupying a total area of 6,102.75 ha (Figure 1). In accordance with Koppen's (1931) classification, the climate of the region is classified as Aw, moist tropical climate with a dry season during the winter. Temperatures

¹ Universidade Federal de Minas Gerais, Instituto de Ciências Biológicas, Laboratório de Sistemática Vegetal. Avenida Antônio Carlos 6621. CEP 31270-010. Belo Horizonte, MG, Brazil.

range from 16°C to 34°C (with the annual mean around 24°C), while precipitation varies from 850 to 950 mm, with occasional long dry periods (Ratter *et al.* 1978). The aquatic environments in the study area can be classified as: the Pandeiros riverbed (PAN), floodplains (FLP), oxbow lakes (OXL), and swamps (SWP). Table 1 summarizes some features of these environments.

Data collection

The inventory of aquatic macrophytes of the Pandeiros River Wildlife Sanctuary was carried out during the beginning of the rainy season (September 2007) and the dry season (June 2008) in the area. Transportation for the collection of samples in the environments cited in Table 1 was done by motorboat. Fertile material was prepared in accordance with the usual techniques for collecting aquatic macrophytes (Haynes 1984; Ceska *et al.* 1986) and the specimens were deposited at the BHCB herbarium (acronym follows Thiers 2012). Additional specimens from the study area previously deposited at the BHCB were also included in the compilation.

For species identification, pertinent literature was studied, including taxonomic treatments and guides, as well as comparison with the BHCB herbarium specimens previously determined by experts. Additionally, duplicates were sent to experts for confirmation and/or identification of some species. The classification of the angiosperm families follows APG III (2009); for ferns, Kramer and Green's (1990) classification is adopted; and for charophytes and liverworts, Raven *et al.* (1990) is followed. Nomenclatural terminology and author abbreviations are

TABLE 1. Aquatic environments of the Pandeiros River Wildlife Sanctuary and their principal features.

SITES	ACRONYM	FLOODABLE	WATERFLOW
Pandeiros riverbed	PAN	Perennial	Lotic
Floodplains	FLP	Seasonal	Intermediate
Oxbow lakes	OXL	Perennial	Lentic
Swamps	SWP	Perennial	Intermediate

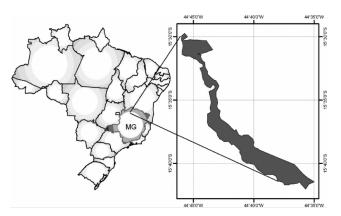


FIGURE 1. Location of the Pandeiros River Wildlife Sanctuary in Minas Gerais (MG), Brazil (extracted from Barbosa and Maillard 2010).

according to Brummit and Powell (1992). The life forms names were adopted in accordance with the classification proposed by Irgang *et al.* (1984), except for plants growing on organic soil (histosoil) of floating meadows, which are classified as rafted plants, as suggested by Pivari *et al.* (2011). Data for the type of habitat for each species were obtained from exsiccate labels.

RESULTS AND DISCUSSION

A total of 101 aquatic macrophyte species was inventoried (Figures 2-6). The species are distributed in 37 families: 1 charophytes (2 spp.), 1 liverworts (1 spp.), 3 ferns (7 spp.) and 32 angiosperms (91 spp.), and 71 genera. The most represented families were Cyperaceae (10 spp.), Poaceae (9 spp.), Asteraceae (7 spp.), Fabaceae, Plantaginaceae and Pontederiaceae (with 6 spp. each), Alismataceae, Onagraceae and Rubiaceae (with 5 spp. each). The more speciose genera were *Bacopa, Cyperus* and *Ludwigia* (with 5 spp., each), followed by *Borreria, Echinodorus* and *Polygonum* (with 3 spp. each).

The inventoried species were classified into seven life forms (Table 2), with the prevalence of the amphibians (42 spp.) and rafted plants (27 spp.). The amphibian species were mostly associated with floodplains and borders of oxbow lakes, where the soil is transitional from dry to flooded during the annual hydrological cycle. The species classified as rafted plants were recorded exclusively in oxbow lakes, environments that gather adequate conditions for the establishment of floating meadows (Duzer 2004) as a result of succession of aquatic plants (Pivari et al. 2008) that accumulate large amounts of floating mulch and culminating in the histosoil formation. Such substrate accounts for the occurrence of several aquatic macrophyte species (Pivari et al. 2008; Pivari et al. 2011). Other life forms sampled in the study were characterized as emerging (12 spp.), fixed submerged (7 spp.), free floating (6 spp.), fixed floating (5 spp.) and free submerged (2 spp., each), as in other Brazilian wetlands (Pott and Pott 2000; Pivari et al. 2011).

In the swamps of the Pandeiros River Wildlife Sanctuary were recorded 14 species distributed into all life forms (except rafted plants, since no floating meadows are found in that environment). Some species, such as Azolla filiculoides, Ceratophyllum demersum, Egeria najas, Ludwigia inclinata, and Nymphaea rudgeana, were observed exclusively in the swamps. Different life forms provide for higher heterogeneity of niches in the establishment and maintenance of aquatic fauna by creating refuges for spawning, nesting, and other specific conditions. The floodplains, on the other hand, accounted for 42% of the inventoried aquatic macrophyte species. Parts of these areas are significantly affected by cattle grazing, a common farming activity in the region. Therefore, some typical species of disturbed areas were also sampled, such as Eclipta prostrata, Fuirena umbellata and Ludwigia octovalvis (Lorenzi 2000).




FIGURE 2. Aquatic macrophyte species photographed at the Pandeiros River Wildlife Sanctuary: Liverworts and ferns. A. *Ricciocarpus natans* (Ricciaceae), B. *Ceratopteris pteridoides* (Pteridaceae), C. *Salvinia auriculata* (Salviniaceae), D. *Thelypteris interrupta* (Thelypteridaceae), E. *Salvinia oblongifolia* (Salviniaceae).




FIGURE 3. Aquatic macrophyte species photographed at the Pandeiros River Wildlife Sanctuary: Nymphaeales e Ceratophyllales. A. *Ceratophyllum demersum* (Ceratophyllaceae), B. *Cabomba furcata* (Cabombaceae), C-D. *Nymphaea rudgeana* (Nymphaeaceae), E-F. *Nymphaea lingulata* (Nymphaeaceae).



FIGURE 4. Aquatic macrophyte species photographed at the Pandeiros River Wildlife Sanctuary: Monocotyledons. A. *Helanthium bolivianum* (Alismataceae), B. *Sagittaria rhombifolia* (Alismataceae), C. *Echinodorus paniculatus* (Alismataceae), D. *Egeria najas* (Hydrocharitaceae), E. *Habenaria repens* (Orchidaceae), F. *Pontederia cordata* (Pontederiaceae), G. *Hydrothrix gardneri* (Pontederiaceae), H. *Eichhornia crassipes* (Pontederiaceae).



FIGURE 5. Aquatic macrophyte species photographed at the Pandeiros River Wildlife Sanctuary: Eudotyledons. A. *Gymnocoronis spilanthoides* (Asteraceae), B. *Erechtites hieraciifolius* (Asteraceae), C. *Pluchea sagittalis* (Asteraceae), D. *Ipomoea* sp. (Convolvulaceae), E. *Hydrolea spinosa* (Hydroleaceae), F. *Utricularia gibba* (Lentibulariaceae), G. *Utricularia foliosa* (Lentibulariaceae), H. *Scoparia dulcis* (Plantaginaceae).



FIGURE 6. Aquatic macrophyte species photographed at the Pandeiros River Wildlife Sanctuary: Eudotyledons. A. Ludwigia sedoides (Onograceae), B. Ludwigia leptocarpa (Onograceae), C. Ludwigia inclinata (Onograceae), D. Cuphea racemosa (Lythraceae), E. Bacopa monnierioides (Plantaginaceae), F. Nymphoides indica (Menyanthaceae), G. Cissus spinosa (Vitaceae).

TABLE 2. Aquatic macrophyte species of the Pandeiros River Wildlife Sanctuary in Minas Gerais, Brazil (* charophytes; ** liverworts; *** ferns). Life form: A- amphibian, Em- emerging, FF- fixed floating, FL- free floating, Rf- rafted plant, SF- fixed submerged and SL- free submerged. Voucher: (collector numbers) L- J.A. Lombardi, P- M.O.D. Pivari, S- A. Salino. Aquatic environments: PAN- Pandeiros riverbed; FLP- floodplains; OXL- oxbow lakes; SWA-swamp.

TAXON	LIFE FORM	VOUCHER	PAN	FLP	OXL	SWP
Acanthaceae						
<i>Hygrophila</i> cf. <i>costata</i> Nees	Em	P 1030		х		
Ruellia geminiflora Kunth	А	L 4810			Х	
Alismataceae						
Echinodorus paniculatus Micheli	А	P 558		Х	Х	
Echinodorus subalatus (Mart. ex Schult.f.) Griseb.	А	P 1015		х		
Echinodorus grisebachii Small	А	P 1027		х		
Helanthium bolivianum (Rusby) Lehtonen and Myllys	Em	P 1025		х		
Sagittaria rhombifolia Cham.	А	P 557			Х	
Amaranthaceae						
<i>Pfaffia tuberosa</i> (Spreng.) Hicken	А	P 604		х		
Araceae						
Pistia stratiotes L.	FL	L 4801			х	
Araliaceae						
Hydrocotyle bonariensis Lam.	А	P 596		х		
Asteraceae						
Baccharis genistelloides (Lam.) Pers.	А	P 1039		х		
Conocliniopsis prasiifolia (DC.) R.M.King and H.Rob.	Rf	P 597		А	х	
Eclipta prostrata (L.) L.	A	P 575		х	x	
Eripta prostrata (E.) E. Erechtites hieraciifolius (L.) Raf. ex DC.	Rf	P 568		А	x	
<i>Gymnocoronis spilanthoides</i> (D.Don ex Hook. and Arn.) DC.	Rf	P 583				
Pluchea sagittalis Less.	Rf	P 593			X	
	Rf	P 609			X	
Vernonanthura phosphorica (Vell.) H.Rob.	KI	P 009			Х	
Cabombaceae	CE.	D 1010				
Cabomba furcata Schult. and Schult.f.	SF	P 1019			Х	
Ceratophyllaceae		D 550				
Ceratophyllum demersum L.	SL	P 578				Х
Characeae *	25	D 4 0 0 4				
Chara sp. 1	SF	P 1024	Х			
Chara sp. 2	SF	P 1021	Х			
Commelinaceae						
Commelina cf. schomburgkiana Klotzsch	Rf	P 579			Х	
Commelina sp.	А	P 594		Х		
Convolvulaceae						
Aniseia martinicensis (Jacq.) Choisy	Rf	P 586			Х	
Ipomoea sp.	Rf	P 553			Х	
Cyperaceae						
Cyperus giganteus Vahl	Em	P 1053	Х			
Cyperus haspan L.	А	P 562		х	Х	
Cyperus odoratus L.	А	P 1034		х	Х	
Cyperus surinamensis Rottb.	Rf	P 556			х	
<i>Cyperus</i> sp.	А	P 1048		х		
Eleocharis geniculata (L.) Roem. and Schult.	Em	P 1045		х	х	
Eleocharis plicarhachis (Griseb.) Svenson	Rf	P 610			х	
Fuirena umbellata Rottb.	А	P 1031		х		
<i>Kyllinga pumila</i> Michx.	А	P 1026		х		
Oxycaryum cubense (Poepp. and Kunth) Palla	Rf	P 567			х	
Fabaceae						
Aeschynomene sensitiva Sw.	Rf	P 572			х	
Dioclea virgata (Rich.) Amshoff	A	P 1057		х		
Erythrina speciosa Andrews	Em	P 1037	х	-		
Senna splendida (Vogel) H.S.Irwin and Barneby	Em	P 1042	X			
Vigna cf. lasiocarpa (Benth.) Verdc.	A	P 595	Δ	х		
Vigna sp.	A	P 595 P 617		А	v	
	л	1 01/			Х	
Hydrocharitaceae						

TABLE 2. CONTINUED.

TAXON	LIFE FORM	VOUCHER	PAN	FLP	OXL	SWP
Hydroleaceae						
Hydrolea spinosa L.	А	P 559			Х	
Lamiaceae						
Hyptis pectinata (L.) Poit.	Rf	P 592			Х	
Indeterminate	А	P 1051		х		
Lentibulariaceae						
Utricularia foliosa L.	SL	P 573			х	
Utricularia gibba L.	Rf	P 566			х	
Lythraceae						
Cuphea melvilla Lindl.	Rf	P 1032			Х	
Cuphea racemosa (L.f.) Spreng.	Rf	P 582			х	
Melastomataceae						
Rhynchanthera sp.	Rf	P 570			х	
Menyanthaceae						
Nymphoides indica (L.) Kuntze	А	L 4800		х		
Nymphaeaceae						
Nymphaea lingulata Wiersema	FF	L 4812			х	
Nymphaea rudgeana G.Mey.	FF	P 1012			-	х
Ochnaceae						
Sauvagesia erecta L.	А	P 1033		х		
Onagraceae		1 1000		A		
Ludwigia inclinata (L.f.) M.Gómez	SF	P 1010				х
Ludwigia leptocarpa (Nutt.) H.Hara	A	P 554		х	х	Λ
Ludwigia octovalvis (Jacq.) P.H.Raven	A	P 607			А	
Ludwigia sedoides (Humb. and Bonpl.) H.Hara	FF	Only photographed		Х	v	
	Rf	P 587			X	
Ludwigia cf. tomentosa (Cambess.) H. Hara Orchidaceae	KI	P 307			Х	
	DC	D 552				
Habenaria repens Nutt.	Rf	P 552			Х	
Orobanchaceae	DC	D (00				
Melasma melampyroides (Rich.) Pennell ex Britton and P.Wilson	Rf	P 600			Х	
Plantaginaceae	_					
Bacopa monnierioides (Cham.) B.L.Rob.	Em	P 1029			Х	
Bacopa salzmannii (Benth.) Edwall	А	L 4803		Х		
Bacopa serpylloides (Cham. and Schltdl.) Angely	А	P 608		Х		
Bacopa stricta (Schrad.) Wettst. ex Edwall	А	P 1050		Х		
Bacopa sp.	Rf	P 564			Х	
Scoparia dulcis L.	Rf	P 581			Х	
Poaceae						
Arundinella hispida (Willd.) Kuntze	А	P 1046		Х		
Axonopus fissifolius (Raddi) Kuhlm.	А	P 1047		х		
Hymenachne pernambucensis (Spreng.) Zuloaga	А	P 1041		х		
Imperata tenuis Hack.	А	L 4808		х		
Leersia hexandra Sw.	Em	P 1013				Х
Panicum mertensii Roth	А	P 1040		х		
Paspalum repens P.J.Bergius	FF	L 4799			х	
Steinchisma laxa (Sw.) Zuloaga	А	P 1044		х		
Urochloa sp.	Rf	P 611			х	
Polygonaceae						
Polygonum acuminatum Kunth	А	P 603				х
Polygonum meisnerianum Cham. and Schltdl.	А	P 560			х	
Polygonum persicaria L.	Em	P 1012		х		
Pontederiaceae						
Eichhornia azurea (Sw.) Kunth	FF	P 576	x		х	х
Eichhornia crassipes (Mart.) Solms	FL	P 577				X
Heteranthera seubertiana Solms	Em	L 4813		х		**
Heteranthera zosterifolia Mart.	Em	P 1022				
Heteranthera zosterijona Mart. Hydrothrix gardneri Hook.f.	SF			X		
		L 4819		Х		
Pontederia cordata L.	Rf	P 569			Х	

TABLE 2. CONTINUED.

TAXON	LIFE FORM	VOUCHER	PAN	FLP	OXL	SWP
Potamogetonaceae						
Potamogeton polygonus Cham.	SF	P 1020				х
Pteridaceae ***						
Ceratopteris pteridoides (Hook.) Hieron.	Em	P 588			х	х
Pityrogramma calomelanos (L.) Link	Rf	P 591			х	
Pityrogramma trifoliata (L.) R.M.Tryon	А	P 1056		х		
Ricciaceae **						
Ricciocarpus natans (L.) Corda	FL	P 589			х	х
Rubiaceae						
Borreria capitata (Ruiz and Pav.) DC.	А	P 1049		х		
Borreria scabiosoides Cham. and Schltdl.	Rf	P 585			х	
Borreria spinosa (L.) Cham. and Schltdl.	А	P 555		х		
Diodella cf. sarmentosa (Sw.) Bacigalupo and Cabral ex Borhidi	Rf	P 563			х	
Galianthe brasiliensis (Spreng.) E.L.Cabral and Bacigalupo	А	P 606		х		
Salviniaceae ***						
Azolla filiculoides Lam.	FL	S 8013				х
Salvinia auriculata Aubl.	FL	P 590			х	х
Salvinia oblongifolia Mart.	FL	P 584			х	х
Thelypteridaceae ***						
Thelypteris interrupta (Willd.) Iwats.	А	P 1058		х		
Verbenaceae						
Lantana cf. hypoleuca Briq.	А	P 601		х		
Vitaceae						
Cissus spinosa Cambess.	А	P 605	х			

ACKNOWLEDGMENTS: We are thankful for Chico de Souza and Pedro de Juca for logistical support in the fieldwork expeditions. Aristônio Magalhães Teles, Julio Antonio Lombardi, Alexandre Salino, Cecília Gontijo Leal, Leonardo Esteves Lopes and Gabriel Pescador were helpful during the collection of botanical samples. Alex Popovkin for help with the english version and Alexandre Salino and Suzana Neves Moreira for manuscript reviews. We also thank IEF-MG (Minas Gerais State Forestry Institute) for providing the collection permit for the Pandeiros River Wildlife Sanctuary and the curator of BHCB Herbarium for making the specimens available for study.

LITERATURE CITED

- APG III Angiosperm Phylogeny Group. 2009. An update of the Angiosperm Phylogeny Group classification for the orders and families of flowering plants. *Botanical Journal of the Linnean Society* 161: 105-121.
- Barbosa, I.S. and P. Maillard. 2010. Mapping a wetland complex in the Brazilian savannah using an Ikonos image: assessing the potential of a new region-based classifier. *Canadian Journal of Remote Sensing* 36(2): 231-242.
- Bove, C.P., A.S.B. Gil, C.B. Moreira, C.B. and R.F.B. Anjos. 2003. Hidrófitas fanerogâmicas de ecossistemas aquáticos temporários da planície costeira do estado do Rio de Janeiro, Brasil. Acta Botanica Brasilica 17(1): 119-135.
- Brummitt, R.K. and C.E. Powell. 1992. *Authors of plant names*. Kew: Royal Botanic Garden. 732 p.
- Ceska, A. 1986. More on the techniques for collecting aquatic and marsh plants. *Annals of the Missouri Botanical Garden* 73: 825-827.
- Conservação Internacional. 1999. *Ações prioritárias para a biodiversidade do cerrado e pantanal.* Brasília. 26 p.
- Drummond, G.M., C.S. Martins, A.B.M. Machado, F.A. Sebaio and Y. Antonini. 2005. Biodiversidade em Minas Gerais: um atlas para sua conservação. Belo Horizonte: Fundação Biodiversitas. 222 p.
- Duzer, C.V. 2004. Floating islands A global bibliography: with an edition and translation of G.C. Munz's Exercitatio academica de insulis natantibus (1711). California: Cantor Press. 404 p.
- Esteves, F.A. 1988. Fundamentos de Limnologia. Rio de Janeiro: Interciência. 602 p.
- Haynes, R.R. 1984. Techniques for collecting aquatic and marsh plants. Annals of the Missouri Botanical Garden 71: 229-231.
- Irgang, B.E., G. Pedralli and J.I. Waechter. 1984. Macrófitos aquáticos da Estação Ecológica do Taim, Rio Grande do sul, Brasil. *Roessleria* 6: 395-404.

Kohler, H.C. 2003. Aspectos geoecológicos da bacia hidrográfica do São

Francisco (primeira aproximação na escala 1:1000000); p. 25-35 *In* H.P. Godinho and A.L. Godinho (ed.). *Águas, peixes e pescadores do São Francisco das Minas Gerais.* Belo Horizonte: Editora PUC Minas.

- Köppen, W. 1931. Climatologia. Buenos Aires: Fondo de Cultura Económica. 390 p.
- Kramer K.U. and Green P.S. 1990. The families and genera of vascular plants. Pteridophytes and Gymnosperms. New York: Springer Verlag. 404 p.
- Lombardi, J.A., A. Salino and L.G. Temponi. 2005. Diversidade florística de plantas vasculares no município de Januária, Minas Gerais, Brasil. Belo Horizonte. *Lundiana*: 6(1): 3-20.
- Lorenzi, H. 2000. Plantas daninhas do Brasil: terrestres, aquáticas, parasitas e tóxicas. Nova Odessa: Instituto Plantarum. 640 p.
- Nunes, Y.R.F., I.F.P. Azevedo, W.V. Neves, M.D.M. Veloso, R.A.S. Souza and G.W. Fernandes. 2009. Pandeiros: o Pantanal Mineiro. *MG Biota* 2: 4-17.
- Pivari, M.O.D., V.B. Oliveira, F.M. Costa, R.M. Ferreira and A. Salino. 2011. Macrófitas aquáticas do sistema lacustre do Vale do Rio Doce, Minas Gerais, Brasil. *Rodriguésia* 62(4): 759-770.
- Pivari, M.O.D., V.J. Pott and A. Pott. 2008. Macrófitas aquáticas de ilhas flutuantes (baceiros) nas sub-regiões do Abobral e Miranda, Pantanal, MS, Brasil. Acta Botanica Brasilica 22(2): 559-567.
- Pott, V.J. and A. Pott. 2000. *Plantas aquáticas do Pantanal*. Corumbá: Embrapa. 353 p.
- Ratter, J.A., G.P. Askew, R.F. Montgomery and D.R. Gifford. 1978. Observations on forests of some mesotrophic soils in Central Brazil. *Revista Brasileira de Botânica* 1: 47-58.
- Raven, H.P., R.F. Evert and S.E. Eichhorn. 1996. *Biologia Vegetal*. Rio de Janeiro: Guanabara Koogan. 906 p.
- Rebouças, A.C., B. Braga and J.G. Tundisi. 1999. Águas doces no Brasil capital ecológico, uso e conservação. São Paulo: Escrituras Editora. 717 p.
- Sato, Y. and H.P. Godinho. 2003. Migratory fishes of the São Francisco River; p. 199-232 In J. Carolsfeld, B. Harvey, C. Ross and E.A. Baer (ed.). Migratory fishes of South America: biology, fisheries and conservation status. Victoria: World Fisheries Trust/IDRC/World Bank.
- Thiers, B. 2012. Index Herbariorum: A global directory of public herbaria and associated staff. Eletronic Database accessible at http:// sweetgum.nybg.org/ih/. Captured on 11 October 2012.

RECEIVED: November 2012

ACCEPTED: February 2013

PUBLISHED ONLINE: April 2013

EDITORIAL RESPONSIBILITY: Frederico Augusto Guilherme