



* Bromelcairns



Bimonthly Newsletter of Cairns Bromeliad Society Inc. 2017 # 5

P.O. Box 28 Cairns Queensland 4870 Australia

President	Brendan Leishman	0740578604
V-President		
Secretary	Dave Weston	0740578604
Treasurer	Kelly Knight	0418768167
Librarian	Steven French	0740322283
Editor	Lynn Hudson	0740533913
Editor Assist.		
Concierge	Nalda Wilson	0740544825
Pop. Vote Steward Marguerite Sexton		0740531645
Show Assistant S	steward	
OIC Raffles	Karen Stevens	0740361086
OIC Pots	Frances Boyd	0740552550



Honorary Life Member - Grace Goode O.A.M. **Honorary Life Member - Kay Edington** Life Member - Lynn Hudson Life Member - Robert (Bob) Hudson

Aims of the Society

Membership Fee: \$15 Single, \$25 Family, Country Member \$25. \$7.50 junior (if not in family membership)

Meetings start at 1.pm sharp first Saturday of the month.

Please bring a cup and a chair.

Library: All books & magazines borrowed are to be returned in good order to the following meeting. If not on wait list, they may be rebooked.

Plant Display/Sales: To participate, a member must be financial and circumstances permitting, have attended at least three meetings in the past six months.

Where the society is charged a stall fee - 20% of sales are deducted for club funds. No charge venue & meetings - 10% of sales is deducted.

All plants to be clean, free of disease, named and price tagged.

Show Plants: Must be the property of and in the custody of the entrant for the past three months. For Society Shows the entrant must be financial and have attended at least three meetings during the past six months.

Pens, Plant Tags & Pots: available at each meeting.

If reprinting article, wholly or in part, please acknowledge Author & Newsletter. Any article &/or Bromelcairns will be Emailed on request to lynnie@ledanet.com.au

Previous issues are on my website www.bromeliadsdownunder.wordpress.com

Club Activities & Around the Members

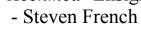
SEPTEMBER: Aechmea time and Springtime gave us some lovelies to behold. There were just 4 entries in the Aechmea Show but other well grown plants on show.

MINI SHOW – Aechmea beauties aren't they?

1st Aechmea 'Ensign'

2nd Aechmea 'Samurai' Dave Weston

3rd. Aechmea zebrina – Brendan Leishman










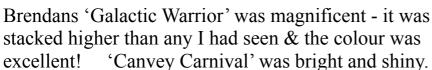
POPULAR VOTE NOVICE - Tillandsia

1st. Tillandsia ionantha scaposa – Robyn Forrester >>>> **OPEN - Bromeliad**

1st. xSincoregelia 'Galactic Warrior' - Brendan Leishman 2nd. Aechmea chantinii 'Black' SB Clone – Lynn Hudson 3rd. Neoregelia 'Canvey Carnival' – Steven French









3. Cryptanthus

1st 'Menescal' Brendan Leishman

2nd 'Thriller' Dave Weston

3rd. 'Imposter Red' Bernice Mark








Tillandsia

1st. Tillandsia juncifolia—Paul Venturi - With 6 flowering spikes it was a beauty !!.

2 nd Tillandsia straminea – Bob Hudson - My favourite colour

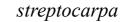
3rd. Tillandsia streptophylla Belize - Dave Weston - Better next month, page 7



4. Some more of the beautiful tillandsias on show

T. gardneri Hybrid

bulbosa x psuedobaileyi









streptophylla red form

lorentziana

'Goomong'







Aechmeas grow very well in this area, both the soft and hard leafed forms. Spring weather has given us some really beautiful bloomings. *Aechmeas bracteata, contracta, castelnavii, paniculigera,* all the *weilbachiis, orlandianas & nudicaulis, melononii, mexicana, recurvata, servitensis, warassii, chantinii* and their hybrids, 'Mild Chilli', 'Cannibal', 'Potts' and many intergeneric with aechmea - x*Androlaechmea* 'Dean'.

In habitat most grow in or on trees. This is why some offsets proceed out of the pot, down and around just like they are on a tree, looking for the best place for food and

light.

Club Activities & Around the Members 🚪

OCTOBER: MINI SHOW – Billbergia

1st Billbergia 'Praise Be' x 'Hallelujah' - Dave Weston


2nd Billbergia 'Super Grace' – Steven French

3rd. Billbergia 'Yasi 97' – Kelly Knight









Billbergia 'Darth Vader' Billbergia 'Brudda Iz'



89

Billbergia 'Hallelujah' needed the flowered one removed.



Billbergia brasiliensis > Grown from seed by Paul, good shape & colour but needs maturity for showing


< 'Brudda Iz' came from Greg & Narelle. It is already huge and has interesting colour. Not in competition as grower is judge.



JUNIOR - Nil entries **OPEN** - Bromeliad

NOVICE - Nil entries

1st.xGoudvriesea (Goudaea ospinae v. gruberi x Vr poelmanii) Red Clone - Lynn Hudson 2nd. *Orthophytum burle-marxii* – Dave Weston [Article page 8] 3rd. Neoregelia 'Hellacious'- Brendan Leishman



How beautiful is this Orthophytum burle-marxii?? There were many green eyes Well done Dave and thank you for showing us.

Bren's neo did not photograph as good as it is - shiny, desirable & excellent markings.

Cryptanthus



Cairns. Thank You Bernice, it is great to share such beauty. Most members had not seen this colouring.

Tillandsia 7

1st. Tillandsia tectorum 'Fuzzball' – Bob Hudson

- 2nd. *Tillandsia flexuosa* Bahamas Bob Hudson
- 3rd. *Tillandsia streptophylla* 'Belize' Dave Weston





Everyone loves *tectorum*, a pink inflorescence is a bonus!

It was amazing how much colour Dave's *streptophylla* had gained in one month. it was beautiful, see page 3.

Bren showed 'Love Knot', it was pink and beautiful and we look forward to seeing it in flower.

Nalda showed *capitata* red - it was so red we nearly called the Fire Brigade.













Info received by email: The *Neoregelia* 'Bottoms Up' grex mates issue has been resolved with the unreleased stable marginated plants imported into Australia by M&M Cameron as *Neoregelia* 'Bottoms Up' are now registered as *Neoregelia* 'Heads Up'.

As M&M's plants have not been released to collectors this seemed the safest and fairest solution with the least ongoing effect to those who have previously purchased plants as *Neoregelia* 'Bottoms Up' from other sellers.

However we can now retain the name *Neoregelia* 'Bottoms Up' for the unstable marginated cultivar purchased as such from those other sellers with the addition of *Neoregelia* 'Bottoms Up Striated' to cover those striated vegetative sports from the marginated *Neoregelia* 'Bottoms Up'.

Goudaea ospinae var. gruberi x Vriesea poelmanni (Red Clone)
I thought I had a Ross Draper hybrid of xZizkagoudaea 'Babylon'
in spike. Ross had used Vr. tuerckheimii & 'Tiger Tim' and it was listed amid the reclassification I proudly took it to the meeting with the Ziz tag.

Yes everyone loved it as the paddles were almost glowing and the leaves had brown markings and splashes. Dave said he was surprised as *Vr. tuerckheimii* had really long thin compound spikes and none of that parent was dominating.





Then I decided it was beautiful enough to put on Facebook and it received many 'likes'. Michelle Cameron saw it and told me it was probably 'Supernatural' not 'Babylon' and included a photo of their 'Babylon' spike - on right - just like Dave had said! Michelle was curious about the provenance of my plant [so was I] as she said it was very rare. Luckily for me George Stamatis arrived home from work and saw the discussion. To the rescue he told me it was from him and he had acquired a few different clones from this grex under formula.

So I have *Goudaea ospinae* var. gruberi x *Vriesea poelmanni* (Red Clone) and I love it. George said there were 5 clones and I have the red clone. Here are pics George sent me of the red-orange and orange clones. The fourth one had yellow bracts with a red edge and the other is not as vigorous and had yellow striations in the leaves.

Thank You George, you only give me really good stuff.









Goudaea ospinae var gruberi

Goudaea ospinae and the cultivars of it are some of my very favourite plants, it was a vriesea. It has thin spineless leaves and it tends to grow in clumps. The first pic is at the Show, it had 6 plant heads. After the Show I lopped off four heads.

The offsets form in the leaf axils and eventually they form a clump as in the last picture - this was one of the heads I lopped off. When the dead leaves are removed a stolon is left attaching the offset to the mother plant, hence the 'clump' in the first pic. The centre pic shows two offset stolons separating from a stolon attached to the centre stolon. Each head will also continue growing this way.

Obviously at some stage you will decide to restart one of these heads. Cut the stolon from the mother plant, trim to about 30cm of stalk and place the stalk into mix, to just above where the first offset has started. Add some fertiliser and you will have a beauty in no time.

At our last meeting Bernice brought one in for us to show her how to remove the offset. I was horrified as I am single minded about this plant. I did tell her how, but did not desecrate the plant. One day she will thank me!

Oh, you still want to know how to remove one? OK - Remove the leaves from the base of the offset, then hold the offset and tear it downwards from the mother plant to get some root system, pot it, fertilise it, name tag it and watch. It will repeat the act.//

My xAndrolaechmea 'Dean' flowered! What a beauty





News from our new Facebook friend - Eli Hadish of Israel.

"Thank you for your kind offer. My collection is very small and is based only on plants grown commercially from tissue culture, I will be glad to try and grow from seed any plant. I do prefer plants with patterned or coloured leaves." So Bob dried three lots of seed, I put the packets inside a 'Bromeliad Cultivation Notes' booklet and posted. Eli wrote to say he had received them & "I am highly impressed by the leaflet, it is includes very valuable information" - my book. One week later he wrote: "The seeds you have sent me have germinated!

All three! I am so excited!" & included pics.



^^ These are *Aechmea brevicollis, Aechmea orlandiana* and *Neoregelia pendula* but not necessarily in that order.

So Bob washed and dried lots more seeds, I posted them so Eli should be quite busy... and excited!... Then he wrote to tell me he had 'sprouts' v







Reactions to Bromelcairns 2017#4

Herb Plever: Thanks Lynn. Kudos to Cairns members for a most impressive show. The multitude and quality of the photos made my head spin. Goudaea 'Batik' is beautiful, but I won't reproduce it because it is not registered in our BCR.

John Byth: Thank you Lynn. As always I have enjoyed your mag and jokes. Thanks too for the reminder of the 2018 Bloomin Broms. Be good, keep yourself nice. Rei Irizarry: Very nice plants. Best wishes.

* Clever English

- * I thought I saw an eye doctor on an Alaskan island, but it turned out to be an optical Aleutian.
 - * A rubber band pistol was confiscated from algebra class, because it was a weapon of math disruption.
 - * No matter how much you push the envelope, it'll still be stationery.
 - * A grenade thrown into a kitchen in France would result in Linoleum Blownapart.
 - * Two silk worms had a race. They ended up in a tie.
 - * A hole has been found in the nudist camp wall. The police are looking into it.
 - * Time flies like an arrow. Fruit flies like a banana
 - * Atheism is a non-prophet organization.
 - *Two hats were hanging on a hat rack in the hallway. One hat said to the other: 'You stay here; I'll go on a head.'
 - * I wondered why the baseball kept getting bigger. Then it hit me.
 - * A sign on the lawn at a drug rehab centre said: 'Keep off the Grass.'
 - * The midget fortune-teller who escaped from prison was a small medium at large.
 - * In a democracy it's your vote that counts. In feudalism it's your count that votes.*
 - * When cannibals ate a missionary, they got a taste of religion.
 - * If you jumped off the bridge in Paris, you'd be in Seine.
 - * A vulture boards an airplane, carrying two dead raccoons. The stewardess looks at him and says, 'I'm sorry, sir, only one carrion allowed per passenger.'
 - * Two fish swim into a concrete wall. One turns to the other and says 'Dam!'
 - * Two Eskimos sitting in a kayak were chilly, so they lit a fire in the craft. Yes it sank, proving once again that you can't have your kayak and heat it too.
 - * Two hydrogen atoms meet. One says, 'I've lost my electron.'

The other says 'Are you sure?' The first replies, 'Yes, I'm positive.'

* She was only a whiskey maker, but he loved her still.

Nothing just happens or just gets done, Someone has to make it happen or do it.





Hudson's Bromeliads Down Under

Bromeliads & Tillandsias Bob & Lynn Hudson ABN 66 951 932 976

47 Boden St. Edge Hill Cairns Phone: (07) 40533 913 043752241

email: <u>lynnie@ledanet.com.au</u> <u>www.bromeliadsdownunder.wordpress.com</u>



Cairns Lovebirds - bred by Karen Stevens

6 Alabama Street, Whiterock, Qld 4868 Phone 0419021302 <u>bpklstevens@bigpond.com</u>



"Bloomin Broms" 2nd June 2018

Cominos House, cnr. Little & Greenslopes St., Edge Hill

Good Company. Interesting Guest Speakers. Great Plants. Good Company, Interesting Guest Speakers, Great Plants. Seminars Saturday morning only. Sales 8:30am to 4:30pm

Sales & Seminars, Cultivations Demonstrations, free entry.

Open to the General Public, free entry

Contact Lynn on 07 40533913 or lynnie@ledanet.com.au

"Bromeliad Cultivation Notes" by Lynn Hudson

A little how-to book. Cultivation made easy. Basics in language anyone can follow

John Catlan's notes - "Bromelíads Under the Mango Tree" A 'must have' book to help you think and grow your bromeliads better.

Booklet prepared & printed by Lynn Hudson
Both available in bulk at reduced price.

Contact Lynn on 07 40533913 or lynnie@ledanet.com.au or www.bromeliadsdownunder.wordpress.com

