

It's the traditions, triumphs and rivalries. It's the culture, competition and unrivaled coverage, year-round.

It's more than the game. **Come for it all.**



DULE



DIRECTORY

MEDIA INFORMATION	
Quick Facts	
Credits	Communications Info
Media Information & 2023 Opponent 2023 Team Analysis	Communications Info
2023 Schedule	
2022 Results	-
2023 Roster	4-5
2023 Pronunciation Guide	
2023 Preseason Positional Brea	akdown 6
	_
PLAYERS	7 8-55
Player Biographical Sketches	8-53
STAFF	56
Mike Elko	57-58
Kevin Johns	59
Tyler Santucci	60
Lyle Hemphill	6
Jess Simpson	62
Trooper Taylor	63
Ishmael Aristide Harland Bower	64
Zohn Burden	66
Adam Cushing	67
Patrick Dougherty	68
Xavier Garcia	69
Kevin Leonard	69
Luke Shively	69
Michael Shuster	70
Alex Garwig	7(
Rich Skrosky Stephen Barnette	70-7 7
Keith Larson	72
Zach Sparber	72
Tanner Cotman	73
Nicholas Sewak	73
Sports Performance	<u>7</u>
Recruiting	74
Operations Secution	74 74
Scouting Team Doctors	
Sports Medicine	74
Academic Support	75
Nutrition	75
Equipment Staff	75
Video Operations	75
Football Relations	75 75
Creative Services	75
Marketing	75 75
Football Administration	76
Behavioral Health	76
Athletic Facilities & Game Oper	
Blue Devil Sports Network from	LEARFIELD 76
2022 IN REVIEW	77
2022 Results	78
2022 Honors & Awards	78 78-84
2022 Game Summaries 2022 Statistics	85-86
2022 Starting Lineups	86
2022 ACC Standings & Bowl Res	
2022 All-ACC	87
2022 ACC Statistics	88-89
2022 ACC & NCAA Statistical Ra	
2022 Departed Squad Members	90-92
2023 DUKE FO	OTRALL N
	TORIAL CONTRIBUTORS

HISTORY	93
Annual Ledger	94
All-Time Results	95-103
Series Ledgers	104-106
Milestone Games & Wins	106
Largest Crowds	106
Bowl Game Summaries	107-114
ACC Championship Game Summary	114
Overtime Games	115
Duke in the Associated Press Poll	115
Homecoming Results	115
Duke vs. Nationally-Ranked Opponents	116
Duke When Nationally-Ranked	117
Largest Comebacks	118
Wins in Final Minute	118
Wins on Final Snap	118
Fourth Quarter & OT Wins	119
Duke vs. No. 1	120
Duke vs. Reigning National Champions	120
Duke in the Heisman Trophy Balloting	120
Duke vs. Heisman Trophy Recipients	120
All-Time Lettermen	121-128
All-Time Captains	129
Coaching Ledger	130
All-Time Assistant Coaches	130
Honors & Awards	131-139
All-Star Game Participation	139
All-America Biographical Sketches	140-145
College Football HOF Biographical Sketches	146
Pro Football HOF Biographical Sketches	147
Professional Draft Picks	148
NFL Roster	149
Super Bowl Participation	149
NFL Honors	149
Duke Quarterbacks	150-182
Duke Quarterback Debuts	183
RECORDS	184
Passing	185-196

RECORDS	184
Passing	185-196
Rushing	197-203
Receiving	204-214
Miscellaneous Game Superlatives	215-217
All-Purpose & Total Offense	218
Scoring & 150-Point Scorers	219
Placekicking	220-221
Scoring Return	222
Returns	223-225
Punting	226
Defensive	227-230
Freshman	231-235
Team & Scoring Superlatives	236
Annual Leaders	237-242
Annual Team & Opponent Statistics	243-244
Opponent 300-Yard & 100-Yard Games	245-246
Team Bowl Game	247-248
Individual Bowl Game	249-257
Bowl Game Long Plays	258
Long Plays	259

YEAR-BY-YEAR (from 1931-pres.) 260-352

SPECIAL THANKS

Adam Barnes Mark Gauley

MEDIA GUIDE

EDITOR

Kat Castner

ASSISTANT EDITORS Art Chase and Aaron Socha

RESEARCH ASSISTANCE

Colin Small, John Roth

EDITORIAL CONTRIBUTORS Jean O. Brooks, Sarah

Fetters, Leslie Gaber, Sarah Leggett, Meredith Rieder

PHOTOGRAPHY

Duke Athletics

COVER DESIGN

Jacob Ferris

PRINTING

Telepathic Graphics Raleigh, N.C.

QUICK FACTS

DUKE UNIVERSITY	
Location	Durham, N.C.
Founded	1838
Enrollment	6,994
Nickname	Blue Devils
School Colors	Duke Blue & White
Stadium Brooks Field a	t Wallace Wade Stadium
Capacity/Surface	40,004/Natural grass
President	Vincent E. Price
VP & Director of Athletics	Nina E. King
Chair, Duke Athletic Council	Andrew Janiak
Faculty Athletic Representat	ive Linda Franzoni

2023 DUKE FOOTBALL PREVIEW

Offense	Multiple
Defense	4-2-5
2022 Overall Record	9-4
2022 ACC Record (Finish)	5-3 (T2nd Coastal)
Lettermen Returning	37
	(16 Offense; 18 Defense; 3 Special Teams)
Lettermen Lost	29
	(16 Offense; 10 Defense; 3 Special Teams)
Starters Returning	18
	(8 Offense; 8 Defense; 2 Special Teams)
Starters Lost	7
	(3 Offense; 3 Defense; 1 Special Teams)

DUKE FOOTBALL COACHING STAFF

Mike Elko	Head Coach
Alma Mater	Pennsylvania, 1999
Kevin Johns	Offensive Coordinator (QB)
Tyler Santucci	Defensive Coordinator (LB)
Lyle Hemphill	Co-Defensive Coordinator (S)
Jess Simpson As	sociate Head Coach - Defense (DL)
Trooper Taylor	Associate Head Coach (RB)
Ishmael Aristide	Assistant Coach (CB)
Harland Bower	Assistant Coach (DE)
Zohn Burden Ass	st. Coach (WR)/Pass Game Coordinator
Adam Cushing As	sst. Coach (OL)/Run Game Coordinator
Patrick Dougherty	/ Asst. Coach (TE)/Special Teams Coord.
Xavier Garcia	Graduate Assistant Coach (Defense)
Kevin Leonard (Graduate Assistant Coach (Defense)
Luke Shively Gr	aduate Assistant Coach (Offense)
Michael Shuster	Graduate Assistant Coach (Offense)
Alex Garwig	Senior Analyst (Defense)
Rich Skrosky	Senior Analyst (Offense)
Stephen Barnette	e Analyst (Offense)
Keith Larson	Analyst (Special Teams)
Zach Sparber	Analyst (Defense)
Tanner Cotman	Quality Control Coordinator (Defense)
Nicholas Sewak	Quality Control Coordinator (Offense)

DUKE FOOTBALL HISTORY

First Season	1888
All-Time Record/Seasons	530-551-31 (.491)/110
All-Time Bowl Record	7-8
Last Bowl Game/Year	Military Bowl/2022
Result	30-13 win vs. UCF

MEDIA INFORMATION

DUKE COMMUNICATIONS CONTACTS

Kat Castner, Director of Communications

- Primary Football Contact and Credentialing
- 919.684.8708 (office) • 984-245-5940 (cell)
- Kat.Castner@duke.edu (email)

Aaron Socha, Assistant Director of Communications

Secondary Football Contact

- 912-259-0603 (cell) • 919-684-6934 (office)
- Aaron.Socha@duke.edu (email)

DUKE FOOTBALL ON SOCIAL MEDIA

- The official Twitter, Facebook and Instagram accounts of the Duke football program are @DukeFOOTBALL
- The official Twitter and Instagram account of head coach Mike Elko is @CoachMikeElko

GODUKE.COM

- Game notes, statistics, feature stories and other pertinent information regarding Duke football can be found on GoDuke.com, the official website of Duke Athletics
- Each Monday of Duke's traditional game week, head coach Mike Elko's press conference will be streamed live on ACC Network Extra at 2 p.m.

GLENN E. (TED) MANN PRESS BOX

- Named after former Sports Information Director Ted Mann, the Duke press box is located on the fourth floor of Blue Devil Tower at Brooks Field at Wallace Wade Stadium
- ... Admittance is by credential only
- A charter inductee of the CoSIDA Hall of Fame, Mann served the Duke athletic department for nearly 47 years before retiring in 1973
- Cheering in the press box will not be tolerated ... Violators of this policy will be asked to leave

MEDIA CREDENTIALS

- Media representatives should direct requests regrading credentials to Kat Castner
- Duke reserves the right to refuse any credential request deemed not to be in the best interest of the University

LOCKER ROOM POLICY

- The Duke locker room is closed to the media at all times
- Following all home games, Mike Elko and selected student-athletes will address the media in the team meeting room on the second floor of the Yoh Football Center
- Road accommodations for Elko and Duke players will be made based on the respective facility
- Post-game media availability for visiting teams will take place in the media room at the Brooks Building, located due south of the stadium

MEDIA PARKING & WILL CALL

- Media parking is located on levels 4-7 of the Science Drive Garage
- Media will call opens two hours prior to kickoff and is located at the Powers Gate (West Gate) Ticket Booth, located at the end of Bassett Drive

DUKE FOOTBALL PRACTICE

- The Duke football team conducts practice Monday through Friday mornings, during the regular season
- Practices are closed to the media during the regular season unless given prior approval by the Duke Communications staff

COLLEGEPRESSBOX.COM

 Collegepressbox is the official media website for Division I football. Access and download game notes, quotes, statistics, media guides, headshots, logos and more for all FBS schools, conferences, postseason games, awards and the College Football Playoff. For access, please register for an account at collegepressbox.com/register.

ACC NETWORK

 Owned and operated by ESPN in partnership with the Atlantic Coast Conference, ACC Network (ACCN) and its digital platform ACCNX is a 24/7 national network dedicated to ACC sports that launched on August 22, 2019. ACCN televises more than 500 regular-season and tournament games from across the conference's 27 sponsored sports plus a complement of news and information shows and original programming. Together, ACCN and its digital platform, ACCNX, combine to feature more than 1,500 ACC events each year. ESPN has been televising ACC content since 1979 and has exclusive rights to every conference-controlled game across all sports and championships. Carriage agreements are in place with the following video providers: Comcast's Xfinity, Cox, DIRECTY, DIRECTY STREAM, DISH Network, Frontier, fuboTV, Hulu+ Live TV, Mediacom, Optimum, Sling TV, Spectrum TV, Suddenlink, Verizon Fios, YouTube TV, members of the NCTC, NRTC and Vivicast, among others. All ACCN games will also be available on the ESPN App to authenticated subscribers. Fans interested in learning more about ACCN can visit https://getaccn.com.

ACC MEDIA PORTAL

Press Conferences and ACC Events: The ACC Media Portal has moved to a new service provider. The Conference will continue to provide video from a variety of press conferences and select ACC Championship footage throughout the athletic year. Game highlights from regular season football and basketball games will no longer be provided. Previous accounts to the ACC Media Portal will no longer be active. If you are interested in access to the new ACC Media Portal, please contact Slim Vollinger, svollinger@ theacc.org to gain access and for additional information. The use of ACC Championship highlights provided through the ACC Media Portal remain subject to all restrictions as outlined in the ACC News Access Guidelines. Thanks for your continued support of the Atlantic Coast Conference.

INTERVIEW PROCEDURES

- Mike Elko and Assistant Coaches: For interviews with head coach Mike Elko or assistant coaches, please contact Kat Castner
- · Student-Athletes: All interviews with Duke studentathletes must be arranged through the Communications Office by contacting Aaron Socha

DUKE ALL-ACCESS WITH COACH MIKE ELKO

- Duke All-Access with coach Mike Elko is produced by LEARFIELD
- The 30-minute program includes features on the team and players, insight from head coach Mike Elko and game analysis from former Duke letterwinner Dave Harding
- The show airs Sundays at 12 noon on ABC-11 WTVD in the Raleigh-Durham market and is also available on Saturdays at 9:30 a.m. on Bally Sports South and each week on MASN, with digital replays available on the Duke Athletics YouTube channel

BLUE DEVIL SPORTS NETWORK FROM LEARFIELD

- David Shumate is in his seventh year as the play-byplay broadcaster for Duke football and men's basketball .. Ńamed the Director of Broadcasting on June 12, 2017, Shumate replaced Hall of Fame announcer Bob Harris, who retired in 2017 after 41 years as the Voice of the Blue Devils ... A 2006 graduate of Appalachian State University, Shumate's prior broadcasting experience includes play-by-play duties for the Mid-American Conference championship football game (2010-16), SEC Men's Basketball Tournament (2011-17) and SEC Baseball Tournament (2013-17)
- The 2023 season marks Dave Harding's seventh as the lead analyst for Duke football broadcasts ... Harding, who started 41 games along the offensive line at Duke and was a team captain in 2013 when the Blue Devils captured the ACC Coastal Division championship, served the 2016 season as the sideline reporter
- John Roth continues to serve as the pregame show host and sideline reporter in 2023 ... He also serves as the lead analyst for Blue Devil men's basketball
- John Rose serves as the network's engineer
- A complete listing of the network affiliates may be found at GoDuke.com

MODE INCODMATION

MUKE INFURMATION	
Address	3100 Tower Blvd., Suite 404
	Durham, N.C. 27707
Phone	919-286-1498
Website	Learfield.com
General Manager	Patrick Streko
Senior Manager, Business I	
Manager, Business Develor	ment Tanner Samson
Director, Broadcast	David Shumate
Senior Editor/Producer	John Roth
Coordinator, Partner Servi	ces Caitlin McClellan
Coordinator, Partner Servi	ces Garrett Walraven
Social Content Specialist	Jonathan Bentley
Play-By-Play (FB & MBKB)	David Shumate
Play-By-Play (WBKB)	TBA
Analyst (FB)	Dave Harding
Analyst (мвкв)	John Roth
Sideline Reporter (FB)	John Roth
Pregame Host (FB & MBKB)	John Roth
Engineer (FB & MBKB)	John Rose

2023 OPPONENT COMMUNICATIONS DIRECTORY

Clemson	
Football Contact	Ross Taylor
E-mail	rt5@clemson.edu
Office Phone	(864) 656-9767
Cell Phone	(972) 741-7778
Wehsite	clemsontiners com

Florida State	
Football Contact	Derek Satterfield
E-mail	dsatterfield@fsu.edu
Office Phone	(850) 645-7683
Cell Phone	(850) 228-7204
Website	seminoles.com

Lafayette	
Football Contac	t Philip LaBella
E-mail	labellap@lafayette.edu
Office Phone	(610) 330-5123
Cell Phone	(610) 217-3291
Website	goleopards.com

Louisville	
Football Contact	Rocco Gasparro
E-mail	rocco@GoCards.com
Office Phone	(502) 852-0102
Cell Phone	(502) 262-2258
Website	gocards.com

Northwestern						
Football Contact	Paul Kennedy					
E-mail pkennedy@	northwestern.edu					
Office Phone	(847) 467-2028					
Cell Phone	(312) 497-5990					
Website	nusports.com					

Will Pantages
pantagw@wfu.edu
(336) 758-2347
(352) 275-3398
godeacs.com

Football Contact	Bill Peterson
E-mail william	.peterson@uconn.edu
Office Phone	(860) 486-9109
Cell Phone	(203) 558-3215
Website	uconnhuskies.com

North Carolina	
Football Contact	Jeremy Sharpe
E-mail	jsharpe7@unc.edu
Office Phone	(919) 962-9135
Cell Phone	(520) 275-9895
Website	goheels.com

Football Contact	Katy Lonergan
E-mail	klonerg2@nd.edu
Office Phone	(574) 631-3982
Cell Phone	(785) 764-9941
Website	und.com

Pittsburgh	
Football Contac	t Jim Daves
E-mail	jimdaves@virginia.edu
Office Phone	(434) 243-2467
Cell Phone	(434) 962-7668
Website	virginiasports.com

N.C. State	
Football Contact	Annabelle Myers
E-mail	amyers@ncsu.edu
Office Phone	(919) 515-1181
Cell Phone	(919) 819-8302
Website	gopack.com

Pittsburgh	
Football Conta	ct E.J. Borghett
E-mail ebor	ghetti@athletics.pitt.edu
Office Phone	(412) 648-8240
Cell Phone	(412) 491-5110
Website	pittsburghpanthers.com

2023 TEAM ANALYSIS

LETTERMEN RETURNING (37)

Offense (16): OL Graham Barton, WR Malik Bowen-Sims, WR Jalon Calhoun, RB Jaylen Coleman, TE Nicky Dalmolin, TE Cole Finney, WR Sahmir Hagans, QB Riley Leonard, OL Maurice McIntyre, OL Jacob Monk, RB Jaquez Moore, WR Jordan Moore, WR Eli Pancol, OL Justin Pickett, WR Jontavis Robertson, RB Jordan Waters

Defense (18): DE Vincent Anthony Jr., N Cameron Bergeron, DT DeWayne Carter, LB Cam Dillon, S Isaiah Fisher-Smith, DT Ja'Mion Franklin, LB Tre Freeman, N Brandon Johnson, LB Dorian Mausi, S Terry Moore, DE Anthony Nelson, DE R.J. Oben, DT Aeneas Peebles, CB Joshua Pickett, DE Michael Reese, CB Chandler Rivers, DE Ryan Smith, S Jaylen Stinson

Special Teams (3): K Charlie Ham, K Todd Pelino, P Porter Wilson

LETTERMEN LOST (29)

Offense (16): RB RaShawn Allen, OL Jack Burns, OL Ron Carr, OL Brian Foley, WR Eric Gallman II, OL John Gelotte, WR Darrell Harding Jr., WR Joe Hardison, OL Andre Harris Jr., QB Ty Lenhart, OL Chance Lytle, TE Mason Russell, TE Matt Smith. QB Gavin Spurrier, WR Harrison Wellmann, OL Eliiah Wroten

Defense (10): DE Ahmad Craig, CB Tony Davis, LB Shaka Heyward, DE Anthony Hinton, S Darius Joiner, DT Michael Larbie, DT Christian Rorie, LB Rocky Shelton II, LB Sayyid Stevens, DB Datrone Young

Special Teams (3): LS Evan Deckers, LS Jack Griffin, P/H Jackson Hubbard

STARTERS RETURNING (18)

Offense (8): OL Graham Barton, WR Jalon Calhoun, TE Nicky Dalmolin, QB Riley Leonard, OL Jacob Monk, WR Jordan Moore, WR Eli Pancol/WR Sahmir Hagans, RB Jordan Waters

Defense (8): DE Vincent Anthony Jr., DT DeWayne Carter, LB Cam Dillon/ Dorian Mausi, DT Ja'Mion Franklin, N Brandon Johnson, DE R.J. Oben, CB Joshua Pickett/Chandler Rivers, S Jaylen Stinson

Special Teams (2): K Charlie Ham/Todd Pelino, P Porter Wilson

STARTERS LOST (7)

Offense (3): OL Jack Burns, OL Andre Harris, OL Chance Lytle

Defense (3): LB Shaka Heyward, S Darius Joiner, CB Datrone Young

Special Teams (1): LS Evan Deckers

20	23 SCHEDUL	E		*ACC Game			
SEP	TEMBER						
4	CLEMSON*	DURHAM, N.C.	ESPN	8 p.m.			
9	LAFAYETTE	DURHAM, N.C.	ACCNX	6 p.m.			
16	NORTHWESTERN	DURHAM, N.C.	ACCN	3:30 p.m.			
23	at Connecticut	Storrs, Conn.	CBSSN	3:30 p.m.			
30	NOTRE DAME	DURHAM, N.C.		TBA			
ОСТ							
	OBER						
14	N.C. STATE*	DURHAM, N.C.		TBA			
21	at Florida State*	Tallahassee, Fla.		TBA			
28	at Louisville*	Louisville, Ky.		TBA			
NOV	NOVEMBER						
2	WAKE FOREST*	DURHAM, N.C.	ESPN	7:30 p.m.			
11	at North Carolina*	Chapel Hill, N.C.		TBA			
18	at Virginia*	Charlottesville,	Va.	TBA			
25	PITTSBURGH*	DURHAM, N.C.		TBA			

CLASS BREAKDOWN (Scholarship only)

FRESHMEN (26): CB Quentin Ajiero*, DE Desmond Aladuge*, DT David Anderson, DT Tony Boggs, TE Vance Bolyard*, WR Quran Boyd, WR Sean Brown, RB Marquise Collins*, WR Apollos Cook*, OL Caleb Dorris, TE Vincent Drolet, S Leon Griffin III, S River Hanson, OL Ethan Hubbard, LB Kendall Johnson, RB Peyton Jones*, WR Spencer Jones, CB Moussa Kane*, QB Grayson Loftis*, OL Reagan McCranie, LB Luke Mergott*, DE Kevin O'Connor, CB Kimari Robinson, DT Terry Simmons Jr., S DaShawn Stone, DE Semaj Turner*

REDSHIRT FRESHMEN (12): TE Cade Anders, RB Travis Bates, QB Henry Belin IV, OL Matt Craycraft, LB Jeremiah Hasley, OL Brian Parker II, S Kenzy Paul, TE Jake Taylor, WR Mehki Wall, CB Jaden Watkins, DE Wesley Williams, LB Carter Wyatt

SOPHOMORES (3): DE Vincent Anthony Jr., S Terry Moore, CB Chandler Rivers

REDSHIRT SOPHOMORES (6): N Placide Djungu-Sungu, LB Tre Freeman, WR Sahmir Hagans, DT Aaron Hall, LB Nick Morris Jr., OL Justin Pickett

JUNIORS (6): N Cameron Bergeron, N Brandon Johnson, QB Riley Leonard, RB Jaquez Moore, WR Jordan Moore, CB Joshua Pickett

REDSHIRT JUNIORS (3): TE Cole Finney, OL Calib Perez, DE Michael Reese

SENIORS (9): OL Graham Barton, WR Malik Bowen-Sims, TE Nicky Dalmolin, S Isaiah Fisher-Smith, LB Dorian Mausi, DT Aeneas Peebles, WR Jontavis Robertson, DE Ryan Smith, S Jaylen Stinson

REDSHIRT SENIORS (4): WR Jalon Calhoun, DT DeWayne Carter, DT Ja'Mion Franklin, DE R.J. Oben

GRADUATE STUDENTS (13): CB Al Blades Jr., RB Jaylen Coleman, LB Cam Dillon, K Charlie Ham, OL Jake Hornibrook, CB Myles Jones, OL Jake Long, OL Maurice McIntyre, OL Jacob Monk, DE Anthony Nelson, WR Eli Pancol, RB Jordan Waters, P Porter Wilson

NON-SCHOLARSHIP (27)

GRADUATE STUDENTS (8): OL Scott Elliott, OL Matt Eylander, LB Joe Heffernan, OL Ben Hoitink, WR Trevor Horton, DE Sean Kelly, OL Max Norton, WR Hayes Sutton

SENIORS (6): RB Grissim Anderson, WR Edwin Barnes III, CB Brandon Hersh, S James Hopson II, WR William Robertson, CB Khilan Walker

JUNIORS (3): LS Curtis Cooper, LS Casey Donahue, WR Nick Lampert

SOPHOMORES (5): S Dawson Andrew, LB Memorable Factor, K Todd Pelino, S George Wright, LB Jack Yates

FRESHMEN (5): DT Brock Benton, K/P Ryan Degyansky, WR Beau Lilly III, LS Jack Ronilo, QB Donald Tomlin

* Enrolled at Duke in January, 2023

	Tolled at Duke III Jalidal y, 2			
20	<u>)22 results</u>	(9-4 Overall; 5-3 ACC)		*ACC game
	TEMBER			
2	TEMPLE	DURHAM, N.C.	W	30-0
10	at Northwestern	Evanston, III.	W	31-23
17	NORTH CAROLINA A&T	DURHAM, N.C.	W	49-20
24	at Kansas	Lawrence, Kan.	L	27-35
ост	OBER			
1	VIRGINIA*	DURHAM, N.C.	W	38-17
1 8 15	at Georgia Tech*	Atlanta, Ga.	L	20-23 (OT)
15	NORTH CAROLINA*	DURHAM, N.C.	L	35-38
22	at MIAMI*	Coral Gables, Fla.	W	45-21
NOV	/EMBER			
4	at Boston College*	Chestnut Hill, Mass.	W	38-31
<u>4</u> 12	VIRGINIA TECH*	DURHAM, N.C.	W	24-7
19	at Pittsburgh*	Pittsburgh, Pa.	L	26-28
26	WAKE FOREST*	DURHAM, N.C.	W	34-31
DEC	EMBER			
28	vs. UCF^	Annapolis, Md.	W	30-13
		, .		

[^]Military Bowl - Annapolis, Md.

2023 ROSTER

No.	Name	Pos.	Ht.	Wt.	Yr.	Hometown/High School
0	Marquise Collins	RB	5-9	195	Fr.	Bryan, Texas/College Station
0	Chandler Rivers	СВ	5-10	178	So.	Beaumont, Texas/Beaumont United
1	Myles Jones	СВ	6-4	194	Gr.	Magnolia, Texas/Magnolia West/Texas A&M
1	Jontavis Robertson	WR	5-11	190	Sr.	Gray, Ga./Jones County
2	Sahmir Hagans	WR	5-10	185	R-So.	Philadelphia, Pa./Saint Joseph's Prep
2	Jaylen Stinson	S	5-8	177	Sr.	Opelika, Ala./Opelika
3	Henry Belin IV	QB	6-3	210	R-Fr.	New York, N.Y./Cardinal Hayes
3	Brandon Johnson	N	5-10	180	Jr.	Newton, N.C./Newton-Conover
4	Cameron Bergeron	N	6-0	189	Jr.	Albany, Ga./Westover
4	Nick Lampert	WR	6-0	181	Jr.	Miami, Fla./Ransom Everglades
5	Jalon Calhoun	WR	5-11	191	R-Sr.	Greenville, S.C./Southside
5	Ja'Mion Franklin	DT	6-2	309	R-Sr.	Ridgely, Md./North Caroline/Notre Dame
6	Leon Griffin III	S	5-11	188	Fr.	Virginia Beach, Va./Bayside
6	Eli Pancol	WR	6-3	205	Gr.	Pendleton, Ind./Pendleton Heights
7	Al Blades Jr.	СВ	6-1	195	Gr.	Fort Lauderdale, Fla./University School/Miami
7	Jordan Waters	RB	6-0	219	Gr.	Fairmont, N.C./Fairmont
8	Dorian Mausi	LB	6-2	233	Sr.	Detroit, Mich./Univ. of Detroit Jesuit HS
8	Jordan Moore	WR	6-0	195	Jr.	Sykesville, Md./Loyola Blakefield
9	Jaquez Moore	RB	5-10	201	Jr.	Live Oak, Fla./Suwannee
9	Kenzy Paul	S	6-0	200	R-Fr.	La Prairie, Quebec, Canada/McCallie [Tenn.]
10	James Hopson II	S	6-0	190	Sr.	Leesburg, Ga./Lee County
10	Peyton Jones	RB	5-10	201	Fr.	Norfolk, Va./Maury
11	Isaiah Fisher-Smith	S	5-11	203	Sr.	Greensboro, N.C./Page
11	Mehki Wall	WR	5-9	173	R-Fr.	Greensboro, N.C./Dudley
12	Tre Freeman	LB	6-0	231	R-So.	Durham, N.C./Northern
12	Grayson Loftis	QB	6-3	205	Fr.	Gaffney, S.C./Gaffney
13	Riley Leonard	QB	6-4	212	Jr.	Fairhope, Ala./Fairhope
13	Jaden Watkins	CB	6-0	189	R-Fr.	Asheville, N.C./Asheville School
14	Quentin Ajiero	CB	5-10	179	Fr.	Acworth, Ga./North Cobb
14	Sean Brown	WR	5-8	160	Fr.	Winston-Salem, N.C./East Forsyth
15	Placide Djungu-Sungu	N	6-1	194	R-So.	Arlington, Texas/James Martin
15	Jake Taylor	TE	6-5	235	R-Fr.	Apex, N.C./Cardinal Gibbons
16	Cade Anders	TE	6-2	227	R-Fr.	Tifton, Ga./Tift County/Army Prep (USMAPS)
16	Aeneas Peebles	DT	6-1	286	Sr.	Raleigh, N.C./Knightdale
17	Quran Boyd	WR	5-10	189	Fr.	Virginia Beach, Va./Kempsville
17	Kendall Johnson	LB	6-3	205	Fr.	Gaithersburg, Md./Quince Orchard
18	Malik Bowen-Sims	WR	6-2	198	Sr.	Mount Juliet, Tenn./Mount Juliet Senior
18	Jeremiah Hasley	LB	6-3	239	R-Fr.	Gibsonia, Pa./Pine-Richland
19	Vincent Anthony Jr.	DE	6-6	246	So.	Durham, N.C./Jordan
19	Travis Bates	RB	5-11	199	R-Fr.	Tampa, Fla./Berkeley Prep
20	DaShawn Stone	<u> </u>	6-3	187	Fr.	Asheville, N.C./A.C. Reynolds
20	Donald Tomlin	QB	6-2	206	Fr.	Columbia, S.C./Ridge View
21	Khilan Walker	CB	5-9	168	Sr.	Nesbit, Miss./Lewisburg
22	Jaylen Coleman	RB	6-1	204	Gr.	Matthews, N.C./Porter Ridge
22	Moussa Kane	CB	6-1	186	Fr.	Harlem, N.Y./Blair Academy
23	Edwin Barnes III	WR	6-1	190	Sr.	Charlotte, N.C./Covenant Day School
23	Terry Moore	S	6-1	196	So.	Washington, N.C./Washington HS
24	Kimari Robinson	CB	5-10	178	Fr.	Miramar, Fla./St. Thomas Aquinas School
25	Desmond Aladuge	DE	6-4	252	Fr.	Milford, Del./Milford Senior
26	Joshua Pickett	СВ	6-0	191	Jr.	Demorest, Ga./Habersham Central
26	William Robertson	WR	6-1	194	Sr.	Montgomery, Ala./Montgomery Academy
27	Brandon Hersh	CB	6-1	186	Sr.	Short Hills, N.J./Seton Hall Prep
27	Jack Yates	LB	6-0	211	So.	Hudson, Mass./Cheshire Academy
29	Todd Pelino	K	6-2	190	So.	Cornelius, N.C./Cannon School
30	Carter Wyatt	LB	6-1	233	R-Fr.	Shallotte, N.C./West Brunswick
31	River Hanson	<u>S</u>	6-1	202	Fr.	Atlanta, Ga./Woodward Academy
32	George Wright	<u> </u>	<u>5-11</u>	199	So.	Dallas, Texas/Highland Park
33	Dawson Andrew	<u> </u>	<u>5-11</u>	189	So.	Buford, Ga./Buford
34	Luke Mergott	LB	6-3	224	Fr.	Berlin, Md./Stephen Decatur
35	Cam Dillon	LB	6-2	234	Gr.	Findlay, Ohio/Findlay/Columbia
36	Nick Morris Jr.	LB	6-3	231	R-So.	Fairfield, Conn./Westlake [Texas]
38	Memorable Factor	LB	5-11	215	So.	London, England/Westminster School

No.	Name	Pos.
14	Quentin Ajiero	CB
25	Desmond Aladuge	DE
16	Cade Anders	TE
51	David Anderson	DT
41	Grissim Anderson	RB
33	Dawson Andrew	S
19	Vincent Anthony Jr.	DE
23	Edwin Barnes III	WR
62	Graham Barton	0L
19	Travis Bates	RB
3	Henry Belin IV	QB
92	Brock Benton	DT
4	Cameron Bergeron	N
7	Al Blades Jr.	CB
60	Tony Boggs	DT
80	Vance Bolyard	TE
18	Malik Bowen-Sims	WR
17	Quran Boyd	WR
14	Sean Brown	WR
5	Jalon Calhoun	WR
90	DeWayne Carter	DT
22	Jaylen Coleman	RB
0	Marquise Collins	RB
89	Apollos Cook	WR
57	Curtis Cooper	LS
72	Matt Craycraft	0L
81	Nicky Dalmolin	TE
48	Ryan Deyansky	K/P
35	Cam Dillon	LB
15	Placide Djungu-Sungu	N
58	Casey Donahue	LS
66	Caleb Dorris	0L
88	Vincent Drolet	TE
70	Scott Elliott	0L
67	Matt Eylander	0L
38	Memorable Factor	LB
82	Cole Finney	TE
<u>11 </u>	Isaiah Fisher-Smith	S
5	Ja'Mion Franklin	DT
12	Tre Freeman	LB
6	Leon Griffin III	S
2	Sahmir Hagans	WR
96	Aaron Hall	DT
44	Charlie Ham	K
31	River Hanson	S
18	Jeremiah Hasley	LB
47	Joe Heffernan	LB
27	Brandon Hersh	CB
69	Ben Hoitink	0L
10	James Hopson II	S
73	Jake Hornibrook	0L
84	Trevor Horton	WR
54	Ethan Hubbard	0L
3	Brandon Johnson	N
17	Kendall Johnson	LB
1	Myles Jones	СВ
10	Peyton Jones	RB
83	Spencer Jones	WR
22	Moussa Kane	СВ
45	Sean Kelly	DE
4	Nick Lampert	WR
13	Riley Leonard	QB

2023 ROSTER

No. 40	Name Ryan Smith	Pos. DE	Ht. 6-2	Wt. 232	Yr. Sr.	Hometown/High School Acworth, Ga./Harrison
41	Grissim Anderson	RB	6-2	223	Sr.	Knoxville, Tenn./Webb School
43	Semaj Turner	DE	6-3	256	Fr.	Winston-Salem, N.C./Ronald Wilson Reagan
44	Charlie Ham	K	6-2	200	Gr.	Atlanta, Ga./The Westminster Schools
45	Sean Kelly	DE	6-2	240	Gr.	Clarendon Hills, III./Hinsdale Central/Brown
47	Joe Heffernan	LB	6-2	227	Gr.	Brookfield, Wis./Marquette University HS/Dartmouth
48	Ryan Deyansky	K/P	5-11	193	Fr.	Suwanee, Ga./Lambert
49	Jack Ronilo	LS	6-1	206	Fr.	Birmingham, Ala./Oak Mountain
50	Kevin O'Connor	DE	6-4	234	Fr.	Easton, Md./Easton
51	David Anderson	DT	6-4	283	Fr.	Hampton, Va./Kecoughtan
53	Brian Parker II	0L	6-5	300	R-Fr.	Cincinnati, Ohio/St. Xavier
54	Ethan Hubbard	0L	6-6	291	Fr.	Hoover, Ala./Hoover
56	Terry Simmons Jr.	DT	6-2	304	Fr.	Savannah, Ga./Calvary Day School
57	Curtis Cooper	LS	6-2	221	Jr.	Huntsville, Ala./Randolph School
58	Casey Donahue	LS	6-4	213	Jr.	Traverse City, Mich./Traverse City Saint Francis
59	Michael Reese	DE	6-3	262	R-Jr.	Nashville, Tenn./Cane Ridge
60	Tony Boggs	DT	6-4	271	Fr.	Wartrace, Tenn./Baylor School
62	Graham Barton	0L	6-5	314	Sr.	Brentwood, Tenn./Ravenwood
63	Jacob Monk	0L	6-3	320	Gr.	Clayton, N.C./Corinth Holders
65	Max Norton	0L	6-4	299	Gr.	Washington, D.C./Maret/Georgetown
66	Caleb Dorris	0L	6-6	270	Fr.	White House, Tenn./Ensworth
67	Matt Eylander	0L	6-4	253	Gr.	Grantham, N.H./Lebanon/Western New England
69	Ben Hoitink	0L	6-4	301	Gr.	Hartford, Wis./Slinger/Penn
70	Scott Elliott	0L	6-3	297	Gr.	Holliston, Mass./Holliston/Harvard
71	Maurice McIntyre	0L	6-2	314	Gr.	Jacksonville, N.C./Northside
72	Matt Craycraft	0L	6-3	302	R-Fr.	Dallas, Texas/Jesuit Dallas Prep
73	Jake Hornibrook	0L	6-5	300	Gr.	West Chester, Pa./Malvern Prep/Stanford
74	Reagan McCranie	0L	6-2	308	Fr.	Rutherfordton, N.C./Chase
75	Calib Perez	0L	6-5	303	R-Jr.	Pearland, Texas/Glenda Dawson
76	Jake Long	0L	6-3	324	Gr.	Waco, Texas/Midway/Angelo State
77	Justin Pickett	OL_	6-7	317	R-So.	
80	Vance Bolyard	TE	6-5	235	Fr.	Greensboro, N.C./Northern Guilford
81	Nicky Dalmolin	TE	6-4	241	Sr.	Cumming, Ga./North Forsyth
82	Cole Finney	TE	6-7	260	R-Jr.	Hingham, Mass./Hingham
83	Spencer Jones	WR	6-4	197	Fr.	Columbia, Md./Our Lady of Good Counsel
84	Trevor Horton	WR	5-8	198	Gr.	Hendersonville, Tenn./Davidson Academy
86	Hayes Sutton	WR	6-1	197	Gr.	Norcross, Ga./Norcross/Brown
87	Beau Lilly III	WR	6-2	190	Fr.	Dallas, Texas/Highland Park
88	Vincent Drolet	TE	6-5	225		Saint-Lazare, Quebec, Canada/Choate Rosemary Hall
89	Apollos Cook	WR	6-3	209	Fr.	Lexington, S.C./Airport
90	DeWayne Carter	DT	6-3	305	R-Sr.	
92	Brock Benton	DT	6-4	247	Fr.	Charlotte, N.C./Charlotte Christian School
93	Anthony Nelson	DE	6-2	258	Gr.	Tampa, Fla./Jesuit/Harvard
94	R.J. Oben	DE	6-4	260	R-Sr.	
96	Aaron Hall	DT	6-4	277	R-So.	
97	Wesley Williams	<u>DE</u>	6-3	278	R-Fr.	
98	Porter Wilson	P	6-5	231	Gr.	Akron, Ohio/Copley

	ZUZS KUS	ILN
No.	Name	Pos.
87	Beau Lilly III	WR
12	Grayson Loftis	QB
76	Jake Long	0L
8	Dorian Mausi	LB
74	Reagan McCranie	0L
71	Maurice McIntyre	0L
34	Luke Mergott	LB
63	Jacob Monk	0L
9	Jaquez Moore	RB
8	Jordan Moore	WR
23	Terry Moore	S
36	Nick Morris Jr.	LB
93	Anthony Nelson	DE
65	Max Norton	0L
50	Kevin O'Connor	DE
94	R.J. Oben	DE
6	Eli Pancol	WR
53	Brian Parker II	0L
9	Kenzy Paul	S
16	Aeneas Peebles	DT
29	Todd Pelino	K
75	Calib Perez	0L
26	Joshua Pickett	CB
77	Justin Pickett	0L
59	Michael Reese	DE
0	Chandler Rivers	СВ
1	Jontavis Robertson	WR
26	William Robertson	WR
24	Kimari Robinson	СВ
49	Jack Ronilo	LS
56	Terry Simmons Jr.	DT
40	Ryan Smith	DE
2	Jaylen Stinson	S
20	DaShawn Stone	S
86	Hayes Sutton	WR
15	Jake Taylor	TE
20	Donald Tomlin	QB
43	Semaj Turner	DE
21	Khilan Walker	CB
11	Mehki Wall	WR
7	Jordan Waters	RB
13	Jaden Watkins	CB
97	Wesley Williams Porter Wilson	DE
98		<u>Р</u> S
32	George Wright Carter Wyatt	
30 27	Jack Yates	<u>LB</u> LB
<u> </u>	Jack Idle2	LB

PRONUNCIATION GUIDE

Quentin AJIERO	UH-jair-oh
Desmond ALADUGE	all-uh-DO-gay
QURAN Boyd	kur-0N
JALON Calhoun	JAY-len
MARQUISE Collins	mar-KEESE
Nicky DALMOLIN	dal-MOLE-in
PLACIDE DJUNGU-SUNGU	J
pluh-SEED	JUNE-goo SOON-goo
Vincent DROLET	

JA'MION Franklin	JAY-me-on
SAHMIR Hagans	SUH-meer
Ben HOITINK	HOY-tink
MOUSSA Kane	M00-suh
Dorian MAUSI	mah-00-see
Luke MERGOTT	mer-GOTT
JAQUEZ Moore	JAH-quez
AENEAS Peebles	a-KNEÉ-us
JONTAVIS Robertson	john-TAY-vis

KIMARI Robinson	ki-MAR-ee
DASHAWN Stone	DAY-shawn
SEMAJ Turner	sih-MAHJ
MEHKI Wall	MUH-kv
KHILAN Walker	,
	,

COACHES

SHMAEL ARISTIDE	ISH-mel AIR-ih-stahd
Patrick DOUGHERTY	DOUGH-her-tv

2023 PRESEASON POSITIONAL BREAKDOWN (Listed Alphabetically)

QUARTERBACK (4)			
Henry Belin IV	6-3, 210	R-Fr.	SQ
Riley Leonard	6-4, 212	Jr.	2V
Grayson Loftis	6-3, 205	Fr.	HS
Donald Tomlin	6-2, 206	Fr.	HS
RUNNING BACK (7)			
Grissim Anderson	6-2, 223	Sr.	2V
Travis Bates	5-11, 199	R-Fr.	SQ
Jaylen Coleman	6-1, 204	Gr.	4٧
Marquise Collins	5-9, 195	Fr.	HS
Peyton Jones	5-10, 201	Fr.	HS
Jaquez Moore	5-10, 201	Jr.	2V
Jordan Waters	6-0, 219	Gr.	3V
WIDE DECEIVED (17)			

WIDE RECEIVER (17)			
Edwin Barnes III	6-1, 190	Sr.	1V
Malik Bowen-Sims	6-2, 198	Sr.	3٧
Sean Brown	5-8, 160	Fr.	HS
Quran Boyd	5-10, 189	Fr.	HS
Jalon Calhoun	5-11, 191	R-Sr.	4٧
Apollos Cook	6-3, 209	Fr.	HS
Sahmir Hagans	5-10, 185	R-So.	2V
Trevor Horton	5-8, 198	Gr.	1V
Spencer Jones	6-4, 197	Fr.	HS
Nick Lampert	6-0, 181	Jr.	SQ
Beau Lilly III	6-2, 190	Fr.	HS
Jordan Moore	6-0, 195	Jr.	2V
Eli Pancol	6-3, 205	Gr.	4٧
Jontavis Robertson	5-11, 190	Sr.	31
William Robertson	6-1, 194	Sr.	1V
Hayes Sutton	6-1, 197	Gr.	TRF
Mehki Wall	5-9, 173	R-Fr.	SQ

TIGHT END (6)			
Cade Anders	6-2, 227	R-Fr.	SQ
Vance Bolyard	6-5, 235	Fr.	HS
Nicky Dalmolin	6-4, 241	Sr.	3V
Vincent Drolet	6-5, 225	Fr.	HS
Cole Finney	6-7, 260	R-Jr.	3٧
Jake Taylor	6-5, 235	R-Fr.	SQ

OFFENSIVE LINEMEN	l (16)		
Graham Barton	6-5, 314	Sr.	3٧
Matt Craycraft	6-3, 302	R-Fr.	SQ
Caleb Dorris	6-6, 270	Fr.	HS
Scott Elliott	6-3, 297	Gr.	TRF
Matt Eylander	6-4, 253	Gr.	SQ
Ben Hoitink	6-4, 301	Gr.	TRF
Jake Hornibrook	6-5, 300	Gr.	TRF
Ethan Hubbard	6-6, 291	Fr.	HS
Jake Long	6-3, 324	Gr.	TRF
Reagan McCranie	6-2, 308	Fr.	HS
Maurice McIntyre	6-2, 314	Gr.	4٧
Jacob Monk	6-3, 320	Gr.	4٧
Max Norton	6-4, 299	Gr.	TRF
Brian Parker II	6-5, 300	R-Fr.	SQ
Calib Perez	6-5, 303	R-Jr.	2V
Justin Pickett	6-7, 317	R-So.	1V

DEFENSIVE TACKLE (8)			
David Anderson	6-4, 283	Fr.	HS
Brock Benton	6-4, 247	Fr.	HS
Tony Boggs	6-4, 271	Fr.	HS
DeWayne Carter	6-3, 305	R-Sr.	3V
Ja'Mion Franklin	6-2, 309	R-Sr.	2V*
Aaron Hall	6-4, 277	So.	1V
Aeneas Peebles	6-1, 286	Sr.	3V
Terry Simmons Jr.	6-2, 304	Fr.	HS
•			

DEFENSIVE END (10)			
Vincent Anthony Jr.	6-6, 246	So.	1V
Desmond Aladuge	6-4, 252	Fr.	HS
Sean Kelly	6-2, 240	Gr.	TRF
Anthony Nelson	6-2, 258	Gr.	1V*
R.J. Oben	6-4, 260	R-Sr.	31
Kevin O'Connor	6-4, 234	Fr.	HS
Michael Reese	6-3, 262	R-Jr.	31
Ryan Smith	6-2, 232	Sr.	31
Semaj Turner	6-3, 256	Fr.	HS
Wesley Williams	6-3, 278	R-Fr.	SQ
-			

LINEBACKER (11)			
Cam Dillon	6-2, 234	Gr.	1V*
Memorable Factor	5-11, 215	So.	SQ
Tre Freeman	6-0, 231	R-So.	1V
Jeremiah Hasley	6-3, 239	R-Fr.	SQ
Joe Heffernan	6-2, 227	Gr.	TRF
Kendall Johnson	6-3, 205	Fr.	HS
Dorian Mausi	6-2, 233	Sr.	31
Luke Mergott	6-3, 224	Fr.	HS
Nick Morris Jr.	6-3, 231	R-So.	SQ
Carter Wyatt	6-1, 233	R-Fr.	SQ
Jack Yates	6-0, 211	So.	SQ

CURNERDACK (IU)			
Quentin Ajiero	5-10, 179	Fr.	HS
Al Blades Jr.	6-1, 195	Gr.	TRF
Brandon Hersh	6-1, 186	Sr.	SQ
Myles Jones	6-4, 194	Gr.	TRF
Moussa Kane	6-1, 186	Fr.	HS
Joshua Pickett	6-0, 191	Jr.	2V
Chandler Rivers	5-10, 178	So.	1V
Kimari Robinson	5-10, 178	Fr.	HS
Jaden Watkins	6-0, 189	R-Fr.	SQ
Khilan Walker	5-9, 177	Sr.	1V

NICKEL (3)			
Cameron Bergeron	6-0, 189	Jr.	2V
Placide Djungu-Sungu	6-1, 194	R-So.	SQ
Brandon Johnson	5-10, 180	Jr.	2V

SAFETY (10)			
Dawson Andrew	5-11, 189	So.	SQ
Leon Griffin III	5-11, 188	Fr.	HS
River Hanson	6-1, 202	Fr.	HS
James Hopson II	6-0, 190	Sr.	1V
Isaiah Fisher-Smith	5-11, 203	Sr.	3V
Terry Moore	6-1, 196	So.	1V
Kenzy Paul	6-0, 200	R-Fr.	SQ
Jaylen Stinson	5-8, 177	Sr.	3V
DaShawn Stone	6-3, 187	Fr.	HS
George Wright	5-11, 199	So.	SQ
-			

(Listeu Alphabetically)			
KICKER (3)			
Charlie Ham	6-2, 200	Gr.	31
Ryan Degyansky	5-11, 193	Fr.	HS
Todd Pelino	6-2, 190	So.	1V
LONG SNAPPER (3)			
Curtis Cooper	6-2, 221	Jr.	SQ
Casey Donahue	6-4, 213	Jr.	SQ
Jack Ronilo	6-1, 206	Fr.	HS
PUNTER (2)			
Ryan Degyansky	5-11, 193	Fr.	HS
Porter Wilson	6-5, 231	Gr.	3٧

PLAYERS

Name	Page
Quentin Ajiero	8
Desmond Aladuge	8
Cade Anders	8
David Anderson	8
Grissim Anderson	8
Dawson Andrew	9
Vincent Anthony Jr.	9
Edwin Barnes III	9
Graham Barton	10
Travis Bates	10
Henry Belin IV	10
Brock Benton	11
Cameron Bergeron	11
Al Blades Jr.	11-12
Tony Boggs	12
Vance Bolyard	13
Malik Bowen-Sims	13
Quran Boyd	13
Sean Brown	14
Jalon Calhoun	14-15
DeWayne Carter	15-16
Jaylen Coleman	17

Name	Page
Marquise Collins	18
Apollos Cook	18
Curtis Cooper	18
Matt Craycraft	18
Nicky Dalmolin	19
Ryan Degyansky	19
Cam Dillon	20
Placide Djungu-Sungu	20-21
Casey Donahue	21
Caleb Dorris	21
Vincent Drolet	21
Scott Elliott	22
Matt Eylander	22
Memorable Factor	22
Cole Finney	22-23
Isaiah Fisher-Smith	23
Ja'Mion Franklin	24
Tre Freeman	24-25
Leon Griffin III	25
Sahmir Hagans	25-26
Aaron Hall	26
Charlie Ham	26-27

Name	Page
River Hanson	27
Jeremiah Hasley	28
Joe Heffernan	28
Brandon Hersh	28
Ben Hoitink	28
James Hopson II	29
Jake Hornibrook	29
Trevor Horton	29
Ethan Hubbard	29
Brandon Johnson	30
Kendall Johnson	30
Myles Jones	31
Peyton Jones	32
Spencer Jones	32
Moussa Kane	32
Sean Kelly	32
Nick Lampert	32
Riley Leonard	33-34
Beau Lilly III	34
Grayson Loftis	34
Jake Long	34
Dorian Mausi	35

Name	Page
Reagan McCranie	35
Maurice McIntyre	36
Luke Mergott	36
Jacob Monk	36-37
Jaquez Moore	37
Jordan Moore	38
Terry Moore	39
Nick Morris Jr.	39
Anthony Nelson	39-40
Max Norton	40
R.J. Oben	40-41
Kevin O'Connor	41
Eli Pancol	41-42
Brian Parker II	42
Kenzy Paul	43
Aeneas Peebles	43
Todd Pelino	44
Calib Perez	44
Joshua Pickett	44-45
Justin Pickett	45
Michael Reese	45-46
Chandler Rivers	46

Name	Page
Jontavis Robertson	46-47
William Robertson	47
Kimari Robinson	48
Jack Ronilo	48
Terry Simmons Jr.	48
Ryan Smith	48-49
Jaylen Stinson	49-50
DaShawn Stone	50
Hayes Sutton	50
Jake Taylor	51
Donald Tomlin	51
Semaj Turner	51
Khilan Walker	51
Mehki Wall	52
Jordan Waters	52-53
Jaden Watkins	53
Wesley Williams	53
Porter Wilson	53-54
George Wright	54
Carter Wyatt	55
Jack Yates	55
·	-



14Quentin Ajiero

CB • 5-10, 179 • FR.

ACWORTH, GA.

NORTH COBB HIGH SCHOOL

2023: Incoming cornerback ... enrolled at Duke in January, 2023.

PRIOR TO DUKE: Lettered three seasons at North Cobb under coach Shane Queen ... rated a three-star prospect by ESPN.com, 247Sports.com and Rivals.com ... listed as the No. 89 prospect from the state of Georgia by Rivals.com ... charted as the No. 93 cornerback nationally according to ESPN.com ... compiled 100 career tackles, 13 PBUs and one INT ... helped North Cobb to a 29-7 record, including three state playoff appearances ... named all-state and all-region ... tabbed the defensive captain during junior season.

PERSONAL: Born September 16, 2004 ... son of Fred and Ego Ajiero ... brother, Tyler, is a current member of the football program at Valdosta State University.



25Desmond Aladuge

DE • 6-4, 252 • FR.
MILFORD, DEL.
MILFORD SENIOR HIGH SCHOOL

2023: Incoming defensive end ... enrolled at Duke in January, 2023.

PRIOR TO DUKE: Lettered four seasons at Milford under coach Shaun Strickland ... rated a three-star prospect by ESPN.com, 247Sports.com and Rivals.com ... listed as the No. 113 edge in the country by 247Sports.com ... charted as the No. 1 prospect from the state of Delaware according to ESPN.com ... compiled 116 career tackles, 59 TFL, 31 sacks and 69 QB pressures ... added five forced fumbles and nine fumble recoveries ... during senior season, named unanimous lineman of the year as well as first team all-district as both a defensive end and offensive tackle ... garnered second team all-district nod as a punter ... also lettered four seasons in basketball.

PERSONAL: Born December 28, 2004 ... son of Kola and Lula-Lynn Aladuge.



16
Cade Anders
TE • 6-2, 227 • R-FR.

TIFTON, GA.

TIFT COUNTY HIGH SCHOOL (USMAPS)


2023: Returning tight end.

2022: Did not see game action.

PRIOR TO DUKE: Spent the 2021 season at the United States Military Academy Preparatory School (USMAPS) ... started all nine games, leading USMAPS to its first undefeated season ... lettered three years at Tift County under head coach and father Ashley Anders ... tabbed a three-star prospect by 247Sports.com ... started in 33 consecutive games to close career

... recorded four receptions for 55 yards and 11 tackles with two sacks during shorted senior year due to the COVID-19 pandemic ... two-time all-state and three-time all-region honoree ... named to the Blue-Gray All-American bowl as a senior ... selected the region 1-7A utility player of the year as a junior ... also lettered two seasons in basketball and four seasons in track & field ... two-time regional champion in shot put and regional champion in discus ... placed third at the GHSA 7A state meet in shot put and ninth in discus ... graduated holding the school and regional record in shot put.

PERSONAL: Born January 21, 2003 ... son of Ashley and Sheri Anders ... dad is the current defensive coordinator at Lowndes High School, also served on staff at Colquitt County High School (2020-21), Tift County High School (2013-19), Murray State University (2010-12), Georgia Southern University (2008-09), Valdosta State University (2003-07), Holmes Community College (2001-02), and Auburn University (1999-2000).



51David Anderson

DT • 6-4, 283 • FR.
HAMPTON, VA.
KECOUGHTAN HIGH SCHOOL

2023: Incoming defensive tackle.

PRIOR TO DUKE: Lettered four seasons at Kecoughtan under head coach Jeff Super ... rated a three-star prospect by ESPN.com, 247Sports.com and Rivals.com ... listed as the No. 128 defensive lineman in the country by Rivals.com ... charted as the No. 30 and No. 38 prospect from the state of Virginia according to 247Sports.com and Rivals.com, respectively ... helped Kecoughtan to an 8-4 record during senior season, including an appearance in the regional semifinals ... collected 18 sacks and three forced fumbles in prep career ... named first team all-district as both an offensive and defensive lineman ... also lettered in track & field and basketball ... earned the 2022 indoor and outdoor shotput state championship titles.

PERSONAL: Born May 1, 2005 ... son of Lewis and Sueann Anderson.



41 Grissim Anderson

RB • 6-2, 223 • SR. KNOXVILLE, TENN. WEBB SCHOOL

2023: Returning running back ... in seven career games, returned one kickoff for eight yards ... has played 31 career snaps.

2022: Did not see game action.

2021: Played in five games, seeing action against Georgia Tech, Virginia, Wake Forest, Pittsburgh and Louisville ... returned one kickoff for eight yards at Virginia ... on the field for 29 snaps.

2020: Played in two games ... saw action against Charlotte and Florida State ... recorded one tackle on special teams at Florida State ... on the field for two snaps.

PRIOR TO DUKE: Lettered two years at Webb School of Knoxville under head coach David Meske ... helped lead the Spartans to the state playoffs both years ... recorded 87 tackles, two INTs and three forced fumbles ... amassed 792 all purpose yards with 10 TDs in addition to 74 tackles and four forced fumbles during senior season ... two-time all-region honoree ... lettered two seasons in baseball as a left fielder ... two-year letterwinner in basketball as a shooting guard, reaching the state championship as a sophomore.

PERSONAL: Born June 2, 2001 ... majoring in political science while minoring in psychology and economics ... son of Dee and Anne Anderson ... sister, Carter, was a member of the University of Georgia's equestrian team (2018-19-20-21).



33

Dawson Andrew

S • 5-11, 189 • SO.
BUFORD, GA.
BUFORD HIGH SCHOOL

2023: Returning safety.

2022: Did not see game action.

PRIOR TO DUKE: Lettered three seasons at Buford under head coach Bryant Appling ... helped Buford to an overall record of 42-3 and three consecutive state championships ... compiled 62 tackles, three caused fumbles and one fumble recovery during high school career ... named all-county as a senior ... also lettered four seasons in lacrosse as a midfielder, earning first team all-county as a junior and senior ... was also named an *Inside Lacrosse* All-Star and Nike National All Star ... helped Buford to a regional championship.

PERSONAL: Born November 22, 2003 ... son of Paul and Sandy Andrew.



19
<u>Vincent Anthony Jr.</u>
DE • 6-6, 246 • S0.

DURHAM, N.C.

JORDAN HIGH SCHOOL

2023: Returning starter at defensive end ... in 13 career games (12 starts), has compiled 28 tackles, 2.5 TFLs, 0.5 sacks, one fumble recovery, three QB pressures and two PBUs ... recorded 2+ tackles 10 times, including a career-best four tackles against UCF in the 2022 Military Bowl ... tallied fumble recovery against North Carolina A&T in 2022 ... has played 490 career snaps.

2022: Academic All-ACC selection ... recipient of the team's Rookie of the Year Award ... saw action in all 13 games, making 12 starts ... compiled 28 tackles, 2.5 TFLs, 0.5 sacks, one fumble recovery, three QB pressures and two PBUs ... posted 1+ tackle in 11-of-13 games, including a season-best four against UCF in the Military Bowl ... recorded 2+ tackles 10 times ... tallied 1.0 TFL in back-to-back contests against Northwestern and North Carolina A&T ... assisted on lone sack against Wake Forest ... tallied fumble recovery against North Carolina A&T ... registered one PBU in contests with Northwestern and Georgia Tech, while earning one QB pressure against Temple, Northwestern and Virginia ... helped Duke rank fourth in the ACC in rushing defense, allowing just 121.08 yards per outing, and held 5-of-12 opponents to under 100 yards rushing for an average of just 3.73 yards per carry with eight rushing scores ... on the field for 490 snaps ... enrolled at Duke in January, 2022.

PRIOR TO DUKE: Lettered three years at Jordan under coaches Anthony Barbour and Justin Allred ... rated a three-star prospect by ESPN.com, 247Sports.com and Rivals.com ... listed as the No. 74 defensive end in the country by ESPN.com ... ranked as the No. 24 and No. 26 prospect from the state of North Carolina according to ESPN.com and 247Sports.com, respectively ... compiled 127 tackles, 39.0 TFL, 19.0 sacks, 54 QB pressures, four forced fumbles and four fumble recoveries during final two seasons ... added seven blocked field goals ... two-time team captain and all-conference selection, as well as Jordan's defensive player of the year recipient ... named to the 4A All-State Second Team ... participated in the All-American Bowl on Jan. 8, 2022 in San Antonio, Texas.

PERSONAL: Born April 26, 2004 ... son of Vincent and Bonnye Anthony Sr. ... father was a two-year letterwinner on the football team at North Carolina Central University (1987-88).

STATISTICS	ST	AΤ	IST	ICS
------------	----	----	-----	-----

2222										
2022										
Opponent	Solo	Ast	Total	TFL	QBS	INT	PBU	CF	FR	QBH
Temple ¹	0	1	1	0.0-0	0.0-0	0	0	0	0	1
Northwestern ²	2	0	2	1.0-7	0.0-0	0	1	0	0	1
North Carolina A&T3	2	0	2	1.0-3	0.0-0	0	0	0	1	0
Kansas ⁴	3	0	3	0.0-0	0.0-0	0	0	0	0	0
Virginia ⁵	0	3	3	0.0-0	0.0-0	0	0	0	0	1
Georgia Tech ⁶	2	0	2	0.0-0	0.0-0	0	1	0	0	0
North Carolina ⁷	1	1	2	0.0-0	0.0-0	0	0	0	0	0
Miami ⁸	2	1	3	0.0-0	0.0-0	0	0	0	0	0
Boston College ⁹	0	0	0	0.0-0	0.0-0	0	0	0	0	1
Virginia Tech ¹⁰	0	0	0	0.0-0	0.0-0	0	0	0	0	0
Pittsburgh ¹¹	0	3	3	0.0-0	0.0-0	0	0	0	0	0
Wake Forest	0	3	3	0.5-4	0.5-4	0	0	0	0	0
UCF ¹²	2	2	4	0.0-0	0.0-0	0	0	0	0	0

Year	G/GS	Solo	Ast	Total	TFL	QBS	INT	PBU	CF	FR	QBH
2022	13/12	14	14	28	2.5-14	0.5-4	0	2	0	1	4
Total	13/12	14	14	28	2 5-14	0 5-4	0	2	0	1	4



23Edwin Barnes III

WR • 6-1, 190 • SR.
CHARLOTTE, N.C.
COVENANT DAY SCHOOL

2023: Returning wide receiver.

2022: Did not see game action.

2021: Did not see game action.

2020: Did not see game action.

PRIOR TO DUKE: Lettered two seasons at Covenant Day School under head coaches Chris James and Pete McSparin ... reached the state playoffs both seasons ... totaled 854 all-purpose yards and six TDs in addition to 27 tackles and one INT as a junior ... amassed 704 rushing yards, 159 receiving yards and seven TDs as a senior ... also added 47 tackles and three INTs ... lettered two seasons in track, primarily as a sprinter ... set the 4x100 school record as a senior.

PERSONAL: Born December 9, 2001 ... majoring in mechanical engineering and pursuing a certificate in aerospace engineering ... son of Edwin and Wallace Barnes II.



62Graham Barton

OL • 6-5, 314 • SR.
BRENTWOOD, TENN.
RAVENWOOD HIGH SCHOOL

2023: Returning starter at left tackle ... preseason All-America selection by Athlon Sports (2nd team), Phil Steele's College Football Preview (2nd team) and Walter Camp (HM) ... preseason All-ACC selection by Athlon Sports (1st team), Phil Steele's College Football Preview (1st team) and Pro Football Focus (1st team) ... in 31 career games (30 starts), has played 2,160 snaps.

2022: Honorable mention All-America pick by *Phil Steele* ... First Team All-ACC selection ... Academic All-ACC and CSC Academic All-District honoree ... recipient of the program's Offensive Lineman of the Year Award ... started all 13 games at left tackle, helping the offense accumulate 2,394 rushing and 3,010 passing yards ... helped Duke register 31 rushing TDs, which set the program record for a single season ... anchored an offensive line unit rank first in the ACC in sacks allowed (17) and TFL allowed (51) ... created paths for four Blue Devils to rush for 400+ yards, a first in program history ... held a *Pro Football Focus* grade of 88.2, which ranked fifth nationally among offensive tackles and was the only Power 5 tackle to earn 85.0 grades as both a pass blocker and a run blocker ... on the field for 916 snaps.

2021: Academic All-ACC selection ... recipient of the program's Mike Suglia Award, an honor presented annually to a second-year member of the Duke football program who best exemplifies the qualities of the late Mike Suglia ... started in all 12 games at left tackle ... helped the offensive line finish sixth in the ACC in fewest sacks allowed with 27, while protecting an offense that accumulated 5,011 yards of total offense ... also created paths for RB Mataeo Durant to rush for a program single-season record 1,241 yards ... blocked for an aerial attack that threw for over 2,800+ yards for the 12th time in the last 13 seasons ... on the field for 810 snaps.

2020: Second team freshman All-America pick by *The Athletic* ... recipient of the program's Sonny Falcone Award, an honor presented annually to offensive, defensive, and developmental members for their year-round commitment to strength and conditioning ... played in final six games (five starts) as Duke's center after season-ending injuries to Jack Wohlabaugh and Will Taylor ... helped block for an attack that averaged 379.7 yards of total offense per game ... created paths for RBs Durant and Deon Jackson to record four and two games with over 100+ rushing yards, respectively ... helped the Duke offense register 33 total TDs, including 19 via the ground game ... blocked for an aerial attack that threw for over 2,400+ yards ... on the field for 434 snaps.

PRIOR TO DUKE: Lettered four years at Ravenwood under coach Matthew Daniels ... consensus three-star prospect by ESPN.com, 247Sports.com and Rivals.com ... listed by 247Sports.com as the No. 14 offensive guard in the nation and No. 9 overall prospect in the state of Tennessee ... 2019 Offensive Lineman of the Year, three-time all-region selection, two-time all-midstate honoree, and two-time all-state pick ... helped Ravenwood to a 41-13 record, including the state championship in 2019 ... also lettered two years in lacrosse.

PERSONAL: Born June 1, 2002 ... majoring in public policy while minoring in sociology and pursuing a certificate in markets and management ... son of Philip and Heather Barton.



19 Travis Bates

RB • 5-11, 199 • R-FR. TAMPA, FLA. BERKELEY PREP

2023: Returning running back ... has seen action in four career games ... has played 55 career snaps.

2022: Played in four games, seeing action against Kansas, Virginia, Boston College, and UCF ... recorded two tackles on special teams against Virginia ... on the field for 55 snaps.

PRIOR TO DUKE: Lettered four years at Berkeley Prep under head coach Dominic Ciao ... tabbed as a three-star recruit by 247sports.com and Rivals.com ... listed as the No. 36 running back in the country by Rivals.com ... amassed 3,845 rushing yards in 44 career games ... rushed for 2,045 yards as a senior, the second-most rushing yards in school history ... led Berkeley Prep to a 35-9 record, including a 12-1 mark as a senior ... helped the Buccaneers to an appearance in the 2021 Florida state championship game ... all-conference selection and offensive player of the year as a senior ... lettered two seasons in track & field ... placed first in the long jump at the district championships and graduated with the third-best distance in Berkeley Prep history.

PERSONAL: Born September 15, 2003 ... son of Travis and Lashawn Bates ... cousin, Julius Peppers, was a three-year letterwinner (1999-2000-01) as a defensive end at the University of North Carolina, awarded the Lombardi and Bednarik Awards, in three seasons finished second at Carolina in career sacks and TFL, named a two-time All-America honoree (2000 and 2001 [unanimous]), was selected as the second overall pick in the 2002 NFL Draft by the Carolina Panthers and played 17 professional seasons with the Panthers (2002-09; 2017-18), Chicago Bears (2010-13), and Green Bay Packers (2014-16), was a nine-time NFL Pro Bowl selection, was inducted into the North Carolina Sports Hall of Fame in 2021.



3 <u>Henry Belin IV</u>

QB • 6-3, 210 • R-FR.

NEW YORK, N.Y.

CARDINAL HAYES HIGH SCHOOL

2023: Returning quarterback ... in one career game against North Carolina A&T in 2022, completed five-of-six pass attempts for 43 yards ... recorded a career-long 18 yard pass to WR Luca Diamont against the Aggies ... has played 21 career snaps.

2022: Saw action in one game against North Carolina A&T ... completed five-of-six pass attempts for 43 yards ... recorded a career-long 18 yard pass to WR Luca Diamont against the Aggies ... on the field for 21 snaps.

PRIOR TO DUKE: Lettered three seasons at Cardinal Hayes under coach C.J. O'Neil ... rated a three-star prospect by ESPN.com, 247Sports.com and Rivals.com ... listed as the No. 32 pocket passer in the country by ESPN.com ... ranked as the No. 3 and No. 4 prospect from the state of New York by ESPN.com and 247Sports.com, respectively ... finished 382-of-627 passing for 6,000 yards and 55 TDs ... added 90 rushes for 593 yards and 13 scores ... helped Cardinal Hayes to a 17-11 record, including two state playoff appearances ... named two-time first team all-state and all-city, while being selected the NYCHSFL AAA Championship Game MVP as a sophomore.

PERSONAL: Born May 14, 2004 ... son of Henry and Rita Belin III ... father lettered three seasons in football at Vanderbilt University (1984-85-86).

G/GS	Comp	Att	Pct.	Yards	TD	INT	Lg	
1/0	5	6	.833	43	0	0	18	
1/0	5	6	.833	43	0	0	18	
G/GS	Rush	Yards	Avg.	TD	Lg			
1/0	3	-16	-5.30	0	0			
1/0	3	-16	-E 20	^	0			
	1/0 1/0 3/GS	1/0 5 1/0 5 6/GS Rush 1/0 3	1/0 5 6 1/0 5 6 G/GS Rush Yards 1/0 3 -16	1/0 5 6 .833 1/0 5 6 .833 6/GS Rush Yards Avg. 1/0 3 -16 -5.30	1/0 5 6 .833 43 1/0 5 6 .833 43 6/GS Rush Yards Avg. TD 1/0 3 -16 -5.30 0	1/0 5 6 .833 43 0 G/GS Rush Yards Avg. TD Lg 1/0 3 -16 -5.30 0 0	1/0 5 6 .833 43 0 0 1/0 5 6 .833 43 0 0 G/GS Rush Yards Avg. TD Lg 1/0 3 -16 -5.30 0 0	1/0 5 6 .833 43 0 0 18 1/0 5 6 .833 43 0 0 18 G/GS Rush Yards Avg. TD Lg 1/0 3 -16 -5.30 0 0



92 Brock Benton

DT • 6-4, 247 • FR.

CHARLOTTE, N.C.

CHARLOTTE CHRISTIAN SCHOOL

2023: Incoming defensive tackle.

PRIOR TO DUKE: Lettered three years at Charlotte Christian Academy for head coach Jason Estep ... helped guide Charlotte Christian to a 21-10 record, including three consecutive playoff appearances ... accounted for 63 career solo tackles and 51 assisted tackles, while garnering 21 total TFLs ... recorded a career-high 13 TFLs during senior year ... named two-time second team all-conference.

PERSONAL: Born July 19, 2004 ... son of Patrick and Erin Benton.



4Cameron Bergeron

N • 6-0, 189 • JR. ALBANY, GA. WESTOVER HIGH SCHOOL

2023: Returning nickel ... in 20 career games, credited with two tackles ... recorded one caused fumble and one fumble recovery against Miami in 2022 ... has played 215 career snaps.

2022: Played in eight games, missing the Temple, Virginia Tech, Pittsburgh, Wake Forest and UCF games ... finished with one tackle against Miami ... tallied one caused fumble and one fumble recovery against the Hurricanes ... on the field for 102 snaps.

2021: Played in all 12 games ... recorded one tackle against Northwestern ... on the field for 113 snaps, primarily on special teams.

PRIOR TO DUKE: Lettered three seasons at Westover under coach Olten Downs ... rated a three-star prospect by ESPN.com, 247Sports.com and Rivals.com ... listed as the No. 55 cornerback in the country by ESPN.com ... totaled 47 tackles, while helping Westover to the state playoffs as a senior ... finished prep career with two INTs, returning one for a TD ... also a three-year letterwinner in track.

PERSONAL: Born October 11, 2002 ... majoring in African & African American studies while minoring in evolutionary anthropology and sociology ... son of Troy Bergeron and Sharee Downs ... father played in the NFL for the Atlanta Falcons, Buffalo Bills and Dallas Cowboys and in the Arena Football League for the Columbus Wardogs, Georgia Force and Cleveland Gladiators from 2004-11 ... stepfather, Olten Downs, played football at Tennessee State University (2002-03-04-05) before coaching at the University of Georgia (2015-16) and Georgia Southern University (2017) and currently is the head coach at New Manchester High School.

STATISTICS

2021										
Opponent	Solo	Ast	Total	TFL	QBS	INT	PBU	CF	FR	QBH
Charlotte	0	0	0	0.0-0	0.0-0	0	0	0	0	0
North Carolina A&T	0	0	0	0.0-0	0.0-0	0	0	0	0	0
Northwestern	1	0	1	0.0-0	0.0-0	0	0	0	0	0
Kansas	0	0	0	0.0-0	0.0-0	0	0	0	0	0
North Carolina	0	0	0	0.0-0	0.0-0	0	0	0	0	0
Georgia Tech	0	0	0	0.0-0	0.0-0	0	0	0	0	0
Virginia	0	0	0	0.0-0	0.0-0	0	0	0	0	0
Wake Forest	0	0	0	0.0-0	0.0-0	0	0	0	0	0
Pittsburgh	0	0	0	0.0-0	0.0-0	0	0	0	0	0
Virginia Tech	0	0	0	0.0-0	0.0-0	0	0	0	0	0
Louisville	0	0	0	0.0-0	0.0-0	0	0	0	0	0
Miami	0	0	0	0.0-0	0.0-0	0	0	0	0	0

2022										
Opponent	Solo	Ast	Total	TFL	QBS	INT	PBU	CF	FR	QBH
Temple		- DNP -								
Northwestern	0	0	0	0.0-0	0.0-0	0	0	0	0	0
North Carolina A&T	0	0	0	0.0-0	0.0-0	0	0	0	0	0
Kansas	0	0	0	0.0-0	0.0-0	0	0	0	0	0
Virginia	0	0	0	0.0-0	0.0-0	0	0	0	0	0
Georgia Tech	0	0	0	0.0-0	0.0-0	0	0	0	0	0
North Carolina	0	0	0	0.0-0	0.0-0	0	0	0	0	0
Miami	1	0	1	0.0-0	0.0-0	0	0	1	1	0
Boston College	0	0	0	0.0-0	0.0-0	0	0	0	0	0
Virginia Tech		- DNP -								
Pittsburgh		- DNP -								
Wake Forest		- DNP -								
UCF		- DNP -								

Year	G/GS	Solo	Ast	Total	TFL	QBS	INT	PBU	CF	FR	QBH
2021	12/0	1	0	1	0.0-0	0.0-0	0	0	0	0	0
2022	8/0	1	0	1	0.0-0	0.0-0	0	0	1	1	0
Total	20/0	2	0	2	0.0-0	0.0-0	0	0	1	1	0



7 Al Blades Jr.

CB • 6-1, 195 • GR.
FORT LAUDERDALE, FLA.
UNIVERSITY SCHOOL (MIAMI)

2023: Graduate transfer from the University of Miami ... in 49 career games (15 starts), has registered 93 tackles, 1.5 TFL, four INTs, 14 PBUs, and one blocked punt ... registered a career-high eight tackles in the 2019 Walk-On's Independence Bowl against Louisiana Tech ... tallied four career INTs (two in 2019 and 2020) ... participated in three bowl games (2018 New Era Pinstripe, 2019 Walk-On's Independence, and 2020 Cheez-It).

PRIOR TO DUKE: Five-year member (2018-19-20-21-22) and four-year letterwinner (2018-19-20-22) at Miami ... in 49 career games (15 starts), registered 93 tackles, 1.5 TFL, four INTs, 14 PBUs, and one blocked punt ... registered a career-high eight tackles in the 2019 Walk-On's Independence Bowl against Louisiana Tech ... tallied four career INTs (two in both 2019 and 2020) ... participated in three bowl games (2018 New Era Pinstripe, 2019 Walk-On's Independence, and 2020 Cheez-It) ... logged one interception against Central Michigan and Louisville in 2019 and Louisville and Florida State in 2020 ... blocked one punt against Louisville in 2019 ... played two years at University School under coach Daniel Luque and two years at St. Thomas Aguinas under coach Roger Harriott ... consensus four-star prospect by ESPN.com, 247Sports.com and Rivals.com ... rated as No. 67 overall recruit in the country by ESPN.com ... listed as eighth-best cornerback in country and 20th-best prospect in state of Florida by ESPN.com ... charted the No. 12 cornerback, No. 21 player in Florida and 97th-prospect regardless of position by 247Sports.com ... rated 10th-best cornerback, 13th player in Florida and 59 overall prospect by Rivals.com ... in 34 career high school varsity games, totaled over 140 career tackles, including 98 solo stops ... won the 2016 Florida Class 7A State Championship with St. Thomas Aquinas ... selected to 2018 Under Armour All-America Game in Orlando, Fla and participated in The Opening event in summer of 2017.

PERSONAL: Born October 24, 1999 ... graduated from Miami in December 2022, with a degree in public relations and a minor in theatre arts ... enrolled in Duke's continuing studies program ... son of Katisha Rose and the late Al Blades and Brian and Tisha Blades ... father lettered three seasons in football at the University of Miami (1998-99-2000), twice earned All-Big East honors as a safety in 1999 and 2000 and played professionally for two seasons with the NFL's San Francisco 49ers (2001-02) ... uncle, Brian Blades, lettered four seasons in football at the University of Miami (1984-85-86-87), helped the Hurricanes to a national championship and a Fiesta Bowl win in 1987, graduated second all-time in career touchdowns with 15, was drafted in the second round of the 1988 NFL Draft by the Seattle Seahawks and spent 11 seasons with the organization (1988-98), compiling 581 receptions for 7,620 yards and 34 TDs in 156 career games while earning Pro Bowl honors in 1989 ... uncle, Bennie Blades, lettered three seasons in football at the University of Miami (1985-86-87), earned First Team All-America honors in both 1986 and 1987, received the Jim Thorpe Award as college football's best defensive back in 1987, led Miami to the national championship and a 12-0 record in 1987, ended his Miami career as the school's all-time leader with 19 interceptions and 305 interception return yards, set school records for most

consecutive games with an interception (five), total tackles by a safety (286), and unassisted tackles by a safety (155), led the nation in interceptions in 1986 (0.91 per game) and was a first round draft choice of the Detroit Lions (third pick overall) in the 1988 NFL Draft and spent 10 seasons in the NFL with the Lions (1988-96) and Seattle Seahawks (1997), compiling 860 tackles, nine forced fumbles, 11 fumble recoveries, 14 INTs and one safety in 136 career games while garnering Pro Bowl honors in 1991 and earning induction into the College Football Hall of Fame in 2008, the University of Miami Football Ring of Honor in 2009 and the University of Miami Sports Hall of Fame in 1998 cousin, H.B. Blades, lettered four seasons at the University of Pittsburgh (2003-04-05-06), compiled 433 career tackles, earned First Team All-America honors in 2006, was a three-time First Team All-Big East selection (2004-05-06) and was selected the 2006 Big East Defensive Player of the Year before being drafted in the sixth round of 2007 NFL Draft by the Washington Redskins, spending four years with the organization (2007-10).

STATISTICS										
2018										
Opponent	Solo	Ast	Total	TFL	QBS	INT	PBU	CF	FR	QBH
LSU	2	0	2	0.0-0	0.0-0	0	0	0	0	0
Savannah State	0	1	1	0.0-0	0.0-0	0	0	0	0	0
Toledo	0	0	0	0.0-0	0.0-0	0	0	0	0	0
FIU	2	0	2	1.0-1	0.0-0	0	0	0	0	0
North Carolina	1	1	2	0.0-0	0.0-0	0	0	0	0	0
Florida State	1	0	1	0.0-0	0.0-0	0	0	0	0	0
Virginia	0	0	0	0.0-0	0.0-0	0	0	0	0	0
Boston College	0	1	1	0.0-0	0.0-0	0	0	0	0	0
Duke	0	0	0	0.0-0	0.0-0	0	0	0	0	0
Georgia Tech	0	0	0	0.0-0	0.0-0	0	0	0	0	0
Virginia Tech	1	0	1	0.0-0	0.0-0	0	0	0	0	0
Pittsburgh	2	0	2	0.0-0	0.0-0	0	0	0	0	0

0.0-0

0.0-0

2019										
Opponent	Solo	Ast	Total	TFL	QBS	INT	PBU	CF	FR	QBH
Florida ¹	3	1	4	0.0-0	0.0-0	0	0	0	0	0
North Carolina	1	1	2	0.0-0	0.0-0	0	0	0	0	0
Bethune-Cookman	0	4	4	0.0-0	0.0-0	0	0	0	0	0
Central Michigan	0	3	3	0.0-0	0.0-0	1	1	0	0	1
Virginia Tech	1	0	1	0.0-0	0.0-0	0	0	0	0	0
Virginia	3	1	4	0.0-0	0.0-0	0	1	0	0	0
Georgia Tech	2	0	2	0.0-0	0.0-0	0	0	0	0	0
Pittsburgh ²	4	0	4	0.0-0	0.0-0	0	1	0	0	0
Florida State ³	0	0	0	0.0-0	0.0-0	0	0	0	0	0
Louisville ⁴	2	2	4	0.0-0	0.0-0	1	1	0	0	0
FIU ⁵	0	0	0	0.0-0	0.0-0	0	1	0	0	0
Duke ⁶	0	0	0	0.0-0	0.0-0	0	0	0	0	0
Louisiana Tech ⁷	6	2	8	0.0-0	0.0-0	0	1	0	0	0

2020										
Opponent	Solo	Ast	Total	TFL	QBS	INT	PBU	CF	FR	QBH
UAB ⁸	2	1	3	0.0-0	0.0-0	0	2	0	0	0
Louisville9	5	1	6	0.0-0	0.0-0	1	1	0	0	0
Florida State ¹⁰	1	0	1	0.0-0	0.0-0	1	0	0	0	0
Clemson ¹¹	4	0	4	0.0-0	0.0-0	0	1	0	0	0
Pittsburgh ¹²	0	1	1	0.0-0	0.0-0	0	2	0	0	0
Virginia ¹³	2	3	5	0.0-0	0.0-0	0	0	0	0	0
N.C. State ¹⁴	3	2	5	0.0-0	0.0-0	0	1	0	0	0
Virginia Tech	2	2	4	0.0-0	0.0-0	0	0	0	0	0
Duke		- DNP -	•							
North Carolina		- DNP -								
Oklahoma State		- DNP -								

2021										
Opponent	Solo	Ast	Total	TFL	QBS	INT	PBU	CF	FR	QBH
Alabama	1	1	2	0.5-2	0.0-0	0	0	0	0	0
Appalachian State	0	0	0	0.0-0	0.0-0	0	0	0	0	0
Michigan State		- DNP -								
Central Conn. State	0	2	2	0.0-0	0.0-0	0	0	0	0	0
Virginia		- DNP -								
North Carolina		- DNP -								
N.C. State		- DNP -								
Pittsburgh		- DNP -								
Georgia Tech		- DNP -								
Florida State		- DNP -								
Virginia Tech		- DNP -								
Duke		- DNP -								
2022										

Opponent	Solo	Ast	Total	TFL	QBS	INT	PBU	CF	FR	QBH
Bethune-Cookman	0	0	0	0.0-0	0.0-0	0	0	0	0	0
Southern Miss	0	1	1	0.0-0	0.0-0	0	0	0	0	0
Texas A&M	1	0	1	0.0-0	0.0-0	0	0	0	0	0
Middle Tennessee	0	0	0	0.0-0	0.0-0	0	0	0	0	0
North Carolina	0	0	0	0.0-0	0.0-0	0	0	0	0	0
Virginia Tech	0	0	0	0.0-0	0.0-0	0	0	0	0	0
Duke	4	1	5	0.0-0	0.0-0	0	1	0	0	0
Virginia ¹⁵	3	0	3	0.0-0	0.0-0	0	0	0	0	0
Florida State	0	0	0	0.0-0	0.0-0	0	0	0	0	0
Georgia Tech	0	0	0	0.0-0	0.0-0	0	0	0	0	0
Clemson	1	0	1	0.0-0	0.0-0	0	0	0	0	0
Pittsburgh		- DNP -								

Year	G/GS	Solo	Ast	Total	TFL	QBS	INT	PBU	CF	FR	QBH
2018	13/0	9	4	13	1.0-1	0.0-0	0	0	0	0	0
2019	13/7	22	14	36	0.0-0	0.0-0	2	6	0	0	1
2020	8/7	19	10	29	0.0-0	0.0-0	2	7	0	0	0
2021	3/0	1	3	4	0.5-2	0.0-0	0	0	0	0	0
2022	11/1	9	2	11	0.0-0	0.0-0	0	1	0	0	0
Total	48/15	60	33	93	1.5-3	0.0-0	4	14	0	0	1

NOTE: Played the 2018, 2019, 2020, 2021, and 2022 seasons at Miami

NOTE: Blocked one punt against Louisville (11/9/2019)



60 Tony BoggsDT • 6-4, 271 • FR.
WARTRACE, TENN.

BAYLOR SCHOOL

2023: Incoming defensive tackle.

PRIOR TO DUKE: Lettered two seasons at Cascade under head coach Jake Tyre and two seasons at the Baylor School under head coach Eric Kimery ... rated a three-star prospect by ESPN.com, 247Sports.com and Rivals.com ... listed as the No. 66 defensive tackle in the country by ESPN.com ... charted as the No. 28 and No. 36 prospect from the state of Tennessee according to ESPN.com and Rivals.com, respectively ... in two seasons at Cascade, compiled 105 tackles, 43 TFLs, and 22 sacks, while helping the team to 11 wins and a playoff appearance during sophomore year ... two-time all-region pick ... in two seasons at the Baylor School, recorded 50 tackles, 15 TFLs and eight sacks ... helped the Red Raiders to a state championship as a senior ... also lettered one season in basketball.

PERSONAL: Born July 8, 2005 ... son of Kevin Brown and Melissa Boggs.

Wisconsin



80Vance Bolyard

TE • 6-5, 235 • FR.

GREENSBORO, N.C.

NORTHERN GUILFORD HIGH SCHOOL

2023: Incoming tight end ... enrolled at Duke in January, 2023.

PRIOR TO DUKE: Lettered three years at Northern Guilford under head coach Erik Westberg ... rated a three-star prospect by ESPN.com, 247Sports.com and Rivals.com ... listed as the No. 23 tight end in the country by ESPN.com ... charted as the No. 23 and No. 29 prospect from the state of North Carolina according to Rivals.com and ESPN.com, respectively ... recorded 41 career receptions for 555 yards and nine TDs ... earned all-conference honors ... helped Northern Guilford to 9-2 ledger during junior season, including a playoff appearance ... also lettered two seasons in basketball and lacrosse.

PERSONAL: Born November 11, 2004 ... son of Joe and Karen Bolyard ... grandfather, Donald Koleber, lettered three seasons in football at Central Michigan University (1950-51-52) ... grandfather, Roy Bolyard, graduated from Duke in 1967 and earned a master's degree from Duke's Divinity School in 1968.



18Malik Bowen-Sims

WR • 6-2, 198 • SR.

MOUNT JULIET, TENN.

MOUNT JULIET SENIOR HIGH SCHOOL

2023: Returning wide receiver ... in 25 career games, has 10 receptions for 94 yards (9.40) ... posted a career-high three receptions against Virginia Tech in 2020 ... compiled a career-high 36 yards against the Hokies in 2020 ... tallied a career-long 13-yard reception in 2020 against Virginia Tech ... has played 259 career snaps.

2022: Played in 11 games, missing the Northwestern and Kansas contests ... recorded two receptions for 18 yards (9.00) ... registered a season-long 12-yard reception against North Carolina ... added one tackle on special teams ... on the field for 119 snaps.

2021: Played in seven games against North Carolina A&T, Kansas, Georgia Tech, Virginia, Virginia Tech, Louisville and Miami ... caught five passes for 40 yards (8.00) ... tallied a season-high two receptions for 13 yards at Virginia Tech ... on the field for 69 snaps.

2020: Played in seven games against Virginia, Virginia Tech, Syracuse, Charlotte, Georgia Tech, Miami and Florida State ... recorded three receptions for 36 yards (12.00), all against Virginia Tech ... on the field for 71 snaps ... enrolled at Duke in January, 2020.

PRIOR TO DUKE: Lettered three years at Mount Juliet Senior under coach Trey Perry ... consensus three-star prospect by ESPN.com, 247Sports.com and Rivals.com ... ranked by ESPN.com as the No. 24 overall prospect and No. 3 wide receiver in the state of Tennessee ... named to The Tennessean's Dandy Dozen in 2018-19 ... a two-time first team all-region selection and the region's offensive MVP in 2018 ... helped Mount Juliet to a 29-7 record and three trips to the state playoffs ... compiled 1,241 career yards on 72 receptions with 15 TDs.

PERSONAL: Born November 6, 2001 ... majoring in cultural anthropology while minoring in visual and media studies ... son of Chris and Michelle Sims.

STATISTICS								
2020								
Opponent	Rec	Yds	Lg	TD	Rush	Yds	Lg	TD
Notre Dame		- DNP -						
Boston College		- DNP -						
Virginia	0	0	0	0	0	0	0	0
Virginia Tech	3	36	13	0	0	0	0	0
Syracuse	0	0	0	0	0	0	0	0
NC State		- DNP -						
Charlotte	0	0	0	0	0	0	0	0
North Carolina		- DNP -						
Georgia Tech	0	0	0	0	0	0	0	0
Miami	0	0	0	0	0	0	0	0
Florida State	0	0	0	0	0	0	0	0

2021								
Opponent	Rec	Yds	Lg	TD	Rush	Yds	Lg	TD
Charlotte		– DNP –						
North Carolina A&T	0	0	0	0	0	0	0	0
Northwestern		- DNP -						
Kansas	0	0	0	0	0	0	0	0
North Carolina		- DNP -						
Georgia Tech	0	0	0	0	0	0	0	0
Virginia	1	9	0	0	0	0	0	0
Wake Forest		- DNP -						
Pittsburgh		- DNP -						
Virginia Tech	2	13	11	0	0	0	0	0
Louisville	1	4	4	0	0	0	0	0
Miami	1	14	14	0	0	0	0	0

Rec	Yds	Lg	TD	Rush	Yds	Lg	TD
0	0	0	0	0	0	0	0
	- DNP -						
0	0	0	0	0	0	0	0
	- DNP -						
0	0	0	0	0	0	0	0
1	6	6	0	0	0	0	0
1	12	12	0	0	0	0	0
0	0	0	0	0	0	0	0
0	0	0	0	0	0	0	0
0	0	0	0	0	0	0	0
0	0	0	0	0	0	0	0
0	0	0	0	0	0	0	0
0	0	0	0	0	0	0	0
	0 0 0 1 1 1 0 0 0	0 0 - DNP - 0 0 - DNP - 0 0 0 1 6 1 12 0 0 0 0 0 0 0 0 0 0 0 0 0 0 0 0 0	0 0 0 0 - DNP - 0 0 0 0 - DNP - 0 0 0 0 1 6 6 1 12 12 0 0 0 0 0 0 0 0 0 0 0 0 0 0 0 0	0 0 0 0 0 0 0 0 0 0 0 0 0 0 0 0 0 0 0	0 0 0 0 0 0 0 0 0 0 0 0 0 0 0 0 0 0 0	0 0 0 0 0 0 0 0 0 0 0 0 0 0 0 0 0 0 0	0 0 0 0 0 0 0 0 0 0 0 0 0 0 0 0 0 0 0

Year	G/GS	Rec	Yards	Avg.	TD	Lg
2020	7/0	3	36	12.00	0	13
2021	7/0	5	40	8.00	0	14
2022	11/0	2	18	9.00	0	12
Total	25/0	10	94	9.40	0	14



17 Quran Boyd

WR • 5-10, 189 • FR. VIRGINIA BEACH, VA. KEMPSVILLE HIGH SCHOOL

2023: Incoming wide receiver.

PRIOR TO DUKE: Lettered four years at Kempsville under head coach Daryl Cherry ... rated a three-star prospect by ESPN.com and 247Sports.com ... listed as the No. 112 athlete in the country by ESPN.com ... charted as the No. 36 and No. 39 prospect from the state of Virginia according to ESPN.com and 247Sports.com, respectively ... during senior season, recorded 11 total TDs and 700+ yards ... throughout career, earned first team all-region honors as a wide receiver and two all-regional nods as a defensive back ... also garnered second team all-region accolades as a punt return specialist ... helped Kempsville to a 11-2 ledger during senior season, including an appearance in the regional championship.

PERSONAL: Born August 7, 2004 ... son of Benjamin Russell and Christy Boyd.



Sean Brown

WR • 5-8, 160 • FR. **WINSTON-SALEM, N.C. EAST FORSYTH HIGH SCHOOL**

2023: Incoming wide receiver.

PRIOR TO DUKE: Lettered two years at East Forsyth under head coach Todd Willert ... rated a three-star prospect by ESPN.com, 247Sports.com and Rivals.com ... listed as the No. 110 athlete in the country by ESPN.com ... charted as the No. 30, No. 33, and No. 34 prospect from the state of North Carolina according to Rivals.com, 247Sports.com and ESPN.com, respectively ... during final two seasons, compiled 93 receptions for 1,977 yards and 43 TDs ... compiled 3,183 all-purpose yards ... helped East Forsyth to a 23-3 ledger in final two seasons, including consecutive playoff appearances ... two-time all-state and all-conference choice, and was tabbed the conference's player of the year as a junior ... named a 2022 Shrine Bowl selection ... also lettered one season in track & field, finishing fifth at the state championship in the 100-meter run with a time of 10.76.

PERSONAL: Born August 22, 2005 ... son of Eric Brown and Shaniqua Johnson.



Jalon Calhoun WR • 5-11, 191 • R-SR. **GREENVILLE, S.C.**

2023: Returning starter at wide receiver ... preseason All-ACC selection by Phil Steele's College Football Preview (1st team), Athlon Sports (2nd team) and Pro Football Focus (2nd team) ... in 48 career games (45 starts), has 203 receptions for 2,360 yards (11.62) and 13 TDs with seven rushing attempts for 11 yards (1.57) ... has returned 11 punts for 116 yards (10.54), two kickoff returns for 26 yards (13.00) and completed one-of-two (.500) pass attempts for 25 yards with one TD and one INT ... has 43 games with 2+ receptions, including a career-high 11 catches against Wake Forest in 2022 ... has registered five 100-yard receiving games (105 yards vs. North Carolina A&T in 2019; 103 yards vs. North Carolina and 103 yards vs. Georgia Tech in 2021; 108 yards at Northwestern and 174 yards vs. Wake Forest in 2022) ... recorded a career-long 80-yard reception against North Carolina in 2021 ... has accounted for 41 plays of 20+ yards (37 receiving, two punt returns, one kick return & one passing) and 10 TDs (nine receiving & one passing) ... has recorded 1+ reception in 46-of-48 games ... became the 11th Duke player to reach 2,000 career receiving yards and the first player to register 700 yards receiving in back-to-back seasons since T.J. Rahming in 2017 (795) and 2018 (811) ... has played 2,418 career snaps ... enters 2023 fourth all-time in most games with 5+ pass receptions (22), fifth in Duke career receptions, seventh in TD receptions of 20+ yards, ninth in career receiving yards, tied for 10th in both career TD receptions and most 100+ yard receiving games.

2022: Third Team All-ACC selection as both a wide receiver and return specialist and an honorable mention All-ACC recipient as an all-purpose player ... recipient of the team's Offensive Skill Player of the Year Award ... saw action in all 13 games, making 12 starts ... hauled in a team-best 62 receptions for a team-high 873 yards (14.08), while finishing third with four touchdowns ... added a team-high nine punt returns for 113 yards (12.6), including a season-high two returns for 41 yards against North Carolina A&T ... receptions per game (4.77) and receiving yards per game (67.15) both ranked ninth in the ACC ... receiving yards and receptions were tied for 14th and 19th, respectively, on Duke's single-season chart ... carded 4+ receptions in 10 games, including a season-high 11 against Wake Forest ... finished tied for fifth in program history with most games with 5+ receptions in a single-season (9) ... recorded two 100+ yard receiving games against Northwestern (108) and Wake Forest (174) ... final receiving yardage total against the Demon Deacons was the fifth-most in the

ACC for a single-game in 2022 ... the receiving yards and 11 receptions against Wake Forest ranked tied for 18th and tied for 20th all-time on Duke's single-game chart ... finished with 60+ receiving yards in seven contests and 5+ receptions in nine games ... scored receiving TDs against Kansas, Virginia, Pittsburgh and Wake Forest ... 37-of-62 receptions produced a first down and 20 covered 20+ yards with three TDs ... registered a season-long 51-yard reception from QB Riley Leonard at Northwestern ... totaled 24 points from four TDs ... on Duke's bowl game charts, Military Bowl totals rank tied for seventh in pass receptions in a half (5, 1st) and game (6), tied for eighth in receiving yards in a half (61, 1st), and tied for 12th in receiving yards (62) ... became the 11th player in program history to eclipse 2,000 career receiving yards and the first player to register 700+ yards receiving in back-to-back seasons since T.J. Rahming did so in 2017 (795) and 2018 (811) ... teamed up with WR Jordan Moore to make Duke one of two ACC schools with two players with 650+ receiving yards (North Carolina) ... the pair became the 14th duo in Duke history to achieve 600+ receiving yards in the same season ... on the field for 728 snaps.

2021: Fourth Team All-ACC selection by Phil Steele ... saw action in all 12 games, making 10 starts ... tallied 56 receptions for 718 yards (12.8) and a team-best three TDs ... added two rushes for 13 yards (6.50) with one TD ... receptions and receiving yards were second-most on the team ... carded 4+ receptions in 10 games, including a season-high seven against Louisville ... recorded two 100+ yard receiving games in back-to-back outings against North Carolina and Georgia Tech ... registered a season and team long 80-yard TD reception from QB Gunnar Holmberg at North Carolina ... added additional receiving TDs against Kansas and Pittsburgh ... compiled 30+ receiving yards in 10 contests ... teamed up with WR Jake Bobo to make Duke one of three ACC schools with multiple players with 700+ receiving yards (Wake Forest and Virginia) ... the pair became the eighth duo in Duke history to achieve 700+ receiving yards in the same season and first since Jamison Crowder (1,074) and Conner Vernon (1,074) did so in 2012 ... accounted for 10 plays of 20+ yards (all receiving) and two TDs ... recorded a rushing TD against Louisville ... totaled 24 points from four TDs ... on the field for 543 snaps.

2020: Started all 11 games ... recorded 39 receptions for 349 yards (9.05) and two TDs while rushing once for minus-four yards (-4.00) ... added two punt returns for three yards (1.50), one pass attempt and one INT ... led the team in receptions and was tied for the team lead in receiving TDs ... had 10 games with 2+ receptions, including a season-high six catches against Miami ... had a season-high 62 receiving yards versus Notre Dame ... caught a season-long 34-yard pass from QB Chase Brice at Virginia ... recorded receiving TDs against Syracuse and Charlotte ... compiled 30+ receiving yards in six contests ... accounted for four plays of 20+ yards (all receiving) and one TD ... totaled 12 points from two TDs ... on the field for 478 snaps.

2019: Honorable Mention Freshman All-America selection by Pro Football Focus ... received the team's Clarkston Hines Award as Duke's top receiver ... started all 12 games ... recorded 46 receptions for 420 yards (9.13) and four TDs while rushing four times for two yards (0.50) ... one of two true freshmen to start in all 12 games ... led the team in receiving yards and receiving TDs ... led all ACC freshmen in pass receptions and was third among Power 5 freshman WRs in catches ... in the ACC, ranked 23rd in TD receptions ... totals ranked second in receptions, tied for third in TD receptions and sixth in receiving yards on Duke's freshman single-season charts ... had 10 games with 2+ receptions, including a season-high eight catches against North Carolina A&T ... also had season-highs of 105 receiving yards and two TD catches versus the Aggies ... finished first, fifth and sixth on freshman singlegame list after two TDs, eight receptions and 105 receiving yards, respectively, against North Carolina A&T ... compiled 30+ receiving yards in six contests ... accounted for seven plays of 20+ yards (six receiving and one passing) and four TDs (three receiving and one passing) ... completed lone pass attempt for a 25-yard TD to RB Deon Jackson against Virginia Tech ... totaled 26 points from four TDs and one PAT ... on the field for 669 snaps.

PRIOR TO DUKE: Four-year letterman at Southside under coaches Julius Prince and Jeremy West ... consensus three-star prospect by ESPN.com, 247Sports.com and Rivals.com ... selected to play in the Shrine Bowl of the Carolinas ... three-time all-region II-AAA selection ... chosen as the 2018 Class AAA Upper State Back of the Year by the South Carolina Football Coaches Association ... as a senior, helped Tigers to a 9-4 overall record and trip to the South Carolina High School League (SCHSL) quarterfinals, finishing 9-4 overall ... nine wins were tied for the most in program history and Tigers reached the quarterfinals of the state playoffs for the first time ... in senior year, threw for 633 yards and five TDs while adding 583 rushing yards and six scores ... as a junior, threw for 2,226 yards and 20 TDs while rushing for 511 yards and eight scores and was named team MVP ... also played basketball and helped Southside to SCHSL Class AAA titles as a sophomore and junior.

PERSONAL: Born December 16, 2000 ... majoring in sociology while pursuing a certificate in markets and management ... son of Dameta and Lamont Calhoun ... father played football at Lees-McRae College.

STATISTICS 2019								
Opponent Alabama¹	Rec 1	Yds 2	Lg 2	TD 0	Rush O	Yds 0	Lg 0	TD
North Carolina A&T ²	8	105	38	2	0	0	0	0
Middle Tennessee ³	6	46	14	1	0	0	0	0
Virginia Tech ⁴	3	6	8	0	0	0	0	0
Pittsburgh ⁵	5	27	13	0	0	0	0	0
Georgia Tech ⁶	4	68	42	0	0	0	0	0
Virginia ⁷	4	3	5	0	1	2	2	0
North Carolina ⁸	6	37	20	0	1	-4	-4	0
Notre Dame ⁹	3	11	6	0	0	0	0	0
Syracuse ¹⁰	2	0	4	0	0	0	0	0
Wake Forest ¹¹	1	33	33	0	2	4	3	0
Miami ¹²	3	82	49	1	0	0	0	0
2020								
Opponent	Rec	Yds	Lg	TD	Rush	Yds	Lg	TD
Notre Dame ¹³	5	62	25	0	0	0	Ó	C
Boston College ¹⁴	1	3	3	0	0	0	0	C
Virginia ¹⁵	2	40	34	0	0	0	0	C
Virginia Tech¹6	2	15	8	0	0	0	0	C
Syracuse ¹⁷	3	38	26	1	0	0	0	C
NC State ¹⁸	4	29	12	0	0	0	0	(
Charlotte ¹⁹	4	36	14	1	0	0	0	Ò
North Carolina ²⁰	4	34	12	0	0	0	0	
Georgia Tech ²¹	4	50	22	0	1	-4	0	
Miami ²²	6	21	12	0	0	0	0	
Florida State ²³	4	21	9	0	0	0	0	
Opponent	KOR	Yds	Lg	TD	PR	Yds	Lg	TE
Notre Dame ¹³	0	0	0	0	0	0	0	
Boston College ¹⁴	0	0	0	0	0	0	0	(
Virginia ¹⁵	0	0	0	0	1	3	3	(
Virginia Tech¹6	0	0	0	0	1	0	0	(
Syracuse ¹⁷	0	0	0	0	0	0	0	(
NC State ¹⁸	0	0	0	0	0	0	0	(
Charlotte ¹⁹	0	0	0	0	0	0	0	
North Carolina ²⁰	0	0	0	0	0	0	0	Ò
Georgia Tech ²¹	0	0	0	0	0	0	0	
Miami ²²	0	0	0	0	0	0	0	
Florida State ²³	0	0	0	0	0	0	0	
2021								
Opponent	Rec	Yds	Lg	TD	Rush	Yds	Lg	TD
Charlotte ²⁴	4	25	16	0	0	0	0	0
North Carolina A&T ²⁵	5	98	35	0	0	0	0	C
Northwestern ²⁶	5	32	18	0	0	0	0	
				1	0		0	(
Kansas ²⁷	5	67	26			0		
North Carolina ²⁸	6	103	80	1	0	0	0	(
North Carolina ²⁸ Georgia Tech ²⁹	6 5	103 103	80 36	0	1	7	7	(
North Carolina ²⁸ Georgia Tech ²⁹ Virginia ³⁰	6 5 5	103 103 53	80 36 19			0		(
North Carolina ²⁸ Georgia Tech ²⁹ Virginia ³⁰ Wake Forest ³¹	6 5	103 103	80 36	0	1	7	7	(
North Carolina ²⁸ Georgia Tech ²⁹ Virginia ³⁰ Wake Forest ³¹	6 5 5	103 103 53	80 36 19	0	1 0	0 7 0	7	(
North Carolina ²⁸ Georgia Tech ²⁹ Virginia ³⁰ Wake Forest ³¹ Pittsburgh	6 5 5 3	103 103 53 50	80 36 19 39	0 0 0	1 0 0	0 7 0	7 0 0	(
North Carolina ²⁸ Georgia Tech ²⁹ Virginia ³⁰ Wake Forest ³¹ Pittsburgh Virginia Tech Louisville ³²	6 5 5 3 3 4 7	103 103 53 50 78 21 55	80 36 19 39 32 12	0 0 0 1 0	1 0 0 0 0	0 7 0 0 0 0	7 0 0 0 0	((((((((((((((((((((
North Carolina ²⁸ Georgia Tech ²⁹ Virginia ³⁰ Wake Forest ³¹ Pittsburgh Virginia Tech Louisville ³²	6 5 5 3 3 4	103 103 53 50 78 21	80 36 19 39 32 12	0 0 0 1	1 0 0 0 0	0 7 0 0 0	7 0 0 0	((((((((((((((((((((
North Carolina ²⁸ Georgia Tech ²⁹ Virginia ³⁰ Wake Forest ³¹ Pittsburgh Virginia Tech Louisville ³² Miami ³³	6 5 5 3 3 4 7 4	103 103 53 50 78 21 55 33	80 36 19 39 32 12 19	0 0 0 1 0 0	1 0 0 0 0 0	0 7 0 0 0 0 0 6	7 0 0 0 0 0 6	((((((((((((((((((((
North Carolina ²⁸ Georgia Tech ²⁹ Virginia ³⁰ Wake Forest ³¹ Pittsburgh Virginia Tech Louisville ³² Miami ³³ 2022 Opponent	6 5 5 3 3 4 7	103 103 53 50 78 21 55	80 36 19 39 32 12	0 0 0 1 0	1 0 0 0 0	0 7 0 0 0 0	7 0 0 0 0	() () () ()
North Carolina ²⁸ Georgia Tech ²⁹ Virginia ³⁰ Wake Forest ³¹ Pittsburgh Virginia Tech Louisville ³² Miami ³³ 2022 Dpponent Temple ³⁴	6 5 5 3 3 4 7 4	103 103 53 50 78 21 55 33	80 36 19 39 32 12 19 11	0 0 0 1 0 0 0	1 0 0 0 0 0 1 0	0 7 0 0 0 0 0 6 0	7 0 0 0 0 0 6 0	() () () () ()
North Carolina ²⁸ Georgia Tech ²⁹ Virginia ³⁰ Wake Forest ³¹ Pittsburgh Virginia Tech Louisville ³² Miami ³³ 2022 Dpponent Iemple ³⁴ Northwestern ³⁵	6 5 5 3 3 4 7 4 Rec 6	103 103 53 50 78 21 55 33 Yds 90	80 36 19 39 32 12 19 11	0 0 0 1 0 0 0	1 0 0 0 0 1 0	0 7 0 0 0 0 0 6 0	7 0 0 0 0 6 0	() () () () ()
North Carolina ²⁸ Georgia Tech ²⁹ Virginia ³⁰ Wake Forest ³¹ Pittsburgh Virginia Tech Louisville ³² Miami ³³ 2022 Opponent Temple ³⁴ Northwestern ³⁵ North Carolina A&T ³⁶	6 5 5 3 3 4 7 4 Rec 6	103 103 53 50 78 21 55 33 Yds 90	80 36 19 39 32 12 19 11 Lg 32 51	0 0 0 1 0 0 0	1 0 0 0 0 1 0 	0 7 0 0 0 0 0 6 0	7 0 0 0 0 6 0 0	() () () () () ()
North Carolina ²⁸ Georgia Tech ²⁹ Virginia ³⁰ Wake Forest ³¹ Pittsburgh Virginia Tech Louisville ³² Miami ³³ 2022 Opponent Iemple ³⁴ Northwestern ³⁵ North Carolina A&T ³⁶ Kansas ³⁷	6 5 5 3 3 4 7 4 Rec 6 6	103 103 53 50 78 21 55 33 Yds 90 108	80 36 19 39 32 12 19 11 Lg 32 51	0 0 0 1 0 0 0 0	1 0 0 0 0 1 0 0 Rush 0 0	0 7 0 0 0 0 0 6 0 0 0 0 0 0 0 0 0 0 0 0	7 0 0 0 0 6 0 0 Lg 0	() () () () () () () () () () () () () (
North Carolina ²⁸ Georgia Tech ²⁹ Virginia ³⁰ Wake Forest ³¹ Pittsburgh Virginia Tech Louisville ³² Miami ³³ 2022 Dpponent Temple ³⁴ Northwestern ³⁵ North Carolina A&T ³⁶ Kansas ³⁷ Virginia ³⁸	6 5 5 3 3 4 7 4 Rec 6 6 6 0	103 103 53 50 78 21 55 33 Yds 90 108 0	80 36 19 39 32 12 19 11 Lg 32 51 0 40	0 0 0 1 0 0 0 0 0	1 0 0 0 0 1 1 0	0 7 0 0 0 0 0 6 0 0 0 0 0 0 0 0 0 0 0 0	7 0 0 0 0 6 0 0 Lg 0	TI
North Carolina ²⁸ Georgia Tech ²⁹ Virginia ³⁰ Wake Forest ³¹ Pittsburgh Virginia Tech Louisville ³² Miami ³³ 2022 Opponent Temple ³⁴ North Carolina A&T ³⁶ Kansas ³⁷ Virginia ³⁸ Georgia Tech	6 5 5 3 3 4 7 4 Rec 6 6 0 5	103 103 53 50 78 21 55 33 Yds 90 108 0	80 36 19 39 32 12 19 11 Lg 32 51 0 40 23	0 0 0 1 0 0 0 0 0 TD 0 0	1 0 0 0 0 1 0 0 Rush 0 0 0	0 7 0 0 0 0 6 0 7 4ds 0 0 0	7 0 0 0 0 6 0 0 Lg 0 0	TI
North Carolina ²⁸ Georgia Tech ²⁹ Virginia ³⁰ Wake Forest ³¹ Pittsburgh Virginia Tech Louisville ³² Miami ³³ 2022 Opponent Temple ³⁴ North Carolina A&T ³⁶ Kansas ³⁷ Virginia ³⁸ Georgia Tech North Carolina ³⁹	6 5 5 5 3 3 4 7 7 4 Rec 6 6 6 0 5 5 6 0 0	103 103 53 50 78 21 55 33 Yds 90 108 0 93 65	80 36 19 39 32 12 19 11 Lg 32 51 0 40 23	0 0 0 1 0 0 0 0 0 0 0 0 0	1 0 0 0 0 0 0 0 0 0 0 0 0 0 0 0 0 0 0 0	7 0 0 0 0 0 0 0 0 0 0 0 0 0 0 0 0 0 0 0	7 0 0 0 0 6 0 0 0 0 0 0 0 0 0 0 0 0 0 0	TI (((((((((((((((((((
North Carolina ²⁸ Georgia Tech ²⁹ Virginia ³⁰ Wake Forest ³¹ Pittsburgh Virginia Tech Louisville ³² Miami ³³ 2022 Opponent Temple ³⁴ North Carolina A&T ³⁶ Kansas ³⁷ Virginia ³⁸ Georgia Tech North Carolina ³⁹ Miami ⁴⁰	6 5 5 3 3 4 7 4 Rec 6 6 0 5 6 0 0 6	103 103 53 50 78 21 55 33 Yds 90 108 0 93 65 0	80 36 19 39 32 12 19 11 Lg 32 51 0 40 23 0 16	0 0 0 1 0 0 0 0 0 0 0 0 0 0 0 0 0 0 0 0	1 0 0 0 0 0 0 0 0 0 0 0 0 0 0 0 0 0 0 0	0 7 0 0 0 0 6 0 0 Yds 0 0 0	7 0 0 0 0 6 0 0 0 0 0 0 0 0 0 0 0 0 0 0	TII ((((((((((((((((((
North Carolina ²⁸ Georgia Tech ²⁹ Virginia ³⁰ Wake Forest ³¹ Pittsburgh Virginia Tech Louisville ³² Miami ³³ 2022 Opponent Temple ³⁴ North Carolina A&T ³⁶ Kansas ³⁷ Virginia ³⁸ Georgia Tech North Carolina ³⁹ Miami ⁴⁰ Boston College ⁴¹	6 5 5 5 3 3 4 7 4 8 Rec 6 6 6 0 5 6 0 6 2 5 5 5 5	103 103 53 50 78 21 55 33 Yds 90 108 0 93 65 0 55 32 48	80 36 19 39 32 12 19 11 Lg 32 51 0 40 23 0 16 20 21 35	0 0 0 0 0 0 0 0 0 0 0 0 0 0 0 0 0 0 0	1 0 0 0 0 0 0 0 0 0 0 0 0 0 0 0 0 0 0 0	0 7 0 0 0 0 6 0 0 Yds 0 0 0 0	7 0 0 0 0 6 0 0 0 0 0 0 0 0 0	TII ((((((((((((((((((
North Carolina ²⁸ Georgia Tech ²⁹ Virginia ³⁰ Wake Forest ³¹ Pittsburgh Virginia Tech Louisville ³² Miami ³³ 2022 Opponent Temple ³⁴ Northwestern ³⁵ North Carolina A&T ³⁶ Kansas ³⁷ Virginia ³⁸ Georgia Tech North Carolina ³⁹ Miami ⁴⁰ Boston College ⁴¹ Virginia Tech ⁴² Pittsburgh ⁴³	6 5 5 3 3 4 7 4 Rec 6 6 0 5 6 0 6	103 103 53 50 78 21 55 33 Yds 90 108 0 93 65 0 55 32 48 94 52	80 36 19 39 32 12 19 11 Lg 32 51 0 40 23 0 16 20 21 35 28	0 0 0 0 0 0 0 0 0 0 0 0 0 0 0 0 0 0 0	1 0 0 0 0 0 0 0 0 0 0 0 0 0 0 0 0 0 0 0	0 7 0 0 0 0 0 6 0 0 0 0 0 0 0 0 0 0 0 0	7 0 0 0 0 6 0 0 0 0 0 0 0 0 0 0 0	TII (((((((((((((((((((((((((((((((((((
North Carolina ²⁸ Georgia Tech ²⁹ Virginia ³⁰ Wake Forest ³¹ Pittsburgh Virginia Tech Louisville ³² Miami ³³ 2022 Opponent Temple ³⁴ North Western ³⁵ North Carolina A&T ³⁶ Kansas ³⁷ Virginia ³⁸ Georgia Tech North Carolina ³⁹ Miami ⁴⁰ Booston College ⁴¹ Virginia Tech ⁴² Pittsburgh ⁴³ Wake Forest ⁴⁴	6 5 5 5 3 3 4 7 7 4 8 Rec 6 6 0 5 6 0 6 2 5 5 5 4 111	103 103 53 50 78 21 55 33 Yds 90 108 0 93 65 0 55 32 48 94 52 174	80 36 19 39 32 12 19 11 Lg 32 51 0 40 23 0 16 20 21 21 22 23 24 25 26 27 28 28 28 28 28 28 28 28 28 28	0 0 0 0 1 1 0 0 0 0 0 0 0 0 0 0 0 0 0 0	1 0 0 0 0 0 0 0 0 0 0 0 0 0 0 0 0 0 0 0	0 7 0 0 0 0 6 0 0 0 0 0 0 0 0 0 0 0 0 0	7 0 0 0 0 0 6 6 0 0 0 0 0 0 0 0 0 0 0 0	
North Carolina ²⁸ Georgia Tech ²⁹ Virginia ³⁰ Wake Forest ³¹ Pittsburgh Virginia Tech Louisville ³² Miami ³³ 2022 Opponent Temple ³⁴ North Waterolina A&T ³⁶ Kansas ³⁷ Virginia ³⁸ Georgia Tech North Carolina Jech North Carolina ³⁹ Miami ⁴⁰ Boston College ⁴¹ Virginia Tech ⁴² Pittsburgh ⁴³ Wake Forest ⁴⁴ UCF ⁴⁵	6 5 5 3 3 4 7 4 Rec 6 6 0 5 6 0 6 2 5 4 11 6	103 103 53 50 78 21 55 33 Yds 90 108 65 0 93 65 0 55 32 48 94 52 174 62	80 36 19 39 32 12 19 11 Lg 32 51 0 40 23 0 16 20 21 35 28	0 0 0 1 0 0 0 0 0 0 0 0 1 1 0 0 0 0 0 0	1 0 0 0 0 1 0 1 0 0 0 0 0 0 0 0 0 0 0 0	0 7 0 0 0 0 0 6 0 0 0 0 0 0 0 0 0 0 0 0	7 0 0 0 0 6 0 0 0 0 0 0 0 0 0 0 0	
North Carolina ²⁸ Georgia Tech ²⁹ Virginia ³⁰ Wake Forest ³¹ Pittsburgh Virginia Tech Louisville ³² Miami ³³ 2022 Opponent Temple ³⁴ Northwestern ³⁵ North Carolina A&T ³⁶ Kansas ³⁷ Virginia ³⁸ Georgia Tech North Carolina ³⁹ Miami ⁴⁰ Boston College ⁴¹ Virginia Tech ⁴² Pittsburgh ⁴³ Wake Forest ⁴⁴ UCF ⁴⁵ Opponent	6 5 5 3 3 4 7 4 Rec 6 6 0 5 6 0 6 2 5 5 4 11 6 KOR	103 103 53 50 78 21 55 33 Yds 90 108 0 93 65 0 55 32 48 94 52 174 62 Yds	80 36 19 39 32 12 19 11 Lg 32 51 0 40 23 0 16 20 21 25 28 46 22 Lg	0 0 0 0 0 0 0 0 0 0 0 0 0 0 0 0 0 0 0	1 0 0 0 0 0 0 0 0 0 0 0 0 0 0 0 0 0 0 0	0 7 0 0 0 0 0 6 0 0 0 0 0 0 0 0 0 0 0 0	7 0 0 0 0 0 0 0 0 0 0 0 0 0 0 0 0 0 0 0	TI (((((((((((((((((((
North Carolina ²⁸ Georgia Tech ²⁹ Virginia ³⁰ Wake Forest ³¹ Pittsburgh Virginia Tech Louisville ³² Miami ³³ 2022 Opponent Temple ³⁴ North Carolina A&T ³⁶ Kansas ³⁷ Virginia ³⁸ Georgia Tech North Carolina ³⁹ Miami ⁴⁰ Boston College ⁴¹ Virginia Tech ⁴² Pittsburgh ⁴³ Wake Forest ⁴⁴ UCF ⁴⁵ Opponent Temple ³⁴	6 5 5 3 3 4 7 4 Rec 6 6 6 0 5 6 0 6 2 5 4 11 6 KOR	103 103 53 50 78 21 55 33 Yds 90 108 0 93 65 0 55 32 48 49 45 52 174 62 Yds	80 36 19 39 32 12 19 11 Lg 32 51 0 40 23 0 16 20 21 25 25 28 46 22 Lg	0 0 0 0 1 1 0 0 0 0 0 0 0 0 0 0 0 0 0 0	1 0 0 0 0 1 1 0 0 0 0 0 0 0 0 0 0 0 0 0	0 7 0 0 0 0 0 6 0 0 0 0 0 0 0 0 0 0 0 0	7 0 0 0 0 0 6 0 0 0 0 0 0 0 0 0 0 0 0 0	
North Carolina ²⁸ Georgia Tech ²⁹ Virginia ³⁰ Wake Forest ³¹ Pittsburgh Virginia Tech Louisville ³² Miami ³³ 2022 Opponent Temple ³⁴ North Carolina A&T ³⁶ Kansas ³⁷ Virginia ³⁸ Georgia Tech North Carolina 39 Miami ⁴⁰ Boston College ⁴¹ Virginia Tech ⁴² Pittsburgh ⁴³ Wake Forest ⁴⁴ UCF ⁴⁵ Opponent Temple ³⁴ North Carolina Tech ⁴² Pittsburgh ⁴³ Wake Forest ⁴⁴ UCF ⁴⁵ Opponent Temple ³⁴ Northwestern ³⁵	6 5 5 3 3 4 7 4 7 4 8 8 6 6 0 5 6 0 6 0 6 2 5 4 11 6 8 8 8 8 8 8 8 8 8 8 8 8 8 8 8 8 8	103 103 53 50 78 21 55 33 Yds 90 108 0 93 65 0 55 32 48 94 52 174 62 Yds	80 36 19 39 32 12 19 11 Lg 32 51 0 40 23 0 16 20 21 35 28 46 22 Lg	0 0 0 0 1 0 0 0 0 0 0 0 0 0 0 0 0 0 0 0	1 0 0 0 0 0 0 0 0 0 0 0 0 0 0 0 0 0 0 0	0 7 0 0 0 0 0 6 0 0 0 0 0 0 0 0 0 0 0 0	7 0 0 0 0 0 6 0 0 0 0 0 0 0 0 0 0 0 0 0	
North Carolina ²⁸ Georgia Tech ²⁹ Virginia ³⁰ Wake Forest ³¹ Pittsburgh Virginia Tech Louisville ³² Miami ³³ 2022 Opponent Iemple ³⁴ North Carolina A&T ³⁶ Kansas ³⁷ Virginia ³⁸ Georgia Tech North Carolina ³⁹ Miami ⁴⁰ Boston College ⁴¹ Virginia Tech ⁴² Pittsburgh ⁴³ Wake Forest ⁴⁴ UCF ⁴⁵ UCF ⁴⁵ Opponent Temple ³⁴ North Carolina A&T ³⁶ North Carolina ³⁹ Wake Forest ⁴⁴ UCF ⁴⁵ North Carolina ³⁹ Wake Forest ⁴⁴ UCF ⁴⁵ North Carolina ³⁹ North Carolina ³⁹ North Carolina ³⁹	6 5 5 3 3 4 7 4 Rec 6 6 0 5 6 0 2 5 5 4 111 6 KOR 0 0	103 103 53 50 78 21 55 33 Yds 90 108 0 93 65 0 55 32 48 94 52 174 62 Yds 0	80 36 19 39 32 12 19 11 Lg 32 51 0 40 23 0 16 20 21 35 28 46 22 Lg	0 0 0 0 1 0 0 0 0 0 0 0 1 1 0 0 0 0 0 0	1 0 0 0 0 0 0 0 0 0 0 0 0 0 0 0 0 0 0 0	0 7 0 0 0 0 0 6 0 0 0 0 0 0 0 0 0 0 0 0	7 0 0 0 0 0 0 0 0 0 0 0 0 0 0 0 0 0 0 0	
North Carolina ²⁸ Georgia Tech ²⁹ Virginia ³⁰ Wake Forest ³¹ Pittsburgh Virginia Tech Louisville ³² Miami ³³ 2022 Opponent Temple ³⁴ North Carolina A&T ³⁶ Kansas ³⁷ Virginia Tech North Carolina A&T ³⁶ Wirginia ³⁸ Georgia Tech North Carolina ³⁹ Miami ⁴⁰ Boston College ⁴¹ Virginia Tech ⁴² Pittsburgh ⁴³ Wake Forest ⁴⁴ UCF ⁴⁵ Opponent Temple ³⁴ North Carolina A&T ³⁶ Kansas ³⁷	6 5 5 3 3 4 7 4 8 Rec 6 0 0 5 6 0 6 0 6 2 5 4 111 6 8 8 8 8 8 9 8 8 8 8 8 8 8 8 8 8 8 8 8	103 103 53 50 78 21 55 33 Yds 90 108 0 93 65 0 55 32 48 94 52 174 62 Yds 0 0	80 36 19 39 32 12 19 11 Lg 32 51 0 40 23 0 16 20 21 35 28 46 22 Lg 0 0	0 0 0 0 1 0 0 0 0 0 0 0 1 1 0 0 0 0 0 0	1 0 0 0 0 0 0 0 0 0 0 0 0 0 0 0 0 0 0 0	0 7 0 0 0 0 0 6 0 0 0 0 0 0 0 0 0 0 0 0	7 0 0 0 0 0 0 0 0 0 0 0 0 0 0 0 0 0 0 0	
North Carolina ²⁸ Georgia Tech ²⁹ Virginia ³⁰ Wake Forest ³¹ Pittsburgh Virginia Tech Louisville ³² Miami ³³ 2022 Opponent Temple ³⁴ North Carolina A&T ³⁶ Kansas ³⁷ Virginia Tech North Carolina A&T ³⁶ Wake Forest ⁴⁴ UCF ⁴⁵ Opponent Temple ³⁴ North Carolina A&T ³⁶ North Carolina A&T ³⁶ North Carolina A&T ³⁶ North Carolina ³⁹ Miami ⁴⁰ Boston College ⁴¹ Virginia Tech ⁴² Pittsburgh ⁴³ Wake Forest ⁴⁴ UCF ⁴⁵ Opponent Temple ³⁴ North Carolina A&T ³⁶ Kansas ³⁷ Virginia ³⁸ Virginia ³⁸	6 5 5 3 3 4 7 4 Rec 6 6 0 5 6 0 6 2 5 5 4 11 6 KOR 0 0	103 103 53 50 78 21 55 33 Yds 90 108 0 93 65 0 55 32 48 94 52 174 62 Yds 0 0	80 36 19 39 32 12 19 11 Lg 32 51 0 40 23 0 16 20 21 35 28 46 22 Lg 0 0	0 0 0 0 0 0 0 0 0 0 0 0 0 0 0 0 0 0 0	1 0 0 0 0 0 0 0 0 0 0 0 0 0 0 0 0 0 0 0	0 7 0 0 0 0 0 0 0 0 0 0 0 0 0 0 0 0 0 0	7 0 0 0 0 0 0 0 0 0 0 0 0 0 0 0 0 0 0 0	
North Carolina ²⁸ Georgia Tech ²⁹ Virginia ³⁰ Wake Forest ³¹ Pittsburgh Virginia Tech Louisville ³² Miami ³³ 2022 Opponent Temple ³⁴ North Carolina A&T ³⁶ Kansas ³⁷ Virginia Tech Worth Carolina A&T ³⁶ Wase Forest ⁴⁴ UCF ⁴⁵ Opponent Temple ³⁴ Wake Forest ⁴⁴ UCF ⁴⁵ Opponent Temple ³⁴ North Carolina A&T ³⁶ Kansas ³⁷ Virginia Tech ⁴² Pittsburgh ⁴³ Wake Forest ⁴⁴ UCF ⁴⁵ Opponent Temple ³⁴ North Carolina A&T ³⁶ Kansas ³⁷ Virginia Tech ⁴² Virginia A&T ³⁶ Virginia A&T ³⁶ Kansas ³⁷ Virginia ³⁸ Georgia Tech	6 5 5 3 3 4 7 4 Rec 6 6 6 0 5 5 6 0 6 2 5 5 4 111 6 KOR 0 0 0 0 0 0 0 0 0 0 0 0 0 0 0 0 0 0 0	103 103 53 50 78 21 55 33 Yds 90 108 0 93 65 0 55 32 48 94 52 174 62 Yds 0 0	80 36 19 39 32 12 19 11 Lg 32 51 0 40 23 0 16 20 21 35 28 46 22 Lg 0 0 0 0 0 0 0 0 0 0 0 0 0	0 0 0 0 0 0 0 0 0 0 0 0 0 0 0 0 0 0 0	1 0 0 0 0 1 1 0 0 0 0 0 0 0 0 0 0 0 0 0	0 7 0 0 0 0 0 0 0 0 0 0 0 0 0 0 0 0 0 0	7 0 0 0 0 0 0 0 0 0 0 0 0 0 0 0 0 0 0 0	
North Carolina ²⁸ Georgia Tech ²⁹ Virginia ³⁰ Wake Forest ³¹ Pittsburgh Virginia Tech Louisville ³² Miami ³³ ZOZZ Opponent Temple ³⁴ North Carolina A&T ³⁶ Kansas ³⁷ Virginia ³⁸ Georgia Tech North Carolina ³⁹ Miami ⁴⁰ Boston College ⁴¹ Virginia Tech ⁴² Pittsburgh ⁴³ Wake Forest ⁴⁴ UCF ⁴⁵ Opponent Temple ³⁴ North Carolina A&T ³⁶ Kansas ³⁷ Virginia Tech ⁴² Virginia Tech ⁴² Pottsburgh ⁴³ Wake Forest ⁴⁴ UCF ⁴⁵ Opponent Temple ³⁴ North Carolina A&T ³⁶ Kansas ³⁷ Virginia Tech ⁴³ Georgia Tech North Carolina A&T ³⁶ Kansas ³⁷ Virginia ³⁸ Georgia Tech North Carolina A&T ³⁶ Kansas ³⁷ Virginia ³⁸ Georgia Tech	6 5 5 3 3 4 7 4 Rec 6 6 6 0 5 6 0 6 2 5 5 4 111 6 KOR 0 0 0 0 0 0	103 103 53 50 78 21 55 33 Yds 90 108 0 93 65 0 55 32 48 94 52 174 62 Yds 0 0	80 36 19 39 32 12 19 11 Lg 32 51 0 40 23 0 16 20 21 35 28 46 22 Lg 0 0 0 0 0 0 0 0 0 0 0 0 0	0 0 0 0 0 1 1 0 0 0 0 0 0 0 0 0 0 0 0 0	1 0 0 0 0 1 1 0 0 0 0 0 0 0 0 0 0 0 0 0	0 7 0 0 0 0 0 0 0 0 0 0 0 0 0 0 0 0 0 0	7 0 0 0 0 0 6 0 0 0 0 0 0 0 0 0 0 0 0 0	
North Carolina ²⁸ Georgia Tech ²⁹ Virginia ³⁰ Wake Forest ³¹ Pittsburgh Virginia Tech Louisville ³² Miami ³³ 2022 Opponent Iemple ³⁴ North Carolina A&T ³⁶ Kansas ³⁷ Virginia Tech North Carolina ³⁹ Make Forest ⁴⁴ UCF ⁴⁵ Wake Forest ⁴⁴ UCF ⁴⁵ Virginia Tech ³⁰ Wake Forest ⁴⁴ UCF ⁴⁵ North Carolina A&T ³⁶ Kansas ³⁷ Virginia Tech ⁴² Pittsburgh ⁴³ Wake Forest ⁴⁴ UCF ⁴⁵ North Carolina ³⁶ Georgia Tech North Carolina ³⁷ North Carolina ³⁸ Georgia Tech North Carolina ³⁹ Miami ⁴⁰	6 5 5 3 3 4 7 4 Rec 6 6 0 0 5 6 0 0 6 2 2 5 5 4 11 6 KOR 0 0 0 0 0 0 0 0 0 0 0 0 0 0 0 0 0 0 0	103 103 53 50 78 21 55 33 Yds 90 108 0 93 65 0 55 32 48 94 52 174 62 Yds 0 0 0	80 36 19 39 32 12 19 11 Lg 32 51 0 40 23 0 16 20 21 35 28 46 22 Lg 0 0 0 0 0 0 0 0 0 0 0 0 0	0 0 0 0 1 1 0 0 0 0 0 0 1 1 1 0 0 0 0 0	1 0 0 0 0 0 0 0 0 0 0 0 0 0 0 0 0 0 0 0	0 7 0 0 0 0 0 0 0 0 0 0 0 0 0 0 0 0 0 0	7 0 0 0 0 0 0 0 0 0 0 0 0 0 0 0 0 0 0 0	
North Carolina ²⁸ Georgia Tech ²⁹ Virginia ³⁰ Wake Forest ³¹ Pittsburgh Virginia Tech Louisville ³² Miami ³³ 2022 Opponent Temple ³⁴ North Carolina A&T ³⁶ Kansas ³⁷ Virginia Tech North Carolina 3 ³⁹ Miami ⁴⁰ Boston College ⁴¹ Virginia Tech ⁴² Pittsburgh ⁴³ Wake Forest ⁴⁴ UCF ⁴⁵ Opponent Temple ³⁴ North Carolina A&T ³⁶ Kansas ³⁷ Virginia Tech ⁴² Pittsburgh ⁴³ Wake Forest ⁴⁴ UCF ⁴⁵ Opponent Temple ³⁴ North Carolina A&T ³⁶ Kansas ³⁷ Virginia ³⁸ Georgia Tech North Carolina A&T ³⁶ Kansas ³⁷ Virginia ³⁸ Georgia Tech North Carolina ³⁹ Miami ⁴⁰ Boston College ⁴¹ Boston College ⁴¹ Boston College ⁴¹	6 5 5 3 3 4 7 4 8 8 6 6 0 5 6 0 6 0 6 2 5 5 4 11 6 8 8 8 8 8 8 8 8 8 8 8 8 8 8 8 8 8	103 103 103 103 53 50 78 21 55 33 Yds 90 108 65 0 55 32 48 94 52 174 62 Yds 0 0 0 0 0 0	80 36 19 39 32 12 19 11 Lg 32 51 0 40 23 0 16 20 21 35 28 46 22 Lg 0 0 0 0 0 0 0 0 0 0 0 0 0	0 0 0 0 1 0 0 0 0 0 0 0 1 1 0 0 0 0 0 0	1 0 0 0 0 0 1 1 0 0 0 0 0 0 0 0 0 0 0 0	0 7 0 0 0 0 0 0 0 0 0 0 0 0 0 0 0 0 0 0	7 0 0 0 0 0 0 0 0 0 0 0 0 0 0 0 0 0 0 0	
North Carolina ²⁸ Georgia Tech ²⁹ Virginia ³⁰ Wake Forest ³¹ Pittsburgh Virginia Tech Louisville ³² Miami ³³ 2022 Dpponent Itemple ³⁴ North Carolina A&T ³⁶ Kansas ³⁷ Virginia ³⁸ Georgia Tech North Carolina ³⁹ Miami ⁴⁰ Boston College ⁴¹ Virginia Tech ⁴² Pittsburgh ⁴³ Wake Forest ⁴⁴ UCF ⁴⁵ Dpponent Itemple ³⁴ North Carolina A&T ³⁶ Kansas ³⁷ Virginia Tech ⁴² Pittsburgh ⁴³ Nake Forest ⁴⁴ UCF ⁴⁵ Dpponent Itemple ³⁴ North Carolina A&T ³⁶ Kansas ³⁷ Virginia ³⁸ Georgia Tech North Carolina A&T ³⁶ Kansas ³⁷ Virginia ³⁸ Georgia Tech North Carolina ³⁹ Miami ⁴⁰ Boston College ⁴¹ Virginia Tech ⁴² Pittspurgh Tech ⁴² Roston College ⁴¹ Virginia Tech ⁴²	6 5 5 3 3 4 7 4 8 8 6 6 0 5 6 0 6 0 6 2 5 5 4 11 6 8 0 0 0 0 0 0 0 0 0 0 0 0 0 0 0 0 0 0	103 103 53 50 78 21 55 33 Yds 90 108 0 93 65 0 55 32 48 94 52 174 62 Yds 0 0 0	80 36 19 39 32 12 19 11 Lg 32 51 0 40 23 0 16 20 21 35 28 46 22 Lg 0 0 0 0 0 0 0	0 0 0 0 0 0 0 0 0 0 0 0 0 0 0 0 0 0 0	1 0 0 0 0 0 1 1 0 0 0 0 0 0 0 0 0 0 0 0	0 7 0 0 0 0 0 0 0 0 0 0 0 0 0 0 0 0 0 0	7 0 0 0 0 0 0 0 0 0 0 0 0 0 0 0 0 0 0 0	
North Carolina ²⁸ Georgia Tech ²⁹ Virginia ³⁰ Wake Forest ³¹ Pittsburgh Virginia Tech Louisville ³² Miami ³³ 2022 Opponent Temple ³⁴ North Carolina A&T ³⁶ Kansas ³⁷ Virginia ³⁸ Georgia Tech North Carolina ³⁹ Miami ⁴⁰ Boston College ⁴¹ Virginia Tech ⁴² Pittsburgh ⁴³ Wake Forest ⁴⁴ UCF ⁴⁵ Opponent Temple ³⁴ North Carolina ³⁶ Kansas ³⁷ Virginia Tech ⁴² Pittsburgh ⁴³ Wake Forest ⁴⁴ UCF ⁴⁵ Virginia Tech ⁴² Pittsburgh ⁴³ Worth Carolina A&T ³⁶ Kansas ³⁷ Virginia Tech ⁴² Virginia Tech ⁴² Pittsburgh ⁴³ Worth Carolina A&T ³⁶ Kansas ³⁷ Virginia Tech ⁴² Pittsburgh ⁴³ Boston College ⁴¹ Virginia Tech ⁴² Pittsburgh ⁴³	6 5 5 3 3 4 7 4 Rec 6 6 0 5 6 0 6 0 5 5 4 111 6 KOR 0 0 0 0 0 0 0 0 0 0 0 0 0 0 0 0 0 0 0	103 103 103 103 53 50 78 21 55 33 Yds 90 108 0 93 65 0 55 32 48 94 52 174 62 Yds 0 0 0 0 0 24 0 0 0 0 2	80 36 19 39 32 12 19 11 Lg 32 51 0 40 23 0 16 20 21 35 28 46 22 Lg 0 0 0 0 0 24 0 0 0 0 2	0 0 0 0 0 0 0 0 0 0 0 0 0 0 0 0 0 0 0	1 0 0 0 0 0 1 1 1 1 0 0 0 1 1 1 1 1 0 0 0 1 1 1 1 1 0 0 0 0 1 1 1 1 1 0	0 7 0 0 0 0 0 0 0 0 0 0 0 0 0 0 0 0 0 0	7 0 0 0 0 0 0 0 0 0 0 0 0 0 0 0 0 0 0 0	
North Carolina ²⁸ Georgia Tech ²⁹	6 5 5 3 3 4 7 4 8 8 6 6 0 5 6 0 6 0 6 2 5 5 4 11 6 8 0 0 0 0 0 0 0 0 0 0 0 0 0 0 0 0 0 0	103 103 53 50 78 21 55 33 Yds 90 108 0 93 65 0 55 32 48 94 52 174 62 Yds 0 0 0	80 36 19 39 32 12 19 11 Lg 32 51 0 40 23 0 16 20 21 35 28 46 22 Lg 0 0 0 0 0 0 0	0 0 0 0 0 0 0 0 0 0 0 0 0 0 0 0 0 0 0	1 0 0 0 0 0 1 1 0 0 0 0 0 0 0 0 0 0 0 0	0 7 0 0 0 0 0 0 0 0 0 0 0 0 0 0 0 0 0 0	7 0 0 0 0 0 0 0 0 0 0 0 0 0 0 0 0 0 0 0	

Year	G/GS	Re	c	Yards	Avg.	1	ΓD	Lg
2019	12/12	46		420	9.13		4	49
2020	11/11	39		349	8.95		2	34
2021	12/10	56	5	718	12.82		3	80
2022	13/12	62		873	14.08		4	51
Total	48/45	20		2,360	11.62	1	13	80
Year	G/GS	Rus	sh	Yards	Avg.	1	ſD	Lg
2019	12/12	4		2	0.50		0	3
2020	11/11	1 -4		-4.00		0	0	
2021	12/10	2		13	6.50		1	7
2022	13/12	0		0	0.00		0	0
Total	48/45	7	'	11	1.57		1	7
Year	G/GS	PI	R	Yards	Avg.	1	ΓD	Lg
2019	12/12	0		0	-		0	0
2020	11/11	2		3	1.50		0	3
2021	12/10	0		0	-		0	0
2022	13/12	9		113	12.55		0	43
Total	48/45	11	l	116	10.54		0	43
Year	G/GS	КО	R	Yards	Avg.	1	ΓD	Lg
2019	12/12	0		0	-		0	0
2020	11/11	0		0	-		0	0
2021	12/10	0		0	-		0	0
2022	13/12	2		26	13.00		0	24
Total	48/45	2	!	26	13.00		0	24
Year	G/GS	Comp	Att	Pct.	Yards	TD	INT	Lg
2019	12/12	1	1	1.000	25	1	0	25
2020	11/11	0	1	0.0	0	0	1	0
2021	12/10	0	0	-	0	0	0	0
2022	13/12	0	0	-	0	0	0	0
Total	48/45	1	2	.500	25	1	1	25



90DeWayne Carter

DT • 6-3, 305 • R-SR.

PICKERINGTON, OHIO

PICKERINGTON CENTRAL HIGH SCHOOL

2023: Returning starter at defensive tackle ... team captain for the third consecutive season, a first in program history ... preseason All-America selection by Athlon Sports (4th team) and Phil Steele's College Football Preview (4th team) ... preseason All-ACC selection by Athlon Sports (1st team), Phil Steele's College Football Preview (1st team) and Pro Football Focus (1st team) ... named to the Lott IMPACT Trophy Watch List ... in 39 career games (26 starts), has compiled 86 tackles, 21.5 TFLs, 11.0 sacks, seven caused fumbles, three fumble recoveries, 11 0B pressures and seven PBUs ... has 2+ tackles in 19 games, including a career-high nine tackles against Georgia Tech in 2022 ... holds a career-high 2.0 TFL in four contests against North Carolina (2021 & 2022), Boston College (2022), and Wake Forest (2022) ... registered a career-best 2.0 sacks against Boston College in 2022 ... notched a career-best two forced fumbles at Northwestern in 2021 ... has played 1,972 snaps ... enters 2023 tied for fourth in program history in caused fumbles and just 0.5 sacks shy of becoming the 17th Duke player with 11.5 career sacks.

2022: Team captain ... Third Team All-America selection by *College Football Network* ... Second Team All-ACC selection ... Academic All-ACC and National Football Foundation Hampshire Honor Society honoree... recipient of the program's Defensive Lineman of the Year Award and Steve Brooks Captain Award ... named to the AFCA Good Works Team ... started all 13 games ... tallied 36 tackles, with a team-best 11.0 TFLs and 5.5 sacks ... added four PBUs, three caused fumbles, three fumble recoveries and five QB pressures ... finished tied for first in the ACC and tied for third nationally in fumble recoveries, while forced fumbles total was tied for fourth in the league and tied for 13th nationally ... registered 1+ tackle in 12 games, including a year-best nine stops against Georgia Tech ... credited with a seasonhigh 2.0 TFL against North Carolina, Boston College and Wake Forest ... tallied one caused

fumble versus Northwestern, North Carolina and Miami ... registered one fumble recovery against North Carolina A&T, North Carolina and Miami ... returned a fumble 35 yards for a TD against the Aggies to mark the sixth longest in program history ... carded four games with four tackles and seven games with 1.0 sacks ... posted a season-best two QB pressures against Boston College and two PBUs against UCF in the Military Bowl ... one of seven players in Duke bowl history to register two PBUs ... on the field for 732 snaps.

2021: Team captain ... Third Team All-ACC selection ... Academic All-ACC and CoSIDA Academic All-District honoree ... recipient of the program's Mike McGee Award, an honor presented annually to the team's top defensive lineman, and Steve Brooks Captain Award ... started 12 games, compiling 37 tackles, 7.5 TFL, 4.5 sacks, three PBUs, six QB hurries and four forced fumbles ... finished first in the ACC and tied for 11th in the nation in forced fumbles, while placing second on the team in both TFL and sacks ... registered 1+ tackle in 11 games, including a year-best six tackles against Virginia Tech ... credited with a seasonhigh 2.0 TFL against North Carolina ... tallied two caused fumbles against Northwestern ... carded six games with four tackles and four games with 1.0 sacks ... selected the ACC Defensive Lineman of the Week on Sept. 20, 2021, after posting three tackles, 1.0 sack, two caused fumbles, one PBU and one QB pressure against Northwestern ... named an Arthur Ashe Jr. Sports Scholars finalist ... on the field for 801 snaps.

2020: Recipient of the program's Ace Parker Award, an honor presented annually to an individual who displays unparalleled commitment to the team and overcomes adversity to contribute ... played in all 11 games, starting against Virginia ... totaled 12 tackles, 3.0 TFL and 1.0 sack ... tallied a season-high four tackles at Virginia ... recorded 1.0 TFL against Georgia Tech and Florida State ... caught one pass for 11 yards out of punt formation at Georgia Tech ... on the field for 411 snaps.

2019: Played in three games ... saw action against Alabama, North Carolina A&T and Virginia ... recorded lone tackle against Alabama ... on the field for 28 snaps.

PRIOR TO DUKE: Four-year letterman at Pickerington Central under coach Jay Sharrett ... consensus three-star prospect by ESPN.com, 247Sports.com and Rivals.com ... rated as the No. 33 defensive tackle nationally according to Rivals.com and 247Sports.com ... helped Pickerington Central reach the Ohio High School Athletic Association (OHSAA) Division I semifinals as a sophomore, junior and senior, winning the state title as a junior ... two-time all-conference and all-district selection ... served as a team captain as a senior ... after senior year, garnered first team all-state honors by the Associated Press ... guided the Tigers to an 11-3 overall record ... USA Today American Family Insurance All-USA Ohio Football Team selection as a senior ... The Columbus Dispatch's All-Metro Team Defensive Player of Year as a senior after finishing with 83 tackles, 8.0 TFL and 5.0 sacks ... Pickerington Central finished 14-1 during state title campaign as a junior and 12-2 in sophomore season ... as a junior, carded 70 tackles and 11.0 TFL ... also played baseball and was a First Team All-Central District and First Team All-Ohio Capital Conference-OHIO honoree.

PERSONAL: Born December 10, 2000 ... majoring in psychology while minoring in education and theater studies ... son of Kristin and DeWayne Carter Sr. ... served as a member of the NCAA Football Oversight Committee Student-Athlete Connection Group for the 2021-22 season ... father was a three-year letterman (1993-94-95) in football at Ohio State University as the Buckeyes went 30-7-1, won the Big Ten championship in 1993 and appeared in a trio of bowl games ... grandfather, Raymond Carter, earned eight letters (1955-56-57-58) in football and track & field at Youngstown State University, set the school mark in the 100yard dash at 9.7 and in the broad jump at 23 feet and was inducted into the Youngstown State Hall of Fame in 1997 ... uncle, Raymond Carter, earned three letters (1983-84-85) as a tailback at the University of Notre Dame.

SIAI	12	Ш	C2	•
2019				

2019										
Opponent	Solo	Ast	Total	TFL	QBS	INT	PBU	CF	FR	QBH
Alabama	0	1	1	0.0-0	0.0-0	0	0	0	0	0
North Carolina A&T	0	0	0	0.0-0	0.0-0	0	0	0	0	0
Middle Tennessee	- DNP -									
Virginia Tech		– DNP –	-							
Pittsburgh		– DNP –								
Georgia Tech		– DNP –								
Virginia	0	0	0	0.0-0	0.0-0	0	0	0	0	0
North Carolina		– DNP –								
Notre Dame		– DNP –								
Syracuse		– DNP –	•							
Wake Forest		– DNP –								
Miami		– DNP –	-							

2020										
Opponent	Solo	Ast	Total	TFL	QBS	INT	PBU	CF	FR	QBH
Notre Dame	0	1	1	0.0-0	0.0-0	0	0	0	0	0
Boston College	0	1	1	0.5-3	0.5-3	0	0	0	0	0
Virginia ¹	0	4	4	0.0-0	0.0-0	0	0	0	0	0
Virginia Tech	0	1	1	0.5-4	0.5-4	0	0	0	0	0
Syracuse	0	0	0	0.0-0	0.0-0	0	0	0	0	0
NC State	0	0	0	0.0-0	0.0-0	0	0	0	0	0
Charlotte	0	0	0	0.0-0	0.0-0	0	0	0	0	0
North Carolina	1	0	1	0.0-0	0.0-0	0	0	0	0	0
Georgia Tech	2	1	3	1.0-5	0.0-0	0	0	0	0	0
Miami	0	0	0	0.0-0	0.0-0	0	0	0	0	0
Florida State	1	0	1	1.0-3	0.0-0	0	0	0	0	0

2021										
Opponent	Solo	Ast	Total	TFL	QBS	INT	PBU	CF	FR	QBH
Charlotte ²	3	1	4	0.0-0	0.0-0	0	0	0	0	0
North Carolina A&T ³	1	3	4	0.5-0	0.0-0	0	0	0	0	2
Northwestern ⁴	2	1	3	1.0-11	1.0-11	0	1	2	0	1
Kansas ⁵	2	2	4	1.0-1	0.0-0	0	0	0	0	1
North Carolina ⁶	1	3	4	2.0-11	1.5-10	0	0	0	0	1_
Georgia Tech ⁷	1	4	5	0.0-0	0.0-0	0	0	1	0	0
Virginia ⁸	1	0	1	1.0-8	1.0-8	0	1	1	0	1
Wake Forest ⁹	0	0	0	0.0-0	0.0-0	0	1	0	0	0
Pittsburgh ¹⁰	1	1	2	1.0-1	1.0-1	0	0	0	0	0
Virginia Tech ¹¹	2	4	6	1.0-3	0.0-0	0	0	0	0	0
Louisville ¹²	0	1	1	0.0-0	0.0-0	0	0	0	0	0
Miami ¹³	0	3	3	0.0-0	0.0-0	0	0	0	0	0

2022										
Opponent	Solo	Ast	Total	TFL	QBS	INT	PBU	CF	FR	QBH
Temple ¹⁴	1	1	2	1.5-11	0.5-4	0	0	0	0	0
Northwestern ¹⁵	3	1	4	1.0-4	1.0-4	0	0	1	0	0
North Carolina A&T16	0	1	1	0.0-0	0.0-0	0	0	0	1	0
Kansas ¹⁷	0	1	1	0.0-0	0.0-0	0	0	0	0	0
Virginia ¹⁸	0	1	1	0.5-1	0.0-0	0	1	0	0	0
Georgia Tech ¹⁹	6	3	9	1.0-1	0.0-0	0	0	0	0	0
North Carolina ²⁰	3	0	3	2.0-17	1.0-9	0	0	1	1	0
Miam ²¹	2	0	2	1.0-11	0.0-0	0	0	1	1	0
Boston College ²²	2	3	5	2.0-10	2.0-10	0	0	0	0	2
Virginia Tech ²³	0	0	0	0.0-0	0.0-0	0	1	0	0	1
Pittsburgh ²⁴	2	1	3	0.0-0	0.0-0	0	0	0	0	1
Wake Forest ²⁵	1	3	4	2.0-7	1.0-6	0	0	0	0	1
UCF ²⁶	1	0	1	0.0-0	0.0-0	0	2	0	0	0

Year	G/GS	Solo	Ast	Total	TFL	QBS	INT	PBU	CF	FR	QBH
2019	3/0	0	1	1	0.0-0	0.0-0	0	0	0	0	0
2020	11/1	4	8	12	3.0-15	1.0-7	0	0	0	0	0
2021	12/12	14	23	37	7.5-35	4.5-30	0	3	4	0	6
2022	13/13	21	15	36	11.0-62	5.5-33	0	4	3	3	5
Total	39/26	39	47	86	21.5-112	11.0-70	0	7	7	3	11

NOTE: Returned a fumble 35 yards for a TD vs. North Carolina A&T, 2022

2022

Total

9/4

29/4



22Jaylen Coleman

RB • 6-1, 204 • GR.
MATTHEWS, N.C.
PORTER RIDGE HIGH SCHOOL

2023: Returning running back ... in 29 career games (4 starts), has rushed 128 times for 536 yards (4.18) with four TDs and recorded six receptions for 49 yards (8.16) with one TD ... tallied career highs of 19 carries and 96 rushing yards against Virginia in 2022 ... scampered for a career-long 37-yard rush versus UCF in the 2022 Military Bowl ... posted a career-best two receptions against Pittsburgh and 26 receiving yards against Kansas in 2022 ... has played 410 career snaps.

2022: Academic All-ACC selection ... played in nine games, making four starts ... missed action in four consecutive games against Georgia Tech, North Carolina, Miami and Boston College ... finished third on the team in rushing with 102 for 491 yards (4.70) and four TDs ... added six receptions for 49 yards (8.16) with one TD ... posted season bests of 19 carries and 96 yards against Virginia ... broke free for a year-long 37-yard scamper against UCF in the Military Bowl, which was the sixth longest rush in Duke bowl history ... secured rushing TDs against Temple, Northwestern, North Carolina A&T and Kansas ... recorded a season-best two receptions against Pittsburgh with a 26-yard reception versus Kansas ... lone receiving TD came against the Panthers ... on Duke's bowl game charts, Military Bowl totals rank 19th for rushing yards (53) ... joined Riley Leonard (699), Jordan Waters (566), and Jaquez Moore (508) to form the first quartet in Duke history to post 400+ rushing yards in a single-season ... coupled with Leonard (13), Waters (8), and Moore (5) to form the first foursome in Blue Devil history to compile 4+ rushing TDs in a single-season ... on the field for 270 snaps.

2021: Played in nine games, missing action against Charlotte, North Carolina and Virginia Tech ... recorded 11 carries for 14 yards (1.27) ... rushed twice for a season-high five yards at Wake Forest ... posted a season-high three carries against North Carolina A&T ... on the field for 62 snaps.

2020: Played in two games against Charlotte and Florida State ... returned to action after recovering from a ruptured left Achilles tendon suffered during spring practice, underwent surgery on March 2, 2020 ... on the field for two snaps.

2019: Played in nine games ... did not see action against Alabama, Virginia Tech and Notre Dame ... rushed 15 times for 42 yards (2.80) ... recorded season highs of five carries and 34 yards against North Carolina A&T ... had a season-long rush of 23 yards against the Aggies ... on the field for 76 snaps.

PRIOR TO DUKE: Three-year letterman at Porter Ridge under coach Michael Hertz ... consensus three-star prospect by ESPN.com, 247Sports.com and Rivals.com ... the No. 76 running back in the country according to 247Sports.com and No. 93 by ESPN.com ... received the 2018 Charlotte Touchdown Club High School Leadership Award presented by the Carolina Panthers ... received four Union County Player of the Week awards during career ... following senior year, received Southwestern 4A Conference Offensive Player of the Year and All-Charlotte Observer first team honors ... USA Today American Family Insurance All-USA North Carolina Football Team second team selection as a senior ... Charlotte Media Group's 2018 Offensive Player of the Year after totaling 211 carries for 1,953 yards and 22 TDs ... rushed for 100+ yards in nine games as a senior ... guided Pirates to a 10-5 overall record and trip to the semifinals of the North Carolina High School Athletic Association (NCHSAA) 4A state playoffs as a senior ... in first game of senior year, carried 20 times for 349 yards and four TDs to help Porter Ridge to a 56-35 win over Cuthbertson ... in opening round playoff game versus Central Cabarrus, rushed 15 times for 241 yards and three TDs ... as a junior, totaled 179 carries for 1,287 yards and 15 TDs and received Southwestern 4A All-Conference Honors ... also lettered in track & field, receiving all-conference honors in the 100 meters as a sophomore and junior ... as a junior, won the 100-meter dash at the NCHSAA 4A state championship (10.83) ... following senior year, named one of the five national finalists for the Franklin D. Watkins Memorial Award, an honor presented to the nation's top African-American high school scholar-athlete, joining former Duke lettermen Zavier Carmichael, Rakavius Chambers, Matt Daniels, Mataeo Durant, Brandon Hill, Vince Oghobaase and Deion Williams, along with current team members Jordan Moore, Michael Reese, and Wesley Williams as finalists for the award.

PERSONAL: Born January 23, 2001 ... graduated from Duke in May 2023, with a biomedical engineering degree ... currently pursing a master's in engineering management from Duke ... son of Karena and Corey Coleman ... uncle, Kenneth Stone Jr., earned two letters (1999-2000) as a running back at N.C. State University ... uncle, Montrey Coleman, lettered four seasons (1999-2000-01-02) in baseball as a pitcher and outfielder at Florida A&M University ... in July, 2022, joined 48 other ACC student-athletes and administrators in an immersive trip to one of the centers of the civil rights movement -- Selma and Montgomery, Alabama.

STATISTICS									
2019 Opponent		Duch	Vde	l a	TD	Doo	Vde	l a	TD
Opponent Alabama		Rush	Yds – DNP –	Lg	עו	Rec	Yds	Lg	עו
North Carolina A&T		5	34	23	0	0	0	0	0
Middle Tennessee		1	-6	-6	0	0	0	0	0
Virginia Tech Pittsburgh		0	- DNP -	0	0	0	0	0	0
Georgia Tech		4	8	5	0	0	0	0	0
Virginia		3	1	2	0	0	0	0	0
North Carolina		0	0	0	0	0	0	0	0
Notre Dame			- DNP -						
Syracuse		2	5	3	0	0	0	0	0
Wake Forest Miami		0	0	0	0	0	0	0	0
mam									
2020									
Opponent	F	Rush	Yds	Lg	TD	Rec	Yds	Lg	TD
Notre Dame			- DNP -						
Boston College Virginia			- DNP -						
Virginia Tech			- DNP -						
Syracuse			- DNP -						
NC State			- DNP -						
Charlotte		0	0	0	0	0	0	0	0
North Carolina			- DNP -						
Georgia Tech Miami			- DNP -						
Florida State		0	0	0	0	0	0	0	0
2021									
Opponent	F	Rush	Yds	Lg	TD	Rec	Yds	Lg	TD
Charlotte		2	- DNP -	4		0			
North Carolina A&T Northwestern		0	<u>3</u> 0	0	0	0	0	0	0
Kansas		1	2	2	0	0	0	0	0
North Carolina			- DNP -						
Georgia Tech		2	3	2	0	0	0	0	0
Virginia		1	2	2	0	0	0	0	0
Wake Forest Pittsburgh		0	<u>5</u> 0	<u>5</u> 0	0	0	0	0	0
Virginia Tech		U	- DNP -	- 0	- 0		- 0	- 0	- 0
Louisville		1	-1	-1	0	0	0	0	0
Miami		1	0	0	0	0	0	0	0
2022 Opponent		Rush	Yds	l a	TD	Doe	Yds	l a	TD
Opponent Temple ¹	•	Kusn 8	43	Lg 20	עו 1	Rec 0	0	Lg 0	TD 0
Northwestern		11	83	16	1	0	0	0	0
North Carolina A&T		10	51	14	1	1	2	2	0
Kansas		10	34	9	1	1	26	26	0
Virginia ²		19	96	10	0	0	0	0	0
Georgia Tech North Carolina			- DNP -						
Miami			- DNP -						
Boston College			- DNP -						
Virginia Tech		13	50	11	0	0	0	0	0
Pittsburgh		12	33	7	0	2	18	19	1
Wake Forest ³		12	37	9	0	1	1	1	0
UCF ⁴		7	53	37	0	1	2	2	0
Year	G/GS		Rush	,	/ards	Avg.	TE		La
2019	9/0		15	1	42	2.80	0		Lg 23
2020	2/0		0		0	-	0		0
2021	9/0		11		14	1.27	0		5
2022	9/4		102		480	4.70	4		37
Total	29/4		128		536	4.18	4		37
- 3 4 41	/						7		٠.
Year	G/GS		Rec	1	/ards	Avg.	TE)	Lg
2019	9/0		0	'	0	- Avg.	0		0
2020	2/0		0		0	-	0		0
2021	9/0		0		0	-	0		0
	-1.								

49

8.16

8.16

26



O Marquise Collins

RB • 5-9, 195 • FR.
BRYAN, TEXAS
COLLEGE STATION HIGH SCHOOL

2023: Incoming running back ... enrolled at Duke in January, 2023.

PRIOR TO DUKE: Lettered three years at College Station under head coaches Steve Huff and Stony Pryor ... rated a three-star prospect by ESPN.com, 247Sports.com and Rivals.com ... listed as the No. 10 all-purpose running back in the country by Rivals.com ... charted as the No. 90 prospect from the state of Texas according to Rivals.com ... compiled 3,877 rushing yards and 4,582 all-purpose yards with 64 TDs during first three seasons ... missed senior campaign due to injury ... helped College Station to a 36-2 record during that stretch, including a 2021 state championship as a junior ... registered 1,200 all-purpose yards and 19 TDs during junior year playoff run ... garnered all-state offensive MVP and all-district MVP honors ... also named a freshman All-American and two-time first team all-district running back ... selected the MVP at the Rivals and Under Armor camps.

PERSONAL: Born May 17, 2005 ... son of Philip Collins and Markeshia Mack ... cousin, Ty Warren, played football at Texas A&M (1999-2000-01-02) earning All-Big 12 honors in 2002, was the No. 13 overall selection in the 2003 NFL Draft by the New England Patriots, played eight professional seasons with the Patriots (2003-09) and Denver Broncos (2012) helping the Patriots to back-to-back Super Bowl Championships, winning Super Bowl XXXVIII and Super Bowl XXXIIX and earning First Team All-Pro honors in 2007, was named to the Patriots All-2000's team in 2019 and was indicted into the Texas A&M Hall of Fame in 2019, is currently the defensive line coach for the XFL's Orlando Guardians.



Apollos Cook WR • 6-3, 209 • FR.

LEXINGTON, S.C.
AIRPORT HIGH SCHOOL

2023: Incoming wide receiver ... enrolled at Duke in January, 2023.

PRIOR TO DUKE: Lettered three years at Airport under head coach and father Andre Cook ... rated a three-star prospect by ESPN.com, 247Sports.com and Rivals.com ... listed as the No. 188 wide receiver in the country by 247Sports.com ... charted as the No. 23, No. 26, and No. 27 prospect from the state of South Carolina according to Rivals.com, ESPN.com and 247Sports.com ... recorded 93 career receptions for 1,412 yards with 15 TDs ... during final two seasons, compiled 1,991 total yards and 18 TDs ... two-time all-state, first team all-region and Airport's offensive player of the year ... garnered second team all-region honors during sophomore season ... also lettered two seasons in track & field, earning a regional title in the 4x100 and 4x400 meter relays.

PERSONAL: Born January 9, 2005 ... son of Andre and Angela Cook ... father lettered three seasons in football at Youngstown State University (1995-96; 98), was the leading punt returner during the 1998 season returning 14 punts for 117 yards, also added 17 kick returns of 562 yards, is the current head football coach at Mauldin High School.



57Curtis Cooper

LS • 6-2, 221 • JR. HUNTSVILLE, ALA. RANDOLPH SCHOOL

2023: Returning long snapper.

2022: Did not see game action.

2021: Did not see game action.

PRIOR TO DUKE: Three-year letterwinner at Randolph School under head coach David Lloyd ... helped Randolph to a record of 22-11, including three appearances in the state playoffs ... lettered four seasons in soccer and three years in basketball.

PERSONAL: Born October 20, 2002 ... majoring in economics ... son of Mark and Leslie Cooper ... grandfather, Tommy Limbaugh, played baseball at the University of Alabama (1966-67) before coaching college football at Texas Tech University, the University of Mississippi, Duke University (1983-84-85-86), the University of Alabama and the University of Kentucky ... brother, Crossan, swam at Davidson College (2017-18-19-20).



72 Matt Craycraft

OL • 6-3, 302 • R-FR.

DALLAS, TEXAS

JESUIT DALLAS PREP

2023: Returning offensive lineman.

2022: Did not see game action.

PRIOR TO DUKE: Lettered three years at Jesuit Dallas under coach Brandon Hickman ... three-star prospect by ESPN.com, Rivals.com and 247Sports.com ... charted as the No. 39 offensive guard in the nation by ESPN.com ... helped Jesuit Dallas compile a 26-11 overall record, including three state playoff appearances ... named a two-time first team all-district recipient ... also lettered one season in hockey, helping Jesuit to a 2019-20 state championship.

PERSONAL: Born October 28, 2003 ... son of Bob and Christy Craycraft ... father lettered in football at Vanderbilt University (1988-89-90-91) and captained the 1991 team, while earning SEC All-Freshman team honors in 1988.



81Nicky Dalmolin

TE • 6-4, 241 • SR.

CUMMING, GA.

NORTH FORSYTH HIGH SCHOOL

2023: Returning starter at tight end ... in 31 career games (11 starts), has registered 39 receptions for 333 yards (8.53) ... recorded a career-best three receptions on six occasions against Virginia (2021 & 2022), Pittsburgh (2021), Georgia Tech (2022), North Carolina (2022), and Virginia Tech (2022) ... tallied a career-high 38 receiving yards versus North Carolina A&T in 2022 ... scored receiving TDs against Georgia Tech (2021 & 2022), North Carolina A&T (2022), Miami (2022), and Virginia Tech (2022) ... earned 25+ receiving yards in six contests ... has played 1,077 career snaps.

2022: Academic All-ACC selection ... started 10 games, before being sidelined by injury for the final three contests against Pittsburgh, Wake Forest and UCF ... compiled 21 receptions for 170 yards (8.09) with four TDs ... recorded 2+ receptions in eight games, including a season-high three against Virginia, Georgia Tech, North Carolina, and Virginia Tech ... registered 25+ receiving yards in four contests ... had a season-high 38-yard receiving TD versus North Carolina A&T ... scored additional receiving TDs against Georgia Tech, Miami and Virginia Tech ... on the field for 569 snaps.

2021: Saw action in all 12 games, making one start against Virginia Tech ... compiled 15 receptions for 121 yards (8.07) with one TD ... recorded 2+ receptions in five games, including a season-high three against Virginia and Virginia Tech ... accumulated a season-high 30 receiving yards in a contest with North Carolina A&T ... scored lone TD against Georgia Tech ... on the field for 401 snaps.

2020: Played in the final nine games of season ... totaled three receptions for 42 yards (14.0) ... made first career reception for a 13-yard gain against Miami ... recorded two catches for 29 yards, including a season-long 17-yard reception, at Florida State ... on the field for 107 snaps.

PRIOR TO DUKE: Lettered four years at North Forsyth under coach Robert Craft ... consensus three-star prospect by ESPN.com, 247Sports.com and Rivals.com ... ranked by ESPN.com as the No. 60 overall prospect and No. 10 wide receiver in the state of Georgia ... compiled 2,087 career receiving yards on 171 receptions with 19 TDs ... helped North Forsyth to two state playoff appearances ... set school single-game records for receptions (13), receiving yards (237) and receiving TDs (4), while graduating as North Forsyth's program leader in career catches ... also competed two years in track and field, with 4x100 meter relay team breaking the school record in 2019.

PERSONAL: Born November 27, 2001 ... majoring in psychology while minoring in cinematic arts ... son of Rich and Maria Dalmolin.

CTA	TIST	ICC

STATISTICS								
2020								
Opponent	Rec	Yds	Lg	TD	Rush	Yds	Lg	TD
Notre Dame		- DNP -						
Boston College		- DNP -						
Virginia	0	0	0	0	0	0	0	0
Virginia Tech	0	0	0	0	0	0	0	0
Syracuse	0	0	0	0	0	0	0	0
NC State	0	0	0	0	0	0	0	0
Charlotte	0	0	0	0	0	0	0	0
North Carolina	0	0	0	0	0	0	0	0
Georgia Tech	0	0	0	0	0	0	0	0
Miami	1	13	13	0	0	0	0	0
Florida State	2	29	17	0	0	0	0	0

2021								
Opponent	Rec	Yds	Lg	TD	Rusi	1 Yds	Lg	TD
Charlotte	0	0	0	0	0	0	0	0
North Carolina A&T	2	30	28	0	0	0	0	0
Northwestern	1	3	3	0	0	0	0	0
Kansas	2	12	6	0	0	0	0	0
North Carolina	0	0	0	0	0	0	0	0
Georgia Tech	1	7	7	1	0	0	0	0
Virginia	3	24	10	0	0	0	0	0
Wake Forest	0	0	0	0	0	0	0	0
Pittsburgh	3	22	12	0	0	0	0	0
Virginia Tech ¹	1	9	9	0	0	0	0	0
Louisville	2	14	11	0	0	0	0	0
Miami	0	0	0	0	0	0	0	0

2022									
Opponent	Rec	Yds	Lg	TD	R	ush	Yds	Lg	TD
Temple ²	2	7	5	0		0	0	0	0
Northwestern ³	2	3	3	0		0	0	0	0
North Carolina A&T⁴	1	38	38	1		0	0	0	0
Kansas ⁵	2	3	2	0		0	0	0	0
Virginia ⁶	3	36	17	0		0	0	0	0
Georgia Tech ⁷	3	9	6	1		0	0	0	0
North Carolina ⁸	3	37	30	0		0	0	0	0
Miami ⁹	2	10	8	1		0	0	0	0
Boston College ¹⁰	0	0	0	0		0	0	0	0
Virginia Tech ¹¹	3	27	24	1		0	0	0	0
Pittsburgh		- DNP -							
Wake Forest		- DNP -							
UCF		- DNP -							

Year	G/GS	Rec	Yards	Avg.	TD	Lg
2020	9/0	3	42	14.00	0	17
2021	12/1	15	121	8.06	1	28
2022	10/10	21	170	8.09	4	38
Total	31/11	39	333	8.53	5	38



48 Ryan Degyansky

K/P • 5-11, 193 • FR. SUWANEE, GA. LAMBERT HIGH SCHOOL

2023: Incoming kicker and punter.

PRIOR TO DUKE: Lettered three seasons at Lambert under head coach Marc Beach ... throughout career connected on 18 FGs, including a long of 47 yards, 72-of-76 PATs, with all four misses being blocked, and 77 punts ... named a Class 7-A first team all-state selection, and Forsyth County News Kicker of the Year during senior year ... tabbed a Georgia Power Top-100 player by the Georgia High School Football Daily ... also earned two-time first team all-region.

PERSONAL: Born November 10, 2004 ... son of Nathan and Casey Degyansky ... aunt, Shannon Dancila, played women's basketball at Bryan College (1984-88).



35 Cam Dillon

LB • 6-2, 234 • GR.
FINDLAY, OHIO
FINDLAY HIGH SCHOOL (COLUMBIA)

2023: Returning starter at linebacker ... in 36 career games (19 starts), has registered 142 tackles, 19.5 TFLs, 12.5 sacks, one INT, four PBUs, four forced fumbles, one fumble recovery, two QB pressures and one safety ... recorded 2+ tackles in 26 games, including a careerhigh 10 tackles against Saint Francis (Pa.) and Georgetown in 2019 and Wake Forest in 2022 ... credited with a career-best two forced fumbles against Central Connecticut State in 2021 ... garnered 2.0 TFL in four contests, including a career-high 5.5 versus Central Connecticut State in 2021 ... tallied lone fumble recovery against Miami in 2022 ... has played 584 career snaps at Duke.

2022: Academic All-ACC and National Football Foundation Hampshire Honor Society honoree ... saw action in all 13 games, making seven starts ... finished fourth on the team in tackles with 61 ... added 5.0 TFL, 3.0 sacks, one PBU, one fumble recovery and two forced fumbles ... registered 2+ tackles in 11 games and 5+ tackles in six contests ... posted a season-high 10 tackles against Wake Forest ... carded a season-best 2.0 sacks and 2.0 TFL versus UCF in the Military Bowl to rank tied for first and tied for second, respectively, on Duke's bowl game charts ... also ranked tied for 10th in Duke's bowl history for tackles (9) ... tallied one forced fumble against Temple and Miami, while lone fumble recovery came against the Hurricanes ... on the field for 584 snaps.

PRIOR TO DUKE: Four-year member and three-year lettermen at Columbia University in 2018-19-20-21 (2020 season was canceled due to COVID-19) ... 2021 Second Team All-Ivy League selection ... in 23 career games (12 starts), registered 81 tackles, 15.5 TFL, 9.5 sacks, one INT, two forced fumbles and one safety ... ranked 15th in career sacks at Columbia ... in 2021, set the Lions' record for most single-season sack yards (68) and ranked fourth for most sacks in a season (8.5) ... named Stats Perform National and Ivy League Defensive Player of the Week on Oct. 11, 2021 following a season-best eight tackles, a schoolrecord 5.5 sacks, two forced fumbles, and one safety at Central Connecticut State in 2021 ... finished 2021 with a team-best 13.0 TFL, 8.5 sacks and two forced fumbles ... registered a career-best 10 tackles against Georgetown and Saint Francis (Pa.) in 2019 ... carded one INT against Marist in 2021 ... selected the team's Defensive Most Valuable Player ... lettered three years at Findlay under coach Mark Ritzler ... named a team captain and earned team leadership award as a senior ... two-time Ohio Prep Sports Writers Association all-state selection ... two-time All-Ohio, First Team All-Northwest District and First Team All-Three Rivers Athletic Conference honoree ... tabbed an Academic All-Ohio selection as a senior and earned Academic all-league nods on three occasions ... totaled 79 tackles, 11 TFL, 6.5 sacks and one blocked punt as a senior ... in addition, added 630 receiving yards with four TDs and 331 rushing yards with five TDs ... over last two seasons, led the Trojans to a 11-10-2 combined record ... following final year, selected to play in 73rd annual Ohio North-South All-Star Game at Paul Brown Tiger Stadium in Massillon, Ohio ... also lettered four years in baseball ... three-time All-TRAC selection ... earned first team honors as a junior infielder and honorable mention nods as a sophomore ... two-time team captain.

PERSONAL: Born July 27, 1999 ... graduated from Columbia in May 2022, with a degree in mechanical engineering ... graduated from Duke in May 2023, with a master's in management studies from Duke's Fuqua School of Business ... enrolled in Duke's continuing studies program ... son of Michael and Lynn Dillon ... mother swam at St. Michael's College (1985-86-87-88-89) ... uncle, Pat Dillon, played football at Western Michigan University (1984-85-86) ... great uncle, Jim Dillon, played football at the University of California (1952-53).

STATISTICS

SIAIISIICS										
2018										
Opponent	Solo	Ast	Total	TFL	QBS	INT	PBU	CF	FR	QBH
Central Connecticut	0	1	1	0.0-0	0.0-0	0	0	0	0	0
Georgetown	0	0	0	0.0-0	0.0-0	0	0	0	0	0
Princeton	0	0	0	0.0-0	0.0-0	0	0	0	0	0
Marist	0	2	2	0.0-0	0.0-0	0	0	0	0	0
Pennsylvania	0	0	0	0.0-0	0.0-0	0	0	0	0	0
Dartmouth	0	1	1	0.0-0	0.0-0	0	0	0	0	0
Yale	2	1	3	0.0-0	0.0-0	0	1	0	0	0
Harvard	0	1	1	0.0-0	0.0-0	0	0	0	0	0
Brown	0	0	0	0.0-0	0.0-0	0	0	0	0	0
Cornell	0	0	0	0.0-0	0.0-0	0	0	0	0	0

2019										
Opponent	Solo	Ast	Total	TFL	QBS	INT	PBU	CF	FR	QBH
Saint Francis (Pa.)1	6	4	10	2.5-8	1.0-3	0	0	0	0	0
Georgetown ²	4	6	10	0.0-0	0.0-0	0	1	0	0	1
Princeton ³	1	1	2	0.0-0	0.0-0	0	0	0	0	0
Central Connecticut	-	- DNP -	-							
Pennsylvania	-	- DNP -	-							
Dartmouth	-	- DNP -	-							
Yale	-	- DNP -	-							
Harvard	-	- DNP -	-							
Brown	-	- DNP -	-							
Cornell	-	- DNP -	-							

2021										
Opponent	Solo	Ast	Total	TFL	QBS	INT	PBU	CF	FR	QBH
Marist	1	1	2	1.5-7	1.5-7	1	0	0	0	0
Georgetown⁴	0	4	4	0.0-0	0.0-0	0	0	0	0	0
Princeton ⁵	2	3	5	1.0-1	0.0-0	0	0	0	0	0
Central Connecticut ⁶	5	3	8	5.5-47	5.5-47	0	0	2	0	0
Pennsylvania ⁷	3	4	7	0.0-0	0.0-0	0	0	0	0	1
Dartmouth ⁸	5	0	5	1.0-1	0.0-0	0	0	0	0	0
Yale ⁹	5	1	6	1.0-2	0.0-0	0	0	0	0	0
Harvard ¹⁰	1	2	3	0.5-2	0.0-0	0	0	0	0	0
Brown ¹¹	5	1	6	2.0-9	1.0-8	0	1	0	0	0
Cornell ¹²	3	2	5	0.5-6	0.5-6	0	0	0	0	0

2022										
Opponent	Solo	Ast	Total	TFL	QBS	INT	PBU	CF	FR	QBH
Temple ¹³	1	1	2	1.0-3	0.0-0	0	0	1	0	0
Northwestern	2	1	3	0.0-0	0.0-0	0	0	0	0	0
North Carolina A&T14	1	0	1	1.0-4	0.0-0	0	0	0	0	0
Kansas	2	0	2	0.0-0	0.0-0	0	0	0	0	0
Virginia	2	4	6	0.0-0	0.0-0	0	0	0	0	0
Georgia Tech ¹⁵	2	7	9	0.0-0	0.0-0	0	0	0	0	0
North Carolina	0	0	0	0.0-0	0.0-0	0	0	0	0	0
Miami	2	0	2	1.0-17	1.0-17	0	0	1	1	0
Boston College	6	3	9	0.0-0	0.0-0	0	0	0	0	0
Virginia Tech ¹⁶	1	1	2	0.0-0	0.0-0	0	0	0	0	0
Pittsburgh ¹⁷	2	4	6	0.0-0	0.0-0	0	0	0	0	0
Wake Forest ¹⁸	2	8	10	0.0-0	0.0-0	0	1	0	0	0
UCF ¹⁹	6	3	9	2.0-20	2.0-20	0	0	0	0	0

Year	G/GS	Solo	Ast	Total	TFL	QBS	INT	PBU	CF	FR	QBH
2018	10/0	2	6	8	0.0-0	0.0-0	0	1	0	0	0
2019	3/3	11	11	22	2.5-8	1.0-3	0	1	0	0	1
2020	– SE										
2021	10/9	30	21	51	12.0-74	8.5-68	1	1	2	0	1
2022	13/7	29	32	61	5.0-44	3.0-37	0	1	2	1	0
Total	36/19	72	70	142	19.5-126	12.5-108	1	4	4	1	2

NOTE: Played the 2018, 2019, 2020, and 2021 seasons at Columbia NOTE: Recorded a safety at Central Connecticut State (10/9/2021)



15 Placide Djungu-Sungu

N • 6-1, 194 • R-SO. ARLINGTON, TEXAS JAMES MARTIN HIGH SCHOOL

2023: Returning nickel ... in nine career games, has 11 tackles ... registered a career-best three tackles against Louisville (2021) and UCF (2022) ... has posted 2+ tackles on four occasions ... on the field for 91 career snaps.

2022: Saw action in seven games, missing the North Carolina A&T, Kansas, Virginia, Georgia Tech, North Carolina and Miami contests ... recorded eight tackles, including a season-best three against UCF in the Military Bowl ... registered 2+ tackles on three occasions against Temple, Pittsburgh and UCF ... on the field for 70 snaps.

2021: Played in two games against Louisville and Miami ... recorded three tackles against Louisville ... on the field for 21 snaps.

PRIOR TO DUKE: Lettered three years at James Martin under coach Bob Wager ... tabbed a three-star prospect by ESPN.com, 247Sports.com and Rivals.com ... ranked as the No. 65 safety in the nation by ESPN.com ... totaled 83 tackles, two INTs and six PBUs as a junior ... named first team all-district after helping James Martin to an 11-2 record and state playoff berth ... recorded 31 total tackles and nine PBUs as a sophomore ... also lettered four years in track, competing at the regional level each season.

PERSONAL: Born December 18, 2002 ... majoring in visual and media studies while minoring in African and African American studies and pursuing a certificate in markets and management ... son of Dorothy Kabole Nishmba ... sister, Malaika, was a member of the Oberlin track and field program (2018-19-20-21-22).

STATISTICS

•										
2021										
Opponent	Solo	Ast	Total	TFL	QBS	INT	PBU	CF	FR	QBH
Charlotte		- DNP -								
North Carolina A&T		- DNP -								
Northwestern		- DNP -								
Kansas		- DNP -								
North Carolina		- DNP -								
Georgia Tech		- DNP -								
Virginia		- DNP -								
Wake Forest		- DNP -								
Pittsburgh		- DNP -								
Virginia Tech		- DNP -								
Louisville	0	3	3	0.0-0	0.0-0	0	0	0	0	0
Miami	0	0	0	0.0-0	0.0-0	0	0	0	0	0

2022										
Opponent	Solo	Ast	Total	TFL	QBS	INT	PBU	CF	FR	QBH
Temple	1	1	2	0.0-0	0.0-0	0	0	0	0	0
Northwestern	0	0	0	0.0-0	0.0-0	0	0	0	0	0
North Carolina A&T		- DNP -								
Kansas		- DNP -								
Virginia		- DNP -								
Georgia Tech		- DNP -								
North Carolina		- DNP -								
Miami		- DNP -								
Boston College	1	0	1	0.0-0	0.0-0	0	0	0	0	0
Virginia Tech	0	0	0	0.0-0	0.0-0	0	0	0	0	0
Pittsburgh	1	1	2	0.0-0	0.0-0	0	0	0	0	0
Wake Forest	0	0	0	0.0-0	0.0-0	0	0	0	0	0
IICE	1	2	2	0.0-0	0.0-0	Λ	Λ	Λ	Λ	۸

Year	G/GS	Solo	Ast	Total	TFL	QBS	INT	PBU	CF	FR	QBH	
2021	2/0	0	3	3	0.0-0	0.0-0	0	0	0	0	0	
2022	7/0	4	4	8	0.0-0	0.0-0	0	0	0	0	0	_
Total	9/0	4	7	11	0.0-0	0.0-0	0	0	0	0	0	



58<u>Casey Donahue</u>

LS • 6-4, 213 • JR. TRAVERSE CITY, MICH.

TRAVERSE CITY SAINT FRANCIS HIGH SCHOOL

2023: Returning long snapper.

2022: Did not see game action.

2021: Did not see game action.

PRIOR TO DUKE: Lettered two years at Traverse City Saint Francis under coach Josh Sellers ... team captain during senior season ... earned Associated Press and Detroit Free Press first team all-state recognition as a senior ... named to the Record Eagle Dream Team ... helped Traverse City Saint Francis to a state championship game appearance and a 9-3 overall record during senior season ... also lettered three seasons in basketball.

PERSONAL: Born October 5, 2002 ... majoring in economics ... son of Greg and Danielle Donahue.




66 Caleb Dorris

OL • 6-6, 270 • FR.
WHITE HOUSE, TENN.
ENSWORTH HIGH SCHOOL

2023: Incoming offensive lineman.

PRIOR TO DUKE: Lettered four years at Ensworth School under head coach Roc Batten ... rated a three-star prospect by ESPN.com, 247Sports.com and Rivals.com ... listed as the No. 116 offensive tackle in the country by ESPN.com ... charted as the No. 35 and No. 39 prospect from the state of Tennessee according to Rivals.com and ESPN.com ... recorded 91 pancake blocks ... all-region selection by the Daily Memphian ... helped lead the Ensworth School to a 14-8 ledger during final two seasons, including a state quarterfinal appearance ... also lettered three seasons in basketball, earning all-district honors.

PERSONAL: Born October 11, 2004 ... son of James and Lauree Dorris.



88Vincent Drolet

TE • 6-5, 225 • FR.
SAINT-LAZARE, QUEBEC, CANADA
CHOATE ROSEMARY HALL

2023: Incoming tight end.

PRIOR TO DUKE: Lettered two years at College Bourget in Quebec under head coach Steve Landry and two years at Choate Rosemary Hall in Wallingford, Conn., under head coach Lawrence Spinnato ... rated a three-star prospect by ESPN.com, 247Sports.com and Rivals. com ... listed as the No. 40 tight end in the country by ESPN.com ... charted as the No. 6 and No. 10 prospect from the state of Connecticut according to ESPN.com and 247Sports.com ... as a senior at Choate Rosemary Hall, recorded 547 yards with six TDs and was named first team all-Founders League ... helped Choate Rosemary Hall to a 15-3 ledger, including consecutive playoff victories ... in two seasons at College Bourget surpassed 2,000+ receiving yards, while leading the team to a 16-2 record and two league championships.

PERSONAL: Born October 2, 2003 ... son of Gaetan Drolet and Julie Lavoie.



70 Scott Elliott

OL • 6-3, 297 • GR.
HOLLISTON, MASS.
HOLLISTON HIGH SCHOOL (HARVARD)

2023: Graduate transfer from Harvard University ... 2022 Honorable Mention All-Ivy League, 2022 Third-Team All-Ivy League by *Phil Steele Publications* and 2022 Third Team All-New England by *New England Football Journal* ... saw action in 22 career games (20 starts) with the Crimson.

PRIOR TO DUKE: Four-year member and three-year letterwinner at Harvard University in 2019-20-21-22 (2020 season was canceled due to COVID-19) ... 2022 Honorable Mention All-Ivy League, 2022 Third-Team All-Ivy League by *Phil Steele Publications* and 2022 Third-Team All-New England by *New England Football Journal* ... 2022 NFF Hampshire Honor Society recipient ... awarded Cornell's Joe Restic Award in 2022 ... saw action in 22 career games (20 starts) with the Crimson ... helped block for the 2022 Ivy League rushing champion, Aidan Borguet, who compiled 1,182 yards on 206 carries ... lettered four years at Holliston and played for coach Todd Kiley ... three-star prospect by *247Sports.com* ... served as captain during junior and senior seasons ... Two-time Boston Herald All-Scholastic Football and Boston Globe All-Scholastic honoree ... 2018 SuiteSports MIAA Lineman of the Year ... voted the 2018 Tri-Valley League MVP, a three-time Tri-Valley League All-Star and a two-time SuiteSports All-State first team selection ... helped Holliston win the Tri-Valley League Championship during freshmen and senior seasons as well as the Massachusetts state title in 2015 ... also lettered one season in lacrosse.

PERSONAL: Born March 5, 2001 ... graduated from Harvard in May 2023, with a degree in economics and a minor in history ... currently pursuing a master's in management studies from Duke's Fuqua School of Business ... son of Scott and Suzanne Elliott ... father lettered in football four seasons at Boston University (1989-90-91-92) ... brother, Jack, is a current member of the football team at Tufts University in Medford, Mass. ... uncle, Todd Elliott, lettered in football four seasons at Boston University (1989-90-91-92).



67Matt Eylander

OL • 6-4, 253 • GR.

GRANTHAM, N.H.
LEBANON HIGH SCHOOL (WESTERN NEW ENGLAND)

2023: Returning offensive lineman.

2022: Did not see game action.

PRIOR TO DUKE: Four-year member of the football program at Western New England University in 2018-19-20-21 (2020 season was canceled due to COVID-19) ... in 19 career games (16 starts) at tight end, recorded 28 receptions for 396 yards (14.1) with three TDs ... posted a career-high four receptions on two occasions against Becker (2019) and Westfield State (2021) ... earned a career-best 71 receiving yards with one TD against Becker in 2019 ... recorded a career-long 36-yard reception against the Hawks in 2019 ... garnered additional TDs against Husson (2019) and Westfield State (2021) ... lettered three years at Lebanon under coach Chris Childs ... named two-time first team all-state at linebacker ... also lettered in basketball and baseball.

PERSONAL: Born November 6, 1999 ... graduated from Western New England in May 2022, with a degree in biomedical engineering ... currently pursuing a master's in biomedical engineering ... son of John and Karen Eylander.



38Memorable Factor

LB • 5-11, 215 • SO. LONDON, ENGLAND ETON COLLEGE

2023: Returning linebacker.

2022: Did not see game action.

PRIOR TO DUKE: Attended Eton College, which is a boarding school for boys in Windsor, United Kingdom, for one year ... was a member of the rowing and rugby team ... garnered national medals in rugby and was tabbed a two-time gold and silver nationalist in rowing ... also attended Westminster School for four years.

PERSONAL: Born May 5, 2003 ... son of Mallory and Elizabeth Factor.



82Cole Finney

TE • 6-7, 260 • R-JR. HINGHAM, MASS. HINGHAM HIGH SCHOOL

2023: Returning tight end ... in 28 career games (4 starts), has registered nine receptions for 148 yards (16.44) ... earned a career-best 39 receiving yards against Kansas in 2021 ... tallied a career-high two receptions against Temple in 2022 ... has played 696 career snaps.

2022: Academic All-ACC selection ... saw action in all 13 games, making four starts against Kansas, Pittsburgh, Wake Forest and UCF ... compiled four receptions for 47 yards (11.75) ... posted a season-best two receptions for 32 yards against Temple ... also registered a season-long 20-yard reception against the Owls ... on the field for 371 snaps.

2021: Saw action in all 12 games ... compiled five receptions for 101 yards (20.20) ... posted one reception in contests with Charlotte, Northwestern, Kansas, Louisville and Miami ... notched a season-high 39 receiving yards against Kansas ... on the field for 311 snaps.

2020: Played in three games, seeing action against North Carolina, Georgia Tech and Miami ... on the field for 14 snaps.

PRIOR TO DUKE: Lettered three years at Hingham under coaches Chris Arouca, Jim Connor and Mark Nutley ... three-star prospect by ESPN.com and 247Sports.com ... ranked by ESPN.com as the No. 33 tight end in the nation ... registered 50 career receptions with 11 TDs ... helped Hingham to two South Sectional Final appearances ... as a senior, was named team captain, Patriot League All-Star, and a Patriot League and Boston Herald All-Scholastic Team member ... also lettered in lacrosse and helped Hingham to the state championship in 2017.

PERSONAL: Born December 8, 2001 ... majoring in public policy and pursuing a certificate in markets and management ... son of Peter and Sonja Finney.

STATISTICS								
2021								
Opponent	Rec	Yds	Lg	TD	Rush	Yds	Lg	TD
Charlotte	1	20	20	0	0	0	0	0
North Carolina A&T	0	0	0	0	0	0	0	0
Northwestern	1	36	36	0	0	0	0	0
Kansas	1	39	39	0	0	0	0	0
North Carolina	0	0	0	0	0	0	0	0
Georgia Tech	0	0	0	0	0	0	0	0
Virginia	0	0	0	0	0	0	0	0
Wake Forest	0	0	0	0	0	0	0	0
Pittsburgh	0	0	0	0	0	0	0	0
Virginia Tech	0	0	0	0	0	0	0	0
Louisville	1	3	3	0	0	0	0	0
Miami	1	3	3	0	0	0	0	0

2022								
Opponent	Rec	Yds	Lg	TD	Rush	Yds	Lg	TD
Temple	2	32	20	0	0	0	0	0
Northwestern	0	0	0	0	0	0	0	0
North Carolina A&T	0	0	0	0	0	0	0	0
Kansas ¹	0	0	0	0	0	0	0	0
Virginia	0	0	0	0	0	0	0	0
Georgia Tech	0	0	0	0	0	0	0	0
North Carolina	0	0	0	0	0	0	0	0
Miami	0	0	0	0	0	0	0	0
Boston College	0	0	0	0	0	0	0	0
Virginia Tech	0	0	0	0	0	0	0	0
Pittsburgh ²	1	3	3	0	0	0	0	0
Wake Forest ³	0	0	0	0	0	0	0	0
UCF ⁴	1	12	12	0	0	0	0	0

Year	G/GS	Rec	Yards	Avg.	TD	Lg
2020	3/0	0	0	-	0	0
2021	12/0	5	101	20.20	0	39
2022	13/4	4	47	11.75	0	20
Total	28/4	9	148	16.44	0	39



11 Isaiah Fisher-Smith

S • 5-11, 203 • SR. GREENSBORO, N.C. PAGE HIGH SCHOOL

2023: Returning safety ... in 33 career games (1 start), has registered 28 tackles, one TFL, one PBU and three blocked punts ... posted a career-best five tackles against North Carolina A&T in 2022 ... earned blocked punts against N.C. State (2020), Charlotte (2020) and Louisville (2021) ... has played 555 career snaps.

2022: Played in 12 games, missing the Military Bowl against UCF due to injury ... recorded 11 tackles and 1.0 TFL ... earned a season-high five tackles versus North Carolina A&T ... registered lone TFL against Virginia ... on the field for 197 snaps.

2021: Played in all 12 games, including one start against Louisville ... recorded 15 tackles and one PBU ... tallied three tackles against North Carolina A&T and Kansas ... also added a PBU against the Aggies ... blocked one punt against Louisville ... on the field for 262 snaps.

2020: Saw action in nine games, mostly on special teams ... compiled two tackles ... blocked one punt against both N.C. State and Charlotte ... tabbed the ACC Specialist of the Week on Oct. 30 following Duke's win over Charlotte ... helped Duke's punt return coverage unit limit opponents to just 12 punt return yards on 16 attempts (0.75) ... on the field for 96 snaps.

PRIOR TO DUKE: Lettered two years at Page under coach Jared Rolfes ... consensus threestar prospect by ESPN.com, 247Sports.com and Rivals.com ... listed by 247Sports.com as the No. 71 safety in the nation ... in career, compiled 160 tackles, six blocked punts, two INT, five forced fumbles and four sacks ... all-area and all-conference selection ... helped Page to two state playoff appearances ... also lettered in track and field.

PERSONAL: Born May 20, 2002 ... majoring in public policy and pursuing a certificate in markets and management ... son of the late Jewel Smith.

STATISTICS										
2020										
Opponent	Solo	Ast	Total	TFL	QBS	INT	PBU	CF	FR	QBH
Notre Dame		– DNP -	-							
Boston College	0	0	0	0.0-0	0.0-0	0	0	0	0	0
Virginia	0	0	0	0.0-0	0.0-0	0	0	0	0	0
Virginia Tech		– DNP -	-							
Syracuse	0	0	0	0.0-0	0.0-0	0	0	0	0	0
NC State	0	1	1	0.0-0	0.0-0	0	0	0	0	0
Charlotte	0	1	1	0.0-0	0.0-0	0	0	0	0	0
North Carolina	0	0	0	0.0-0	0.0-0	0	0	0	0	0
Georgia Tech	0	0	0	0.0-0	0.0-0	0	0	0	0	0
Miami	0	0	0	0.0-0	0.0-0	0	0	0	0	0
Florida State	0	0	0	0.0-0	0.0-0	0	0	0	0	0

2021										
Opponent	Solo	Ast	Total	TFL	QBS	INT	PBU	CF	FR	QBH
Charlotte	0	0	0	0.0-0	0.0-0	0	0	0	0	0
North Carolina A&T	1	2	3	0.0-0	0.0-0	0	1	0	0	0
Northwestern	0	1	1	0.0-0	0.0-0	0	0	0	0	0
Kansas	1	2	3	0.0-0	0.0-0	0	0	0	0	0
North Carolina	0	0	0	0.0-0	0.0-0	0	0	0	0	0
Georgia Tech	1	0	1	0.0-0	0.0-0	0	0	0	0	0
Virginia	1	0	1	0.0-0	0.0-0	0	0	0	0	0
Wake Forest	1	0	1	0.0-0	0.0-0	0	0	0	0	0
Pittsburgh	0	0	0	0.0-0	0.0-0	0	0	0	0	0
Virginia Tech	1	1	2	0.0-0	0.0-0	0	0	0	0	0
Louisville ¹	1	0	1	0.0-0	0.0-0	0	0	0	0	0
Miami	1	1	2	0.0-0	0.0-0	0	0	0	0	0

2022										
Opponent	Solo	Ast	Total	TFL	QBS	INT	PBU	CF	FR	QBH
Temple	1	0	1	0.0-0	0.0-0	0	0	0	0	0
Northwestern	0	0	0	0.0-0	0.0-0	0	0	0	0	0
North Carolina A&T	3	2	5	0.0-0	0.0-0	0	0	0	0	0
Kansas	1	0	1	0.0-0	0.0-0	0	0	0	0	0
Virginia	1	1	2	1.0-7	0.0-0	0	0	0	0	0
Georgia Tech	0	0	0	0.0-0	0.0-0	0	0	0	0	0
North Carolina	0	1	1	0.0-0	0.0-0	0	0	0	0	0
Miami	1	0	1	0.0-0	0.0-0	0	0	0	0	0
Boston College	0	0	0	0.0-0	0.0-0	0	0	0	0	0
Virginia Tech	0	0	0	0.0-0	0.0-0	0	0	0	0	0
Pittsburgh	0	0	0	0.0-0	0.0-0	0	0	0	0	0
Wake Forest	0	0	0	0.0-0	0.0-0	0	0	0	0	0
UCF		- DNP -								

Year	G/GS	Solo	Ast	Total	TFL	QBS	INT	PBU	CF	FR	QBH
2020	9/0	0	2	2	0.0-0	0.0-0	0	0	0	0	0
2021	12/1	8	7	15	0.0-0	0.0-0	0	1	0	0	0
2022	12/0	7	4	11	1.0-7	0.0-0	0	0	0	0	0
Total	33/1	15	13	28	1.0-7	0.0-0	0	1	0	0	0

NOTE: Blocked one punt against N.C. State (10/17/2020), Charlotte (10/31/2020) and Louisville (11/18/2021)



5 Ja'Mion Franklin

DT • 6-2, 309 • R-SR. RIDGELY, MD.

NORTH CAROLINE HIGH SCHOOL (NOTRE DAME)

2023: Returning starter at defensive tackle ... team captain ... named to the Allstate AFCA Good Works Team Watch List ... in 38 career games (13 starts), has registered 44 tackles, 5.0 TFLs, 3.0 sacks, two fumble recoveries, five PBUs and two 0B pressures ... recorded 2+ tackles in 12 games, including a career-high five tackles against Georgia Tech in 2022 ... credited with fumble recoveries against Pittsburgh (2021) and Temple (2022) ... garnered a career-best 1.0 TFL versus Northwestern (2021 & 2022) and Virginia (2022) ... carded a career-best two PBUs against Virginia in 2022 ... has played 798 career snaps at Duke.

2022: Academic All-ACC and National Football Foundation Hampshire Honor Society honoree ... recipient of the team's Ace Parker Award, which is presented annually to an individual who overcomes adversity to contribute ... started in all 13 games ... compiled 26 tackles, 3.5 TFL, 3.0 sacks, one fumble recovery, five PBUs and two QB pressures ... registered 2+ tackles in eight contests, including a season-best five tackles against Georgia Tech ... earned 1.0 TFL and one sack versus Northwestern and Virginia ... garnered fumble recovery against Temple ... posted a season-best two PBUs against Virginia ... on the field for 552 snaps.

2021: Saw action in all 12 games ... compiled 14 tackles, 1.5 TFL and one fumble recovery ... registered 2+ tackles in four contests against North Carolina A&T, Northwestern, Georgia Tech and Miami ... carded 1.0 TFL against Northwestern ... earned fumble recovery against Pittsburgh ... on the field for 246 snaps ... enrolled at Duke in January 2021, following transfer from the University of Notre Dame.

PRIOR TO DUKE: Three-year member of the football program at Notre Dame in 2018-19-20 ... in 13 career games with the Fighting Irish, registered four tackles ... attended North Caroline and was coached by James McCormick ... charted as a three-star prospect by ESPN.com, Rivals.com and 247Sports.com ... was the No. 34 and No. 42 defensive tackle in the nation by Rivals.com and 247Sports.com, respectively, while being listed as the No. 11, No. 12, and No. 14 prospect from the state of Maryland by Rivals.com, 247Sports.com and ESPN.com ... as a senior, registered 45 tackles, 12.0 TFL, 4.0 sacks, four forced fumbles, three PBUs and one blocked punt .. named the Bayside Conference Defensive Player of the Year and to the First Team All-Bayside Conference team in 2017 ... selected to participate in Nike's 2017 "The Opening" in Beaverton, Oregon.

PERSONAL: Born November 13, 1999 ... graduated from Duke in May 2023, with a degree in visual studies and a certificate in policy journalism and media studies ... enrolled in Duke's continuing studies program ... son of James and Latoya Franklin.

STATISTICS

2021										
Opponent	Solo	Ast	Total	TFL	QBS	INT	PBU	CF	FR	QBH
Charlotte	0	0	0	0.0-0	0.0-0	0	0	0	0	0
North Carolina A&T	0	3	3	0.5-1	0.0-0	0	0	0	0	0
Northwestern	1	1	2	1.0-1	0.0-0	0	0	0	0	0
Kansas	0	0	0	0.0-0	0.0-0	0	0	0	0	0
North Carolina	0	1	1	0.0-0	0.0-0	0	0	0	0	0
Georgia Tech	2	1	3	0.0-0	0.0-0	0	0	0	0	0
Virginia	0	1	1	0.0-0	0.0-0	0	0	0	0	0
Wake Forest	1	0	1	0.0-0	0.0-0	0	0	0	0	0
Pittsburgh	0	0	0	0.0-0	0.0-0	0	0	0	1	0
Virginia Tech	0	1	1	0.0-0	0.0-0	0	0	0	0	0
Louisville	0	0	0	0.0-0	0.0-0	0	0	0	0	0
Miami	0	2	2	0.0-0	0.0-0	0	0	0	0	0

2022										
Opponent	Solo	Ast	Total	TFL	QBS	INT	PBU	CF	FR	QBH
Temple ¹	0	2	2	0.5-3	0.5-3	0	1	0	1	0
Northwestern ²	4	0	4	1.0-5	1.0-5	0	0	0	0	0
North Carolina A&T ³	1	1	2	0.5-0	0.0-0	0	1	0	0	0
Kansas ⁴	0	2	2	0.0-0	0.0-0	0	0	0	0	0
Virginia⁵	1	1	2	1.0-11	1.0-11	0	2	0	0	0
Georgia Tech ⁶	0	5	5	0.0-0	0.0-0	0	0	0	0	0
North Carolina ⁷	0	3	3	0.0-0	0.0-0	0	0	0	0	1
Miami ⁸	1	1	2	0.0-0	0.0-0	0	1	0	0	1
Boston College ⁹	1	0	1	0.0-0	0.0-0	0	0	0	0	0
Virginia Tech ¹⁰	0	1	1	0.0-0	0.0-0	0	0	0	0	0
Pittsburgh ¹¹	0	1	1	0.0-0	0.0-0	0	0	0	0	0
Wake Forest ¹²	0	1	1	0.5-1	0.5-1	0	0	0	0	0
UCF ¹³	0	0	0	0.0-0	0.0-0	0	0	0	0	0

Year	G/GS	Solo	Ast	Total	TFL	QBS	INT	PBU	CF	FR	QBH
2018	1/0	0	0	0	0.0-0	0.0-0	0	0	0	0	0
2019	10/0	3	1	4	0.0-0	0.0-0	0	0	0	0	0
2020	2/0	0	0	0	0.0-0	0.0-0	0	0	0	0	0
2021	12/0	4	10	14	1.5-2	0.0-0	0	0	0	1	0
2022	13/13	8	18	26	3.5-20	3.0-20	0	5	0	1	2
Total	38/13	15	29	44	5.0-22	3.0-20	0	5	0	2	2

NOTE: Played the 2018, 2019 and 2020 seasons at Notre Dame



12 Tre Freeman

LB • 6-0, 231 • R-SO. DURHAM, N.C. NORTHERN HIGH SCHOOL

2023: Returning linebacker ... in 16 career games (2 starts), recorded 21 tackles, 1.5 TFL, and 1.0 sacks ... recorded 2+ tackles on six occasions, including a career-best five against UCF in the 2022 Military Bowl ... has played 268 career snaps.

2022: Played in 12 games, making two starts against Virginia and UCF ... missed the Georgia Tech contest ... compiled 20 tackles, 1.5 TFL and 1.0 sack ... recorded 1+ tackle on nine occasions, including a season-best five against UCF in the Military Bowl ... added 1.0 TFL and 1.0 sack against the Knights ... one of 22 players in Duke bowl history to record 1.0 sack ... on the field for 243 snaps.

2021: Played in four games against Charlotte, Kansas, Pittsburgh and Virginia Tech ... recorded one tackle against the Hokies ... on the field for 25 snaps, primarily on special teams ... enrolled at Duke in January, 2021.

PRIOR TO DUKE: Lettered four seasons at Northern under head coach John Hammett ... labeled a three-star prospect by ESPN.com, 247Sports.com and Rivals.com ... helped Northern to a 28-8 record and three state playoff berths ... three-time all-conference selection ... also lettered in basketball and track.

PERSONAL: Born November 1, 2002 ... majoring in sociology while minoring in education ... son of Anthony and Tomika Freeman ... father lettered in football at East Carolina University (1991-92).

STA	ш	СT	10	·c
3 I F	м.	J.	ľ	70

JIMIIJIIUJ										
2021										
Opponent	Solo	Ast	Total	TFL	QBS	INT	PBU	CF	FR	QBH
Charlotte	0	0	0	0.0-0	0.0-0	0	0	0	0	0
North Carolina A&T		- DNP -	-							
Northwestern		- DNP -	-							
Kansas	0	0	0	0.0-0	0.0-0	0	0	0	0	0
North Carolina		- DNP -	-							
Georgia Tech		- DNP -	-							
Virginia		- DNP -	-							
Wake Forest		- DNP -	-							
Pittsburgh	0	0	0	0.0-0	0.0-0	0	0	0	0	0
Virginia Tech	1	0	1	0.0-0	0.0-0	0	0	0	0	0
Louisville		- DNP -	-							
Miami		- DNP -	•							

Solo	Ast	Total	TFL	QBS	INT	PBU	CF	FR	QBH
1	0	1	0.0-0	0.0-0	0	0	0	0	0
0	0	0	0.0-0	0.0-0	0	0	0	0	0
0	4	4	0.5-0	0.0-0	0	0	0	0	0
1	0	1	0.0-0	0.0-0	0	0	0	0	0
0	2	2	0.0-0	0.0-0	0	0	0	0	0
	- DNP -								
0	0	0	0.0-0	0.0-0	0	0	0	0	0
0	0	0	0.0-0	0.0-0	0	0	0	0	0
2	0	2	0.0-0	0.0-0	0	0	0	0	0
0	2	2	0.0-0	0.0-0	0	0	0	0	0
1	0	1	0.0-0	0.0-0	0	0	0	0	0
1	1	2	0.0-0	0.0-0	0	0	0	0	0
3	2	5	1.0-7	1.0-7	0	0	0	0	0
	1 0 0 1 0 0 0 0 2 0 1 1	1 0 0 0 0 4 1 0 0 2 -DNP- 0 0 0 0 2 0 0 0 2 1 0	1 0 1 0 0 0 0 4 4 1 0 1 0 2 2 -DNP- 0 0 0 0 0 0 2 0 2 0 2 2 1 0 1 1 1 2	1 0 1 0.0-0 0 0 0 0.0-0 0 4 4 0.5-0 1 0 1 0.0-0 0 2 2 0.0-0 - DNP- 0 0 0 0 0.0-0 0 0 0 0.0-0 2 0 2 0.0-0 1 0 1 0.0-0 1 1 0 1 0.0-0 1 1 0 0 0	1 0 1 0.0-0 0.0-0 0 0 0 0.0-0 0.0-0 1 0 1 0.0-0 0.0-0 1 0 1 0.0-0 0.0-0 1 0 1 0.0-0 0.0-0 1 0 2 2 0.0-0 0.0-0 0 0 0 0.0-0 0.0-0 0 0 0 0.0-0 0.0-0 2 0 2 0.0-0 0.0-0 0 0 2 2 0.0-0 0.0-0 1 0 1 0.0-0 0.0-0 1 0 1 0.0-0 0.0-0 1 1 0 1 0.0-0 0.0-0	1 0 1 0.0-0 0.0-0 0 0 0 0 0.0-0 0.0-0 0 1 0 1 0.0-0 0.0-0 0 1 0 1 0.0-0 0.0-0 0 1 0 1 0.0-0 0.0-0 0 - DNP - 0 0 0 0.0-0 0.0-0 0 0 0 0 0.0-0 0.0-0 0 2 0 2 0.0-0 0.0-0 0 0 0 0 0.0-0 0.0-0 0 1 0 1 0.0-0 0.0-0 0 1 1 0 1 0.0-0 0.0-0 0 1 1 0 1 0.0-0 0.0-0 0	1 0 1 0.0-0 0.0-0 0 0 0 0 0 0.0-0 0.0-0 0 0 0 4 4 0.5-0 0.0-0 0 0 1 0 1 0.0-0 0.0-0 0 0 0 2 2 0.0-0 0.0-0 0 0 0 0 0 0.0-0 0.0-0 0 0 0 0 0 0.0-0 0.0-0 0 0 2 0 2 0.0-0 0.0-0 0 0 0 0 0 0.0-0 0.0-0 0 0 0 0 0 0.0-0 0.0-0 0 0 2 0 2 0.0-0 0.0-0 0 0 1 0 1 0.0-0 0.0-0 0 0 1 0 1 0.0-0 0.0-0 0 0 1 1 1 2 0.0-0 0.0-0 0	1 0 1 0.0-0 0.0-0 0 0 0 0 0 0 0.0-0 0.0-0 0 0 0 0 4 4 0.5-0 0.0-0 0 0 0 0 2 2 0.0-0 0.0-0 0 0 0 0 0 0 0.0-0 0.0-0 0 0 0 0 0 0 0 0.0-0 0.0-0 0 0 0 0 0 0 0.0-0 0.0-0 0 0 0 2 0 0 0 0.0-0 0.0-0 0 0 0 0 0 0 0 0.0-0 0.0-0 0 0 0 2 0 2 0.0-0 0.0-0 0 0 0 1 0 1 0.0-0 0.0-0 0 0 0 1 0 1 0.0-0 0.0-0 0 0 0 1 0 1 0.0-0 0.0-0 0 0 0 1 1 0 1 0.0-0 0.0-0 0 0 0	1 0 1 0.0-0 0.0-0 0 0 0 0 0 0 0 0 0 0 0 0 0 0

Year	G/GS	Solo	Ast	Total	TFL	QBS	INT	PBU	CF	FR	QBH
2021	4/0	1	0	1	0.0-0	0.0-0	0	0	0	0	0
2022	12/2	9	11	20	1.5-7	1.0-7	0	0	0	0	0
Total	16/2	10	11	21	1 5-7	10-7	0	0	0	Λ	



6 Leon Griffin III

S • 5-11, 188 • FR.
VIRGINIA BEACH, VA.
BAYSIDE HIGH SCHOOL

2023: Incoming safety.

PRIOR TO DUKE: Lettered four years at Bayside under head coach Johnathan White ... rated a three-star prospect by ESPN.com, 247Sports.com and Rivals.com ... listed as the No. 68 safety in the country by ESPN.com ... charted as the No. 33 prospect from the state of Virginia according to ESPN.com ... recorded 110 tackles, 20 PBUs and four INTs ... also served as a return specialist, returning one punt for a TD as a junior ... helped Bayside to 21 victories and two playoff appearances ... two-time all-district selection as a defensive back ... garnered first team all-region and third team all-Tidewater honors during junior year ... also lettered four seasons in track & field, competing in the 100- and 200-meter runs, the 4x100 meter relay and the long jump.

PERSONAL: Born March 8, 2005 ... son of Leon Griffin Jr., and Kimberly Jones.



2 Sahmir Hagans

WR • 5-10, 185 • R-SO. PHILADELPHIA, PA. SAINT JOSEPH'S PREP

2023: Returning starter at wide receiver ... in 17 career games (6 starts), has registered 32 receptions for 405 yards (12.65) with five TDs ... has added seven kickoff returns for 149 yards (21.28) and four punt returns for 146 yards (36.50) ... carded 2+ receptions in nine contests and 4+ catches in three games ... recorded a career-high eight receptions for 139 yards with two TDs against Wake Forest in 2022 ... registered a career-long 41-yard reception against North Carolina A&T in 2022 ... secured the eighth longest punt return for a TD in program history in 2022 (81 yards against Georgia Tech) ... has 10 plays (six receptions, three kick returns, and one punt return) covering 20+ yards, including five for TDs ... has played 729 career snaps.

2022: Academic All-ACC selection ... saw action in all 13 games, making six starts ... registered 31 receptions for 400 yards (12.90) with a team-high five TDs ... reception and receiving yard totals were third on the team ... added four punt returns for 146 yards (36.50) with one TD and two kickoff returns for 40 yards (20.00) ... carded 2+ receptions in nine contests and 4+ catches in three ... recorded a season-high eight receptions for 139 yards with two TDs against Wake Forest ... registered a season-long 41-yard reception from QB Riley Leonard against North Carolina and Boston College ... finished with 20+ receiving yards in four contests ... totaled 36 points from six TDs ... secured a team-long 81-yard punt return for a TD against Georgia Tech, marking the eighth longest punt return in program history ... had eight plays (six receptions, one punt return and one kick return) that covered 20+ yards, including five for a TD ... on the field for 646 snaps.

2021: Saw action in four games against North Carolina A&T, Wake Forest, Pittsburgh and Miami ... registered lone reception for five yards against Miami ... tallied five kickoff returns for 109 yards (21.80), with a season-best 56 return yards against Pittsburgh ... recorded a year-high two kickoff returns in contests with Pittsburgh and Miami ... on the field for 83 snaps.

PRIOR TO DUKE: Lettered four seasons at Saint Joseph's Prep under coach Tim Roken ... tabbed a three-star prospect by *ESPN.com* and *247Sports.com* ... caught 27 passes for 383 yards and seven TDs as a senior ... had 49 receptions for 486 yards and eight TDs during junior season ... added two punt returns for TDs and two kickoff return scores as a junior ... earned all-state recognition following junior campaign ... two-time all-league honoree ... finished career with 94 catches for 1,092 yards with 150 points scored ... helped team to 31-2 record and three 6A PIAA state championships ... three-year letterwinner in track, competing in the 100-, 200- and 4x200-meter events.

PERSONAL: Born December 16, 2002 ... majoring in psychology while minoring in sociology and pursuing a certificate in innovation & entrepreneurship ... son of Allan and Miesha Hagans.

2021								
Opponent	Rec	Yds	Lg	TD	Rush	Yds	Lg	TD
Charlotte		- DNP -						
North Carolina A&T	0	0	0	0	0	0	0	0
Northwestern		- DNP -						
Kansas		- DNP -						
North Carolina		- DNP -						
Georgia Tech		- DNP -						
Virginia		- DNP -						
Wake Forest	0	0	0	0	0	0	0	0
Pittsburgh	0	0	0	0	0	0	0	0
Virginia Tech		- DNP -						
Louisville		- DNP -						
Miami	1	5	5	0	0	0	0	0

Opponent	KOR	Yds	Lg	TD	PR	Yds	Lg	TD
Charlotte		- DNP -						
North Carolina A&T	0	0	0	0	0	0	0	0
Northwestern		– DNP –						
Kansas		– DNP –						
North Carolina		– DNP –						
Georgia Tech		– DNP –						
Virginia		– DNP –						
Wake Forest	1	16	16	0	0	0	0	0
Pittsburgh	2	56	30	0	0	0	0	0
Virginia Tech		– DNP –						
Louisville		– DNP –						
Miami	2	37	27	0	0	0	0	0

2022

Opponent	nec	ius	Ly	עו	n.	usii	ıus	Ly	עו
Temple	2	54	39	1		0	0	0	0
Northwestern	0	0	0	0		0	0	0	0
North Carolina A&T	2	48	41	0		0	0	0	0
Kansas	1	12	12	0		0	0	0	0
Virginia ¹	2	1	4	0		0	0	0	0
Georgia Tech	0	0	0	0		0	0	0	0
North Carolina	2	31	20	1		0	0	0	0
Miami	0	0	0	0		0	0	0	0
Boston College ²	5	45	16	1		0	0	0	0
Virginia Tech ³	2	20	13	0		0	0	0	0
Pittsburgh ⁴	3	18	11	0		0	0	0	0
Wake Forest⁵	8	139	30	2		0	0	0	0
UCF ⁶	4	32	16	0		0	0	0	0

Opponent	KOR	Yds	Lg	TD	PR	Yds	Lg	TD
Temple	0	0	0	0	0	0	0	0
Northwestern	2	40	21	0	0	0	0	0
North Carolina A&T	0	0	0	0	0	0	0	0
Kansas	0	0	0	0	0	0	0	0
Virginia ¹	0	0	0	0	0	0	0	0
Georgia Tech	0	0	0	0	3	139	81	1
North Carolina	0	0	0	0	0	0	0	0
Miami	0	0	0	0	0	0	0	0
Boston College ²	0	0	0	0	0	0	0	0
Virginia Tech ³	0	0	0	0	1	7	7	0
Pittsburgh ⁴	0	0	0	0	0	0	0	0
Wake Forest⁵	0	0	0	0	0	0	0	0
UCF ⁶	0	0	0	0	0	0	0	0
Voor	cics		200	Varde	Ave	TE		La

Year	G/GS	Rec	Yards	Avg.	TD	Lg
2021	4/0	1	5	5.00	0	5
2022	13/6	31	400	12.90	5	41
Total	17/6	32	405	12.65	5	41
Year	G/GS	KOR	Yards	Avg.	TD	Lg
2021	4/0	5	109	21.80	0	30
2022	13/6	2	40	20.00	0	21
Total	17/6	7	149	21.28	0	30
Year	G/GS	PR	Yards	Avg.	TD	Lg
2021	4/0	0	0	-	0	0
2022	13/6	4	146	36.50	1	81
Total	17/6	4	146	36.50	1	81

NOTE: Returned a punt 81 yards for a TD vs. Georgia Tech, 2022



Aaron Hall DT • 6-4, 277 • R-SO. **DURHAM, N.C.**

2023: Returning defensive tackle ... transitioned from defensive end to defensive tackle during spring practice ... in 13 career games, has registered 10 tackles, 1.5 TFL and 0.5 sack ... recorded at least 1+ tackle in seven games ... has played 148 career snaps.

2022: Saw action in 10 games, missing the Northwestern, Kansas and Virginia contests ... compiled five tackles, 0.5 TFL and 0.5 sack ... carded a season-high two tackles against North Carolina A&T ... also added 0.5 TFL and 0.5 sack against the Aggies ... on the field for 105 snaps.

2021: Saw action in three games against North Carolina A&T, Virginia Tech and Louisville ... compiled five tackles and 1.0 TFL ... posted a season-best two tackles against North Carolina A&T and Virginia Tech ... lone TFL came against Louisville ... on the field for 43 snaps ... enrolled at Duke in January, 2021.

PRIOR TO DUKE: Lettered three seasons at Southern School of Energy & Sustainability under head coach Darius Robinson ... senior season canceled due to the COVID-19 pandemic ... three-star prospect by ESPN.com, 247Sports.com and Rivals.com ... recorded 12.0 sacks as a sophomore before totaling 32.0 sacks as a junior ... two-time all-conference selection ... helped Southern win the conference championship with a 10-2 record as a junior ... also a member of the basketball team.

PERSONAL: Born April 18, 2003 ... majoring in psychology ... son of Anthony and Tishna Hall ... father lettered as a defensive lineman at the University of Utah (1990-91-92).

STATISTICS										
2021										
Opponent	Solo	Ast	Total	TFL	QBS	INT	PBU	CF	FR	QBH
Charlotte		- DNP -	•							
North Carolina A&T	0	2	2	0.0-0	0.0-0	0	0	0	0	0
Northwestern		- DNP -								
Kansas	- DNP -									
North Carolina	- DNP -									
Georgia Tech		- DNP -								
Virginia		- DNP -								
Wake Forest		- DNP -								
Pittsburgh		- DNP -								
Virginia Tech	0	2	2	0.0-0	0.0-0	0	0	0	0	0
Louisville	1	0	1	1.0-1	0.0-0	0	0	0	0	0
Miami		- DNP -								

2022										
Opponent	Solo	Ast	Total	TFL	QBS	INT	PBU	CF	FR	QBH
Temple	0	1	1	0.0-0	0.0-0	0	0	0	0	0
Northwestern		- DNP -								
North Carolina A&T	0	2	2	0.5-1	0.5-1	0	0	0	0	0
Kansas		- DNP -								
Virginia		- DNP -								
Georgia Tech	0	0	0	0.0-0	0.0-0	0	0	0	0	0
North Carolina	0	0	0	0.0-0	0.0-0	0	0	0	0	0
Miami	1	0	1	0.0-0	0.0-0	0	0	0	0	0
Boston College	0	0	0	0.0-0	0.0-0	0	0	0	0	0
Virginia Tech	0	0	0	0.0-0	0.0-0	0	0	0	0	0
Pittsburgh	0	0	0	0.0-0	0.0-0	0	0	0	0	0
Wake Forest	1	0	1	0.0-0	0.0-0	0	0	0	0	0
UCF	0	0	0	0.0-0	0.0-0	0	0	0	0	0

Year	G/GS	Solo	Ast	Total	TFL	QBS	INT	PBU	CF	FR	QBH
2021	3/0	1	4	5	1.0-1	0.0-0	0	0	0	0	0
2022	10/0	2	3	5	0.5-1	0.5-1	0	0	0	0	0
Total	12/0	3	7	10	1.5-2	0.5-1	0	0	0	0	0



Charlie Ham K • 6-2, 200 • GR. ATLANTA, GA. THE WESTMINSTER SCHOOLS

2023: Returning placekicker ... in 34 games (29 starts), has totaled 199 points on 36-of-50 (.720) FGs and 91-of-93 (.978) PATs ... has kicked off 148 times for 8,782 yards (59.34) with 74 touchbacks against four boots out of bounds ... registered a career-long 50-yard FG against Northwestern in 2021 ... has made a career-high three FGs on four occasions against Syracuse (2020), Northwestern (2021), Louisville (2021), and Temple (2022) ... kicked a career-high seven successful PATs on two occasions against Kansas (2021) and North Carolina A&T (2022) ... holds 19 games with 7+ points, including a career-high 12 against Syracuse (2020), Northwestern (2021) and Temple (2022) ... has played 293 career snaps ... enters 2023 ranking third in career PATs and tied for fifth in career FGs made on Duke's chart ... has converted 75 consecutive PATs to sit third in program history ... sits just one point shy from becoming the sixth player in Duke lore to amass 200+ points.

2022: Academic All-ACC selection ... saw action in 10 games, making seven starts ... missed the Miami, Boston College and Virginia Tech contests ... finished second on the team in points with 56 on 9-of-15 (.600) FGs and 29-of-29 (1.000) PATs ... added 62 kickoffs for 3,807 yards (62.96) with 41 touchbacks against one boot out of bounds ... converted on a season-long FG of 45 yards against Georgia Tech ... registered a year-high three made FGs (29, 37 & 38) against Temple ... finished a perfect 7-of-7 on PATs against North Carolina A&T ... earned a season-best 12 points on three FGs and three PATs versus Temple ... on the field for 107 snaps.

2021: Saw action and started in 11 games, missing the Virginia contest ... recorded a teamhigh 74 points on 14-of-20 (.700) FGs and 32-of-32 (1.000) PATs ... tallied 55 kickoffs for 3,211 yards (58.38) with 22 touchbacks against two boots out of bounds ... converted on a season-long FG of 50 yards against Northwestern ... registered a year-high three made

FGs against Northwestern and Louisville ... selected the 'Star of the Week' by the Palm Beach Sports Commission Lou Groza Collegiate Placekicker Award on Sept. 20, 2021 after matching a career high of 12 points against Northwestern ... earned a season-best 7-of-7 PATs against Kansas ... compiled a year-best 12 points on three FGs and three PATs against Northwestern ... on the field for 110 snaps.

2020: Academic All-ACC selection ... semifinalist for the Lou Groza Award ... started all 11 games ... recorded a team-high 69 points on 13-of-15 (.867) FGs and 30-of-32 (.938) PATs ... ranked tied for second in the ACC and tied for 13th nationally with a 86.7 percentage on FGs ... finished tied for eighth in the ACC in FGs and FGs per game (1.18) ... converted on a season long FG of 47 yards against Virginia ... tallied 22 kickoffs for 1,384 yards (62.91) with 10 touchbacks against one boot out of bounds ... tabbed the ACC Specialist of the Week on Oct. 10 after converting FGs of 21-, 36- and 45-yards against Syracuse en route to a season-high 12 points ... season totals rank second all-time on Duke's freshman single-season chart in both points and FGs, fourth in PATs and tied for fourth in FG percentage ... on the field for 71 snaps.

2019: Played in two games against Wake Forest and Miami ... tallied five kickoffs for 282 yards (56.40) ... added one special teams tackle ... on the field for five snaps.

PRIOR TO DUKE: Lettered three seasons at the Westminster Schools under coach Gerry Romberg ... three-star prospect by ESPN.com and 247Sports.com ... the No. 7 kicker in the country as rated by ESPN.com and listed as No. 10 by 247Sports.com ... Northside Neighbor Super Seven selection prior to senior year ... Class AAA Atlanta Journal Constitution and Georgia Sports Writers Association first team all-state and MaxPreps Small Schools All-American second team pick as a senior ... second team all-state and first team all-region 5-AAA selection following junior season ... helped the Wildcats to an 8-5 mark as a senior and a trip to the quarterfinals of the Georgia High School League (GHSL) 3A state playoffs ... in 44-34 second round playoff win against Greater Atlanta Christian, nailed three field goals including a 52-yarder in the fourth quarter ... scored 69 points during junior year with 12 field goals, including a long of 54 yards, and 34 PATs ... also played soccer and was named the 2018 Georgia High School Player of the Year ... guided the Wildcats to GHSL state soccer championships as a sophomore, junior and senior ... earned one of 21 spots on the 2018 United Soccer Coaches Winter-Spring Boys' High School All-America Team.

PERSONAL: Born January 27, 2001 ... graduated from Duke in May 2023, with a psychology degree, a minor in sociology and a certificate in markets and management ... currently pursing a master's in management studies from Duke's Fuqua School of Business ... son of Hillary Dawson and John Ham.

S	TA	TIS	TI	CS

2020						
Opponent	FG-A	Made	Missed	Blk	PAT-A	Pts
Notre Dame ¹	2-2	29, 30	-	0	1-1	7
Boston College ²	0-1	-	35	0	0-1	0
Virginia ³	2-2	25, 47	-	0	2-2	8
Virginia Tech⁴	1-1	39	-	0	4-4	7
Syracuse ⁵	3-3	36, 45, 21	-	0	3-3	12
NC State ⁶	2-3	46, 29	45	0	2-2	8
Charlotte ⁷	1-1	32	-	0	6-7	9
North Carolina ⁸	1-1	29	-	0	3-3	6
Georgia Tech ⁹	1-1	35	-	0	4-4	7
Miami ¹⁰	0-0	-	-	-	0-0	0
Florida State ¹¹	0-0	-	-	-	5-5	5

2021						
Opponent	FG-A	Made	Missed	Blk	PAT-A	Pts
Charlotte ¹²	0-0	-	-	-	4-4	4
North Carolina A&T13	1-1	36	-	0	6-6	9
Northwestern ¹⁴	3-4	23, 27, 50	52	0	3-3	12
Kansas ¹⁵	1-1	30	-	0	7-7	10
North Carolina ¹⁶	0-1	-	56	0	1-1	1
Georgia Tech ¹⁷	2-4	35, 22	42, 31	0	3-3	9
Virginia		- DNP -				
Wake Forest ¹⁸	0-1	-	40	0	1-1	1
Pittsburgh ¹⁹	2-2	46, 31	-	0	3-3	9
Virginia Tech ²⁰	1-2	27	39	0	2-2	5
Louisville ²¹	3-3	22, 28, 26	-	0	1-1	10
Miami ²²	1-1	40	-	0	1-1	4

2022						
Opponent	FG-A	Made	Missed	Blk	PAT-A	Pts
Temple ²³	3-6	29, 37, 38	26, 32, 51	0	3-3	12
Northwestern ²⁴	1-2	18	38	0	4-4	7
North Carolina A&T ²⁵	0-0	-	-	-	7-7	7
Kansas ²⁶	2-2	22, 37	-	-	3-3	9
Virginia ²⁷	1-1	34	-	-	5-5	8
Georgia Tech ²⁸	2-3	28, 45	52	-	2-2	8
North Carolina ²⁹	0-1	-	43	-	5-5	5
Miami		- DNP -				
Boston College		- DNP -				
Virginia Tech		- DNP -				
Pittsburgh	0-0	-	-	-	0-0	-
Wake Forest	0-0	-	-	-	0-0	-
UCF	0-0	-	-	-	0-0	-

Year	G/GS	1-19	20-29	30-39	40-49	50+	Total	Lg	Blk	PAT	Pts
2019	2/0	0-0	0-0	0-0	0-0	0-0	0-0	-	0	0-0	0
2020	11/11	0-0	5-5	5-6	3-4	0-0	13-15	47	0	30-32	69
2021	11/11	0-0	7-7	4-6	2-4	1-3	14-20	50	0	32-32	74
2022	10/7	1-1	3-4	4-6	0-1	0-2	9-15	45	0	29-29	56
Total	34/29	1-1	15-16	14-18	6-10	1-5	36-50	50	0	91-93	199

Year	G/GS	KO	Yards	Avg.	TB	OB
2019	2/0	5	282	56.40	1	0
2020	11/11	22	1,384	62.91	10	1
2021	11/11	59	3,309	58.38	22	2
2022	10/7	62	3,807	62.96	41	1
Total	34/29	148	8,782	59.34	74	4



31River Hanson

S • 6-1, 202 • FR. ATLANTA, GA. WOODWARD ACADEMY

2023: Incoming safety.

PRIOR TO DUKE: Lettered four years at Woodward under head coach John Hunt ... rated a three-star prospect by ESPN.com, 24TSports.com and Rivals.com ... listed as the No. 105 safety in the country by ESPN.com ... charted as the No. 95 prospect from the state of Georgia according to Rivals.com ... recorded 234 career tackles, four TFLs, five INTs, three INT returns for TDs, 12 passes defended and one forced fumble ... helped Woodward to a 44-9 ledger and four playoff appearances ... named honorable mention all-state as a junior ... three-time all-region pick ... also participated in rugby, earning two-time AYR MVP honors.

PERSONAL: Born July 7, 2005 ... son of Alan and Veronica Hanson.



18<u>Jeremiah Hasley</u>

LB • 6-3, 239 • R-FR.
GIBSONIA, PA.
PINE-RICHLAND HIGH SCHOOL

2023: Returning linebacker ... in five career games, has played 48 career snaps.

2022: Recipient of the team's Sonny Falcone Iron Duke Award, which is presented annually to the developmental player who had the best fall in the weight room ... appeared in five games against Georgia Tech, North Carolina, Boston College, Virginia Tech and UCF ... on the field for 48 snaps.

PRIOR TO DUKE: Lettered three years at Pine-Richland under coaches Eric Kasperowicz and Steve Campos ... three-star prospect by ESPN.com, Rivals.com and 247Sports.com ... charted as the No. 36 inside linebacker in the nation and the No. 24 prospect from the state of Pennsylvania by ESPN.com ... compiled 254 tackles, 30.5 TFL, four sacks and two INT ... also accumulated 969 receiving yards with six TDs ... led Pine-Richland to a 28-7 overall record, including a state title during junior season where the Rams went a perfect 11-0 ... named two-time first team all-conference recipient and was tabbed to the 2021 Post-Gazette Fabulous 22 all-star team.

PERSONAL: Born July 4, 2003 ... son of Daryl and Kristin Hasley.



47Joe Heffernan

LB • 6-2, 227 • GR. BROOKFIELD, WIS.

MARQUETTE UNIVERSITY HIGH SCHOOL (DARTMOUTH)

2023: Graduate transfer from Dartmouth College ... 2022 Second Team All-Ivy League honoree, a 2022 Second-Team All-Ivy League recipient by *Phil Steele Publications*, and garnered 2022 All-New England nods by *New England Football Writers* ... saw action in 20 career games (13 starts) with the Big Green ... compiled 132 tackles, 7.0 TFL, 1.5 sacks, two PBUs, one forced fumble and one fumble recovery ... recorded a career-high 15 tackles and one fumble recovery against No. 17 Princeton in 2022 ... helped Dartmouth to Ivy League titles in 2019 and 2021.

PRIOR TO DUKE: Five-year member of the football program at Dartmouth in 2018-19-20-21-22 (2020 season was canceled due to COVID-19) ... selected a 2022 Second Team All-Ivy League honoree, a 2022 Second-Team All-Ivy League recipient by Phil Steele Publications, and garnered 2022 All-New England nods by New England Football Writers ... earned Dartmouth's Lester R. Godwin Award, which is presented to a senior football squad member who has risen above personal disadvantage to contribute measurably to the team ... saw action in 20 career games (13 starts) with the Big Green ... compiled 132 tackles, 7.0 TFL, 1.5 sacks, two PBUs, one forced fumble and one fumble recovery ... led the Ivy League in 2022 with 98 tackles and was second in tackles per game with a 9.8 mark ... added 7.0 TFL, 1.5 sacks, one forced fumble, one fumble recovery, one QB pressure and one PBU during final season with the Big Green ... posted 6+ tackles in 12 contests and recorded 10+ tackles on five occasions ... recorded a career-high 15 tackles and one fumble recovery against No. 17-ranked Princeton in 2022 ... notched lone forced fumble and QB pressure against Cornell in 2022 ... added a career-best 1.5 TFL against the Big Red ... helped Dartmouth to an Ivy League title in 2019 and 2021 ... lettered three years at Marquette University High School and played for coach Jeff Mazurczak ... recorded 230 tackles throughout career and posted 83 tackles and 10.0 TFL during senior season ... named to the Greater Metro Conference first-team as a senior.

PERSONAL: Born August 4, 1999 ... graduated from Dartmouth in December 2022, with a degree in economics ... currently pursuing a master's in management studies from Duke's Fuqua School of Business ... son of Jim and AnnMarie Heffernan.



27 Brandon Hersh

CB • 6-1, 186 • SR. SHORT HILLS, N.J. SETON HALL PREP

2023: Returning cornerback.

2022: Did not see game action.

2021: Did not see game action ... joined the team in January, 2021.

PRIOR TO DUKE: Lettered two years in baseball at Seton Hall Prep ... helped the team to a combined 69-9 record over three years (senior season was cut short due to the CO-VID-19 pandemic) ... won the conference and county championship ... helped Seton Hall Prep finish ranked No. 10 in the state junior year ... also lettered two years in basketball.

PERSONAL: Born February 26, 2002 ... majoring in psychology while pursuing a certificate in markets and management ... son of Jeff and Lora Hersh ... father was a four-year letterwinner (1985-86-87-88) as a member of the Duke tennis team, earning All-ACC honors and was a three-time NCAA singles tournament participant while holding a ITA singles national ranking all four years including No. 35 in 1986, and registering the 1988 ACC singles flight title at the No. 1 spot ... brother, Zack, was a three-year member of the Duke baseball team (2016-17-18) as a pitcher ... sister, Morgan, worked with the Duke football program both as an undergraduate and graduate student and currently works with the San Francisco 49ers organization.



69 Ben Hoitink

OL • 6-4, 301 • GR. HARTFORD, WIS.

SLINGER HIGH SCHOOL (PENNSYLVANIA)

2023: Graduate transfer from the University of Pennsylvania ... 2022 Second Team All-Ivy League honoree and CSC Academic All-District Team selection ... saw action in 24 career games (20 starts) with the Quakers.

PRIOR TO DUKE: Four-year member of the football program at Pennsylvania in 2019-20-21-22 (2020 season was canceled due to COVID-19) ... 2022 Second Team All-Ivy League honoree and CSC Academic All-District Team selection ... saw action in 24 career games (20 starts) with the Quakers ... helped Penn finish the 2022 season with the third-fewest sacks in the Ivy League (15) ... earned first career start against Bucknell in 2021 ... lettered three years at Slinger and played for coach Bill Jacklin ... three-star prospect by 247Sports. com ... helped Slinger to the 2018 regional championship ... served as a team captain during senior year ... tabbed two-time First Team All-North Shore Conference and first team All-Region, 2018 first team All-State, and was selected the 2018 conference lineman of the year ... also competed in track & field, serving as team captain senior year ... competed in shot put and discus, earning two conference shot put titles and the 2018 regional champion ... additionally, set the USA Powerlifting U18 national and Wisconsin state bench press records in 2018 with a mark of 419 pounds.

PERSONAL: Born November 16, 2000 ... graduated from Penn in May 2023, with a degree in economics from The Wharton School of Business ... currently pursuing a master's in management studies from Duke's Fuqua School of Business ... son of Chad and Kristen Hoitink ... father lettered in football three seasons at Yale (1993-94-95) ... sister, Madeline, lettered five seasons in soccer at Cornell (2017-18-19-20-21), earning Academic All-Ivy League honors in 2020 ... sister, Mallory, is a current member of the women's basketball team at UW-Oshkosh in Oshkosh, Wis.



10 James Hopson II

S • 6-0, 190 • SR.
LEESBURG, GA.
LEE COUNTY HIGH SCHOOL

2023: Returning safety ... in seven career games, has played 62 career snaps.

2022: Saw game action in six games against Temple, Northwestern, North Carolina A&T, Kansas, Wake Forest and UCF ... on the field for 61 snaps.

2021: Did not see game action.

2020: Recipient of the team's the Sonny Falcone Award, an honor presented to offensive, defensive, and developmental members for their year-round commitment to strength and conditioning ... played in one game versus Charlotte ... on the field for one snap.

PRIOR TO DUKE: Three-year letterwinner at Lee County under head coach Dean Fabrizio ... AAAAAA (6A) Georgia State Champion after 15-0 record junior season ... totaled 617 receiving years and five TDs on way to honorable mention all-region honors ... recorded 1,007 total yards and 11 TDs as a senior ... captained the Trojans to an 11-2 record and earned first team all-region.

PERSONAL: Born April 11, 2002 ... majoring in public policy while minoring in African & African American studies and economics ... son of Granger and CaMia Hopson.



73Jake Hornibrook

OL • 6-5, 300 • GR.
WEST CHESTER, PA.
MALVERN PREP (STANFORD)

2023: Graduate transfer from Stanford University ... saw action in 36 career games (23 starts) with the Cardinal ... two-time Pac-12 Academic Honor Roll recipient (2020 & 2021).

PRIOR TO DUKE: Four-year member of the football program at Stanford in 2019-20-21-22 ... saw action in 36 career games (23 starts) with the Cardinal ... two-time Pac-12 Academic Honor Roll honoree (2020 & 2021) ... helped Stanford finish second in the Pac-12 in red zone offense with a mark of 87.1 percent in 2022 ... earned first career start against UCLA in 2019 ... attended Malvern Prep and played for coach Dave Gueriera ... three-star prospect by ESPN.com, Rivals.com and 247Sports.com ... ranked by Rivals.com as the No. 10 prospect from the state of Pennsylvania and the No. 16 offensive guard in the nation ... helped Malvern Prep to three league championships ... two-time First Team All-Southeastern Pennsylvania and two-time first team all-league pick ... tabbed First Team All-USA Pennsylvania and First Team All-City in 2018 ... also competed in basketball.

PERSONAL: Born September 6, 2000 ... graduated from Stanford in December 2022, with a degree in science, technology, and society ... currently pursuing a master's in management studies from Duke's Fuqua School of Business ... son of Jeff and Dawn Hornibrook ... brother, Alex, lettered in football three seasons at Wisconsin (2016-17-18) and one season at Florida State (2019), graduated from Wisconsin ranking first all-time in quarterback winning percentage (.813, 26-6) in Badger history, tied for third in passing touchdowns (47), fourth in pass completions (426), fifth in career passing (5,438), tied for fifth in career wins by a quarterback (26), sixth in career starts by a quarterback (32), earned Academic All-Big Ten honors in 2016 and 2017, helped lead the Badgers to wins in the 2016 Cotton Bowl and 2017 Orange Bowl and was tabbed the MVP of the Orange Bowl ... sister, Mackenzie, lettered four seasons in swimming and diving at Penn State University (2014-15-16-17), earning Academic All-Big Ten honors and Big Ten Distinguished Scholar Award in 2015, 2016, and 2017 ... uncle, Ben Davis, was a first round pick (No. 2 overall) in the 1995 Major League Baseball draft by the San Diego Padres out of Malvern Prep, and played seven MLB seasons with the San Diego Padres (1998-2001), Seattle Mariners (2002-04), and Chicago White Sox (2004).



84Trevor Horton

WR • 5-8, 198 • GR. HENDERSONVILLE, TENN. DAVIDSON ACADEMY

2023: Returning wide receiver ... in one career game, has played four career snaps.

2022: Saw action in one game against North Carolina A&T ... on the field for 4 snaps.

2021: Recipient of the team's Micah Harris Trinity Teammate Award, which is presented annually to the member of the Duke football program who displays the highest teammate qualities such as inspiration, unselfishness and commitment to the team ... did not see game action.

2020: Recipient of team's Mike Suglia Award, which is presented annually to a second-year member of the Duke football program who best exemplifies the qualities of the late Mike Suglia ... did not see game action.

2019: Did not see game action.

PRIOR TO DUKE: Four-year letterman at Davidson Academy under coach Jonathan Quinn ... helped squad to four playoff appearances, including a state championship as a senior ... became an assistant defensive coordinator during final campaign after suffering a season-ending injury ... as a junior, played in five games before an injury cut the campaign short ... caught 11 passes for 122 yards and a TD to go along with 15 tackles and 3.5 TFL as a junior ... played in eight games as a sophomore, totaling 12 tackles with 1.0 TFL ... as a senior, named a finalist for the National Football Foundation Admiral William P. Lawrence Award, which is annually to the top high school football scholar-athlete in the Middle Tennessee area based on scholarship, sportsmanship and value to his team ... earned four additional varsity letters in basketball and three in tennis ... went undefeated as a junior during the tennis regular season in singles and doubles.

PERSONAL: Born August 1, 2000 ... graduated from Duke in May 2023, with a neuroscience degree and a minor in economics ... currently pursing a master's in management studies from Duke's Fuqua School of Business ... son of Rob and Tiffany Horton.



54 Ethan Hubbard

OL • 6-6, 291 • FR. HOOVER, ALA. HOOVER HIGH SCHOOL

2023: Incoming offensive lineman.

PRIOR TO DUKE: Lettered two years at Hoover under head coach Wade Waldrop ... rated a three-star prospect by ESPN.com, 247Sports.com and Rivals.com ... listed as the No. 101 offensive tackle in the country by ESPN.com ... charted as the No. 40 prospect from the state of Alabama according to ESPN.com ... started 26 games along the offensive line, allowing just three sacks and 12 QB pressures ... helped Hoover to a 22-4 ledger, including consecutive state semifinal appearances ... also played basketball at Hoover.

PERSONAL: Born November 11, 2004 ... son of Brian and Katie Hubbard.



Brandon Johnson

N • 5-10, 180 • JR. **NEWTON, N.C. NEWTON-CONOVER HIGH SCHOOL**

2023: Returning starter at nickel ... preseason All-ACC selection by Pro Football Focus (1st team), Athlon Sports (2nd team) and Phil Steele's College Football Preview (3rd team) ... in 24 career games (14 starts), has recorded 72 tackles, 7.5 TFL, 5.5 sacks, two INTs, seven PBUs, two caused fumbles, two fumble recoveries, and four QB pressures ... garnered 2+ tackles on 18 different occasions, including a career-best nine at Miami in 2022 ... has two career INTs against Northwestern and Miami in 2022, as well as a 29-yard INT return for a TD against the Hurricanes ... posted a career-best 2.0 TFL on three occasions against North Carolina A&T (2022), Miami (2022) and Virginia Tech (2022) ... carded a career-high 2.0 sacks against Miami (2022) and Virginia Tech (2022) ... earned a career-best two QB pressures at Boston College in 2022 ... tallied caused fumbles against North Carolina A&T (2022) and UCF (2022) and fumble recoveries versus Northwestern (2022) and Miami (2022) ... has played 1,231 career snaps.

2022: Honorable Mention All-ACC selection ... recipient of the team's Cutcliffe Family Award, which is awarded to the overall most improved player in the program ... started all 13 games and finished with 55 tackles, 7.5 TFL, 5.5 sacks, two INTs, seven PBUs, two caused fumbles, two fumble recoveries and four QB pressures ... ranked tied for first on the team in sacks, tied for first in PBUs, tied for second in INTs, third in TFLs, and fifth in tackles ... posted 10 games with 3+ tackles, including a season-high nine at Miami ... accumulated 1.0 TFL on four occasions with a season-high 2.0 coming against North Carolina A&T, Miami, and Virginia Tech ... earned INTs against Northwestern and Miami ... returned an interception 29 yards for a TD at Miami ... recorded a season-best 2.0 PBUs at Northwestern ... registered a caused fumble against North Carolina A&T and UCF in the Military Bowl ... one of 10 players in Duke bowl history to record a caused fumble ... recorded a fumble recovery at Northwestern and Miami ... notched a season-high two QB pressures at Boston College ... selected the Walter Camp National Defensive Player of the Week, the Paycom Jim Thorpe Award Player of the Week and ACC Co-Defensive Back of the Week on Oct. 22, 2022, after logging nine tackles, 2.0 TFL, 2.0 sacks, one caused fumble and one INT return for a TD in the Blue Devils' victory at Miami ... on the field for 938 snaps.

2021: Played in all 12 games, with one start against Miami ... compiled 17 tackles and one fumble recovery ... recorded 2+ tackles on six different occasions, including a season-best five against Miami ... fumble recovery came against Virginia ... on the field for 293 snaps ... enrolled at Duke in January, 2021.

PRIOR TO DUKE: Lettered three seasons at Newton-Conover for head coach Steven Pack ... tabbed a three-star prospect by 247Sports.com ... amassed 44 total tackles in 13 games with three INTs and a caused fumble during senior season while helping Newton-Conover reach the state playoffs with an 8-5 record ... named all-conference and all-state ... also lettered three years in track and was the regional 100-meter dash champion.

PERSONAL: Born March 25, 2003 ... majoring in sociology while pursing a certificate in markets and management ... son of Wayne and Alanda Johnson ... father lettered in football at Lenoir-Rhyne University (1991-94) ... mother played basketball at Lenoir-Rhyne University (1992-96) and set the school single-game record for steals with 11, while finishing career as the program's all-time leader in steals (336) and scored over 1,000 career points.

STAT	STICS
2021	

2021										
Opponent	Solo	Ast	Total	TFL	QBS	INT	PBU	CF	FR	QBH
Charlotte	0	0	0	0.0-0	0.0-0	0	0	0	0	0
North Carolina A&T	0	0	0	0.0-0	0.0-0	0	0	0	0	0
Northwestern	0	0	0	0.0-0	0.0-0	0	0	0	0	0
Kansas	0	0	0	0.0-0	0.0-0	0	0	0	0	0
North Carolina	2	0	2	0.0-0	0.0-0	0	0	0	0	0
Georgia Tech	0	0	0	0.0-0	0.0-0	0	0	0	0	0
Virginia	0	1	1	0.0-0	0.0-0	0	0	0	1	0
Wake Forest	1	1	2	0.0-0	0.0-0	0	0	0	0	0
Pittsburgh	1	1	2	0.0-0	0.0-0	0	0	0	0	0
Virginia Tech	2	0	2	0.0-0	0.0-0	0	0	0	0	0
Louisville	2	1	3	0.0-0	0.0-0	0	0	0	0	0
Miami ¹	3	2	5	0.0-0	0.0-0	0	0	0	0	0

2022										
Opponent	Solo	Ast	Total	TFL	QBS	INT	PBU	CF	FR	QBH
Temple ²	1	3	4	0.0-0	0.0-0	0	1	0	0	0
Northwestern ³	0	0	0	0.0-0	0.0-0	1	2	0	1	0
North Carolina A&T⁴	1	5	6	2.0-8	1.0-7	0	0	1	0	0
Kansas ⁵	2	0	2	0.0-0	0.0-0	0	0	0	0	0
Virginia ⁶	1	4	5	1.0-1	0.0-0	0	0	0	0	0
Georgia Tech ⁷	2	0	2	0.0-0	0.0-0	0	0	0	0	0
North Carolina ⁸	2	2	4	0.5-4	0.5-4	0	0	0	0	0
Miami ⁹	8	1	9	2.0-16	2.0-16	1	0	0	1	0
Boston College ¹⁰	0	3	3	0.0-0	0.0-0	0	1	0	0	2
Virginia Tech ¹¹	4	2	6	2.0-16	2.0-16	0	1	0	0	1
Pittsburgh ¹²	1	3	4	0.0-0	0.0-0	0	1	0	0	1
Wake Forest ¹³	4	0	4	0.0-0	0.0-0	0	1	0	0	0
UCF ¹⁴	4	2	6	0.0-0	0.0-0	0	0	1	0	0

Year	G/GS	Solo	Ast	Total	TFL	QBS	INT	PBU	CF	FR	QBH
2021	11/1	11	6	17	0.0-0	0.0-0	0	0	0	1	0
2022	13/13	30	25	55	7.5-45	5.5-43	2	7	2	2	4
Total	24/14	41	31	72	7.5-45	5.5-43	2	7	2	3	4

NOTE: Returned interception 29 yards for a TD vs. Miami, 2022



Kendall Johnson

LB • 6-3, 205 • FR. GAITHERSBURG, MD. **QUINCE ORCHARD HIGH SCHOOL**

2023: Incoming linebacker.

PRIOR TO DUKE: Lettered two years at Quince Orchard under head coach John Kelly ... rated a three-star prospect by ESPN.com and 247Sports.com ... listed as the No. 53 outside linebacker in the country by ESPN.com ... charted as the No. 12 and No. 19 prospect from the state of Maryland according to ESPN.com and 247Sports.com, respectively ... recorded 92 tackles and 14 sacks, while also earning 13 TDs as a TE ... set school record for TDs by a tight end with 12 during senior season ... helped lead Quince Orchard to a 28-0 ledger and back-to-back Maryland 4A State Championship titles over final two seasons ... named twotime first team all-Met and the MCPS 4A Player of the Year as a senior.

PERSONAL: Born August 16, 2004 ... son of Marcus and Wendy Johnson ... brother, Caleb, played football at Houston Baptist University (2016; 18-19-20), graduating fourth all-time in career tackles (278), second in sacks (10.0), first in fumble recoveries (7), and tied for ninth in interceptions (2), named Southland Conference Co-Defensive Player of the Year and First Team All-Conference in 2020, signed free agent contract with the NFL's Chicago Bears in 2021 and currently plays for the Jacksonville Jaguars ... brother, Kyle, is a current a member of the Delaware State University men's basketball team after lettering four seasons at Cal State University Monterey Bay (2018; 20-21-22).



Myles Jones

CB • 6-4, 194 • GR. MAGNOLIA, TEXAS MAGNOLIA WEST HIGH SCHOOL (TEXAS A&M)

2023: Graduate transfer from Texas A&M University ... in 49 career games (21 starts) with the Aggies, registered 124 tackles, 6.0 TFL, four INTs, 29 PBUs, one forced fumble, one fumble recovery and one QB pressure ... registered 4+ tackles on 14 occasions, including a career-high nine tackles against Wake Forest in 2017 ... tallied a career-best two INTs versus Texas State in 2019 ... earned a career-high three PBUs against New Mexico in 2017 ... participated in four bowl games (2017 Belk, 2018 Taxslayer Gator, 2019 Academy Sports + Outdoors Texas, and 2020 Capital One Orange) ... three-time SEC Academic Honor Roll selection (2018, 2020 & 2021).

PRIOR TO DUKE: Six-year member (2017-18-19-20-21-22) and four-year letterwinner (2017-18-19-20) of the football program at Texas A&M University ... in 49 career games (21 starts) with the Aggies, registered 124 tackles, 6.0 TFL, four INTs, 29 PBUs, one forced fumble, one fumble recovery and one QB pressure ... registered 4+ tackles on 14 occasions, including a career-high nine tackles against Wake Forest in 2017 ... tallied a career-best two INTs versus Texas State in 2019 ... recorded one caused fumble against Mississippi State in 2019 and one fumble recovery against UCLA in 2017 ... carded a career-best three PBUs against New Mexico in 2017 ... tied for the team lead with two INTs in 2019 ... participated in four bowl games (2017 Belk, 2018 Taxslayer Gator, 2019 Academy Sports + Outdoors Texas, and 2020 Capital One Orange) ... graduated ranked tied for 10th all-time on the Aggies' career PBU chart ... three-time SEC Academic Honor Roll selection (2018, 2020 & 2021) ... played for Magnolia West under coach JD Berna ... four-star prospect according to Rivals.com and three-star prospect according to ESPN.com and 247Sports.com ... ranked as the No. 30, No. 31 and No. 32 safety nationally by Rivals.com, 247Sports.com and ESPN.com, respectively ... charted as the No. 48th best prospect from the state of Texas according to Rivals.com ... named Honorable Mention Class 5A All-State selection at defensive back by the Associated Press after making 29 tackles with three INTs and nine PBUs during senior season.

PERSONAL: Born October 6, 1998... graduated from Texas A&M in May 2021, with a degree in university studies with a concentration in business ... added a masters degree in human resources from the University in May 2023 ... currently pursing a master's in management studies from Duke's Fuqua School of Business ... son of Orlando and Kimberlyn Jones.

STATISTICS

2017										
Opponent	Solo	Ast	Total	TFL	QBS	INT	PBU	CF	FR	QBH
UCLA	3	0	3	1.0-1	0.0-0	0	2	0	1	0
Nicholls	2	0	2	0.0-0	0.0-0	0	1	0	0	0
Louisiana	5	2	7	0.0-0	0.0-0	0	1	0	0	0
Arkansas	5	0	5	0.0-0	0.0-0	0	0	0	0	0
South Carolina	1	0	1	0.0-0	0.0-0	0	0	0	0	0
Alabama	0	0	0	0.0-0	0.0-0	0	0	0	0	0
Florida	2	0	2	0.0-0	0.0-0	0	0	0	0	0
Mississippi State	0	0	0	0.0-0	0.0-0	0	0	0	0	0
Auburn	4	1	5	0.0-0	0.0-0	0	0	0	0	0
New Mexico	0	1	1	0.0-0	0.0-0	1	3	0	0	0
Ole Miss	0	0	0	0.0-0	0.0-0	0	0	0	0	0
LSU	0	0	0	0.0-0	0.0-0	0	0	0	0	0
Wake Forest	5	4	9	0.0-0	0.0-0	0	1	0	0	0

2018										
Opponent	Solo	Ast	Total	TFL	QBS	INT	PBU	CF	FR	QBH
Northwestern State	0	0	0	0.0-0	0.0-0	0	0	0	0	0
Clemson		- DNP -								
Louisiana-Monroe	0	0	0	0.0-0	0.0-0	0	0	0	0	0
Alabama	0	0	0	0.0-0	0.0-0	0	0	0	0	0
Arkansas	0	0	0	0.0-0	0.0-0	0	0	0	0	0
Kentucky	0	0	0	0.0-0	0.0-0	0	0	0	0	0
South Carolina	0	0	0	0.0-0	0.0-0	0	1	0	0	0
Mississippi State	0	0	0	0.0-0	0.0-0	0	0	0	0	0
Auburn	2	0	2	0.0-0	0.0-0	0	1	0	0	0
Ole Miss	6	0	6	1.0-2	0.0-0	0	2	0	0	0
UAB	2	3	5	0.0-0	0.0-0	0	1	0	0	0
LSU	1	2	3	0.0-0	0.0-0	0	2	0	0	0
N.C. State	1	1	2	0.0-0	0.0-0	0	2	0	0	0

2019										
Opponent	Solo	Ast	Total	TFL	QBS	INT	PBU	CF	FR	QBH
Texas State ¹	1	1	2	0.0-0	0.0-0	2	0	0	0	0
Clemson ²	3	0	3	1.0-1	0.0-0	0	2	0	0	0
Lamar ³	1	0	1	0.0-0	0.0-0	0	0	0	0	0
Auburn ⁴	0	1	1	0.0-0	0.0-0	0	0	0	0	0
Arkansas⁵	2	1	3	0.0-0	0.0-0	0	0	0	0	0
Alabama ⁶	3	1	4	0.0-0	0.0-0	0	0	0	0	0
Ole Miss ⁷	2	0	2	0.0-0	0.0-0	0	0	0	0	0
Mississippi State ⁸	2	1	3	0.5-4	0.0-0	0	0	1	0	0
UTSA9	1	0	1	0.0-0	0.0-0	0	0	0	0	0
South Carolina ¹⁰	0	0	0	0.0-0	0.0-0	0	0	0	0	0
Georgia ¹¹	1	0	1	0.0-0	0.0-0	0	0	0	0	0
LSU ¹²	2	3	5	0.5-0	0.0-0	0	2	0	0	0
Oklahoma State ¹³	0	3	3	0.0-0	0.0-0	0	2	0	0	0

2020										
Opponent	Solo	Ast	Total	TFL	QBS	INT	PBU	CF	FR	QBH
Vanderbilt ¹⁴	2	2	4	0.0-0	0.0-0	0	1	0	0	0
Alabama ¹⁵	2	0	2	0.0-0	0.0-0	0	0	0	0	0
Florida ¹⁶	3	3	6	0.0-0	0.0-0	0	0	0	0	0
Mississippi State ¹⁷	3	3	6	1.0-3	0.0-0	1	0	0	0	0
Arkansas ¹⁸	6	1	7	1.0-4	0.0-0	0	2	0	0	0
South Carolina ¹⁹	4	0	4	0.0-0	0.0-0	0	0	0	0	0
LSU ²⁰	2	0	2	0.0-0	0.0-0	0	2	0	0	1
Auburn ²¹	8	0	8	0.0-0	0.0-0	0	0	0	0	0
Tennessee		- DNP -								
North Carolina		- DNP -								

2021										
Opponent	Solo	Ast	Total	TFL	QBS	INT	PBU	CF	FR	QBH
Kent State		- DNP -								
Colorado		- DNP -								
New Mexico	2	0	2	0.0-0	0.0-0	0	0	0	0	0
Arkansas	0	0	0	0.0-0	0.0-0	0	0	0	0	0
Mississippi State		- DNP -								
Alabama		- DNP -								
Missouri		- DNP -								
South Carolina		- DNP -								
Auburn		- DNP -								
Ole Miss		- DNP -								
Prairie View A&M		- DNP -								
LSU		- DNP -								

2022										
Opponent	Solo	Ast	Total	TFL	QBS	INT	PBU	CF	FR	QBH
Sam Houston		- DNP -								
Appalachian State		- DNP -								
Miami		- DNP -								
Arkansas	1	0	1	0.0-0	0.0-0	0	1	0	0	0
Mississippi State		- DNP -								
Alabama		- DNP -								
South Carolina		- DNP -								
Ole Miss		- DNP -								
Florida		- DNP -								
Auburn		- DNP -								
Massachusetts		- DNP -								
LSU		- DNP -								

Year	G/GS	Solo	Ast	Total	TFL	QBS	INT	PBU	CF	FR	QBH
2017	13/0	27	8	35	1.0-1	0.0-0	1	8	0	1	0
2018	12/0	12	6	18	1.0-2	0.0-0	0	9	0	0	0
2019	13/13	18	11	29	2.0-5	0.0-0	2	6	1	0	0
2020	8/8	30	9	39	2.0-7	0.0-0	1	5	0	0	1
2021	2/0	2	0	2	0.0-0	0.0-0	0	0	0	0	0
2022	1/0	1	0	1	0.0-0	0.0-0	0	1	0	0	0
Total	49/21	90	34	124	6.0-15	0.0-0	4	29	1	1	1

NOTE: Played the 2017, 2018, 2019, 2020, 2021, and 2022 seasons at Texas A&M



10 Peyton Jones

RB • 5-10, 201 • FR. NORFOLK, VA. MAURY HIGH SCHOOL

2023: Incoming running back ... enrolled at Duke in January, 2023.

PRIOR TO DUKE: Lettered four years at Maury under head coach Dyrri McCain ... rated a three-star prospect by <code>ESPN.com</code>, <code>247Sports.com</code> and <code>Rivals.com</code> ... listed as the No. 46 athlete in the country by <code>ESPN.com</code> ... charted as the No. 17 and No. 22 prospect from the state of Virginia according to <code>Rivals.com</code> and <code>ESPN.com</code>, respectively ... during final two years at Maury, recorded 3,273 all-purpose yards and 34 TDs ... helped Maury to a 37-7 ledger and three state championships ... in 2021 state title game, rushed for over 100 yards and one TD ... collected All-America honors and was named the Eastern District Player of the Year ... two-time first team all-state, all-region, and all-district choice ... also lettered one season in track & field, earning a No. 1 and No. 3 ranking as a freshman in the 55-meter hurdles and long jump, respectively.

PERSONAL: Born January 24, 2005 ... son of Dorian Jones and Gwenevere Crisler.

COLUMBIA, MD.



83 Spencer JonesWR • 6-4, 197• FR.

OUR LADY OF GOOD COUNSEL HIGH SCHOOL

2023: Incoming wide receiver.

PRIOR TO DUKE: Lettered three years at Our Lady of Good Counsel under head coach Andy Steffanelli ... rated a three-star prospect by ESPN.com, 247Sports.com and Rivals.com ... listed as the No. 138 wide receiver in the country by ESPN.com ... charted as the No. 22 prospect from the state of Maryland according to ESPN.com ... recorded 28 receptions for 387 yards and two TDs as a senior ... helped Our Lady of Good Counsel to 16 wins and consecutive playoff appearances ... named Second Team All-WCAC ... also lettered one season in track & field, competing in the 100- and 200-meters.

PERSONAL: Born May 16, 2005 ... son of Rodney and Nacole Jones ... father lettered four seasons in football at Winston-Salem State University (1990-91-92-93).



22 Moussa Kane

CB • 6-1, 186 • FR. HARLEM, N.Y. BLAIR ACADEMY

 $\textbf{2023:} \ \textbf{Incoming cornerback} \ ... \ \textbf{enrolled at Duke in January, 2023.}$

PRIOR TO DUKE: Lettered two years at Blair Academy under head coach Greg Bowman ... rated a three-star prospect by ESPN.com, 247Sports.com and Rivals.com ... listed as the No. 44 athlete in the country by ESPN.com ... charted as the No. 10, No. 15, and No. 19 prospect from the state of New Jersey according to ESPN.com, 247Sports.com and Rivals.com, respectively ... named team captain ... two-time first team all-state honoree.

PERSONAL: Born September 28, 2004... son of Mamadou Kane and Aminata Doumbia ... brother, Sanoussi, is a current member of the Purdue University football team.



45 Sean Kelly

DE • 6-2, 240 • GR.
CLARENDON HILLS, ILL.
HINSDALE CENTRAL SCHOOL (BROWN)

2023: Graduate transfer from Brown University ... 2022 CSC Academic All-District Team and Ivy League Academic Team selection ... saw action in 24 career games (10 starts) with the Bears ... compiled 44 career tackles, 5.0 TFL, 2.0 sacks, one QB pressure and one fumble recovery ... recorded 3+ tackles on eight occasions, including a career-high six against Princeton in 2021 ... tallied a career-high 2.0 TFL against the Tigers in 2021 ... lone fumble recovery came against Central Connecticut State in 2022.

PRIOR TO DUKE: Four-year member of the football program at Brown in 2019-20-21-22 (2020 season was canceled due to COVID-19) ... 2022 CSC Academic All-District Team, Ivy League Academic Team and NFF Hampshire Honor Society selection ... recipient of Brown's Richard F. Carolan '58 Ironman Award, which is presented in the memory of Richard "Dick" Carolan, who played both center and linebacker, and was named the Ironman after his sophomore season, when he led his team in minutes played ... saw action in 24 career games (10 starts) with the Bears ... compiled 44 career tackles, 5.0 TFL, 2.0 sacks, one QB pressure and one fumble recovery ... recorded 3+ tackles on eight occasions, including a career-high six against Princeton in 2021 ... tallied a career-high 2.0 TFL against the Tigers in 2021 ... lone fumble recovery came against Central Connecticut State in 2022 ... recovered one on-side kick against Princeton in 2022 ... lettered two years at Hinsdale Central under head coach Dan Hartman ... carded 55 tackles, 18 TFL and 6.0 sacks during senior season ... as a junior, added 11 TFL and 3.0 sacks ... named team captain senior year and earned all-area recognition ... helped lead Hinsdale Central to a 16-6 record, including a conference title in 2018 ... recipient of the Red Devil Award as the most dedicated player ... also competed in basketball and baseball.

PERSONAL: Born October 29, 2000 ... graduated from Brown in May 2023, with a degree in political science and business entrepreneurship ... currently pursuing a master's in management studies from Duke's Fuqua School of Business ... son of Joe and Julie Kelly.



4 <u>Nick Lampert</u>

WR • 6-0, 181 • JR.
MIAMI, FLA.
RANSOM EVERGLADES HIGH SCHOOL

2023: Returning wide receiver ... in two career games, recorded one reception for seven

2022: Recipient of the team's offensive scout team player of the year award ... saw action in two games against Temple and North Carolina A&T ... hauled in one catch for seven yards

2021: Did not see game action.

... on the field for four snaps.

yards ... has played four career snaps.

PRIOR TO DUKE: Lettered two years at Ransom Everglades under coach Roger Caron ... named first team all-conference and All-Dade honorable mention as a senior after recording 515 yards on 30 receptions with two TDs ... registered 410 yards on 30 catches as a junior to earn all-conference honors ... also lettered three seasons in basketball.

PERSONAL: Born August 3, 2002 ... majoring in economics ... son of Eddie and Kinga Lamnert.



Rilev Leonard

QB • 6-4, 212 • JR. FAIRHOPE, ALA. **FAIRHOPE HIGH SCHOOL**

2023: Returning starting quarterback ... team captain ... preseason All-ACC selection by Phil Steele's College Football Preview (3rd team) and Athlon Sports (4th team) ... opens 2023 as one of three returning FBS QBs nationally to amass 2,900+ passing yards and 695+ rushing yards a season ago, joining LSU's Jayden Daniels and North Carolina's Drake Maye ... one of two returning FBS QBs nationally to register 20+ passing and 13+ rushing TDs last season, joining Oregon's Bo Nix ... in 20 career games (14 starts), has completed 287-of-454 (.632) passes for 3,348 yards with 21 TDs and seven INTs ... owns a career pass efficiency rating of 137.35 ... has rushed 171 times for 872 yards (5.09) and 15 TDs ... has compiled 4,220 yards of total offense ... owns career per game averages of 43.60 rushing yards, 167.40 passing yards and 211.00 total offensive yards ... holds career TD responsibility of 36 (15 rush & 21 pass) ... has scored 90 points on 15 rushing TDs ... has lost four fumbles ... has recorded 300+ yards of total offense in five games including a career-high 406 (15 rush & 391 pass) against Wake Forest in 2022 ... has accounted for multiple TDs in 10 games including a career-high four on four occasions against North Carolina A&T (2022), Miami (2022), Pittsburgh (2022) and Wake Forest (2022) ... has thrown multiple TD passes in five games including a career-high four versus Wake Forest in 2022 ... has rushed for multiple TDs in four games including a career-high three against Miami in 2022 ... has completed 20+ passes in six games including a career-high 29 versus Wake Forest in 2022 ... has thrown for 300+ yards in three games including a career-high 391 yards against Wake Forest in 2022 ... has eight pass completions of 40+ yards, including a career-long 81-yard strike to Eli Pancol versus Northwestern in 2022 ... the 81-yard pass was the fourth longest play in program history ... has logged five rushing attempts of 20+ yards including a career-long 74-yard TD jaunt against North Carolina in 2022 ... has rushed for 60+ yards in eight contests including a career-high 130 versus North Carolina in 2022 ... has played 1.037 career snaps ... enters the 2023 season holding the Blue Devil all-time record for TD-to-INT ratio (3.00-1) ... additionally, on Duke's all-time charts, ranks tied for third for most consecutive completions in a game (15 vs. Temple, 2022), tied for third for most TD passes in two consecutive games (7 vs. Pittsburgh and Wake Forest, 2022), tied for fifth for most TD passes in three consecutive games (9 vs. Virginia Tech, Pittsburgh, and Wake Forest, 2022), tied for sixth for most 100+ yard rushing games by a QB (1), tied for eighth for most rushing TDs by a QB (13), 11th for most TD passes of 20+ yards and 15th for passing yards ... is 169 rushing yards shy of becoming the sixth Blue Devil QB in program history with 1,000+ career rushing yards ... attended the Manning Passing Academy as a counselor in June 2023.

2022: Honorable Mention All-ACC selection ... Academic All-ACC and CSC Academic All-District honoree ... recipient of the program's Carmen Falcone Team Most Valuable Player and Offensive MVP Awards ... Military Bowl MVP ... started all 13 games ... completed 250-of-392 (.638) passes for 2,967 yards with 20 TDs and six INTs while leading the team in rushing with 699 yards on 124 carries (5.64) and 13 TDs ... posted pass efficiency rating of 141.11 ... compiled 3,666 total offensive yards ... scored 78 points ... carded point responsibility total of 198 ... one of three FBS QBs to amass 2,900+ passing yards and 695+ rushing yards, joining LSU's Jayden Daniels and North Carolina's Drake Maye ... joined Oregon's Bo Nix as the only two FBS QBs nationally to register 20+ passing and 13+ rushing TDs, a first in Blue Devil history ... completed 20+ passes in six games including a season-high 29 completions against Wake Forest ... posted completion percentage of .600 or better in nine contests including a season-best .917 mark (11-of-12) against North Carolina A&T ... threw for 200+ yards in seven weeks ... compiled three 300+ yard passing games, including a season-best 391 yards and four TDs against Wake Forest ... passing yardage versus Wake Forest matched the 20th-best single-game total in Duke history ... threw for 2+ TDs in five contests against Temple, North Carolina A&T, Virginia Tech, Pittsburgh, and Wake Forest ... had eight completions of 40+ yards including a season-long 81-yard pass to WR Eli Pancol against Northwestern that marked the seventh longest pass in program history ... teamed up with WR Jordan Moore for a 49-yard TD reception versus Pittsburgh for Duke's longest passing score of the season ... opened the year with 15 consecutive completions against Temple to place tied for third in school history for a single game with Ben Bennett and Thaddeus Lewis ... logged four rushing attempts of 20+ yards including a season-long and team-long 74yard TD effort against North Carolina ... the 74-yard TD jaunt marked the 19th longest in program history and the longest by a Duke QB ... had 10+ rushing attempts in six weeks including a season-high 14 carries against North Carolina and Miami ... rushed for 60+ yards in seven weeks versus Temple (64), North Carolina A&T (66), Virginia (60), North Carolina (130), Miami (61), Boston College (96), and UCF (63) ... rushed for a season-high three TDs against Miami ... logged a season-high 406 yards of total offense against Wake Forest ... accounted for 3+ TDs in games against North Carolina A&T (2 pass & 2 rush), Virginia (1 pass & 2 rush), Miami (1 pass & 3 rush), Virginia Tech (2 pass & 1 rush), Pittsburgh (3 pass & 1 rush), and Wake Forest (4 pass) ... in the ACC, ranked third in total offensive yards per game (282.00), third in pass attempts, third in pass completions, third in total points responsible for, tied for third in scoring, fourth in pass completion percentage, fourth in passing yards per game (228.23), fifth in TD passes, and fifth in passing efficiency ... nationally, ranked 21st in total points responsible for, 22nd in rushing TDs, 27th in total points responsible for per game, 28th in total offensive yards per game, 30th in total TDs, 40th in passing yards, 44th in completion percentage, 46th in passing TDs, 47th in pass completions per game, and 47th in passing efficiency ... set school single-season records for TDs responsible for (33), most games with 1+ TD pass (12), TD-to-INT ratio (3.33-1), and pass completion-to-INT ratio (41.67-1) ... on Duke's single-season charts, yearly totals ranked tied for first in most wins by a starting QB (9), tied for first in most TD passes of 20+ yards (11), tied for first in most games with 100+ passing yards (13), second in most total offensive yards, second in highest passing efficiency rating (141.11), second in rushing TDs by a QB, tied for second in most consecutive games with 1+ TD passes (12), fourth in rushing yards by QB, tied for fourth in most TD passes, sixth in highest pass completion percentage (.638), seventh in passing yards, and tied for eighth in most games with 300+ passing yards ... additionally, ranked tied for fourth in most TD passes for a single-game (4, Wake Forest) and tied for 10th in highest pass completion percentage for a game (.800, Temple) ... on Duke's bowl game charts, Military Bowl totals rank tied for first for rushing TDs (2), second for pass attempts without a INT (28), tied for second for points scored (12), fourth for pass completion percentage in a half (.750 [12-of-16]; 1st) and game (.679 [19-of-28]), tied for fifth for pass completions in a quarter (10; 2nd), tied for fifth for pass attempts in a quarter (13; 2nd), sixth for pass completions (19), sixth for pass completion percentage in a quarter (.769 [10-of-13]; 2nd), seventh for pass efficiency rating (119.76), eighth for passing yards (173), eighth for average yards per pass attempt (6.18), ninth for pass attempts (28), and ninth for average yards per completion (9.10) ... also tied for the 12th longest pass in school bowl history with 32-yard scoring toss to Jaquez Moore ... joined Thomas Sirk (2015) as the only two Duke QBs in program lore to rush for 600+ and throw for 2,500+ yards in a single-season ... joined Jordan Waters (566), Ja. Moore (508), and Jaylen Coleman (480) to form the first quartet in Duke history to post 400+ rushing yards in a single-season ... coupled with Waters (8), Ja. Moore (5), and Coleman (4) to form the first foursome in Blue Devil history to compile 4+ rushing TDs in a single-season ... on the field for 873 snaps.

2021: Saw action in seven games, with one start against Virginia Tech ... finished 37-of-62 (.597) passing with one TD and one INT ... added 47 rushes for 173 yards (3.68) and two TDs ... completed 13-of-13 (1.000) pass attempts for a career-high 99 yards versus Louisville in 2021 ... hit on 10 passes in the third quarter to tie for fifth on the freshmen charts for most pass completions in a quarter ... tallied a season-long 39-yard pass completion to WR Jalon Calhoun against Wake Forest ... connected with RB Mataeo Durant for a five-yard TD reception against Pittsburgh ... accumulated a year-best 70 rushing yards against Louisville, including a season-long 35-yard scamper for a TD ... added a rushing TD against Wake Forest ... on the field for 164 snaps.

PRIOR TO DUKE: Lettered four years at Fairhope under coach Tim Carter ... three-star prospect by ESPN.com, Rivals.com and 247Sports.com ... charted as the No. 14 and No. 20 dual threat quarterback in the nation by Rivals.com and 247Sports.com, respectively ... also rated as the No. 18 and No. 27 overall prospect in the state of Alabama by those organizations ... as a senior, threw for 1,900 yards and 25 TDs while rushing for an additional 500 yards ... garnered all-state honors following final season ... also tabbed the Class 7A Player of the Year and the AL.com Coastal Player of the Year after leading the Pirates to a 27-2 record ... helped Fairhope to an overall record of 31-12 ... also lettered in basketball and track ... named two-time basketball AL.com Edward Jones Coastal Male Athlete of the Year (2020 and 2021) ... participated in the Alabama-Mississippi All-Star Classic and was also one of five players named to the Alabama Sports Writers Association Super All-State Basketball Team.

PERSONAL: Born September 13, 2002 ... majoring in public policy while pursuing a certificate in markets and management ... son of Chad and Heather Leonard ... father played basketball at The Citadel (1992-95), matched the school's single-game record for steals (7 vs. Clemson on Dec. 18, 1994), set the school standard for steals in a season (68 in 1995) and finished career with 137 steals marking the second-highest total in program history ... uncle, Michael Sabol, played basketball at Georgetown University (1990-91).

STATISTICS
2021
Onnonont

2021									
Opponent	C-A	Pct.	Yds	TD-INT	Lg	Rush	Yds	Lg	TD
Charlotte		- DNP -							
North Carolina A&T	0-0	-	0	0-0	-	0	0	-	0
Northwestern	- DNP -								
Kansas		- DNP -							
North Carolina		- DNP -							
Georgia Tech		- DNP -							
Virginia	8-12	.667	81	0-0	19	6	18	10	0
Wake Forest	2-6	.333	45	0-0	39	6	39	17	1
Pittsburgh	6-13	.462	63	1-1	25	11	31	10	0
Virginia Tech¹	7-16	.438	84	0-0	33	16	30	10	0
Louisville	13-13	1.000	99	0-0	14	7	70	35	1
Miami	1-2	.500	9	0-0	9	1	-15	0	0

2022									
Opponent	C-A	Pct.	Yds	TD-INT	Lg	Rush	Yds	Lg	TD
Temple ²	24-30	.800	328	2-0	52	11	64	30	0
Northwestern ³	13-24	.542	240	1-1	81	6	17	10	0
North Carolina A&T ⁴	11-12	.917	155	2-1	41	5	66	56	2
Kansas ⁵	24-35	.685	324	1-0	49	10	54	19	0
Virginia ⁶	18-24	.750	129	1-0	23	9	60	17	2
Georgia Tech ⁷	20-42	.476	136	1-1	22	9	29	9	0
North Carolina ⁸	20-31	.645	245	1-1	30	14	130	74	1
Miami ⁹	13-25	.520	136	1-0	21	14	61	13	3
Boston College ¹⁰	16-24	.666	158	1-0	27	13	96	60	1
Virginia Tech ¹¹	19-31	.612	262	2-1	35	9	48	13	1
Pittsburgh ¹²	24-45	.533	290	3-0	49	7	-4	6	1
Wake Forest ¹³	29-41	.707	391	4-1	46	7	15	9	0
UCF ¹⁴	19-28	.679	173	0-0	32	10	63	13	2

Year	G/GS	Comp	Comp Att F		Yards	TD	INT	Lg
2021	7/1	37	62	.597	381	1	1	39
2022	13/13	250	392	.638	2,967	20	6	81
Total	20/14	287	454	.632	3,348	21	7	81
Year		G/GS	Rush	Yards	Avg.		TD	Lg
2021		7/1	47	173	3.68		2	35
2022		13/13	124	699	5.63		13	74
Total		20/14	171	872	5.09		15	74




Beau Lilly III
WR • 6-2, 190 • FR.
DALLAS, TEXAS
HIGHLAND PARK HIGH SCHOOL

2023: Incoming wide receiver.

PRIOR TO DUKE: Lettered three years at Highland Park under head coach Randy Allen ... finished with 24 receptions for 569 receiving yards and eight TDs during final year ... accumulated 869 all-purpose yards during senior season ... helped Highland Park to a 23-9 ledger, including three consecutive playoff appearances ... selected second team all-district ... also lettered four seasons in track & field, competing in the 100- and 200-meter runs as well as the 4x100, 4x200 and high jump ... named team captain during senior season ... broke the Highland Park 100-meter school record with a clocking of 10.80 and helped break the 4x100 meter school record with a time of 41.44.

PERSONAL: Born January 29, 2004 ... son of Bob and Julie Lilly Jr. ... father, played football at Texas Christian University ... paternal grandfather, Bob Lilly, lettered three season in football at Texas Christian University (1958-59-60), earning consensus First Team All-America honors in 1960, two-time All-Southwest Conference accolades in 1959 and 1960, while being named a member of the all-time SWC Dream Team, was a key member of the Horned Frog's teams which captured two Southwest Conference titles in 1958 and 1959, plus appeared in the 1959 Cotton Bowl, as well as the 1960 Bluebonnet Bowl, before being a first round draft choice of the Dallas Cowboys (13th pick overall) in the 1961 NFL Draft and spent 14 seasons in the NFL with the Cowboys (1961-74), compiling one INT for a TD. and 18 fumble recoveries, including three for TD, in 196 career games, while being named Rookie of the Year in 1961, being selected to the Pro Bowl a 11-times, including 10 consecutive selections between 1964-74, was selected to the All-Pro team seven times and played in two Super Bowls, including the Dallas' very first Super Bowl victory, 24-3 over Miami in Super Bowl VI and earned induction into the Professional Football Hall of Fame in 1980, Dallas' first member of the "Cowboy Ring of Honor" in 1975 and was named to the NFL's 75th Anniversary All-Time Team in 1994.



12<u>Grayson Loftis</u>

QB • 6-3, 205 • FR. GAFFNEY, S.C. GAFFNEY HIGH SCHOOL

2023: Incoming guarterback ... enrolled at Duke in January, 2023.

PRIOR TO DUKE: Lettered four years at Gaffney under head coach Dan Jones ... rated a three-star prospect by ESPN.com, 247Sports.com and Rivals.com ... listed as the No. 24 and No. 29 pro style quarterback in the country by ESPN.com and Rivals.com, respectively ... charted as the No. 10 and No. 1 prospect from the state of South Carolina according to ESPN.com and 247Sports.com, respectively ... throughout final three seasons, compiled 6,965 passing yards and 55 TDs ... helped Gaffney to a 28-16 ledger, including an undefeated season (15-0) as a junior ... helped the Indians to the 2021 state championship ... named Region Offensive Player of the Year, two-time all-state and three-time all-region.

PERSONAL: Born October 18, 2004 ... son of Shane and Amanda Loftis.



76

Jake Long

OL • 6-3, 324 • GR.

WACO, TEXAS

MIDWAY HIGH SCHOOL (ANGELO STATE)

2023: Graduate transfer from Angelo State University ... named a 2022 AFCA and Associated Press Second Team All-American ... tabbed the 2022 Lone Star Conference Offensive Lineman of the Year, while also being selected to the All-LSC first team and Conference Commissioner's Association Super Region 4 All-Region Team ... saw action in 29 career games (27 starts) with the Rams.

PRIOR TO DUKE: Four-year member of the football program at Angelo State University in 2019-20-21-22 (2020 season was shortened due to COVID-19) ... named a 2022 AFCA and Associated Press Second Team All-American ... tabbed the 2022 Lone Star Conference Offensive Lineman of the Year, while also being selected to the All-LSC first team and Conference Commissioner's Association NCAA Division II Super Region 4 All-Region Team ... saw action in 29 career games (27 starts) with the Rams ... helped Angelo State to a combined 23-4 ledger during 2021 and 2022 seasons, including a 2022 Lone Star Conference Championship and back-to-back appearances in the NCAA Division II Quarterfinals ... in 2022, anchored an offensive line that led the conference in offensive yards (429.69) and points (417), while finishing 24th nationally in total offense (5,586) ... additionally, helped Angelo State set an NCAA program record in 2022 with 12 wins ... lettered three years at Murrieta in Murrieta, Calif., under coach David Olsen and one year at Midway in Waco, Texas, under coach Jeff Hulme ... started every game (24) along the offensive line at Midway, earning First Team All-Centex and Second Team All-District honors as a senior.

PERSONAL: Born March 5, 2001 ... graduated from Angelo State in May 2023, with a degree in health science professions ... currently pursuing a master's in management studies from Duke's Fuqua School of Business ... son of Daniel and Tracey Long.



8 Dorian Mausi

LB • 6-2, 233 • SR.

DETROIT, MICH.

UNIV. OF DETROIT JESUIT HIGH SCHOOL

2023: Returning starter at linebacker ... in 34 career games (20 starts), has compiled 132 tackles, 5.0 TFL, 2.0 sacks, two PBUs, one caused fumble, and three OB pressures ... registered 3+ tackles in 24 games, including a career-high nine against North Carolina A&T (2021) and Northwestern (2022) ... carded a caused fumble against Pittsburgh in 2021 ... recorded a PBU against Northwestern (2021) and Temple (2022) ... recorded one QB pressure versus N.C. State (2020), North Carolina (2021), and Georgia Tech (2022) ... returned a blocked punt 32 yards for a TD against N.C. State in 2020 ... has played 1,659 career snaps.

2022: Saw action in 11 games, making six starts ... compiled 44 tackles, 1.0 TFL, one PBU, and one QB pressure ... registered 3+ tackles in eight games, including a season-high nine against Northwestern ... logged lone TFL versus UCF in the Military Bowl ... tallied one QB pressure against Georgia Tech and one PBU against Temple ... on the field for 454 snaps.

2021: Academic All-ACC selection ... saw action in 12 games, making 11 starts ... finished fourth on the team in tackles with 59 ... added 2.0 TFL, 0.5 sacks, one PBU, one caused fumble and one QB pressure ... registered 3+ tackles in 11 games, including a season-high nine against North Carolina A&T ... logged 0.5 sacks versus Wake Forest ... tallied one QB pressure against North Carolina and one caused fumble against Pittsburgh ... on the field for 782 snaps.

2020: Played in all 11 games, making three starts against Georgia Tech, Miami and Florida State ... compiled 29 tackles, 2.0 TFL, 1.5 sacks and one QB pressure ... registered 3+ tackles in five games, including a season-high six against Florida State ... logged 1.0 sacks versus North Carolina ... recorded lone QB pressure against N.C. State ... returned a blocked punt 32 yards for a TD against N.C. State ... on the field for 423 snaps.

PRIOR TO DUKE: Lettered four years at University of Detroit Jesuit High School under coach Matthew Lewis ... consensus three-star prospect by ESPN.com, 247Sports.com and Rivals.com ... listed by Rivals.com as the No. 57 outside linebacker nationally ... team captain, defensive player of the year, two-time all-city selection, and all-catholic pick ... named to the 2019 Detroit Free Press All-State First Team ... helped University of Detroit Jesuit to two state playoff appearances ... posted 10 sacks and six forced fumbles as a senior ... registered 85 tackles in junior season.

PERSONAL: Born March 5, 2002 ... majoring in psychology while minoring in sociology and pursuing a certificate in innovation & entrepreneurship ... son of Dorian and Joi Mausi.

STATISTICS

JIAIIJIIUJ										
2020										
Opponent	Solo	Ast	Total	TFL	QBS	INT	PBU	CF	FR	QBH
Notre Dame	1	1	2	0.0-0	0.0-0	0	0	0	0	0
Boston College	0	1	1	0.0-0	0.0-0	0	0	0	0	0
Virginia	0	3	3	0.0-0	0.0-0	0	0	0	0	0
Virginia Tech	0	2	2	0.0-0	0.0-0	0	0	0	0	0
Syracuse	0	2	2	0.5-3	0.5-3	0	0	0	0	0
NC State	1	0	1	0.0-0	0.0-0	0	0	0	0	1
Charlotte	0	0	0	0.0-0	0.0-0	0	0	0	0	0
North Carolina	3	2	5	1.0-6	1.0-6	0	0	0	0	0
Georgia Tech ¹	3	1	4	0.0-0	0.0-0	0	0	0	0	0
Miami ²	1	2	3	0.0-0	0.0-0	0	0	0	0	0
Florida State ³	4	2	6	0.5-1	0.0-0	0	0	0	0	0

2	021	
_		

Opponent	Solo	Ast	Total	TFL	QBS	INT	PBU	CF	FR	QBH
Charlotte ⁴	2	3	5	0.5-2	0.0-0	0	0	0	0	0
North Carolina A&T ⁵	3	6	9	0.0-0	0.0-0	0	0	0	0	0
Northwestern ⁶	3	4	7	0.0-0	0.0-0	0	1	0	0	0
Kansas ⁷	1	3	4	0.5-1	0.0-0	0	0	0	0	0
North Carolina ⁸	2	- 1	3	0.0-0	0.0-0	0	0	0	0	1
Georgia Tech ⁹	0	5	5	0.0-0	0.0-0	0	0	0	0	0
Virginia ¹⁰	2	- 1	3	0.0-0	0.0-0	0	0	0	0	0
Wake Forest ¹¹	1	3	4	0.5-3	0.5-3	0	0	0	0	0
Pittsburgh ¹²	4	4	8	0.0-0	0.0-0	0	0	1	0	0
Virginia Tech	0	2	2	0.5-1	0.0-0	0	0	0	0	0
Louisville ¹³	4	1	5	0.0-0	0.0-0	0	0	0	0	0
Miami ¹⁴	1	3	4	0.0-0	0.0-0	0	0	0	0	0

2022										
Opponent	Solo	Ast	Total	TFL	QBS	INT	PBU	CF	FR	QBH
Temple ¹⁵	2	4	6	0.0-0	0.0-0	0	1	0	0	0
Northwestern ¹⁶	6	3	9	0.0-0	0.0-0	0	0	0	0	0
North Carolina A&T		- DNP -								
Kansas ¹⁷	6	0	6	0.0-0	0.0-0	0	0	0	0	0
Virginia		- DNP -								
Georgia Tech	0	3	3	0.0-0	0.0-0	0	0	0	0	1
North Carolina ¹⁸	1	1	2	0.0-0	0.0-0	0	0	0	0	0
Miami ¹⁹	3	3	6	0.0-0	0.0-0	0	0	0	0	0
Boston College ²⁰	0	3	3	0.0-0	0.0-0	0	0	0	0	0
Virginia Tech	0	4	4	0.0-0	0.0-0	0	0	0	0	0
Pittsburgh	0	0	0	0.0-0	0.0-0	0	0	0	0	0
Wake Forest	0	1	1	0.0-0	0.0-0	0	0	0	0	0
UCF	1	3	4	1.0-1	0.0-0	0	0	0	0	0

Year	G/GS	Solo	Ast	Total	TFL	QBS	INT	PBU	CF	FR	QBH
2020	11/3	13	16	29	2.0-10	1.5-9	0	0	0	0	1
2021	12/11	23	36	59	2.0-7	0.5-3	0	1	1	0	1
2022	11/6	19	25	44	1.0-1	0.0-0	0	1	0	0	1
Total	34/20	55	77	132	5.0-18	2.0-12	0	2	1	0	3

NOTE: Returned a blocked punt 32 yards for a TD at N.C. State, 2020



74 Reagan McCranie

OL • 6-2, 308 • FR.
RUTHERFORDTON, N.C.
CHASE HIGH SCHOOL

2023: Incoming offensive lineman.

PRIOR TO DUKE: Lettered four years at Chase under head coach Chris Cogdill ... rated a three-star prospect by ESPN.com and 247Sports.com ... listed as the No. 75 offensive guard in the country by ESPN.com ... charted as the No. 33 and No. 35 prospect from the state of North Carolina according to ESPN.com and 247Sports.com, respectively ... recorded 59 pancake blocks, in addition to defensive totals of 63 tackles, six sacks, six TFL, three fumble recoveries and one blocked PAT ... helped Chase to a 36-9 ledger, including three playoff appearances ... two-time Mountain Foothills 7 Lineman of the Year pick, and three-time all-state and all-conference honoree ... also selected the two-time recipient of the team's Kevin Keeter Memorial Award.

PERSONAL: Born September 13, 2004 ... son of Jeff and Kim McCranie.



71Maurice McIntyre

OL • 6-2, 314 • GR.

JACKSONVILLE, N.C.

NORTHSIDE HIGH SCHOOL

2023: Returning starter at left guard ... in 41 career games (20 starts), has played 1,576 snaps.

2022: Started in opening six games at left guard before suffering a season-ending injury ... assisted the offense in accumulating 2,394 rushing and 3,010 passing yards ... helped Duke register 31 rushing TDs, which set the program record for a single season ... helped an offensive line unit rank first in the ACC in sacks allowed (17) and TFL allowed (51) ... created paths for four Blue Devils to rush for 400+ yards, a first in program history ... on the field for 315 snaps.

2021: Saw action in all 12 games, making 10 starts ... helped the offensive line finish sixth in the ACC in fewest sacks allowed with 27, while protecting an offense that accumulated 5,011 yards of total offense ... also created paths for RB Mataeo Durant to rush for a program single-season record 1,241 yards ... blocked for an aerial attack that threw for over 2,800+ yards for the 12th time in the last 13 seasons ... on the field for 602 snaps.

2020: Saw action in nine games, earning three starts ... missed the Syracuse and Florida State contests ... registered starting assignments against Boston College, Virginia and Virginia Tech ... helped block for an attack that averaged 379.7 yards of total offense per game ... created paths for RBs Durant and Deon Jackson to record four and two games with over 100+ rushing yards, respectively ... helped the Duke offense register 33 total TDs, including 19 via the ground game ... blocked for an aerial attack that threw for over 2,400+ yards ... on the field for 293 snaps.

2019: Saw action in all 12 games, making one start at North Carolina ... part of an offensive line unit that was named to the Midseason Honor Roll for the Joe Moore Award for the Most Outstanding Offensive Line Unit in College Football ... helped Duke's offensive line rank fifth in the ACC in sacks allowed and 15th nationally in TFL allowed ... blocked for an offense that averaged 329.7 yards per game and scored 37 TDs ... paved the way for the Duke offense to register 40+ points in three straight outings versus North Carolina A&T, Middle Tennessee and Virginia Tech ... on the field for 347 snaps.

2018: Played in two games ... saw action against N.C. Central and Temple ... on the field for 19 snaps.

PRIOR TO DUKE: Lettered three seasons at Northside under coach Kendrick Pollock ... three-star prospect by ESPN.com, Rivals.com and 247Sports.com ... listed as the No. 57 offensive guard in the nation by ESPN.com and the No. 61 offensive guard in the country by 247Sports. com ... served as team captain as a senior ... during senior year, helped Northside to a 6-6 record and berth in the North Carolina High School Athletic Association (NCHSAA) 3A playoffs ... missed entire junior campaign due to injury, suffering a season-ending dislocated left knee in a preseason scrimmage ... all-area pick as a sophomore by the Jacksonville Daily News ... named to the All-East Central 2-A all-conference squad following sophomore season ... as a freshman, helped the team to a 9-4 ledger, the 2A East Central title and a NCHSAA 2AA state playoff berth ... also participated in track and field.

PERSONAL: Born March 18, 1999 ... graduated from Duke in May 2023, with a double degree in cultural anthropology and African & African American studies with a minor in sociology ... enrolled in Duke's continuing studies program ... son of Maurice Williams and Alesia McIntyre.



34 Luke Mergott

LB • 6-3, 224 • FR.
BERLIN, MD.
STEPHEN DECATUR HIGH SCHOOL

2023: Incoming linebacker ... enrolled at Duke in January, 2023.

PRIOR TO DUKE: Lettered four years at Stephen Decatur under head coach Jake Coleman ... rated a three-star prospect by ESPN.com and 247Sports.com ... listed as the No. 58 outside linebacker in the country by ESPN.com ... charted as the No. 16 prospect from the state of Maryland according to ESPN.com ... in final three seasons, compiled 154 tackles, 12 sacks, and eight INTs ... also added 95 receptions for 1,357 yards and 38 TDs ... helped Stephen Decatur to a 26-16 record and consecutive playoff appearances ... two-time Bayside Conference Defensive Player of the Year pick ... three-time first team all-Bayside conference and honorable mention all-state choice ... also lettered two seasons in baseball and basketball.

PERSONAL: Born November 18, 2004 ... son of Dan Mergott and Amy Fenzel-Mergott ... father lettered three seasons in lacrosse at Salisbury University (1993-94-95), helping the Sea Gulls to two NCAA Division III National titles (1994 & 1995), while claiming NCAA Midfielder of the Year and First Team All-America honors in 1995 and Second Team All-America nods in 1994, inducted into the SU Athletics Hall of Fame in 2006 ... mother lettered four seasons in women's basketball and two seasons in women's soccer (1991-92-93-94-95-96), earning First Team All-Region and First Team All-Conference in 1995-96 and Second Team All-Conference in 1994-95, finished sixth on the all-time women's basketball scoring list (1,477) and fourth on the rebounding chart (991) ... grandfather, William Farrell-Fenzel, lettered four seasons in basketball at Loyola University (Md.) (1967-68-69-70), ranking second in career rebounds (879) and rebounding average (11.27), 27th in career free throws made (240), and 42nd all-time in career points (984).



63

Jacob Monk

OL • 6-3, 320 • GR.

CLAYTON, N.C.

CORINTH HOLDERS HIGH SCHOOL

2023: Returning starter at center ... team captain ... has also played guard and tackle during Duke career ... preseason All-ACC selection by *Athlon Sports* (3rd team) ... in 46 career games (45 starts), has played 3,051 snaps ... in 2019, became the first true freshman to start a season-opener along the offensive line since Bryan Morgan in 2007 ... enters 2023 as the only returning starter with 3,000+ career snaps.

2022: Honorable Mention All-ACC selection ... team captain ... recipient of the team's Steve Brooks Captain Award ... saw action in 11 games, making 10 starts ... missed the Virginia Tech and Pittsburgh contests due to injury ... assisted the offense in accumulating 2,394 rushing and 3,010 passing yards ... helped Duke register 31 rushing TDs, which set the program record for a single season ... anchored an offensive line unit rank first in the ACC in sacks allowed (17) and TFL allowed (51) ... created paths for four Blue Devils to rush for 400+ yards, a first in program history ... selected the ACC Co-Offensive Lineman of the Week, after playing both center and guard against Virginia, spearheading an offense effort that produced 38 points, 26 first downs and 377 total yards, while committing zero turnovers, surrendering just one sack and converting on two-of-three fourth down attempts ... on the field for 641 snaps.

2021: Honorable Mention All-ACC selection ... started all 12 games at right guard ... helped the offensive line finish sixth in the ACC in fewest sacks allowed with 27, while protecting an offense that accumulated 5,011 yards of total offense ... also created paths for RB Mataeo Durant to rush for a program single-season record 1,241 yards ... blocked for an

aerial attack that threw for over 2,800+ yards for the 12th time in the last 13 seasons ... on the field for 777 snaps.

2020: Started all 11 games at right guard ... helped block for an attack that averaged 379.7 yards of total offense per game ... created paths for RBs Durant and Deon Jackson to record four and two games with over 100+ rushing yards, respectively ... helped the Duke offense register 33 total TDs, including 19 via the ground game ... blocked for an aerial attack that threw for over 2,400+ yards ... on the field for 824 snaps.

2019: Started all 12 games at right offensive tackle ... part of an offensive line unit that was named to the Midseason Honor Roll for the Joe Moore Award for the Most Outstanding Offensive Line Unit in College Football ... helped Duke's offensive line rank fifth in the ACC in sacks allowed and 15th nationally in TFL allowed ... blocked for an offense that averaged 329.7 yards per game and scored 37 TDs ... paved the way for the Duke offense to register 40+ points in three straight outings versus North Carolina A&T, Middle Tennessee and Virginia Tech ... became the first true freshman to start a season-opener along the offensive line since Bryan Morgan in 2007 ... on the field for 809 snaps ... enrolled at Duke in January, 2019.

PRIOR TO DUKE: Lettered three years at Corinth Holders under coach Adam Khavari ... consensus three-star prospect by ESPN.com, 247Sports.com and Rivals.com ... rated by ESPN.com as the No. 6 center in the country ... ranked as the No. 26 offensive guard in the country by 247Sports.com and No. 35 by Rivals.com ... three-year team captain ... as a senior, recorded 88 pancake blocks ... in junior campaign, posted 25 pancake blocks along with 15 TFL and seven sacks ... selected to play in the Shrine Bowl of the Carolinas ... invited to the Pro Football Hall of Fame World All-Star Bowl ... three-time all-conference selection and two-time Team MVP ... as a junior and senior, named to the USA Today American Family Insurance All-USA North Carolina Team ... also lettered in track & field.

PERSONAL: Born June 4, 2001 ... graduated from Duke in May 2023, with a African & African & American studies and political science degree ... currently pursing a master's in management studies from Duke's Fuqua School of Business ... son of Stanley and Chareen Monk ... father was a four-year letterwinner (1984-85-86-87) as a running back at Duke, rushed 294 times for 1,149 yards and eight TDs with a pair of 100-yard rushing outings against N.C. State (21-104; 1985) and Rutgers (25-130; 1987) and signed with the NFL's Dallas Cowboys following collegiate career ... late uncle, Quincy Monk, earned four letters (1998-99-2000-01) as a linebacker at the University of North Carolina, was selected in the seventh round of the NFL Draft by the New York Giants in 2002 and played three professional seasons with the Giants (2002-03) and Houston Texans (2004).



Jaquez MooreRB • 5-10, 201 • JR.

LIVE OAK, FLA.
SUWANNEE HIGH SCHOOL

2023: Returning running back ... in 22 career games, rushed 84 times for 520 yards (6.19) with five TDs and recorded seven receptions for 81 yards (11.57) ... carded a career-high 15 carries for 82 yards with two TDs against Boston College in 2022 ... posted 30+ rushing yards on eight occasions ... earned a career-long 59-yard TD scamper against Virginia in 2022 ... has played 378 career snaps.

2022: Played in 11 games, missing the Kansas and Pittsburgh contests ... rushed 79 times for 508 yards (6.43) with five TDs ... placed third on the team in rushing yards and TDs ... added seven receptions for 81 yards (11.57) ... rushed 4+ times in nine contests and 10+ times in three games ... posted a season-best 15 carries for 82 yards with two TDs against Boston College ... broke free for a year-best 59-yard TD scamper against Virginia ... carded 30+ rushing yards on eight occasions ... recorded a season-best two receptions against Miami and a year-long 32-yard reception versus UCF in the Military Bowl ... joined Riley Leonard (699), Jordan Waters (566), and Jaylen Coleman (480) to form the first quartet in Duke history to post 400+ rushing yards in a single-season ... coupled with Leonard (13), Waters (8), and Coleman (4) to form the first foursome in Blue Devil history to compile 4+ rushing TDs in a single-season ... finished sixth all-time on Duke's single-season chart for highest average per rushing attempt ... the field for 204 snaps.

2021: Played in 11 games, missing action against Miami ... totaled five rushes for 12 yards (2.40) ... recorded a season-high four carries for nine yards at Virginia ... on the field for 174 snaps, primarily on special teams.

PRIOR TO DUKE: Lettered four years at Suwannee under coach Kyler Hall ... three-star prospect by ESPN.com and 247Sports.com ... charted as the No. 80 athlete in the nation by 247Sports.com ... rushed 351 times for 2,591 yards and 49 TDs in prep career ... added 38 receptions for 611 yards with eight TDs ... during senior season, accumulated 1,269 passing yards with 16 TDs ... guided Suwanee to an 8-3 mark and a second-round berth in the Class 5A playoffs in 2021 ... named Lake City Reporter's Offensive Player of the Year ... also competed in weight lifting, was a state qualifier in the 183 weight class, and helped the team to back-to-back district and regional titles.

PERSONAL: Born July 19, 2003 ... majoring in sociology while minoring in African & African American studies ... son of Anthony Lee and Janet Moore ... cousin, John Perry, lettered in football (2010-13) at Tusculum University.

STATISTICS

2021								
Opponent	Rush	Yds	Lg	TD	Rec	Yds	Lg	TD
Charlotte	0	0	0	0	0	0	0	0
North Carolina A&T	0	0	0	0	0	0	0	0
Northwestern	0	0	0	0	0	0	0	0
Kansas	0	0	0	0	0	0	0	0
North Carolina	0	0	0	0	0	0	0	0
Georgia Tech	0	0	0	0	0	0	0	0
Virginia	4	9	5	0	0	0	0	0
Wake Forest	0	0	0	0	0	0	0	0
Pittsburgh	0	0	0	0	0	0	0	0
Virginia Tech	1	3	3	0	0	0	0	0
Louisville	0	0	0	0	0	0	0	0
Miami		– DNP –						

2022

Opponent	Rush	Yds	Lg	TD	Rec	Yds	Lg	TD
Temple	7	25	12	0	0	0	0	0
Northwestern	4	9	3	0	0	0	0	0
North Carolina A&T	4	55	42	0	0	0	0	0
Kansas		- DNP -						
Virginia	3	67	59	1	0	0	0	0
Georgia Tech	12	59	21	0	1	7	7	0
North Carolina	7	36	13	1	0	0	0	0
Miami	6	63	31	0	2	15	10	0
Boston College	15	82	24	2	1	23	23	0
Virginia Tech	3	7	5	0	1	3	3	0
Pittsburgh		- DNP -						
Wake Forest	6	62	24	0	1	1	1	0
LICE	12	43	14	1	1	32	32	0

Year	G/GS	Rush	Yards	Avg.	TD	Lg
2021	11/0	5	12	2.40	0	5
2022	11/0	79	508	6.43	5	59
Total	22/0	84	520	6.19	5	59
Year	G/GS	Rec	Yards	Avg.	TD	Lg
2021	11/0	0	0	-	0	0
2022	11/0	7	81	11.57	0	32
Total	22/0	7	81	11.57	0	32



8Jordan Moore

WR • 6-0, 195 • JR.

SYKESVILLE, MD.

LOYOLA BLAKEFIELD HIGH SCHOOL

2023: Returning starting wide receiver ... preseason All-ACC selection by *Phil Steele's College Football Preview* (2nd team) ... in 23 career games (11 starts), has registered 60 receptions for 656 yards (10.93) with five TDs and rushed 48 times for 254 yards (5.29) with three TDs ... has completed 9-of-19 (.474) pass attempts for 95 yards with one TD ... compiled 3+ receptions in eight contests and 50+ receiving yards in four contests, including a career-best effort of 14 receptions for 199 yards and one score against Pittsburgh in 2022 ... has had 10 receptions cover 20+ yards with two TDs ... totaled 30 points from five TDs ... registered a career-long 52-yard reception from QB Riley Leonard against Temple in 2022 ... secured a career-long 49-yard TD reception from QB Leonard against Pittsburgh in 2022 ... recorded career-highs of 17 rushing attempts and 113 rushing yards versus Virginia Tech in 2021 ... accumulated a career-long 40-yard jaunt against the Hokies ... tallied a career-long 36-yard pass completion to TE Cole Finney against Northwestern in 2021 ... has played 768 career snaps ... transitioned from QB to WR in August 2022.

2022: Academic All-ACC and CSC Academic All-District honoree ... recipient of the team's Micah Harris Trinity Teammate Award, which is presented annually to the member of the program who displays the highest teammate qualities such as inspiration, unselfishness and commitment to the team ... saw action in all 13 games, making 11 starts ... hauled in 60 receptions for 656 yards (10.93) and a team-leading five TDs ... finished second on the team in both receptions and receiving yards ... added four rushes for 33 yards (8.25) ... compiled 3+ receptions in eight contests and 50+ receiving yards in four contests, including a season-best effort of 14 receptions for 199 yards and one score against Pittsburgh ... receptions and receiving yards against the Panthers were the second- and third-most in the ACC for a single game, respectively ... receptions and receiving yardage versus Pittsburgh were also tied for third and ninth, respectively, all-time on Duke's single-game chart ... had 10 receptions cover 20+ vards with two TDs ... scored receiving TDs against Temple. Northwestern, North Carolina A&T, Pittsburgh and Wake Forest ... registered a season-long 52-yard reception from QB Riley Leonard against Temple ... totaled 30 points from five TDs ... finished tied for third in program history with most games with 2+ pass receptions in a single-season (13) ... selected the ACC Co-Wide Receiver of the Week after recording 14 passes for 199 yards (14.21) and one TD against Pittsburgh with four receptions spanning 20+ yards ... teamed up with WR Jalon Calhoun to make Duke one of two ACC schools with two players with 650+ receiving yards (North Carolina) ... the pair became the 14th duo in Duke history to achieve 600+ receiving yards in the same season ... on the field for 683 snaps ... transitioned from quarterback to wide receiver during fall camp.

2021: Saw action in 10 games, missing the Pittsburgh and Miami contests ... was 9-of-19 (.474) passing for 95 yards with one TD ... added 44 rushes for 221 yards (5.02) and three TDs ... recorded season-highs of six pass completions, 12 pass attempts, 63 passing yards, 17 rushing attempts and 113 rushing yards versus Virginia Tech ... tallied a season-long 36-yard pass completion to TE Cole Finney against Northwestern ... accumulated a season-long 40-yard jaunt against the Hokies ... scored rushing TDs against North Carolina A&T, Northwestern and Virginia Tech ... finished tied for ninth on freshmen chart for most rushing TDs in a season (3) and 14th for most rushing yards in a game (Virginia Tech, 113) ... on the field for 85 snaps ... enrolled at Duke in January, 2021.

PRIOR TO DUKE: Lettered four years at Loyola Blakefield under coach Anthony Zehyoue ... three-star prospect by ESPN.com, Rivals.com and 247Sports.com ... charted as the No. 26 and No. 27 dual threat quarterback in the nation by ESPN.com and Rivals.com, respectively ... listed as the No. 24, No. 26, and No. 27 best prospect in the state of Maryland by 247Sports.com, ESPN.com, and Rivals.com, respectively ... in three-plus seasons (senior year cut short due to COVID-19 pandemic), recorded 3,410 passing yards and 36 passing TDs while rushing for 1,120 yards and 11 scores ... two-time all-metro team selection ... also lettered in basketball and track & field ... following senior year, named the recipient of the 30th annual Franklin D. Watkins Memorial Award, an honor presented to the nation's top African-American high school scholar-athlete, joining former Duke lettermen Zavier Carmichael, Rakavius Chambers, Matt Daniels, Mataeo Durant, Brandon Hill, Vince Oghobase, and Deion Williams, along with current team members Jaylen Coleman, Michael Reese, and Wesley Williams as finalists for the award.

PERSONAL: Born April 18, 2002 ... majoring in psychology while pursuing a certificate in markets and management ... son of Percy and Janice Moore ... father played soccer at

Goucher College (1991-92-93-94), where he holds the all-time career goals (54) and points (133) records, single-game points record (8 vs. Arcadia and Gallaudet in 1991), single-game goals record (4 vs. Arcadia in 1991), and goals in a season (16 in 1991 & 1992) mark.

STATISTICS									
2021									
Opponent	C-A	Pct.	Yds	TD-INT	Lg	Rush	Yds	Lg	TD
Charlotte	0-0	-	0	0-0	-	1	38	38	0
North Carolina A&T	1-4	.250	-4	0-0	-4	3	18	11	1
Northwestern	1-1	1.000	36	0-0	36	11	37	9	1
Kansas	0-0	-	0	0-0	-	2	6	6	0
North Carolina	0-0	-	0	0-0	-	4	-3	5	0
Georgia Tech	0-0	-	0	0-0	-	1	-1	-1	0
Virginia	0-0	-	0	0-0	-	1	3	3	0
Wake Forest	0-0	-	0	0-0	-	3	6	3	0
Pittsburgh		- DNP -							
Virginia Tech	6-12	.500	63	1-0	28	17	113	40	1
Louisville	1-2	.500	0	0-0	0	1	4	4	0
Miami		- DNP -							

Opponent	Rec	Yds	Lg	TD	Rush	Yds	Lg	TD
Temple ¹	6	77	52	1	0	0	0	0
Northwestern ²	2	14	8	1	2	23	12	0
North Carolina A&T ³	5	37	14	1	0	0	0	0
Kansas	7	68	29	0	2	10	7	0
Virginia	2	19	11	0	0	0	0	0
Georgia Tech ⁴	3	22	10	0	0	0	0	0
North Carolina⁵	2	43	28	0	0	0	0	0
Miami ⁶	2	15	11	0	0	0	0	0
Boston College ⁷	3	36	27	0	0	0	0	0
Virginia Tech®	3	37	18	0	0	0	0	0
Pittsburgh ⁹	14	199	49	1	0	0	0	0
Wake Forest ¹⁰	8	76	30	1	0	0	0	0
UCF ¹¹	3	13	8	0	0	0	0	0
Year	G/GS		Rec	Yards	Avg.		TD	Lg
2021	10/0		0	0	0.0		0	0
2022	13/11		60	656	10.93		5	52
Total	23/11		60	656	10.93		5	52

Year	G/GS	Rush		Yards	Avg	J.	TD	Lg
2021	10/0	44		221	5.0	2	3	40
2022	13/11	4		33 8.25		5	0	12
Total	23/11	48		254	5.2	9	3	40
Year	G/GS	Comp	Att	Pct.	Yards	TD	INT	Lg
2021	10/0	9	19	.474	95	1	0	36
2022	13/11	0	0	-	0	0	0	0
Total	23/11	9	19	.474	95	1	0	36



23 Terry Moore

S • 6-1, 196 • SO.
WASHINGTON, N.C.
WASHINGTON HIGH SCHOOL

2023: Transitioned from running back to safety during spring practice ... in eight career games, has rushed 29 times for 128 yards (4.41) and recorded four receptions for 26 yards (6.50) ... registered 2+ rushes in five games, including a season-high 10 carries at Miami in 2022 ... carded a career-high 42 rushing yards against North Carolina in 2022, including a career-long 17-yard scamper ... posted a career-high 2+ receptions for 15 yards against North Carolina in 2022 ... has played 205 career snaps.

2022: Academic All-ACC honoree ... played in eight games, missing action against Temple, Northwestern, North Carolina A&T, Virginia Tech and Pittsburgh ... totaled 29 rushes for 128 yards (4.41) and four receptions for 26 yards (6.50) ... added three kick returns for 57 yards (19.00) ... recorded 2+ rushes in five games, including a season-high 10 carries at Miami ... carded a season-high 42 rushing yards against North Carolina, including a season-long 17-yard scamper ... posted a year-high 2+ receptions for 15 yards against North Carolina ... tallied a season-high two kick returns for 35 yards against Wake Forest ... finished with one kick return for 22 yards versus UCF in the Military Bowl to rank seventh all-time on Duke's bowl game charts ... on the field for 205 snaps ... enrolled at Duke in January, 2022.

PRIOR TO DUKE: Lettered two seasons at Washington HS under coach Perry Owens ... rated a three-star prospect by ESPN.com, 247Sports.com and Rivals.com ... ranked as the No. 26 prospect from the state of North Carolina according to Rivals.com ... rushed for 4,935 yards and helped Washington to a 26-9 mark, including three state playoff appearances ... named back-to-back offensive player of the year, NCPreps.com First Team All-State and HighSchoolOT.com First Team All-State.

PERSONAL: Born January 22, 2004 ... son of Terry and Latisha Moore.



36 Nick Morris Jr.

LB • 6-3, 231 • R-SO.
FAIRFIELD, CONN.
WESTLAKE HIGH SCHOOL [TEXAS]

2023: Returning linebacker ... in six career games has tallied 13 tackles and 0.5 TFL ... posted 2+ tackles in three games, including a career-high seven tackles against North Carolina A&T in 2022 ... has played 121 career snaps.

2022: Saw action in the first six games, missing the North Carolina, Miami, Boston College, Virginia Tech, Pittsburgh, Wake Forest and UCF contests ... recorded 13 tackles and 0.5 TFL ... posted 2+ tackles in three games, including a season-high seven tackles against North Carolina A&T ... on the field for 121 snaps.

2021: Did not see game action ... enrolled at Duke in January, 2021.

PRIOR TO DUKE: Lettered two seasons (2018-19) at Fairfield College Prep (Conn.) and one season (2020) at Westlake under coach Todd Dodge ... three-star prospect by ESPN.com and 247Sports.com ... charted as the No. 37 inside linebacker in the nation by ESPN.com ... compiled 220 tackles in prep career, including 23.0 sacks, three INTs, and four fumble recoveries ... named all-state and all-conference following junior season ... tabbed the Austin American-Statesman Central Texas Defensive Player of the Year ... also lettered in baseball.

PERSONAL: Born December 21, 2002 ... majoring in economics while minoring in computer science ... son of Nick and Katherine Morris ... father lettered in football at the University of Pennsylvania (1993-94-995) and helped the Quakers to a 24-game winning streak, two Ivy League championships and consecutive undefeated seasons in 1993 and 1994.



93
Anthony Nelson

DE • 6-2, 258 • GR.
TAMPA, FLA.
JESUIT HIGH SCHOOL (HARVARD)

2023: Returning defensive end ... in 34 career games (3 starts), compiled 81 tackles, 13.0 TFL, 8.0 sacks, two PBUs, six QB pressure, two caused fumbles, one forced fumble and one blocked field goal ... recorded 2+ tackles in 23 games, including a career-high seven tackles against Princeton in 2021 ... credited with a career-best 2.0 TFL against Howard in 2019 ... posted one forced fumble against Howard (2019) and Kansas (2022) ... secured lone fumble recovery versus Northwestern in 2022 ... has played 341 career snaps at Duke.

2022: Academic All-ACC and National Football Foundation Hampshire Honor Society honoree ... saw action in 10 games, making one start against Wake Forest ... missed the Georgia Tech, North Carolina, and Miami contests due to injury ... compiled 15 tackles, 2.0 TFL, one PBU, two OB pressures, one fumble recovery and one forced fumble ... registered 2+ tackles in six games, including a season-high four against Virginia ... posted a season-high two OB pressures versus Wake Forest ... tallied one forced fumble against Kansas, while lone fumble recovery came against Northwestern ... on the field for 341 snaps.

PRIOR TO DUKE: Four-year member of the football program at Harvard University in 2018-19-20-21 (2020 season was canceled due to COVID-19) ... 2021 NFF Hampshire Honor Society member ... in 24 career games, compiled 56 tackles, 11.0 TFL, 8.0 sacks, one PBU, six QB pressures and one blocked field goal ... registered a career-high seven tackles against Princeton in 2019 ... garnered blocked field goal against Princeton in 2021 ... carded one caused fumble versus Howard in 2019 ... lettered three years and started two at Jesuit under coach Matt Thompson ... collected defensive MVP and defensive line MVP team honors ... all-city, all-county and all-state selection.

PERSONAL: Born January 7, 2000 ... graduated from Harvard in May 2022, with a degree in government and psychology ... graduated from Duke in May 2023, with a master's in management studies from Duke's Fuqua School of Business ... enrolled in Duke's continuing studies program ... son of Tony and Joli Nelson.

STATISTICS										
2018										
Opponent	Solo	Ast	Total	TFL	QBS	INT	PBU	CF	FR	QBH
San Diego	0	0	0	0.0-0	0.0-0	0	0	0	0	0
Brown		- DNP -	-							
Rhode Island		- DNP -	-							
Cornell		– DNP -	-							
Holy Cross	0	0	0	0.0-0	0.0-0	0	0	0	0	0
Princeton		- DNP -	-							
Dartmouth		- DNP -	-							
Columbia	2	0	2	0.0-0	0.0-0	0	0	0	0	0
Pennsylvania	0	1	1	0.0-0	0.0-0	0	0	0	0	0
Yale		- DNP -	-							

2019										
Opponent	Solo	Ast	Total	TFL	QBS	INT	PBU	CF	FR	QBH
San Diego ¹	0	2	2	1.0-4	0.5-2	0	0	0	0	0
Brown	1	2	3	0.5-3	0.5-3	0	0	0	0	0
Howard ²	2	1	3	2.0-9	1.0-7	0	0	1	0	0
Cornell	1	1	2	1.0-11	1.0-11	0	1	0	0	0
Holy Cross	2	0	2	1.0-8	1.0-8	0	0	0	0	1
Princeton	3	4	7	0.5-3	0.5-3	0	0	0	0	0
Dartmouth	0	1	1	0.5-1	0.0-0	0	0	0	0	0
Columbia	1	5	6	0.0-0	0.0-0	0	0	0	0	0
Pennsylvania	0	2	2	0.5-1	0.0-0	0	0	0	0	0
Yale	2	0	2	1.0-5	1.0-5	0	0	0	0	0

2021										
Opponent	Solo	Ast	Total	TFL	QBS	INT	PBU	CF	FR	QBH
Georgetown	0	3	3	0.0-0	0.0-0	0	0	0	0	0
Brown	0	1	1	0.0-0	0.0-0	0	0	0	0	1
Holy Cross	1	1	2	0.5-3	0.5-3	0	0	0	0	0
Cornell	0	1	1	0.5-2	0.0-0	0	0	0	0	1
Lafayette	1	1	2	0.5-0	0.5-0	0	0	0	0	0
Princeton	1	2	3	1.5-8	1.5-8	0	0	0	0	0
Dartmouth	1	3	4	0.0-0	0.0-0	0	0	0	0	1
Columbia	0	1	1	0.0-0	0.0-0	0	0	0	0	0
Pennsylvania	2	1	3	0.0-0	0.0-0	0	0	0	0	0
Yale	0	3	3	0.0-0	0.0-0	0	0	0	0	0

2022										
Opponent	Solo	Ast	Total	TFL	QBS	INT	PBU	CF	FR	QBH
Temple	1	1	2	1.0-5	0.0-0	0	0	0	0	0
Northwestern	0	0	0	0.0-0	0.0-0	0	1	0	1	0
North Carolina A&T	0	1	1	0.0-0	0.0-0	0	0	0	0	0
Kansas	2	0	2	0.0-0	0.0-0	0	0	1	0	0
Virginia	1	3	4	1.0-5	0.0-0	0	0	0	0	0
Georgia Tech		- DNP -								
North Carolina		- DNP -								
Miami		- DNP -								
Boston College	0	0	0	0.0-0	0.0-0	0	0	0	0	0
Virginia Tech	1	1	2	0.0-0	0.0-0	0	0	0	0	0
Pittsburgh	1	1	2	0.0-0	0.0-0	0	0	0	0	0
Wake Forest ¹	1	1	2	0.0-0	0.0-0	0	0	0	0	2
UCF	0	0	0	0.0-0	0.0-0	0	0	0	0	0

Year	G/GS	Solo	Ast	Total	TFL	QBS	INT	PBU	CF	FR	QBH
2018	4/0	2	1	3	0.0-0	0.0-0	0	0	0	0	0
2019	10/2	12	18	30	8.0-45	5.5-39	0	1	1	0	1
2020	– SE	ASON CA	NCELE	D DUE T	O COVID19	-					
2021	10/0	6	17	23	3.0-13	2.5-11	0	0	0	0	3
2022	10/1	7	8	15	2.0-10	0.0-0	0	1	1	1	2
Total	34/3	27	44	71	13.0-68	8.0-50	0	2	2	1	6

NOTE: Played the 2018, 2019, 2020, and 2021 seasons at Harvard **NOTE:** Blocked one punt against Princeton (10/23/2021)



Max Norton OL • 6-4, 299 • GR. WASHINGTON, D.C.

MARET HIGH SCHOOL (GEORGETOWN)

2023: Graduate transfer from Georgetown University ... saw action in 11 career games (11 starts) with the Hoyas ... two-time Patriot League Academic Honor Roll (2021 & 2022).

PRIOR TO DUKE: Three-year member of the football program at Georgetown in 2020-21-22 (2020 season was canceled due to COVID-19) ... saw action in 11 career games (11 starts) with the Hoyas ... two-time Patriot League Academic Honor Roll (2021 & 2022) ... lettered four years at Maret School and played for coach Mike Engelberg ... selected team captain as a senior ... named two-time first team all-conference and first team all-state as both a junior and senior ... earned Washington Post All-Met honorable mention honors in 2019 ... helped lead Maret to a 31-13 ledger during tenure including a league championship in 2016 and state championships in 2016 and 2019 ... also lettered three seasons in track & field, specializing in the shout put ... earned a top three finish in the state as both as sophomore and junior.

PERSONAL: Born April 1, 2002 ... graduated from Georgetown in May 2023, with a degree in business administration ... currently pursuing a master's in management studies from Duke's Fuqua School of Business ... son of Robert and Elizabeth Norton ... father was a member of the football team at Princeton University ... sister, Lucy, lettered two seasons in women's lacrosse at Princeton (2019-20) ... mother lettered in rowing at Colgate University and Wesleyan University.



94 R.J. Oben

DE • 6-4, 260 • R-SR.
MONTCLAIR, N.J.
ST. PETERS HIGH SCHOOL

2023: Returning starter at defensive end ... preseason All-ACC selection by *Pro Football Focus* (3rd team) ... in 38 career games (23 starts), has registered 50 tackles, 14.0 TFL, 9.5 sacks, one INT, five caused fumbles, and 18 QB pressures ... has recorded 2+ tackles in 14 contests, including a career-best five against Charlotte and Pittsburgh in 2021 ... garnered 1.0+ TFL in 10 games, with a career-high 2.5 TFL against Charlotte in 2021 ... registered an INT versus Virginia Tech in 2021 ... posted a career-best three QB pressures against North Carolina (2021) and Boston College (2022) ... carded a caused fumble on five occasions against Charlotte (2021), Virginia (2021), Pittsburgh (2021), North Carolina (2022) and Mi-ami (2022) ... has played 1,149 snaps ... enters 2023 one caused fumble shy of breaking into the program's career top-six chart and just 2.0 sacks shy of becoming the 17th Duke player with 11.5 career sacks.

2022: Saw action in all 13 games, making 12 starts ... recorded 20 tackles, 6.5 TFL, 4.5 sacks, 10 QB pressures and two forced fumbles ... led the team in QB pressures, while finishing tied for second in forced fumbles, third in sacks and fourth in TFL ... earned 2+ tackles in seven contests, including a season-best three against Northwestern and Virginia Tech ... posted a season-high 1.5 TFL and 1.5 sacks versus Miami ... tallies caused fumbles in back-to-back contests against North Carolina and Miami ... registered a season-high three QB pressures against Boston College ... earned 1.0 sacks and one QB pressure against UCF in the Military Bowl to rank tied for third and tied for fourth, respectively, on Duke's bowl game charts ... on the field for 485 snaps.

2021: Saw action in all 12 games, making 10 starts ... recorded 25 tackles, 7.0 TFL, 5.0 sacks, one INT, eight QB hurries and three caused fumbles ... earned 2+ tackles in six contests, including a season-best five versus Charlotte and Pittsburgh ... posted 1.0 TFL in five games, including a season-high 2.5 against Charlotte ... lone INT came against Virginia Tech ... finished second on the team in forced fumbles, earning one versus Charlotte, Virginia and Pittsburgh ... registered a season-high three QB pressures against North Carolina ... on the field for 568 snaps.

2020: Played in nine games, missing action against Syracuse and N.C. State ... totaled four tackles and 0.5 TFL ... recorded a season-high two tackles against Georgia Tech ... carded 0.5 TFL versus Virginia ... on the field for 72 snaps.

2019: Played in four games against Alabama, North Carolina A&T, Georgia Tech and Virginia before suffering a season-ending injury ... had surgery on October 21, 2019 to repair a left shoulder injury ... recorded lone tackle against North Carolina A&T ... on the field for 24 snaps.

PRIOR TO DUKE: Lettered three years at St. Peters HS under coach Rich Hansen ... consensus three-star prospect by ESPN.com, 247Sports.com and Rivals.com ... rated as the No. 51 weakside defensive end nationally by Rivals.com and listed at No. 57 by 247Sports.com ... the No. 124 defensive end nationally as ranked by ESPN.com ... Third Team NJ.com All-State selection following final campaign ... USA Today American Family Insurance All-USA New Jersey pick as a senior ... named to the Hudson Reporter All-Area High School Football Team as a senior ... two-time all-conference selection ... chosen to participate in the Pro Football Hall of Fame World Bowl ... during final campaign, recorded 28 tackles and 5.0 sacks ... also competed in track and field and was a three-time all-county pick in the discus.

PERSONAL: Born June 17, 2001 ... majoring in economics while minoring in African & African American studies ... son of Roman Oben and Linda Claude-Oben ... father currently serves as the NFL Vice President of Football Development after joining the league as the Director of Health & Safety in January 2015, was a four-year letterwinner (1992-93-94-95) on the football team at the University of Louisville and added three letters as a member of the track & field program before becoming a third round pick by the New York Giants in the 1996 NFL Draft, spending 12 years as an offensive tackle with the Giants (1996-99), Cleveland Browns (2000-01), Tampa Bay Buccaneers (2002-03) and San Diego Chargers (2004-07), starting on the Buccaneers' Super Bowl XXXVII championship team, and in 130 of 143 games during pro career, and earning induction into the University of Louisville Football Ring of Honor and Athletic Hall of Fame ... mother played volleyball at New York University ... in August, 2022 completed the Bloomberg Terminal Certification with a focus on global economics and all investment assets.

2019										
Opponent	Solo	Ast	Total	TFL	QBS	INT	PBU	CF	FR	QBH
Alabama	0	0	0	0.0-0	0.0-0	0	0	0	0	0
North Carolina A&T	0	1	1	0.0-0	0.0-0	0	0	0	0	0
Middle Tennessee		- DNP -	-							
Virginia Tech		- DNP -	-							
Pittsburgh		- DNP -	-							
Georgia Tech	0	0	0	0.0-0	0.0-0	0	0	0	0	0
Virginia	0	0	0	0.0-0	0.0-0	0	0	0	0	0
North Carolina		- DNP -	-							
Notre Dame		- DNP -	-							
Syracuse		- DNP -	-							
Wake Forest		- DNP -	-							
Miami		- DNP -	-							

2020										
Opponent	Solo	Ast	Total	TFL	QBS	INT	PBU	CF	FR	QBH
Notre Dame	0	0	0	0.0-0	0.0-0	0	0	0	0	0
Boston College	0	1	1	0.0-0	0.0-0	0	0	0	0	0
Virginia	0	1	1	0.5-4	0.0-0	0	0	0	0	0
Virginia Tech	0	0	0	0.0-0	0.0-0	0	0	0	0	0
Syracuse	-	- DNP -	-							
NC State	-	- DNP -	-							
Charlotte	0	0	0	0.0-0	0.0-0	0	0	0	0	0
North Carolina	0	0	0	0.0-0	0.0-0	0	0	0	0	0
Georgia Tech	1	1	2	0.0-0	0.0-0	0	0	0	0	0
Miami	0	0	0	0.0-0	0.0-0	0	0	0	0	0
Florida State	0	0	0	0.0-0	0.0-0	0	0	0	0	0

2021										
Opponent	Solo	Ast	Total	TFL	QBS	INT	PBU	CF	FR	QBH
Charlotte	3	2	5	2.5-7	1.0-4	0	0	1	0	2
North Carolina A&T1	0	1	1	0.0-0	0.0-0	0	0	0	0	0
Northwestern ²	1	2	3	0.0-0	0.0-0	0	0	0	0	0
Kansas ³	1	0	1	0.0-0	0.0-0	0	0	0	0	2
North Carolina⁴	0	0	0	0.0-0	0.0-0	0	0	0	0	3
Georgia Tech ⁵	2	1	3	0.0-0	0.0-0	0	0	0	0	0
Virginia ⁶	1	0	1	1.0-4	1.0-4	0	0	1	0	0
Wake Forest	1	0	1	1.0-6	1.0-6	0	0	0	0	0
Pittsburgh ⁷	3	2	5	1.0-2	1.0-2	0	0	1	0	0
Virginia Tech ⁸	1	1	2	0.5-1	0.0-0	1	0	0	0	0
Louisville ⁹	1	0	1	1.0-6	1.0-6	0	0	0	0	0
Miami ¹⁰	0	2	2	0.0-0	0.0-0	0	0	0	0	1
2022										

2022										
Opponent	Solo	Ast	Total	TFL	QBS	INT	PBU	CF	FR	QBH
Temple ¹¹	0	0	0	0.0-0	0.0-0	0	0	0	0	1
Northwestern ¹²	3	0	3	1.0-2	0.0-0	0	0	0	0	2
North Carolina A&T13	0	2	2	0.5-1	0.0-0	0	0	0	0	0
Kansas ¹⁴	0	0	0	0.0-0	0.0-0	0	0	0	0	1
Virginia ¹⁵	0	1	1	0.0-0	0.0-0	0	0	0	0	0
Georgia Tech ¹⁶	1	0	1	1.0-6	1.0-6	0	0	0	0	0
North Carolina ¹⁷	1	1	2	1.0-2	1.0-2	0	0	1	0	0
Miami ¹⁸	1	1	2	1.5-12	1.5-12	0	0	1	0	0
Boston College ¹⁹	1	1	2	0.5-0	0.0-0	0	0	0	0	3
Virginia Tech ²⁰	2	1	3	0.0-0	0.0-0	0	0	0	0	0
Pittsburgh ²¹	1	1	2	0.0-0	0.0-0	0	0	0	0	1
Wake Forest ²²	0	1	1	0.0-0	0.0-0	0	0	0	0	1
UCF ²³	1	0	1	1.0-3	1.0-3	0	0	0	0	1

Year	G/GS	Solo	Ast	Total	TFL	QBS	INT	PBU	CF	FR	QBH
2019	4/0	0	1	1	0.0-0	0.0-0	0	0	0	0	0
2020	9/0	1	3	4	0.5-4	0.0-0	0	0	0	0	0
2021	12/10	14	11	25	7.0-29	5.0-22	1	0	3	0	8
2022	13/13	11	9	20	6.5-26	4.5-23	0	0	2	0	10
Total	38/23	26	24	50	14.0-59	9.5-45	1	0	5	0	18



50 Kevin O'Connor

DE • 6-4, 234 • FR. EASTON, MD. EASTON HIGH SCHOOL

2023: Incoming defensive end.

PRIOR TO DUKE: Lettered three years at Easton under head coach Matt Griffith ... rated a three-star prospect by ESPN.com, 247Sports.com and Rivals.com ... listed as the No. 39 outside linebacker in the country by ESPN.com ... charted as the No. 10 and No. 11 prospect from the state of Maryland according to ESPN.com and 247Sports.com, respectively ... recorded 156 tackles, 35 TFLs, and 18 sacks ... added 4,200 passing yards during final two seasons ... helped Easton to a 15-9 ledger and consecutive playoff appearances ... three-time first team all-conference and honorable mention all-state choice ... also lettered two seasons in basketball and lacrosse ... earned first team all-conference accolades in basketball and second team all-conference honors in lacrosse.

PERSONAL: Born June 18, 2005 ... son of Jim and Ann O'Connor ... brother, Ryan, is a current member of the football program at the University of Delaware ... uncle, Tom Catena, lettered four seasons in football at Brown University (1983-84-85) before graduating from Duke's Medical School in 1992.



6 Eli Pancol

WR • 6-3, 205 • GR.
PENDLETON, IND.
PENDLETON HEIGHTS HIGH SCHOOL

2023: Returning starter at wide receiver ... in 44 career games (11 starts), has compiled 70 receptions for 912 yards (13.02) with five TDs and rushed seven times for 40 yards (5.71) with two scores ... has 22 career games with 2+ receptions, including a career-high five against Miami in 2020 ... garnered a career-best 106 receiving yards against Northwestern in 2022, including a career-long 81-yard reception ... the 81-yard reception marks the fourth longest play in program history ... has finished with 20+ receiving yards in 21 contests ... has 13 plays (12 receiving and one rushing) covering 20+ yards, including five for a TD ... has played 1,515 career snaps.

2022: Academic All-ACC selection ... saw action in nine games, making eight starts ... started the opening eight games before suffering a lower body injury ... missed the Boston College, Virginia Tech, Pittsburgh, and Wake Forest games ... registered 23 receptions for 347 yards (15.09) ... finished fourth on the team in both receptions and receiving yards ... carded 2+ receptions in eight contests and earned a season-high four catches against Temple ... registered a season- and team-long 81-yard reception from QB Riley Leonard against Northwestern ... garnered 30+ receiving yards on five occasions, including a season-high 106 yards against Northwestern ... posted five plays (all receiving) covering 20+ yards ... on the field for 403 snaps.

2021: Played in all 12 games, making six starts against Charlotte, Wake Forest, Pittsburgh, Virginia Tech, Louisville and Miami ... recorded 17 receptions for 233 yards (13.71) with one TD, to rank fourth on the team in both receptions and receiving yards ... registered 2+ receptions in six games, including a season-high three against Northwestern and Pittsburgh ... compiled a year-best 42 receiving yards versus Pittsburgh and a season-long 28-yard TD catch against Virginia Tech ... closed year with six consecutive multi-reception games ... on the field for 469 snaps.

2020: Played in all 11 games \dots recorded 24 receptions for 241 yards (10.04) with one TD \dots ranked fourth on the team in both receptions and receiving yards \dots tallied four rush at-

tempts for 20 yards (5.00) and one score ... posted 2+ receptions in seven games, including a season-high five against No. 9 Miami ... compiled a season-best 78 yards at Notre Dame, including a season-long 55-yard reception ... rushed twice for 27 yards, including a 22-yard TD versus North Carolina ... on the field for 352 snaps.

2019: Honorable Mention Freshman All-America selection by *Pro Football Focus* ... played in all 12 games ... caught six passes for 91 yards (15.17) and three TDs ... rushed three times for 20 yards (6.67) and one TD ... finished fifth on the team in scoring (24 points) ... had a season-high two receptions at Virginia ... logged receiving TDs against North Carolina A&T (39 yards), Middle Tennessee (11) and Virginia (23) ... lone rushing score covered three yards versus Georgia Tech ... on the field for 291 snaps ... enrolled at Duke in January, 2019.

PRIOR TO DUKE: Lettered two years at Pendleton Heights under coach Jed Richman ... consensus three-star prospect by ESPN.com, 247Sports.com and Rivals.com ... consensus top-100 wide receiver nationally with rankings of No. 75 by 247Sports.com, No. 91 by Rivals. com and No. 99 according to ESPN.com ... following senior year, named to the All-USA Central Indiana high school football Super Team, Indiana Football Coaches Association All-State team and Associated Press All-Indiana squad ... Herald-Bulletin Offense All-Area Player of the Year selection after senior season ... named to the all-area squads on offense and defense following junior campaign ... Associated Press Class 4A All-Indiana honorable mention selection as a wide receiver after junior campaign ... first team All-Hoosier Heritage Conference (HHC) selection at wide receiver as a junior and senior ... as a senior, caught 31 passes for 582 yards and a conference-leading 12 TDs as the Arabians went 8-3 ... during junior campaign, totaled 41 receptions for 834 yards and 17 TDs ... also lettered in basketball and track & field ... an All-HHC selection as a sophomore and was an honorable mention choice as a junior on the basketball team ... at the 2018 Indiana High School Athletic Association Boys State Track & Field Championships, placed third in the high jump with a personal-best leap of 6'8".

PERSONAL: Born July 7, 2000 ... graduated from Duke in May 2023, with a visual and media studies degree ... currently pursing a master's in management studies from Duke's Fuqua School of Business ... son of Alison Pancol and Kevin Cherry, and the late John Hester.

STATISTICS

Rec	Yds	Lg	TD		Rush	Yds	Lg	TD
0	0	0	0		0	0	0	0
1	39	39	1		0	0	0	0
1	11	11	1		0	0	0	0
0	0	0	0		0	0	0	0
0	0	0	0		0	0	0	0
0	0	0	0		2	12	9	1
2	33	23	1		1	8	8	0
0	0	0	0		0	0	0	0
1	4	4	0		0	0	0	0
1	4	4	0		0	0	0	0
0	0	0	0		0	0	0	0
0	0	0	0		0	0	0	0
	0 1 1 0 0 0 2 0 1 1	0 0 1 39 1 11 0 0 0 0 0 0 2 33 0 0 1 4 1 4 0 0	0 0 0 0 1 39 39 1 11 11 0 0 0 0 0 0 0 0 0 0 2 33 23 0 0 0 0 1 4 4 1 4 4 0 0 0	0 0 0 0 1 39 39 1 1 11 11 1 0 0 0 0 0 0 0 0 2 33 23 1 0 0 0 0 1 4 4 0 1 4 4 0 0 0 0 0	0 0 0 0 0 1 39 39 1 1 1 1 1 1 1 1 1 1 1 1 1 1 1 1	0 0 0 0 1 39 39 1 0 1 11 11 1 0 0 0 0 0 0 0 0 0 0 0 0 0 0 0 2 2 33 23 1 1 0 0 0 0 0 1 4 4 0 0 1 4 4 0 0 0 0 0 0 0	0 0 0 0 0 0 1 39 39 1 0 0 1 11 11 1 0 0 0 0 0 0 0 0 0 0 0 0 0 0 0 0 0 0 0 0 0 1 1 8 0 <td>0 0 0 0 0 0 1 39 39 1 0 0 0 1 11 11 1 0 0 0 0 0 0 0 0 0 0 0 0 0 0 0 0 0 0 0</td>	0 0 0 0 0 0 1 39 39 1 0 0 0 1 11 11 1 0 0 0 0 0 0 0 0 0 0 0 0 0 0 0 0 0 0 0

2020								
Opponent	Rec	Yds	Lg	TD	Rush	Yds	Lg	TD
Notre Dame	3	78	55	0	0	0	0	0
Boston College	1	8	8	0	0	0	0	0
Virginia	0	0	0	0	0	0	0	0
Virginia Tech	4	32	13	0	0	0	0	0
Syracuse	3	22	14	0	1	4	4	0
NC State	1	2	2	0	0	0	0	0
Charlotte	0	0	0	0	0	0	0	0
North Carolina	3	24	12	0	2	27	22	1
Georgia Tech	2	25	15	0	0	0	0	0
Miami	5	22	10	0	1	-11	0	0
Florida State	2	28	26	1	0	0	0	0

2021

Opponent	Rec	Yds	Lg	TD	Rush	Yds	Lg	TD
Charlotte ¹	0	0	0	0	0	0	0	0
North Carolina A&T	2	35	18	0	0	0	0	0
Northwestern	3	38	16	0	0	0	0	0
Kansas	1	13	13	0	0	0	0	0
North Carolina	0	0	0	0	0	0	0	0
Georgia Tech	0	0	0	0	0	0	0	0
Virginia	2	19	13	0	0	0	0	0
Wake Forest ²	1	23	23	0	0	0	0	0
Pittsburgh	3	42	27	0	0	0	0	0
Virginia Tech ³	1	28	28	1	0	0	0	0
Louisville ⁴	2	20	14	0	0	0	0	0
Miami ⁵	2	15	9	0	0	0	0	0

2022								
Opponent	Rec	Yds	Lg	TD	Rush	Yds	Lg	TD
Temple ⁶	4	49	19	0	0	0	0	0
Northwestern	2	106	81	0	0	0	0	0
North Carolina A&T7	1	7	7	0	0	0	0	0
Kansas ⁸	3	62	49	0	0	0	0	0
Virginia ⁹	2	-6	0	0	0	0	0	0
Georgia Tech ¹⁰	3	27	10	0	0	0	0	0
North Carolina ¹¹	3	51	28	0	0	0	0	0
Miami ¹²	3	39	21	0	0	0	0	0
Boston College		- DNP -	-					
Virginia Tech		- DNP -	-					
Pittsburgh		- DNP -	-					
Wake Forest		- DNP ·	-					
UCF	2	12	7	0	0	0	0	0
Year	G/GS	Re	ec	Yards	Avg.	TD		Lg
2019	12/0	6	5	91	15.17	3		39
2020	11/0	2	4	241	10.04	1		55

2019	12/0	0	91	13.17	<u> </u>	39
2020	11/0	24	241	10.04	1	55
2021	12/5	17	233	13.71	1	28
2022	9/7	23	347	15.08	0	81
Total	44/11	70	912	13.02	5	81
Year	G/GS	Rush	Yards	Avg.	TD	Lg
2019	12/0	3	20	6.67	1	9
2020	11/0	4	20	5.00	1	22
2021	12/5	0	0	-	0	0
2022	9/7	0	0	-	0	0
	7/ 1					
Total	44/11	7	40	5.71	2	22



53 Brian Parker II

OL • 6-5, 300 • R-FR.
CINCINNATI, OHIO
ST. XAVIER HIGH SCHOOL

2023: Returning offensive lineman ... in two career games, has played eight career snaps.

2022: Played in two games against Temple and North Carolina A&T ... on the field for eight snaps.

PRIOR TO DUKE: Lettered three years at St. Xavier under coach Steve Specht ... three-star prospect by *ESPN.com*, *Rivals.com* and *247Sports.com* ... charted as the No. 5 offensive center in the nation and the No. 26 prospect in the state of Ohio by *Rivals.com* ... helped St. Xavier compile a 29-8 overall record, including a state title during junior season ... named team captain as a senior and garnered back-to-back Greater Catholic League Offensive Lineman of the Year accolades ... tabbed a two-time first team GCL and all-district recipient, while earning first team all-state nods as a junior ... also lettered two seasons in lacrosse, helping the team to a 2021 regional championship.

PERSONAL: Born January 6, 2004 ... son of Brian and Elizabeth Parker Sr. ... paternal grandfather, Barry Parker, played basketball at Bucknell University (1952-53-54), leading the Bison in scoring during the 1952-53 and 1953-54 seasons with 265 and 311 points, respectively, and is listed twice under its all-time 30-plus point games (32, at Franklin & Marshall on March 3, 1954 and 30, at Colgate on March 7, 1953).

2021



9 <u>Kenzy Paul</u>

S • 6-0, 200 • R-FR.

LA PRAIRIE, QUEBEC, CANADA

McCALLIE HIGH SCHOOL ITENN.1

2023: Returning safety.

2022: Played in one game against North Carolina A&T ... on the field for nine snaps.

PRIOR TO DUKE: Lettered two seasons at College Charles-Lemoyne (CCL) in Canada and two seasons at McCallie in Chattanooga, Tenn. ... rated a three-star prospect by ESPN. com, 247Sports.com and Rivals.com ... charted as the No. 47 athlete in the nation and the No. 17 prospect from the state of Tennessee according to ESPN.com ... recorded 51 tackles, five INTs, two sacks, one forced fumble, and 20 passes defended for McCallie ... added 845 receiving yards with 17 TDs ... helped McCallie to a 29-6 record, including back-to-back state championships during junior and senior year ... selected an All-State performer by the Tennessee Football Coaches Association and the Tennessee Sports Writers Association in 2021 ... voted Co-Defensive Player of the Year for the TSSAA DII-AAA East/Middle Region and was a Chattanooga Times Free Press 'Best of Preps' All-Area honoree ... also lettered in basketball and track & field.

PERSONAL: Born September 16, 2003 ... son of Paul Mackenzi and Iser Ne.



16 Aeneas Peebles DT • 6-1, 286 • SR.

RALEIGH, N.C.
KNIGHTDALE HIGH SCHOOL

2023: Returning defensive tackle ... in 35 career games (2 starts), has compiled 44 tackles, 5.0 TFL, 3.5 sacks, one PBU, one caused fumble and eight QB pressures ... garnered 2+ tackles in 14 games, including a career-best six against North Carolina A&T in 2021 ... posted a career-high 1.0 TFL on four occasions against North Carolina A&T (2021 & 2022), Northwestern (2021), and North Carolina (2021) ... earned a career-best three QB pressures against Temple in 2022 ... lone caused fumble came against the Aggies ... has played 841 career snaps.

2022: Saw action in all 13 games ... registered 15 tackles, 2.0 TFL, 1.5 sacks, one PBU, six QB pressures and one forced fumble ... compiled 2+ tackles in five contests, including a season-high four against Virginia Tech ... recorded a season-best 1.0 TFL and 1.0 sacks versus North Carolina A&T ... posted a season-high three QB pressures against Temple ... carded lone caused fumble against North Carolina A&T ... had one PBU against UCF in the Military Bowl ... on the field for 434 snaps.

2021: Saw action in all 12 games, making two starts against Charlotte and North Carolina A&T ... registered 26 tackles, 3.0 TFL, 2.0 sacks, and two QB pressures ... compiled 2+ tackles in eight contests, including a season-high six against North Carolina A&T ... recorded a season-best 1.0 TFL in games with North Carolina A&T, Northwestern, and North Carolina ... posted a season-high two QB pressures against Northwestern ... on the field for 319 snaps.

2020: Played in 10 games, missing action against Georgia Tech ... totaled three tackles ... logged a season-high two tackles against North Carolina ... on the field for 88 snaps ... enrolled at Duke in January, 2020.

PRIOR TO DUKE: Lettered four years at Knightdale under coach Anthony Timmons ... consensus three-star prospect by *ESPN.com*, *247Sports.com* and *Rivals.com* ... listed by *Rivals.com* as the No. 48 defensive tackle in the nation and No. 15 overall prospect in the state of North Carolina ... compiled 195 tackles, 27 sacks, 20 QB hurries, and two blocked field goals over final two seasons ... 2019 Defensive 4A Player of the Year ... helped Knightdale to consecutive state playoff appearances ... also lettered two years in baseball.

PERSONAL: Born September 3, 2001 ... majoring in sociology and pursuing a certificate in policy journalism and media studies ... son of William and Gia Peebles ... father was a fourvear letterwinner (1991-92-93-94) as a defensive lineman at Appalachian State University. earning All-America honors in 1994 by The Sports Network (1st), Associated Press (2nd) and Football Gazette (2nd), was a two-time First Team All-Southern Conference selection (1993, 1994), graduated in Top-10 for season TFL (23, 1994), QB pressures (24, 1994), and sacks (11.5, 1994), as well as career TFL (39) and QB pressures (51), and holds the program's single-game TFL record with six against East Tennessee State in 1994, and signed with the Charlotte Rage of the arena football league in 1996 ... mother earned four letters (1990-91-92-93) in softball at California State University Long Beach, earning two-time All-Big West honors in 1990 (HM) and 1993 (1st), was a four-time College World Series participant, graduated ninth in career at bats (694), and was the first Black female to play for the program, signed as a free agent with the Durham Dragons of the Women's Pro Softball League for inaugural season (1997), and served one year as head coach for North Carolina Central University, leading team to 1999 CIAA title ... maternal grandfather, Doug Wilkerson, was a four-year letterwinner (1965, 1967-68-69) as an offensive and defensive lineman at North Carolina Central University, earning two-time First Team All-America honors by American Football Coaches Association (1968-69), Pittsburgh Courier (1968-69) and National Association of Intercollegiate Athletics (1969), three-time First Team All-CIAA selection (1967-68-69), selected in the first round as the 14th overall pick of the 1970 NFL Draft by the Houston Oilers becoming NCCU's highest NFL draft pick, 14-year NFL veteran (1970-84; 204 career games) playing mostly with the San Diego Chargers, appeared in three consecutive Pro Bowls (1981-82-83) garnering First Team All-Pro Bowl and All-NFL Team honors in 1982, inducted into the San Diego Chargers Hall of Fame in 2000, as well as NCCU's Athletics Hall of Fame in 1984. North Carolina Sports Hall of Fame in 2002, Favetteville, N.C. Sports Hall of Fame in 2003, Breitbard Athletic Foundation Hall of Fame in 2008, and Black College Football Hall of Fame in 2014, served as a part-time Duke football assistant coach in the spring of 1971.

STATISTICS										
2020										
Opponent	Solo	Ast	Total	TFL	QBS	INT	PBU	CF	FR	QBH
Notre Dame	0	0	0	0.0-0	0.0-0	0	0	0	0	0
Boston College	0	0	0	0.0-0	0.0-0	0	0	0	0	0
Virginia	0	0	0	0.0-0	0.0-0	0	0	0	0	0
Virginia Tech	0	0	0	0.0-0	0.0-0	0	0	0	0	0
Syracuse	0	0	0	0.0-0	0.0-0	0	0	0	0	0
NC State	0	0	0	0.0-0	0.0-0	0	0	0	0	0
Charlotte	0	1	1	0.0-0	0.0-0	0	0	0	0	0
North Carolina	1	1	2	0.0-0	0.0-0	0	0	0	0	0
Georgia Tech		- DNP	_							
Miami	0	0	0	0.0-0	0.0-0	0	0	0	0	0
Florida State	0	0	0	0.0-0	0.0-0	0	0	0	0	0

2021										
Opponent	Solo	Ast	Total	TFL	QBS	INT	PBU	CF	FR	QBH
Charlotte ¹	0	2	2	0.0-0	0.0-0	0	0	0	0	0
North Carolina A&T ²	1	5	6	1.0-1	0.0-0	0	0	0	0	0
Northwestern	1	0	1	1.0-2	1.0-2	0	0	0	0	2
Kansas	0	2	2	0.0-0	0.0-0	0	0	0	0	0
North Carolina	1	0	1	1.0-10	1.0-10	0	0	0	0	0
Georgia Tech	0	2	2	0.0-0	0.0-0	0	0	0	0	0
Virginia	1	0	1	0.0-0	0.0-0	0	0	0	0	0
Wake Forest	1	1	2	0.0-0	0.0-0	0	0	0	0	0
Pittsburgh	1	2	3	0.0-0	0.0-0	0	0	0	0	0
Virginia Tech	0	0	0	0.0-0	0.0-0	0	0	0	0	0
Louisville	0	4	4	0.0-0	0.0-0	0	0	0	0	0
Miami	0	2	2	0.0-0	0.0-0	0	0	0	0	0

2022										
Opponent	Solo	Ast	Total	TFL	QBS	INT	PBU	CF	FR	QBH
Temple	0	1	1	0.0-0	0.0-0	0	0	0	0	3
Northwestern	2	0	2	0.0-0	0.0-0	0	0	0	0	0
North Carolina A&T	1	0	1	1.0-6	1.0-6	0	0	1	0	0
Kansas	0	0	0	0.0-0	0.0-0	0	0	0	0	0
Virginia	0	0	0	0.0-0	0.0-0	0	0	0	0	0
Georgia Tech	0	0	0	0.0-0	0.0-0	0	0	0	0	0
North Carolina	0	0	0	0.0-0	0.0-0	0	0	0	0	0
Miami	2	1	3	0.5-3	0.5-3	0	0	0	0	0
Boston College	0	0	0	0.0-0	0.0-0	0	0	0	0	1
Virginia Tech	2	2	4	0.5-1	0.0-0	0	0	0	0	1
Pittsburgh	0	0	0	0.0-0	0.0-0	0	0	0	0	1
Wake Forest	0	2	2	0.0-0	0.0-0	0	0	0	0	0
UCF	1	1	2	0.0-0	0.0-0	0	1	0	0	0

Year	G/GS	Solo	Ast	Total	TFL	QBS	INT	PBU	CF	FR	QBH
2020	10/0	1	2	3	0.0-0	0.0-0	0	0	0	0	0
2021	12/2	6	20	26	3.0-13	2.0-12	0	0	0	0	2
2022	13/0	8	7	15	2.0-10	1.5-9	0	1	1	0	6
Total	35/2	15	29	44	5.0-23	3.5-21	0	1	1	0	8



29 Todd Pelino

K • 6-2, 190 • SO. CORNELIUS, N.C. CANNON SCHOOL

2023: Returning starting placekicker ... in six games (all starts), has totaled 47 points on 8-of-9 (.888) FGs and 23-of-23 (1.000) PATs ... has kicked off 17 times for 1,021 yards (60.06) with four touchbacks against one boot out of bounds ... registered a career-long 48-yard FG against UCF in the 2022 Military Bowl ... made a career-high three FGs against UCF in 2022 ... kicked a career-high six successful PATs versus Miami ... holds four games with 7+ points, including a career-high 12 against UCF in 2022 (3 FGs and 3 PATs) ... has played 49 career snaps ... enters 2023 having converted five consecutive FGs and 23 straight PAT attempts.

2022: Started in final six games ... missed the Temple, Northwestern, North Carolina A&T, Kansas, Virginia, Georgia Tech and North Carolina contests ... finished fourth on the team in scoring with 47 points on 8-of-9 (.888) FGs and 23-of-23 (1.000) PATs ... added 17 kickoffs for 1,021 yards (60.06) with four touchbacks against one boot out of bounds ... converted on a season-long FG of 48 yards against UCF in the Military Bowl ... registered a year-high three made FGs (22, 48 & 38) against the Knights ... finished a perfect 6-of-6 on PATs against Miami ... earned a season-best 12 points on three FGs and three PATs against UCF ... tallied a season-high seven kickoffs for 430 yards against Boston College ... selected the ACC Specialist of the Week after finishing 6-for-6 on PAT attempts and converting on a 28-yard FG in the Blue Devils' victory at Miami ... finished first on Duke's single-season freshman chart for highest FG and PAT percentage, fifth in most FGs and PATs, and sixth for most points ... additionally, posted single-game freshman program marks of tied for third in most field goals (3 vs. UCF) and most PATs (6 vs. Miami) as well as tied for fifth in most points (12 vs. UCF) ... on Duke's bowl game charts, Military Bowl totals rank tied for first for FGs (3) and FGs attempted (3), tied for second for points scored (12), and tied for sixth for PATs (3) ... also recorded the third (48), fifth (38) and 13th (22) longest FG in Duke bowl history ... on the field for 49 snaps.

PRIOR TO DUKE: Lettered four seasons at Cannon under head coach Jamie Bolton ... helped lead the Cougars to 22 wins, including two state playoff appearances and a state championship as a senior ... converted 14-of-18 FGs, reaching a long of 52 yards ... during junior year was first in the state (NCISAA) in FGs made ... garnered first team all-conference and all-state as a senior ... also letter three seasons in golf and one season in basketball ... helped lead Cannon to a golf state championship.

PERSONAL: Born July 22, 2004 ... son of Terry and Jackie Pelino ... father lettered four season (1987-88-89-90) in soccer at Bucknell University, serving as a two-time team captain (1989-90) and earning Honorable Mention USC (formerly NSCAA) All-Region nods in

STATISTICS

2022											
Opponent			F	G-A	Mi	ssed	Blk	P	AT-A	Pts	
Temple					- DNP -						
Northwest	ern										
North Card	olina A&T				- DNP -						
Kansas					- DNP -						
Virginia					- DNP -						
Georgia Te	ch				- DNP -						
North Card	olina				- DNP -						
Miami ¹				1-1	28		-	-		6-6	9
Boston Col	llege ²			1-1	39		-	-		5-5	8
Virginia Te	ch³			1-2	25		45	-		3-3	6
Pittsburgh	4		(0-0	-		-	-		2-2	2
Wake Fores	st ⁵			2-2	32, 42	2 -		-		4-4	10
UCF ⁶				3-3 2	22, 48, 38		-	-		3-3	12
Year	G/GS	1-19	20-29	30-39	40-49	50+	Total	Lg	Blk	PAT	Pts
2022	6/6	0-0	3-3	3-3	2-3	0	8-9	48	0	23-23	47
Total	6/6	0-0	3-3	3-3	2-3	0	8-9	48	0	23-23	47
Year		G/	GS	КО	Ya	rds	Avç	1.	т	В	ОВ
2022		6,	/6	17	1.0)21	60.0		4	1	1

1.021

60.05



75<u>Calib Perez</u>

OL • 6-5, 303 • R-JR.
PEARLAND, TEXAS
GLENDA DAWSON HIGH SCHOOL

2023: Returning offensive lineman ... in 11 career games, has played 81 career snaps.

2022: Appeared in seven games against Temple, North Carolina A&T, Boston College, Virginia Tech, Pittsburgh, Wake Forest and UCF ... on the field for 40 snaps.

2021: Played in four games against North Carolina A&T, Virginia, Pittsburgh and Virginia Tech ... on the field for 41 snaps.

2020: Did not see game action.

PRIOR TO DUKE: Lettered three years at Glenda Dawson under coaches Eric Wells and Mike Allison ... consensus three-star prospect by ESPN.com, 247Sports.com and Rivals.com ... ranked by 247Sports.com as the No. 78 offensive tackle in the nation ... first team all-district selection ... helped Glenda Dawson to a record of 22-11 record and three postseason appearances ... also lettered four years in track & field.

PERSONAL: Born March 14, 2002 ... majoring in psychology while minoring in neuroscience and pursuing a certificate in markets and management ... son of Abel and Melody Perez.



26Joshua Pickett

CB • 6-0, 191 • JR. DEMOREST, GA.

HABERSHAM CENTRAL HIGH SCHOOL

2023: Returning starter at cornerback ... in 24 career games (9 starts), has recorded 46 tackles, 1.0 TFL, 1.0 sack and seven PBUs ... posted 3+ tackles on eight occasions, including a career-best nine against Northwestern in 2022 ... logged a career-best three PBUs versus Wildcats ... has played 841 career snaps.

2022: Academic All-ACC and CSC Academic All-District honoree ... recipient of the team's Mike Suglia Award, which is presented annually to a second-year member of the Duke football program who best exemplifies the qualities of the late Mike Suglia ... saw action in all 13 games, making nine starts ... recorded 41 tackles, 1.0 TFL, 1.0 sack and a team-best seven PBUs ... posted seven games with 3+ tackles, including a season-high nine at Northwestern ... accumulated 1.0 TFL and 1.0 sack against Kansas ... recorded a season-best three PBUs at Northwestern ... on the field for 721 snaps.

2021: Played in 11 games, missing action against Northwestern ... registered five tackles ... earned a season-high three tackles against Northwestern ... on the field for 120 snaps ... enrolled at Duke in January, 2021.

PRIOR TO DUKE: Lettered four years at Habersham Central under coach Benji Harrison ... three-star prospect by ESPN.com, Rivals.com and 247Sports.com ... charted as the No. 85 overall prospect in Georgia by ESPN.com ... named the Region 8-AAAAAA Two-Way Player of the Year and Class 6A defensive honorable mention by The Atlanta Journal-Constitution ... also lettered in basketball and track.

PERSONAL: Born October 3, 2002 ... majoring in public polocy while pursuing a certificate in markets and management ... son of Harold and Angelia Pickett ... cousin, Ryan Crawford, played football at Davidson College (1997-98-99-2000) and is currently the assistant head coach working primarily with the secondary and special teams at Harvard University ... cousin, Daniel Pickett, lettered in football at the U.S. Air Force Academy (2009-10-11-12).

Total

6/6

17

STATISTICS										
2021										
Opponent	Solo	Ast	Total	TFL	QBS	INT	PBU	CF	FR	QBH
Charlotte	0	0	0	0.0-0	0.0-0	0	0	0	0	0
North Carolina A&T	2	1	3	0.0-0	0.0-0	0	0	0	0	0
Northwestern		– DNP -	-							
Kansas	0	0	0	0.0-0	0.0-0	0	0	0	0	0
North Carolina	0	1	1	0.0-0	0.0-0	0	0	0	0	0
Georgia Tech	0	0	0	0.0-0	0.0-0	0	0	0	0	0
Virginia	0	0	0	0.0-0	0.0-0	0	0	0	0	0
Wake Forest	0	0	0	0.0-0	0.0-0	0	0	0	0	0
Pittsburgh	1	0	1	0.0-0	0.0-0	0	0	0	0	0
Virginia Tech	0	0	0	0.0-0	0.0-0	0	0	0	0	0
Louisville	0	0	0	0.0-0	0.0-0	0	0	0	0	0
Miami	0	0	0	0.0-0	0.0-0	0	0	0	0	0

2022										
Opponent	Solo	Ast	Total	TFL	QBS	INT	PBU	CF	FR	QBH
Temple ¹	2	0	2	0.0-0	0.0-0	0	1	0	0	0
Northwestern ²	5	4	9	0.0-0	0.0-0	0	3	0	0	0
North Carolina A&T ³	1	0	1	0.0-0	0.0-0	0	0	0	0	0
Kansas ⁴	3	0	3	1.0-4	1.0-4	0	0	0	0	0
Virginia⁵	1	4	5	0.0-0	0.0-0	0	0	0	0	0
Georgia Tech ⁶	3	3	6	0.0-0	0.0-0	0	0	0	0	0
North Carolina ⁷	2	1	3	0.0-0	0.0-0	0	2	0	0	0
Miami ⁸	1	0	1	0.0-0	0.0-0	0	0	0	0	0
Boston College ⁹	3	0	3	0.0-0	0.0-0	0	0	0	0	0
Virginia Tech	2	0	2	0.0-0	0.0-0	0	0	0	0	0
Pittsburgh	1	1	2	0.0-0	0.0-0	0	0	0	0	0
Wake Forest ¹⁰	1	2	3	0.0-0	0.0-0	0	1	0	0	0
UCF	0	1	1	0.0-0	0.0-0	0	0	0	0	0

Year	G/GS	Solo	Ast	Total	TFL	QBS	INT	PBU	CF	FR	QBH
2021	11/0	3	2	5	0.0-0	0.0-0	0	0	0	0	0
2022	13/9	25	16	41	1.0-4	1.0-4	0	7	0	0	0
Total	24/9	28	18	46	1.0-4	1.0-4	0	7	0	0	0



Justin PickettOL • 6-7. 317 • R-SO.

CARMEL, IND.

CARMEL HIGH SCHOOL


2023: Returning offensive lineman ... in 13 career games (3 starts), has played 369 snaps.

2022: Academic All-ACC selection ... saw action in 12 games, making three starts ... missed the North Carolina contest ... had starting assignments against Virginia Tech, Pittsburgh and Wake Forest ... assisted the offense in accumulating 2,394 rushing and 3,010 passing yards ... helped Duke register 31 rushing TDs, which set the program record for a single season ... helped an offensive line unit rank first in the ACC in sacks allowed (17) and TFL allowed (51) ... created paths for four Blue Devils to rush for 400+ yards, a first in program history ... on the field for 358 snaps.

2021: Recipient of the program's Sonny Falcone Iron Duke Award, an honor presented annually to offensive, defensive and developmental program members for their year-round commitment to strength training and conditioning ... played in one game against North Carolina A&T ... on the field for 11 snaps.

PRIOR TO DUKE: Lettered three years at Carmel under coach John Hebert ... three-star prospect by *ESPN.com*, *Rivals.com* and *247Sports.com* ... helped Carmel compile a 39-14 overall record, including a state title during junior season ... named team captain as a senior and garnered first team All-Metropolitan Interscholastic Conference honors while being tabbed to the *Indianapolis Star* Super Team ... also lettered in basketball.

PERSONAL: Born December 20, 2002 ... majoring in public policy while minoring in schyology and pursuing a certificate in markets and management studies ... son of Jeff and Cassy Pickett ... mother lettered four years in volleyball at Ball State University (1991-92-93-94) and is enshrined in the school's hall of fame ... brother, Jakob, is a current member of the Siena Heights University volleyball team ... sister, Jessica, is a current member of the volleyball team at Valparaiso ... uncle, Greg Pickett, played basketball at Indiana Wesleyan University (1993-94-95) ... uncle, Brad Pickett, played basketball at Moorhead State University (1995-96-97) ... cousin, Bryan Bullington, lettered in baseball at Ball State University (2000-01-02) and was the No. 1 overall pick in the 2002 MLB Draft by the Pittsburgh Pirates.



59 Michael Reese

DE • 6-3, 262 • R-JR.

NASHVILLE, TENN.

CANE RIDGE HIGH SCHOOL

2023: Returning defensive end ... in 27 career games (one start), has compiled 44 tackles, 2.0 TFL, 1.0 sack, two PBU, and six QB pressures ... earned 2+ tackles in 12 games, including a career-high six against North Carolina A&T in 2022 ... booked a career-high two QB pressures against Northwestern in 2022 ... has played 737 career snaps.

2022: Saw action in all 13 games ... registered 28 tackles, 1.0 TFL, two PBUs, and four QB pressures ... posted 2+ tackles in seven contests, including a season-best six against North Carolina A&T ... logged one PBU versus Virginia and Wake Forest ... compiled a season-high two QB pressures against Northwestern ... on the field for 411 snaps.

2021: Saw action in all 12 games, making one start against Charlotte ... registered 15 tackles, 1.0 TFL, 1.0 sacks and two OB pressures ... posted 2+ tackles in five contests, including a season-best three against Wake Forest ... earned lone TFL against Virginia ... compiled a OB hurry against Charlotte and Virginia ... on the field for 317 snaps.

2020: Played in two games against Virginia Tech and North Carolina, earning one tackle against the Tar Heels ... on the field for nine snaps ... enrolled at Duke in January, 2020.

PRIOR TO DUKE: Lettered three years at Cane Ridge under coach Eddie Woods ... consensus three-star prospect by ESPN.com, 247Sports.com and Rivals.com ... charted by 247Sports.com as the No. 78 defensive tackle in the nation ... ranked by ESPN.com as the No. 31 overall prospect and No. 4 defensive tackle in the state of Tennessee ... compiled 85 tackles, 25 TFL, 11 sacks, one forced fumble, and two fumble recoveries over final two seasons ... three-time all-region honoree, two-time all-city selection and two-time region defensive player of the year ... also tabbed the all-city lineman of the year, while being named a Hume Award finalist ... helped Cane Ridge to four straight state playoff appearances ... finalist for the Franklin D. Watkins Memorial Award, an honor presented to the nation's top African-American high school scholar-athlete, joining former Duke lettermen Zavier Carmichael, Rakavius Chambers, Matt Daniels, Mataeo Durant, Brandon Hill, Vince Oghobaase and Deion Williams, along with current team members Jaylen Coleman, Jordan Moore, and Wesley Williams as finalists for the award.

PERSONAL: Born October 10, 2001 ... majoring in environmental sciences while minoring in earth & ocean studies and African & African American studies ... son of James and Dawn Reese.

STATISTICS

2020										
Opponent	Solo	Ast	Total	TFL	QBS	INT	PBU	CF	FR	QBH
Notre Dame		- DNP	_							
Boston College		- DNP	_							
Virginia		- DNP	_							
Virginia Tech	0	0	0	0.0-0	0.0-0	0	0	0	0	0
Syracuse		- DNP	_							
NC State		- DNP	_							
Charlotte		- DNP	-							
North Carolina	1	0	1	0.0-0	0.0-0	0	0	0	0	0
Georgia Tech		- DNP	-							
Miami		- DNP	_							
Florida State		- DNP	_							

2021

Opponent	Solo	Ast	Total	TFL	QBS	INT	PBU	CF	FR	QBH
Charlotte ¹	2	0	2	0.0-0	0.0-0	0	0	0	0	1
North Carolina A&T	1	1	2	0.0-0	0.0-0	0	0	0	0	0
Northwestern	0	0	0	0.0-0	0.0-0	0	0	0	0	0
Kansas	0	2	2	0.0-0	0.0-0	0	0	0	0	0
North Carolina	0	0	0	0.0-0	0.0-0	0	0	0	0	0
Georgia Tech	0	1	1	0.0-0	0.0-0	0	0	0	0	0
Virginia	1	0	1	1.0-1	1.0-1	0	0	0	0	1
Wake Forest	2	1	3	0.0-0	0.0-0	0	0	0	0	0
Pittsburgh	0	1	1	0.0-0	0.0-0	0	0	0	0	0
Virginia Tech	0	1	1	0.0-0	0.0-0	0	0	0	0	0
Louisville	0	0	0	0.0-0	0.0-0	0	0	0	0	0
Miami	1	1	2	0.0-0	0.0-0	0	0	0	0	0

2022										
Opponent	Solo	Ast	Total	TFL	QBS	INT	PBU	CF	FR	QBH
Temple	1	2	3	0.5-1	0.0-0	0	0	0	0	1
Northwestern	0	1	1	0.0-0	0.0-0	0	0	0	0	2
North Carolina A&T	2	4	6	0.5-1	0.0-0	0	0	0	0	0
Kansas	1	0	1	0.0-0	0.0-0	0	0	0	0	0
Virginia	0	1	1	0.0-0	0.0-0	0	1	0	0	0
Georgia Tech	3	2	5	0.0-0	0.0-0	0	0	0	0	0
North Carolina	1	1	2	0.0-0	0.0-0	0	0	0	0	1
Miami	2	1	3	0.0-0	0.0-0	0	0	0	0	0
Boston College	0	0	0	0.0-0	0.0-0	0	0	0	0	0
Virginia Tech	0	2	2	0.0-0	0.0-0	0	0	0	0	0
Pittsburgh	1	3	4	0.0-0	0.0-0	0	0	0	0	0
Wake Forest	0	0	0	0.0-0	0.0-0	0	1	0	0	0
UCF	0	0	0	0.0-0	0.0-0	0	0	0	0	0

Year	G/GS	Solo	Ast	Total	TFL	QBS	INT	PBU	CF	FR	QBH
2020	2/0	1	0	1	0.0-0	0.0-0	0	0	0	0	0
2021	12/1	7	8	15	1.0-1	1.0-1	0	0	0	0	2
2022	13/0	11	17	28	1.0-2	0.0-0	0	2	0	0	4
Total	27/1	19	25	44	2.0-3	1.0-1	0	2	0	0	6



O Chandler Rivers

CB • 5-10, 178 • SO.
BEAUMONT, TEXAS
BEAUMONT UNITED HIGH SCHOOL

2023: Returning starter at cornerback ... in 13 career games (6 starts), has registered 52 tackles, 2.0 TFI, 0.5 sack, one INT, six PBUs and two QB pressures ... posted 11 games with 3+ tackles, including a career-high seven against North Carolina in 2022 ... earned lone INT against UCF in the 2022 Military Bowl ... recorded a career-best two PBUs at Miami in 2022 ... blocked one punt against Pittsburgh in 2022 ... has played 727 career snaps.

2022: Honorable Mention Freshman All-America pick by *College Football News* ... recipient of the team's Rookie of the Year Award ... appeared in all 13 games, making six starts ... compiled 52 tackles, 2.0 TFL, 0.5 sack, one INT, six PBUs, two QB pressures and one blocked kick ... finished tied for fourth on the team in PBUs and sixth in tackles ... posted 11 games with 3+ tackles, including a season-high seven against North Carolina ... earned lone INT against UCF in the Military Bowl to become one of 16 players in Duke bowl history to record a pick ... recorded a season-best two PBUs at Miami ... blocked one punt against Pittsburgh ... selected the ACC Rookie of the Week on Oct. 22, 2022, after logging six tackles and two PBUs in Duke's victory over Miami ... on the field for 727 snaps ... enrolled at Duke in January, 2022.

PRIOR TO DUKE: Lettered four years at Beaumont United under coach Marcus Graham ... tabbed a three-star prospect by ESPN.com, 247Sports.com and Rivals.com ... ranked as the No. 51 cornerback in the nation and the No. 78 prospect from the state of Texas according to ESPN.com ... totaled 307+ tackles, 25 INT, 40 PBUs, two sacks, six forced fumbles and 11 fumbles recoveries ... recorded 85 receptions for 1,715+ yards, 20 rushes for 600+ yards and added 31 total TDs during career ... helped lead Beaumont United to three state playoff appearances ... named two-time first team all-district as a defensive back, first team Super Gold as a defensive back and second team Super Gold as a wide receiver ... selected the 9-5A district unanimous multi-purpose player of the year during junior season ... also lettered four years in track & field, finished second in the state in the long jump, and two years in basketball, leading team to a 5A Texas state championship in 2021.

PERSONAL: Born October 17, 2003 ... son of Derrick and Cheryl Rivers.

STATISTICS										
2022										
Opponent	Solo	Ast	Total	TFL	QBS	INT	PBU	CF	FR	QBH
Temple	2	1	3	0.0-0	0.0-0	0	1	0	0	0
Northwestern	4	0	4	0.0-0	0.0-0	0	0	0	0	0
North Carolina A&T	1	0	1	0.0-0	0.0-0	0	0	0	0	0
Kansas	2	1	3	0.0-0	0.0-0	0	0	0	0	0
Virginia	2	2	4	0.0-0	0.0-0	0	0	0	0	0
Georgia Tech	1	0	1	0.0-0	0.0-0	0	0	0	0	0
North Carolina	2	5	7	0.5-3	0.5-3	0	0	0	0	0
Miami ¹	5	1	6	0.0-0	0.0-0	0	2	0	0	0
Boston College ²	2	2	4	0.5-1	0.0-0	0	0	0	0	0
Virginia Tech ³	3	2	5	0.0-0	0.0-0	0	0	0	0	1
Pittsburgh ⁴	2	1	3	0.0-0	0.0-0	0	2	0	0	0
Wake Forest⁵	2	3	5	0.0-0	0.0-0	0	1	0	0	1
UCF ⁶	5	1	6	1.0-2	0.0-0	1	0	0	0	0

Year	G/GS	Solo	Ast	Total	TFL	QBS	INT	PBU	CF	FR	QBH	
2022	13/6	33	19	52	2.0-6	0.5-3	1	6	0	0	2	
Total	13/6	33	19	52	2.0-6	0.5-3	1	6	0	0	2	

NOTE: Blocked one punt against Pittsburgh, 2022



1Jontavis Robertson

WR • 5-11, 190 • SR.
GRAY, GA.
JONES COUNTY HIGH SCHOOL

2023: Returning wide receiver... in 35 career games (1 start), has caught 35 passes for 331 yards (9.45) with one TD and rushed once for four yards (4.00) ... added seven punt returns for 55 yards (7.86) and seven kickoff returns for 143 yards (20.42) ... carded 2+ receptions in seven contests, including a career-high five against Georgia Tech (2021), Louisville (2021) and Virginia Tech (2022) ... secured a career-high 81 receiving yards versus Virginia Tech in 2022 ... logged lone receiving TD against the Hokies in 2022 ... tallied a career-high two kickoff returns against Kansas (2022) and Pittsburgh (2022) ... notched a career-best two punt returns versus Syracuse (2021) and North Carolina (2021) ... has seven plays (three receiving, three kick returns and one punt return) covering 20+ yards ... has played 575 career snaps.

2022: Played in 12 games, making one start against Georgia Tech ... missed the Wake Forest contest ... totaled 14 receptions for 191 yards (13.64) with one TD ... added six kick-off returns for 130 yards (21.66) ... recorded 2+ receptions in three contests, including a season-high five against Virginia Tech ... logged a season-best 81 receiving yards and one TD against the Hokies ... registered a season-long 38-yard reception from QB Riley Leonard against Kansas ... finished with 20+ receiving yards in three contests ... garnered a season-high two kickoff returns against Kansas and Pittsburgh ... secured a season-long 33-yard kickoff return against Kansas ... had six plays (three receiving, and three kick returns) that covered 20+ yards ... on the field for 265 snaps.

2021: Played in all 12 games ... totaled 17 receptions for 115 yards (6.76) and one rush for four yards ... also returned one punt for 13 yards against Pittsburgh ... caught a season-high five passes against both Georgia Tech (31 yards and Louisville (41 yards) ... on the field for 202 snaps.

2020: Played in all 11 games ... caught four passes for 25 yards (6.25) ... recorded seven punt returns for 55 yards (7.86) ... registered a season-high two receptions against Miami ... earned a season-best 13 yards against Notre Dame in first collegiate game ... returned a season-high two punts against Syracuse and North Carolina ... posted a season-best 21 punt return yards against Charlotte ... on the field for 108 snaps.

PRIOR TO DUKE: Lettered three years at Jones County under coach Justin Rogers and Mike Chastain ... consensus three-star prospect by ESPN.com, 247Sports.com and Rivals.com ... compiled 2,502 receiving yards and 23 TDs during final three seasons ... also registered 253 rushing yards with six TDs as well as two punt returns for TDs ... 2019 Region 4AAAAA All-Region Athlete of the Year and three-time first team all-region selection ... helped Jones County to four straight state playoff appearances ... also lettered in track & field.

PERSONAL: Born June 6, 2002 ... majoring in cultural anthropology ... son of Demetrius White.

STATISTICS								
2020	_					W.1		_
Opponent Notre Dame	Rec 1	Yds 13	Lg 13	TD 0	Rush O	Yds 0	Lg 0	TI
Boston College	0	0	0	0	0	0	0	
Virginia	1	4	4	0	0	0	0	
Virginia Tech	0	0	0	0	0	0	0	(
Syracuse	0	0	0	0	0	0	0	(
NC State	0	0	0	0	0	0	0	
Charlotte	0	0	0	0	0	0	0	
North Carolina	0	0	0	0	0	0	0	(
Georgia Tech	0	0	0	0	0	0	0	(
Miami	2	8	6	0	0	0	0	(
Florida State	0	0	0	0	0	0	0	
Opponent	KOR	Yds	Lg	TD	PR	Yds	Lg	TI
Notre Dame	0	0	0	0	0	0	0	
Boston College	0	0	0	0	0	0	0	(
Virginia	0	0	0	0	0	0	0	- (
Virginia Tech	0	0	0	0	0	0	0	
Syracuse	0	0	0	0	2	5	3	- (
NC State	0	0	0	0	1	10	0	
Charlotte	0	0	0	0	1 2	21	21	
North Carolina	0	0	0	0	0	20 0	<u>15</u> 0	- (
Georgia Tech Miami	0	0	0	0	0	0	0	_
Florida State	0	0	0	0	1	-1	0	
2021								
2021 Opponent	Rec	Yds	Lg	TD	Rush	Yds	Lg	TI
Charlotte	1	0	0	0	0	0	0	
North Carolina A&T	0	0	0	0	0	0	0	
Northwestern	1	10	10	0	0	0	0	(
Kansas	0	0	0	0	0	0	0	
North Carolina	0	0	0	0	0	0	0	(
Georgia Tech	5	31	17	0	1	4	4	(
Virginia	3	24	18	0	0	0	0	(
Wake Forest	1	4	4	0	0	0	0	(
Pittsburgh	0	0	0	0	0	0	0	(
Virginia Tech	0	0	0	0	0	0	0	(
Louisville	5	41	14	0	0	0	0	- (
Miami	1	5	5	0	0	0	0	-
Opponent	KOR	Yds	Lg	TD	PR	Yds	Lg	TI
Charlotte	0	0	0	0	0	0	0	
North Carolina A&T	0	0	0	0	0	0	0	
Northwestern Kansas	0	0	0	0	0	0	0	
North Carolina	0	0	0	0	0	0	0	- 1
Georgia Tech	0	0	0	0	0	0	0	
Virginia	0	0	0	0	0	0	0	
Wake Forest	0	0	0	0	0	0	0	
Pittsburgh	1	13	13	0	0	0	0	
Virginia Tech	0	0	0	0	0	0	0	
Louisville	0	0	0	0	0	0	0	
Miami	0	0	0	0	0	0	0	
2022								
Opponent	Rec	Yds	Lg	TD ^	Rush	Yds	Lg	
Opponent Temple	1	5	5	0	0	0	0	
Opponent Temple Northwestern								
Opponent Temple Northwestern North Carolina A&T	1 0	5 0	5 0 15	0	0	0	0	
Opponent Temple Northwestern North Carolina A&T Kansas	1 0 1	5 0 15	5	0 0 0	0 0 0	0 0 0	0 0	
Opponent Temple Northwestern North Carolina A&T Kansas Virginia	1 0 1 2	5 0 15 40	5 0 15 38	0 0 0	0 0 0	0 0 0	0 0 0 0	
Opponent Temple Northwestern North Carolina A&T Kansas Virginia Georgia Tech ¹	1 0 1 2	5 0 15 40 3	5 0 15 38 3	0 0 0 0	0 0 0 0	0 0 0 0	0 0 0 0	
Opponent Temple Northwestern North Carolina A&T Kansas Virginia Georgia Tech ¹ North Carolina Miami	1 0 1 2 1 3	5 0 15 40 3 41	5 0 15 38 3 22	0 0 0 0 0	0 0 0 0 0	0 0 0 0 0	0 0 0 0 0	
Opponent Temple Northwestern North Carolina A&T Kansas Virginia Georgia Tech¹ North Carolina Miami Boston College	1 0 1 2 1 3 0 1	5 0 15 40 3 41 0 6	5 0 15 38 3 22 0 6 0	0 0 0 0 0 0 0	0 0 0 0 0 0 0 0	0 0 0 0 0 0 0 0	0 0 0 0 0 0 0	
Opponent Temple Northwestern North Carolina A&T Kansas Virginia Georgia Tech¹ North Carolina Miami Boston College Virginia Tech	1 0 1 2 1 3 0 1 0 5	5 0 15 40 3 41 0 6 0	5 0 15 38 3 22 0 6 0 28	0 0 0 0 0 0 0 0 0 0	0 0 0 0 0 0 0 0 0	0 0 0 0 0 0 0 0	0 0 0 0 0 0 0 0	
Opponent Temple Northwestern North Carolina A&T Kansas Virginia Georgia Tech¹ North Carolina Miami Boston College Virginia Tech Pittsburgh	1 0 1 2 1 3 0 1	5 0 15 40 3 41 0 6 0 81	5 0 15 38 3 22 0 6 0	0 0 0 0 0 0 0	0 0 0 0 0 0 0 0	0 0 0 0 0 0 0 0	0 0 0 0 0 0 0	
Opponent Temple Northwestern North Carolina A&T Kansas Virginia Georgia Tech¹ North Carolina Miami Boston College Virginia Tech Pittsburgh Wake Forest	1 0 1 2 1 3 0 1 0 5	5 0 15 40 3 41 0 6 0 81 0	5 0 15 38 3 22 0 6 0 28	0 0 0 0 0 0 0 0 0 0	0 0 0 0 0 0 0 0 0 0	0 0 0 0 0 0 0 0 0	0 0 0 0 0 0 0 0 0	
Opponent Temple Northwestern North Carolina A&T Kansas Virginia Georgia Tech¹ North Carolina Miami Boston College Virginia Tech Pittsburgh Wake Forest	1 0 1 2 1 3 0 1 0 5 0	5 0 15 40 3 41 0 6 0 81 0	5 0 15 38 3 22 0 6 0 28 0	0 0 0 0 0 0 0 0 0 0 0	0 0 0 0 0 0 0 0 0 0 0 0	0 0 0 0 0 0 0 0 0 0 0	0 0 0 0 0 0 0 0 0 0	
Opponent Temple Northwestern North Carolina A&T Kansas Virginia Georgia Tech¹ North Carolina Miami Boston College Virginia Tech Pittsburgh Wake Forest UCF Opponent	1 0 1 2 1 3 0 1 0 5	5 0 15 40 3 41 0 6 0 81 0	5 0 15 38 3 22 0 6 0 28	0 0 0 0 0 0 0 0 0 0	0 0 0 0 0 0 0 0 0 0	0 0 0 0 0 0 0 0 0	0 0 0 0 0 0 0 0 0	T
Opponent Temple North Western North Carolina A&T Kansas Virginia Georgia Tech¹ North Carolina Miami Boston College Virginia Tech Pittsburgh Wake Forest UCF Opponent Temple	1 0 1 2 1 3 0 0 1 0 5 0	5 0 15 40 3 41 0 6 0 81 0 - DNP -	5 0 15 38 3 22 0 6 0 28 0	0 0 0 0 0 0 0 0 0 0 0 0	0 0 0 0 0 0 0 0 0 0 0 0 0	0 0 0 0 0 0 0 0 0 0 0 0 0	0 0 0 0 0 0 0 0 0 0 0	T
Opponent Temple Northwestern North Carolina A&T Kansas Virginia Georgia Tech¹ North Carolina Miami Boston College Virginia Tech Pittsburgh Wake Forest UCF Opponent Temple Northwestern	1 0 1 2 1 3 0 1 0 5 0 0 0 0 0 0 0 0 0 0 0 0 0 0 0 0	5 0 15 40 3 41 0 6 0 81 0 - DNP - 0	5 0 15 38 3 22 0 6 0 28 0	0 0 0 0 0 0 0 0 0 0 0 0 0 0 0	0 0 0 0 0 0 0 0 0 0 0 0 0	0 0 0 0 0 0 0 0 0 0 0 0 0 0 0 0 0 0 0	0 0 0 0 0 0 0 0 0 0 0 0 0 0	TI
Opponent Temple Northwestern North Carolina A&T Kansas Virginia Georgia Tech¹ North Carolina Miami Boston College Virginia Tech Pittsburgh Wake Forest UCF Opponent Temple Northwestern North Carolina A&T	1 0 1 2 1 3 0 1 0 5 0 0 0 0 0 0 0 0 0 0 0 0 0 0 0 0	5 0 15 40 3 41 0 6 0 81 0 - DNP - 0	5 0 15 38 3 22 0 6 0 28 0	0 0 0 0 0 0 0 0 0 0 0 0 0 0 0 0 0 0 0	0 0 0 0 0 0 0 0 0 0 0 0 0 0 0 0 0 0 0	0 0 0 0 0 0 0 0 0 0 0 0 0 0 0 0 0 0 0	0 0 0 0 0 0 0 0 0 0 0 0 0 0 0 0 0 0 0	T
Opponent Temple North Western North Carolina A&T Kansas Virginia Georgia Tech¹ North Carolina Miami Boston College Virginia Tech Pittsburgh Wake Forest UCF Opponent Temple North Western North Carolina A&T Kansas	1 0 1 2 1 3 0 0 1 0 5 0 0 0 0 0 0 0 0 0 0 0 0 0 0 0	5 0 15 40 3 41 0 6 0 81 0 - DNP - 0 Yds 0	5 0 15 38 3 22 0 6 0 28 0 0	0 0 0 0 0 0 0 0 0 0 0 0 0 0 0 0 0 0 0	0 0 0 0 0 0 0 0 0 0 0 0 0 0 0 0 0 0 0	0 0 0 0 0 0 0 0 0 0 0 0 0 0 0 0 0 0 0	0 0 0 0 0 0 0 0 0 0 0 0 0	T
Opponent Temple Northwestern North Carolina A&T Kansas Virginia Georgia Tech¹ North Carolina Miami Boston College Virginia Tech Pittsburgh Wake Forest UCF Opponent Temple North Carolina A&T Kansas Virginia Texen	1 0 1 2 1 3 0 1 0 5 5 0 0 KOR 0 0	5 0 15 40 3 41 0 6 0 81 0 - DNP - 0 Yds 0 0	5 0 15 38 3 22 0 6 0 0 28 0 0 Lg 0 0	0 0 0 0 0 0 0 0 0 0 0 0 0 0 0 0 0 0 0	0 0 0 0 0 0 0 0 0 0 0 0 0 0 0 0 0 0 0	0 0 0 0 0 0 0 0 0 0 0 0 0 0 0 0 0 0 0	0 0 0 0 0 0 0 0 0 0 0 0 0 0 0 0 0 0 0	TI
Opponent Temple Northwestern North Carolina A&T Kansas Virginia Georgia Tech¹ North Carolina Miami Boston College Virginia Tech Pittsburgh Wake Forest UCF Opponent Temple North Carolina A&T Kansas Virginia Georgia A&T Kansas Virginia Georgia Tech¹	1 0 1 2 1 3 0 1 0 5 0 0 0 0 0 0 0 0 0 0 0 0 0 0 0 0	5 0 15 40 3 41 0 6 0 81 0 - DNP - 0 Yds 0 0	5 0 15 38 3 22 0 6 0 28 0 0 Lg 0 0 0	0 0 0 0 0 0 0 0 0 0 0 0 0 0 0 0 0 0 0	0 0 0 0 0 0 0 0 0 0 0 0 0 0 0 0 0 0 0	0 0 0 0 0 0 0 0 0 0 0 0 0 0 0 0 0 0 0	0 0 0 0 0 0 0 0 0 0 0 0 0 0 0 0 0 0 0	TI
Opponent Temple Northwestern North Carolina A&T Kansas Virginia Georgia Tech¹ North Carolina Miami Boston College Virginia Tech Pittsburgh Wake Forest UCF Opponent Temple North Carolina A&T Kansas Virginia Tech North Carolina A&T Kansas Virginia Tech¹ North Carolina A&T Kansas Virginia Georgia Tech¹ North Carolina	1 0 1 2 1 3 0 1 0 5 5 0 0 KOR 0 0 0 2 0 0 0 0 0 0 0 0 0 0 0 0 0 0 0	5 0 15 40 3 41 0 6 0 81 0 - DNP - 0 Vds 0 0 0 59 0	5 0 15 38 3 22 0 6 6 0 28 0 0 0 0 0 0 0 0 0 0 0 0 0 0 0 0 0	0 0 0 0 0 0 0 0 0 0 0 0 0 0 0 0 0 0 0	0 0 0 0 0 0 0 0 0 0 0 0 0 0 0 0 0 0 0	0 0 0 0 0 0 0 0 0 0 0 0 0 0 0 0 0 0 0	0 0 0 0 0 0 0 0 0 0 0 0 0 0 0 0 0 0 0	TI
Opponent Temple Northwestern North Carolina A&T Kansas Virginia Georgia Tech¹ North Carolina Miami Boston College Virignia Tech Pittsburgh Wake Forest UCF Opponent Temple North Carolina A&T Kansas Virginia Georgia Tech¹ North Carolina A&T Kansas Virginia Georgia Tech¹ North Carolina Miami Boston College	1 0 1 2 1 3 0 0 1 0 5 0 0 0 KOR 0 0 0 0 0 0 0 0 0 0 0 0 0 0 0 0 0 0 0	5 0 15 40 3 41 0 6 0 81 0 - DNP - 0 Yds 0 0 0 59 0 0	5 0 15 38 3 22 0 6 0 0 28 0 0 0 0 0 0 0 0 0 0 0 0 0 0 0 0	0 0 0 0 0 0 0 0 0 0 0 1 1 0 0 0 0 0 0 0	0 0 0 0 0 0 0 0 0 0 0 0 0 0 0 0 0 0 0	0 0 0 0 0 0 0 0 0 0 0 0 0 0 0 0 0 0 0	0 0 0 0 0 0 0 0 0 0 0 0 0 0 0 0 0 0 0	TI
Opponent Temple Northwestern North Carolina A&T Kansas Virginia Georgia Tech¹ North Carolina Miami Boston College Virginia Tech Pittsburgh Wake Forest UCF Opponent Temple North Carolina A&T Kansas Virginia Georgia Tech¹ North Carolina A&T Kansas Virginia Georgia Tech¹ North Carolina A&T Kansas Virginia Georgia Tech¹ North Carolina Miami Boston College Virginia	1 0 1 2 1 3 0 5 0 0 5 0 0 0 0 0 0 0 0 0 0 0 0 0 0	5 0 15 40 3 41 0 6 0 81 0 - DNP - 0 Vds 0 0 0 0 0 0 0 0 0 0 0 0 0 0 0 0 0 0 0	5 0 15 38 3 22 0 6 6 0 28 0 0 0 0 0 0 0 0 0 0 0 0 0 0 0 0 0	0 0 0 0 0 0 0 0 0 0 0 0 0 0 0 0 0 0 0	0 0 0 0 0 0 0 0 0 0 0 0 0 0 0 0 0 0 0	0 0 0 0 0 0 0 0 0 0 0 0 0 0 0 0 0 0 0	0 0 0 0 0 0 0 0 0 0 0 0 0 0 0 0 0 0 0	TI
Opponent Temple Northwestern North Carolina A&T Kansas Virginia Georgia Tech¹ North Carolina Miami Boston College Virginia Tech Pittsburgh Wake Forest UCF Opponent Temple North Carolina A&T Kansas Virginia Georgia Tech¹ North Carolina A&T Kansas Virginia Georgia Tech¹ North Carolina Miami Boston College Virginia Georgia Tech¹ North Carolina Miami Boston College Virginia Tech Pittsburgh	1 0 1 2 1 3 0 0 1 0 5 0 0 0 KOR 0 0 0 0 0 0 0 0 0 0 0 0 0 0 0 0 0 0 0	5 0 15 40 3 41 0 6 0 81 0 - DNP - 0 0 0 59 0 0 0 0 59 0	5 0 15 38 3 22 0 6 0 0 28 0 0 0 0 0 0 0 0 0 0 0 0 0 0 0 0	0 0 0 0 0 0 0 0 0 0 0 1 1 0 0 0 0 0 0 0	0 0 0 0 0 0 0 0 0 0 0 0 0 0 0 0 0 0 0	0 0 0 0 0 0 0 0 0 0 0 0 0 0 0 0 0 0 0	0 0 0 0 0 0 0 0 0 0 0 0 0 0 0 0 0 0 0	THE CO.
Opponent Temple Northwestern North Carolina A&T Kansas Virginia Georgia Tech' North Carolina Miami Boston College Virginia Tech Pittsburgh Wake Forest UCF Opponent Temple North Carolina A&T Kansas Virginia Georgia Tech' North Carolina A&T Kansas Virginia Georgia Tech' North Carolina Miami Boston College Virginia Georgia Tech' North Carolina Miami Boston College Virginia Tech Pittsburgh Wake Forest UCF	1 0 1 2 1 3 0 5 0 0 5 0 0 0 0 0 0 0 0 0 0 0 0 0 0	5 0 15 40 3 41 0 6 0 81 0 - DNP - 0 Vds 0 0 0 0 0 0 0 0 0 0 0 0 0 0 0 0 0 0 0	5 0 15 38 3 22 0 6 6 0 28 0 0 0 0 0 0 0 0 0 0 0 0 0 0 0 0 0	0 0 0 0 0 0 0 0 0 0 0 0 0 0 0 0 0 0 0	0 0 0 0 0 0 0 0 0 0 0 0 0 0 0 0 0 0 0	0 0 0 0 0 0 0 0 0 0 0 0 0 0 0 0 0 0 0	0 0 0 0 0 0 0 0 0 0 0 0 0 0 0 0 0 0 0	TI

Year	G/GS	Rec	Yards	Avg.	TD	Lg
2020	11/0	4	25	6.25	0	13
2021	12/0	17	115	6.76	0	18
2022	12/1	14	191	13.64	1	38
Total	35/1	35	331	9.45	1	38
Year	G/GS	Rush	Yards	Avg.	TD	Lg
2020	11/0	0	0	-	0	-
2021	12/0	1	4	4.00	0	4
2022	12/1	0	0	-	0	-
Total	35/1	1	4	4.00	0	4
Year	G/GS	PR	Yards	Avg.	TD	Lg
2020	11/0	7	55	7.86	0	21
2021	12/0	0	0	-	0	0
2022	12/1	0	0	-	0	0
Total	35/1	7	55	7.86	0	21
Year	G/GS	KOR	Yards	Avg.	TD	Lg
2020	11/0	0	0	-	0	0
2021	12/0	1	13	13.00	0	13
2022	12/1	6	130	21.66	0	33
Total	35/1	7	143	20.42	0	33



26William Robertson

WR • 6-1, 194 • SR.
MONTGOMERY, ALA.
MONTGOMERY ACADEMY

2023: Returning wide receiver ... in one career game, has played one snap.

2022: Did not see game action.

2021: Did not see game action.

2020: Played in one game against Charlotte ... on the field for one snap.

PRIOR TO DUKE: Lettered four years at Montgomery Academy under head coach Gary Nelson ... reached the state playoffs all four seasons ... totaled 122 catches for 1,981 receiving yards and 18 TDs ... first team all-city and all-metro as a junior and senior ... named second-team all-state after amassing 900 receiving yards and eight TDs as a senior ... graduated as the school record holder for receptions in a season (62), career receptions (122) and career reception yards (1,981) ... also recorded 68 and 89 tackles, respectively, during junior and senior seasons ... added three INTs as a senior ... team captain as a junior and senior.

PERSONAL: Born December 11, 2001 ... majoring in neuroscience while minoring in chemistry ... son of John (Doug) and Cathryn Robertson ... mother played tennis at Methodist University (1992-93) ... father graduated from Duke in 1992.

Miami

Florida State



Kimari Robinson

CB • 5-10, 178 • FR. MIRAMAR, FLA. ST. THOMAS AQUINAS SCHOOL

2023: Incoming cornerback.

PRIOR TO DUKE: Lettered three years at St. Thomas Aquinas School under head coach Roger Harriott ... rated a three-star prospect by ESPN.com, 247Sports.com and Rivals.com ... listed as the No. 105 and No. 109 cornerback in the country by 247Sports.com and ESPN. com, respectively ... charted as the No. 146 prospect from the state of Florida according to 247Sports.com ... recorded 65 tackles, two forced fumbles, 20 PBUs, and one INT ... helped St. Thomas Aquinas to a 28-1 ledger over final two seasons with two state championships.

PERSONAL: Born February 25, 2005 ... son of Ian Henderson and Kimberly Robinson-Henderson.



Jack Ronilo LS • 6-1, 206 • FR. BIRMINGHAM, ALA.

2023: Incoming long snapper.

PRIOR TO DUKE: Lettered two seasons at Oak Mountain under head coach Tyler Crane ... was perfect on all snaps during final two seasons ... ranked as the No. 8 overall snapper in the country by Kohls Professional Camps ... also lettered two seasons in basketball, helping Oak Mountain to an elite 8 appearance during junior year.

PERSONAL: Born October 7, 2004 ... son of Billy and Beth Ronilo.



Terry Simmons Jr.

DT • 6-2, 304 • FR. SAVANNAH, GA. **CALVARY DAY SCHOOL**

2023: Incoming defensive tackle.

PRIOR TO DUKE: Lettered four years at Calvary Day School under head coach Mark Stroud ... rated a three-star prospect by ESPN.com, 247Sports.com and Rivals.com ... listed as the No. 26 defensive tackle in the country by Rivals.com ... charted as the No. 46 prospect from the state of Georgia according to Rivals.com ... over final three years, recorded 139 tackles, 61 TFLs, and 16 sacks ... helped Calvary Day School to a 39-11 ledger and three consecutive playoff appearances ... named four-time all-region pick, and three-time all-state and allcity choice ... also lettered three seasons in E sports.

PERSONAL: Born March 6, 2005 ... son of Terry Simmons Sr. and Andrea Wiggins.



40 **Ryan Smith**

DE • 6-2, 232 • SR. ACWORTH, GA. **HARRISON HIGH SCHOOL**

2023: Returning defensive end ... in 30 career games (1 start), compiled 24 tackles, 4.0 TFL, 2.0 sacks, one PBU, two forced fumbles and one blocked punt ... recorded 2+ tackles in six games, including a career-high three against Wake Forest (2021), Miami (2021), Georgia Tech (2022), Pittsburgh (2022), and UCF (2022) ... posted one forced fumble against Wake Forest (2021) and UCF (2022) ... secured 1.0 sack against Pittsburgh (2022) and UCF (2022) ... has played 517 career snaps.

2022: Recipient of the team's Special Teams Player of the Year Award ... saw action in all 13 games ... compiled 13 tackles, 3.0 TFL, 2.0 sacks, one forced fumble and one blocked kick ... registered 2+ tackles in three games, including a season-high three tackles against Georgia Tech, Pittsburgh and UCF ... earned one forced fumble and 1.0 sack against UCF in the Military Bowl to rank tied for first and tied for third, respectively on Duke's bowl game charts ... blocked one punt against Virginia ... on the field for 346 snaps ... transitioned from linebacker to defensive end during the spring.

2021: Played in 10 games, making one start against Virginia Tech ... garnered 2+ tackles in three contests, including a season-high three against Wake Forest and Miami ... lone TFL and sack came versus Virginia ... registered one PBU and caused fumble against Wake Forest ... on the field for 107 snaps.

2020: Played in seven games ... saw action against Virginia Tech, Syracuse, Charlotte, North Carolina, Georgia Tech, Miami and Florida State ... recorded one tackle against Charlotte ... on the field for 64 snaps.

PRIOR TO DUKE: Lettered three years at Harrison under coach Matt Dickmann ... consensus three-star prospect by ESPN.com, 247Sports.com and Rivals.com ... listed by 247Sports.com as the No. 70 inside linebacker in the nation ... compiled 393 tackles, three sacks, three INT, four forced fumbles, and four PBUs ... named defensive player of the year, all-region and all-county ... helped Harrison to a 33-7 record over three-year career, including the state championship and 15-0 record in 2019 ... also lettered in track & field.

PERSONAL: Born September 17, 2002 ... majoring in political science while minoring in sociology ... son of Robert and Gwendolyn Smith.

STATISTICS										
2020										
Opponent	Solo	Ast	Total	TFL	QBS	INT	PBU	CF	FR	QBH
Notre Dame		- DNP -	-							
Boston College		- DNP -	-							
Virginia		- DNP -	-							
Virginia Tech	0	0	0	0.0-0	0.0-0	0	0	0	0	0
Syracuse	0	0	0	0.0-0	0.0-0	0	0	0	0	0
NC State		- DNP -	-							
Charlotte	1	0	1	0.0-0	0.0-0	0	0	0	0	0
North Carolina	0	0	0	0.0-0	0.0-0	0	0	0	0	0
Georgia Tech	0	0	0	0.0-0	0.0-0	0	0	0	0	0

0.0-0

0.0-0

2021										
Opponent	Solo	Ast	Total	TFL	QBS	INT	PBU	CF	FR	QBH
Charlotte		– DNP –								
North Carolina A&T	0	0	0	0.0-0	0.0-0	0	0	0	0	0
Northwestern		– DNP –								
Kansas	0	0	0	0.0-0	0.0-0	0	0	0	0	0
North Carolina	0	0	0	0.0-0	0.0-0	0	0	0	0	0
Georgia Tech	0	0	0	0.0-0	0.0-0	0	0	0	0	0
Virginia	1	0	1	1.0-7	0.0-0	0	0	0	0	0
Wake Forest	2	1	3	0.0-0	0.0-0	0	1	1	0	0
Pittsburgh	1	0	1	0.0-0	0.0-0	0	0	0	0	0
Virginia Tech¹	0	0	0	0.0-0	0.0-0	0	0	0	0	0
Louisville	0	2	2	0.0-0	0.0-0	0	0	0	0	0
Miami	0	3	3	0.0-0	0.0-0	0	0	0	0	0

2022										
Opponent	Solo	Ast	Total	TFL	QBS	INT	PBU	CF	FR	QBH
Temple	1	0	1	0.0-0	0.0-0	0	0	0	0	0
Northwestern	0	1	1	0.0-0	0.0-0	0	0	0	0	0
North Carolina A&T	0	0	0	0.0-0	0.0-0	0	0	0	0	0
Kansas	0	1	1	0.0-0	0.0-0	0	0	0	0	0
Virginia	0	0	0	0.0-0	0.0-0	0	0	0	0	0
Georgia Tech	3	0	3	1.0-2	0.0-0	0	0	0	0	0
North Carolina	0	0	0	0.0-0	0.0-0	0	0	0	0	0
Miami	0	0	0	0.0-0	0.0-0	0	0	0	0	0
Boston College	0	0	0	0.0-0	0.0-0	0	0	0	0	0
Virginia Tech	0	0	0	0.0-0	0.0-0	0	0	0	0	0
Pittsburgh	2	1	3	1.0-8	1.0-8	0	0	0	0	0
Wake Forest	0	1	1	0.0-0	0.0-0	0	0	0	0	0
UCF	1	2	3	1.0-6	1.0-6	0	0	1	0	0

Year	G/GS	Solo	Ast	Total	TFL	QBS	INT	PBU	CF	FR	QBH
2020	7/0	1	0	1	0.0-0	0.0-0	0	0	0	0	0
2021	10/1	4	6	10	1.0-7	0.0-0	0	1	1	0	0
2022	13/0	7	6	13	3.0-16	2.0-14	0	0	1	0	0
Total	30/1	12	12	24	4.0-23	2.0-14	0	1	2	0	0

NOTE: Blocked one punt against Virginia, 2022



2 <u>Jaylen Stinson</u>

S • 5-8, 177 • SR. OPELIKA, ALA. OPELIKA HIGH SCHOOL

2023: Returning starting safety ... preseason All-ACC selection by Athlon Sports (1st team), Pro Football Focus (1st team) and Phil Steele's College Football Preview (3rd team) as a kickoff return specialist ... also a preseason All-ACC selection by Athlon Sports (3rd team) and Pro Football Focus (1st team) at safety ... in 36 career games (18 starts), has compiled 129 tackles, 2.5 TFL, 1.0 sack, two INTs, four PBUs, one forced fumble, two fumble recoveries, one QB pressure and one muffed punt recovery for a TD ... added 66 kickoff returns for 1,553 yards (23.53) with two scores ... has earned 2+ tackles in 30 contests and 4+ tackles in 15 games ... posted a career-best 11 tackles against Northwestern in 2022 ... garnered a career-best 1.5 TFL against North Carolina A&T in 2022 ... recovered a muffed punt for a TD against Virginia Tech in 2020 ... notched lone casued fumble against Northwestern and fumble recoveries against Virginia Tech (2020) and Kansas (2022) ... carded a careerhigh two INTs against Miami in 2022 ... secured a career-high seven kickoff returns for 195 yards against Pittsburgh in 2021 ... posted two kickoff returns for TDs versus Pittsburgh (86 yards) and Miami (94 yards) in 2021 ... earned 100+ kickoff return yards on three occasions against Georgia Tech (2020), Pittsburgh (2021) and Miami (2021) ... has played 1,908 career snaps ... enters 2023 riding a 27-game tackle streak, dating back to Dec. 5, 2020 ... enters 2023 ranking seventh on Duke's all-time career chart for kickoff returns, kickoff return vards, and kickoff return average.

2022: Started all 13 games ... registered 74 tackles, 1.5 TFL, 1.0 sack, two INTs, one PBU, one QB pressures, one fumble recovery and one forced fumble ... added a team-leading 15 punt returns for 380 yards (25.33) ... finished tied for first on the team in INTs and third in tackles ... teamed with S Darius Joiner and LB Shaka Heyward to make Duke one of three schools in the ACC with at least three players with 74+ tackles, joining Boston College and N.C. State ... carded 2+ tackles in all 13 contests and 4+ tackles in 11 games ... notched a season-high 11 tackles versus Northwestern ... registered a season-best 1.5 TFL against North Carolina A&T ... recorded a career-high two INTs at Miami ... logged lone caused fumble against Northwestern and one forced fumble against Kansas ... carded a season-best three kickoff returns against Virginia and Wake Forest ... tallied a year-high 82 return yards against the Demon Deacons ... recorded a season- and team-long 67 yard return against North Carolina A&T ... had six plays (all kickoff returns) that covered 20+ yards ... selected the Paycom Jim Thorpe Award Player of the Week and ACC Defensive Back of the Week after logging 11 tackles, one forced fumble and one PBU to help Duke seal its victory over Northwestern ... on the field for team-high 1,014 snaps.

2021: Honorable Mention All-ACC selection as a kick return specialist ... Third Team All-ACC selection by Phil Steele ... recipient of the team's Bill Keziah Award as the team's top special teams player ... saw action in all 12 games, making five starts against North Carolina, Georgia Tech, Wake Forest, Louisville and Miami ... registered 43 tackles, 1.0 TFL and three PBUs ... led team with 34 kickoff returns for 818 yards (24.06) with two TDs ... posted 2+

tackles in every contest, including a season-high eight tackles against Kansas ... recorded TFL against North Carolina ... tallied PBUs against Northwestern, North Carolina and Virginia ... notched a 94- and 86-yard kickoff return for a TD against Miami and Pittsburgh, respectively ... selected the ACC Specialist of the Week on Nov. 9, 2021 after returning seven kickoffs for 195 yards with one TD versus Pittsburgh ... return yards ranked as the fifth-highest single-game total in program history ... led the ACC in kickoff returns and yards, while ranking second in the nation in both categories ... on the field for 643 snaps.

2020: Recipient of the team's Bill Keziah Award as the team's top special teams player ... saw action in all 11 games ... accumulated 12 tackles and one fumble recovery ... registered 17 kickoff returns for a team-high 355 yards (20.88) ... earned a season-high two tackles on five different occasion ... recovered a muffed punt for a TD against Virginia Tech ... helped Duke's punt return coverage unit limit opponents to only 12 punt return yards on 16 attempts (0.75) ... on the field for 251 snaps.

PRIOR TO DUKE: Lettered three years at Opelika under coach Erik Speakman ... consensus three-star prospect by *ESPN.com*, *247Sports.com* and *Rivals.com* ... charted by *247Sports.com* as the No. 62 athlete in the nation ... compiled 221 tackles, four INTs, eight TDs, two forced fumbles and two blocked field goals in final three years ... selected to participate in the 2019 Alabama-Mississippi All-Star Game ... three-time all-area selection and two-time all-state pick ... helped Opelika to three consecutive state playoff appearances ... also lettered in track & field, winning the 2019 state championship in the javelin.

PERSONAL: Born September 14, 2001 ... majoring in visual and media studies while minoring in sociology ... son of Brian and Keisha Stinson.

STATISTICS

2020										
2020										
Opponent	Solo	Ast	Total	TFL	QBS	INT	PBU	CF	FR	QBH
Notre Dame	0	0	0	0.0-0	0.0-0	0	0	0	0	0
Boston College	1	1	2	0.0-0	0.0-0	0	0	0	0	0
Virginia	0	0	0	0.0-0	0.0-0	0	0	0	0	0
Virginia Tech	0	1	1	0.0-0	0.0-0	0	0	0	1	0
Syracuse	2	0	2	0.0-0	0.0-0	0	0	0	0	0
NC State	0	1	1	0.0-0	0.0-0	0	0	0	0	0
Charlotte	1	1	2	0.0-0	0.0-0	0	0	0	0	0
North Carolina	0	0	0	0.0-0	0.0-0	0	0	0	0	0
Georgia Tech	0	0	0	0.0-0	0.0-0	0	0	0	0	0
Miami	2	0	2	0.0-0	0.0-0	0	0	0	0	0
Florida State	2	0	2	0.0-0	0.0-0	0	0	0	0	0

Opponent	KOR	Yds	Lg	TD	PR	Yds	Lg	TD
Notre Dame	0	0	0	0	0	0	0	0
Boston College	0	0	0	0	0	0	0	0
Virginia	0	0	0	0	0	0	0	0
Virginia Tech	2	39	27	0	0	0	0	0
Syracuse	1	17	17	0	0	0	0	0
NC State	4	75	22	0	0	0	0	0
Charlotte	0	0	0	0	0	0	0	0
North Carolina	0	0	0	0	0	0	0	0
Georgia Tech	6	145	40	0	0	0	0	0
Miami	1	23	23	0	0	0	0	0
Florida State	3	56	21	0	0	0	0	0

2021

Opponent	Solo	Ast	Total	TFL	QBS	INT	PBU	CF	FR	QBH
Charlotte	2	0	2	0.0-0	0.0-0	0	0	0	0	0
North Carolina A&T	0	2	2	0.0-0	0.0-0	0	0	0	0	0
Northwestern	0	2	2	0.0-0	0.0-0	0	1	0	0	0
Kansas	4	4	8	0.0-0	0.0-0	0	0	0	0	0
North Carolina ¹	2	0	2	1.0-1	0.0-0	0	1	0	0	0
Georgia Tech ²	1	1	2	0.0-0	0.0-0	0	0	0	0	0
Virginia	1	1	2	0.0-0	0.0-0	0	1	0	0	0
Wake Forest ³	4	0	4	0.0-0	0.0-0	0	0	0	0	0
Pittsburgh	2	1	3	0.0-0	0.0-0	0	0	0	0	0
Virginia Tech	3	0	3	0.0-0	0.0-0	0	0	0	0	0
Louisville ⁴	5	1	6	0.0-0	0.0-0	0	0	0	0	0
Miami ⁵	4	3	7	0.0-0	0.0-0	0	0	0	0	0

Opponent	KOR	Yds	Lg	TD	PR	Yds	Lg	TD
Charlotte	3	66	25	0	0	0	0	0
North Carolina A&T	3	47	18	0	0	0	0	0
Northwestern	3	64	32	0	0	0	0	0
Kansas	0	0	0	0	0	0	0	0
North Carolina ¹	2	43	23	0	0	0	0	0
Georgia Tech ²	3	61	28	0	0	0	0	0
Virginia	2	37	22	0	0	0	0	0
Wake Forest ³	3	43	19	0	0	0	0	0
Pittsburgh	7	195	86	1	0	0	0	0
Virginia Tech	3	51	20	0	0	0	0	0
Louisville ⁴	3	80	28	0	0	0	0	0
Miami ⁵	2	131	94	1	0	0	0	0


2022										
Opponent	Solo	Ast	Total	TFL	QBS	INT	PBU	CF	FR	QBH
Temple ⁶	2	2	4	0.0-0	0.0-0	0	0	0	0	0
Northwestern ⁷	6	5	11	0.0-0	0.0-0	0	1	1	0	0
North Carolina A&T ⁸	5	1	6	1.5-2	1.0-1	0	0	0	0	0
Kansas ⁹	4	0	4	0.0-0	0.0-0	0	0	0	1	0
Virginia ¹⁰	1	4	5	0.0-0	0.0-0	0	0	0	0	0
Georgia Tech ¹¹	5	3	8	0.0-0	0.0-0	0	0	0	0	1
North Carolina ¹²	4	4	8	0.0-0	0.0-0	0	0	0	0	0
Miami ¹³	4	0	4	0.0-0	0.0-0	2	0	0	0	0
Boston College ¹⁴	2	1	3	0.0-0	0.0-0	0	0	0	0	0
Virginia Tech ¹⁵	3	2	5	0.0-0	0.0-0	0	0	0	0	0
Pittsburgh ¹⁶	5	4	9	0.0-0	0.0-0	0	0	0	0	0
Wake Forest ¹⁷	1	1	2	0.0-0	0.0-0	0	0	0	0	0
UCF ¹⁸	2	3	5	0.0-0	0.0-0	0	0	0	0	0

	Wan							
Opponent	KOR	Yds	Lg	TD	PR	Yds	Lg	TD
Temple ⁶	0	0	0	0	0	0	0	0
Northwestern ⁷	2	34	18	0	0	0	0	0
North Carolina A&T ⁸	1	67	67	0	0	0	0	0
Kansas ⁹	1	17	17	0	0	0	0	0
Virginia ¹⁰	3	69	28	0	0	0	0	0
Georgia Tech ¹¹	1	25	25	0	0	0	0	0
North Carolina ¹²	1	26	26	0	0	0	0	0
Miami ¹³	1	16	16	0	0	0	0	0
Boston College ¹⁴	2	44	25	0	0	0	0	0
Virginia Tech ¹⁵	0	0	0	0	0	0	0	0
Pittsburgh ¹⁶	0	0	0	0	0	0	0	0
Wake Forest ¹⁷	3	82	35	0	0	0	0	0
UCF ¹⁸	0	0	0	0	 0	0	0	0

Year	G/GS	Solo	Ast	Total	TFL	QBS	INT	PBU	CF	FR	QBH
2020	11/0	8	4	12	0.0-0	0.0-0	0	0	0	1	0
2021	12/5	28	15	43	1.0-1	0.0-0	0	3	0	0	0
2022	13/13	44	30	74	1.5-2	1.0-1	2	1	1	1	1
Total	36/18	80	49	129	2.5-3	1.0-1	2	4	1	2	1

Year	G/GS	KOR	Yards	Avg.	TD	Lg
2020	11/0	17	355	20.88	0	40
2021	12/5	34	818	24.06	2	94
2022	13/13	15	380	25.33	0	67
Total	36/18	66	1,553	23.53	2	94

NOTE: Recovered one muffed punt for a TD against Virginia Tech, 2020 NOTE: Returned one kickoff 86 yards for a TD against Pittsburgh, 2021 NOTE: Returned one kickoff 94 yards for a TD against Miami, 2021



20DaShawn Stone

S • 6-3, 187 • FR.
ASHEVILLE, N.C.
A.C. REYNOLDS HIGH SCHOOL

2023: Incoming safety.

PRIOR TO DUKE: Lettered four years at A.C. Reynolds under head coach Shane Law ... rated a three-star prospect by ESPN.com, 247Sports.com and Rivals.com ... listed as the No. 55 safety in the country by ESPN.com ... charted as the No. 24 and No. 29 prospect from the state of North Carolina according to ESPN.com and 247Sports.com, respectively ... over last three seasons, compiled 220 tackles and eight INTs ... helped A.C. Reynolds to a 42-11 ledger and four consecutive playoff appearances ... three-time all-conference choice and a 2022 Shrine Bowl selection.

PERSONAL: Born March 13, 2005 ... son of Dewayne and Misty Beck.



86Hayes Sutton

WR • 6-1, 197 • GR.
NORCROSS, GA.
NORCROSS HIGH SCHOOL (BROWN)

2023: Graduate transfer from Brown University ... selected a 2021 Third Team All-Ivy League recipient and a 2022 Fourth Team All-Ivy League honoree by *Phil Steele Publications* ... saw action in 29 career games (20 starts) with the Bears ... recorded 119 career receptions for 1,130 yards (9.50) with 10 TDs ... added three kickoff returns for 27 yards (9.00) and two punt returns for six yards (3.00) ... tallied 30+ receiving yards in 17 games and 50+ yards in 10 contests ... posted a career-high 107 receiving yards at Central Connecticut in 2022 ... earned 4+ receptions on 14 occasions, including a career-high 11 at Princeton in 2022 ... had a career-best three TD game against Cornell in 2021.

PRIOR TO DUKE: Four-year member of the football program at Brown University in 2019-20-21-22 (2020 season was canceled due to COVID-19) ... selected a 2022 Fourth-Team All-Ivy League honoree by Phil Steele Publications ... recipient of Brown's Charles E. Young-Hillhouse Ltd. Award, which is presented in the memory of Charles E. Young, Jr. to a willing and enthusiastic worker who helped guide outstanding student-athletes to Brown ... saw action in 29 career games (20 starts) with the Bears ... recorded 119 career receptions for 1,130 yards (9.50) with 10 TDs ... added three kickoff returns for 27 yards (9.00) and two punt returns for six yards (3.00) ... tallied 30+ receiving yards in 17 games and 50+ yards in 10 contests ... posted a career-high 107 receiving yards at Central Connecticut in 2022 ... earned 4+ receptions on 14 occasions, including a career-high 11 at Princeton in 2022 ... had a career-best three TD game against Cornell in 2021 ... connected with QB Jake Willcox for a career-long 60-yard TD reception against Central Connecticut State in 2022 ... finished second on the team in receptions (47) and receiving yards (437), while being tied for first in TDs with three during the 2022 season ... led the team junior year in receptions (57) and was second and third on the squad in TDs (seven) and receiving yards (530), respectively ... lettered three years at Norcross under coach Kieth Maloff ... carded 36 receptions for 500 yards during senior season ... helped Norcross to a 23-12 record during tenure, including three consecutive playoff appearances ... was named the team's offensive player of the year ... recipient of the team's weight training award for hardest worker in the weight room at the conclusion of junior season ... also lettered one season in golf and lacrosse.

PERSONAL: Born March 21, 2001 ... graduated from Brown in May 2023, with a degree in business entrepreneur and organizational studies ... currently pursuing a master's in management studies from Duke's Fuqua School of Business ... son of Brian Sutton and Allison Joiner.



Jake TaylorTE • 6-5, 235 • R-FR.
APEX. N.C.

CARDINAL GIBBONS HIGH SCHOOL

2023: Returning tight end.

2022: Did not see game action.

PRIOR TO DUKE: Lettered three seasons at Cardinal Gibbons under head coach Steven Wright ... rated a three-star prospect by ESPN.com, 247Sports.com and Rivals.com ... listed as the No. 30 tight end in the country by ESPN.com ... ranked as the No. 31 and No. 34 prospect from the state of North Carolina by ESPN.com and 247Sports.com ... recorded 35 receptions for 577 yards with eight TDs in 22 games ... helped Cardinal Gibbons to a 35-6 record, including the 2021 4A state championship ... named NCPreps.com First Team All-State, Cap 6 all-conference and an honorary captain ... also lettered in basketball and track & field.

PERSONAL: Born August 29, 2003 ... son of Jeff and Stacie Taylor ... father letter three seasons in football (1991-92, 95) at Slippery Rock University ... uncle, Mike Steinbaugh, played nose guard at Duke (1996-97-98-99) ... sister, Makenzie, played one season in volleyball at N.C. State University (2020).



Donald TomlinQB • 6-2, 206 • FR.

COLUMBIA, S.C.

RIDGE VIEW HIGH SCHOOL

2023: Incoming quarterback.

PRIOR TO DUKE: Lettered all four seasons at Ridge View under head coach Derek Howard ... dual-threat QB ... led Ridge View to an 8-1 record as a senior starter ... named team captain and garnered SCISA Regional 3A honors ... went 115-of-179 on pass attempts for 1,400 yards with 14 TDs, while adding 500 yards rushing and three TDs during junior season ... also lettered three years in track & field, and two years in basketball and sporting clays ... state champion during sophomore season in the long jump and 400-meter dash.

PERSONAL: Born March 9, 2004 ... son of Don and Rachelle Tomlin ... mother competed in cross country and track & field at College of Charleston ... paternal grandfather, Don Tomlin, played football (1935) and baseball (1935-36-37) at the University of South Carolina.



43 <u>Semaj Turner</u>

DE • 6-3, 256 • FR.
WINSTON-SALEM, N.C.
RONALD WILSON REAGAN HIGH SCHOOL

2023: Incoming defensive end ... enrolled at Duke in January, 2023.

PRIOR TO DUKE: Lettered four years at Ronald Wilson Reagan under head coach Josh Mc-Gee ... rated a three-star prospect by *ESPN.com*, *247Sports.com* and *Rivals.com* ... listed as the No. 59 strongside defensive end in the country by *Rivals.com* ... charted as the No. 21, No. 21, and No. 25 prospect from the state of North Carolina according to *ESPN.com*, *Rivals.com* and *247Sports.com*, respectively ... during final two seasons, compiled 165 tackles, 26 TFLs, 32 sacks and one caused fumble ... helped Ronald Wilson Reagan to a 28-14 ledger and three playoff appearances ... two-time team captain and defensive MVP ... as a junior, named Central Piedmont 4A Defensive Player of the Year after setting school record with 17.5 sacks ... participated in the 2021 Adidas National Combine, earning first team honors at the event ... a 2022 Shrine Bowl selection as a senior ... first team all-state and all-area

PERSONAL: Born January 21, 2005 ... son of Darrell and Cleopatra Turner.



Khilan Walker
CB • 5-9, 168 • SR.
NESBIT, MISS.
LEWISBURG HIGH SCHOOL

2023: Returning cornerback.

2022: Did not see game action.

2021: Did not see game action.

2020: Did not see game action.

PRIOR TO DUKE: Three-year letterwinner at Lewisburg under head coach Matthew Gehrke ... totaled 95 tackles, 30 PBUs, seven forced fumbles and five INTs ... earned all-region honors as a junior and senior ... lettered three seasons in basketball and all four years in track ... placed sixth in the state in the 4x400 and eighth in the state in the 400-meter sprint.

PERSONAL: Born October 5, 2001 ... majoring in political science while minoring in African & African American studies and pursuing a certificate in philosophy, politics, and economics ... son of Keith Patton and Teela Walker.



11 Mehki Wall

WR • 5-9, 173 • R-FR. GREENSBORO, N.C. DUDLEY HIGH SCHOOL

2023: Returning wide receiver ... in one career game, has played one snap.

2022: Appeared in one game against North Carolina A&T \dots on the field for one snap \dots enrolled at Duke in January, 2022.

PRIOR TO DUKE: Lettered four seasons at Dudley under coach Steven Davis Sr. ... rated a three-star prospect by ESPN.com, 247Sports.com and Rivals.com ... listed as the No. 75 wide receiver in the country by 247Sports.com ... ranked as the No. 13 and No. 16 prospect from the state of North Carolina by 247Sports.com and ESPN.com, respectively ... led Dudley to a 43-10 record and four consecutive state playoff appearances, including the NCHSAA 3A state championship as a senior ... recorded 6,939 career all-purpose yards, including 2,589 receiving yards, and 47 career TDs ... added 3,552 return yards and 12 TDs ... found the end zone 20 times as a senior en route to a state championship, amassing 1,014 receiving yards, 279 rushing yards, 39 passing yards and 892 return yards ... invited to the 2021 N.C. Shrine Bowl and Carolina Bowl ... ranked among the top in NCHSAA history in numerous special teams categories: first in single-season punt return average (33.2), tied for first in career punt returns for TDs (nine) and second in career total returns for TDs (12) ... three-time all-conference and all-area special teams player of the year ... NCPreps.com three-time allstate selection ... lettered four years in track & field and was a two-time NCHSAA 3A state champion in 110m hurdles ... prior to high school, was the 13u national champion in 200m hurdles at the USATF Junior Olympics.

PERSONAL: Born August 24, 2004 ... son of Michael and Velvet Wall ... father played football at North Carolina Central University (1995-96-97-98), and graduated ranking third all-time in career passes defended with 55 (46 breakups and nine interceptions) ... cousin, Aaron Rouse, played football at Virginia Tech (2003-04-05-06) and was drafted by the Green Bay Packers in the third round of the 2006 NFL Draft.



Jordan Waters
RB • 6-0, 219 • GR.

FAIRMONT, N.C.
FAIRMONT HIGH SCHOOL

2023: Returning starting running back ... preseason All-ACC selection by *Pro Football Focus* (3rd team) ... in 38 career games (9 starts), has rushed 180 times for 871 yards (4.83) with 11 TDs with 23 receptions for 175 yards (7.60) and one score ... rushed a career-high 15 times against North Carolina (2022) and Virginia Tech (2022) ... garnered a career-best 91 rushing yards versus Northwestern (2022) and North Carolina (2022) ... logged 30+ receiving yards in 14 contests, including a career-long 70-yard scamper against Charlotte in 2020 ... registered 2+ receptions in five contests, including a career-high five against Georgia Tech in 2022 ... accumulated a career-high 40 yards receiving versus Charlotte in 2021 ... has notched two multi-score games against Northwestern (2) and North Carolina (2) in 2022 ... had seven plays (five rushing and two receiving) that covered 20+ yards, including two for a TD ... totaled 72 points from 11 rushing TDs and one receiving score ... has played 652 career snaps.

2022: Played in all 13 games, making nine starts ... compiled 123 rushes for 566 yards (4.60) with eight TDs and 16 receptions for 106 yards (6.63) ... placed second on the team in rush attempts, rushing yards and rushing TDs, while sitting third in scoring with 48 points ... rushed 4+ times in 12 contests and 10+ times in eight games ... posted a season-best 15 carries on two occasions against North Carolina and Virginia Tech ... broke free for a year-best 42-yard

TD scamper against Northwestern ... carded 30+ rushing yards on 10 occasions ... recorded a season-best five receptions against Georgia Tech and a year-long 19-yard reception versus Miami ... notched two multi-score games against Northwestern (2) and North Carolina (2) ... secured additional rushing TDs against Kansas, Virginia, Miami, and Boston College ... had three plays (all rushing) covering 20+ yards, including two for a TD ... joined Riley Leonard (699), Jaquez Moore (508), and Jaylen Coleman (480) to form the first quartet in Duke history to post 400+ rushing yards in a single-season ... coupled with Leonard (13), Moore (5), and Coleman (4) to form the first foursome in Blue Devil history to compile 4+ rushing TDs in a single-season ... on the field for 396 snaps.

2021: Played in 10 games ... finished with 39 rushing attempts for 197 yards (5.05) with one TD ... added six receptions for 76 yards (12.67) and one score ... earned 2+ rushes in seven games, including a season-best 11 against Kansas ... recorded a season-high 65 rushing yards versus Charlotte, including a season-long 30-yard catch ... registered lone rushing score against Kansas ... posted a season-high two receptions versus Charlotte and Northwestern ... accumulated a season-best 40 receiving yards against the 49ers, with one TD ... on the field for 125 snaps.

2020: Played in all 11 games ... recorded 16 rushing attempts for 100 yards (6.25) ... ranked third on the team in rushing yardage ... tallied 78 yards on five carries, both season highs, versus Charlotte ... also recorded a season-long 70-yard rush and a two-yard TD against the 49ers ... carded a two-yard TD run against North Carolina ... on the field for 120 snaps.

2019: Played in four games versus Alabama, Middle Tennessee, Pittsburgh and Georgia Tech ... registered two carries for eight yards (4.00) ... on the field for 11 snaps.

PRIOR TO DUKE: Lettered four years at Fairmont under coaches Kevin Inman and Mark Hail ... consensus three-star prospect by ESPN.com, 247Sports.com and Rivals.com ... the No. 121 wide receiver in the country as ranked by ESPN.com ... selected to play in the Shrine Bowl of the Carolinas, becoming the second Fairmont player to receive the honor and the first from Robeson County since Lumberton's Jermaine Kesler in 2009 ... earned first team All-Three Rivers Conference accolades as a junior and senior and netted all-conference honors all four years ... News 13 All-Blitz Team honoree following senior season ... four-time all-county selection ... recorded more than 2,300 yards of total offense with 29 TDs as a senior ... completed 66-of-124 passes for 827 yards and six TDs while rushing 106 times for 1,227 yards and 20 scores ... as a junior, totaled 75 receptions for 976 yards and nine TDs.

PERSONAL: Born December 18, 2000 ... graduated from Duke in May 2023, with a sociology degree and a minor in psychology ... enrolled in Duke's continuing studies program ... son of Donald Waters and Tonya Fleming ... cousin, Darius Leonard, earned four letters (2014-15-16-17) as a linebacker at South Carolina State University, received a pair of Mid-Eastern Athletic Conference (MEAC) Defensive Player of the Year honors and garnered three All-MEAC accolades before being selected in the second round of the 2018 NFL Draft by the Indianapolis Colts and setting the Colts single-season record for tackles.

STATIST	ICS
---------	-----

2020

Florida State

JIAIIJIIUJ								
2019								
Opponent	Rush	Yds	Lg	TD	Rec	Yds	Lg	TD
Alabama	0	0	0	0	0	0	0	0
North Carolina A&T		– DNP -	-					
Middle Tennessee	1	7	7	0	0	0	0	0
Virginia Tech		– DNP -	-					
Pittsburgh	1	1	1	0	0	0	0	0
Georgia Tech	0	0	0	0	0	0	0	0
Virginia		– DNP -	-					
North Carolina		– DNP -	-					
Notre Dame		– DNP -	-					
Syracuse		– DNP -	-					
Wake Forest		– DNP -	-					
Miami		– DNP -	-					

Opponent Rush Yds TD Rec Yds TD Lq Lq Notre Dame 0 0 0 0 **Boston College** 1 6 6 0 -7 0 0 Virginia 3 10 0 0 0 0 0 5 Virginia Tech 0 0 0 0 0 0 0 0 0 Syracuse 0 0 0 0 0 0 NC State 0 0 0 O 0 0 0 Charlotte 78 70 0 0 0 0 North Carolina 0 0 0 0 Georgia Tech 0 0 0 0 0 0 0 0 Miami 0 0

0

Rec	Yds		
•		Lg	TD
2	40	43	1
0	0	0	0
2	6	5	0
1	19	19	0
0	0	0	0
0	0	0	0
0	0	0	0
0	0	0	0
1	11	11	0
0	0	0	0
	2 1 0 0 0	0 0 2 6 1 19 0 0 0 0 0 0	0 0 0 2 6 5 1 19 19 0 0 0 0 0 0 0 0 0 0 0 1 11 11

2022								
Opponent	Rush	Yds	Lg	TD	Red	Yds	Lg	TD
Temple	5	32	19	0	1	14	14	0
Northwestern ¹	10	91	42	2	1	9	9	0
North Carolina A&T ²	10	51	29	0	1	10	10	0
Kansas ³	13	41	8	1	3	20	12	0
Virginia	13	33	12	1	1	6	6	0
Georgia Tech⁴	7	24	6	0	5	21	12	0
North Carolina⁵	15	91	38	2	1	1	1	0
Miami ⁶	10	47	16	1	1	19	19	0
Boston College ⁷	11	51	13	1	2	6	5	0
Virginia Tech ⁸	15	61	14	0	0	0	0	0
Pittsburgh ⁹	7	35	12	0	0	0	0	0
Wake Forest	4	4	3	0	0	0	0	0
UCF	3	5	3	0	0	0	0	0

i cai	0/03	Nusii	iaius	Avy.	שו	Ly
2019	4/0	2	8	4.00	0	7
2020	11/0	16	100	6.25	2	70
2021	10/0	39	197	5.05	1	30
2022	13/9	123	566	4.60	8	42
Total	38/9	180	871	4.83	11	70
Year	G/GS	Rec	Yards	Avg.	TD	Lg
Year 2019	G/GS 4/0	Rec 0	Yards O	Avg.	TD 0	Lg -
	-			Avg. - -7.0		Lg -
2019	4/0		0		0	Lg 43
2019 2020	4/0 11/0	0	0 -7	- -7.0	0	
2019 2020 2021	4/0 11/0 10/0	0 1 6	0 -7 76	-7.0 12.67	0 0 1	43



c/cs

Ruch

Voar

13 Jaden Watkins

CB • 6-0, 189 • R-FR. ASHEVILLE, N.C. ASHEVILLE SCHOOL

2023: Transitioned from wide receiver to cornerback during spring practice.

2022: Did not see game action ... enrolled at Duke in January, 2022.

PRIOR TO DUKE: Lettered four seasons at Asheville School under coach Shawn Bryson ... rated a three-star prospect by 247Sports.com and Rivals.com ... ranked as the No. 18 prospect from the state of North Carolina by Rivals.com ... had 88 receptions in final two years and finished with 2,739 all-purpose yards and 26 TDs ... compiled 1,309 receiving yards during senior season ... four-time all-conference and two-time all-state selection ... invited to play in the Carolina Bowl ... helped team to 24-10 record and two appearances in the state playoffs ... also competed in basketball and track & field, earning all-state honors in both.

PERSONAL: Born November 24, 2002 ... son of Mike Watkins and Janna Jones ... nickname is "Cash".



97<u>Wesley Williams</u>

DE • 6-3, 278 • R-FR.
GAINESVILLE, VA.
BATTLEFIELD HIGH SCHOOL

2023: Returning defensive end ... in one career game, has played 12 snaps.

2022: Recipient of the team's Defensive Scout Team Player of the Year Award ... played in one game against North Carolina A&T ... on the field for 12 snaps ... enrolled at Duke in January, 2022

PRIOR TO DUKE: Lettered four seasons at Battlefield under head coach Scott Girolmo ... three-star prospect by 247Sports.com and Rivals.com ... charted as the No. 16 prospect from the state of Virginia according to Rivals.com ... recorded 105 tackles, 32 TFL, 13.5 sacks, one INT, three forced fumbles and two TDs during senior season ... helped Battlefield to a 27-13 overall record, including a state semifinal appearance as a senior ... two-time first team all-district as a defensive end ... also lettered two seasons in basketball, earning honorable mention honors ... following senior year, named the recipient of the 30th annual Franklin D. Watkins Memorial Award, an honor presented to the nation's top African-American high school scholar-athlete, joining former Duke lettermen Zavier Carmichael, Rakavius Chambers, Matt Daniels, Mataeo Durant, Brandon Hill, Vince Oghobaase, and Deion Williams, along with current team members Jaylen Coleman, Jordan Moore, and Michael Reese as finalists for the award.

PERSONAL: Born September 22, 2004 ... son of Orson and Paula Williams ... cousin, Kaleb Oliver, lettered three seasons as a defensive back at Georgia Tech (2018-19-20) and one season at Western Kentucky University (2021) ... uncle, Jermaine Belin, lettered four seasons as an offensive lineman at Boise State University (1995-96-97-98), and earned All-Big West Conference honors in 1997.



98 Porter Wilson

P • 6-5, 231 • GR. AKRON, OHIO COPLEY HIGH SCHOOL

2023: Returning starting punter ... preseason All-ACC selection by *Phil Steele's College Football Preview* (2nd team) and *Athlon Sports* (3rd team) ... in 36 career games (all starts), has punted 160 times for 6,992 yards (43.70) with 59 boots downed inside the opponent 20-yard line against eight touchbacks ... has 41 punts of 50+ yards ... registered a careerlong 70-yard punt against Georgia Tech in 2020 ... has had one punt blocked (N.C. State; 2020) ... punted a career-high nine times on two occasions against Virginia Tech (2020; 409 yards) and North Carolina (2021; 395 yards) ... has played 173 career snaps ... enters 2023 second on Duke's all-time career chart for punting average and 11th for both punts and punting yards ... is eight punting yards away from becoming the 11th player in program history to reach 7,000+ career punting yards.

2022: Honorable Mention All-ACC selection ... Academic All-ACC and CSC Academic All-District honoree ... started in all 13 games ... punted 46 times for 1,984 yards (43.13) ... had 16 kicks downed inside the opponent 20-yard line against three touchbacks ... finished with 12 punts of 50+ yards ... in the ACC, ranked tied for fifth in punts downed inside the 20, sixth in punting average and punts of 50+ yards ... registered a season-long 64-yard punt against Kansas ... punted a season-high six times against Boston College and Pittsburgh ... one of just four punters in the ACC with at least 12 punts of 50+ yards and at least 15 punts downed inside the 20 ... was tabbed to the Ray Guy Award "Ray's 8" list after booting three punts for 136 yards (45.33) in Duke's win over Virginia Tech ... finished sixth on Duke's single-game chart for punting average (Kansas; 3-154, 51.30) ... in addition, placed ninth in the program's single-season list for punting average ... on the field for 47 snaps.

2021: Academic All-ACC selection ... started all 12 games ... punted 61 times for 2,732 yards (44.79) ... punting average and yardage total ranked third in the ACC and 24th and 23rd in the country, respectively ... had 22 kicks downed inside the opponent 20-yard line against three touchbacks ... finished with 17 punts of 50+ yards to tie for the fourth-highest total in the ACC ... registered a season-long 69-yard punt against North Carolina A&T ... punted a season-high nine times against North Carolina ... one of just three punters in the ACC with at least 15 punts of 50+ yards and at least 20 punts downed inside the 20 ... also one of only two punters to rank among the league's top 10 in punting average with 60+ boots against three-or-less touchbacks ... was tabbed to the Ray Guy Award "Ray's 8" list following performances versus North Carolina A&T (3-160) and Virginia (5-234) ... on Duke's bowl game charts, Military Bowl totals rank second for punting average (42.75), tied for second for punts of 50+ yards (2), seventh for punting yards (171) and tied for seventh for punts (4) ... also recorded the third longest punt in Duke bowl history (57) ... on the field for 65 snaps.

2020: Second Team Freshman All-America pick by The Athletic ... Ray Guy Award semifinalist ... Academic All-ACC selection ... started all 11 games ... punted 53 times for 2,276 yards (42.94) ... added one kickoff for 58 yards against Georgia Tech ... ranked eighth in the ACC in punting average ... had 21 kicks downed inside the opponent 20-yard line against two touchbacks ... finished with 12 punts of 50+ yards to tie for the sixth-highest total in the ACC ... registered a season-long 70-yard punt against Georgia Tech, which tied for the longest boot in the ACC ... first career punt against Notre Dame traveled 60 yards ... had one punt blocked against N.C. State ... punted a season-high nine times against Virginia Tech to tie for the second most in a single game in the ACC and tie for the third most all-time on Duke's freshmen list ... accumulated 409 punting yards against the Hokies to rank fourth on the Duke freshmen charts ... one of just three punters in the ACC with at least 10 punts of 50+ yards and at least 20 punts downed inside the 20 ... also one of only three punters to rank among the league's top 10 in punting average with 45+ boots against two-or-less touchbacks ... was tabbed the ACC Co-Specialist of the Week on Dec. 5 after punting seven times for a total of 312 yards (44.57) against Florida State with four traveling 50+ yards and six pinned inside the 20-yard line ... also named to the Ray Guy Award "Ray's 4" list on Nov. 28 after booting six punts for 264 yards (44.0) against Georgia Tech ... finished second all-time on Duke's freshmen single-season chart in punting average and sixth in punting yards ... on the field for 61 snaps.

2019: Did not see game action.

PRIOR TO DUKE: Three-year letterman at Copley under coach Scott Chouinard ... a three-star prospect by ESPN.com and 247Sports.com ... the No. 12 punter in the country as ranked by 247Sports.com and listed as No. 20 by ESPN.com ... following senior year, named to the Ohio Prep Sportswriters Association Division II All-Ohio first team, MaxPreps All-Ohio High School first team defense and Akron Beacon Journal All-Star Team ... received first team all-district and first team All-Suburban League accolades as a senior ... as a senior, punted 46 times for 2,057 total yards (44.7), placed 21 punts inside the 20 and had 14-of-32 kickoffs result in touchbacks ... earned an invitation to the Kohl's 2017 Underclassman Challenge ... as a junior, averaged 41 yards per punt ... earned additional letters as a member of the track & field program, receiving second team All-Suburban League accolades in the discus as a junior.

PERSONAL: Born October 5, 2000 ... graduated from Duke in May 2023, with a sociology degree, a minor in psychology and a certificate in markets and management ... currently pursing a master's in management studies from Duke's Fuqua School of Business ... son of Jim and Kristin Wilson.

STATISTICS

2020									
Opponent	Punts	Yds	Avg.	Lg	Blk	TB	50+	FC	120
Notre Dame ¹	6	274	45.67	60	0	0	2	3	4
Boston College ²	4	159	39.75	47	0	0	0	0	1
Virginia ³	4	160	40.00	42	0	0	0	4	1_
Virginia Tech ⁴	9	409	45.44	63	0	0	4	1	3
Syracuse ⁵	1	47	47.00	47	0	0	0	0	0
NC State ⁶	5	187	37.40	45	1	0	0	0	1_
Charlotte ⁷	2	85	42.50	49	0	0	0	- 1	1
North Carolina ⁸	4	175	43.75	47	0	1	0	1	0
Georgia Tech ⁹	6	264	44.00	70	0	0	1	2	4
Miami ¹⁰	7	312	44.57	57	0	1	4	0	6
Florida State ¹¹	5	204	40.80	52	0	0	1	2	0

2021									
Opponent	Punts	Yds	Avg.	Lg	Blk	TB	50+	FC	120
Charlotte ¹²	5	201	40.20	49	0	1	0	2	2
North Carolina A&T13	3	160	53.33	69	0	0	1	1	2
Northwestern ¹⁴	4	183	45.75	64	0	0	1	0	0
Kansas ¹⁵	4	176	44.00	52	0	0	1	1	1
North Carolina ¹⁶	9	395	38.33	61	0	1	3	1	2
Georgia Tech ¹⁷	5	219	43.80	50	0	0	1	2	3
Virginia ¹⁸	5	232	46.40	52	0	0	1	3	3
Wake Forest ¹⁹	7	329	47.00	56	0	0	3	2	3
Pittsburgh ²⁰	6	272	45.33	58	0	0	3	1	0
Virginia Tech ²¹	6	235	39.17	43	0	0	0	3	2
Louisville ²²	2	105	52.50	57	0	0	1	0	1
Miami ²³	5	225	45.00	57	0	1	2	0	3

2022									
Opponent	Punts	Yds	Avg.	Lg	Blk	TB	50+	FC	120
Temple ²⁴	2	98	49.00	53	0	0	1	1	1
Northwestern ²⁵	4	188	47.00	53	0	1	1	1	0
North Carolina A&T ²⁶	1	42	42.00	42	0	0	0	0	1
Kansas ²⁷	3	154	51.30	64	0	0	0	0	1
Virginia ²⁸	3	123	41.00	57	0	0	1	2	1
Georgia Tech ²⁹	4	177	44.25	54	0	1	2	1	1
North Carolina ³⁰	2	85	42.50	47	0	0	0	0	1
Miami ³¹	5	197	39.40	49	0	0	0	3	1
Boston College ³²	6	246	41.00	48	0	1	0	2	2
Virginia Tech ³³	3	136	45.33	58	0	0	1	2	1
Pittsburgh ³⁴	6	236	39.33	57	0	0	2	1	1
Wake Forest ³⁵	3	131	43.67	54	0	0	1	2	1
UCF ³⁶	4	171	42.75	57	0	0	2	0	3

Year	G/GS	Punt	Yds	Avg	Lg	Blk	TB	50+	FC	120
2019	0/0	0	0	-	-	0	0	0	0	0
2020	11/11	53	2,276	42.94	70	1	2	12	14	21
2021	12/12	61	2,732	44.79	69	0	3	17	16	22
2022	13/13	46	1,984	43.13	64	0	3	12	16	16
Total	36/36	160	6,992	43.70	70	1	8	41	46	59

Year	G/GS	КО	Yards	Avg.	TB	ОВ
2019	0/0	0	0	-	0	0
2020	11/11	1	58	58.00	0	0
2021	12/12	0	0	-	0	0
2022	13/13	0	0	-	0	0
Total	36/36	1	58	58.00	0	0



32 George Wright

S • 5-11, 199 • SO.

DALLAS, TEXAS

HIGHLAND PARK HIGH SCHOOL

2023: Returning safety.

 $\textbf{2022:} \ \mathsf{Did} \ \mathsf{not} \ \mathsf{see} \ \mathsf{game} \ \mathsf{action}.$

PRIOR TO DUKE: Lettered three seasons at Highland Park under head coach Rady Allen ... helped Highland Park to a record of 32-5 and three consecutive state playoff appearances ... compiled 182 tackles, two INTs, six sacks, two PBUs, two caused fumbles, one fumble recovery and seven OB pressures in final two years ... added two defensive TDs ... team captain as a senior ... two-time Dallas Morning News Honorable Mention selection ... garnered two-time first team all-district and second team all-state nods as a junior and senior ... also lettered three seasons in lacrosse as a midfielder.

PERSONAL: Born November 11, 2003 ... son of Lance and Angie Wright ... brother, Christian, is a senior at Duke.



Carter Wyatt LB • 6-1, 233 • R-FR.


SHALLOTTE, N.C. **WEST BRUNSWICK HIGH SCHOOL**

2023: Returning linebacker.

2022: Did not see game action ... enrolled at Duke in January, 2022.

PRIOR TO DUKE: Lettered four years at West Brunswick under coach Brett Hickman ... three-star prospect by ESPN.com, Rivals.com and 247Sports.com ... charted as the No. 29 inside linebacker in the nation and the No. 27 overall prospect in the state of North Carolina by ESPN.com ... compiled 400 tackles, 40 TFL, 11 sacks, seven forced fumbles, two INT and five PBUs during career ... named three-time first team all-MEC recipient, a two-time first team all-area honoree and the 2021 MEC Defensive Player of the Year ... invited to play in the Carolina Bowl and the Shrine Bowl of the Carolinas ... helped West Brunswick to a 24-17 overall record including three consecutive appearances in the state playoffs ... also lettered in baseball and basketball.

PERSONAL: Born October 10, 2003 ... son of Kevin Wyatt and Jesse and April Visconti.



Jack Yates LB • 6-0, 211 • SO. **HUDSON, MASS.**

2023: Transitioned from long snapper to linebacker during the summer.

2022: Did not see game action.

PRIOR TO DUKE: Lettered four seasons at Cheshire Academy under head coach Dave Dykeman ... named a first-team all-NEPSAC selection as a senior ... also lettered three seasons in baseball as an outfielder.

PERSONAL: Born February 21, 2003 ... son of John and Jolene Yates.



STAFF

Name	Page
Mike Elko	57-58
Kevin Johns	59
Tyler Santucci	60
Lyle Hemphill	61
Jess Simpson	62
Trooper Taylor	63
Ishmael Aristide	64
Harland Bower	65
Zohn Burden	66
Adam Cushing	67
Patrick Dougherty	68
Xavier Garcia	69
Kevin Leonard	69
Luke Shively	69

Name	Page
Michael Shuster	70
Alex Garwig	70
Rich Skrosky	70-71
Stephen Barnette	71
Keith Larson	72
Zach Sparber	72
Tanner Cotman	73
Nicholas Sewak	73
Sports Performance	74
Recruiting	74
Operations	74
Scouting	74
Team Doctors	74
Sports Medicine	74

Name	Page
Academic Support	75
Nutrition	75
Equipment	75
Video Operations	75
Football Relations	75
Communications	75
Creative Services	75
Marketing	75
Football Administration	76
Behavioral Health	76
Facilities and Game Operations	76
Blue Devil Sports Network	76



MIKE ELKO HEAD COACH SECOND SEASON AT DUKE PENNSYLVANIA, 1999

Mike Elko was named Duke University's 22nd head football coach on December 10, 2021, and in his first season led the Blue Devils to nine regular season victories to garner ACC Coach of the Year honors.

With over two decades of coaching experience, Elko has coached in nine bowl games, helped two different teams to NCAA Division I-AA quarterfinal appearances and been part of four league championship squads. Elko's bowl games include the 2009 Humanitarian, 2012 Military, 2013 Little Caesars, 2016 Military, 2017 Citrus, 2018 Gator, 2019 Texas, 2020 Orange, and the 2022 Military.

Last season, Elko guided Duke to an overall record of 9-4 capped by a 30-13 victory over UCF in the Military Bowl to become the first head coach in program history to lead his team to nine wins and a bowl victory in the first season at the helm. After Duke recorded an 0-8 ledger in ACC play in 2021, Elko took the reins and guided the Blue Devils to a 5-3 mark last season to match the best one-year improvement by a winless team in league history. In addition, the plus-six overall improvement (3 wins in 2021 to 9 victories in 2022) equaled the second-best turnaround in ACC history.

In year one of Elko's leadership, the Blue Devils showed marked improvement on the field, moving from 102nd and 127th nationally in scoring offense and defense to 31st, respectively, in both categories. Duke's total offense and defensive rankings also advanced under Elko, going from 54th and 130th to 43rd and 67th, respectively.

The most significant turnaround came in turnover margin where the Blue Devils jumped from 108th nationally in 2021 to an ACC-best and No. 2 national mark of +1.23.

Additionally in 2022, Duke ranked first nationally in fumbles recovered (16) and punt return average (19.92), fifth in fewest turnovers lost (10), eighth in tackles for loss allowed (3.92), ninth in both fewest fumbles lost (4) and most turnovers gained (26), 12th in fewest interceptions thrown (6), 23rd in sacks (2.8) and 25th in winning percentage (.692).

Nine Blue Devils earned All-ACC honors, highlighted by first team offensive tackle **Graham Barton**. First-year starter and honorable mention All-ACC selection **Riley Leonard** finished his sophomore campaign as the only quarterback in the ACC and one of just two nationally with 13-plus rushing and 20-plus passing touchdowns in 2022. Senior wide receiver **Jalon Calhoun** and redshirt senior linebacker **Shaka Heyward** also achieved personal success under Elko. Calhoun became 11th player in program history with 2,000 career receiving yards, while Heyward became the 21st player in program history to garner 300-plus tackles in a career.

Prior to Duke, Elko spent four seasons as the defensive coordinator and safeties coach at Texas A&M University under head coach Jimbo Fisher. While there, Elko helped lead the Aggies to a 34-14 (.708) record and four consecutive bowl games.

In his final season, Elko was named a semifinalist for the Frank Broyles Award, which is given annually to the top assistant coach in college football, for the second time in his career after mentoring the group to the No. 3 national ranking in scoring defense, allowing just 15.92 points per game, as well as the No. 9 pass efficiency defense (112.00) and No. 7 red zone defense (.710). Texas A&M also ranked seventh in the country by allowing just 4.66 yards per play, tied for 10th in fourth down defense (.353), tied for 12th in total sacks (39.0) and defensive touchdowns (3), 16th in third down defense (.328) and 20th in total defense (327.5).

Before his time with the Aggies, Elko spent one season at the University of Notre Dame with head coach Brian Kelly where he helped the defense rank in the top half nationally in four major defensive categories. He was named a semifinalist for the Frank Broyles Award, after helping guide the Irish to a 10-3 record during

his lone season in South Bend, including a 21-17 win over LSU in the 2017 Citrus Bowl. Notre Dame's unit showed marked improvement in total defense under Elko with an average of 369.2 yards allowed per game. Additionally, the Irish improved at least 20 spots in the national rankings in rushing defense (72nd to 51st), pass efficiency defense (79th to 46th), scoring defense (62nd to 31st), third down defense (60th to 37th), turnovers gained (104th to 50th), sacks (117th to 82nd) and tackles for loss (102nd to 58th).

Elko served three seasons (2014-16) at Wake Forest University as the defensive coordinator and safeties coach for head coach Dave Clawson. His 2016 unit ranked in the top-20 nationally in fumbles recovered (3rd), turnovers forced (10th), sacks (12th), defensive TDs (17th), red zone defense (17th) and scoring defense (20th). That year, the Demon Deacons were one of the four schools in the FBS to rank in the top-20 in turnovers forced, sacks and scoring defense. The three other programs qualified for the College Football Playoff that season (Alabama, Clemson and Washington).

In 2015, the Wake Forest defense ranked 38th in the nation, allowing just 363.8 yards per game. The Demon Deacons also ranked among the national leaders in red zone defense and pass defense efficiency. A year earlier, Wake Forest finished 12th nationally in passing yards allowed and was a top-40 team in total defense. The unit finished with five defensive players earning All-ACC honors.

During his stint in Winston-Salem, he mentored All-ACC and ACC Defensive Rookie of the Year runner-up Jessie Bates III, who finished with 93 tackles and five interceptions in his career, including two that were returned for a touchdown in 2016.

Elko was also on Clawson's staff for five seasons (2009-13) as Bowling Green's defensive coordinator and linebackers (three seasons) and safeties (two seasons) coach. He helped the Falcons to three bowl game appearances and saw his unit finish first in the Mid-American Conference (MAC) in scoring defense, total defense, rushing defense and pass defense efficiency in each of his last two years. Over his five seasons as defensive coordinator, the Falcons forced 106 turnovers (1.7 per game) and held opponents to just a 35.9 percent conversion rate on third downs. In both 2012 and 2013, Bowling Green ranked in the top 10 in the nation in both total defense and scoring defense.

In 2012 alone, the Falcons held their opposition to under 100 yards rushing in nine contests and would end the season ranked 11th in sacks (38), 12th in rushing defense (106.5), 13th in pass defense efficiency (190.1) and fifth in first downs allowed (15.1).

Under Elko's guidance, Bowling Green had seven different players earn 14 All-MAC honors, including three-time recipients Chris Jones and Dwayne Woods. Jones would go on to be named a 2012 First Team All-American by the Football Writers Association of America (FWAA).

Prior to Bowling Green, Elko was the defensive coordinator at Hofstra from 2006-08. He also served on Clawson's staffs at Richmond in 2004-05 and at Fordham in 2002-03.

In 2007 the Pride's defense ranked first in the Colonial Athletic Association (CAA) and 11th in the FCS in rushing defense, second in the conference and 15th in the country in total defense, and fourth in the CAA and 37th in the FCS in scoring defense. With Fordham, Elko helped the 2002 team to a Patriot League title after a 10-3 season.

Elko's coaching experience also includes one-year stints at the U.S. Merchant Marine Academy (2001), where he served as defensive coordinator, and at his alma mater, the University of Pennsylvania (2000), directing the secondary. The Quakers won the 2000 lvy League title during his lone season on staff. He began his coaching career at Stony Brook in 1999 where he guided the linebackers in the fall and the defensive backs in the spring.

A native of South Brunswick, N.J., Elko graduated from Penn with a bachelor's degree in history in 1999. As a safety, he helped the Quakers to the 1998 lvy League crown.

Elko is married to the former Michelle Madison of Franklinville, N.J., and they are the parents of three children Michael, Andrew and Kaitlyn. Michael is a member of the baseball program at the University of Richmond.

ELKO YEAR-BY-YEAR

Year	School	Position	Reco	rd Notes
1999	Stony Brook	Graduate Assistant (ILB)	5-5	
2000	Penn	Assistant Coach (DB)	7-3	Ivy League champions
2001	U.S. Merchant	Defensive Coordinator (DB)	4-5	, ,
	Marine Academy			
2002	Fordham	Assistant Coach (LB)	10-3	Patriot League champions
		N	ICAA D	ivision I-AA Quarterfinal participant
2003	Fordham	Co-Defensive Coordinator (LB)	9-3	
2004	Richmond	Recruiting Coordinator (LB)	3-8	
2005	Richmond	Special Teams/Recruiting Coord.	9-4	A-10 champions
		NC	CAA Div	vision I-AA Quarterfinals participant
2006	Hofstra	Defensive Coordinator (DB)	2-9	
2007	Hofstra	Defensive Coordinator (LB)	7-4	
2008	Hofstra	Asst. Head Coach/Def. Coord. (LB)	4-8	
2009	Bowling Green	Defensive Coordinator (LB)	7-6	Humanitarian Bowl participant
2010	Bowling Green	Defensive Coordinator (LB)	2-10	
2011	Bowling Green	Defensive Coordinator (LB)	5-7	
2012	Bowling Green	Defensive Coordinator (S)	8-5	Military Bowl participant
2013	Bowling Green	Defensive Coordinator (S)	10-4	MAC champions
				Little Caesars Bowl participant
2014	Wake Forest	Defensive Coordinator (S)	3-9	
2015	Wake Forest	Defensive Coordinator (S)	3-9	
2016	Wake Forest	Defensive Coordinator (S)	7-6	Military Bowl champions
2017	Notre Dame	Defensive Coordinator	10-3	Citrus Bowl champions
2018	Texas A&M	Defensive Coordinator (S)	9-4	Taxslayer Gator Bowl champions
2019	Texas A&M	Defensive Coordinator (S)	8-5	Academy Sports + Outdoor Bowl
				champions
2020	Texas A&M	Defensive Coordinator (S)	9-1	Capital One Orange Bowl champions
2021	Texas A&M	Defensive Coordinator (S)	8-4	Taxslayer Gator Bowl Participant#
2022	Duke	Head Coach	9-4	Military Bowl champions

[#] Did not coach in bowl

Overall record as a head coach: 9-4 (.692) Overall record as an assistant coach: 149-125 (.544) Overall record as a defensive coordinator: 115-102 (.530) Record as a Power 5 defensive coordinator: 57-41 (.582)

ELKO POSTSEASON EXPERIENCE

	(2022-pres.)			
2022	Military Bowl	W	30-13	UCF
Texas	A&M (2018-21)			
2021	TaxSlayer Gator Bowl	-	-	Did not participate
2020	Capital One Orange Bowl	W	41-27	[13] North Carolina
2019		W	24-21	[25] Oklahoma State
2018	TaxSlayer Gator Bowl	W	52-13	North Carolina State
Notre	Dame (2017)			
2017	Vrbo Citrus Bowl	W	21-17	[17] Louisiana State
Wake	Forest (2014-16)			
2016	Military Bowl, presented by Northrop Grumman	W	34-26	[23] Temple
Rowli	ng Green (2009-13)			
~V 11				
2013	Little Caesars Pizza Bowl	L	27-30	Pittsburgh
		<u>L</u> 1 L		
2013	Military Bowl, presented by Northrop Grummar	L L L		[24] San Jose State
2013 2012 2009	Military Bowl, presented by Northrop Grummar	L 1 L	20-29	[24] San Jose State
2013 2012 2009	Military Bowl, presented by Northrop Grummar Roady's Humanitarian Bowl nond (2004-05)	L 1 L L	20-29	[24] San Jose State Idaho
2013 2012 2009 Richm	Military Bowl, presented by Northrop Grummar Roady's Humanitarian Bowl nond (2004-05)	L	20-29 42-43	Pittsburgh [24] San Jose State Idaho Hampton Furman
2013 2012 2009 Richn 2005	Military Bowl, presented by Northrop Grummar Roady's Humanitarian Bowl nond (2004-05) NCAA Division I-AA First Round	L	20-29 42-43 38-10	[24] San Jose State Idaho Hampton
2013 2012 2009 Richn 2005	Military Bowl, presented by Northrop Grummal Roady's Humanitarian Bowl nond (2004-05) NCAA Division I-AA First Round NCAA Division I-AA Quarterfinals am (2002-03)	L	20-29 42-43 38-10	[24] San Jose State Idaho Hampton

School Year ACC Record

FROM WINLESS ACC SEASON TO

.500 OR BETTER IN ACC HISTORY

2021	0-8
2022	5-3
2018	8-0
2019	5-3
1976	0-4-1
1977	4-1-1
1959	0-6
1960	4-1-1
1989	0-7
1990	3-3-1
1974	0-6
1975	3-3
	2022 2018 2019 1976 1977 1959 1960 1989 1990

PLUS-SIX (OR BETTER) IMPROVEMENTS

IN ACC HISTORY				
School	Year	ACC Record		
Wake Forest	2005	4-7		
	2006	11-3		
Syracuse	2017	4-8		
	2018	10-3		
*Duke	2021	3-9		
	2022	9-4		
Georgia Tech	2015	3-9		
	2016	9-4		
Louisville	2018	2-10		
	2019	8-5		
North Carolina	1962	3-7		
	1963	9-2		
	1975	3-7-1		
	1976	9-3		

^{*} first season of Mike Elko's tenure at Duke





KEVIN JOHNS OFFENSIVE COORDINATOR (QB)

SECOND SEASON AT DUKE
DAYTON, 1998

Kevin Johns joined the Blue Devil gridiron program in January 2022, and serves as the offensive coordinator. Johns also coaches Duke's quarterbacks.

Johns, who has over 10 years of experience as an offensive coordinator, mentored quarterback **Riley Leonard** to All-ACC honors during his first season in Durham. Leonard completed 250-of-392 (.638) passes for 2,967 yards with 20 touchdowns, while leading the team in rushing with 699 yards on 124 carries (5.64) and 13 touchdowns during his first season as Duke's starter. In the ACC, Leonard ranked third in total offensive yards per game (282.00), third in pass attempts, third in pass completions, third in total points responsible for, tied for third in scoring, fourth in pass completion percentage, fourth in passing yards per game (228.23), fifth in touchdowns passes, and fifth in passing efficiency. In addition, he set school single-season records for touchdowns responsible for (33), most games with one-plus touchdown pass (12), touchdown-to-interception ratio (3.33-1), and pass completion-to-interception ratio (41.67-1).

In just one season under Johns, the Blue Devils went from last in the ACC in 2021 to fifth, fifth, and seventh in scoring offense, total touchdowns and passing touchdowns, respectively. In addition, Duke improved in pass efficiency (11th in 2021 to fifth in 2022) and total offense (seventh in 2021 to fourth in 2022).

Johns came to Durham after serving three seasons as the offensive coordinator and quarterbacks coach at the University of Memphis.

While there, Johns helped the Tigers earn three bowl invitations, including a 25-10 win over Florida Atlantic in the 2020 Montgomery Bowl. During each of his three seasons, Memphis was among the top five in the American Athletic Conference in scoring offense, including averaging 30.1 points this past season. The Tigers also finished last year second in the AAC in passing offense (298.8), third in offensive yards (435.8), third in first downs (22.5), and third in third down conversion percentage (71-of-174 for 40.8 percent).

In 2020, the Tigers finished the year 22nd in the nation in total offense (453.1) and ranked 17th in both passing offense (307.9) and first down offense (260). Memphis totaled five games with over 500 yards of total offense, including an impressive 703 total yards against Central Florida. During that game, the Tigers set a school-record, coming back from a 17-point deficit in the third quarter to earn the 50-49 win. The 703 total yards of offense were the fifth-most in Memphis history.

In his first season, Memphis ranked among the top 20 nationally in nine statistical categories: passing yards (7th), scoring offense (8th), passing yards/completion (9th), total offense (10th), first downs (10th), passing efficiency (10th), passing offense (17th), passing touchdowns (17th) and third down percentage (19th). The Tigers accumulated more than 500 yards of total offense seven times on the year, including 542 yards versus Big Ten foe Penn State in the Goodyear Cotton Bowl Classic. That season, Johns mentored a 4,000-yard passer (Brady White), a 1,000-yard rusher (Kenneth Gainwell) and a 1,000-yard receiver (Damonte Coxie).

Throughout his three years, Johns coached nine players to 12 All-AAC honors, including two-time recipients in Calvin Austin III, Sean Dykes and Dylan Parham. He also mentored Gainwell and Tahj Washington to All-American accolades. Gainwell garnered FWAA-Shaun Alexander, AFCA, and Sporting News Freshman All-America nods in 2019, while being tabbed the FWAA and The American Athletic Conference Freshman of the Year. Washington earned FWAA Freshman All-America praise in 2020 after recording 43 receptions for 743 yards (17.3 avg) with six touchdowns.

Before Memphis, Johns spent the 2018 season as the offensive coordinator/inside wide receivers and tight ends coach at Texas Tech University. He guided a Red Raiders offense that ranked fourth in the country with 352.6 passing yards per game and 12th with 485.2 total yards per game. Texas Tech also averaged 37.3 points per game that season, which was the fourth-best mark in the Big 12. Prior to that, Johns served a one-year stint as the offensive coordinator/quarterbacks coach at Western Michigan University in 2017. The Broncos ranked 25th in the country that year with 33.9 points per game and 21st with 224.8 rushing yards per game.

From 2011-16, Johns spent six years at Indiana, the final three as the program's sole offensive coordinator. He also assisted with coaching the quarterbacks and wide receivers after arriving as a co-offensive coordinator in 2011. The Hoosiers rewrote 54 school records during Johns' time there, including season marks for points, total yards, passing yards and rushing yards.

In 2015, Indiana had a 3,500-yard passer, two 1,000-yard rushers and a 1,000-yard receiver, en route to leading the Big Ten in scoring offense at 36.5 points per game. Two years prior, Indiana had five 1,000-yard receivers playing at the same time. One of them was Cody Latimer, who was one of eight NFL draftees during Johns' time in Bloomington. Another one was Shane Wynn, who closed his career among the top four in multiple career categories at Indiana, including receptions (189), 250-yard games (13), 200-yard games (19), four-TD games (5) and all-purpose yards (4,429) before joining the Jacksonville Jaguars.

Johns served a second stint on staff at Northwestern University from 2004-10 in a variety of different roles after a three-year tenure from 1999-2001 as an offensive graduate assistant. During his second term, he joined the staff as an assistant coach with the running backs from 2004-05 before beginning work with the wide receivers and serving as the program's recruiting coordinator for the 2006-07 seasons. He then added passing game coordinator duties in 2008 and served in that role for three seasons until his departure.

He also made stops at the University of Richmond, where he coached the defensive ends (2003) and wide receivers (2002), and Piqua High School in Ohio as the quarterbacks and defensive secondary coach (1998).

Johns was a three-year letterwinner and two-year starter at the University of Dayton (1995-97), where he helped the Flyers to a 20-1 record. He earned Division I-AA All-America honors and was selected the Football Gazette Player of the Year in 1996. In addition, he was a two-time First Team All-Pioneer Football League team recipient in 1996 and 1997. He graduated first all-time on Dayton's career total offensive yardage chart with 4,252, first in highest passing efficiency (151.1), and third in career passing yards (3,572).

He graduated from Dayton with a bachelor's degree in mathematics in 1998 and received his master's degree from Northwestern in educational administration in 2001

Johns is married to the former Krista Tilley of St. Louis, Mo., and they are the parents of three sons, twins Logan and Tyler, and Carter. Logan works as a student manager with the football program at the University of Tennessee, while Tyler is a member of the baseball program at Elon University.



TYLER SANTUCCI

DEFENSIVE COORDINATOR (LB) FIRST SEASON AT DUKE STONY BROOK. 2010

Tyler Santucci joined the Blue Devil gridiron program in January 2023, and serves as the defensive coordinator. He also coaches Duke's linebackers.

Santucci and Elko have served together on three previous defensive staffs, most recently at Texas A&M in 2020 and 2021, where Santucci was the linebackers coach. The pair also spent time together at Notre Dame and Wake Forest.

Santucci comes to Durham after a one-year stint as the co-defensive coordinator at Texas A&M under head coach Jimbo Fisher. Before being promoted in 2022, he spent two seasons as the Aggies' linebackers coach, helping them to a 17-5 ledger and an invitation to the 2020 Capital One Orange and 2021 Taxslayer Gator Bowls.

During his time at Texas A&M, Santucci helped the Aggies defense to a No. 3 national ranking in scoring defense (15.92), as well as the No. 7 red zone defense (.710) in 2021. The year prior, he helped the Aggies lead the SEC and rank among the top 10 in the nation in total defense (317.3), while boasting a top-three ranking in the country in rushing defense (92.0). Texas A&M would cap off its 2020 nine-win season with a 41-27 victory over No. 13 North Carolina in the Capital One Orange Bowl.

Santucci spent the 2019 season as the inside linebackers coach at Wake Forest under head coach Dave Clawson. In his second stint with the Demon Deacons, he helped Wake Forest to an 8-4 record and an appearance in the New Era Pinstripe Bowl. In addition, he mentored Justin Strnad to All-ACC honors after pacing the team in tackles per game in his final season. Santucci also served two seasons as a graduate assistant with the Demon Deacons, coaching the defensive line (2014) and linebackers (2015).

In 2018, Santucci made his first stop in College Station, serving as a defensive analyst for the Aggies' newly appointed defensive coordinator Elko. The pair helped the Aggies to a 9-3 record and a 52-13 victory over N.C. State in the Taxslayer Gator Bowl, while seeing the Texas A&M defense rank in the top 50 nationally for the first time in more than a decade.

Santucci and Elko worked together in 2017 on Brian Kelly's staff at Notre Dame. The Irish finished 10-3 during his lone season as a defensive analyst that included a 21-17 win over LSU in the 2017 Citrus Bowl. Additionally, the Irish improved at least 20 spots in the national rankings in rushing defense (72nd to 51st), pass efficiency defense (79th to 46th), scoring defense (62nd to 31st), third down defense (60th to 37th), turnovers gained (104th to 50th), sacks (117th to 82nd) and tackles for loss (102nd to 58th).

Before his time at Notre Dame, Santucci had a one-year stint as the linebackers coach at Texas State University. While with the Bobcats in 2016, he mentored Bryan London II and Gabe Lloyd to postseason honors. London was named to the Sun Belt Conference All-Newcomer Team, while Lloyd was an All-Sun Belt pick by the league's head coaches.

Santucci began his coaching career his alma mater, Stony Brook, where he served four seasons. His first two years were spent as a graduate assistant working with the linebackers (2010) and defensive line (2011). In his final two years, Santucci was promoted to an assistant coach working with the safeties (2012) and defensive line (2013).

A native of New Kensington, Pa., Santucci graduated from Stony Brook with a

bachelor's degree in sociology in 2010. He was a four-year letterwinner in football (2006-07-08-09), earning Second Team All-America honors by the Associated Press after a senior season in which he led the Seawolves with 93 tackles. He was a two-time All-Big South Conference selection and tabbed the 2009 Big South Defensive Player of the Year. Santucci finished his career with 284 tackles, which was fourth all-time in school history at the time of his graduation, and was an integral part of Stony Brook's first Big South Championship team in 2009. In December 2013, Santucci was recognized as one of the top student-athletes of his era as he was selected to the Big South All-Decade Team. In 2022, Santucci was one of eight inducted into the Stony Brook Hall of Fame.

He is married to the former Arielle Meringolo of Long Island, N.Y., and the couple has one daughter, Liana.



LYLE HEMPHILL

CO-DEFENSIVE COORDINATOR (S) SECOND SEASON AT DUKE URSINUS, 2002

Lyle Hemphill joined the Blue Devil gridiron program in December 2021, and serves as the co-defensive coordinator after being elevated from an assistant coach in March 2023. He also coaches Duke safeties.

Hemphill and Elko served on the defensive staff together for three seasons at Hofstra University from 2006-08, helping the Pride to a three-year ledger of 13-21 and a ranking of fourth in the nation in pass defense in 2008. Hemphill coached the secondary and special teams units during his time in Hempstead, N.Y.

In his first season in Durham, Hemphill mentored safeties **Brandon Johnson** and **Darius Joiner** to All-ACC honors. Johnson finished his first year as a starter with 55 tackles, 7.5 tackles for loss, 5.5 sacks, two interceptions, seven pass breakups, two caused fumbles, two fumble recoveries and four quarterback pressures. Joiner concluded his final year of collegiate football ranking first on the team in tackles (97), tied for first in interceptions (two), second in tackles for loss (8.0), fourth in sacks (4.0) and quarterback pressures (five).

As a unit, Hemphill's group helped Duke rank first nationally in fumbles recovered (16), second in turnover margin (+1.23), ninth in turnovers gained (26), and 23rd in sacks (2.8). In addition, Duke's defensive back unit compiled 59 pass breakups to rank fourth in the ACC and were one of two schools in the conference with five players with six-plus pass breakups on the year.

Prior to Duke, Hemphill spent five seasons serving on Dave Clawson's staff at Wake Forest, mentoring the safeties before being elevated to defensive coordinator at the conclusion of the 2018 season. In three years as the defensive coordinator, Hemphill helped lead the Demon Deacons to three consecutive bowl appearances. Wake Forest was also one of just three FBS schools with 13 or more interceptions during that three-year stretch.

Under Hemphill's guidance in 2021, Wake Forest was tied for fifth in the nation with 27 turnovers gained on the season and sixth in the ACC in pass defense, allowing just 221.85 yards per game. He also helped the Demon Deacons to a 10-3 ledger, including a perfect 6-0 mark at home.

Wake Forest had its highest turnover margin in the Clawson era with a +10 margin during the 2020 season. The Demon Deacons were one of just seven FBS schools to post a +10 or better margin in the country, tying for fourth in that category. Of Wake Forest's 13 interceptions that season, four came from freshman walk-on safety Nick Andersen, who was tied for eighth nationally and tied for first in the ACC.

The 2019 Wake Forest defense finished 16th in the nation in third down defense, which was a program best. The Demon Deacons also ended the season 15th in fumbles recovered and 17th in passes intercepted among all FBS schools. During that season, Hemphill helped mentor Carlos "Boogie" Basham Jr. to one of the best single-seasons for an edge defender in school history. He was the ACC leader with 18.0 tackles for loss and tied for 14th nationally with 11.0 sacks.

During his tenure in Winston-Salem, Hemphill coached 14 defensive players to 17 All-ACC recognition, including safety Jessie Bates III and Basham Jr. Bates, who was taken in the second round of the 2018 NFL Draft by the Cincinnati Bengals, was an honorable mention All-ACC pick in 2017 and finished his career third in school history with 195 interception return yards. Basham Jr., who was taken in the second round of the 2021 NFL Draft by the Buffalo Bills, finished his four-year

career with 20.5 sacks (fourth most in school history), 173 tackles, four forced fumbles and three fumble recoveries.

Prior to Wake Forest, Hemphill spent six seasons (2011-16) at Stony Brook, where he served as the safeties coach before adding defensive coordinator duties his final four years. The 2015 FCS Defensive Coordinator of the Year by FootballScoop. com, helped direct one of the FCS' top defenses in the country. During his last three seasons, the Seawolves finished in the top three nationally in total defense, including leading the country in 2015, allowing just 250.1 yards per game. Under Hemphill's guidance, seven Seawolves earned all-conference honors, including Davonte Anderson and Victor Ochi, who became the Stony Brook's Division I career leader in interceptions and sacks, respectively.

Prior to his time with the Seawolves, Hemphill had a second stint at Delaware for the 2010 season, where he served as the cornerbacks coach. He also served on Blue Hens' staff from 2004-05 as a graduate assistant, working primarily with the secondary. In 2010, he helped the Blue Hens get back to the FCS Championship Game, as Delaware finished the season with a 12-3 record including six top-25 wins. During his first stint, Hemphill helped guide the Blue Hens to a DI-AA quarterfinal appearance.

From 2006-09, he worked with the defensive backs and special teams unit at Hofstra. While with the Pride, Hemphill helped the secondary rank fourth in the FCS in pass defense, allowing just 136.92 yards per outing, and second in the CAA in 2007 in interceptions with 13. He also saw defensive back Kyle Arrington sign with the Philadelphia Eagles as an undrafted free agent at the conclusion of the 2008 season.

His coaching career started at Delaware Valley University in 2002, where he coached defensive backs and special teams.

A 2002 graduate of Ursinus College with a bachelor's degree in politics, Hemphill was a four-year letterman at strong safety and wrestled one season for the Bears. He went on to earn a master's degree in education administration from Delaware in 2005.

Hemphill is married to the former Christen Gardner of Philadelphia, and they are the parents of four children, Izabella, Lyla, Georgia and Olivia. His father, Joe, is one of the most successful football coaches in Delaware high school history, coaching at St. Elizabeth from 1972-2013.



JESS SIMPSON

ASSOCIATE HEAD COACH - DEFENSE (DL) SECOND SEASON AT DUKE AUBURN, 1993

Jess Simpson joined the Blue Devil program in January 2022, and serves as the associate head coach of the defense. Simpson also coaches Duke's defensive line.

Simpson has over 25 years of coaching experience, including 12 years as a high school head coach where he won seven state titles and compiled a record of 164-12 (.932).

In his first year in Durham, Simpson mentored All-America and All-ACC selection **DeWayne Carter**, who finished the year with 36 tackles, a team-best 11.0 tackles for loss, 5.5 sacks, four pass breakups, three caused fumbles, three fumble recoveries and five quarterback pressures. Carter's fumble recoveries and forced fumbles ranked third and 13th nationally, respectively.

As a unit, Simpson's group helped Duke rank first nationally in fumbles recovered (16), second in turnover margin (+1.23), ninth in turnovers gained (26), and 23rd in sacks (2.8). In addition, Duke's defensive unit ranked fourth in the ACC in rushing defense, allowing just 121.08 yards per outing, and held five-of-12 opponents to under 100 yards rushing for an average of just 3.73 yards per carry with eight rushing scores.

Under Simpson's guidance, Duke became the seventh team in program history to hold its opponents to less than 15 rushing scores in a single-season after allowing just 10 in 2022.

He came to Duke after serving the 2021 season as the assistant head coach and defensive line coach at the University of Miami. The Hurricanes finished the year with a 7-5 mark and an invitation to the Tony the Tiger Sun Bowl. Simpson mentored defensive tackles Leonard Taylor and Jared Harrison-Hunte as well as defensive ends Deandre Johnson and Zac McCloud during his second stint in Coral Gables. Each recorded at least 7.5 tackles for loss and 2.0 sacks a year ago, with Taylor leading the team in tackles for loss with 9.5 and McCloud in sacks with 5.5. Between the four of them, they registered 13 quarterback pressures.

Simpson also served in the same role for the Hurricanes during the 2018 season, where Miami ranked No. 4 in the country in total defense and ranked No. 1 in several categories such as tackles for loss, third down conversion percentage and passing yards allowed. Under Simpson's tutelage that year, defensive tackle Gerald Willis III earned Second Team All-America and All-ACC honors, while defensive end Joe Jackson was selected an Honorable Mention All-ACC recipient.

In between stops at Miami, Simpson spent the 2019 and 2020 seasons as the defensive line coach with the Atlanta Falcons. He also served as a defensive assistant with the Falcons in 2017. While in the NFL, Simpson helped the Falcons to 21 victories, including a 26-13 win over the Los Angeles Rams in the 2017 Wild Card game. In those three years in Atlanta, Simpson helped coach defensive lineman and two-time Pro Bowl selection Grady Jarrett, who compiled 176 tackles, 35 tackles for loss, 15.5 sacks and 50 quarterback pressures.

Prior to his collegiate and professional coaching career, Simpson spent 12 years (2005-16) as the Buford High School (Ga.) head coach, where he won seven state titles, compiled a record of 164-12 (.932) and led the Wolves to 10 consecutive state final appearances. In total, he spent 21 years (1995-96; 1998-2016) on the Buford coaching staff, helping the Wolves to 10 state titles as a head coach or coordinator. Simpson was Buford's defensive coordinator when the Wolves set the Georgia high

school record with a 47-game winning streak from 2001-04.

Simpson also served one-year stints as the head coach at East Paulding High School (Ga.) in 1997 and as an assistant coach at his alma mater, Marietta High School (Ga.) in 1994.

Simpson was a two-year letterwinner (1990-91) at tight end at Auburn. He helped lead the Tigers to appearances in the 1990 Hall of Fame Bowl and the 1991 Peach Bowl. He was also a member of the team when Auburn claimed the 1989 SEC Championship. After his playing career, Simpson began his coaching tenure as a student assistant for the Tigers, working under Pat Dye and Terry Bowden for the 1992 and 1993 seasons.

A native of Marietta, Ga., Simpson graduated with a bachelor's degree in marketing education from Auburn in 1993. He then went on to earn his master's degree in education from North Georgia College in 2002 as well as a degree in educational leadership and administration from Alabama in 2005.

Simpson is married to the former Tricia Collins, of Powder Springs, Ga., and they are the parents of four children in Luke, Cooper, Jake and Emma. Son, Cooper, played football at the United States Military Academy and is currently a first lieutenant in the United State Army, serving at Fort Stewart. Son, Jake, played football at Wake Forest University.



TROOPER TAYLOR

ASSOCIATE HEAD COACH (RB) FIFTH SEASON AT DUKE BAYLOR, 1992

Trooper Taylor joined the Duke staff in January 2019, and serves as the program's associate head coach, while mentoring the Blue Devil running backs. Taylor has also coached the wide receivers (2019-20) and cornerbacks (2021) during his time in Durham.

Taylor has over 30 years of coaching experience, including being on staff at Auburn University for its 2010 BCS National Championship run, in which the Tigers went a perfect 14-0. In total, he's coached in 16 bowl games during a career that includes stints at Baylor, New Mexico, Tulane, Tennessee, Oklahoma State, Auburn and Arkansas State. He has also been named one of the nation's top-25 recruiters by *Rivals.com* on three occasions (2005, 2007 and 2010).

Last season, Taylor helped mentor a trio of running backs in **Jaylen Coleman**, **Jaquez Moore** and **Jordan Waters**. Duke finished the season tied for second in the ACC in rushing touchdowns (31), third in rushing offense (184.15), and fourth in rushing yards (2,394). The threesome, along with quarterback **Riley Leonard**, formed the first quartet in Duke history to post 400-plus rushing yards in a single-season. The grouping also became the first foursome in Blue Devil history to compile four-plus rushing touchdowns in a single-season.

While with the cornerbacks, Taylor mentored a group of veterans, led by **Josh Blackwell**, **Leonard Johnson** and **Jeremiah Lewis**. The trio combined to register 100 tackles, four interceptions, and 14 pass breakups in 2021. Blackwell's seven breakups alone placed him tied for eighth in the ACC, while Johnson and Lewis finished tied for ninth with two interceptions each.

In 2020 while with the wide receivers, Taylor mentored six Blue Devils to at least 150-plus receiving yards, including two with over 300-plus yards. His wideout group accounted for 74 percent of Duke's receiving yards and earned seven of the 11 receiving touchdowns on the year. **Jake Bobo** led the team in receiving yards with 358 on 32 catches with one touchdown, while **Jalon Calhoun** registered a team-high 39 receptions for 349 yards and two scores. Both earned six games with 30-plus receiving yards to headline the wide receivers group.

In his first season at Duke, Taylor mentored Calhoun and **Eli Pancol** to Freshman All-America honors by *Pro Football Focus*. Calhoun led all ACC freshmen in pass receptions with 46, a mark that placed him third among Power 5 rookie wide receivers. As one of just two true freshmen to start in all 12 games, Calhoun registered a team-best 420 receiving yards with four touchdowns. He had 10 games where he recorded at least two receptions and compiled his lone 100-yard receiving game (105) and only multi-touchdown game (2) during Duke's victory over North Carolina A&T.

Pancol finished with six catches for 91 yards (15.17) and three touchdowns during his rookie season. He compiled at least 10-plus receiving yards on three different occasions and had two catches for over 20-plus yards, both for touchdowns. The Pendleton, Ind., native also notched three rushes for 20 yards (6.7), including a nine-yard touchdown against Georgia Tech. He finished fifth on the team with 24 points accumulated from four total scores.

Taylor came to Durham after spending the previous six seasons (2013-18) on the staff at Arkansas State University, where he helped the Red Wolves to 47 wins, six bowl game appearances and a pair of Sun Belt Conference championships in 2015 and 2016. Over his last three campaigns in Jonesboro, he served as the program's assistant head coach.

Taylor coached the cornerbacks at Arkansas State as the Red Wolves made appearances in back-to-back GoDaddy Bowls (2013 & 2014), New Orleans Bowl (2015),

Cure Bowl (2016), Camellia Bowl (2017) and Arizona Bowl (2018). During his tenure, Taylor coached 11 All-Sun Belt selections including his son, Blaise, who enjoyed an honor-filled career that included four all-conference citations as well as National Football Foundation Scholar-Athlete accolades. In addition, Taylor helped Arkansas State secure five consecutive signing classes that were ranked among the top three in the Sun Belt Conference by at least two of the major recruiting services.

As the University of Auburn's assistant head coach and wide receivers coach from 2009-12, Taylor helped the Tigers to 33 victories, four postseason wins, and the Southeastern Conference and BCS titles in 2010. Auburn boasted a perfect 4-0 record in postseason contests in the four-year stretch with triumphs in 2009 (38-35 over Northwestern in 0T in the Outback Bowl), 2010 (56-17 over South Carolina in the SEC Championship game and 22-19 over Oregon in the BCS Tostitos National Championship game) and 2011 (43-24 over Virginia in the Chick-fil-A Bowl).

During the national championship run in 2010, Auburn's receivers helped the offense score a Tiger single-season record 577 points while leading the SEC in scoring at 41.2 points per game as three wideouts topped the 500-yard plateau through the air.

In 2009, he mentored Darvin Adams, who broke the Auburn single-season record for receptions with 60 for 997 yards while ranking second in the SEC with 10 touchdown catches. Adams, who entered the season with just three career catches for 18 yards, was named the MVP of the Outback Bowl after catching 12 passes for 142 yards in the win over Northwestern.

The 2008 season marked Taylor's lone campaign at Oklahoma State University as the Cowboys went 9-4, played in the Holiday Bowl and closed the year ranked No. 16 in the final Associated Press national poll. Serving as co-offensive coordinator and wide receivers coach, Taylor was part of an offense that produced a pair of First Team All-America picks in wideout Dez Bryant and running back Kendall Hunter. That season, Oklahoma State ranked sixth nationally in total offense and ninth in scoring.

Taylor was on the University of Tennessee staff from 2004-07 and coached both the running backs (2004-05) and wide receivers (2006-07). The four-year capsule was highlighted by 34 victories, two 10-win seasons (2004 and 2007), two SEC Eastern Division championships (2004 & 2007), three bowl games (2004 Cotton, 2006 Outback and 2007 Outback) and three top-25 national finishes (No. 13 in 2004, No. 25 in 2006 and No. 12 in 2007).

While with the Volunteers, Taylor coached Tennessee's first pair of single-season 1,000-yard rushers in Gerald Riggs Jr. and Cedric Houston (2004) as well as future NFL All-Pro back Arian Foster. In addition, wideout Robert Meachem received All-America honors in 2006 under Taylor's tutelage and was a first-round pick by the New Orleans Saints in the 2007 NFL Draft.

Prior to his stint in Knoxville, Taylor spent five seasons coaching the wide receivers at Tulane from 1999-2003. Among his pupils were four individuals – Adrian Burnette, Kerwin Cook, Terrell Harris and Roydell Williams – who went on to careers in the NFL. Williams closed his collegiate career as Conference USA's all-time leader in touchdown receptions with 35.

Taylor served the 1998 season coaching the running backs at the University of New Mexico after spending five seasons (1993-97) coaching at Baylor, his alma mater. He began as a graduate assistant coach, working with the administration and the defensive backfield in 1993 and 1994, respectively, before later coaching the wide receivers (1995 and 1997) and defensive secondary (1996).

Taylor lettered four seasons (1989-90-91-92) as a defensive back at Baylor and helped the Bears to the Copper Bowl in his final campaign, while graduating as the school's career leader in both kickoff returns (53) and return yardage (1,063). He graduated from Baylor with a bachelor's degree in communications in 1992.

A native of Cuero, Texas, Taylor is married to the former Dr. Evi Crosby of Harbor City, Calif., and the couple has one daughter, Starr, and one son, Blaise.



ISHMAEL ARISTIDE

ASSISTANT COACH (CB) SECOND SEASON AT DUKE PURDUE, 2013

Ishmael Aristide joined the Blue Devil gridiron program in January 2022, and serves as an assistant coach. Aristide coaches Duke's cornerbacks.

Aristide and Elko served on the defensive staff together at Texas A&M University from 2019-20, helping the Aggies to a two-year ledger of 17-6 and victories in the Academy Sports + Outdoors Texas Bowl and Capital One Orange Bowl. Aristide was a senior defensive analyst and secondary assistant during his time in College Station.

In his first season in Durham, Aristide mentored **Chandler Rivers** to Freshman All-America honors after the Beaumont, Texas, native compiled 52 tackles, 2.0 tackles for loss, 0.5 sack, one interception, six pass breakups, two quarterback pressures and one blocked kick during his rookie campaign. Aristide also helped in the development of **Joshua Pickett** who recorded 41 tackles, 1.0 tackle for loss, 1.0 sack and a team-best seven pass breakups during his first year as a Duke starter.

As a unit, Aristide's group helped Duke rank first nationally in fumbles recovered (16), second in turnover margin (+1.23), ninth in turnovers gained (26), and 23rd in sacks (2.8). In addition, Duke's defensive back unit compiled 59 pass breakups to rank fourth in the ACC and were one of two schools in the conference with five players with six-plus pass breakups on the year.

He came to Durham after a one-year stint on staff at the University of Miami, coaching the strikers and outside linebackers. The Hurricanes finished the 2021 season with a 7-5 mark and an invitation to the Tony the Tiger Sun Bowl. Aristide mentored Amari Carter and Gilbert Frierson during his lone season. Carter finished third on the team with 45 tackles, three tackles for loss, one interception and two quarterback hurries, while Frierson chipped in with 41 tackles, 3.5 tackles for loss, and one sack.

Prior to his time in Coral Gables, Aristide served two years with Elko at Texas A&M. During his time there, he worked with a defense that ranked No. 9 in FBS in total defense (317.3 yards per game) in 2020, leading the SEC in that category and ranking No. 4 among Power 5 schools. Texas A&M ended that season ranked No. 2 in the country in rushing defense, allowing just 92 yards per game.

Aristide's previous two seasons (2017-18) were spent at Mississippi University (Ole Miss) serving as the senior defensive analyst and secondary assistant. While in Oxford, he collaborated with co-defensive coordinator and safeties coach Jason Jones to help with the secondary, game planning, opponent scout, and film breakdown.

His coaching career started at Auburn University in 2016, where he was a defensive graduate assistant coach. During that season, the Tigers finished with an 8-5 overall mark, including an appearance in the Sugar Bowl. Auburn concluded the year ranked No. 11 nationally in red zone defense (.744) and 28th in total defense (.361.9 yards per game), which was up from 71st in 2015.

A graduate of Purdue University with a bachelor's degree in technology leadership and innovation, Aristide was a three-year letterman at safety (2010-11) and wide receiver (2012) and was also a member of the track & field program, earning three-time Big Ten Academic All-Conference honors. After graduating from college, he worked for Deloitte Consulting LLP from 2013-16 before joining the Tigers' coaching staff.



HARLAND BOWER

ASSISTANT COACH (DE)
SECOND SEASON AT DUKE
GEORGIA SOUTHERN, 2009

Harland Bower joined the Blue Devil gridiron program in December 2021, and serves as an assistant coach, working primarily with the Duke defensive ends.

Bower and Elko served on the defensive staff together for the 2021 season at Texas A&M University, where Bower was a defensive analyst for the Aggies during their 8-4 season, including an invitation to participate in the Taxslayer Gator Bowl. The two also worked together at the University of Notre Dame for the 2017 season in which they helped the Irish defense rank in the top half nationally in four major defensive categories. Notre Dame went 14-11 during Bower's two seasons in South Bend, including a 21-17 win over LSU in the 2017 Citrus Bowl.

In his first year in Durham, Bower mentored a trio of defensive ends in **Vincent Anthony Jr.** (28), **R.J. Oben** (20) and **Michael Reese** (28), who all finished with 20-plus tackles on the year. In addition, Oben was third and fourth on the team in sacks (4.5) and tackles for loss (6.5), respectively, while leading the team in quarterback pressures with 10 in 2022.

As a unit, Bower's group helped Duke rank first nationally in fumbles recovered (16), second in turnover margin (+1.23), ninth in turnovers gained (26), and 23rd in sacks (2.8). In addition, Duke's defensive unit ranked fourth in the ACC in rushing defense, allowing just 121.08 yards per outing, and held five-of-12 opponents to under 100 yards rushing for an average of just 3.73 yards per carry with eight rushing scores.

Under Bower's guidance, Duke became the seventh team in program history to hold its opponents to less than 15 rushing scores in a single-season after allowing just 10 in 2022.

Prior to his time in Durham and College Station, Bower spent three seasons (2018-20) as the defensive line coach at the University of South Alabama. While there, he mentored five to All-Sun Belt honors.

In 2020, the Jaguars finished first in the Sun Belt in fourth down defense, holding opponents to just a 38.5 percent (10-for-26) conversation rate. Bower mentored senior defensive lineman and All-Sun Belt selection Jeremiah Littles that season to sixth on the team with 32 tackles, including 5.5 tackles for loss and a teambest 3.0 sacks.

The previous season, he coached Jeffrey Whatley and Sean Brown to all-conference honors. Whatley ranked second in the league with 1.21 tackles for loss per game and finished with 14.5 on the year, which was the third-highest season total in school history. He also tied with teammate Rocel McWilliams for a team-high 4.5 sacks. Brown ended up with career-high figures in 2019 after posting 28 tackles and three tackles behind the line of scrimmage.

During his first year at South Alabama, Bower helped a trio of players in Tyree Turner, Jordan Beaton and Littles combine to register 20 tackles for loss, including 8.5 sacks, as the Jaguars finished among the top half of the Sun Belt in both categories. For those efforts both Turner and Beaton earned All-Sun Belt honors.

Bower joined the Jaguars after a two-year stint as a defensive graduate assistant at Notre Dame. In his second year, Notre Dame finished 11th in both national polls and improved at least 20 spots in the national rankings in rushing defense (72nd to 51st), pass efficiency defense (79th to 46th), scoring defense (62nd to 31st),

third down defense (60th to 37th), turnovers gained (104th to 50th), sacks (117th to 82nd) and tackles for loss (102nd to 58th).

Prior to his stop in South Bend, Bower served two years (2014-15) as the outside linebackers coach at the University of Central Arkansas. In his second season, he helped the Bears finish with a record of 7-4, including a 7-2 mark in the Southland Conference. During his time there, he mentored future All-American and First-Team All-Southland Conference selection George Odum and aided in the development of future first-team all-league honoree Chris Chambers.

Bower also made one-year stops at Troy University (graduate assistant/defense) in 2013, Rutgers University (defensive quality control) in 2012, and Murray State University (assistant defensive line and assistant strength and conditioning) in 2011. His coaching career started at Georgia Military College in 2010, where he coached the outside linebackers and was an assistant strength and conditioning coach.

A 2009 graduate of Georgia Southern University with a bachelor's degree in general studies, Bower was a four-year letterman along the defensive line and was credited with 56 tackles. He began his collegiate playing career at Central Michigan University in 2005 but transferred to Georgia Southern where he was elected a team captain as a senior.

Bower is married to the former Lauren Leigh Haines of Duluth, Ga., and they are the parents of daughters Savannah and Harper.



ZOHN BURDEN

PASS GAME COORDINATOR
ASSISTANT COACH (CB)
SECOND SEASON AT DUKE
VIRGINIA MILITARY INSTITUTE, 2006

Zohn Burden joined the Blue Devil program in January 2022, and serves as the pass game coordinator. Burden also coaches Duke's wide receivers.

In his first season in Durham, Burden mentored **Jalon Calhoun** to All-ACC honors after the Greenville, S.C., native accumulated a career and team-high 62 receptions for 873 yards (14.08) with four touchdowns. Calhoun's receptions per game (4.77) and receiving yards per game (67.15) both ranked ninth in the ACC, while his receiving yards and receptions were tied for 14th and 19th, respectively, on Duke's single-season chart. Additionally, Burden assisted in the development of **Jordan Moore**, a converted quarterback who only started playing wide receiver during fall camp. Moore hauled in 60 receptions for 656 yards (10.93) and a team-leading five touchdowns during his first year as a starter. The pair became the 14th duo in Duke history to achieve 600-plus receiving yards in the same season and made Duke one of two ACC schools with two players with 650-plus receiving yards.

Burden also worked closely with **Sahmir Hagans** and **Eli Pancol**, who tallied 400 and 347 receieving yards, respectively, on the year. Hagans added five touchdowns, while Pancol registered a team-long 81-yard reception from quarterback **Riley Leonard** against Northwestern.

In just one season as the pass game coordinator, Burden took the Blue Devils from last in the ACC in 2021 to seventh in 2022 in passing touchdowns. In addition, Duke also improved in pass efficiency (11th in 2021 to fifth in 2022).

He came to Durham following a one-year stint as the wide receivers coach at the University of Maryland. During his time in College Park, Burden helped coach the Terrapins to a 7-6 record, including a 54-10 victory over Virginia Tech in the 2021 New Era Pinstripe Bowl.

In addition, he mentored two All-Big Ten selections and had six receivers register 300-plus yards during his lone season. Wideout Rakim Jarrett led the team and finished ninth in the Big Ten in receiving yards with 829, while his 62 receptions and five receiving touchdowns placed him seventh and 10th in the conference, respectively. Burden also coached senior Dontay Demus Jr. before he suffered a season-ending injury. Demus Jr. had 28 receptions for 507 yards and three touchdowns in just five games and at the time of his injury he led the Big Ten and stood 11th in the country in receiving yards.

Prior to that, Burden founded G.A.M.E. Academy in 2020, which provided football training to high school and middle school athletes in a safe environment during the COVID-19 pandemic. The organization also helped families and student-athletes navigate the recruiting process and provided tutoring for the SAT and ACT tests.

Burden coached at Virginia Tech for five seasons (2015-19), serving the last four as the running backs coach. He also mentored the wide receivers for the 2015 season. The Hokies won 40 games in Burden's five seasons in Blacksburg, including an ACC Coastal Division title in 2016. He helped Virginia Tech appear in five consecutive bowl games and was instrumental in its recruiting efforts, helping put together three top-30 classes according to 247Sports.com.

Virginia Tech averaged over 170 rushing yards per game in each of Burden's four seasons as the Hokies running backs coach. In 2018, Burden oversaw the rushing quartet of running backs Steven Peoples, Deshawn McClease, Jalen Holsten and Terius Wheatley, a foursome that combined for 332 carries and 1,626 yards (4.9 avg.) with 11 rushing touchdowns.

A record-setting collegiate receiver in his own right at Virginia Military Institute, Burden helped develop current Miami Dolphins wideout Isaiah Ford into Virginia Tech's first receiver to ever produce a 1,000-yard season in 2015 when he set a single-season school record with 1,164 yards, including a 12-catch, 227-yard effort in the Independence Bowl.

Prior to Virginia Tech, Burden had two stints at Old Dominion University, the most recent as the Monarchs' pass game and recruiting coordinator/wide receivers coach from 2012-14. While there, he groomed three 1,000-yard wideouts in Antonio Vaughan (2014), Larry Pinkard (2013) and Nick Mayers (2012). He also aided in the development of wide receivers Zach Pascal and Travis Fulgham, who are currently with the Philadelphia Eagles and Denver Broncos, respectively.

Under Burden, Old Dominion was one of only 13 FBS schools in 2014 to have three players with 40 or more catches and one of 16 schools to have four players with 30 or more receptions. Vaughan produced his best collegiate season with 63 catches for a league-high 1,019 yards with his 12 touchdowns tying for fourth among all FCS programs.

With Burden serving as passing game coordinator in 2013, Old Dominion ranked fourth in the FCS in scoring offense (42.3), fourth in passing offense (359.4) and seventh in total offense (519.0) as Pinkard led the squad with 68 catches for 1,020 yards.

He helped lead the most prolific FCS offense in 2012 as the Monarchs led the nation in scoring (45.2), total offense (548.2), passing offense (393.8) and touchdown passes (44). Old Dominion claimed the CAA title that year and advanced to the FCS NCAA quarterfinals. Under Burden's guidance, Mayers tied for second among FCS performers with a school-record 16 touchdown catches. He also set single-season school records with 79 catches for 1,233 yards earning All-America honors from College Sports Madness and Beyond Sports Network.

In his one season at the University of Richmond in 2011, Burden developed wide receiver Tre Gray into a record-setting wideout. He earned Third Team All-America honors from the Associated Press after leading the Colonial Athletic Association and setting the Spiders' single-season records with 95 receptions for 1,187 yards.

During his first stop at Old Dominion from 2007-10, Burden served as the defensive backs coach, helping to build a roster from scratch. By the time the Monarchs got on the field in 2009, they produced a 9-2 mark, the best record for a first-year program in the modern era of college football.

Burden began his coaching career in 2006 at Fork Union Military Academy, where he coached wide receivers and the secondary, while also serving as the passing game coordinator and recruiting liaison. While with the Blue Devils, he worked with eventual first-round NFL draft picks in defensive back Kareem Jackson and offensive tackle Anthony Castonzo. Jackson was selected by the Houston Texans with the No. 20 overall pick in the 2010 draft, while Castonzo was taken 22nd in the 2011 draft by the Indianapolis Colts.

A native of Virginia Beach, Va., Burden was a three-time All-Big South wide receiver and four-year letterwinner at VMI from 2002-05, finishing his career with 162 receptions for 2,101 yards (13.0 avg.) with 12 touchdowns. He graduated ranked second, second and third in school history in career receptions, touchdown receptions and receiving yards, respectively. Burden three times achieved 500-plus receiving yards in a single-season, including 742 yards on 58 catches during his senior season in 2005.

He graduated from VMI with a bachelor's degree in psychology in 2006. He and his wife Toren have four children in daughters Langston and Zaria, and sons Aaron and Zamir.



ADAM CUSHING

RUN GAME COORDINATOR
ASSISTANT COACH (OL)
SECOND SEASON AT DUKE
CHICAGO. 2002

Adam Cushing joined the Blue Devil program in January 2021, and serves as the run game coordinator. Cushing also coaches Duke's offensive line.

During his first season in Durham, Cushing mentored offensive tackle **Graham Barton** and center **Jacob Monk** to All-ACC honors. Barton also collected All-America accolades during his second year as a Blue Devil starter. The pair anchored an offensive line unit that ranked first in the ACC in sacks allowed (17) and tackles for loss allowed (51). They also helped create paths for four Blue Devils to rush for 400-plus yards, a first in program history.

In just one season as the run game coordinator, Cushing helped Duke set a program record with 31 rushing scores while finishing with 2,394 rushing yards, which were the most since the 2015 season (2,508). In addition, Duke concluded the year second in the ACC in rushing touchdowns, third in rushing offense (184.15) and yards per rush (4.95) and fourth in rushing yards.

He came to Durham after a three-year stint as the head coach at Eastern Illinois University. While with the Panthers, Cushing mentored 13 players to 16 All-Ohio Valley Conference honors, including three-time selection Jason Johnson. He also coached three All-Americans in Johnson, Chad Strickland, and JJ Ross.

In 2021, the Panthers ranked No. 2 in FCS in fumbles recovered (14), 15th in kickoff return defense (16.44) and 28th in team tackles for loss per game (6.5). A year prior, Eastern Illinois finished second in kick return defense (10.31), ninth in blocked kicks (3), 22nd in punt returns (10.25) and 23rd in kick returns (23.00). During his first year as a head coach in 2019, Cushing's team led the country in fourth-down conversions (28), while ranking 22nd in fewest penalties per game (5.08) and 30th in total defense (350.6).

Prior to his tenure at Eastern Illinois, Cushing spent 15 seasons in a variety of roles at Northwestern University, including 10 as the offensive line coach. He also coached the superbacks (2007-08), tight ends and H-backs (2005-06) and served as a graduate assistant working with the offensive line (2004). From 2008-11, Cushing had recruiting coordinators responsibilities as well, twice earning national recognition as one of the Big Ten's top recruiters (Rivals.com, 2007 and ESPN.com, 2009).

During his time in Evanston, Cushing helped the Wildcats to the Big Ten Conference West Division title in 2018. That season was capped by the team's 31-20 win over No. 17 Utah in 2018 Holiday Bowl. In total, Cushing was on staff at Northwestern for 10 bowl games.

While at the helm of the offensive line, his unit blocked for five 1,000-yard rushers, including one of the most productive running backs in program history in Justin Jackson. He became just the second player in Big Ten history to rush for 1,000 yards in four-straight seasons, finishing his career as the program's all-time leader in rushing yards with 5,440.

Cushing's group was also stout when it came to protecting quarterbacks. The offensive line blocked for Clayton Thorson, who finished his career setting program records for passing touchdowns (61), attempts (1,696) and completions (991). Thorson ranked second in total yards (11,139) as well. During the 2010 Outback Bowl, eventual fourth-round NFL Draft pick quarterback Mike Kafka posted a record-breaking offensive performance when he threw for a school-record 532

yards. Northwestern also broke the NCAA record for offensive plays in a game (115) during that contest.

In addition, Cushing mentored seven All-Big Ten offensive line selections and eight NFL offensive linemen, including right tackle Rashawn Slater, who would go on to be the No. 13 overall selection by the Los Angeles Chargers in the 2021 NFL Draft and a 2022 All-Pro Bowl choice as a rookie.

As the Wildcats' superbacks coach, Cushing guided Drake Dunsmore to Freshman All-Big Ten honors by The Sporting News in 2007. Dunsmore, who was selected in the seventh round of the 2012 NFL Draft by the Tampa Bay Buccaneers, ranked third on the team with 12.8 yards per catch among players with 10 or more catches, picking up 141 yards on 11 receptions.

Cushing joined the Wildcats after spending two years as an assistant coach at the University of La Verne. He coached the tight ends in 2002 and the offensive line in 2003.

Cushing was a three-year starter at tight end at the University of Chicago, where he was named a three-time All-University Athletic Association recipient (1999-2001). He helped the Maroons win UAA titles in 1998 and 2000 and was selected a team captain his senior year. He also graduated third in program history with 72 career receptions.

A native of Chicago, Cushing graduated with a bachelor's degree in psychology from Chicago in 2002. He then went on to earn his master's degree in general education from La Verne in 2004.

Cushing is married to the former Dr. Jaime Bissegger, of Naperville, Ill., and they are the parents of two daughters, Abigail and Dana, and son, Alexander. Cushing served as the lone FCS head coach on the Football Oversight Committee during his time at Eastern Illinois.



PATRICK DOUGHERTY

SPECIAL TEAMS COORDINATOR
ASSISTANT COACH (TE)
SECOND SEASON AT DUKE
OLD DOMINICAN, 2008

Patrick Dougherty joined the Blue Devil gridiron program in January 2022, and serves as the special teams coordinator. Dougherty also coaches Duke's tight ends.

Under Dougherty's guidance, Duke ranked first nationally in punt return average (19.92) and 21st in kickoff return defense (17.19). During his first year in Durham, he mentored return specialist **Jalon Calhoun** and punter **Porter Wilson** to All-ACC honors. Calhoun led the team with nine punt returns for 113 yards (12.6), while Wilson punted 46 times for 1,984 yards (43.13) and had 16 kicks downed inside the opponent 20-yard line against three touchbacks. Wilson posted the ninth-best single-season punting average in Duke history. Additionally, kick return specialist **Jaylen Stinson** concluded his junior campaign tied for second in the ACC in kickoff return yards (380) and third in kickoff returns (15).

Dougherty also helped develop tight end **Nicky Dalmolin** during his first year as Duke's starter. The Cumming, Ga., native compiled 21 receptions for 170 yards (8.09) with four touchdowns before being sidelined by injury for the final three contests.

Dougherty made his way to Durham after an eight-year stint at Ball State University, serving the last two as the assistant head coach, special teams coordinator and tight ends coach. He also served as the special teams coordinator and tight ends coach (2016-19) and the tight ends coach and recruiting coordinator (2014-15) during his time in Muncie. Dougherty was on staff for the 2012 season as well, working as a graduate assistant with a focus on the offensive line.

Throughout his Ball State tenure, he coached the Cardinals in four bowl games, including a 34-13 victory over No. 19 San Jose State in the 2020 Offerpad Arizona Bowl. In addition, Dougherty coached six players to 10 All-Mid-American Conference honors, including three-time recipient in kick returner Malik Dunner (2017-19). Return specialist Justin Hall was also a two-time award winner, earning recognition in 2020 and 2021. Kicker Morgan Hagee saw success under Dougherty's tutelage as well, setting the Ball State PAT record in 2018 (129) and finishing his Cardinal career ranked third in program history in points (282).

In 2021, Dougherty mentored return specialist Hall, who broke the program record for career all-purpose yards with 5,359. The Douglasville, Ga., native was one of seven players in the country in 2021 to score a touchdown via rush, reception and kickoff return during the regular season. Ball State also finished the year bowl eligible for the second-straight season, making an appearance in the TaxAct Camellia Bowl.

During his first year as the assistant head coach, he helped the Cardinals to their first MAC Championship since 1996 after they finished the year with a 7-1 overall mark and a final ranking of No. 23 in the Associated Press and Coaches Polls. His special teams unit ranked second in the MAC in kickoff average and registered a blocked field goal in the MAC Championship game and a blocked punt in the Arizona Bowl.

Since taking over as special teams coordinator in 2016, Ball State has consistently ranked in the top half of the MAC in both kick and punt returns. The Cardinals led the conference in kickoff returns in 2017 and finished in the top three on two other occasions. The punt return unit has been stout as well, finishing in the top three of the MAC multiple times.

Dougherty also made stops at Northwestern University (2013) as the defensive

quality control coach, and Lindsey Wilson College (2010-11) as the special teams coordinator and linebackers coach. His coaching career started at Defiance College in 2008, where he coached the defensive line for two seasons.

A 2008 graduate of Ohio Dominican College with a bachelor's degree in business management, Dougherty was a four-year letterman and two-year starter at line-backer for the Panthers, earning three-time academic all-conference accolades during his tenure. He went on to earn a master's degree in sports science from Defiance in 2010.

Dougherty is married to the former Emma Lebovitz of Cleveland, Ohio, and they are the parents of one son, Griffin.



XAVIER GARCIAS

GRADUATE ASSISTANT COACH (DEFENSE)
FIRST SEASON AT DUKE
EASTERN KENTUCKY, 2017

Xavier Garcias joined the Duke coaching staff in March 2023, and serves as a graduate assistant coach working primarily with the defensive line.

Prior to his time in Durham, Garcias spent one season (2022) on staff at Southern Methodist University as a defensive graduate assistant working with the defensive line. While with the Mustangs, Garcias mentored defensive tackle Elijah Chatman to All-American Athletic Conference honors.

Before joining the SMU staff, he spent two years (2020-21) as a defensive graduate assistant coach at Temple University. While in Philadelphia, Garcias helped coach a productive defensive line which included second team All-AAC defensive end Arnold Ebiketie.

For the 2018 and 2019 seasons, Garcia spent time at Angelo State University and the University of Central Oklahoma, respectively, serving as a defensive line graduate assistant. While with the Rams, Garcias helped mentor Harlon Hill Trophy finalist and Gene Upshaw Award winner Markus Jones. During his time in Edmond, Okla., Garcias worked closely with all-conference selection Mike Rios.

Garcias began his coaching career at New Mexico Military Institute Junior College, where he coached linebackers for the 2017 season.

Garcias began his playing career at New Mexico Military Institute, where he saw action in 25 career games over a three-year span (2013-15), earning all-conference honors in 2014 and 2015. He transferred to Eastern Kentucky University prior to the 2016 season and played in 11 games, making 10 starts at defensive end. He totaled 29 tackles, 4.5 tackles for loss, 3.0 sacks, four quarterback hurries and one forced fumble during his brief tenure with the Colonels.

A native of Austin, Texas, Garcias graduated in 2017 from Eastern Kentucky with a bachelor's degree in general studies. He later added a master's degree in higher education from Temple in 2021.



KEVIN LEONARD

GRADUATE ASSISTANT COACH (DEFENSE)
FIRST SEASON AT DUKE
TEXAS A&M, 2022

Kevin Leonard joined the Duke coaching staff in March 2023, and serves as a graduate assistant coach working primarily with the defense.

Prior to arriving in Durham, Leonard spent four seasons (2019-22) as a defensive analyst at Texas A&M University, working under Duke head coach Mike Elko. While with the Aggies, Leonard helped the program to a 30-17 (.638) record and three consecutive bowl game invitations from 2019-21. In 2021, Leonard helped mentor the defensive group to a No. 3 national ranking in scoring defense, allowing just 15.92 points per game, as well as the No. 9 pass efficiency defense (112.00) and No. 7 red zone defense (.710).

Leonard graduated from Texas A&M in 2022 with a bachelor's degree in multidisciplinary engineering technology with a minor in embedded systems.



LUKE SHIVELY

GRADUATE ASSISTANT COACH (OFFENSE)
SECOND SEASON AT DUKE
NORTHERN ILLINOIS, 2018

Luke Shively joined the Duke coaching staff in January 2022, and serves as a graduate assistant coach working primarily with the offensive line.

During his first season, Shively helped mentor offensive tackle **Graham Barton** and center **Jacob Monk** to All-ACC honors. The pair anchored an offensive line unit that ranked first in the ACC in sacks allowed (17) and tackles for loss allowed (51). They also helped create paths for four Blue Devils to rush for 400-plus yards, a first in program history.

Prior to coming to Durham, Shively spent three seasons (2019-21) on staff at Temple University as a graduate assistant coach working with the offensive line. While with the Owls, Shively mentored three to All-American Athletic Conference honors, including All-American Matt Hennessy, who was selected by the Atlanta Falcons in the third round of the 2020 NFL Draft.

Before joining the Temple staff, he was a four-year letterwinner and three-year starter at center for Northern Illinois University from 2015-18. During his time in Dekalb, III., Shively helped the Huskies register 29 wins and earn appearances in the 2015 San Diego County Credit Union Poinsettia Bowl, 2017 Quick Lane Bowl, and 2018 Cheribundi Boca Raton Bowl.

Northern Illinois appeared in two Mid-American Conference championship games while Shively was a player, including the 2018 title game in which the Huskies defeated Buffalo, 30-29, to claim their fifth conference crown. Shively was team captain of that squad that finished the year with an 8-6 overall mark. He earned Second Team All-MAC honors that season and finished his career as a three-time Academic All-MAC selection. Shively was also tabbed to the 2019 National Football Foundation Hampshire Honor Society.

A native of Tipton, Ind., Shively graduated from Northern Illinois with a bachelor's degree in biochemistry in 2018. He added a master's degree in higher education from Temple in 2021.



MICHAEL SHUSTER

GRADUATE ASSISTANT COACH (OFFENSE)
FIRST SEASON AT DUKE
PENN STATE, 2020

Michael Shuster joined the Duke coaching staff in March 2023, and serves as a graduate assistant coach working primarily with the quarterbacks.

Shuster came to Durham after a two-year stint (2021-22) at Old Dominion University as an offensive graduate assistant. While in Norfolk, Va., Shuster worked closely with the quarterbacks and offensive line, helping mentor offensive lineman Nick Saldiveri to All-Sun Belt Conference honors. Saldiveri later went on to be selected as the No. 103 overall pick in the fourth round of the 2022 NFL Draft by the New Orleans Saints.

Before joining the Monarch's staff, he was a four-year member of the football program at Penn State University from 2016-19. During his time in State College, Shuster helped the Nittany Lions to a 42-11 ledger, including a 2016 Big Ten Championship and wins in the Fiesta (2017) and Cotton Bowls (2019). In addition, he was tabbed a three-time Academic All-Big Ten selection during his tenure.

A native of Camp Hill, Pa., Shuster graduated from Penn State with a bachelor's degree in finance in 2020. He also obtained his master's degree in sport management from Old Dominion in May 2023.



ALEX GARWIG

SENIOR ANALYST (DEFENSE)
FIRST SEASON AT DUKE
MICHIGAN, 2015

Alex Garwig joined the Duke coaching staff in March 2023, and serves as a senior analyst working primarily with the safeties.

Garwig came to Durham after a one-year stint at Texas A&M University as the defensive analyst. While in College Station, Garwig worked closely with Aggies' co-defensive coordinator and current Duke defensive coordinator Tyler Santucci. He assisted with game-planning and positional development during his short stint with the Aggies.

Prior to Texas A&M, Garwig spent two seasons (2020-21) at the University of Mississippi as a senior defensive analyst. During his time in Oxford, Ole Miss posted an overall record of 15-8, including an appearance in the 2021 Super Bowl.

Before that, Garwig served as a defensive graduate assistant at the University of Massachusetts for the 2019 season. In his short tenure with the Minutemen, Garwig worked primary with the nickelbacks and sam linebackers.

Garwig got his coaching start as a defensive graduate assistant for three seasons (2016-18) at the University of Maryland. In 2018, he helped mentor defensive back Antoine Brooks Jr., to All-Big Ten recognition, after the Lanham, Md., native led the conference and was ninth in the country, averaging 5.8 solo tackles per game. He finished his final season with the Terrapins recording a team-high 87 tackles, 8.5 tackles for loss and five pass breakups. Brooks Jr., later went on to be selected as the 198th pick in the sixth round of the 2020 NFL Draft by the Pittsburgh Steelers.

Garwig graduated from the University of Michigan in 2015 with a bachelor's degree in sports management. While working toward his degree, Garwig served as a defensive coaching intern, the head student manager and player personnel intern for the football program. He also obtained his master's degree in professional studies from Maryland in 2018.



RICH SKROSKY

SENIOR ANALYST (OFFENSE)
SECOND SEASON AT DUKE
RAMAPO, 1983

Rich Skrosky joined the Duke coaching staff in January 2022, and serves as a senior analyst working primarily with the running backs.

Skrosky has over 35 years of coaching experience, including 28 as an offensive coordinator or head coach. During his coaching tenure, he has participated in six bowl games (2012 Beef O'Brady's Bowl, 2013 GoDaddy Bowl, 2017 Gasparilla Bowl, 2018 Bahamas Bowl Champ, 2019 Camellia Bowl and 2022 Military Bowl), mentored three NFL Draft picks (Alex McGough, James Morgan, and Keith Wenning) and won two conference titles (Northeast Conference – 1996 and 1998). In addition, Skrosky has coached 96 all-league selections.

In his first season in Durham, Skrosky helped mentor a trio of running backs in **Jaylen Coleman**, **Jaquez Moore** and **Jordan Waters**. Duke finished the season tied for second in the ACC in rushing touchdowns (31), third in rushing offense (184.15), and fourth in rushing yards (2,394). The threesome, along with quarterback **Riley Leonard**, formed the first quartet in Duke history to post 400-plus rushing yards in a single-season. The grouping also became the first foursome in Blue Devil history to compile four-plus rushing touchdowns in a single-season.

He came to Durham, after a four-year stint (2017-20) as the offensive coordinator and quarterbacks coach at Florida International University. While there, he helped the Panthers to three consecutive bowl appearances and mentored two NFL Draft picks in quarterbacks McGough and Morgan. During the 2018 draft, McGough was taken by the Seattle Seahawks in the seventh round, while Morgan was selected by the New York Jets in the fourth round of the 2020 draft.

Under Skrosky's guidance, McGough broke FIU's program record for passing yards in a single season (2,798) and passing percentage (65.4) in 2017. The following year, Morgan broke the season record for most touchdown passes (26) and passing efficiency (157.6).

As a team, the Panthers posted the top two season marks in program history in passing yards (3,194 in 2018 and 3,031 in 2017) and completion percentage (65.5 percent in 2018 and 65.4 percent in 2017). In addition, the team recorded the most points (450) and total yards (5,480) in a single-season in 2018. FIU also ranked first nationally in red zone offense and third in red zone touchdowns in 2017, while finishing first in Conference-USA and 16th nationally in third down conversions in 2018.

Prior to his time at FIU, Skrosky spent three seasons (2014-16) as the head coach at Elon University and guided the Phoenix program as they made the move to the Colonial Athletic Association (CAA) in 2014. This was his second stint at Elon, as he also served as the team's offensive coordinator and quarterbacks coach (2009-10) as well as the offensive line coach (2006-08) a few years prior.

During his time with the Phoenix, Skrosky coached the team to the most total yards (5,099 in 2009) and highest average yards per game (435.2 in 2010) in a single-season in school history. He also coached Elon to its first-ever FCS Playoff appearance during the 2009 season.

Under his guidance, Skrosky helped develop 22 all-conference selections and three All-Americans, in wide receivers Terrell Hudgins and Aaron Mellette as well as quarterback Scott Riddle. Hudgins amassed career 5,250 receiving yards on 395 receptions, both of which were NCAA Division I records. The wideout established 19 records, 10 of which were NCAA marks and was the first NCAA Division I player to post four 1,000-yard receiving seasons. Mellette posted 4,254 career receiving yards on 304 receptions and set a program mark for receptions in a game with 18 against Richmond in 2010. Riddle passed for 13,264 career yards, the most ever by an Elon or SoCon player, and set a total of 41 NCAA, SoCon or Elon records.

In between stints at Elon, Skrosky spent three years (2011-13) as the offensive coordinator and quarterbacks coach at Ball State University. While there, he was twice named a nominee for the Broyles Award (2012 and 2013), which is an honor that is presented to the nation's top assistant coach. Skrosky helped guide the Cardinals to consecutive bowl game appearances in 2012 and 2013, while mentoring 16 All-MAC selections, including NFL Draft pick Wenning. The quarterback was taken in the sixth round of the 2014 NFL Draft by the Baltimore Ravens.

During his time with the Cardinals, Skrosky's offense compiled the top two best seasons in both total offense and scoring offense. Ball State set a program mark of 457 yards of total offense in 2012 before breaking it a year later with 486 in 2013. The Cardinals did the same thing with their scoring offense, setting a school record with 36.4 in 2012 before surpassing that with 40.1 in 2013. The team's 63 touchdowns in 2013 were also the most scored by a Ball State team in program history.

Before his first stop at Elon, Skrosky spent five years (2001-05) serving as the offensive coordinator and offensive line coach at Columbia University. Prior to that, he spent eight seasons (1993-2000) as the offensive coordinator and offensive line coach at Monmouth University, where he helped the squad capture two NEC titles in 1996 and 1998.

Skrosky was the head coach at his alma mater Ramapo College during the 1992 campaign after serving as the program's offensive coordinator, offensive line, and tight ends coach during the 1990 and 1991 seasons.

He also turned in stints as a graduate student, working primarily with the

tight ends, at Rutgers University for two seasons (1988-89) and as the assistant head coach, defensive coordinator, and defensive backs coach at Lodi (N.J.) High School for three seasons (1985-87). Skrosky earned his coaching start as the defensive backs coach at St. Peter's Prep High School in Jersey City, N.J., in 1984.

Skrosky was a letterwinner at safety for Ramapo before earning his bachelor's degree in political science in 1983.

He is married to the former Suzanne Quentz of Towaco, N.J.



STEPHEN BARNETTE

ANALYST (OFFENSE)
FIRST SEASON AT DUKE
RICHMOND, 2014

Stephen Barnette joined the Duke coaching staff in March 2023, and serves as an analyst working primarily with the wide receiver's.

Barnette came to Durham after spending the 2022 season with the University of New Hampshire as the wide receiver's coach. During his lone season, Barnette helped the Wildcats to a CAA Championship after the team posted a 9-4 overall record. He mentored a wide receiver's group that accounted for 22 of the team's 27 touchdowns throughout the year. The wideouts were the highest rated run-blocking receiver group in the CAA per Pro Football Focus. Individually, Barnette had a hand in the development of freshman wide receiver DJ Linkins, who broke New Hampshire's freshman receiving touchdown record with five.

Prior to that, Barnette worked as the offensive quality control and assistant wide receiver's coach for two seasons (2020-21) at Towson University. While with the Tigers, Barnette coached wide receiver Caleb Smith to All-CAA honors after the Albany, N.Y., native finished the 2021 season with 52 receptions for 614 yards and five touchdowns.

Barnette started his coaching career at Fork Union Military Academy, where he spent two seasons (2018-19) as the passing game coordinator. During his time there, he coached the wide receiver's, cornerbacks and safeties and helped lead the Blue Devils to the program's first undefeated season in 2018. He worked closely with Broc Thompson, Antwane Wells and Millard Bradford, who all continued their collegiate careers at the Power 5 level.

Barnette was a five-year letterwinner (2010-14) and three-year starter at wide receiver for the University of Richmond. He was a two-time All-CAA recipient (2012-13) and finished his career with 197 receptions for 2,844 yards (14.43) with 17 touchdowns. During his junior season, Barnette led the CAA in receiving yards (1,189) and was tied for the conference lead in receptions (76). His receiving yards in 2013 set Richmond's all-time single-season mark. He added nine 100-plus yard receiving games, including a career-high receptions for 174 yards against Gardner-Webb in 2013. He graduated ranked second all-time in career receiving yards, third in touchdown receptions and fourth in receptions.

Barnette graduated from Richmond with a bachelor's degree in sociology in 2014.



KEITH LARSON

ANALYST (SPECIAL TEAMS)
SECOND SEASON AT DUKE
VALPARAISO, 2009

Keith Larson joined the Duke coaching staff in May 2022, and serves as an analyst working primarily with special teams.

During his first year with the Blue Devils, Larson helped mentor **Porter Wilson** to All-ACC honors after posting the ninth-highest single-season average in Duke history. In addition, Larson also mentored kickers **Charlie Ham** and **Todd Pelino**, who combined to convert on 12-of-15 field goals and 52-of-52 PAT attempts in 2022.

Larson came to Durham after spending three years (2019-21) at Bucknell University as the special teams coordinator and defensive backs coach. He also served time as the Bisons' wide receivers coach.

While in Lewisburg, Pa., Larson mentored receiver Brandon Sanders to two-time First Team All-Patriot League honors. Sanders held the school record for receptions in a single game with 14 in 2019 and was one of just 10 to make at least 100 catches throughout the course of their Bison career. Larson also had a hand in the development of return specialist Jared Cooper, who garnered First Team All-Patriot League accolades in the spring of 2021.

Prior to that, Larson worked as the special teams coordinator (2018) and defensive backs coach (2016-18) for three seasons at Rensselaer Polytechnic Institute (RPI). Over the course of his final two seasons in Troy, N.Y., the Engineers went a combined 18-5, won two Liberty League titles and qualified for back-to-back NCAA Division III Championships. In 2018, RPI advanced to the NCAA quarterfinals for the second time in program history.

Before his time at RPI, Larson worked as a graduate assistant coach at Robert Morris University (III.), now known as Roosevelt University, for two seasons (2014-15). While there, he worked closely with the defensive backs and the defensive coordinator.

Larson was a three-year letterwinner (2011-13) at safety for Valparaiso University. He also served as the special teams captain. Larson graduated with a degree in business management in 2014. He added a master's degree in sports administration from Robert Morris in 2015.



ZACH SPARBER

ANALYST (DEFENSE)
THIRD SEASON AT DUKE
BROWN, 2015

Zach Sparber joined the Duke coaching staff in February 2021, and serves as an analyst working primarily with the linebackers. He was elevated to his current role after spending two seasons on staff as a defensive graduate assistant coach.

For the second consecutive season, Sparber worked with All-ACC linebacker **Shaka Heyward**, who closed his Duke career tied for eighth in program history in career fumble recoveries (five), 12th in career tackles for loss (32.5), 13th in career tackles (339), and tied for 14th in career sacks (11.5). Heyward represented Duke at the East-West Shrine Bowl, was invited to the 2023 NFL Scouting Combine and signed a free agent contract with the NFL's Cincinnati Bengals in May 2023.

Additionally, Sparber helped develop **Cam Dillon** during his first year in Durham. Dillon finished fourth on the team in tackles with 61 and added 5.0 tackles for loss, 3.0 sacks, one fumble recovery and two forced fumbles.

In 2021, Sparber mentored Heyward to his first All-ACC honors after leading the team and ranking fifth in the ACC with 98 tackles.

Prior to arriving in Durham, Sparber spent three seasons (2018-20) as a graduate assistant coach at Virginia Tech, working under defensive coordinator Bud Foster. While with the Hokies, Sparber helped the program win 19 games and make two bowl game appearances at the 2018 Military Bowl and the 2019 Belk Bowl.

Before arriving in Blacksburg, Sparber spent the 2017 season as an offensive line coach, recruiting coordinator, assistant strength and conditioning coach at Bergen Catholic High School in Oradell, N.J. During his one season with the program, the Crusaders finished with a record of 10-2, claimed the Group IV State Championship and were a top-25 team nationally, including a No. 1 ranking in the state of New Jersey. All five of Bergen Catholic's offensive linemen went on to play college football, including all-state tackle Bryan Felter, who is currently Rutger's starting guard.

In 2016, Sparber served as a defensive line coach at Stonehill College. While on staff, Sparber's defensive unit led the Northeast-10 in fewest rushing yards allowed.

Sparber was a four-year letterwinner at Brown University, earning Second Team All-Ivy League honors as a senior. He was also awarded the Lawrence Rubida "Iron Man" Award and "Bill Perry" Defensive Lineman Award during his tenure as a Bear.

Sparber graduated from Brown in December 2015, with a degree in business entrepreneurship and organization. He also earned a master's degree in education from Virginia Tech in 2020 and management studies from Duke in 2022.

Sparber is married to the former Alli Komrower.



TANNER COTMAN

QUALITY CONTROL COORDINATOR (DEFENSE)
SECOND SEASON AT DUKE
OLD DOMINION, 2016

Tanner Cotman joined the Duke coaching staff in February 2022, and serves as a defensive quality control coach working primarily with the cornerbacks.

In his first season with the Blue Devils, Cotman helped mentored **Chandler Rivers** to Freshman All-America honors after the Beaumont, Texas, native compiled 52 tackles, 2.0 tackles for loss, 0.5 sacks, one interception, six pass breakups, two quarterback pressures and one blocked kick during his rookie campaign. Cotman also helped in the development of **Joshua Pickett** who recorded 41 tackles, 1.0 tackles for loss, 1.0 sacks and a team-best seven pass breakups during his first year as a Duke starter.

Cotman came to Durham after spending the 2021 season as the safeties coach and video coordinator at Norfolk State University. Working under first-year head coach Dawson Odums, Cotman helped the Spartans to a 6-5 ledger last season. He also mentored Stuart Anderson Jr. to Third Team All-MEAC honors after the Mathews, Va., native recorded 38 tackles, 1.5 tackle for loss, two interceptions and one pass breakup.

Prior to that, Cotman spent the 2020 season as a defensive graduate assistant at Eastern Michigan University, working primarily with the safeties.

Before joining the Eagles' staff, Cotman spent seven years (2013-19) working at his alma mater Old Dominion University, first as a student assistant (2013-16) and then as a graduate assistant (2017-19). His time with the Monarchs was focused on the defensive side of the ball, primarily with safeties and linebackers.

Cotman helped the Monarchs in 2019 improve from a defensive ranking of 118 to 45, and mentored linebacker Lawrence Garner to Second Team All-Conference USA honors after he finished second in the league with 9.2 tackles per game.

In 2016, Cotman was on staff when the Monarchs ended the year with a 10-3 record, including an appearance in the program's first bowl game – a 24-20 victory over Eastern Michigan University in the Popeyes Bahamas Bowl.

Cotman graduated from Old Dominion in 2016 with a bachelor's degree in physical education. He later added a master's degree in coaching education from the University in 2020.



NICHOLAS SEWAK

QUALITY CONTROL COORDINATOR (OFFENSE)
SECOND SEASON AT DUKE
GEORGIA SOUTHERN, 2016

Nicholas Sewak joined the Duke coaching staff in January 2022, and serves as a offensive quality control coach, working primarily with the tight ends. Sewak also worked with the quarterbacks (2022) during his time in Durham.

In his opening year with the Blue Devils, Sewak helped mentor quarterback **Riley Leonard** to All-ACC honors. Leonard completed 250-of-392 (.638) passes for 2,967 yards with 20 touchdowns, while leading the team in rushing with 699 yards on 124 carries (5.64) and 13 touchdowns during his first season as Duke's starter. In the ACC, Leonard ranked third in total offensive yards per game (282.00), third in pass attempts, third in pass completions, third in total points responsible for, tied for third in scoring, fourth in pass completion percentage, fourth in passing yards per game (228.23), fifth in touchdowns passes, and fifth in passing efficiency. In addition, he set school single-season records for touchdowns responsible for (33), most games with one-plus touchdown pass (12), touchdown-to-interception ratio (3.33-1), and pass completion-to-interception ratio (41.67-1).

Sewak came to Durham after spending the 2021 season as an offensive graduate assistant at the University of Memphis. Working under offensive coordinator and current Duke offensive coordinator Kevin Johns, Sewak helped the Tigers finished last season ranked second in the AAC in passing offense (298.8), third in offensive yards (435.8), third in first downs (22.5), and third in third down conversion percentage (71-of-174 for 40.8 percent).

Prior to that, Sewak spent two seasons (2019-20) as an offensive graduate assistant at the University of Tennessee, working primarily with the offensive line.

Sewak began his coaching career at the University of North Carolina Charlotte as an offensive graduate assistant for the 2017 and 2018 seasons. During his time there, he worked with the offensive line, tight ends, and special teams units.

A native of Statesboro, Ga., Sewak lettered one season as a long snapper for the Georgia Southern University football program. He was a three-time Sun Belt Conference Commissioner's List (3.5 GPA or higher) selection and earned Dean's List or President's List honors each semester.

Sewak graduated from Georgia Southern in 2016 with a bachelor's degree in sports management. He later added a master's in higher education administration from the University in 2017. His father, Mike, served as the head coach at Georgia Southern from 2002-05 and helped guide the Eagles to a Southern Conference Championship in 2002 and 2004 and was also named the SoCon Coach of the Year in 2004.

SPORTS PERFORMANCE



DAVID FEELEY
Associate Director of Sports
Performance/Director of Football Sports Performance



JEREMY JACOBS
Associate Director for Sports
Performance/Head of Football
Applied Sports Science



ANTHONY HIBBERT
Assistant Director of Sports
Performance



BRANDON STEGALL
Assistant Director of Sports
Performance



FABIAN HILLMAN
Assistant Director of Sports
Performance

RECRUITING



DEREK MILLERRecruiting General Manager



KAYLA HUDSON
Director of Recruiting
Operations

OPERATIONS



LEXY GRANATA

Director of Internal Operations



DELVIN JONESDirector of External Operations



ASHLEIGH CRUTCHER Football Operations Assistant

SCOUTING



SHAUN COOK Scouting Assistant



ALLEN GAUDET
Scouting Assistant



OSCAR MONNIER
Scouting Assistant

TEAM DOCTORS



DR. ANNUNZIATO AMENDOLA
Chief Medical Officer



DR. JEFF BYTOMSKI Head Medical Team Physician

SPORTS MEDICINE



HAP ZARZOUR
Executive Director/Integrative
Performance Excellence



BRYAN SCHNEIDER
Associate Director of Athletic
Medicine/Head Football
Athletic Trainer



JEREMY COBB
Assistant Athletic Trainer



CONNOR WARREN
Assistant Athletic Trainer



ZACH CHRISTOPHERSON
Sports Physical Therapist

ACADEMIC SUPPORT



JACQUELINE DAVIS
Associate Director of Academic
Services/Director of Football
Academic Support



DANIELLE SNOOK
Assistant Director of Academic
Services/Student Transitions



JEANETTE LLORENS
Academic Coordinator



AMBER ONYEBINACHI
Academic Coordinator

NUTRITION



ROSALIE GRANT
Director of Football Nutrition

EQUIPMENT STAFF



WES PICKELL
Executive Director of
Equipment Operations



CHRIS WOOLSEY
Director of Football
Equipment Operations



CLARK GUSTAFSON Equipment Operations Manager



DUSTIN GWINN
Equipment Operations Intern

VIDEO OPERATIONS



JOHN RILEY
Director of Football Coaching
Technology



LANE SMITH
Football Video Coordinator

FOOTBALL RELATIONS



TERRELL SMITH
Director of the Future Initiative



DORIAN JACKSON
Assistant Director of the
Future Initiative



CARSON BARD
Director of Head Coach
Operations

COMMUNICATIONS



KAT CASTNER
Director of Communications



AARON SOCHA
Assistant Director of
Communications

CREATIVE SERVICES



BRENT GREENBERG Director of Football Digital Strategy



BRETT BURNETT
Graphic Designer



JACOB FERRIS
Assistant Director of Graphic
Designer



ZACH SMITH Producer/Editor

MARKETING



CHRIS ALSTON
Executive Director of
Marketing

ADMINISTRATION



Nina King
Vice President & Director of
Athletics



Art Chase
Senior Associate Director of
Athletics/External Affairs



Heather Ryan
Deputy Director of Athletics/
Student-Athlete Experience/
Senior Woman Administrator

BEHAVIORAL HEALTH



DR. SHAWN ZEPLIN
Associate Director of
Athletics/Behavioral Health



DR. AARON GOODSON Director of Behavorial Health

ATHLETIC FACILITIES & GAME OPERATIONS



BOB WEISEMAN
Deputy Director of Athletics/
Operations & Capitol Projects



BECCA WILUSZ
Assistant Director of Athletics/
Game Operations &
Championships



JEREMY ANDERSON
Director of Athletic Facilities,
Game Operations &
Championships



MATT HESS
Assistant Director of Athletic
Facilities, Game Operations &
Championships

BLUE DEVIL SPORTS NETWORK FROM LEARFIELD



DAVID SHUMATE
Director of Broadcasting/
Play-by-Play Announcer



DAVE HARDING
Analyst



JOHN ROTH Sideline Reporter/ Pregame Host



JOHN ROSE Engineer



PAT STREKO General Manager



2022 RESULTS (9-4 Overall: 5-3 ACC)

21	JZZ KEJULIJ	(9-4 Overall; 5-3 ACC)		
SEP	TEMBER			
2	TEMPLE	DURHAM, N.C.	W	30-0
10	at Northwestern	Evanston, III.	W	31-23
17	NORTH CAROLINA A&T	DURHAM, N.C.	W	49-20
24	at Kansas	Lawrence, Kan.	L	27-35
OCT	OBER			
1	VIRGINIA*	DURHAM, N.C.	W	38-17
8	at Georgia Tech*	Atlanta, Ga.	L	20-23 (OT)
15	NORTH CAROLINA*	DURHAM, N.C.	L	35-38
22	at Miami*	Coral Gables, Fla.	W	45-21
NOV	EMBER			
4	at Boston College*	Chestnut Hill, Mass.	W	38-31
12	VIDOINIA TECHA	DUDUAM N.C	14/	24.7

4	at Boston College*	Chestnut Hill, Mass.	W	38-31
12	VIRGINIA TECH*	DURHAM, N.C.	W	24-7
19	at Pittsburgh*	Pittsburgh, Pa.	L	26-28
26	WAKE FOREST*	DURHAM, N.C.	W	34-31

DECEMBER

DEVENDER				
28	vs. UCF^	Annapolis, Md.	W	30-13

^{*}ACC Game | Home games in BOLD CAPS

2022 HONORS & AWARDS

TEAM CAPTAINS	3
DeWayne Carter	
Shaka Heyward	
Jacob Monk	
ALL-AMERICA	
Graham Barton	Phil Steele
DeWayne Carter	College Football Network
Andre Harris Jr.	College Football Network

FRESHMAN ALL-AMERICA

Chandler Rivers College Football News

AFCA GOOD WORKS TEAM

DeWayne Carter

MILITARY BOWL MVP

Riley Leonard

ACC COACH OF THE YEAR

Mike Elko

ALL-ACC

Graham Barton	1st
DeWayne Carter	2nd
Jalon Calhoun	3rd, 3rd, Honorable Mention
Darius Joiner	3rd
Shaka Heyward	Honorable Mention
Brandon Johnson	Honorable Mention
Riley Leonard	Honorable Mention
Jacob Monk	Honorable Mention
Porter Wilson	Honorable Mention

CSC ACADEMIC ALL-DISTRICT III

Graham Barton	1st
Jack Burns	1st
Jackson Hubbard	1st
Darius Joiner	1st
Riley Leonard	1st
Jordan Moore	1st
Joshua Pickett	1st
Porter Wilson	1st

CSC ACADEMIC ALL-AMERICAN

		/ /	
Darius	s Joiner		2nd

ACC PLAYER OF THE WEEK

Jaylen Stinson (DB)	Sept. 10 (NW)
Jacob Monk (OL)	Oct. 1 (UVA)
Brandon Johnson (DB)	Oct. 22 (MIA)
Chandler Rivers (Rookie)	Oct. 22 (MIA)
Todd Pelino (Specialist)	Oct. 22 (MIA)
Jordan Moore (WR)	Nov. 19 (PITT)
Darius Joiner (DB)	Nov. 26 (WF)
Riley Leonard (QB)	Nov. 26 (WF)

ACADEMIC ALL-ACC

Vincent Anthony Jr., Graham Barton, Jack Burns, DeWayne Carter, Jaylen Coleman, Nicky Dalmolin, Evan Deckers, Cam Dillon, Cole Finney, Ja'Mion Franklin, Sahmir Hagans, Charlie Ham, Darrell Harding Jr., Joe Hardison, Jackson Hubbard, Darius Joiner, Riley Leonard, Chance Lytle, Jordan Moore, Terry Moore, Anthony Nelson, Eli Pancol, Joshua Pickett, Justin Pickett, and Porter Wilson

DUKE TEAM AWARDS

Vincent Anthony Jr. Rookie of the Year Award
Graham Barton Offensive Lineman of the Year Award
Jack Burns K.D. Kennedy Iron Devil Award
Jalon Calhoun Offensive Skill Player of the Year Award
DeWayne Carter Defensive Lineman of the Year Award
& Steve Brooks Captain Award
Ja'Mion Franklin Ace Parker Award
Jeremiah Hasley Sonny Falcone Iron Duke Award
Shaka Heyward Defensive MVP Award &
Steve Brooks Captain Award
Brandon Johnson Cutcliffe Family Award
Darius Joiner Defensive Skill Player of the Year Award
Nick Lampert Offensive Scout Team Player of
the Year Award
Riley Leonard Carmen Falcone MVP Award &
Offensive MVP Award
Jacob Monk Steve Brooks Captain Award
Jordan Moore Micah Harris Trinity Teammate Award
Joshua Pickett Mike Suglia Award
Chandler Rivers Rookie of the Year Award
Ryan Smith Special Teams Player of the Year Award
Wesley Williams Defensive Scout Team Player of
the Yeard Award

ADDITIONAL HONORS

Mike Elko (Eddie Robinson Award Finalist &
George Munger Coach of the Year Semifinalist)

DeWayne Carter (Campbell Trophy & Jason Witten
Collegiate Man of the Year Award Semifinalist)

2022 GAME SUMMARIES

Game 1 • Duke 30, Temple 0

September 2, 2022 • Brooks Field at Wallace Wade Stadium • Durham, N.C.

- The Blue Devils scored on four of their five drives to open the game to create a 24-0 gap between the teams at halftime.
- Duke continued its momentum in the second half, scoring field goals of 37- and 38-yards to increase its advantage to 30-0.
- The Blue Devils then held on down the stretch to finish the game not allowing the Owls in the redzone for the shutout.
- Riley Leonard was the first Blue Devil to register 300-plus yards passing since Gunnar Holmberg did so against Kansas in 2021 with 328 yards.
- He started the game 15-of-15 passing for 239 yards with two touchdowns.
- Jaylen Coleman finished second on the team in rushing with 43 yards on eight carries.
- Leading the receiving corps was senior Jalon Calhoun with eight receptions for 90 yards.
- He shifts to 10th all-time in career receptions and 14th all-time in career receiving yards.
- During his first game at wide receiver, **Jordan Moore** compiled 77 yards on six receptions with one score.
- Sahmir Hagans added 54 yards on two receptions with a touchdown.
- Junior Jaylen Stinson and sophomore Brandon Johnson chipped in with four tackles each.
- Redshirt junior **DeWayne Carter** and redshirt senior **Ja'Mion Franklin** combined to record Duke's Ione sack.
- Junior **Aeneas Peebles** tallied a game-high three quarterback pressures for his second career multi-pressure game.
- Charlie Ham converted on three field goals of 29-, 37- and 39-yards.

	1	2	3	4		Final
Temple	0	0	0	0	=	0
Duke	10	14	3	3	=	30

Attendance: 20,722

Team	Qtr	Time	Play	Drive
DU	1	12:57	Coleman 1 yard rush (Ham kick)	5-75; 2:03
DU	1	2:34	Ham 29 yard field goal	9-38; 4:48
DU	2	11:49	Jo. Moore 4 yard pass from Leonard (Ham kick)	7-72; 3:11
DU	2	7:08	Hagans 39 yard pass (Ham kick)	4-86; 1:49
DU	3	5:33	Ham 37 yard field goal	10-69; 4:29
DU	4	13:31	Ham 38 yard field goal	9-35; 5:16

	Temple	Duke
First Downs	12	25
Rush-Pass-Penalty	6-5-1	10-13-2
Rushing Attempts-Net Yards	29-65	35-172
Passing CompAttInt	14-29-0	24-30-0
Passing Yards	114	328
Total Offensive Plays-Yards	58-179	65-500
Fumbles-Lost	4-2	1-0
Penalties-Yards	4-40	6-50
Punts-Yards-Average	7-304-43.4	2-98-49.0
Time of Possession	24:36	35:26
Sacks By	1-11	3-3
Third Down / Fourth Down Conversions	5-14/0-2	1-9/1-1
Red Zone	0-0	4-6

RUSHING - Duke: Leonard 11-64, Coleman 8-43, Waters 5-32, Ja. Moore 7-25, Allen 3-9, TEAM 1--2:

Temple: Saydee 8-16, Norwood 4-11, Anderson Jr. 3-9, Mathis 7-8, Hubbard 2-6, Cooper 1-6, Sanders 1-5, Patterson 2-5

PASSING - Duke: Leonard 24-30-328-0

Temple: Mathis 11-21-0-83, Patterson 3-8-0-31

RECEIVING - Duke: Calhoun 8-90, Jo. Moore 6-77, Eli Pancol 8-49, Hagans 2-54, Finney 2-32, Dalmolin 2-7, Waters 1-14, Robertson, 1-5

Temple: Barbon 8-45, Sanders 8-39, Stewart 1-12, Blair 1-12, Anderson Jr. 2-5, Saydee 1-1, Norwood 2-0, Smith 1-0, Cooper 2-0, Hubbard 2-0, Della Pesca 1-0

TACKLES – Duke: Mausi 2-4=6, Heyward 1-4=5, Johnson 1-3=4, Stinson 2-2=4, Joiner 2-1=3, Rivers 2-1=3, Young 2-1=3, D. Johnson 1-2=3, Reese 1-2=3, Morris Jr. 1-2=3

Temple: Magee 5-3=8, Jordan 4-4=8, McMurray 4-3=7, Odom 3-4=7, Wilson 4-2=6, Hollins 2-4=6, Thomas 1-5=6, Deravil 2-3=5

[^]MIlitary Bowl - Annapolis, Md.

Game 2 • Duke 31, Northwestern 23

September 10, 2022 • Ryan Field • Evanston, III.

 The Blue Devils jumped out to a quick 21-0 edge following a rushing score by redshirt junior Jaylen Coleman and two from Jordan Waters.

- Northwestern found the end zone midway through the second quarter after a six-yard rushing score by Evan Hull, cutting into the Duke advantage at 21-7.
- The home side then added a 34-yard field goal with 30 seconds left in the half to pull within 21-10 at the break.
- With two minutes remaining in the third quarter, the Wildcats rushed in from 39-yards out to bring them within 21-16 ... Northwestern failed its two-point conversion attempt.
- The Blue Devils responded with an eight-play, 77-yard touchdown drive, capped by an eight-yard reception by sophomore **Jordan Moore** to extend their lead to 28-16.
- The Wildcats answered with a 14-yard catch-and-score to cut the edge down to 28-23 with 5:49 remaining.
- Duke was forced to punt on its ensuing drive, but **Brandon Johnson** intercepted Northwestern quarterback Ryan Hilinski at the Wildcats' 25-yard line to hand the Blue Devils good field positions with under four-and-a-half minutes left to play.
- Redshirt junior **Charlie Ham** would convert on an 18-yard field goal for Duke to extend the lead to eight points.
- Northwestern would try to counter on its final drive, but Johnson's fumble recovery would secure the win for the visitors.

	1	2	3	4		Final
Duke	14	7	7	3	=	31
Northwestern	0	10	6	7	=	23
Attendance: 24,62	2					

Team	Qtr	Time	Play	Drive
DU	1	10:30	Coleman 19 yard rush (Ham kick)	6-77; 2:04
DU	1	3:17	Waters 42 yard rush (Ham kick)	5-80; 2:00
DU	2	14:27	Waters 3 yard rush (Ham kick)	5-90; 1:54
NU	2	11:18	Hull 6 yard rush (Stage kick)	8-75; 3:09
NU	2	0:30	Stage 34 yard field goal	13-57; 4:59
NU	3	1:50	Hull 39 yard pass from Hilinski (Hilinski conv. failed)	8-79; 2:10
DU	4	13:33	Jo. Moore 8 yard pass from Leonard (Ham kick)	8-77; 3:10
NU	4	5:49	Navarro 14 yard pass from Hilinski (Stage kick)	10-80; 1:55
DU	4	1:18	Ham 18 yard field goal	7-33; 2:13

	Duke	Northwestern
First Downs	21	29
Rush-Pass-Penalty	12-7-2	5-20-4
Rushing Attempts-Net Yards	35-221	34-76
Passing CompAttInt	13-24-1	36-60-1
Passing Yards	240	435
Total Offensive Plays-Yards	59-461	94-511
Fumbles-Lost	1-0	2-2
Penalties-Yards	7-85	4-51
Punts-Yards-Average	4-188-47.0	2-90-45.0
Time of Possession	25:12	34:48
Sacks By	2-9	1-8
Third Down / Fourth Down Conversions	4-10/0-0	5-17/4-6
Red Zone	4-5	3-5

RUSHING - Duke: Waters 10-91, Coleman 11-83, J. Moore 2-23, Leonard 6-17, Ja. Moore 4-9; Northwestern: Hull 17-65, Porter 11-13, Clair 2-3, Hilliniski 4--5

PASSING - Duke: Leonard 13-24-240-1

Northwestern: Hilinski 36-60-435-1

RECEIVING - Duke: Calhoun 10-108, Pancol 4-106, Jo. Moore 3-14, Dalmolin 4-3, Waters 2-9, Robertson 1-0

Northwestern: Hull 17-213, Washington 13-51, Gordon 7-78, Navarro 10-30, Kirtz 4-28, Clair 2-6, Hooper Price 1-25, Gill 3-4, Bacon 1-0, Porter 1-0, Niro III 1-0

TACKLES – Duke: Joiner 13-1=14, Stinson 6-5=11, Mausi 6-3=9, Pickett 5-4=9, Heyward 7-0=7, Franklin 4-0=4, Rivers 4-0=4, Carter 3-1=4, Oben 3-0=3, Dillon 3-0=3

Northwestern: Joseph 7-2=9, Lewis 5-2=7, Adebawore 5-2=7, Mueller 4-3=7, Hollis Jr. 4-1=5, Heard II 4-1=5, Gallagher 0-3=3

Game 3 • Duke 49, North Carolina A&T 20

September 17, 2022 • Brooks Field at Wallace Wade Stadium • Durham, N.C.

- Duke built a 14-0 lead after receiving touchdowns by junior Nicky Dalmolin and sophomore Jordan Moore.
- The Blue Devil defense then added to the scoring when junior **Aeneas Peebles** found the North Carolina A&T quarterback for a sack fumble. Redshirt junior **DeWayne Carter** scooped up the loose ball and rushed it 35 yards into the end zone to extend Duke's lead to 21-0.
- The Aggies registered their first points of the game following a 21-yard field goal early in the second quarter.
- Duke continued with its strong offensive showing when **Riley Leonard** crossed the goal line from 2-yards out to cap an eight-play, 69-yard drive.
- Just before the break, the Aggies tallied another field goal, a 41-yarder, to cut into the Duke lead at 28-6.
- The Blue Devils started the second half by scoring on their first two drives to extend their edge to 42-6.
- North Carolina A&T outscored Duke in the final frame, 14-7, but the deficit proved to be too much.

	1	2	3	4		Final
North Carolina A&T	0	6	0	14	=	20
Duke	21	7	14	7	=	49
Attendance: 32,802						

Team	Qtr	Time	Play	Drive
DU	1	14:45	Dalmolin 38 yard pass from Leonard (Ham Kick)	1-33; :06
DU	1	8:12	Jo. Moore 4 yard pass from Leonard (Ham Kick)	10-52; 5:02
DU	1	6:53	Carter 35 yard fumble return (Ham Kick)	0-0; 0:00
NCAT	2	13:29	Brown 21 yard field goal	14-71; 8:24
DU	2	9:41	Leonard 2 yard rush (Ham Kick)	8-69; 3:43
NCAT	2	0:12	Brown 41 yard field goal	9-45; 1:55
DU	3	12:29	Leonard 56 yard rush (Ham Kick)	2-56; :45
DU	3	10:49	Coleman 12 yard rush (Ham Kick)	4-49; 2:15
NCAT	4	12:05	Dixon 8 yard rush (Brown Kick)	6-97; 2:45
DU	4	7:41	Weatherly 14 yard rush (Ham Kick)	7-67; 6:01
NCAT	4	4:10	Kimbrough 6 yard pass from Brickhandler (Brown Kick)	7-84; 3:27

	NC A&T	Duke
First Downs	18	20
Rush-Pass-Penalty	9-7-2	10-10-0
Rushing Attempts-Net Yards	41-217	35-222
Passing CompAttInt	13-22-0	16-18-1
Passing Yards	137	198
Total Offensive Plays-Yards	63-354	53-420
Fumbles-Lost	2-2	2-0
Penalties-Yards	4-20	6-55
Punts-Yards-Average	3-133-44.3	1-42-42.0
Time of Possession	31:43	28:17
Sacks By	1-9	4-17
Third Down / Fourth Down Conversions	8-14/0-1	7-9/1-1
Red Zone	3-3	4-4
Third Down / Fourth Down Conversions	8-14/0-1	7-9

RUSHING – **Duke:** Leonard 5-66, Ja. Moore 4-55, Waters 10-51, Coleman 10-51, Weatherly 2-16, TEAM 1--1, Belin IV 3--16;

NC A&T: Tuten 13-133, Graves 8-43, Brickhadler 10-22, Dixon 2-20, Cooke 1-7, Kimbrough 1-2, Brickhouse 1-1, Fowler 5--11

PASSING - **Duke:** Leonard 11-12-155-1, Belin IV 5-6-43-0

NC A&T: Fowler 8-14-89-0, Brickhadler 5-8-48-0

RECEIVING – Duke: Jo. Moore 5-37, Hagans 2-48, Harding Jr. 2-16, Dalmolin 1-38, Diamont 1-18, Robertson 1-15, Waters 1-10, Pancol 1-7, Lampert 1-7, Coleman 1-2, Calhoun 1-0

NC A&T: Leslie 3-43, Warren 3-6, Graves 2-33, Tuten 2-4, Caldwell 1-36, Berkhalter 1-9, Kimbrough 1-6

TACKLES – Duke: Morris Jr. 2-5=7, Stinson 5-1=6, Joiner 3-3=6, Reese 2-4=6, Johnson 1-5=6, Fisher-Smith 3-2=5, Young 4-0=4, Freeman 0-4=4, Larbie 0-4=4, Heyward 0-3=3 **NC A&T:** King 4-9=13, Stuckey 3-4=7, Harrell 3-2=5, Williams 1-3=4, Cole 1-3=4, Jones 2-1=3, Daniel 1-2=3, Sumpter 1-2=3, Prunty 1-2=3, Staton 1-2=3, Laney 1-2=3, Roberts 0-3=3

Game 4 • Kansas 35, Duke 27

September 24, 2022 • David Booth Kansas Memorial Stadium • Lawrence, Kan

- Both teams found the end zone in the first quarter.
- The Jayhawks broke the deadlock early in the second frame when Daniel Hishaw found an opening and recorded a 73-yard touchdown reception.
- The Blue Devils responded, driving 70 yards in 12 plays, but were held to a 22-yard field goal by Charlie Ham.
- With 1:04 left to play in the first half, Kansas found paydirt again when Luke Grimm scored on a 19-yard reception.
- Duke would use nearly all the remaining time in the half to drive 55 yards for a 37-yard field goal by Ham to cut into the lead at 21-13.
- Midway through the third quarter, the Jayhawks recorded their fourth touchdown of the day when Arnold Lawrence hauled in a 36-yard reception to extend Kansas' edge to 28-13.
- Duke continued to chip away, using a 10 play, 92-yard scoring drive to pull within 28-20 with 8:54 remaining in the game. Running back **Jordan Waters** scampered in for the threevard touchdown jaunt.
- The Jayhawks answered right back on their next drive after Jalon Daniels rushed into the end zone from three yard out to cap an eight play, 75-yard drive to make it a 35-20 ballgame.
- The Blue Devils would not go away though, as **Riley Leonard** connected with **Jalon Calhoun** for a 27-yard catch-and-score with 2:29 remaining to pull the visitors within eight.
- After a quick three-and-out by Kansas, Duke received the ball back at its own five-yard line. Leonard quickly connected with Calhoun for a 40-yard gain to begin the drive. A few plays later the Blue Devils were facing 4th-and-7 at the Kansas 31 with 1:18 left to play. Unfortunately, Duke was unable to gain the needed yardage to keep its hopes alive and the Jayhawks held on for the win.

	1	2	3	4		Final
Duke	7	6	0	14	=	27
Kansas	7	14	7	7	=	35

Attendance: 47,233

Team	Qtr	Time	Play	Drive
KU	1	5:25	Kardell 6 yard pass from Daniels (Borcila Kick)	7-57; 3:16
DU	1	3:40	Coleman 5 yard rush (Ham Kick)	4-66; 1:39
KU	2	12:35	Hishaw 73 yard pass from Daniels (Borcila Kick)	2-76; 1:00
DU	2	6:17	Ham 22 yard field goal	12-70; 6:18
KU	2	1:04	Grimm 19 yard pass from Daniels (Borcila Kick)	11-75; 5:13
DU	2	0:03	Ham 37 yard field goal	9-55; 1:01
KU	3	8:25	Arnold 36 yard pass from Daniels (Borcila Kick)	4-62; 1:02
DU	4	8:54	Waters 3 yard rush (Ham Kick)	10-92; 4:40
KU	4	4:42	Daniels 3 yard rush (Borcila Kick)	8-75; 4:12
DU	4	2:40	Calhoun 27 yard pass from Leonard (Ham Kick)	7-70; 1:57

	Duke	Kansas
First Downs	23	23
Rush-Pass-Penalty	6-12-5	8-14-1
Rushing Attempts-Net Yards	35-139	39-204
Passing CompAttInt	24-36-0	19-23-0
Passing Yards	324	324
Total Offensive Plays-Yards	71-463	62-528
Fumbles-Lost	0-0	1-1
Penalties-Yards	5-34	7-83
Punts-Yards-Average	3-154-51.3	2-78-39.0
Time of Possession	30:28	29:32
Sacks By	1-4	1-6
Third Down / Fourth Down Conversions	5-15/2-4	6-10/1-2
Red Zone	4-4	3-4

RUSHING - **Duke:** Leonard 10-54, Waters 13-42, Coleman 10-36, J. Moore 2-10;

Kansas: Daniels 11-83, Hishaw 10-61, Neal 9-54, McBride 1-4, Morrison 2-3, Locklin 2-2, Bean 1-1, TEAM 3--4

PASSING - Duke: Leonard 24-35-324-0, TEAM 0-1-0-0

Kansas: Daniels 19-23-324-0

RECEIVING – Duke: Jo. Moore 7-68, Calhoun 5-93, Pancol 3-62, Waters 3-20, Robertson 2-40, Dalmolin 2-3, Coleman 1-26, Hagans 1-12

Kansas: Grimm 6-63, Arnold 4-84, Kardell 3-44, Casey 3-24, Skinner 3-19, Hishaw 1-73, Scott 1-13, Neal 1-4, Locklin 1-0

TACKLES – Duke: Joiner 8-2=10, Heyward 6-0=6, Mausi 6-0=6, Young 5-0=5, Stinson 4-0=4, Anthony Jr. 3-0=3, Pickett 3-0=3, Rivers 2-1=3, Johnson 2-0=2, Dillon 2-0=2, Nelson Jr. 2-0=2, Franklin 0-2=2

Kansas: Dotson 8-1=9, Phelps 5-1=6, Burroughs 5-0=5, Young 4-1=5, Miller 4-0=4, Bryant 4-0=4, Grant 3-1=4, Logan Jr. 3-1=4, Sampson 3-0=3, Potter 2-1=3, Robinson 2-0=2, Lee 0-2=2

Game 5 • Duke 38, Virginia 17

October 1, 2022 • Brooks Field at Wallace Wade Stadium • Durham, N.C.

- The Blue Devils controlled much of the opening half, building a 21-7 advantage at the break.
- Riley Leonard accounted for two of those touchdowns as he connected with senior Jalon Calhoun for a 19-yard touchdown midway through the first quarter before scampering in from two-vards out with 13 seconds left in the frame.
- Leonard again found paydirt to open the second half, handing Duke a 28-7 advantage with 11:13 left in the third.
- The Cavaliers responded driving 47 yards over the next five minutes, but the Blue Devil defense held their visitors to just a 34-yard field goal to make it a 28-10 ballgame.
- Sophomore **Jaquez Moore** then broke free for a career-long 59-yard touchdown run for his first career score to kick off the fourth quarter.
- Virginia answered back with a Brennan Armstrong five-yard touchdown run to cut the lead to 35-17 with 10:30 remaining in the game but a 34-yard field goal from Duke's **Charlie Ham** ultimately put the game out of reach.

	1	2	3	4		Final
Virginia	0	7	3	7	=	17
Duke	14	7	7	10	=	38

Attendance: 15,152

Team	Qtr	Time	Play	Drive
DU	1	7:02	Calhoun 19 yard pass from Leonard (Ham Kick)	6-87; 2:15
DU	1	0:13	Leonard 2 yard rush (Ham Kick)	9-58; 3:32
DU	2	10:25	Waters 2 yard rush (Ham Kick)	9-41; 4:38
UVA	2	1:12	Jones 11 yard pass from Armstrong (Bettridge Kick)	10-83; 2:38
DU	3	11:13	Leonard 1 yard rush (Ham Kick)	6-72; 2:24
UVA	3	1:08	Bettridge 34 yard field goal	14-47; 5:12
DU	4	14:03	Ja. Moore 59 yard rush (Ham Kick)	4-70; 1:58
UVA	4	10:30	Armstrong 5 yard touchdown (Bettridge Kick)	7-74; 3:27
DU	4	3:00	Ham 34 yard field goal	11-53; 7:25

	Virginia	Duke
First Downs	19	26
Rush-Pass-Penalty	8-9-2	14-7-5
Rushing Attempts-Net Yards	25-93	48-248
Passing CompAttInt	19-37-1	18-24-0
Passing Yards	202	129
Total Offensive Plays-Yards	62-295	72-377
Fumbles-Lost	1-1	1-0
Penalties-Yards	6-87	3-38
Punts-Yards-Average	5-166-33.2	3-123-41.0
Time of Possession	23:30	36:30
Sacks By	1-4	1-11
Third Down / Fourth Down Conversions	8-14/0-0	5-13/2-3
Red Zone	3-3	5-5

RUSHING - **Duke:** Coleman 19-97, Ja. Moore 3-67, Leonard 9-63, Waters 13-36;

Virginia: Jones 8-41, Armstrong 8-41, Hollins 3-15, Thompson 1-10

<u>PASSING</u> – Duke: Leonard 18-24-129-0 Virginia: Armstrong 19-37-202-1

RECEIVING - Duke: Calhoun 6-65, Dalmolin 3-36, Jo. Moore 2-19, Hagans 2-1

Virginia: Thompson 6-61, Wicks 4-51, Misch 3-19, Jones 2-20

TACKLES – Duke: Heyward 5-8=13, Joiner 4-4=8, Dillon 2-4=6, Stinson 1-4=5, Johnson 1-4=5, Pickett 1-4=5, Rivers 2-2=4, Nelson Jr. 1-3=4, Anthony Jr. 0-3=3, Fisher-Smith 1-1=2, Franklin 1-1=2, Young 0-2=2, Freeman 0-2=2, Bates 0-2=2

Virginia: Sanker 3-8=11, N. Jackson 2-8=10, J. Jackson 3-6=9, Johnson 4-4=8, Long 3-4=7, Bratton 3-3=6, Ahern 0-6=6, Agunloye 1-4=5, Faumui 0-5=5, Bennett Jr. 2-2=4, Baker 1-3=4, Clary 1-3=4, Akere 0-3=3, Smiley III 0-3=3, Brady 1-1=2, Chalmers 1-1=2, Stewart 0-2=2, Carter 0-2=2

Game 6 • Georgia Tech 23, Duke 20

October 8, 2022 • Bobby Dodd Stadium • Atlanta, Ga.

- Georgia Tech recorded a 22-yard field goal with 3:31 remaining in the opening frame to take the early 3-0 edge.
- The home side added an 18-yard touchdown reception by Nate McCollum midway through the second guarter to extend its advantage to 10-0.
- Duke cut the deficit down to 10-3 with two minutes remaining in the halftime after **Charlie Ham** converted on his first field goal of the night.
- Georgia Tech's Sims connected with Leo Blackburn on a 37-yard touchdown during its first drive of the second half to extend the lead to 17-3.
- With a little over a minute-and-a-half to play in the third quarter, Ham converted on another field goal for the Blue Devils to pull the visitors within 17-6.
- The Yellow Jackets responded with a 23-yard field goal of their own on the ensuing drive to create a 20-6 gap between the teams, the largest of the game.
- Duke would not go away, registering 14 points over the final six minutes to knot the score at 20-20.
- Hagans' punt return for a touchdown started the rally before Leonard found junior tight
 end Nicky Dalmolin from two yards out with eight seconds left to tie the game and ultimately force overtime.
- Unfortunately, the Blue Devils weren't able to connect on their 52-yard field goal attempt in overtime to answer Georgia Tech's 37-yard field goal that put the home team up 23-20.

	1	2	3	4	ОТ		Final
Duke	0	3	3	14	0	=	20
Georgia Tech	3	7	7	3	3	=	23
Attendance: 32,041							

Team	Qtr	Time	Play	Drive
GT	1	3:31	Stewart 22 yard field goal	13-76; 5:29
GT	2	8:02	McCollum 18 yard pass from Sims (Stewart Kick)	12-94; 5:44
DU	2	2:03	Ham 45 yard field goal	12-45; 5:52
GT	3	13:00	Blackburn 37 yard pass from Sims (Stewart Kick)	4-71; 1:30
DU	3	1:31	Ham 28 yard field goal	9-27; 3:52
GT	4	10:42	Stewart 23 yard field goal	13-69; 5:49
DU	4	5:55	Hagans 81 yard punt return (Ham Kick)	;
DU	4	0:08	Dalmolin 2 yard pass from Leonard (Ham Kick)	14-80; 2:33
GT	0T-1		Stewart 37 yard field goal	4-5;

	Duke	Georgia Tech
First Downs	21	24
Rush-Pass-Penalty	6-10-5	10-12-2
Rushing Attempts-Net Yards	33-142	37-180
Passing CompAttInt	20-42-1	24-36-0
Passing Yards	136	232
Total Offensive Plays-Yards	75-278	73-412
Fumbles-Lost	0-0	0-0
Penalties-Yards	7-75	8-88
Punts-Yards-Average	4-177-44.2	6-271-45.2
Time of Possession	29:56	30:04
Sacks By	1-6	3-7
Third Down / Fourth Down Conversions	7-18/1-2	5-15/0-0
Red Zone	2-4	4-4

<u>RUSHING</u> - **Duke:** Ja. Moore 12-60, T. Moore 5-30, Leonard 9-36, Waters 7-24;

Georgia Tech: Sims 17-95, Hall 17-70, Smith 2-17, TEAM 1--2

<u>PASSING</u> - Duke: Leonard 20-42-136-1 Georgia Tech: Sims 23-34-227-0, Gibson 1-2-5-0

RECEIVING - Duke: Waters 5-21, Robertson 3-41, Pancol 3-27, Jo. Moore 3-22, Dalmolin 3-9, Ja. Moore 1-7, Bowen-Sims 1-6, T. Moore 1-3, Hagans 0-0

Georgia Tech: McCollum 8-101, Hall 4-6, Blackburn 3-49, King 3-29, Leonard 2-29, Jenkins 2-18, Sims 1-1, Rutherford 1--1

TACKLES – Duke: Carter 6-3=9, Dillon 2-7=9, Stinson 5-3=8, Pickett 3-3=6, Joiner 4-1=5, Reese 3-2=5, Franklin 0-5=5, Heyward 4-0=4, Smith 3-0=3, Young 2-1=3, Mausi 0-3=3, Johnson 2-0=2, Anthony Jr. 2-0=2, Shelton II 2-0=2, Morris Jr. 1-1=2

Georgia Tech: Eley 3-6=9, Powell-Lee 6-2=8, Thomas 5-2=7, Brooks 4-0=4, Sims 3-1=4, Kennard 3-1=4, Collins 2-1=3, White 1-2=3, Johnson 2-0=2, Allen 2-0=2, Walton 2-0=2

Game 7 • North Carolina 38, Duke 35

October 15, 2022 • Brooks Field at Wallace Wade Stadium • Durham, N.C.

- North Carolina opened the scoring with a 45-yard field goal to take the early 3-0 edge.
- Duke quickly responded with an eight-play, 75-yard touchdown drive capped by a two-yard rushing score by **Jordan Waters**.
- The Tar Heels jumped back in front 10-7 following a 10-yard touchdown reception by Kamari Morales from Drake Maye with under five minutes to play in the opening frame.
- The Blue Devils answered with 14-consceutive points in the second quarter following rushing scores by Riley Leonard and Jaquez Moore. Leonard broke free for a 74-yard scamper, while Moore found paydirt from two yards out to make it a 21-10 ballgame.
- The visitors sparked a rally of their own, scoring 21-straight points to pull back in front at 31-21 with 3:54 remaining in the third quarter.
- Duke again had an answer as it posted back-to-back touchdowns to take the 35-31 advantage with 10:12 left to play.
- Holding onto the slim four-point lead late in the game, the Blue Devils were at the North Carolina 11-yard line but couldn't find the end zone after consecutive penalties shifted them back, forcing them to settle for a 43-yard field goal attempts, which sailed wide right giving the Tar Heels hope.
- North Carolina then drove 74 yards in nine plays to register the game-winning score with 16 seconds remaining.

	1	2	3	4		Final
North Carolina	10	7	14	7	=	38
Duke	7	14	0	14	=	35
Attendance: 40,00	4					

Team	Qtr	Time	Play	Drive
UNC	1	13:18	Burnette 45 yard field goal	5-47; 1:42
DU	1	8:30	Waters 2 yard touchdown rush (Ham Kick)	8-75; 4:48
UNC	1	4:38	Morales 10 yard pass from Maye (Burnette Kick)	11-75; 3:52
DU	2	5:16	Leonard 74 yard touchdown rush (Ham Kick)	6-88; 3:03
DU	2	1:38	Ja. Moore 2 yard touchdown rush (Ham Kick)	7-33; 2:55
UNC	2	0:13	Hood 4 yard pass from Maye (Burnette Kick)	9-75; 1:25
UNC	3	9:01	Green 1 yard touchdown rush (Burnette Kick)	7-86; 2:45
UNC	3	3:54	Green 20 yard touchdown rush (Burnette Kick)	8-78; 2:46
DU	4	14:12	Hagans 20 yard pass from Leonard (Ham Kick)	5-66; 1:44
DU	4	10:12	Waters 38 yard touchdown rush (Ham Kick)	7-79; 2:38
UNC	4	0:16	Antoine 8 yard touchdown pass from May (Burnette	Kick) 9-74; 1:53

	North Carolina	Duke
First Downs	30	27
Rush-Pass-Penalty	9-18-3	15-11-1
Rushing Attempts-Net Yards	35-156	42-297
Passing CompAttInt	28-39-0	20-31-1
Passing Yards	380	245
Total Offensive Plays-Yards	74-536	73-542
Fumbles-Lost	3-2	0-0
Penalties-Yards	8-61	8-85
Punts-Yards-Average	2-94-47.0	2-85-42.50
Time of Possession	24:32	35:28
Sacks By	1-14	3-18
Third Down / Fourth Down Conversions	8-13/1-1	4-9/0-2
Red Zone	5-6	3-5

RUSHING - **Duke:** Leonard 14-130, Waters 15-91, T. Moore 5-42, Ja. Moore 7-36;

North Carolina: Maye 18-70, Hood 10-48, Green 3-24, Hampton 3-16, TEAM 1--2

PASSING - Duke: Leonard 20-31-245-1

North Carolina: May 28-38-380-0, TEAM 0-1-0-0

RECEIVING - Duke: Calhoun 6-55, Pancol 3-51, Dalmolin 3-37, Jo. Moore 2-43, Hagans 2-31, T. Moore 2-15, Bowen-Sims 1-12, Waters 1-1

North Carolina: Downs 9-126, Hood 5-32, A. Green 4-112, Nesbit 3-20, Jones 2-49, Paysour 2-13, Morales 1-10, Hampton 1-20, E. Green 1-8,

TACKLES – Duke: Heyward 7-6=13, Joiner 6-5=11, Stinson 4-4=8, Rivers 2-5=7, Johnson 2-2=4, Carter 3-0=3, Pickett 2-1=3, Franklin 0-3=3, Mausi 1-1=2, Reese 1-1=2, Anthony Jr. 1-1=2, Oben 1-1=2

North Carolina: Echols 5-3=8, Biggers 3-5=8, Boykins 5-2=7, Taylor 2-5=7, Gray 3-3=6, Kelly 3-3=6, Ritzie 2-4=6, Evans 3-2=5, Hester Jr. 2-3=5, Grimes 2-2=4, Hardy 2-0=2, Dillworth 1-1=2

Game 8 • Duke 45, Miami 21

October 22, 2022 • Hard Rock Stadium • Miami Gardens, Fla.

- The Hurricanes opened the scoring with a 10-play, 46-yard touchdown drive, aided by a Blue Devil fumble, to take the 7-0 lead.
- Duke tied the game after **Riley Leonard** scampered in from nine yards out for his first score of the day in the second quarter.
- On the ensuing kickoff, Miami fumbled the return, which the Blue Devils recovered, to give the visitors back the ball at the Hurricanes' 22-yard line. Four plays later, Leonard was in the end zone following his five-yard run to hand Duke the 14-7 edge with 12 minutes remaining in the half.
- Rookie **Todd Pelino** added a 28-yard field goal to extend the Blue Devils' advantage to 17-7 at the break.
- On Miami's opening drive of the second half, quarterback Jake Garcia connected with wide receiver Colbie Young for a 71-yard touchdown reception to cut into the lead at 17-14.
- The Blue Devils fumbled on their next drive to give the ball back to Miami at the Duke 39yard line. Miami found the end zone three plays later to jump back on top at 21-17.
- Duke ended Miami's scoring run with an 18-play, 79-yard scoring drive, capped by a **Nicky Dalmolin** two-yard touchdown reception. The drive was highlighted by two fourth down conversions, including a 4th-and-9 attempt.
- After stopping the Hurricanes on 4th-and-3, Duke marched 56 yards in five plays to increase its lead to 31-21 following Leonard's third rushing score of the day.
- The Blue Devils' defense continued their pressure on the Miami offense, forcing another fumble early in the fourth quarter. It took Duke just four plays to again find the end zone, this time it was **Jordan Waters** finishing off the drive from two yards out to create a 38-21 gap between the teams
- With a little over five minutes remaining in the game, **Brandon Johnson** ultimately sealed the win for Duke when he intercepted Garcia and returned it 28 yards for the score.

	1	2	3	4		Final
Duke	0	17	7	21	=	45
Miami	7	0	14	0	=	21
Attendance: 57,421						

Accord		,,,, <u>,</u> ,		
Team	Qtr	Time	Play	Drive
UM	1	10:28	Young 7 yard pass from Van Dyke (Borregales Kick)	10-46; 3:48
DU	2	13:45	Leonard 9 yard rush (Pelino Kick)	5-23; 1:20
DU	2	12:01	Leonard 5 yard rush (Pelino Kick)	4-22; 1:36
DU	2	6:53	Pelino 28 yard field goal	41; 2:05
UM	3	14:09	Young 71 yard pass from Garcia (Borregales Kick)	2-72; :45
UM	3	13:06	Mallory 34 yard pass from Garcia (Borregales Kick)	3-39; :56
			_ , ,, , , , , , , , , , , , , , , , ,	

DU	2	12:01	Leonard 5 yard rush (Pelino Kick)	4-22; 1:36
DU	2	6:53	Pelino 28 yard field goal	41; 2:05
UM	3	14:09	Young 71 yard pass from Garcia (Borregales Kick)	2-72; :45
UM	3	13:06	Mallory 34 yard pass from Garcia (Borregales Kick)	3-39; :56
DU	3	3:38	Dalmolin 2 yard pass from Leonard (Pelino Kick)	18-79; 9:22
DU	4	14:06	Leonard 11 yard rush (Pelino Kick)	5-56; 1:47
DU	4	10:12	Waters 2 yard rush (Pelino Kick)	4-25; 2:17
DU	4	5:16	B. Johnson 29 yard interception (Pelino Kick)	

	Duke	Miami
First Downs	14	18
Rush-Pass-Penalty	10-4-0	7-10-1
Rushing Attempts-Net Yards	42-200	31-48
Passing CompAttInt	13-25-0	24-37-3
Passing Yards	136	279
Total Offensive Plays-Yards	67-336	68-327
Fumbles-Lost	2-2	5-5
Penalties-Yards	5-55	3-30
Punts-Yards-Average	5-197-39.4	2-92-46.0
Time of Possession	32:18	27:42
Sacks By	6-57	3-11
Third Down / Fourth Down Conversions	7-16/2-2	4-12/1-3
Red Zone	6-7	1-1

RUSHING - Duke: Ja. Moore 6-63, Leonard 14-61, Waters 10-47, T. Moore 10-30, TEAM 2--1; **Miami:** Parrish Jr. 11-63, Knighton 7-26, Smith 1-7, Brown 2-2, Stanley 1-0, Van Dyke 2--25, Garcia 7--25

<u>PASSING</u> – Duke: Leonard 13-25-136-0 <u>Miami:</u> Garcia 13-21-198-3, Van Dyke 11-16-81-0

RECEIVING - Duke: Pancol 3-39, Calhoun 2-32, Ja. Moore 2-15, Jo. Moore 2-15, Dalmolin 2-10, Waters, 1-19, Robertson 1-6

Miami: Young 6-127, George 5-30, Ladson Jr. 3-31, Knighton 3-6, Mallory 2-45, Brown 1-9, Brinson 1-8, Skinner 1-8, Brantley 1-8, Parrish Jr. 1-7

TACKLES – Duke: Johnson 8-1=9, Rivers 5-1=6, Joiner 5-1=6, Mausi 3-3=6, Stinson 4-0=4, Heyward 3-1=4, Davis 3-1=4, Peebles 3-0=3, Shelton II 2-1=3, Anthony Jr. 2-1=3, Reese 2-1=3, Carter 2-0=2, Dillon 2-0=2

Miami: Ivey 5-2=7, Mesidor 3-3=6, Agude 4-1=5, Blades Jr. 4-1=5, Williams 3-2=5, Kinchens 1-3=4, Johnson 1-3=4, Stevenson 3-0=3, Harrison-Hunte 2-0=2, Jackson 2-0=2, Roberts 2-0=2, Smith 1-1=2, Flagg Jr. 0-2=2

Game 9 • Duke 38, Boston College 31

November 4, 2022 • Alumni Stadium • Chestnut Hill, Mass.

- The Blue Devils started the scoring by driving 90 yards in six plays for the game's first touchdown three minutes into the contest. **Riley Leonard** finished off the drive with a 60-yard touchdown jaunt for his second scoring rush of 60-plus yards this year.
- The Eagles responded to tie the game when Emmett Morehead connected with Zay Flowers on a two-yard touchdown reception.
- Duke answered with 17-straight to pull back in front at 24-7 with a little over four minutes remaining in the half. **Jordan Waters** and **Sahmir Hagans** both found the end zone during the stretch.
- Just before halftime, Boston College scored one final time to cut into the lead at 24-14.
- The two teams exchanged touchdowns in the third quarter, before the Blue Devils punched in their fifth touchdown of the game to kick off the fourth quarter, extending their advantage to 38-21.
- The Eagles continued to battle back, scoring on a 26-yard touchdown reception by Joseph Griffin and a 34-yard field goal but the deficit proved to be too much.

	1	2	3	4		Final
Duke	10	14	7	7	=	38
Boston College	7	7	7	10	=	31
Attendance: 34.09	2					

Team	Qtr	Time	Play	Drive
DU	1	12:03	Leonard 60 yard rush (Pelino Kick)	6-90; 2:32
BC	1	10:21	Flowers 2 yard catch from Morehead (Lytton Kick)	6-72; 2:15
DU	1	4:07	Pelino 39 yard field goal	9-53; 3:59
DU	2	11:15	Waters 7 yard rush (Pelino Kick)	10-51; 5:53
DU	2	4:16	Hagans 8 yard catch from Leonard (Pelino Kick)	4-51; 2:03
BC	2	0:50	Griffin 2 yard catch from Morehead (Lytton Kick)	9-75; 3:26
DU	3	9:59	Ja. Moore 24 yard rush (Pelino Kick)	6-63; 3:25
BC	3	3:31	Flowers 18 yard catch from Morehead (Lytton Kick)	8-80; 2:43
DU	4	14:51	Ja. Moore 2 yard rush (Pelino Kick)	8-50; 3:40
BC	4	12:07	Griffin 26 yard catch from Morehead (Lytton Kick)	7-75; 2:44
BC	4	0:17	Lytton 34 yard field goal	12-65; 2:27

	Duke	Boston College
First Downs	20	21
Rush-Pass-Penalty	10-8-2	6-13-2
Rushing Attempts-Net Yards	41-232	28-75
Passing CompAttInt	16-24-0	27-45-0
Passing Yards	158	330
Total Offensive Plays-Yards	65-390	73-405
Fumbles-Lost	0-0	0-0
Penalties-Yards	7-60	7-54
Punts-Yards-Average	6-246-41.0	7-261-37.3
Time of Possession	32:53	27:07
Sacks By	5-32	2-11
Third Down / Fourth Down Conversions	5-12/0-0	4-14/2-3
Red Zone	3-3	4-4

RUSHING - Duke: Leonard 13-96, Ja. Moore 15-82, Waters 11-51, T. Moore 1-4, TEAM 1--1;

Boston College: Broome 10-49, Garwo 9-32, Morehead 9--6

PASSING - Duke: Leonard 16-24-158-1 Boston College: Morehead 27-45-330-4

RECEIVING – Duke: Calhoun 5-48, Hagans 5-45, Jo. Moore 3-36, Waters 2-6, Ja. Moore 1-23 Boston College: Flowers 6-65, Griffin 5-103, Garwo 5-44, Broome 4-25, Takacs 3-38, Tomlin 2-40. Franklin 1-9. Gill 1-6

TACKLES – Duke: Heyward 8-3=11, Dillon 6-3=9, Joiner 5-2=7, Carter 2-3=5, Rivers 2-2=4, Pickett 3-0=3, Stinson 2-1=3, Davis 2-1=3, Johnson 0-3=3, Mausi 0-3=3, Freeman 2-0=2, Young 2-0=2, Oben 1-1=2

Boston College: Arnold 1-7=8, Woodbey 2-5=7, Onwuka 2-5=7, DePalma 1-6=7, Steele 3-3=6, Ezeiruka 2-4=6, DeBerry 4-1=5, Maitre 2-2=4, Valdez 2-1=3, Horsley 2-1=3, Batson 2-0=2, Jones 2-0=2, Blackwell 1-1=2, Okpala 1-1=2, Banks 1-1=2, Jackson 0-2=2, Williams 0-2=2

Game 10 • Duke 24, Virginia Tech 7

November 12, 2022 • Brooks Field at Wallace Wade Stadium • Durham, N.C.

- The Hokies opened the scoring early, finding the end zone on their second offensive play of the game following a 53-yard touchdown reception by Da'Wain Lofton.
- Duke responded with a **Todd Pelino** 25-yard field goal to cut into the deficit at 7-3.
- The Blue Devils jumped in front 10-7 with a little over six-and-a-half minutes to play in the half after Nicky Dalmolin registered a 24-yard touchdown reception for his fourth scoring catch of the season.
- On Duke's first drive of the second half, Riley Leonard directed an 11-play, 62-yard drive, capped by his five-yard rushing score to extend the Blue Devils' lead to 17-7.
- Three minutes into the fourth quarter, Duke registered its third-straight touchdown to create a 24-7 gap between the teams. Leonard connected with **Jontavis Robertson** on a six-yard touchdown reception for Robertson's first career scoring catch.

	1	2	3	4		Final
Virginia Tech	7	0	0	0	=	7
Duke	3	7	7	7	=	24

Attendance: 20,857

Team	Qtr	Time	Play	Drive
VT	1	13:26	Lofton 53 yard TD catch from Wells (Love Kick)	2-55; :37
DU	1	2:04	Pelino 25 yard field goal	10-72; 5:54
DU	2	6:32	Dalmolin 24 yard TD catch from Leonard (Pelino Kick)	5-40; 2:14
DU	3	7:55	Leonard 5 yard TD rush (Pelino Kick)	11-62; 5:19
DU	4	11:15	Robertson 6 yard TD catch from Leonard (Pelino Kick)	8-60; 4:58

	Virginia Tech	Duke
First Downs	13	20
Rush-Pass-Penalty	4-9-0	10-10-0
Rushing Attempts-Net Yards	26-104	41-165
Passing CompAttInt	16-28-1	19-31-1
Passing Yards	177	262
Total Offensive Plays-Yards	54-281	72-427
Fumbles-Lost	0-0	0-0
Penalties-Yards	0-0	4-30
Punts-Yards-Average	6-259-43.2	3-136-45.3
Time of Possession	21:01	38:59
Sacks By	0-0	2-16
Third Down / Fourth Down Conversions	4-12/0-2	8-16/2-3
Red Zone	0-0	3-5

RUSHING - Duke: Waters 15-61, Coleman 13-50, Leonard 9-48, Ja. Moore 3-7; Virginia Tech: Holston 7-35, King 6-27, Duke 2-18, Black 3-13, Wells 8-11

<u>PASSING</u> – Duke: Leonard 19-31-262-1 Virginia Tech: Wells 16-28-177-1

RECEIVING - Duke: Calhoun 5-94, Robertson 5-81, Jo. Moore 3-37, Dalmolin 3-27, Hagans 2-20, Ja. Moore 1-3

Virginia Tech: Lofton 3-75, Holston 3-32, Holloway 3-18, Wright 3-12, Smith 1-22, Gallo 1-10, Blue 1-6, King 1-2

TACKLES – Duke: Heyward 1-8=9, Johnson 4-2=6, Stinson 3-2=5, Rivers 3-2=5, Joiner 0-5=5, Peebles 2-2=4, Mausi 0-4=4, Oben 2-1=3, Young 1-2=3, Pickett 2-0=2, Nelson Jr. 1-1=2, Dillon 1-1=2, Larbie 1-1=2, Reese 0-2=2, Freeman 0-2=2

Virginia Tech: Peoples 4-6=10, Hollifield 2-7=9, Delane 3-4=7, Tisdale 3-4=7, Lawson 2-5=7, Conner 3-3=6, Jenkins 3-2=5, Nelson 1-4=5, Griffin 2-1=3, Pollard 1-1=2, Hawkins 1-1=2, Hollifield 1-1=2, Garbutt 1-1=2, Artis 0-2=2, McCray 0-2=2

Game 11 • Pittsburgh 28, Duke 26

November 19, 2022 • Acrisure Stadium • Pittsburgh, Pa.

- The Panthers jumped in front early following a 47-yard field goal by Ben Sauls.
- After a Chandler Rivers blocked punt awarded the Blue Devils good field position, Duke drove 42 yards in five plays to take the 7-3 lead. Riley Leonard connected with Jalon Calhoun on a 28-yard catch-and-score for Calhoun's third receiving touchdown of the year.
- The Panthers pulled back on top, 10-7, following a muffed Duke punt that the home side recovered at the six-yard line.
- The home side added another field goal to extend its advantage to 13-7 with a little over nine minutes to play in the half.
- Duke again answered after Leonard muscled his way into the end zone from one yard out to give the Blue Devils a 14-13 edge. The score capped an 11-play, 75-yard drive.
- Just before the break, Pitt earned one final score after Kedon Slovis connected with Jared Wayne for the 15-yard touchdown reception to send the Panthers into the locker room with a 20-14 lead.
- Early in the fourth quarter, Pitt extended its lead to 28-14 after scooping up a Duke fumble and returning it 30 yards for the score.
- The Blue Devils then tried to mount a comeback after scores by Moore and **Jaylen Coleman** pulled them within 28-26. Leonard found WR **Jordan Moore** in stride for a 49-yard touchdown reception with 9:28 remaining in the game before Leonard connected with Coleman with 47 seconds left to play. Unfortunately, Duke couldn't convert on the two-point conversion to knot the score.

	1	2	3	4		Final
Duke	7	7	0	12	=	26
Pittsburgh	10	10	0	8	=	28

Attendance: 45,362

Team	Qtr	Time	Play	Drive
PITT	1	12:08	Sauls 47 yard field goal	5-27; 2:00
DU	1	3:28	Calhoun 28 yard TD catch from Leonard (Pelino Kick)	5-42; 2:43
PITT	1	1:25	Abanikanda 6 yard TD rush (Sauls Kick)	1-6; :07
PITT	2	9:12	Sauls 51 yard field goal	6-37; 2:30
DU	2	3:01	Leonard 1 yard TD rush (Pelino Kick)	11-75; 6:11
PITT	2	:10	Wayne 15 yard TD catch from Slovis (Sauls Kick)	10-73; 2:48
PITT	4	13:30	Hill 30 yard fumble return TD (Abanikanda Rush)	0-0;
DU	4	9:28	Jo. Moore 51 yard TD catch from Leonard (Conv. Missed	1)10-82; 3:54
DU	4	:47	Coleman 19 yard TD catch from Leonard (Conv. Missed)	7-22; 2:28

	Duke	Pittsburgh
First Downs	18	16
Rush-Pass-Penalty	7-10-1	8-8-0
Rushing Attempts-Net Yards	27-63	33-120
Passing CompAttInt	24-45-0	15-32-2
Passing Yards	290	190
Total Offensive Plays-Yards	72-353	65-310
Fumbles-Lost	3-2	2-0
Penalties-Yards	3-35	8-80
Punts-Yards-Average	6-236-39.3	5-177-35.4
Time of Possession	33:50	26:10
Sacks By	1-8	1-12
Third Down / Fourth Down Conversions	7-18/3-5	6-15/0-1
Red Zone	2-2	2-3

RUSHING - Duke: Waters 7-35, Coleman 12-33, TEAM 1--1, Leonard 7--4;

Pittsburgh: Abanikanda 17-113, Hammond Jr. 9-21, Flemister 2-7, Means 1-2, Slovis 2-0, TEAM 1--1. Junko 1--22

PASSING - Duke: Leonard 24-45-290-0

Pittsburgh: Slovis 15-32-190-2

RECEIVING – Duke: Jo. Moore 14-199, Calhoun 4-52, Hagans 3-18, Coleman 2-18, Finney 1-3 Pittsburgh: Mumpfield, 5-36, Wayne 4-93, Abanikanda 2-21, Bartholomew 2-19, Means 1-20, Carter 1-1

TACKLES – Duke: Stinson 5-4=9, Joiner 6-2=8, Dillon 2-4=6, Young 4-1=5, Heyward 3-2=5, Reese 1-3=4, Johnson 1-3=4, Smith 2-1=3, Carter 2-1=3, Rivers 2-1=3, Anthony Jr. 0-3=3, Pickett 1-1=2, Oben 1-1=2, Djungu-Sungu 1-1=2, Nelson Jr. 1-1=2

Pittsburgh: Dennis 6-8=14, Hill 3-5=8, Simon 5-0=5, Devonshire 4-1=5, Hallett II 4-1=5, Woods 2-2=4, Alexandre 1-2=3, Slovis 2-0=2, Wiltz 1-1=2, Williams 1-1=2, Hayes 1-1=2, Danielson 1-1=2, Kamara 1-1=2, Morgan III 0-1=1

Game 12 • Duke 34, Wake Forest 31

November 26, 2022 • Brooks Field at Wallace Wade Stadium • Durham, N.C. • Duke started the scoring with a 42-yard field goal by freshman Todd Pelino on its opening possession for the game's first points.

- Wake Forest responded with an 11-play, 75-yard touchdown drive to pull in front 7-3.
- The home side put together back-to-back scoring drives by Sahmir Hagans and Jalon Calhoun to take a 17-7 edge midway through the second quarter.
- The Demon Deacons answered with 10-straight points to knot the score at 17-17 with 1:50 remaining in the opening half.
- The Blue Devils used nearly all of the time left in the quarter to drive 60 yards in 10 plays to record a 32-yard field goal to take a 20-17 lead into the break.
- Duke extended its advantage to 27-17 after Riley Leonard found Jordan Moore for a 30-yard touchdown reception.
- Wake Forest ended the Blue Devils' scoring spurt with consecutive scores to take a 31-27 advantage with 12:31 remaining in the game.
- After Duke's defense forced a Demon Deacons punt with 2:57 left, the Blue Devils used two plays to go 65 yards for Hagans' go-ahead score.
- With time winding down, Wake Forest picked up one first down on its ensuring drive before Duke forced three incomplete passes and an interception to get the ball back with 1:22 remaining.
- The Blue Devils then recorded a needed first down to ultimately secure themselves their eighth win of the year.

	1	2	3	4		Final
Wake Forest	7	10	7	7	=	31
Duke	3	17	7	7	=	34

Wake Forest	7	10	7	7	=	31
Duke	3	17	7	7	=	34
Attendance: 17,492						

Team	Qtr	Time	Play	Drive
DU	1	7:01	Pelino 42 yard field goal	11-43; 7:53
WF	1	2:56	Ellison 6 yard rush (Dennis Kick)	11-75; 4:05
DU	2	14:16	Hagans 30 yard catch from Leonard (Pelino Kick)	6-62; 3:24
DU	2	9:04	Calhoun 46 yard catch from Leonard (Pelino Kick)	5-80; 3:02
WF	2	6:02	Greene 8 yard catch from Hartman (Dennis Kick)	9-75; 3:02
WF	2	1:50	Dennis 32 yard field goal	8-66; 2:47
DU	2	:18	Pelino 32 yard field goal	10-60; 1:36
DU	3	5:24	Moore 30 yard catch from Leonard (Pelino Kick)	8-76; 5:01
WF	3	2:57	Morin 17 yard catch from Hartman (Dennis Kick)	9-75-2:27
WF	4	12:31	Perry 6 yard catch from Hartman (Dennis Kick)	11-84; 3:01
DU	4	2:04	Hagans 20 yard catch from Leonard (Pelino Kick)	2-65; :53

	Wake Forest	Duke
First Downs	26	26
Rush-Pass-Penalty	9-17-0	8-16-2
Rushing Attempts-Net Yards	32-106	30-116
Passing CompAttInt	26-42-1	29-41-1
Passing Yards	347	391
Total Offensive Plays-Yards	74-453	71-507
Fumbles-Lost	0-0	1-0
Penalties-Yards	3-24	5-45
Punts-Yards-Average	4-120-30.0	3-131-43.7
Time of Possession	23:10	36:50
Sacks By	1-7	3-18
Third Down / Fourth Down Conversions	9-15/0-1	6-13/0-1
Red Zone	5-5	2-2

RUSHING - Duke: Ja. Moore 6-62, Coleman 12-37, Leonard 7-15, Waters 4-4, TEAM 1--2; Wake Forest: Ellison 10-42, Hartman 9-25, Turner 7-24, Cooley 5-17, TEAM 1--2

PASSING - Duke: Leonard 29-41-391-1 Wake Forest: Hartman 26-42-347-1

RECEIVING - Duke: Calhoun 11-174, Hagans 8-139, J. Moore 8-76, Coleman 1-1, Ja. Moore 2-1 Wake Forest: Perry 8-87, Morin 6-93, Whiteheart 4-60, Greene 3-48, Williams 3-41, Bull 2-18 TACKLES - Duke: Heyward 3-10=13, Young 4-6=10, Dillon 2-8=10, Joiner 1-5=6, Rivers 2-3=5, Johnson 4-0=4, Carter 1-3=4, Pickett 1-2=3, Anthony Jr. 0-3=3, Stinson 1-1=2, Nelson Jr. 1-1=2. Freeman 1-1=2. Peebles 0-2=2

Wake Forest: Smenda Jr. 2-8=10, Jones 2-4=6, Holmes 5-0=5, Carson 4-1=5, Slocum 2-3=5, Williams 2-3=5, Wingfield 1-4=5, Martin Jr. 2-2=4, Turner 1-3=4, Garnes 0-4=4, Davis 2-1=3, Wayman 2-0=2, Jones 2-0=2, Hudson 1-1=2, Johns 1-1=2, Peterson III 1-1=2

Game 13 • Duke 30, UCF 13

December 28, 2022 • Navy-Marine Corps Memorial Stadium • Annapolis, Md. • Duke started the scoring with a 14-yard touchdown rush by Jaquez Moore on its opening drive. Moore's fifth rushing score of the season capped a nine-play, 87-yard drive and was Duke's sixth opening-drive touchdown of the year.

- The Knights responded with a 1-yard touchdown run to knot the score at 7-7 with two minutes remaining in the opening quarter.
- A 13-point second quarter for the Blue Devils handed Duke a 20-7 edge at the break. Rookie kicker Todd Pelino registered a career-long 48-yard field goal just before halftime to help the Blue Devils cause.
- Duke continued to add to its lead with a 38-yard field goal early in the third quarter to create a 23-7 gap between the teams.
- UCF ended the Blue Devils' scoring run with a two-yard touchdown scamper with nine minutes left to play to pull within 23-13.
- The Blue Devil defense then made two key stops in the final minutes of play on 4th-and-18 and 3rd-and-10 to ultimately secure the win. The first stop gave Duke great field position in which it converted a touchdown on the ensuing drive to extend its advantage to 30-13. The latter sealed the win for the Blue Devils as Chandler Rivers picked off UCF quarterback John Rhys Plumlee in the end zone with 46 ticks remaining.

	1	2	3	4		Final
UCF	7	0	0	6	=	13
Duke	7	13	3	7	=	30

Attendance: 17,974

Team	Qtr	Time	Play	Drive
DU	1	7:47	Ja. Moore 14 yard touchdown rush (Pelino Kick)	9-87; 4:46
UCF	1	2:10	Bowser 1 yard touchdown rush (Boomer Kick)	14-75; 5:37
DU	2	6:28	Pelino 22 yard field goal	11-66; 5:11
DU	2	1:54	Leonard 1 yard touchdown rush (Pelino Kick)	7-58; 3:50
DU	2	:00	Pelino 48 yard field goal	9-38; 1:14
DU	3	8:02	Pelino 38 yard field goal	13-54; 6:58
UCF	4	9:03	Bowser 2 yard touchdown rush (Pass Failed)	11-91; 5:07
DU	4	2:29	Leonard 3 yard touchdown rush (Pelino Kick)	7-26; 2:56

	UCF	Duke
First Downs	21	22
Rush-Pass-Penalty	10-11-0	10-10-2
Rushing Attempts-Net Yards	36-128	40-177
Passing CompAttInt	22-35-1	19-29-0
Passing Yards	198	173
Total Offensive Plays-Yards	71-326	69-350
Fumbles-Lost	3-1	0-0
Penalties-Yards	3-27	1-5
Punts-Yards-Average	4-189-47.2	4-171-42.8
Time of Possession	25:32	34:28
Sacks By	0-0	6-45
Third Down / Fourth Down Conversions	5-14/2-4	7-14/0-0
Red Zone	2-3	4-4

RUSHING - Duke: Leonard 10-63, Coleman 7-53, Ja. Moore 12-43, T. Moore 6-16, Waters 3-5. TEAM 2--3:

UCF: Bowser 11-39, Richardson 3-30, Harvey 6-29, Plumlee 14-45, Townsend 2-9, Swoboda 0-0 **PASSING - Duke:** Leonard 19-28-173-0

UCF: Plumlee 21-34-182-1, Harvey 1-16

RECEIVING - Duke: Calhoun 6-62, Ja. Moore 1-32, Hagans 4-32, J. Moore 3-13, Pancol 2-12, Finney 1-12, T. Moore 1-8, Coleman 1-2

UCF: Hudson 5-63, Baker 2-49, Townsend 7-25, Harvey 3-25, Holler 2-18, Plumlee 1-16, Richardson 2-2

TACKLES - Duke: Dillon 6-3=9, Joiner 4-3=7, Rivers 5-1=6, Johnson 4-2=6, Stinson 2-3=5, Young 4-1=5, Freeman 3-2=5, Mausi 1-3=4, Anthony Jr. 2-2=4, Djungu-Sungu 1-2=3, Smith 1-2=3. Peebles 1-1=2

UCF: Perry 4-6=10, Yates 6-3=9, Thornton 5-2=7, Johnson 4-3=7, Barber 2-3=5, Adams 4-1=5, Celiscar 2-3=5, Henderson 2-1=3, Hunter 2-0=2, Henderson 2-0=2, Martinez 1-1=2, Moore 1-1=2. Alexander 0-2=2

2022 STATISTICS

RUSHING									FUMBLE RETURI	NS						
Player	G		Gain Los		Avg	TD	Long	Avg/G	Player			0.	Yds		Avg	
Riley Leonard	13	124	812 113		5.6	13	74	53.8	Shaka Heyward DeWayne Carter			<u>2</u> 3	26 12		13.0 4.0	
Jordan Waters Jaquez Moore	13 11	123 79	581 15 513 5		4.6 6.4	<u>8</u> 5	42 59	43.5 46.2	Brandon Johnson			2	0		0.0	
Jaylen Coleman	9	102	491 11		4.7	4	37	53.3	Cam Dillon			1	0		0.0	
Terry Moore	8	29	130 2		4.4	0	17	16.0	Anthony Nelson Jr.			1	0		0.0	
Jordan Moore	13	4	33 0		8.3	0	12	2.5	<u>Datrone Young</u> Ja'Mion Franklin			1	0		0.0	
Eric Weatherly	2	2	16 0		8.0	1_	14	8.0	Jaylen Stinson			1	0		0.0	
RaShawn Allen	9	3	9 0		3.0	0	6	1.0	Darius Joiner			1	Ö		0.0	
Henry Belin IV TEAM	13	3 15	0 16		-5.3 -1.9	0	0	-16.0 -2.2	Cameron Bergeron			1	0		0.0	
Totals	13		2,585 19			31	74	184.2	Vincent Anthony Jr.			1	0		0.0	
Opponents	13		,958 37		3.7	10	55	121.6	Terry Moore Totals			6	38		0.0 2.4	
			,,,,,,,,,,,,,,,,,,,,,,,,,,,,,,,,,,,,,,,	,					Opponents			4	30		7.5	
PASSING	_															
Player	G		mp-Att-Int	Pct	Yds	TD	Long	Avg/G	SCORING							
Riley Leonard Henry Belin IV	13	141.1 143.5	<u>250-392-6</u> 5-6-0	63.8 83.3	2,967 43	<u>20</u>	81 18	<u>228.2</u> 43.0	Player	TD	FGs	Kick	Rush	Rcv	Pass	DXP
TEAM	13	0.0	0-2-0	0.0	0	0	0	0.0	Riley Leonard	13	-	- NICK	- Kusii	-	-	-
Totals	13		255-400-6	63.8	3,010	20	81	231.5	Charlie Ham	-	9-15	29-29	-	-	-	-
Opponents	13	134.7 2	83-465-10	60.9	3,345	25	73	257.3	Jordan Waters	8	-	-	-	-	-	-
DESERVING									Todd Pelino	-	8-9	23-23	-	-	-	-
RECEIVING			W.1					. /0	Sahmir Hagans	6	•	-	-	-	-	-
Player	G 12	No.	Yds	Avg	TD		Long	Avg/G	Jaylen Coleman	5	-	-		-		-
Jalon Calhoun Jordan Moore	13	62 60	873 656	14.1 10.9	4 5		51 52	67.2 50.5	Jordan Moore Jaquez Moore	<u>5</u> 5	-			<u> </u>		
Sahmir Hagans	13	31	400	12.9	<u>5</u>		41	30.8	Jaquez Moore Jalon Calhoun	<u> </u>	-					
Eli Pancol	9	23	347	15.1	0		81	38.6	Nicky Dalmolin	4	-	-	-	-	-	-
Nicky Dalmolin	10	21	170	8.1	4		38	17.0	DeWayne Carter	1	-	-	-	-	-	-
Jordan Waters	13	16	106	6.6	0		19	8.2	Jontavis Robertson	1			-	-	-	-
Jontavis Robertson	12	14	191	13.6			38	15.9	Brandon Johnson	1	-	-	-	-	-	-
Jaquez Moore	11	7	81	11.6	0		32	7.4	Eric Weatherly	1	-	-	-	-	-	-
<u>Jaylen Coleman</u> Cole Finney	9 13	6 4	49 47	8.2 11.8	<u>1</u>		26 20	5.4 3.6	Totals		17-24	52-52		0	0	0
Terry Moore	8	4	26	6.5	0		15	3.3	<u>Opponents</u>	36	12-15	33-33	1	0	0	0
Darrell Harding Jr.	8	3	21	7.0	0		8	2.6	FIELD GOALS							
Malik Bowen-Sims	11	2	18	9.0	0		12	1.6	Player	M-A	Pct	01-19	20-29	30-39	40-49	50-99
Luca Diamont	2	1	18	18.0			18	9.0	Charlie Ham		60.0	1-1	3-4	4-6	1-2	0-2
Nick Lampert	2	1_	7	7.0	0		7	3.5	Todd Pelino	8-9	88.9	0-0	3-3	3-3	2-3	0-0
Totals	13	255	3,010	11.8			81	231.5	Opponents	12-15	80.0	0-0	3-3	5-6	3-3	1-3
<u>Opponents</u>	13	283	3,345	11.8	25)	73	257.3	BUNTING							
ALL PURPOSE									PUNTING	М.	V.1.	A		TD		120
													Lona	TB	FC	120
Plaver	G	Rush	Rec	PR	KOR	IR	Tot	Ava/G	Player	No.		Avg				
Player Jalon Calhoun	G 13	Rush 0	Rec 873	PR 113	KOR 26	IR 0	Tot 1.012	Avg/G 77.8	Porter Wilson	46	1,984	43.1	64	3	16	16
<u>Jalon Calhoun</u> Riley Leonard	G 13 13							Avg/G 77.8 53.8	Porter Wilson Totals	46 46	1,984 1,984	43.1 43.1	64 [°]	3 3	16 16	16 16
Jalon Calhoun Riley Leonard Jordan Moore	13 13 13	0 699 33	873 0 656	113 0 0	26 0 0	0 0	1,012 699 689	77.8 53.8 53.0	Porter Wilson Totals Opponents	46 46	1,984	43.1	64	3	16	16
Jalon Calhoun Riley Leonard Jordan Moore Jordan Waters	13 13 13 13	0 699 33 566	873 0 656 106	113 0 0 0	26 0 0	0 0 0	1,012 699 689 672	77.8 53.8 53.0 51.7	Porter Wilson Totals	46 46	1,984 1,984	43.1 43.1	64 [°]	3 3	16 16	16 16
Jalon Calhoun Riley Leonard Jordan Moore Jordan Waters Jaquez Moore	13 13 13 13	0 699 33 566 508	873 0 656 106 81	113 0 0 0 0	26 0 0 0	0 0 0 0	1,012 699 689 672 589	77.8 53.8 53.0 51.7 53.5	Porter Wilson Totals Opponents	46 46 55 2 No.	1,984 1,984 2,234	43.1 43.1 40.6	64 64 60 Avg	3 3 4	16 16	16 16
Jaion Calhoun Riley Leonard Jordan Moore Jordan Waters Jaquez Moore Sahmir Hagans	13 13 13 13 11 11	0 699 33 566 508	873 0 656 106 81 400	113 0 0 0 0 0 0	26 0 0 0 0 0	0 0 0 0 0	1,012 699 689 672 589 586	77.8 53.8 53.0 51.7 53.5 45.1	Porter Wilson Totals Opponents KICKOFFS Player Charlie Ham	46 46 55 2 No. 62	1,984 1,984 2,234 Y	43.1 43.1 40.6 ds	64 64 60 Avg 61.4	3 3 4 TB 41	16 16 18 0B 1	16 16 16 Retn
Jaion Calhoun Riley Leonard Jordan Moore Jordan Waters Jaquez Moore Sahmir Hagans Jaylen Coleman	13 13 13 13 11 13 9	0 699 33 566 508 0 480	873 0 656 106 81 400 49	113 0 0 0 0 0 146 0	26 0 0 0 0 0 40	0 0 0 0 0 0	1,012 699 689 672 589 586 529	77.8 53.8 53.0 51.7 53.5 45.1 58.8	Porter Wilson Totals Opponents KICKOFFS Player Charlie Ham Todd Pelino	46 46 55 2 No. 62 17	1,984 1,984 2,234 You 3,8	43.1 43.1 40.6 ds 307 021	64 64 60 Avg 61.4 60.1	3 3 4 TB 41 4	16 16 18 0B 1	16 16 16 Retn
Jaion Calhoun Riley Leonard Jordan Moore Jordan Waters Jaquez Moore Sahmir Hagans Jaylen Coleman Jaylen Stinson	13 13 13 13 11 13 9 13	0 699 33 566 508 0 480	873 0 656 106 81 400 49	113 0 0 0 0 0 146 0	26 0 0 0 0 0 40 0 380	0 0 0 0 0 0 0	1,012 699 689 672 589 586 529 408	77.8 53.8 53.0 51.7 53.5 45.1 58.8 31.4	Porter Wilson Totals Opponents KICKOFFS Player Charlie Ham Todd Pelino Jackson Hubbard	46 46 55 2 No. 62 17 4	1,984 1,984 2,234 Ye 3,8 1,0	43.1 43.1 40.6 ds 307 021	64 60 Avg 61.4 60.1 62.3	3 4 TB 41 4 0	16 16 18 0B 1 1	16 16 16 Retn -
Jaion Calhoun Riley Leonard Jordan Moore Jordan Waters Jaquez Moore Sahmir Hagans Jaylen Coleman	13 13 13 13 11 13 9	0 699 33 566 508 0 480	873 0 656 106 81 400 49	113 0 0 0 0 0 146 0	26 0 0 0 0 0 40	0 0 0 0 0 0	1,012 699 689 672 589 586 529	77.8 53.8 53.0 51.7 53.5 45.1 58.8	Porter Wilson Totals Opponents KICKOFFS Player Charlie Ham Todd Pelino Jackson Hubbard Totals	No. 62 17 4 83	1,984 1,984 2,234 Ye 3,8 1,0 24	43.1 43.1 40.6 ds 807 021 49	64 60 Avg 61.4 60.1 62.3 61.2	3 4 TB 41 4 0 45	16 16 18 0B 1 1 0	16 16 16 Retn - - 31
Jaion Calhoun Riley Leonard Jordan Moore Jordan Waters Jaquez Moore Sahmir Hagans Jaylen Coleman Jaylen Stinson Eli Pancol	13 13 13 13 11 11 13 9 13 9	0 699 33 566 508 0 480 0	873 0 656 106 81 400 49 0 347	113 0 0 0 0 0 146 0 0	26 0 0 0 0 0 40 0 380 0	0 0 0 0 0 0 0 0 28	1,012 699 689 672 589 586 529 408 347	77.8 53.8 53.0 51.7 53.5 45.1 58.8 31.4 38.6	Porter Wilson Totals Opponents KICKOFFS Player Charlie Ham Todd Pelino Jackson Hubbard	46 46 55 2 No. 62 17 4	1,984 1,984 2,234 Ye 3,8 1,0 24	43.1 43.1 40.6 ds 807 921 49 977	64 60 Avg 61.4 60.1 62.3	3 4 TB 41 4 0	16 16 18 0B 1 1	16 16 16 Retn -
Jaion Calhoun Riley Leonard Jordan Moore Jordan Waters Jaquez Moore Sahmir Hagans Jaylen Coleman Jaylen Stinson Eli Pancol Jontavis Robertson Terry Moore Nicky Dalmolin	13 13 13 13 11 13 9 13 9 12 8	0 699 33 566 508 0 480 0 0 0	873 0 656 106 81 400 49 0 347 191 26	113 0 0 0 0 146 0 0 0 0	26 0 0 0 0 40 0 380 0 130 57	0 0 0 0 0 0 0 0 28 0 0 0	1,012 699 689 672 589 586 529 408 347 321 211	77.8 53.8 53.0 51.7 53.5 45.1 58.8 31.4 38.6 26.8 26.4	Porter Wilson Totals Opponents KICKOFFS Player Charlie Ham Todd Pelino Jackson Hubbard Totals Opponents	No. 62 17 4 83	1,984 1,984 2,234 Ye 3,8 1,0 24	43.1 43.1 40.6 ds 807 021 49	64 60 Avg 61.4 60.1 62.3 61.2	3 4 TB 41 4 0 45	16 16 18 0B 1 1 0	16 16 16 Retn - - 31
Jaion Calhoun Riley Leonard Jordan Moore Jordan Waters Jaquez Moore Sahmir Hagans Jaylen Coleman Jaylen Stinson Eli Pancol Jontavis Robertson Terry Moore Nicky Dalmolin Cole Finney	13 13 13 13 11 13 9 13 9 12 8 10	0 699 33 566 508 0 480 0 0 0 128 0	873 0 656 106 81 400 49 0 347 191 26 170 47	113 0 0 0 0 146 0 0 0 0 0	26 0 0 0 0 40 0 380 0 130 57 0	0 0 0 0 0 0 0 0 0 28 0 0 0	1,012 699 689 672 589 586 529 408 347 321 211 170	77.8 53.8 53.0 51.7 53.5 45.1 58.8 31.4 38.6 26.8 26.4 17.0 3.6	Porter Wilson Totals Opponents KICKOFFS Player Charlie Ham Todd Pelino Jackson Hubbard Totals	No. 62 17 4 83	1,984 1,984 2,234 Ye 3,8 1,0 24	43.1 43.1 40.6 ds 807 021 49	64 60 Avg 61.4 60.1 62.3 61.2	3 3 4 TB 41 4 0 45 22	16 16 18 0B 1 1 0 2 0	16 16 16 Retn - - 31
Jaion Calhoun Riley Leonard Jordan Moore Jordan Waters Jaquez Moore Sahmir Hagans Jaylen Coleman Jaylen Stinson Eli Pancol Jontavis Robertson Terry Moore Nicky Dalmolin Cole Finney Brandon Johnson	13 13 13 13 11 13 9 13 9 12 8 10 13	0 699 33 566 508 0 480 0 0 0 128 0	873 0 656 106 81 400 49 0 347 191 26 170 47	113 0 0 0 0 146 0 0 0 0 0 0	26 0 0 0 0 40 0 380 0 130 57 0	0 0 0 0 0 0 0 0 28 0 0 0 0 0	1,012 699 689 672 589 586 529 408 347 321 211 170 47	77.8 53.8 53.0 51.7 53.5 45.1 58.8 31.4 38.6 26.8 26.4 17.0 3.6 2.2	Porter Wilson Totals Opponents KICKOFFS Player Charlie Ham Todd Pelino Jackson Hubbard Totals Opponents PUNT RETURNS Player Sahmir Hagans	No. 62 17 4 83	1,984 1,984 2,234 Y: 3,8 1,0 2- 5,0 3,1	43.1 43.1 40.6 ds 807 021 49	64 64 60 Avg 61.4 60.1 62.3 61.2 58.6	3 3 4 TB 41 4 0 45 22	16 16 18 0B 1 1 0 2 0	16 16 16 Retn - - 31 32
Jaion Calhoun Riley Leonard Jordan Moore Jordan Waters Jaquez Moore Sahmir Hagans Jaylen Coleman Jaylen Stinson Eli Pancol Jontavis Robertson Terry Moore Nicky Dalmolin Cole Finney Brandon Johnson Datrone Young	13 13 13 11 13 9 13 9 12 8 10 13 13 13	0 699 33 566 508 0 0 0 0 128 0 0	873 0 656 106 81 400 49 0 347 191 26 170 47 0	113 0 0 0 0 0 146 0 0 0 0 0 0 0	26 0 0 0 0 40 0 380 0 130 57 0 0	0 0 0 0 0 0 0 0 28 0 0 0 0 0 28 0 28 25	1,012 699 689 672 589 586 529 408 347 321 211 170 47 29	77.8 53.8 53.0 51.7 53.5 45.1 58.8 31.4 38.6 26.8 26.4 17.0 3.6 2.2	Porter Wilson Totals Opponents KICKOFFS Player Charlie Ham Todd Pelino Jackson Hubbard Totals Opponents PUNT RETURNS Player Sahmir Hagans Jalon Calhoun	No. 62 17 4 83	1,984 1,984 2,234 Y, 3,8 1,0 2, 5,0 8 No. 4	43.1 43.1 40.6 ds 807 021 49	64 64 60 Avg 61.4 60.1 62.3 61.2 58.6 Yds 146 113	3 3 4 TB 41 0 45 22	16 16 18 0B 1 1 0 2 0 Avg 36.5 12.6	16 16 16 16 Retn
Jaion Calhoun Riley Leonard Jordan Moore Jordan Waters Jaquez Moore Sahmir Hagans Jaylen Coleman Jaylen Stinson Eli Pancol Jontavis Robertson Terry Moore Nicky Dalmolin Cole Finney Brandon Johnson Datrone Young Darrell Harding Jr.	13 13 13 13 11 13 9 13 9 12 8 10 13 13 13	0 699 33 566 508 0 0 0 0 128 0 0 0	873 0 656 106 81 400 49 0 347 191 26 170 47 0 0	113 0 0 0 0 146 0 0 0 0 0 0 0 0 0 0 0 0 0	26 0 0 0 0 0 40 0 380 0 130 57 0 0 0	0 0 0 0 0 0 0 0 28 0 0 0 0 0 0 0 28 0 0	1,012 699 689 672 589 586 529 408 347 211 170 47 29 25	77.8 53.8 53.0 51.7 53.5 45.1 58.8 31.4 38.6 26.8 26.4 17.0 3.6 2.2 2.1	Porter Wilson Totals Opponents KICKOFFS Player Charlie Ham Todd Pelino Jackson Hubbard Totals Opponents PUNT RETURNS Player Sahmir Hagans Jalon Calhoun Totals	No. 62 17 4 83	1,984 1,984 2,234 Yi 3,8 1,0 2, 5,0 3,5 No. 4 9	43.1 43.1 40.6 ds 807 021 49	64 64 60 Avg 61.4 60.1 62.3 61.2 58.6 Yds 146 113 259	3 3 4 TB 41 4 0 45 22	16 16 18 0B 1 1 0 2 0 Avg 36.5 12.6 19.9	16 16 16 16 Retn
Jaion Calhoun Riley Leonard Jordan Moore Jordan Waters Jaquez Moore Sahmir Hagans Jaylen Coleman Jaylen Stinson Eli Pancol Jontavis Robertson Terry Moore Nicky Dalmolin Cole Finney Brandon Johnson Datrone Young	13 13 13 11 13 9 13 9 12 8 10 13 13 13	0 699 33 566 508 0 0 0 0 128 0 0	873 0 656 106 81 400 49 0 347 191 26 170 47 0	113 0 0 0 0 0 146 0 0 0 0 0 0 0	26 0 0 0 0 40 0 380 0 130 57 0 0	0 0 0 0 0 0 0 0 28 0 0 0 0 0 28 0 28 25	1,012 699 689 672 589 586 529 408 347 321 211 170 47 29	77.8 53.8 53.0 51.7 53.5 45.1 58.8 31.4 38.6 26.8 26.4 17.0 3.6 2.2	Porter Wilson Totals Opponents KICKOFFS Player Charlie Ham Todd Pelino Jackson Hubbard Totals Opponents PUNT RETURNS Player Sahmir Hagans Jalon Calhoun	No. 62 17 4 83	1,984 1,984 2,234 Y, 3,8 1,0 2, 5,0 8 No. 4	43.1 43.1 40.6 ds 807 021 49	64 64 60 Avg 61.4 60.1 62.3 61.2 58.6 Yds 146 113	3 3 4 TB 41 4 0 45 22	16 16 18 0B 1 1 0 2 0 Avg 36.5 12.6	16 16 16 16 Retn
Jaion Calhoun Riley Leonard Jordan Moore Jordan Waters Jaquez Moore Sahmir Hagans Jaylen Coleman Jaylen Stinson Eli Pancol Jontavis Robertson Terry Moore Nicky Dalmolin Cole Finney Brandon Johnson Datrone Young Darrell Harding Jr. Luca Diamont Malik Bowen-Sims Eric Weatherly	13 13 13 13 11 13 9 13 9 12 8 10 13 13 12 8 2	0 699 33 566 508 0 0 0 0 128 0 0 0 0 0 0	873 0 656 106 81 400 49 0 347 191 26 170 47 0 0 21 18 18	113 0 0 0 0 146 0 0 0 0 0 0 0 0 0 0 0 0 0	26 0 0 0 0 0 40 0 380 0 130 57 0 0 0 0	0 0 0 0 0 0 0 0 28 0 0 0 0 0 0 0 0 0 0 0	1,012 699 689 589 586 529 408 347 321 211 170 47 29 25 21 18	77.8 53.8 53.0 51.7 53.5 45.1 58.8 31.4 26.8 26.4 17.0 3.6 2.2 2.1 2.6 9.0 1.6 8.0	Porter Wilson Totals Opponents KICKOFFS Player Charlie Ham Todd Pelino Jackson Hubbard Totals Opponents PUNT RETURNS Player Sahmir Hagans Jalon Calhoun Totals Opponents	46 46 : 55 : No. 62 17 4 83 60	1,984 1,984 2,234 Yi 3,8 1,0 2, 5,0 3,5 No. 4 9	43.1 43.1 40.6 ds 807 021 49	64 64 60 Avg 61.4 60.1 62.3 61.2 58.6 Yds 146 113 259	3 3 4 TB 41 4 0 45 22	16 16 18 0B 1 1 0 2 0 Avg 36.5 12.6 19.9	16 16 16 16 Retn
Jaion Calhoun Riley Leonard Jordan Moore Jordan Waters Jaquez Moore Sahmir Hagans Jaylen Coleman Jaylen Stinson Eli Pancol Jontavis Robertson Terry Moore Nicky Dalmolin Cole Finney Brandon Johnson Datrone Young Darrell Harding Jr. Luca Diamont Malik Bowen-Sims Eric Weatherly Rocky Shelton II	13 13 13 13 11 13 9 13 9 12 8 10 13 13 12 8 2 11 2	0 699 33 566 508 0 0 0 0 128 0 0 0 0 0 0	873 0 656 106 81 400 49 0 347 191 26 170 47 0 0 21 18 18 0 0	113 0 0 0 0 146 0 0 0 0 0 0 0 0 0 0 0 0 0	26 0 0 0 0 0 40 0 380 0 130 57 0 0 0 0 0 0 130 57 0 0 0 0 0 130 0 0 0 0 0 0 0 0 0 0 0 0 0	0 0 0 0 0 0 0 0 0 0 0 0 0 0 0 0 0 0 0	1,012 699 689 672 589 586 529 408 347 321 211 170 47 29 25 21 18 18 18	77.8 53.8 53.0 51.7 53.5 45.1 58.8 31.4 26.8 26.4 17.0 3.6 2.2 2.1 2.6 9.0 1.0	Porter Wilson Totals Opponents KICKOFFS Player Charlie Ham Todd Pelino Jackson Hubbard Totals Opponents PUNT RETURNS Player Sahmir Hagans Jalon Calhoun Totals	46 46 : 55 : No. 62 17 4 83 60	1,984 1,984 2,234 Yi 3,8 1,0 2, 5,0 3,5 No. 4 9	43.1 43.1 40.6 ds 807 021 49	64 64 60 Avg 61.4 60.1 62.3 61.2 58.6 Yds 146 113 259	3 3 4 TB 41 4 0 45 22	16 16 18 0B 1 1 0 2 0 Avg 36.5 12.6 19.9 5.7	16 16 16 16 Retn
Jaion Calhoun Riley Leonard Jordan Moore Jordan Waters Jaquez Moore Sahmir Hagans Jaylen Coleman Jaylen Stinson Eli Pancol Jontavis Robertson Terry Moore Nicky Dalmolin Cole Finney Brandon Johnson Datrone Young Darrell Harding Jr. Luca Diamont Malik Bowen-Sims Eric Weatherly Rocky Shelton II RaShawn Allen	13 13 13 13 11 13 9 13 9 12 8 10 13 13 12 8 2 11 2	0 699 33 566 508 0 0 0 0 0 0 0 0 0 0 0 0 0 0 0 0 0 0	873 0 656 106 81 400 49 0 347 191 26 170 47 0 0 21 18 18 0 0	113 0 0 0 0 146 0 0 0 0 0 0 0 0 0 0 0 0 0	26 0 0 0 0 40 0 380 0 130 57 0 0 0 0 0 0 0 130 57 0 0 0 0 0 0 130 0 0 0 0 0 0 0 0 0 0 0 0 0	0 0 0 0 0 0 0 0 0 0 0 0 0 0 0 0 0 0 0	1,012 699 689 589 586 529 408 347 321 211 170 47 29 25 21 18 18 16 12	77.8 53.8 53.0 51.7 53.5 45.1 58.8 31.4 38.6 26.8 26.8 26.8 26.8 2.2 2.1 2.6 9.0 1.6 8.0	Porter Wilson Totals Opponents KICKOFFS Player Charlie Ham Todd Pelino Jackson Hubbard Totals Opponents PUNT RETURNS Player Sahmir Hagans Jalon Calhoun Totals Opponents KICKOFF RETUR	46 46 : 55 : No. 62 17 4 83 60	1,984 1,984 2,234 Y, 3,8 1,0 2- 5,0 3,9 No. 4 9	43.1 43.1 40.6 ds 807 021 49	64 64 60 Avg 61.4 60.1 62.3 61.2 58.6 Yds 146 113 259 74	3 3 4 TB 41 4 0 45 22	16 16 18 0B 1 1 0 2 0 Avg 36.5 12.6 19.9	16 16 16 Retn - - 31 32
Jaion Calhoun Riley Leonard Jordan Moore Jordan Waters Jaquez Moore Sahmir Hagans Jaylen Coleman Jaylen Stinson Eli Pancol Jontavis Robertson Terry Moore Nicky Dalmolin Cole Finney Brandon Johnson Datrone Young Darrell Harding Jr. Luca Diamont Malik Bowen-Sims Eric Weatherly Rocky Shelton II RaShawn Allen Shaka Heyward	13 13 13 13 11 13 9 13 9 12 8 10 13 13 12 8 2 11 2 9	0 699 33 566 508 0 0 0 0 128 0 0 0 0 0 0 0 0 0 0 0 0 0 0 0 0 0 0 0	873 0 656 106 81 400 49 0 347 191 26 170 47 0 0 21 18 18 0 0	113 0 0 0 0 146 0 0 0 0 0 0 0 0 0 0 0 0 0	26 0 0 0 0 0 40 0 0 130 57 0 0 0 0 0 0 0 130 0 0 0 0 0 0 0 0 0 0 0 0 0	0 0 0 0 0 0 0 0 0 0 0 0 0 0 0 0 0 0 0	1,012 699 689 589 586 529 408 347 321 211 170 29 25 21 18 18 16	77.8 53.8 53.0 51.7 53.5 45.1 58.8 31.4 38.6 26.8 26.4 17.0 3.6 2.2 2.1 2.6 9.0 1,6 8.0 1.0 0.7	Porter Wilson Totals Opponents KICKOFFS Player Charlie Ham Todd Pelino Jackson Hubbard Totals Opponents PUNT RETURNS Player Sahmir Hagans Jalon Calhoun Totals Opponents KICKOFF RETUR Player Jaylen Stinson Jontavis Robertson	46 46 : 55 : No. 62 17 4 83 60	1,984 1,984 1,984 2,234 Ye 3,8 1,0 2,2 5,0 4 9 13 13	43.1 43.1 40.6 ds 807 021 49	64 64 60 61.4 60.1 62.3 61.2 58.6 Yds 146 113 259 74 Yds 380 130	3 3 4 TB 41 0 45 22	16 16 18 0B 1 1 0 2 0 Avg 36.5 12.6 19.9 5.7 Avg 25.3 21.7	16 16 16 Retn 31 32
Jaion Calhoun Riley Leonard Jordan Moore Jordan Waters Jaquez Moore Sahmir Hagans Jaylen Coleman Jaylen Stinson Eli Pancol Jontavis Robertson Terry Moore Nicky Dalmolin Cole Finney Brandon Johnson Datrone Young Darrell Harding Jr. Luca Diamont Malik Bowen-Sims Eric Weatherly Rocky Shelton II RaShawn Allen Shaka Heyward Nick Lampert	13 13 13 13 11 13 9 13 9 12 8 10 13 13 12 8 2 11 2 12 2	0 699 33 566 508 0 0 0 0 128 0 0 0 0 0 0 0 0 0 0 0 0 0 0 0 0 0 0 0	873 0 656 106 81 400 49 0 347 191 26 170 47 0 0 21 18 18 0 0 0	113 0 0 0 0 146 0 0 0 0 0 0 0 0 0 0 0 0 0	26 0 0 0 0 0 40 0 130 57 0 0 0 0 0 0 130 57 0 0 0 0 130 0 0 130 0 0 0 0 0 0 0 0 0 0 0 0 0	0 0 0 0 0 0 0 0 0 0 0 0 0 0 0 0 0 0 0	1,012 699 689 586 529 408 347 321 211 170 29 25 21 18 16 12 9	77.8 53.8 53.0 51.7 53.5 45.1 58.8 31.4 38.6 26.8 26.4 17.0 2.2 2.1 2.6 9.0 1,6 8.0 1.0 1.0 1.0 1.0 1.0 1.0 1.0 1	Porter Wilson Totals Opponents KICKOFFS Player Charlie Ham Todd Pelino Jackson Hubbard Totals Opponents PUNT RETURNS Player Sahmir Hagans Jalon Calhoun Totals Opponents KICKOFF RETUR Player Jaylen Stinson Jontavis Robertson Rocky Shelton II	46 46 : 55 : No. 62 17 4 83 60	1,984 1,984 2,234 Yr. 3,8 1,0,0 2,2 5,0 4 9 13 13 13 No. 15 6 3	43.1 43.1 40.6 ds 807 021 49	64 64 60 Avg 61.4 60.1 62.3 61.2 58.6 Yds 146 113 259 74 Yds 380 130 12	3 3 4 TB 41 0 45 22	16 16 18 0B 1 1 0 2 0 Avg 36.5 12.6 19.9 5.7	16 16 16 Retn 31 31 32
Jaion Calhoun Riley Leonard Jordan Moore Jordan Waters Jaquez Moore Sahmir Hagans Jaylen Coleman Jaylen Stinson Eli Pancol Jontavis Robertson Terry Moore Nicky Dalmolin Cole Finney Brandon Johnson Datrone Young Darrell Harding Jr. Luca Diamont Malik Bowen-Sims Eric Weatherly Rocky Shelton II RaShawn Allen Shaka Heyward Nick Lampert Darius Joiner	13 13 13 13 11 13 9 12 8 10 13 13 12 8 2 11 2 2 12 12 13 13 13 13 13 14 15 16 17 18 18 18 18 18 18 18 18 18 18 18 18 18	0 699 33 566 508 0 0 0 0 128 0 0 0 0 0 0 0 0 0 0 0 0 0 0 0 0 0 0 0	873 0 656 106 81 400 49 0 347 191 26 170 47 0 0 21 18 18 0 0 0	113 0 0 0 0 146 0 0 0 0 0 0 0 0 0 0 0 0 0	26 0 0 0 0 0 40 0 380 0 130 57 0 0 0 0 0 0 130 57 0 0 0 0 0 0 0 0 0 0 0 0 0	0 0 0 0 0 0 0 0 0 0 0 0 0 0 0 0 0 0 0	1,012 699 689 672 589 586 529 408 347 321 211 170 47 29 25 21 18 18 16 12 9	77.8 53.8 53.0 51.7 53.5 45.1 58.8 31.4 38.6 26.8 26.4 17.0 3.6 2.2 2.1 2.6 9.0 1.0 1.0 0.7 3.5	Porter Wilson Totals Opponents KICKOFFS Player Charlie Ham Todd Pelino Jackson Hubbard Totals Opponents PUNT RETURNS Player Sahmir Hagans Jalon Calhoun Totals Opponents KICKOFF RETUR Player Jaylen Stinson Jontavis Robertson Rocky Shelton II Terry Moore	46 46 : 55 : No. 62 17 4 83 60	1,984 1,994 1,994 7,984 1,984 1,0 2,0 5,0 4 9 13 13 13 No. 15 6 3,3	43.1 43.1 40.6 ds 807 021 49	64 64 60 Avg 61.4 60.1 62.3 61.2 58.6 Yds 146 113 259 74 Yds 380 130 12 57	3 3 4 TB 41 4 0 45 22	16 16 18 0 0 1 1 0 2 0 Avg 36.5 12.6 19.9 5.7 Avg 25.3 21.7 4.0	16 16 16 Retn
Jaion Calhoun Riley Leonard Jordan Moore Jordan Waters Jaquez Moore Sahmir Hagans Jaylen Coleman Jaylen Stinson Eli Pancol Jontavis Robertson Terry Moore Nicky Dalmolin Cole Finney Brandon Johnson Datrone Young Darrell Harding Jr. Luca Diamont Malik Bowen-Sims Eric Weatherly Rocky Shelton II RaShawn Allen Shaka Heyward Nick Lampert	13 13 13 13 11 13 9 13 9 12 8 10 13 13 12 8 2 11 2 2 12 2	0 699 33 566 508 0 0 0 0 128 0 0 0 0 0 0 0 0 0 0 0 0 0 0 0 0 0 0 0	873 0 656 106 81 400 49 0 347 191 26 170 47 0 0 21 18 18 0 0 0	113 0 0 0 0 146 0 0 0 0 0 0 0 0 0 0 0 0 0	26 0 0 0 0 0 40 0 130 57 0 0 0 0 0 0 130 57 0 0 0 0 130 0 0 130 0 0 0 0 0 0 0 0 0 0 0 0 0	0 0 0 0 0 0 0 0 0 0 0 0 0 0 0 0 0 0 0	1,012 699 689 586 529 408 347 321 211 170 29 25 21 18 16 12 9	77.8 53.8 53.0 51.7 53.5 45.1 58.8 31.4 38.6 26.8 26.4 17.0 2.2 2.1 2.6 9.0 1,6 8.0 1.0 1.0 1.0 1.0 1.0 1.0 1.0 1	Porter Wilson Totals Opponents KICKOFFS Player Charlie Ham Todd Pelino Jackson Hubbard Totals Opponents PUNT RETURNS Player Sahmir Hagans Jalon Calhoun Totals Opponents KICKOFF RETUR Player Jaylen Stinson Jontavis Robertson Rocky Shelton II Terry Moore Jalon Calhoun	46 46 : 55 : No. 62 17 4 83 60	1,984 1,984 2,234 Y, 3,8 1,0 2,2 5,0 3,1 No. 4 9 13 13	43.1 43.1 40.6 ds 807 021 49	64 64 60 60.1 62.3 61.2 58.6 Yds 1146 113 2559 74 Yds 380 130 12 57 26	3 3 4 TB 41 4 0 45 22	16 16 18 0B 1 1 0 2 0 Avg 36.5 12.6 19.9 5.7 Avg 25.3 21.7 4.0 19.0 13.0	16 16 16 Retn 31 32
Jaion Calhoun Riley Leonard Jordan Moore Jordan Moore Jordan Waters Jaquez Moore Sahmir Hagans Jaylen Coleman Jaylen Stinson Eli Pancol Jontavis Robertson Terry Moore Nicky Dalmolin Cole Finney Brandon Johnson Datrone Young Darrell Harding Jr. Luca Diamont Malik Bowen-Sims Eric Weatherly Rocky Shelton II RaShawn Allen Shaka Heyward Nick Lampert Darius Joiner Henry Belin IV TEAM Totals	13 13 13 13 11 13 9 13 9 12 8 10 13 13 12 8 2 11 2 2 12 9 12 13 13 13 13 13 13 13 14 15 16 17 17 18 18 18 18 18 18 18 18 18 18 18 18 18	0 699 33 566 508 0 0 0 0 128 0 0 0 0 0 0 0 0 0 0 0 0 0 0 0 0 0 0 0	873 0 656 106 81 400 49 0 347 191 26 170 47 0 0 21 18 18 0 0 0	113 0 0 0 0 146 0 0 0 0 0 0 0 0 0 0 0 0 0	26 0 0 0 0 0 0 40 0 130 57 0 0 0 0 0 0 0 12 0 0 0 0 0 0 0 0 0 0 0 0 0	0 0 0 0 0 0 0 0 0 0 0 0 0 0 0 0 0 0 0	1,012 699 689 589 586 529 408 347 321 211 170 47 29 25 21 18 18 16 12 9 8 8 7	77.8 53.8 53.0 51.7 53.5 45.1 58.8 31.4 38.6 26.8 26.8 26.8 26.8 26.8 26.8 26.8 26.8 17.0 3.6 2.2 2.1 1.6 8.0 1.0 1.0 1.0 1.0 1.0 1.0 1.0 1	Porter Wilson Totals Opponents KICKOFFS Player Charlie Ham Todd Pelino Jackson Hubbard Totals Opponents PUNT RETURNS Player Sahmir Hagans Jalon Calhoun Totals Opponents KICKOFF RETUR Player Jaylen Stinson Jontavis Robertson Rocky Shelton II Terry Moore Jalon Calhoun Sahmir Hagans	46 46 : 55 : No. 62 17 4 83 60	1,984 1,984 2,234 Yi 3,8 1,0 2,2 5,1 3,3 No. 4 9 13 13 13 No. 15 6 3 3 3 2 2	43.1 43.1 40.6 ds 807 021 49	64 64 66 60 61.4 60.1 62.3 61.2 58.6 Yds 146 113 2259 74 Yds 380 130 12 57 26 40	3 3 4 TB 41 4 0 45 22	16 16 18 0B 1 1 0 2 0 36.5 12.6 19.9 5.7 Avg 25.3 21.7 4.0 19.0 13.0 20.0	16 16 16 Retn
Jaion Calhoun Riley Leonard Jordan Moore Jordan Waters Jaquez Moore Sahmir Hagans Jaylen Coleman Jaylen Stinson Eli Pancol Jontavis Robertson Terry Moore Nicky Dalmolin Cole Finney Brandon Johnson Datrone Young Darrell Harding Jr. Luca Diamont Malik Bowen-Sims Eric Weatherly Rocky Shelton II RaShawn Allen Shaka Heyward Nick Lampert Darius Joiner Henry Belin IV TEAM	13 13 13 13 11 11 13 9 12 8 10 13 13 12 8 2 11 2 12 9 12 2 12 13 13 13 13 13 13 13 13 13 13 13 13 14 15 16 17 18 18 18 18 18 18 18 18 18 18 18 18 18	0 699 33 566 508 0 0 0 128 0 0 0 0 0 0 0 0 0 0 0 0 0 0 0 0 0 0 0	873 0 656 106 81 400 49 0 347 191 26 170 47 0 0 21 18 18 0 0 0	113 0 0 0 0 146 0 0 0 0 0 0 0 0 0 0 0 0 0	26 0 0 0 0 0 40 0 380 0 130 57 0 0 0 0 0 0 0 12 0 0 0 0 0 0 0 0 0 0 0 0 0	0 0 0 0 0 0 0 0 0 0 0 0 0 0 0 0 0 0 0	1,012 699 689 589 586 529 408 347 321 211 170 29 25 21 18 18 16 12 9 8 7	77.8 53.8 53.0 51.7 53.5 45.1 58.8 31.4 38.6 26.8 26.8 26.8 27.0 10.0	Porter Wilson Totals Opponents KICKOFFS Player Charlie Ham Todd Pelino Jackson Hubbard Totals Opponents PUNT RETURNS Player Sahmir Hagans Jalon Calhoun Totals Opponents KICKOFF RETUR Player Jaylen Stinson Jontavis Robertson Rocky Shelton II Terry Moore Jalon Calhoun Sahmir Hagans Totals	46 46 : 55 : No. 62 17 4 83 60	1,984 1,984 2,234 Y, 3,8 1,0 2,2 5,0 3,1 No. 4 9 13 13	43.1 43.1 40.6 ds 807 021 49	64 64 66 60 Avg 61.4 60.1 62.3 61.2 58.6 Yds 146 113 259 74 Yds 130 12 57 26 40 645	3 3 4 TB 41 0 45 22	16 16 18 0B 1 1 0 2 0 36.5 12.6 19.9 5.7 Avg 25.3 21.7 4.0 19.0 13.0 20.0 20.8	16 16 16 Retn 31 32
Jaion Calhoun Riley Leonard Jordan Moore Jordan Waters Jaquez Moore Sahmir Hagans Jaylen Coleman Jaylen Stinson Eli Pancol Jontavis Robertson Terry Moore Nicky Dalmolin Cole Finney Brandon Johnson Datrone Young Darrell Harding Jr. Luca Diamont Malik Bowen-Sims Eric Weatherly Rocky Shelton II RaShawn Allen Shaka Heyward Nick Lampert Darius Joiner Henry Belin IV TEAM Totals Opponents	13 13 13 13 11 13 9 12 8 10 13 12 8 2 11 2 2 12 9 12 12 13 13 13 13 13 13 13 13 14 15 16 17 18 18 18 18 18 18 18 18 18 18 18 18 18	0 699 33 566 508 0 0 0 0 128 0 0 0 0 0 0 0 0 0 0 0 0 0 0 0 0 0 0 0	873 0 656 106 81 400 49 0 347 191 26 170 47 0 0 21 18 18 0 0 0 3 7 0 0 3 47 0 0 0 0 0 0 0 0 0 0 0 0 0	113 0 0 0 0 146 0 0 0 0 0 0 0 0 0 0 0 0 0	26 0 0 0 0 0 0 40 0 130 57 0 0 0 0 0 0 0 12 0 0 0 0 0 0 0 0 0 0 0 0 0	0 0 0 0 0 0 0 0 0 0 0 0 0 0 0 0 0 0 0	1,012 699 689 589 586 529 408 347 321 211 170 29 25 21 18 18 16 12 9 8 7 3 16 16	77.8 53.8 53.0 51.7 53.5 45.1 58.8 31.4 38.6 26.8 26.4 17.0 3.6 2.2 2.1 2.6 8.0 1.0 1.0 1.0 1.0 1.0 1.0 1.0 1	Porter Wilson Totals Opponents KICKOFFS Player Charlie Ham Todd Pelino Jackson Hubbard Totals Opponents PUNT RETURNS Player Sahmir Hagans Jalon Calhoun Totals Opponents KICKOFF RETUR Player Jaylen Stinson Jontavis Robertson Rocky Shelton II Terry Moore Jalon Calhoun Sahmir Hagans Totals Opponents	46 46:55 i	1,984 1,994 2,234 Yi 3,8 1,1, 2,2 5,1 3,9 No. 4 9 13 13 13 No. 15 6 6 3 3 3 2 2 2 3 11 13	43.1 43.1 40.6 ds 807 021 49	64 64 66 60 61.4 60.1 62.3 61.2 58.6 Yds 146 113 2259 74 Yds 380 130 12 57 26 40	3 3 4 TB 41 0 45 22	16 16 18 0B 1 1 0 2 0 36.5 12.6 19.9 5.7 Avg 25.3 21.7 4.0 19.0 13.0 20.0	16 16 16 Retn 31 31 32
Jaion Calhoun Riley Leonard Jordan Moore Jordan Waters Jaquez Moore Sahmir Hagans Jaylen Coleman Jaylen Stinson Eli Pancol Jontavis Robertson Terry Moore Nicky Dalmolin Cole Finney Brandon Johnson Datrone Young Darrell Harding Jr. Luca Diamont Malik Bowen-Sims Eric Weatherly Rocky Shelton II RaShawn Allen Shaka Heyward Nick Lampert Darius Joiner Henry Belin IV TEAM Totals Opponents	13 13 13 13 11 13 9 12 8 10 13 12 8 2 11 12 2 12 2 11 13 13 13 13 13 13 13 14 15 16 17 18 18 18 18 18 18 18 18 18 18 18 18 18	0 699 33 566 508 0 0 0 0 128 0 0 0 0 0 0 0 0 0 0 0 0 0 0 0 0 0 0 0	873 0 656 106 81 400 49 0 347 191 26 170 47 0 0 21 18 18 0 0 0 7 0 0 3,347 191 26 170 3,47 0 0 3,47 0 0 0 0 0 0 0 0 0 0 0 0 0	113 0 0 0 0 146 0 0 0 0 0 0 0 0 0 0 0 0 0	26 0 0 0 0 0 40 0 0 380 0 130 57 0 0 0 0 0 0 0 0 0 0 0 0 0	0 0 0 0 0 0 0 0 0 0 0 0 0 0 0 0 0 0 0	1,012 699 689 589 586 529 408 347 321 211 170 47 29 25 21 18 18 16 12 9 8 7 3 -16 -29 6,401 5,556	77.8 53.8 53.0 51.7 53.5 45.1 58.8 31.4 38.6 26.8 26.8 26.8 27.0 17.0 18.0 19.0 10.0	Porter Wilson Totals Opponents KICKOFFS Player Charlie Ham Todd Pelino Jackson Hubbard Totals Opponents PUNT RETURNS Player Sahmir Hagans Jalon Calhoun Totals Opponents KICKOFF RETUR Player Jaylen Stinson Jontavis Robertson Rocky Shelton II Terry Moore Jalon Calhoun Sahmir Hagans Totals Opponents INTERCEPTION I	46 46:55 i	1,984 1,984 2,234 Yi 3,8 1,1, 2,2 5,1, 3,1, No. 4 9 13 13 13 No. 15 6 6 3 3 2 2 2 3 11, 11, 11, 11, 11, 11, 11, 11, 11, 1	43.1 43.1 40.6 ds 807 021 49	64 64 60 Avg 61.4 60.1 62.3 61.2 58.6 Yds 146 113 259 74 Yds 380 130 12 57 26 40 645 533	3 3 4 TB 41 0 45 22	16 16 18 0B 1 1 0 2 0 Avg 36.5 12.6 19.9 5.7 Avg 25.3 21.7 4.0 19.0 19.0 20.0 20.8 17.2	16 16 16 Retn
Jaion Calhoun Riley Leonard Jordan Moore Jordan Moore Jordan Waters Jaquez Moore Sahmir Hagans Jaylen Coleman Jaylen Stinson Eli Pancol Jontavis Robertson Terry Moore Nicky Dalmolin Cole Finney Brandon Johnson Datrone Young Darrell Harding Jr. Luca Diamont Malik Bowen-Sims Eric Weatherly Rocky Shelton II RaShawn Allen Shaka Heyward Nick Lampert Darius Joiner Henry Belin IV TEAM Totals Opponents TOTAL OFFENSE Player	13 13 13 13 11 13 9 12 8 10 13 13 12 8 10 12 12 12 12 12 12 12 12 13 11 13 13 13 13 14 15 16 17 18 18 18 18 18 18 18 18 18 18 18 18 18	0 699 33 566 508 0 0 0 128 0 0 0 0 0 0 0 0 0 0 0 0 0 0 0 0 0 0 0	873 0 656 106 81 400 49 0 347 191 26 170 47 0 0 21 18 18 0 0 0 7 0 0 3 17 19 18 18 18 18 18 18 18 18 18 18	113 0 0 0 0 146 0 0 0 0 0 0 0 0 0 0 0 0 0	26 0 0 0 0 0 0 0 0 130 57 0 0 0 0 0 0 0 0 0 0 0 0 0	0 0 0 0 0 0 0 0 0 0 0 0 0 0 0 0 0 0 0	1,012 699 689 672 589 586 529 408 347 321 211 170 47 29 25 21 18 18 16 12 9 8 7 3 -16 -29 6,401 5,556	77.8 53.8 53.0 51.7 53.5 45.1 58.8 31.4 38.6 26.8 26.4 17.0 3.6 2.2 2.1 2.6 8.0 1.0 0.7 3.5 0.2 -16.0 0.7 3.5 0.2 -16.0 -10	Porter Wilson Totals Opponents KICKOFFS Player Charlie Ham Todd Pelino Jackson Hubbard Totals Opponents PUNT RETURNS Player Sahmir Hagans Jalon Calhoun Totals Opponents KICKOFF RETUR Player Jaylen Stinson Jontavis Robertson Rocky Shelton II Terry Moore Jalon Calhoun Sahmir Hagans Totals Opponents INTERCEPTION F Player	46 46:55 i	1,984 1,984 2,234 Y, 3,8 1,(, 5,(3,1 No. 4 9 13 13 13 No. 5 6 3 3 2 2 31 31 JJRNS No.	43.1 43.1 40.6 ds 807 021 49	64 64 66 60 61.4 60.1 62.3 61.2 58.6 Yds 146 113 259 74 Yds 380 130 12 57 26 40 645 533	3 3 4 TB 41 0 45 22	16 16 18 0B 1 1 0 2 0 36.5 12.6 19.9 5.7 Avg 25.3 21.7 4.0 19.0 13.0 20.0 20.8	16 16 16 Retn 31 31 32
Jaion Calhoun Riley Leonard Jordan Moore Jordan Moore Jordan Waters Jaquez Moore Sahmir Hagans Jaylen Coleman Jaylen Stinson Eli Pancol Jontavis Robertson Terry Moore Nicky Dalmolin Cole Finney Brandon Johnson Datrone Young Darrell Harding Jr. Luca Diamont Malik Bowen-Sims Eric Weatherly Rocky Shelton II RaShawn Allen Shaka Heyward Nick Lampert Darius Joiner Henry Belin IV TEAM Totals Opponents TOTAL OFFENSE Player Riley Leonard	13 13 13 13 11 13 9 12 8 10 13 13 12 8 2 11 2 12 2 12 2 13 1 13 13 13 13 13 13 13 14 14 15 16 17 17 18 18 18 18 18 18 18 18 18 18 18 18 18	0 699 33 566 508 0 0 0 0 128 0 0 0 0 0 0 0 0 0 0 0 0 0 0 0 0 0 0 0	873 0 656 106 81 400 49 0 347 191 26 170 47 0 0 21 18 18 0 0 0 7 0 0 3 347 191 26 170 47 0 0 21 18 18 18 18 18 18 18 18 18 1	113 0 0 0 0 146 0 0 0 0 0 0 0 0 0 0 0 0 0	26 0 0 0 0 0 0 130 57 0 0 0 0 0 0 0 0 0 0 0 0 0	0 0 0 0 0 0 0 0 0 0 0 0 0 0 0 0 0 0 0	1,012 699 689 672 589 586 529 408 347 321 211 170 47 29 25 21 18 16 12 9 8 7 3 -16 -29 6,401 5,556	77.8 53.8 53.0 53.7 53.5 45.1 58.8 31.4 38.6 26.8 26.4 17.0 3.6 2.2 2.1 2.6 9.0 1,6 8.0 1.0 0.7 3.5 0.2 492.4 427.4 Avg/G 282.0	Porter Wilson Totals Opponents KICKOFFS Player Charlie Ham Todd Pelino Jackson Hubbard Totals Opponents PUNT RETURNS Player Sahmir Hagans Jalon Calhoun Totals Opponents KICKOFF RETUR Player Jaylen Stinson Jontavis Robertson Rocky Shelton II Terry Moore Jalon Calhoun Sahmir Hagans Totals Opponents INTERCEPTION F Player Shaka Heyward	46 46:55 i	1,984 1,984 1,984 2,234 Y, 3,8,8 1,0 2, 5,0 3,1 13 13 No. 15 6 3 3 2 2 2 3 1 3 1 1 1 1 1 1 1 1 1 1 1 1	43.1 43.1 40.6 ds 807 021 49	64 64 64 60 61.4 60.1 62.3 61.2 58.6 Yds 146 113 259 74 Yds 380 130 12 57 26 40 645 533 Yds 8	3 3 4 TB 41 0 45 22	16 16 18 0B 1 1 0 2 0 Avg 36.5 12.6 19.9 5.7 Avg 25.3 21.7 4.0 19.0 13.0 20.0 8 17.2	16 16 16 Retn 31 31 32
Jaion Calhoun Riley Leonard Jordan Moore Jordan Moore Jordan Waters Jaquez Moore Sahmir Hagans Jaylen Coleman Jaylen Stinson Eli Pancol Jontavis Robertson Terry Moore Nicky Dalmolin Cole Finney Brandon Johnson Datrone Young Darrell Harding Jr. Luca Diamont Malik Bowen-Sims Eric Weatherly Rocky Shelton II RaShawn Allen Shaka Heyward Nick Lampert Darius Joiner Henry Belin IV TEAM Totals Opponents TOTAL OFFENSE Player	13 13 13 13 11 13 9 12 8 10 13 13 12 8 10 12 12 12 12 12 12 12 12 13 11 13 13 13 13 14 15 16 17 18 18 18 18 18 18 18 18 18 18 18 18 18	0 699 33 566 508 0 0 0 128 0 0 0 0 0 0 0 0 0 0 0 0 0 0 0 0 0 0 0	873 0 656 106 81 400 49 0 347 191 26 170 47 0 0 21 18 18 0 0 7 0 0 3,010 3,345	113 0 0 0 0 146 0 0 0 0 0 0 0 0 0 0 0 0 0	26 0 0 0 0 0 0 0 0 130 57 0 0 0 0 0 0 0 0 0 0 0 0 0	0 0 0 0 0 0 0 0 0 0 0 0 0 0 0 0 0 0 0	1,012 699 689 672 589 586 529 408 347 321 211 170 47 29 25 21 18 18 16 12 9 8 7 3 -16 -29 6,401 5,556	77.8 53.8 53.0 53.0 51.7 53.5 45.1 58.8 31.4 38.6 26.8 26.4 17.0 3.6 2.2 2.1 2.6 9.0 1.6 8.0 1.0 0.7 3.5 0.2 -16.0 -2.2 492.4 427.4 Avg/G 282.0 43.5	Porter Wilson Totals Opponents KICKOFFS Player Charlie Ham Todd Pelino Jackson Hubbard Totals Opponents PUNT RETURNS Player Sahmir Hagans Jalon Calhoun Totals Opponents KICKOFF RETUR Player Jaylen Stinson Jontavis Robertson Rocky Shelton II Terry Moore Jalon Calhoun Sahmir Hagans Totals Opponents INTERCEPTION F Player Shaka Heyward Jaylen Stinson	46 46:55 i	1,984 1,984 1,984 2,234 Y, 3,8 1,0 2,2 5,0 3,1 13 13 13 13 13 13 13 13 13 13 13 13 13	43.1 43.1 40.6 ds 807 021 49	64 64 64 60 61.4 60.1 62.3 61.2 58.6 Yds 146 113 2259 74 Yds 380 130 12 57 26 40 645 533 Yds 8 8	3 3 4 TB 41 0 45 22	16 16 18 0B 1 1 0 2 0 Avg 36.5 12.6 19.9 5.7 Avg 25.3 21.7 4.0 19.0 13.0 20.0 20.8 17.2	16 16 16 Retn 31 32
Jaion Calhoun Riley Leonard Jordan Moore Jordan Waters Jaquez Moore Sahmir Hagans Jaylen Coleman Jaylen Stinson Eli Pancol Jontavis Robertson Terry Moore Nicky Dalmolin Cole Finney Brandon Johnson Datrone Young Darrell Harding Jr. Luca Diamont Malik Bowen-Sims Eric Weatherly Rocky Shelton II RaShawn Allen Shaka Heyward Nick Lampert Darius Joiner Henry Belin IV TEAM Totals Opponents TOTAL OFFENSE Player Riley Leonard Jordan Waters	13 13 13 11 13 9 12 8 10 13 13 12 8 10 13 12 8 12 11 2 12 12 13 13 13 11 13 13 13 14 15 16 17 18 18 18 18 18 18 18 18 18 18 18 18 18	0 699 33 566 508 0 0 0 0 0 0 0 0 0 0 0 0 0 0 0 0 0 0	873 0 656 106 81 400 49 0 347 191 26 170 47 0 0 21 18 18 0 0 0 7 0 0 3,347 91 26 170 47 0 0 21 18 18 18 18 18 18 18 18 18 1	113 0 0 0 0 146 0 0 0 0 0 0 0 0 0 0 0 0 0	26 0 0 0 0 0 0 0 0 130 57 0 0 0 0 0 0 0 0 0 0 0 0 0	0 0 0 0 0 0 0 0 0 0 0 0 0 0 0 0 0 0 0	1,012 699 689 672 589 586 529 408 347 321 211 170 47 29 25 18 18 16 12 9 8 7 3 -16 -29 6,401 5,556	77.8 53.8 53.0 53.7 53.5 45.1 58.8 31.4 38.6 26.8 26.4 17.0 3.6 2.2 2.1 2.6 9.0 1,6 8.0 1.0 0.7 3.5 0.2 492.4 427.4 Avg/G 282.0	Porter Wilson Totals Opponents KICKOFFS Player Charlie Ham Todd Pelino Jackson Hubbard Totals Opponents PUNT RETURNS Player Sahmir Hagans Jalon Calhoun Totals Opponents KICKOFF RETUR Player Jaylen Stinson Jontavis Robertson Rocky Shelton II Terry Moore Jalon Calhoun Sahmir Hagans Totals Opponents INTERCEPTION I Player Shaka Heyward Jaylen Stinson Darius Joiner	46 46:55 i	1,984 1,984 2,234 Y, 3,8 1,1, 2,2 5,1, 3,1, No. 4 9 13 13 13 No. 15 6 6 3 3 2 2 2 3 11 3 11 11 11 11 11 11 11 11 11 11 11	43.1 43.1 40.6 ds 807 021 49	64 64 64 60 61.4 60.1 62.3 61.2 58.6 Yds 146 113 259 74 Yds 380 130 12 57 26 40 645 533 Yds 8 8 8 8 8 8 8 8 8 8 8 8 8	3 3 4 TB 41 0 45 22	16 16 18 0B 1 1 0 2 0 36.5 12.6 19.9 5.7 4.0 19.0 20.0 20.8 17.2 4.0 14.0 1.5	16 16 16 Retn 31 31 32
Jalon Calhoun Riley Leonard Jordan Moore Jordan Moore Jordan Waters Jaquez Moore Sahmir Hagans Jaylen Coleman Jaylen Stinson Eli Pancol Jontavis Robertson Terry Moore Nicky Dalmolin Cole Finney Brandon Johnson Datrone Young Darrell Harding Jr. Luca Diamont Malik Bowen-Sims Eric Weatherly Rocky Shelton II RaShawn Allen Shaka Heyward Nick Lampert Darius Joiner Henry Belin IV TEAM Totals Opponents TOTAL OFFENSE Player Riley Leonard Jordan Waters Jaquez Moore Jaylen Coleman Terry Moore	13 13 13 13 11 13 9 12 8 10 13 13 12 8 2 11 2 12 2 12 2 13 1 13 13 13 13 13 13 13 13 13 14 15 16 17 18 18 18 18 18 18 18 18 18 18 18 18 18	0 699 33 566 508 0 0 0 0 128 0 0 0 0 0 0 0 0 0 0 0 0 0 0 0 0 0 0 0	873 0 656 106 81 400 49 0 347 191 26 170 47 0 0 21 18 18 0 0 0 7 0 0 3,010 3,345	113 0 0 0 0 146 0 0 0 0 0 0 0 0 0 0 0 0 0	26 0 0 0 0 0 0 0 130 57 0 0 0 0 0 0 0 0 0 0 0 0 0	0 0 0 0 0 0 0 0 0 0 0 0 0 0 0 0 0 0 0	1,012 699 689 689 586 529 408 347 321 211 170 47 29 25 21 18 16 12 9 8 7 3 -16 -29 6,401 5,556	77.8 53.8 53.0 53.7 53.5 45.1 58.8 31.4 38.6 26.8 26.4 17.0 3.6 2.2 2.1 2.6 8.0 1.0 1.0 1.0 1.0 1.0 2.2 492.4 427.4 Avg/G 282.0 43.5 46.2 283.3 16.0	Porter Wilson Totals Opponents KICKOFFS Player Charlie Ham Todd Pelino Jackson Hubbard Totals Opponents PUNT RETURNS Player Sahmir Hagans Jalon Calhoun Totals Opponents KICKOFF RETUR Player Jaylen Stinson Jontavis Robertson Rocky Shelton II Terry Moore Jalon Calhoun Sahmir Hagans Totals Opponents INTERCEPTION F Player Shaka Heyward Jaylen Stinson Darius Joiner Brandon Johnson	46 46:55 i	1,984 1,984 1,984 2,234 Y, 3,8 1,0 2,2 5,0 3,1 13 13 13 13 13 13 13 13 13 13 13 13 13	43.1 43.1 40.6 ds 807 021 49	64 64 64 60 61.4 60.1 62.3 61.2 58.6 Yds 146 113 259 74 Yds 380 130 12 57 26 40 645 533 Yds 8 8 9 9 9 9 9 9 9 9 9 9 9 9 9	3 3 4 TB 41 0 45 22	16 16 18 0B 1 1 0 2 0 36.5 12.6 19.9 5.7 4.0 19.0 13.0 20.0 20.8 17.2 4.0 14.0 1.5 14.5	16 16 16 Retn
Jaion Calhoun Riley Leonard Jordan Moore Jordan Waters Jaquez Moore Sahmir Hagans Jaylen Coleman Jaylen Stinson Eli Pancol Jontavis Robertson Terry Moore Nicky Dalmolin Cole Finney Brandon Johnson Datrone Young Darrell Harding Jr. Luca Diamont Malik Bowen-Sims Eric Weatherly Rocky Shelton II RaShawn Allen Shaka Heyward Nick Lampert Darius Joiner Henry Belin IV TEAM Totals Opponents TOTAL OFFENSE Player Riley Leonard Jordan Waters Jaquez Moore Jaylen Coleman Terry Moore Jordan Moore	13 13 13 11 13 11 13 9 12 8 10 13 13 12 2 11 2 2 11 13 13 13 12 2 11 13 13 13 11 13 13 13 14 15 16 17 18 18 18 18 18 18 18 18 18 18 18 18 18	0 699 33 566 508 0 0 0 0 0 0 0 0 0 0 0 0 0 0 0 0 0 0	873 0 656 106 81 400 49 0 347 191 26 170 47 0 0 21 18 18 0 0 7 0 0 3,010 3,345	113 0 0 0 0 146 0 0 0 0 0 0 0 0 0 0 0 0 0	26 0 0 0 0 0 0 0 0 130 57 0 0 0 0 0 0 0 0 0 0 0 0 0	0 0 0 0 0 0 0 0 0 0 0 0 0 0 0 0 0 0 0	1,012 699 689 689 586 529 408 347 321 211 170 47 29 25 21 18 18 16 12 9 8 7 3 -16 -29 6,401 5,556	77.8 53.8 53.0 53.0 51.7 53.5 45.1 58.8 31.4 38.6 26.8 26.4 17.0 3.6 2.2 2.1 2.6 9.0 1.6 8.0 1.0 0.7 3.5 0.2 -16.0 -2.2 492.4 427.4 Avg/G 282.0 43.5 46.2 53.3 16.0 2.5	Porter Wilson Totals Opponents KICKOFFS Player Charlie Ham Todd Pelino Jackson Hubbard Totals Opponents PUNT RETURNS Player Sahmir Hagans Jalon Calhoun Totals Opponents KICKOFF RETUR Player Jaylen Stinson Jontavis Robertson Rocky Shelton II Terry Moore Jalon Calhoun Sahmir Hagans Totals Opponents INTERCEPTION I Player Shaka Heyward Jaylen Stinson Darius Joiner	46 46:55 i	1,984 1,984 2,234 Yi 3,8 1,1, 2,2 5,1 3,3 No. 4 9 13 13 13 13 13 13 13 13 13 13 13 13 13	43.1 43.1 40.6 ds 807 021 49	64 64 64 60 61.4 60.1 62.3 61.2 58.6 Yds 146 113 259 74 Yds 380 130 12 57 26 40 645 533 Yds 8 8 8 8 8 8 8 8 8 8 8 8 8	3 3 4 TB 41 0 45 22	16 16 18 0B 1 1 0 2 0 36.5 12.6 19.9 5.7 4.0 19.0 20.0 20.8 17.2 4.0 14.0 1.5	16 16 16 Retn 31 31 32
Jaion Calhoun Riley Leonard Jordan Moore Jordan Waters Jaquez Moore Sahmir Hagans Jaylen Coleman Jaylen Stinson Eli Pancol Jontavis Robertson Terry Moore Nicky Dalmolin Cole Finney Brandon Johnson Datrone Young Darrell Harding Jr. Luca Diamont Malik Bowen-Sims Eric Weatherly Rocky Shelton II RaShawn Allen Shaka Heyward Nick Lampert Darius Joiner Henry Belin IV TEAM Totals Opponents TOTAL OFFENSE Player Riley Leonard Jordan Waters Jaquez Moore Jaylen Coleman Terry Moore Henry Belin IV	13 13 13 11 13 9 12 8 10 13 13 12 8 8 2 11 2 12 2 13 1 13 13 13 11 2 12 8 6 13 13 13 11 13 13 13 14 15 16 17 18 18 18 18 18 18 18 18 18 18 18 18 18	0 699 33 566 508 0 0 0 0 0 0 0 0 0 0 0 0 0 0 0 0 0 0	873 0 656 106 81 400 49 0 347 191 26 170 47 0 0 21 18 18 0 0 0 7 0 0 3,010 3,345	113 0 0 0 0 146 0 0 0 0 0 0 0 0 0 0 0 0 0	26 0 0 0 0 0 0 0 0 130 57 0 0 0 0 0 0 0 0 0 0 0 0 0	0 0 0 0 0 0 0 0 0 0 0 0 0 0 0 0 0 0 0	1,012 699 689 689 586 529 408 347 321 211 170 47 29 25 21 18 18 16 12 9 6,401 5,556 Total 666 508 480 128 33 27	77.8 53.8 53.0 53.0 51.7 53.5 45.1 58.8 31.4 38.6 26.8 26.4 17.0 3.6 2.2 2.1 2.6 8.0 1.0 0.7 3.5 0.2 -16.0 -2.2 492.4 427.4 Avg/G 282.0 43.5 46.2 53.3 16.0 2.5 27.0	Porter Wilson Totals Opponents KICKOFFS Player Charlie Ham Todd Pelino Jackson Hubbard Totals Opponents PUNT RETURNS Player Sahmir Hagans Jalon Calhoun Totals Opponents KICKOFF RETUR Player Jaylen Stinson Jontavis Robertson Rocky Shelton II Terry Moore Jalon Calhoun Sahmir Hagans Totals Opponents INTERCEPTION F Player Shaka Heyward Jaylen Stinson Darius Joiner Brandon Johnson Datrone Young	46 46:55 i	1,984 1,984 2,234 Yr. 3,8 1,1,1,2 5,6 3,1,1 No. 4 9 13 13 13 13 13 13 13 13 13 13 13 13 13	43.1 43.1 40.6 ds 807 021 49	64 64 64 60 Avg 61.4 60.1 62.3 61.2 58.6 Yds 146 113 259 74 Yds 130 12 57 26 40 645 533 Yds 8 8 28 29 25	3 3 4 TB 41 4 0 45 22	16 16 18 0B 1 1 0 2 0 Avg 36.5 12.6 19.9 5.7 Avg 25.3 21.7 4.0 19.0 13.0 20.0 20.8 17.2 Avg 4.0 14.5 15.5 16.5 17.5	16 16 16 Retn 31 31 32
Jaion Calhoun Riley Leonard Jordan Moore Jordan Waters Jaquez Moore Sahmir Hagans Jaylen Coleman Jaylen Stinson Eli Pancol Jontavis Robertson Terry Moore Nicky Dalmolin Cole Finney Brandon Johnson Datrone Young Darrell Harding Jr. Luca Diamont Malik Bowen-Sims Eric Weatherly Rocky Shelton II RaShawn Allen Shaka Heyward Nick Lampert Darius Joiner Henry Belin IV TEAM Totals Opponents TOTAL OFFENSE Player Riley Leonard Jordan Waters Jaquez Moore Jaylen Coleman Terry Moore Jordan Moore Henry Belin IV Eric Weatherly	13 13 13 11 13 9 12 8 10 13 13 12 8 8 2 11 2 12 2 12 2 13 13 13 11 2 12 8 10 11 13 13 13 14 15 16 17 18 18 18 18 18 18 18 18 18 18 18 18 18	0 699 33 566 508 0 0 0 0 0 0 0 0 0 0 0 0 0 0 0 0 0 0	873 0 656 106 81 400 49 0 347 191 26 170 47 0 0 21 18 18 0 0 0 7 0 0 3,010 3,345	113 0 0 0 0 146 0 0 0 0 0 0 0 0 0 0 0 0 0	26 0 0 0 0 0 40 0 130 57 0 0 0 0 0 0 0 0 0 0 0 0 0 0 0 0 0 0	0 0 0 0 0 0 0 0 0 0 0 0 0 0 0 0 0 0 0	1,012 699 689 687 589 586 529 408 347 321 211 170 47 29 25 21 18 18 16 12 9 8 7 3 -16 -29 6,401 5,556	77.8 53.8 53.0 53.7 53.5 45.1 58.8 31.4 38.6 26.8 26.4 17.0 3.6 2.2 2.1 2.6 8.0 1.0 0.7 3.5 0.2 492.4 427.4 Avg/G 282.0 43.5 46.2 53.3 16.0 2.5 27.0 8.0	Porter Wilson Totals Opponents KICKOFFS Player Charlie Ham Todd Pelino Jackson Hubbard Totals Opponents PUNT RETURNS Player Sahmir Hagans Jalon Calhoun Totals Opponents KICKOFF RETUR Player Jaylen Stinson Jontavis Robertson Rocky Shelton II Terry Moore Jalon Calhoun Sahmir Hagans Totals Opponents INTERCEPTION F Player Shaka Heyward Jaylen Stinson Darius Joiner Brandon Johnson Datrone Young Chandler Rivers	46 46:55 i	1,984 1,984 1,984 2,234 Y, 3,8 1,0 2,2 5,0 3,1 13 13 No. 15 6 3 3 2 2 2 3 3 1,0 1,0 1,0 1,0 1,0 1,0 1,0 1,0 1,0 1,0	43.1 43.1 40.6 ds 807 021 49	64 64 64 66 60.1 62.3 61.2 58.6 Yds 146 113 259 74 Yds 380 130 12 57 26 40 645 533 Yds 8 8 28 3 29 25 0	3 3 4 TB 41 0 45 22	16 16 18 0B 1 1 0 2 0 Avg 36.5 12.6 19.9 5.7 Avg 25.3 21.7 4.0 13.0 20.0 20.0 20.0 21.2 4.0 14.0 15.5 14.5 14.0 15.5 14.0 15.5 16.0 17.0	16 16 16 Retn
Jaion Calhoun Riley Leonard Jordan Moore Jordan Waters Jaquez Moore Sahmir Hagans Jaylen Coleman Jaylen Stinson Eli Pancol Jontavis Robertson Terry Moore Nicky Dalmolin Cole Finney Brandon Johnson Datrone Young Darrell Harding Jr. Luca Diamont Malik Bowen-Sims Eric Weatherly Rocky Shelton II RaShawn Allen Totals Opponents TOTAL OFFENSE Player Riley Leonard Jordan Waters Jaquez Moore Jordan Moore Henry Belin IV Terry Moore Jordan Moore Henry Belin IV Fice Weatherly Rocky Shelton II Rashawn Allen	13 13 13 13 11 13 9 12 8 10 13 13 12 8 2 11 2 12 2 12 2 13 1 13 13 13 13 13 13 13 13 14 15 16 17 18 18 18 18 18 18 18 18 18 18 18 18 18	0 699 33 566 508 0 0 0 0 0 0 0 0 0 0 0 0 0 0 0 0 0 0	873 0 656 106 81 400 49 0 347 191 26 170 47 0 0 21 18 18 0 0 0 7 0 0 3 7 0 0 3 47 5 6 9 6 9 6 9 7 8 8 8 8 8 9 9 9 9 9 9 9 9 9 9 9 9 9	113 0 0 0 0 0 146 0 0 0 0 0 0 0 0 0 0 0 0 0	26 0 0 0 0 0 0 0 130 57 0 0 0 0 0 0 0 0 0 0 0 0 0	0 0 0 0 0 0 0 0 0 0 0 0 0 0 0 0 0 0 0	1,012 699 689 672 589 586 529 408 347 321 211 170 47 29 25 21 18 16 12 9 8 7 3 -16 -29 6,401 5,556	77.8 53.8 53.0 53.5 45.1 58.8 31.4 38.6 26.8 26.4 17.0 3.6 2.2 2.1 2.6 8.0 1.0 1.0 1.0 1.0 1.0 1.0 2.2 2.16.2 492.4 427.4 Avg/G 282.0 43.5 46.2 2.5 3.3 16.0 2.5 2.7 2.0 8.0 1.0	Porter Wilson Totals Opponents KICKOFFS Player Charlie Ham Todd Pelino Jackson Hubbard Totals Opponents PUNT RETURNS Player Sahmir Hagans Jalon Calhoun Totals Opponents KICKOFF RETUR Player Jaylen Stinson Jontavis Robertson Rocky Shelton II Terry Moore Jalon Calhoun Sahmir Hagans Totals Opponents INTERCEPTION I Player Shaka Heyward Jaylen Stinson Darius Joiner Brandon Johnson Darius Joiner Brandon Johnson Dartone Young Chandler Rivers Totals	46 46:55 i	1,984 1,984 1,984 2,234 Y, 3,8 1,1, 2,2 5,0 3,1 No. 4 9 13 13 13 No. 2 2 2 31 31 31 No. 2 2 2 1,1 1,1 1,1 1,1 1,1 1,1 1,1 1,1 1,	43.1 43.1 40.6 ds 807 021 49	64 64 64 60 61.4 60.1 62.3 61.2 58.6 Yds 146 113 259 74 Yds 380 130 12 57 26 40 645 533 Yds 8 8 8 8 8 9 9 9 9 9 9 9 9 9 9 9 9 9	3 3 4 TB 41 0 45 22	16 16 18 0B 1 1 0 2 0 Avg 36.5 12.6 19.9 5.7 Avg 25.3 21.7 4.0 19.0 20.	16 16 16 Retn 31 31 32
Jaion Calhoun Riley Leonard Jordan Moore Jordan Waters Jaquez Moore Sahmir Hagans Jaylen Coleman Jaylen Stinson Eli Pancol Jontavis Robertson Terry Moore Nicky Dalmolin Cole Finney Brandon Johnson Datrone Young Darrell Harding Jr. Luca Diamont Malik Bowen-Sims Eric Weatherly Rocky Shelton II RaShawn Allen Shaka Heyward Nick Lampert Darius Joiner Henry Belin IV TEAM Totals Opponents TOTAL OFFENSE Player Riley Leonard Jordan Waters Jaquez Moore Jordan Moore Henry Belin IV Eric Weatherly Rosey Shelton II Ropponents	13 13 13 11 13 11 13 9 12 8 10 13 13 12 2 11 12 2 11 13 13 13 11 12 2 11 13 13 13 11 13 13 14 15 16 17 18 18 18 18 18 18 18 18 18 18 18 18 18	0 699 33 566 508 0 0 0 0 0 0 0 0 0 0 0 0 0 0 0 0 0 0	873 0 656 106 81 400 49 0 347 191 26 170 47 0 0 21 18 18 0 0 0 7 0 0 3,010 3,345	113 0 0 0 0 146 0 0 0 0 0 0 0 0 0 0 0 0 0	26 0 0 0 0 0 0 0 0 130 57 0 0 0 0 0 0 0 0 0 0 0 0 0	0 0 0 0 0 0 0 0 0 0 0 0 0 0 0 0 0 0 0	1,012 699 689 689 586 529 408 347 321 211 170 47 29 25 21 18 18 16 12 9 6,401 5,556 cotal 666 5508 480 128 33 27 16 9 -29	77.8 53.8 53.0 53.0 51.7 53.5 45.1 58.8 31.4 38.6 26.8 26.4 17.0 3.6 2.2 2.1 2.6 9.0 1.0 1.0 0.7 3.5 0.2 -16.0 -2.2 492.4 427.4 Avg/G 282.0 43.5 46.2 53.3 16.0 2.5 27.0 8.0 0 -2.2	Porter Wilson Totals Opponents KICKOFFS Player Charlie Ham Todd Pelino Jackson Hubbard Totals Opponents PUNT RETURNS Player Sahmir Hagans Jalon Calhoun Totals Opponents KICKOFF RETUR Player Jaylen Stinson Jontavis Robertson Rocky Shelton II Terry Moore Jalon Calhoun Sahmir Hagans Totals Opponents INTERCEPTION I Player Shaka Heyward Jaylen Stinson Darius Joiner Brandon Johnson Darius Joiner Brandon Johnson Dartone Young Chandler Rivers Totals	46 46:55 i	1,984 1,984 1,984 2,234 Y, 3,8 1,1, 2,2 5,0 3,1 No. 4 9 13 13 13 No. 2 2 2 31 31 31 No. 2 2 2 1,1 1,1 1,1 1,1 1,1 1,1 1,1 1,1 1,	43.1 43.1 40.6 ds 807 021 49	64 64 64 60 61.4 60.1 62.3 61.2 58.6 Yds 146 113 259 74 Yds 380 130 12 57 26 40 645 533 Yds 8 8 8 8 8 9 9 9 9 9 9 9 9 9 9 9 9 9	3 3 4 TB 41 0 45 22	16 16 18 0B 1 1 0 2 0 Avg 36.5 12.6 19.9 5.7 Avg 25.3 21.7 4.0 19.0 20.	16 16 16 Retn 31 31 32
Jaion Calhoun Riley Leonard Jordan Moore Jordan Waters Jaquez Moore Sahmir Hagans Jaylen Coleman Jaylen Stinson Eli Pancol Jontavis Robertson Terry Moore Nicky Dalmolin Cole Finney Brandon Johnson Datrone Young Darrell Harding Jr. Luca Diamont Malik Bowen-Sims Eric Weatherly Rocky Shelton II RaShawn Allen Totals Opponents TOTAL OFFENSE Player Riley Leonard Jordan Waters Jaquez Moore Jordan Moore Henry Belin IV Terry Moore Jordan Moore Henry Belin IV Fice Weatherly Rocky Shelton II Rashawn Allen	13 13 13 13 11 13 9 12 8 10 13 13 12 8 2 11 2 12 2 12 2 13 1 13 13 13 13 13 13 13 13 14 15 16 17 18 18 18 18 18 18 18 18 18 18 18 18 18	0 699 33 566 508 0 0 0 0 0 0 0 0 0 0 0 0 0 0 0 0 0 0	873 0 656 106 81 400 49 0 347 191 26 170 47 0 0 21 18 18 0 0 0 7 0 0 3,010 3,345 8 8 12 33 -1 16 9 -2 4 2,3	113 0 0 0 0 146 0 0 0 0 0 0 0 0 0 0 0 0 0	26 0 0 0 0 0 0 0 130 57 0 0 0 0 0 0 0 0 0 0 0 0 0	0 0 0 0 0 0 0 0 0 0 0 0 0 0 0 0 0 0 0	1,012 699 689 672 589 586 529 408 347 321 211 170 47 29 25 21 18 16 12 9 8 7 3 -16 -29 6,401 5,556	77.8 53.8 53.0 53.5 45.1 58.8 31.4 38.6 26.8 26.4 17.0 3.6 2.2 2.1 2.6 8.0 1.0 1.0 1.0 1.0 1.0 1.0 2.2 2.16.2 492.4 427.4 Avg/G 282.0 43.5 46.2 2.5 3.3 16.0 2.5 2.7 2.0 8.0 1.0	Porter Wilson Totals Opponents KICKOFFS Player Charlie Ham Todd Pelino Jackson Hubbard Totals Opponents PUNT RETURNS Player Sahmir Hagans Jalon Calhoun Totals Opponents KICKOFF RETUR Player Jaylen Stinson Jontavis Robertson Rocky Shelton II Terry Moore Jalon Calhoun Sahmir Hagans Totals Opponents INTERCEPTION I Player Shaka Heyward Jaylen Stinson Darius Joiner Brandon Johnson Darius Joiner Brandon Johnson Dartone Young Chandler Rivers Totals	46 46:55 i	1,984 1,984 1,984 2,234 Y, 3,8 1,1, 2,2 5,0 3,1 No. 4 9 13 13 13 No. 2 2 2 31 31 31 No. 2 2 2 1,1 1,1 1,1 1,1 1,1 1,1 1,1 1,1 1,	43.1 43.1 40.6 ds 807 021 49	64 64 64 60 61.4 60.1 62.3 61.2 58.6 Yds 146 113 259 74 Yds 380 130 12 57 26 40 645 533 Yds 8 8 8 8 8 9 9 9 9 9 9 9 9 9 9 9 9 9	3 3 4 TB 41 0 45 22	16 16 18 0B 1 1 0 2 0 Avg 36.5 12.6 19.9 5.7 Avg 25.3 21.7 4.0 19.0 20.	16 16 16 Retn 31 31 32

Blk

Blkd

YdLn

Long

0 0 2

TD

Saf

Lg

50+

Net

39.7

TD

TD

TD

DEFENSE													
Player	G	Solo	Asst	Total	TFL/Yds	Sacks/Yds	Int/Yds	PBU	QBH	FR	FF	Blk	Saf
1 Darius Joiner	13	62	35	97	8-36	4-29	2-3	5	5	1-0	2		
42 Shaka Heyward	12	48	45	93	6-30	2-18	2-8	6	1	2-26			
2 Jaylen Stinson	13	44	30	74	1.5-2	1-1	2-28	1	1	1-0	1		
35 Cam Dillon	13	29	32	61	5-44	3-37		1		1-0	2		
30 Brandon Johnson	13	30	25	55	7.5-45	5.5-43	2-29	7	4	2-0	2		
O Chandler Rivers	13	33	19	52	2-6	0.5-3	1-0	6	2			1	
5 Datrone Young	12	30	15	45	1-4		1-25	7		1-0			
8 Dorian Mausi	11	19	25	44	1-1	•		1	1				
26 Joshua Pickett	13	25	16	41	1-4	1-4	•	7		•			
90 DeWayne Carter	13	21	15	36	11-62	5.5-33		4	6	3-12	3		
59 Michael Reese	13	11	17	28	1-2	•		2	4				-
19 Vincent Anthony Jr.	13	14	14	28	2.5-14	0.5-4		2	3	1-0			
55 Ja'Mion Franklin	13	8	18	26	3.5-20	3-20		5	2	1-0			-
94 R.J. Oben	13	11	9	20	6.5-26	4.5-23			10		2		
12 Tre Freeman	12	9	11	20	1.5-7	1-7							
93 Anthony Nelson, Jr.	10	7	8	15	2-10			1	2	1-0	1		
92 Aeneas Peebles	13	8	7	15	2-10	1.5-9		1	6		1		
36 Nick Morris Jr.	6	4	9	13	0.5-1				_				
40 Ryan Smith	13	7	6	13	3-16	2-14					1	1	
11 Isaiah Fisher-Smith	12	7	4	11	1-7								
13 Tony Davis	7	5	5	10				2					
43 Rocky Shelton II	12	7	3	10	1-22	•		-	•		•		
17 Da'Quan Johnson	7	5	3	8									
15 Placide Djungu-Sungu	7	4	4	8									
74 Michael Larbie	7	1	6	7	1-3	0.5-2							
96 Aaron Hall	9	2	3	5	0.5-1	0.5-1							<u>-</u>
14 Trent Broadnax	6	3		3									
34 Sayyid Stevens	3	1	1	2									
54 Jason Hoffman	9		2	2			· · · · · · · · · · · · · · · · · · ·						
23 Terry Moore	8	1	-	2				<u> </u>	<u> </u>	1-0			<u>_</u>
8 Jordan Moore	13	1	1	2									
19 Travis Bates	4		2						<u> </u>				<u>_</u>
44 Charlie Ham	10	1		1							1		
25 Rashawn Allen	9		1	1		<u> </u>						<u> </u>	
4 Cameron Bergeron	8	1		1						1-0	1		
95 Trey Brown III	1		1	1									
1 Jontavis Robertson	12	1		1									
6 Eli Pancol	9		1	1									
18 Malik Bowen-Sims	11	1	· .	1									
28 Dylan Merrell	10	<u>.</u>	.	<u> </u>				_				<u> </u>	<u>-</u>
18 Jeremiah Hasley	5	<u> </u>	.	<u> </u>				.	<u> </u>		<u> </u>	<u> </u>	
Totals	13	462	394	856	70-373	36-248	10-93	59	48	16-38	17	2	<u> </u>
Opponents	13	447	460	907	51-173	17-107	6-23	51	37	4-30	6	0	0
- PP - 1101110				,	VV		<u> </u>	<u> </u>	<u> </u>				

2022 STARTING LINEUPS

Offense	QB	RB	TE	WR	WR	WR/TE	LT	LG	C	RG	RT
TEMPLE	Leonard	Coleman	Dalmolin	Calhoun	Pancol	Moore, Jo. (WR)	Barton	McIntyre	Monk	Lytle	Harris
at Northwestern	Leonard	Waters	Dalmolin	Calhoun	Pancol	Moore, Jo. (WR)	Barton	McIntyre	Monk	Lytle	Harris
NORTH CAROLINA A&T	Leonard	Waters	Dalmolin	Calhoun	Pancol	Moore, Jo. (WR)	Barton	McIntyre	Monk	Lytle	Gelotte
at Kansas	Leonard	Waters	Dalmolin	Calhoun	Pancol	Finney (TE)	Barton	McIntyre	Burns	Monk	Gelotte
VIRGINIA*	Leonard	Coleman	Dalmolin	Calhoun	Pancol	Hagans (WR)	Barton	McIntyre	Monk	Lytle	Harris
at Georgia Tech*	Leonard	Waters	Dalmolin	J. Robertson	Pancol	Moore, Jo. (WR)	Barton	McIntyre	Monk	Lytle	Harris
NORTH CARLINA*	Leonard	Waters	Dalmolin	Calhoun	Pancol	Moore, Jo. (WR)	Barton	Lytle	Burns	Monk	Harris
at Miami*	Leonard	Waters	Dalmolin	Calhoun	Pancol	Moore, Jo. (WR)	Barton	Lytle	Burns	Monk	Harris
at Boston College*	Leonard	Waters	Dalmolin	Calhoun	Hagans	Moore, Jo. (WR)	Barton	Lytle	Burns	Monk	Harris
VIRGINIA TECH*	Leonard	Waters	Dalmolin	Calhoun	Hagans	Moore, Jo. (WR)	Barton	Lytle	Burns	Pickett, Ju.	Harris
at Pittsburgh*	Leonard	Waters	Finney	Calhoun	Hagans	Moore, Jo. (WR)	Barton	Lytle	Burns	Pickett, Ju.	Harris
WAKE FOREST*	Leonard	Coleman	Finney	Calhoun	Hagans	Moore, Jo. (WR)	Barton	Lytle	Burns	Pickett, Ju.	Harris
UCF	Leonard	Coleman	Finney	Calhoun	Hagans	Moore, Jo. (WR)	Barton	Lytle	Burns	Monk	Harris
	_										
Defense	DE/DT	DT	DT	DE/CB	MLB	WLB	СВ	N	S	S	СВ
TEMPLE	Anthony Jr. (DE)	Franklin	Carter	Oben (DE)	Heyward	Mausi	Pickett, Jo.	Johnson, B.	Stinson	Joiner	Young
TEMPLE at Northwestern								Johnson, B. Johnson, B.	Stinson Stinson		
TEMPLE	Anthony Jr. (DE)	Franklin Franklin Franklin	Carter Carter Carter	Oben (DE)	Heyward	Mausi	Pickett, Jo. Pickett, Jo. Pickett, Jo.	Johnson, B.	Stinson Stinson Stinson	Joiner	Young
TEMPLE at Northwestern	Anthony Jr. (DE) Anthony Jr. (DE)	Franklin Franklin	Carter Carter	Oben (DE) Oben (DE)	Heyward Heyward	Mausi Mausi	Pickett, Jo. Pickett, Jo.	Johnson, B. Johnson, B.	Stinson Stinson	Joiner Joiner	Young Young
TEMPLE at Northwestern NORTH CAROLINA A&T	Anthony Jr. (DE) Anthony Jr. (DE) Anthony Jr. (DE)	Franklin Franklin Franklin	Carter Carter Carter	Oben (DE) Oben (DE) Oben (DE)	Heyward Heyward Heyward	Mausi Mausi Dillon	Pickett, Jo. Pickett, Jo. Pickett, Jo.	Johnson, B. Johnson, B. Johnson, B.	Stinson Stinson Stinson	Joiner Joiner Joiner	Young Young Young
TEMPLE at Northwestern NORTH CAROLINA A&T at Kansas	Anthony Jr. (DE) Anthony Jr. (DE) Anthony Jr. (DE) Anthony Jr. (DE)	Franklin Franklin Franklin Franklin	Carter Carter Carter Carter	Oben (DE) Oben (DE) Oben (DE) Oben (DE)	Heyward Heyward Heyward Heyward	Mausi Mausi Dillon Mausi	Pickett, Jo. Pickett, Jo. Pickett, Jo. Pickett, Jo.	Johnson, B. Johnson, B. Johnson, B. Johnson, B.	Stinson Stinson Stinson Stinson	Joiner Joiner Joiner Joiner	Young Young Young Young
TEMPLE at Northwestern NORTH CAROLINA A&T at Kansas VIRGINIA*	Anthony Jr. (DE) Anthony Jr. (DE) Anthony Jr. (DE) Anthony Jr. (DE) Anthony Jr. (DE)	Franklin Franklin Franklin Franklin Franklin	Carter Carter Carter Carter Carter	Oben (DE) Oben (DE) Oben (DE) Oben (DE) Oben (DE) Oben (DE)	Heyward Heyward Heyward Heyward Heyward	Mausi Mausi Dillon Mausi Freeman	Pickett, Jo. Pickett, Jo. Pickett, Jo. Pickett, Jo. Pickett, Jo.	Johnson, B. Johnson, B. Johnson, B. Johnson, B. Johnson, B.	Stinson Stinson Stinson Stinson	Joiner Joiner Joiner Joiner Joiner	Young Young Young Young Young
TEMPLE at Northwestern NORTH CAROLINA A&T at Kansas VIRGINIA* at Georgia Tech*	Anthony Jr. (DE)	Franklin Franklin Franklin Franklin Franklin Franklin	Carter Carter Carter Carter Carter Carter	Oben (DE)	Heyward Heyward Heyward Heyward Heyward Heyward	Mausi Mausi Dillon Mausi Freeman Dillon	Pickett, Jo. Pickett, Jo. Pickett, Jo. Pickett, Jo. Pickett, Jo. Pickett, Jo.	Johnson, B. Johnson, B. Johnson, B. Johnson, B. Johnson, B. Johnson, B.	Stinson Stinson Stinson Stinson Stinson Stinson	Joiner Joiner Joiner Joiner Joiner Joiner	Young Young Young Young Young Young
TEMPLE at Northwestern NORTH CAROLINA A&T at Kansas VIRGINIA* at Georgia Tech* NORTH CAROLINA*	Anthony Jr. (DE)	Franklin Franklin Franklin Franklin Franklin Franklin Franklin	Carter Carter Carter Carter Carter Carter Carter Carter Carter	Oben (DE)	Heyward Heyward Heyward Heyward Heyward Heyward	Mausi Mausi Dillon Mausi Freeman Dillon Mausi	Pickett, Jo. Pickett, Jo. Pickett, Jo. Pickett, Jo. Pickett, Jo. Pickett, Jo. Pickett, Jo.	Johnson, B. Johnson, B. Johnson, B. Johnson, B. Johnson, B. Johnson, B. Johnson, B.	Stinson Stinson Stinson Stinson Stinson Stinson Stinson	Joiner Joiner Joiner Joiner Joiner Joiner Joiner	Young Young Young Young Young Young Young Young
TEMPLE at Northwestern NORTH CAROLINA A&T at Kansas VIRGINIA* at Georgia Tech* NORTH CAROLINA* at Miami*	Anthony Jr. (DE)	Franklin Franklin Franklin Franklin Franklin Franklin Franklin Franklin	Carter	Oben (DE)	Heyward Heyward Heyward Heyward Heyward Heyward Heyward Heyward	Mausi Mausi Dillon Mausi Freeman Dillon Mausi Mausi	Pickett, Jo. Pickett, Jo. Pickett, Jo. Pickett, Jo. Pickett, Jo. Pickett, Jo. Pickett, Jo. Pickett, Jo.	Johnson, B.	Stinson Stinson Stinson Stinson Stinson Stinson Stinson Stinson	Joiner Joiner Joiner Joiner Joiner Joiner Joiner Joiner Joiner	Young Young Young Young Young Young Young Young Young Rivers
TEMPLE at Northwestern NORTH CAROLINA A&T at Kansas VIRGINIA* at Georgia Tech* NORTH CAROLINA* at Miami* at Boston College*	Anthony Jr. (DE)	Franklin Franklin Franklin Franklin Franklin Franklin Franklin Franklin Franklin	Carter	Oben (DE)	Heyward	Mausi Mausi Dillon Mausi Freeman Dillon Mausi Mausi Mausi	Pickett, Jo. Rivers	Johnson, B.	Stinson Stinson Stinson Stinson Stinson Stinson Stinson Stinson Stinson Stinson	Joiner	Young Young Young Young Young Young Young Young Rivers Young
TEMPLE at Northwestern NORTH CAROLINA A&T at Kansas VIRGINIA* at Georgia Tech* NORTH CAROLINA* at Miami* at Boston College* VIRGINIA TECH*	Anthony Jr. (DE)	Franklin Franklin Franklin Franklin Franklin Franklin Franklin Franklin Franklin Franklin	Carter	Oben (DE)	Heyward	Mausi Mausi Dillon Mausi Freeman Dillon Mausi Mausi Mausi Dillon	Pickett, Jo. Rivers Rivers	Johnson, B.	Stinson Stinson Stinson Stinson Stinson Stinson Stinson Stinson Stinson Stinson Stinson	Joiner	Young Young Young Young Young Young Young Young Rivers Young Young

2022 ACC STANDINGS

ATLANTIC		ACC	GAMES		OVERALL					
Team	W	L	Home	Road	W	L	Home	Road	Neutral	
Clemson	8	0	4-0	4-0	11	3	6-1	4-1	1-1	
Florida State	5	3	2-2	3-1	10	3	5-2	5-1	0-0	
Louisville	4	4	3-1	1-3	8	5	5-1	2-4	1-0	
N.C. State	4	4	3-1	1-3	8	5	6-1	2-3	0-1	
Syracuse	4	4	3-1	1-3	7	6	5-2	2-3	0-1	
Wake Forest	3	5	2-2	1-3	8	5	5-2	2-3	1-0	
Boston College	2	6	1-3	1-3	3	9	2-4	1-5	0-0	

ATLANTIC		ACC	GAMES			OVERALL					
Team	W	L	Home	Road	W	L	Home	Road	Neutral		
North Carolina	6	2	2-2	4-0	9	5	3-3	6-0	0-2		
Duke	5	3	3-1	2-2	9	4	5-1	3-3	1-0		
Pittsburgh	5	3	3-1	2-2	9	4	5-2	3-2	1-0		
Georgia Tech	4	4	1-3	3-1	5	7	2-4	3-3	0-0		
Miami	3	5	0-4	3-1	5	7	2-5	3-2	0-0		
Virginia	1	6	1-2	0-4	3	7	2-4	1-3	0-0		
Virginia Tech	1	6	1-2	0-4	3	8	2-3	1-5	0-0		

2022 ACC BOWL RESULTS

Wasabi Bowl - Louisville 24, Cincinnati 7
Union Home Mortgage Gasparilla Bowl - Wake Forest 27, Missouri 17
Military Bowl - Duke 30, UCF 13
San Diego County Credit Union Holiday Bowl - No. 15 Oregon 28, North Carolina 27
Cheez-It Bowl - No. 13 Florida State 35, Oklahoma 32
Bad Boy Mowers Pinstripe Bowl - Minnesota 28, Syracuse 20
Duke's Mayo Bowl - Maryland 16, N.C. State 12
Tony the Tiger Sun Bowl - Pittsburgh 37, UCLA 35

2022 ACC AWARD RECIPIENTS

Capital One Orange Bowl - No. 6 Tennessee 31, No. 7 Clemson 14

Coach of the Year: Mike Elko, Duke

Player of the Year & Offensive Player of the Year: Drake Maye, North Carolina

Defensive Player of the Year: Calijah Kancey, Pittsburgh

Rookie of the Year & Offensive Rookie of the Year: Drake Maye, North Carolina

21

Defensive Rookie of the Year: Patrick Payton, Florida State

ALL-ACC

Firs	t Team Offense	
QB	Drake Maye, North Carolina	177
RB	Israel Abanikanda, Pittsburgh	187
RB	Will Shipley, Clemson,	164
WR	Zay Flowers, Boston College	184
WR	Josh Downs, North Carolina	184
WR	A.T. Perry, Wake Forest	167
TE	Oronde Gadsden, Syracuse	127
AP	Will Shipley, Clemson	166
OT.	Jordan McFadden, Clemson	159
OT.	Graham Barton, Duke	132
OG	Dillan Gibbons, Florida State	131
OG	Chandler Zavala, N.C. State	119 (tie)
OG	Marcus Minor, Pittsburgh	119 (tie)
С	Grant Gibson, N.C. State	132

Second Team Offense QB Jordan Travis, Florida State

ŲΦ	Juluali Ilavis, Fluilua State	70
RB	Sean Tucker, Syracuse	140
RB	Trey Benson, Florida State	137
WR	Jared Wayne, Pittsburgh	114
WR	Tyler Hudson, Louisville	109
WR	Johnny Wilson, Florida State	8
TE	Will Mallory, Miami	94
AP	Josh Downs, North Carolina	8
OT	Matthew Bergeron, Syracuse	114
OT	Robert Scott, Florida State	69
0G	Sean Maginn, Wake Forest	88
0G	Caleb Chandler, Louisville	8
С	Bryan Hudson, Louisville	57
	•	

Third Team Offense

QB	Sam Hartman, Wake Forest	82
RB	Henry Parrish, Jr., Miami	49
RB	Justice Ellison, Wake Forest	38
WR	Jalon Calhoun, Duke	68
WR	Antoine Green, North Carolina	56
WR	Keytaon Thompson, Virginia	50
TE	Davis Allen, Clemson	52
AP	Sean Tucker, Syracuse	64
OT.	Matt Goncalves, Pittsburgh	66
OT	Asim Richards, North Carolina	62
0G	D'Mitri Emmanuel, Florida State	57
0G	Jake Kradel, Pittsburgh	50
С	Will Putnam, Clemson	51

First Team Defense

DE	Jared Verse, Florida State	163
DE	Myles Murphy, Clemson	112
DT	Calijah Kancey, Pittsburgh	160
DT	Tyler Davis, Clemson	116
LB	Cedric Gray, North Carolina	128
LB	Yasir Abdullah, Louisville	116
LB	SirVocea Dennis, Pittsburgh	116
СВ	Aydan White, N.C. State	117
СВ	Anthony Johnson, Virginia	84
S	Kam Kinchens, Miami	139
S	Jammie Robinson, Florida State	129

Second Team Defense

K.J. Henry, Clemson	80
Donovan Ezeiruaku, Boston College	75
DeWayne Carter, Duke	95
Bryan Bresee, Clemson	61
Drake Thomas, N.C. State	108
Nick Jackson, Virginia	75
Ayinde Eley, Georgia Tech	70
Fentrell Cypress, Virginia	69
Storm Duck, North Carolina	65
Tanner Ingle, N.C. State	91
Erick Hallett II, Pittsburgh	83
	Donovan Ezeiruaku, Boston College DeWayne Carter, Duke Bryan Bresee, Clemson Drake Thomas, N.C. State Nick Jackson, Virginia Ayinde Eley, Georgia Tech Fentrell Cypress, Virginia Storm Duck, North Carolina Tanner Ingle, N.C. State

Third Team Defense

	u icuiii Deiciise	
DE	Yaya Diaby, Louisville	65
DE	Keion White, Georgia Tech	44
DT	Kobie Turner, Wake Forest	53
DT	Cory Durden, N.C. State	44
LB	Charlie Thomas, Georgia Tech	63
LB	Trenton Simpson, Clemson	58
LB	Mikel Jones, Syracuse	55
СВ	Kei'Trel Clark, Louisville	64
СВ	Tyrique Stevenson, Miami	42
S	Darius Joiner, Duke	63
S	LaMiles Brooks, Georgia Tech	47

Honorable Mention Offense

ЙR	Kiley Leonard, Duke	22
RB	Treshaun Ward, Florida State	31
RB	Tiyon Evans, Louisville	30
WR	Thayer Thomas, N.C. State	43
WR	Nate McCollum, Georgia Tech	37
WR	Kaleb Smith, Virginia Tech	22
WR	Jahmal Banks, Wake Forest	21
WR	Antonio Williams, Clemson	15
TE	Bryson Nesbit, North Carolina	44
TE	Marshon Ford, Louisville	27
AP	Jalon Calhoun, Duke	32
AP	Hassan Hall, Georgia Tech	18
OT	DeVonte Gordon, Wake Forest	38
OT_	Renato Brown, Louisville	32
OT	DJ Scaife, Jr., Miami	31
OT	Timothy McKay, N.C. State	30
OT	Silas Dzansi, Virginia Tech	21
OG	Walker Parks, Clemson	48
OG	Marcus Tate, Clemson	38
OG	Loic Ngassam Nya, Wake Forest	19
OG	Jalen Rivers, Miami	16
С	Michael Jurgens, Wake Forest	44
С	Corey Gaynor, North Carolina	26
C C C	Maurice Smith, Florida State	25
C	Jacob Monk, Duke	25

Jake Kradel, Pittsburgh

Honorable Mention Defense

DE	TyJuan Garbutt, Virginia Tech	3
DE	Akheem Mesidor, Miami	3
DE	Chico Bennett, Virginia	3
DE	Jasheen Davis, Wake Forest	2
DE	Deslin Alexandre, Pittsburgh	1
DE	Rondell Bothroyd, Wake Forest	1
DT	Fabien Lovett, Florida State	3
DT	Leonard Taylor III, Miami	3
DT	Aaron Faumui, Virginia	2
DT	Ruke Orhorhoro, Clemson	1
DT	Robert Cooper, Florida State	1
DT	Chibueze Onwuka, Boston College	1
DT	Ashton Gillotte, Louisville	1
LB	Jeremiah Trotter Jr., Clemson	Ę
LB	Isaiah Moore, N.C. State	4
LB	Ryan Smenda, Jr., Wake Forest	4
LB	Barrett Carter, Clemson	3
LB	Shaka Heyward, Duke	3
LB	Payton Wilson, N.C. State	2
LB	Dax Hollifield, Virginia Tech	2
LB	Momo Sanogo, Louisville	2
LB	Tatum Bethune, Florida State	1
LB	Power Echols, North Carolina	1
LB	Marlowe Wax, Syracuse	1
LB	Vinny DePalma, Boston College	1
СВ	Duce Chestnut, Syracuse	3
CB	Elijah Jones, Boston College	3
СВ	M.J. Devonshire, Pittsburgh	3
CB	Zamari Walton, Georgia Tech	2
CB	Garrett Williams, Syracuse	2
CB	Marquis Williams, Pittsburgh	2
CB	Sheridan Jones, Clemson	2
CB	Renardo Green, Florida State	2
CB	Nate Wiggins, Clemson	2
CB	Josh DeBerry, Boston College	2
CB	Mansoor Delane, Virginia Tech	1
CB	Tyler Baker-Williams, N.C. State	_1
S	Brandon Hill, Pittsburgh	3
S	Andrew Mukuba, Clemson	3
<u>S</u>	Ja'Had Carter, Syracuse	3
S	Jaiden Woodbey, Boston College	2
S	Brandon Johnson, Duke	2
S	Jalyn Phillips, Clemson	1

First Team Specialists

PK	Christopher Dunn, N.C. State	177
Р	Lou Hedley, Miami	133
SP	Will Shipley, Clemson	13

Second Team Specialists

PK	B.T. Potter, Clemson	86
Р	Daniel Sparks, Virginia	97
SP	M.J. Devonshire, Pittsburgh	89

Third Team Specialists

SP	Jalon Calhoun, Duke	74
P	Ben Kiernan, North Carolina	53
PK	James Turner, Louisville	72

Honorable Mention Specialists

PK_	Andres Borregales, Miami	17
P	Mark Vassett, Louisville	45
P	Porter Wilson, Duke	16
SP	Mycah Pittman, Florida State	59
SP	Tucker Holloway, Virginia Tech	26

2022 ACC TEAM STATISTICS

TOTAL OFFENSE	G	Run	Pass	Plays	Yds	PP	TD	PG
 North Carolina 	14	2149	4330	1034	6479	6.27	62	462.79
2. Florida St.	13	2783	3512	904	6295	6.96	61	484.23
3. Wake Forest	13	1696	4055	978	5751	5.88	60	442.38
4. Clemson	14	2491	3253	1026	5744	5.60	55	410.29
5. ▶Duke	13	2394	3010	884	5404	6.11	51	415.69
6. Louisville	13	2608	2672	886	5280	5.96	38	406.15
7. Pittsburgh	13	2374	2903	912	5277	5.79	43	405.92
8. Syracuse	13	1852	3020	816	4872	5.97	40	374.77
9. N.C. State	13	1479	2939	913	4418	4.84	31	339.85
10. Miami	12	1537	2868	827	4405	5.33	30	367.08
11. Georgia Tech	12	1592	2306	807	3898	4.83	23	324.83
12. Boston College	12	758	2965	803	3723	4.64	27	310.25
13. Virginia Tech	11	1212	2236	734	3448	4.70	24	313.45
14. Virginia	10	1231	2210	670	3441	5.14	20	344.10
DISCUING OFFENCE		A44	Vde	Ave	TD	DC		

RUSHING OFFENSE	G	Att	Yds	Avg	TD	PG
1. Florida St.	13	509	2783	5.47	33	214.08
2. Louisville	13	518	2608	5.03	25	200.62
3. ▶Duke	13	484	2394	4.95	31	184.15
4. Pittsburgh	13	521	2374	4.56	30	182.62
5. Clemson	14	546	2491	4.56	31	177.93
6. North Carolina	14	508	2149	4.20	24	153.50
7. Syracuse	13	444	1852	4.17	21	142.46
8. Georgia Tech	12	426	1592	3.74	13	132.67
9. Wake Forest	13	505	1696	3.36	17	130.46
10. Miami	12	414	1537	3.71	12	128.08
11. Virginia	10	329	1231	3.74	13	123.10
12. N.C. State	13	442	1479	3.35	8	113.77
13. Virginia Tech	11	388	1212	3.12	15	110.18
14. Boston College	12	363	758	2.09	6	63.17

T.F	22 OLLENSE	G	Cmp	Att	IΠτ	PCt.	ras	Avg	עו	PG
1.	Wake Forest	13	302	473	13	63.85	4055	8.57	43	311.92
2.	North Carolina	14	344	526	7	65.40	4330	8.23	38	309.29
3.	Florida St.	13	249	395	7	63.04	3512	8.89	28	270.15
4.	Boston College	12	262	440	14	59.55	2965	6.74	21	247.08
5.	Miami	12	255	413	12	61.74	2868	6.94	18	239.00
6.	Clemson	14	298	480	10	62.08	3253	6.78	24	232.36
7.	Svracuse	13	229	372	10	61.56	3020	8.12	19	232.31
8.	▶ Duke	13	255	400	6	63.75	3010	7.53	20	231.54
8. 9.	► Duke N.C. State	13	255 269	400 471	6	63.75 57.11	3010 2939	7.53 6.24	20 23	231.54 226.08
9.										
9. 10	N.C. State	13	269	471	8	57.11	2939	6.24	23	226.08
9. 10 11.	N.C. State Pittsburgh	13	269 223	471 391	8	57.11 57.03	2939 2903	6.24 7.42	23 13	226.08 223.31
9. 10 11. 12	N.C. State Pittsburgh Virginia	13 13 10	269 223 185	471 391 341	8 11 12	57.11 57.03 54.25	2939 2903 2210	6.24 7.42 6.48	23 13 7	226.08 223.31 221.00
9. 10. 11. 12. 13.	N.C. State Pittsburgh Virginia Louisville	13 13 10 13	269 223 185 218	471 391 341 368	8 11 12 12	57.11 57.03 54.25 59.24	2939 2903 2210 2672	6.24 7.42 6.48 7.26	23 13 7 13	226.08 223.31 221.00 205.54

SCORING OFFENSE	G	TD	ΧP	2XP	DXP	FG	Saf	Pts	Avg.
 Florida St. 	13	62	12	57	2	0	0	469	36.08
Wake Forest	13	62	12	59	1	0	0	469	36.08
3. North Carolina	14	63	15	57	1	0	0	482	34.43
4. Clemson	14	57	20	51	4	0	2	465	33.21
5. ▶Duke	13	54	17	52	0	0	0	427	32.85
6. Pittsburgh	13	49	20	47	2	0	1	407	31.31
7. Syracuse	13	43	20	40	1	0	0	360	27.69
8. Louisville	13	42	20	38	0	0	0	350	26.92
9. N.C. State	13	33	29	31	0	0	0	316	24.31
10. Miami	12	33	17	32	1	0	0	283	23.58
11. Virginia Tech	11	27	9	23	0	0	0	212	19.27
12. Boston College	12	27	9	24	0	0	0	213	17.75
13. Georgia Tech	12	24	14	20	0	0	0	206	17.17
14. Virginia	10	20	11	17	0	0	0	170	17.00

TOTAL DEFENSE	G	Run	Pass	Plays	Yds	PP	TD	PG
 Florida St. 	13	2033	2150	863	4183	4.85	32	321.77
2. N.C. State	13	1309	2941	851	4250	4.99	28	326.92
Syracuse	13	1869	2403	872	4272	4.90	35	328.62
4. Pittsburgh	13	1286	3000	833	4286	5.15	36	329.69
Louisville	13	1731	2561	848	4292	5.06	30	330.15
6. Clemson	14	1438	3244	930	4682	5.03	33	334.43
7. Virginia	10	1532	2044	719	3576	4.97	22	357.60
8. Virginia Tech	11	1487	2587	755	4074	5.40	28	370.36
9. Miami	12	1715	2803	761	4518	5.94	38	376.50
10. Boston College	12	2000	2534	806	4534	5.63	44	377.83
11. ▶ Duke	13	1581	3345	891	4926	5.53	35	378.92
12. Georgia Tech	12	2263	2549	866	4812	5.56	37	401.00
13. Wake Forest	13	1765	3491	930	5256	5.65	43	404.31
14. North Carolina	14	2313	3798	995	6111	6.14	56	436.50

RU	SHING DEFENSE	G	Att	Yds	Avg	TD	PG
1.	Pittsburgh	13	384	1286	3.35	13	98.92
2.	N.C. State	13	390	1309	3.36	13	100.69
3.	Clemson	14	442	1438	3.25	12	102.71
4.	▶ Duke	13	426	1581	3.71	10	121.62
5.	Louisville	13	486	1731	3.56	13	133.15
6.	Virginia Tech	11	381	1487	3.90	15	135.18
7.	Wake Forest	13	464	1765	3.80	14	135.77
8.	Miami	12	426	1715	4.03	18	142.92
9.	Syracuse	13	503	1869	3.72	17	143.77
10.	Virginia	10	407	1532	3.76	12	153.20
11.	Florida St.	13	514	2033	3.96	14	156.38
12.	North Carolina	14	513	2313	4.51	29	165.21
13.	Boston College	12	458	2000	4.37	25	166.67
14.	Georgia Tech	12	500	2263	4.53	20	188.58

PASS DEFENSE	G	Cmp	Att	Int	Pct.	Yds	Avg	TD	PG
 Florida St. 	13	197	349	8	56.45	2150	6.16	18	165.38
Syracuse	13	246	369	10	66.67	2403	6.51	18	184.85
Louisville	13	211	362	15	58.29	2561	7.07	17	197.00
4. Virginia	10	191	312	5	61.22	2044	6.55	10	204.40
Boston College	12	205	348	7	58.91	2534	7.28	19	211.17
6. Georgia Tech	12	213	366	11	58.20	2549	6.96	17	212.42
7. N.C. State	13	264	461	19	57.27	2941	6.38	15	226.23
8. Pittsburgh	13	251	449	14	55.90	3000	6.68	23	230.77
9. Clemson	14	299	488	13	61.27	3244	6.65	21	231.71
10. Miami	12	204	335	14	60.90	2803	8.37	20	233.58
11. Virginia Tech	11	222	374	4	59.36	2587	6.92	13	235.18
12. ▶ Duke	13	283	465	10	60.86	3345	7.19	25	257.31
13. Wake Forest	13	280	466	7	60.09	3491	7.49	29	268.54
14. North Carolina	14	317	482	9	65.77	3798	7.88	27	271.29

SC	ORING DEFENSE	G	TD	XΡ	2XP	DXP	FG	Saf	Pts	Avg.
1.	Louisville	13	30	13	30	0	0	0	249	19.15
	N.C. State	13	29	16	27	0	0	0	249	19.15
3.	Florida St.	13	32	15	29	1	0	0	268	20.62
4.	Clemson	14	36	14	34	0	0	0	292	20.86
5.	▶ Duke	13	36	12	33	1	0	0	287	22.08
6.	Syracuse	13	38	12	32	1	0	1	300	23.08
7.	Virginia	10	26	19	25	1	0	0	240	24.00
8.	Pittsburgh	13	39	16	34	0	0	0	316	24.31
9.	Virginia Tech	11	31	19	27	0	0	1	272	24.73
10.	. Miami	12	40	13	40	0	0	1	321	26.75
11.	Wake Forest	13	45	18	34	4	0	1	368	28.31
12.	. Georgia Tech	12	42	16	39	1	0	0	341	28.42
13.	Boston College	12	45	18	38	1	0	0	364	30.33
14.	North Carolina	14	57	11	52	2	0	0	431	30.79

KICKOFF RETURNS	G	Ret.	Yds.	TD	Lg	Avg.
1. Miami	12	35	930	1	91	26.57
2. ▶Duke	13	31	645	0	67	20.81
3. Boston College	12	30	646	0	37	21.53
4. Pittsburgh	13	28	467	0	31	16.68
5. Virginia Tech	11	27	516	0	40	19.11
6. North Carolina	14	22	521	1	56	23.68
7. Virginia	10	20	440	0	38	22.00
8. Syracuse	13	19	497	0	57	26.16
N.C. State	13	19	438	0	44	23.05
10. Clemson	14	18	411	0	69	22.83
11. Wake Forest	13	16	311	0	38	19.44
12. Louisville	13	15	371	1	98	24.73
Florida St.	13	15	351	1	93	23.40
14. Georgia Tech	12	13	273	0	41	21.00

PUNT RETURNS	G	Ret.	Yds.	TD	Lg	Avg.
1. Pittsburgh	13	31	254	1	82	8.19
2. Louisville	13	28	141	0	30	5.04
Syracuse	13	25	195	0	43	7.80
Clemson	14	25	175	0	23	7.00
Virginia Tech	11	23	209	2	90	9.09
Florida St.	13	21	227	0	51	10.81
7. Wake Forest	13	18	134	0	38	7.44
N.C. State	13	18	140	1	38	7.78
9. North Carolina	14	16	213	0	38	13.31
10. Boston College	12	14	67	0	16	4.79
11. ▶ Duke	13	13	259	1	81	19.92
Miami	12	13	127	0	30	9.77
Virginia	10	13	63	0	22	4.85
14 Canada Tanh	12	0	0.4	^	20	0.22

NET PUNTING	G	No.	Yds.	Avg./P	PR	Avg.	TB	Net/P
1. Miami	12	49	2226	45.43	57	3.80	3	43.04
2. North Carolina	14	50	2259	45.18	152	7.24	2	41.34
3. ▶Duke	13	46	1984	43.13	74	5.69	3	40.22
4. Louisville	13	53	2335	44.06	127	5.52	4	40.15
Virginia Tech	11	74	3069	41.47	32	2.91	4	39.96
6. Boston College	12	73	2939	40.26	71	5.92	0	39.29
7. N.C. State	13	69	2903	42.07	181	8.23	4	38.29
8. Florida St.	13	34	1422	41.82	72	6.00	3	37.94
9. Clemson	14	65	2715	41.77	242	10.52	3	37.12
10. Wake Forest	13	51	1988	38.98	103	12.88	2	36.18
11. Pittsburgh	13	57	2186	38.35	87	4.83	3	35.77
12. Syracuse	13	54	2071	38.35	146	7.68	3	34.54
13. Virginia	10	53	2261	42.66	314	13.08	6	34.47
14. Georgia Tech	12	77	3172	41.19	686	18.54	6	30.73

FIELD GOALS	G	Made	Att.	Pct.
1. N.C. State	13	29	31	93.55
Clemson	14	20	26	76.92
Louisville	13	20	22	90.91
Pittsburgh	13	20	24	83.33
Syracuse	13	20	26	76.92
6. ▶Duke	13	17	24	70.83
Miami	12	17	20	85.00
8. North Carolina	14	15	21	71.43
9. Georgia Tech	12	14	19	73.68
10. Florida St.	13	12	20	60.00
Wake Forest	13	12	14	85.71
12. Virginia	10	11	18	61.11
14. Boston College	12	9	17	52.94
Virginia Tech	11	9	12	75.00

3RD DOWN CONVERSIONS - OFFENSE	G	Conv.	Att. Pct.
1. Florida St.	13	86	168 51.19
2. Clemson	14	101	212 47.64
3. North Carolina	14	93	201 46.27
4. Wake Forest	13	85	185 45.95
5. ▶Duke	13	73	172 42.44
6. Miami	12	67	166 40.36
7. Pittsburgh	13	71	179 39.66
8. Louisville	13	67	177 37.85
9. Syracuse	13	57	154 37.01
10. N.C. State	13	71	196 36.22
11. Boston College	12	57	174 32.76
12. Virginia	10	44	137 32.12
13. Virginia Tech	11	50	159 31.45
14. Georgia Tech	12	55	180 30.56

3RD DOWN CONVERSIONS - DEFENSE	G	Conv.	Att. Pct.
1. Pittsburgh	13	58	180 32.22
2. N.C. State	13	63	192 32.81
3. Louisville	13	57	172 33.14
4. Virginia Tech	11	56	164 34.15
5. Florida St.	13	63	180 35.00
6. Clemson	14	69	196 35.20
7. Virginia	10	57	154 37.01
8. Boston College	12	60	162 37.04
9. Georgia Tech	12	66	171 38.60
10. Syracuse	13	70	174 40.23
11. Wake Forest	13	83	201 41.29
12. North Carolina	14	79	189 41.80
13. Miami	12	68	162 41.98
14. ▶Duke	13	77	179 43.02

		D	EFEN	SE	0	FFEN			
TURNOVER MARGIN	G	Fum.	Int.	Tot.	Fum.	Int.	Tot.	Mar.	Per/G
1. ▶Duke	13	4	6	10	16	10	26	16	1.23
2. Georgia Tech	12	4	9	13	13	11	24	11	0.92
Louisville	13	12	12	24	15	15	30	6	0.46
N.C. State	13	8	8	16	3	19	22	6	0.46
5. Syracuse	13	4	10	14	9	10	19	5	0.38
6. Pittsburgh	13	9	11	20	8	14	22	2	0.15
Florida St.	13	7	7	14	8	8	16	2	0.15
8. North Carolina	14	7	7	14	5	9	14	0	0.00
9. Clemson	14	12	10	22	8	13	21	-1	-0.07
10. Wake Forest	13	6	13	19	9	7	16	-3	-0.23
11. Miami	12	13	12	25	8	14	22	-3	-0.25
12. Virginia Tech	11	6	9	15	5	4	9	-6	-0.55
13. Virginia	10	10	12	22	8	5	13	-9	-0.90
14 Roston College	12	12	14	26	8	7	15	-11	-0.92

QUARTERBACK SACKS BY	G	Sacks	Yds.	Avg./G
1. Louisville	13	50	347	3.85
2. Pittsburgh	13	48	328	3.69
3. Clemson	14	44	273	3.14
4. Florida St.	13	40	249	3.08
5. Miami	12	37	193	3.08
6. ▶Duke	13	36	248	2.77
7. Wake Forest	13	32	243	2.46
Syracuse	13	32	200	2.46
9. Virginia	10	30	167	3.00
10. N.C. State	13	28	202	2.15
Georgia Tech	12	28	166	2.33
12. Boston College	12	27	156	2.25
13. Virginia Tech	11	23	165	2.09
14. North Carolina	14	17	125	1.21

G	Sacks	Yds.	Avg./G
13	17	107	1.31
13	19	150	1.46
13	20	148	1.54
13	26	148	2.00
13	27	174	2.08
14	28	176	2.00
11	33	227	3.00
10	34	227	3.40
12	36	274	3.00
13	38	222	2.92
12	39	239	3.25
14	40	204	2.86
13	43	268	3.31
12	46	360	3.83
	13 13 13 13 13 14 11 10 12 13 12 14 13	13 17 13 19 13 20 13 26 13 27 14 28 11 33 10 34 12 36 13 38 12 39 14 40 13 43	13 17 107 13 19 150 13 20 148 13 26 148 13 27 174 14 28 176 11 33 227 12 36 274 13 38 222 12 39 239 14 40 204 13 48 268

TIME OF POSSESSION	G	Total Time	Avg./G
1. Pittsburgh	13	432:00	33:14
2. ▶Duke	13	427:13	32:52
3. N.C. State	13	407:56	31:23
4. Clemson	14	437:07	31:13
5. Florida St.	13	402:54	30:59
6. Miami	12	368:30	30:43
7. Louisville	13	390:46	30:04
8. North Carolina	14	418:51	29:55
9. Boston College	12	347:29	28:58
10. Virginia Tech	11	318:05	28:55
11. Wake Forest	13	370:56	28:32
12. Georgia Tech	12	341:30	28:28
13. Syracuse	13	369:11	28:24
1/ Virginia	10	275-36	27.34

PENALTIES	G	No.	Yds.	Avg./G
 Wake Forest 	13	62	523	40.23
Clemson	14	76	675	48.21
3. Boston College	12	72	582	48.50
4. ▶Duke	13	68	657	50.54
Georgia Tech	12	69	623	51.92
6. North Carolina	14	86	774	55.29
7. N.C. State	13	95	747	57.46
8. Virginia Tech	11	81	643	58.45
9. Florida St.	13	87	768	59.08
10. Miami	12	85	720	60.00
11. Virginia	10	70	622	62.20
12. Syracuse	13	111	819	63.00
13. Pittsburgh	13	96	828	63.69
14. Louisville	13	90	858	66.00

RED ZONE OFFENSE	G	RZ	Pct.	TD	R-P FG	TO
1. Clemson	14	58-62	93.55	45	27-18 13-13	3
2. Syracuse	13	42-48	87.50	29	18-11 13-15	1
3. N.C. State	13	39-45	86.67	20	7-13 19-19	6
4. Wake Forest	13	57-67	85.07	45	15-30 12-14	6
Florida St.	13	56-66	84.85	46	28-18 10-14	6
6. Louisville	13	39-47	82.98	23	16-7 16-18	6
Pittsburgh	13	39-47	82.98	28	22-6 11-13	6
8. ▶Duke	13	46-56	82.14	35	24-11 11-15	5
Virginia Tech	11	23-28	82.14	18	14-4 5-6	3
10. Boston College	12	26-32	81.25	18	4-14 8-11	3
Miami	12	39-48	81.25	26	12-14 13-14	8
12. North Carolina	14	55-70	78.57	44	19-25 11-15	7
13. Virginia	10	24-32	75.00	16	12-4 8-11	5
14. Georgia Tech	12	27-38	71.05	15	10-5 12-15	8

RED ZONE DEFENSE	G	RZ	Pct.	TD	R-P FG	TC
1. Louisville	13	32-43	74.42	21	10-11 11-14	7
2. Pittsburgh	13	38-48	79.17	27	12-15 11-13	7
3. Wake Forest	13	41-51	80.39	29	11-18 12-17	
4. Georgia Tech	12	37-46	80.43	24	16-8 13-15	6
5. Clemson	14	38-46	82.61	26	12-14 12-14	6
6. Florida St.	13	34-41	82.93	24	13-11 10-13	- 3
7. Miami	12	39-47	82.98	27	17-10 12-13	į
8. Syracuse	13	37-44	84.09	27	14-13 10-10	(
9. North Carolina	14	43-50	86.00	37	23-14 6-7	(
10. N.C. State	13	31-36	86.11	21	12-9 10-13	i
11. Boston College	12	42-48	87.50	32	18-14 10-10	-
12. ▶Duke	13	36-41	87.80	27	10-17 9-10	4
13. Virginia	10	30-34	88.24	15	10-5 15-16	- 7
14. Virginia Tech	11	34-38	89.47	19	11-8 15-15	- 7

2023 MEDIA GUIDE **DUKE FOOTBALL**

2022 ACC INDIVIDUAL ST

RU 1.									
	SHING Abanikanda, Israel - UP	1		Att 239	Yards 1431	Avg 5.99	TD		P 130.0
2.	Tucker, Sean - SU	12		206	1060	5.15	11		88.3
3.	Shipley, Will - CU	14		210	1182	5.63	15		84.4
4.	Benson, Trey - FSU	13		154	990	6.43	9		76.1
5.	Jordan, Jawhar - LOU	13		142	815	5.74	4		62.6
6.	Parrish Jr., Henry - UM	10		130	616	4.74	4		61.6
7.	Cunningham, Malik - LOU	10		113 170	560	4.96	12		56.0 53.7
8. 9.	Ellison, Justice - WF Maye, Drake - UNC	14		184	699 698	3.79	7		49.8
	Jones, Perris - UVA		1 B	81	365	4.51	2		45.6
DA:	SSING AVG/GAME		G	Стр	Att	Int	Yds	TD	Р
1.	Maye, Drake - UNC	1	14	342	517	7	4321	38	308.6
2.	Hartman, Sam - WF		12	270	428	12	3701		308.4
3.	Travis, Jordan - FSU		13	226	353	5	3214	24	247.2
4. 5.	Leonard, Riley - DU		13	250 185	392 338	12	2967	20 2 7	228.2 221.0
6.	Armstrong, Brennan - UVA Shrader, Garrett - SU		10 12	206	319	8	2210 2645		220.4
7.	Slovis, Kedon - UP		11	184	315	9	2397	10	217.9
8.	Van Dyke, Tyler - UM		9	160	253	5	1835		203.8
9.	Wells, Grant - VT		11	196	332	9	2171	9	197.3
10.	Uiagalelei, DJ - CU		13	229	370	7	2521	22	193.9
	SSING EFFICIENCY		G	Cmp	Att	Int	Yds	TD	Ef
1. 2.	Travis, Jordan - FSU Hartman, Sam - WF		13 12	226 270	353 428	5 12	3214 3701	24 38	160. 159.
3.	Maye, Drake - UNC		14	342	517	7	4321	38	157.9
3. 4.	Shrader, Garrett - SU		12	206	319		2645	17	146.8
5.	►Leonard, Riley - DU		13	250	392		2967	20	141.1
6.	Uiagalelei, DJ - CU		13	229	370	7	2521	22	134.9
7.	Van Dyke, Tyler - UM		9	160	253	5	1835	10	133.2
8.	Cunningham, Malik - LOU		10	136	218	5	1568	8	130.3
9. 10	Slovis, Kedon - UP Morehead, Emmett - BC		11 10	184 115	315 192		2397 1254	10 10	127.0 125.7
RE(1.	CEPTIONS/GAME Downs, Josh - UNC		G 11	Rec 94	Yards 1029		Lg 43	Avg/C 93.55	P 8.5
2.	Thompson, Keytaon - UVA		8	53	579	0	45	93.55 72.38	6.6
3.	Flowers, Zay - BC		12	78	1077	12	69	89.75	6.5
4.	Perry, A.T WF		13	81	1096	11	68	84.31	6.2
5.	Hudson, Tyler - LOU		12	69	1034		54	86.17	5.7
6.	McCollum, Nate - GT		11	60	655		56	59.55	5.4
7.	Wayne, Jared - UP		12	60 58	1068 553		30	89.00	5.0 4.8
8. 9.	Mumpfield, Konata - UP ► Calhoun, Jalon - DU		13	62	873		51	46.08 67.15	4.0
	Gadsden II, Oronde - SU		13	61	975		46	75.00	4.6
DE	CEIVING VADDS/CAME		G	Doo	Vorde	TD	l a	Ava /C	Р
KE. 1.	CEIVING YARDS/GAME Downs, Josh - UNC		11	Rec 94	Yards 1029		Lg 43	Avg/C 10.95	
2.	Flowers, Zay - BC		12	78	1077		69	13.81	93.5 89.7
3.	Wayne, Jared - UP		12	60	1068	5	66	17.80	89.0
4.	Hudson, Tyler - LOU		12	69	1034		54	14.99	86.1
5.	Perry, A.T WF		13	81	1096		68	13.53	84.3
6.	Gadsden II, Oronde - SU		13	61	975		46	15.98	75.0
7.	Thompson, Keytaon - UVA		13	53 43	579 897		45 78	10.92	72.3
8. 9.	Wilson, Johnny - FSU ► Calhoun, Jalon - DU		13	62	873		51	20.86 14.08	69.0 67.1
	Smith, Kaleb - VT		11	37	674		85	18.22	61.2
TO	TAL OFFENSE		G	Run	n Pas	s Pla		Tot	P
<u>1.</u> 2.	Maye, Drake - UNC		14	698		1 7	01 30	5019 3830	358.5 319.1
<u>۷.</u> 3.	Hartman, Sam - WF ▶Leonard, Riley - DU		13	699					319.1 82.0
3. 4.			13	022			35		279.3
				417	7 3214				
	Travis, Jordan - FSU Armstrong, Brennan - UVA			417 37			161	3631 2581	258.1
5.	Armstrong, Brennan - UVA	1	10	371	1 2210) 4	161 69	2581	
5.	Armstrong, Brennan - UVA Shrader, Garrett - SU	\			2210) <u>4</u>	161 69 512	2581 3089	258.1 257.4 235.8
5. 6. 7.	Armstrong, Brennan - UVA Shrader, Garrett - SU Uiagalelei, DJ - CU	\	10 12	371 444	1 2210 1 2645 5 252) 4 5 4 1 5	69	2581 3089	257.4 235.8
5. 6. 7. 8. 9.	Armstrong, Brennan - UVA Shrader, Garrett - SU Uiagalelei, DJ - CU Wells, Grant - VT Cunningham, Malik - LOU		10 12 13 11 10	371 444 545 205 560	1 2210 1 2645 5 252 5 217 0 1568	5 4 1 5 1 4 3 3	69 512 43 331	2581 3089 3066 2376 2128	257.4 235.8 216.0 212.8
5. 6. 7. 8. 9. 10.	Armstrong, Brennan - UVA Shrader, Garrett - SU Uiagalelei, DJ - CU Wells, Grant - VT Cunningham, Malik - LOU Slovis, Kedon - UP		10 12 13 11	371 444 545 205 560	1 2210 1 2645 5 252 5 217 0 1568	5 4 1 5 1 4 3 3	69 512 43	2581 3089 3066 2376	257.4 235.8 216.0 212.8
5. 6. 7. 8. 9. 10.	Armstrong, Brennan - UVA Shrader, Garrett - SU Uiagalelei, DJ - CU Wells, Grant - VT Cunningham, Malik - LOU Slovis, Kedon - UP L PURPOSE	G	10 12 13 11 10 11	371 444 545 205 560 -68	1 2210 1 2645 5 252 5 217 0 1568 3 239) 4 5 4 1 5 1 4 3 3 7 3	69 512 43 331 40 KR	2581 3089 3066 2376 2128 2329 Yds	257.4 235.8 216.0 212.8 211.7
5. 6. 7. 8. 9. 10. AL	Armstrong, Brennan - UVA Shrader, Garrett - SU Ulagalelei, DJ - CU Wells, Grant - VT Cunningham, Malik - LOU Slovis, Kedon - UP L PURPOSE Abanikanda, Israel - UP	G 11	10 12 13 11 10 11	371 444 545 205 560 -68 tush	1 2210 1 2645 5 252 5 217 0 1568 3 2391 Rcv 1) 4 5 4 1 5 1 4 3 3 7 3	69 512 43 331 40 KR 228	2581 3089 3066 2376 2128 2329 Yds 1805	257.4 235.8 216.0 212.8 211.7 P 164.0
5. 6. 7. 8. 9. 10. AL 1. 2.	Armstrong, Brennan - UVA Shrader, Garrett - SU Uiagalelei, DJ - CU Wells, Grant - VT Cunningham, Malik - LOU Slovis, Kedon - UP Labanikanda, Israel - UP Shipley, Will - CU	G 11 14	10 12 13 11 10 11	371 444 545 205 560 -68 8ush 1431	1 2210 1 2645 5 252 6 217 0 1568 3 2397 Rcv 1 146 242	0 4 5 4 1 5 1 4 3 3 7 3 PR 0	69 512 43 331 40 KR 228 324	2581 3089 3066 2376 2128 2329 Yds 1805 1748	257.4 235.8 216.0 212.8 211.7 P 164.0 124.8
5. 6. 7. 8. 9. 10. AL 1. 2.	Armstrong, Brennan - UVA Shrader, Garrett - SU Uiagalelei, DJ - CU Wells, Grant - VT Cunningham, Malik - LOU Slovis, Kedon - UP L PURPOSE Abanikanda, Israel - UP Shipley, Will - CU Benson, Trey - FSU	G 11	10 12 13 11 10 11	371 444 545 205 560 -68 tush	1 2210 1 2645 5 252 5 217 0 1568 3 2391 Rcv 1) 4 5 4 1 5 1 4 3 3 7 3	69 512 43 331 40 KR 228	2581 3089 3066 2376 2128 2329 Yds 1805 1748	257.4 235.8 216.0 212.8 211.7 P 164.0 124.8
5. 6. 7. 8. 9. 10. AL 1. 2. 3.	Armstrong, Brennan - UVA Shrader, Garrett - SU Uiagalelei, DJ - CU Wells, Grant - VT Cunningham, Malik - LOU Slovis, Kedon - UP L PURPOSE Abanikanda, Israel - UP Shipley, Will - CU Benson, Trey - FSU Tucker, Sean - SU Jordan, Jawhar - LOU	G 11 14 13	10 12 13 11 10 11	371 444 545 205 560 -68 8ush 1431 1182 990 060 815	1 2210 1 2645 2 252 2 217 0 1568 3 2397 Rcv 1 146 242 144 248 85	0 4 5 4 1 5 1 4 3 3 7 3 PR 0 0	69 512 43 331 40 KR 228 324 192	2581 3089 3066 2376 2128 2329 Yds 1805 1748 1326	257.4 235.8 216.0 212.8 211.7 P 164.0 124.8 102.0
5. 6. 7. 8. 9. 10. AL 1. 2. 3. 4. 5.	Armstrong, Brennan - UVA Shrader, Garrett - SU Ulagalelei, DJ - CU Wells, Grant - VT Cunningham, Malik - LOU Slovis, Kedon - UP L PURPOSE Abanikanda, Israel - UP Shipley, Will - CU Benson, Trey - FSU Tucker, Sean - SU Jordan, Jawhar - LOU Downs, Josh - UNC	G 11 14 13 12 13	10 12 13 11 10 11	371 444 545 205 560 -68 8ush 1431 1182 990 060 815 0 1	1 2210 1 2645 5 252 6 217 0 1568 3 239 146 242 144 248 85 1029 1	0 4 5 4 1 5 1 4 3 3 7 3 PR 0 0 0 0 0 0 33	69 512 43 331 40 KR 228 324 192 0	2581 3089 3066 2376 2128 2329 Yds 1805 1748 1326 1308 1253 1162	257.4 235.8 216.0 212.8 211.7 P 164.0 124.8 102.0 109.0 96.3 105.6
5. 6. 7. 8. 9. 10. AL 1. 2. 3. 4. 5.	Armstrong, Brennan - UVA Shrader, Garrett - SU Ulagalelei, DJ - CU Wells, Grant - VT Cunningham, Malik - LOU Slovis, Kedon - UP L PURPOSE Abanikanda, Israel - UP Shipley, Will - CU Benson, Trey - FSU Tucker, Sean - SU Jordan, Jawhar - LOU Downs, Josh - UNC	G 11 14 13 12 13 11 12	10 12 13 11 10 11	371 444 545 205 560 -68 8ush 1431 1182 990 060 815 0 1	1 2210 4 2649 5 252 6 217 0 1568 8 239 146 242 144 248 85 1029 1	0 4 5 4 1 5 1 4 3 3 7 3 PR 0 0 0 0 0 0 33 43	69 512 43 331 40 KR 228 324 192 0 353 0	2581 3089 3066 2376 2128 2329 Yds 1805 1748 1326 1308 1253 1162 1160	257.4 235.8 216.0 212.8 211.7 P 164.0 124.8 102.0 96.3 105.6
5. 6. 7. 8. 9. 10. AL 1. 2. 3. 4. 5. 6. 7.	Armstrong, Brennan - UVA Shrader, Garrett - SU Uiagalelei, DJ - CU Wells, Grant - VT Cunningham, Malik - LOU Slovis, Kedon - UP L PURPOSE Abanikanda, Israel - UP Shipley, Will - CU Benson, Trey - FSU Tucker, Sean - SU Jordan, Jawhar - LOU Downs, Josh - UNC Flowers, Zay - BC Perry, A.T WF	G 11 14 13 12 13 11 12 13	10 12 13 11 10 11	371 444 545 205 560 -68 8ush 1431 1182 990 060 815 0 1	1 2210 4 2649 5 252 6 217 0 1566 3 239 Rcv 1 146 242 144 248 85 1029 1 1077 1096	0 4 5 4 1 5 1 4 3 3 7 3 PR 0 0 0 0 0 0 0 33 43 0	69 512 43 331 40 KR 228 324 192 0 353 0	2581 3089 3066 2376 2128 2329 Yds 1805 1748 1326 1308 1253 1162 1160 1096	257.4 235.8 216.0 212.8 211.7 P 164.0 124.8 102.0 109.0 96.3 105.6 84.3
5. 6. 7. 8. 9. 10. 1. 2. 3. 4. 5. 6. 7. 8.	Armstrong, Brennan - UVA Shrader, Garrett - SU Uiagalelei, DJ - CU Wells, Grant - VT Cunningham, Malik - LOU Slovis, Kedon - UP L PURPOSE Abanikanda, Israel - UP Shipley, Will - CU Benson, Trey - FSU Tucker, Sean - SU Jordan, Jawhar - LOU Downs, Josh - UNC Flowers, Zay - BC Perry, A.T WF Wayne, Jared - UP	G 11 14 13 12 13 11 12 13 11 12	10 12 13 11 10 11	371 444 545 205 560 -68 8ush 1431 1182 990 060 815 0 1 40 1 0 1	1 2210 4 2649 5 252 6 217 0 1568 8 239 Rcv 1 146 242 144 248 85 1029 1 1077 1096 1068	0 4 5 4 1 5 1 4 3 3 7 3 PR 0 0 0 0 0 0 0 33 43 0	69 512 43 831 40 KR 228 324 192 0 353 0 0	2581 3089 3066 2376 2128 2329 Yds 1805 1748 1326 1308 1253 1162 1160 1096	257.4 235.8 216.0 212.8 211.7 P 164.0 124.8 102.0 109.0 96.3 105.6 96.6 84.3
5. 6. 7. 8. 9. 10. 1. 2. 3. 4. 5. 6. 7. 8.	Armstrong, Brennan - UVA Shrader, Garrett - SU Uiagalelei, DJ - CU Wells, Grant - VT Cunningham, Malik - LOU Slovis, Kedon - UP L PURPOSE Abanikanda, Israel - UP Shipley, Will - CU Benson, Trey - FSU Tucker, Sean - SU Jordan, Jawhar - LOU Downs, Josh - UNC Flowers, Zay - BC Perry, A.T WF	G 11 14 13 12 13 11 12 13	10 12 13 11 10 11	371 444 545 205 560 -68 8ush 1431 1182 990 060 815 0 1 40 1 0 1	1 2210 4 2649 5 252 6 217 0 1566 3 239 Rcv 1 146 242 144 248 85 1029 1 1077 1096	0 4 5 4 1 5 1 4 3 3 7 3 PR 0 0 0 0 0 0 0 33 43 0	69 512 43 331 40 KR 228 324 192 0 353 0	2581 3089 3066 2376 2128 2329 Yds 1805 1748 1326 1308 1253 1162 1160 1096	257.4 235.8 216.0 212.8 211.7 P 164.0 124.8 102.0 109.0 96.3 105.6 96.6 84.3
5. 6. 7. 8. 9. 10. AL 1. 2. 3. 4. 5. 6. 7. 8. 9.	Armstrong, Brennan - UVA Shrader, Garrett - SU Uiagalelei, DJ - CU Wells, Grant - VT Cunningham, Malik - LOU Slovis, Kedon - UP L PURPOSE Abanikanda, Israel - UP Shipley, Will - CU Benson, Trey - FSU Tucker, Sean - SU Jordan, Jawhar - LOU Downs, Josh - UNC Flowers, Zay - BC Perry, A.T WF Hudson, Tyler - LOU ORING	G 11 14 13 12 13 11 12 13 12 12	10 12 13 11 10 11 R	371 444 545 205 560 -68 8ush 1431 1182 990 060 815 0 1 40 1 0 1	1 2210 1 264! 2 252 2 257 2 17 3 239 Rev 1 146 242 248 85 1029 1 1077 1096 1068 1034 XPT	PR 0 0 0 0 0 0 0 0 0 0 0 0 0 0 0 0 0 0 0	69 512 43 331 40 KR 228 324 192 0 353 0 0	2581 3089 3066 2376 2128 2329 Yds 1805 1748 1326 1308 1253 1162 1160 1096 1068 1034	257.4 235.8 216.0 212.8 211.7 P 164.0 102.0 109.0 96.3 105.6 84.3 89.0 86.1
5. 6. 7. 8. 9. 10. AL 1. 2. 3. 4. 5. 6. 7. 8. 9. 10.	Armstrong, Brennan - UVA Shrader, Garrett - SU Uliagalelei, DJ - CU Wells, Grant - VT Cunningham, Malik - LOU Slovis, Kedon - UP L PURPOSE Abanikanda, Israel - UP Shipley, Will - CU Benson, Trey - FSU Tucker, Sean - SU Jordan, Jawhar - LOU Downs, Josh - UNC Flowers, Zay - BC Perry, A.T WF Wayne, Jared - UP Hudson, Tyler - LOU ORING Abanikanda, Israel - UP	G 11 14 13 12 13 11 12 13 12 12	10 12 13 11 10 11 R	371 4444 545 205 560 -68 1182 990 060 815 0 1 40 1 TD 21	1 2210 1 264: 2 52 252 5 217: 0 1566 3 239: Rcv 1 146 242 144 248 85 1029 1 1077 1096 1068 1034	7	69 512 43 331 440 KR 228 324 192 0 353 0 0 0	2581 3089 3066 2376 2128 2329 Yds 1805 1748 1326 1308 1253 1162 1160 1096 1068 1034 Pts	257.4 235.8 216.0 212.8 211.7 P 164.0 102.0 109.0 96.3 105.6 84.3 89.0 86.1
5. 6. 7. 8. 9. 10. 1. 2. 3. 4. 5. 6. 7. 8. 9. 10.	Armstrong, Brennan - UVA Shrader, Garrett - SU Uiagalelei, DJ - CU Wells, Grant - VT Cunningham, Malik - LOU Slovis, Kedon - UP L PURPOSE Abanikanda, Israel - UP Shipley, Will - CU Benson, Trey - FSU Tucker, Sean - SU Jordan, Jawhar - LOU Downs, Josh - UNC Flowers, Zay - BC Perry, A.T WF Wayne, Jared - UP Hudson, Tyler - LOU DRING Abanikanda, Israel - UP Dunn, Christopher - NCSU	G 11 14 13 12 13 11 12 13 12 12 12	10 12 13 11 10 11 R	371 4444 545 205 560 -68 1431 1182 990 060 815 0 1 0 1 0 1 TD 21	1 2210 1 264! 2 52 252 5 217 0 1568 3 239 Rev 1 146 242 144 248 85 1029 1 1077 1096 1068 1034 XPT 0 28	5 4 1 5 1 1 4 3 3 3 3 7 3 PPR 0 0 0 0 0 0 0 0 0 0 0 0 0 0 0 0 0 0	69 512 43 831 40 KR 228 324 192 0 353 0 0 0	2581 3089 3066 21376 2128 2329 Yds 1805 1748 1326 1308 1253 1162 1160 1096 1098 1034	257.42 235.8 216.0 212.8 211.7 P 164.0 102.0 109.0 96.3 105.6 84.3 89.0 86.1 P 11.6 8.7
5. 6. 7. 8. 9. 10. 1. 2. 3. 4. 5. 6. 7. 8. 9. 10.	Armstrong, Brennan - UVA Shrader, Garrett - SU Uiagalelei, DJ - CU Wells, Grant - VT Cunningham, Malik - LOU Slovis, Kedon - UP L PURPOSE Abanikanda, Israel - UP Shipley, Will - CU Benson, Trey - FSU Tucker, Sean - SU Jordan, Jawhar - LOU Downs, Josh - UNC Flowers, Zay - BC Perry, A.T WF Hudson, Tyler - LOU ORING Abanikanda, Israel - UP Dunn, Christopher - NCSU Sauls, Ben - UP	G 11 14 13 12 13 11 12 13 12 12	10 12 13 11 10 11 R	371 4444 545 205 560 -68 1182 990 060 815 0 1 40 1 TD 21	1 2210 1 2645 2 52 252 5 217 0 1568 3 239 Rev 1 146 242 144 248 85 1029 1 1077 1096 1068 1034 XPT 0 28 20	7	69 512 43 331 440 KR 228 324 192 0 353 0 0 0	2581 3089 3066 21376 2128 2329 Yds 1805 1748 1326 1308 1162 1160 1096 1068 1034 Pts 1 128	257.4 235.8 216.0 212.8 211.7 P 164.0 102.0 109.0 96.3 105.6 84.3 89.0 11.6 8.7 89.0
5. 6. 7. 8. 9. 10. 1. 2. 3. 4. 5. 6. 7. 8. 9. 10. 5. 4. 2. 3. 4. 4. 5. 4. 4. 5. 4. 4. 4. 4. 5. 4. 4. 5. 6. 6. 7. 8. 8. 8. 8. 8. 8. 8. 8. 8. 8. 8. 8. 8.	Armstrong, Brennan - UVA Shrader, Garrett - SU Uiagalelei, DJ - CU Wells, Grant - VT Cunningham, Malik - LOU Slovis, Kedon - UP L PURPOSE Abanikanda, Israel - UP Shipley, Will - CU Benson, Trey - FSU Tucker, Sean - SU Jordan, Jawhar - LOU Downs, Josh - UNC Flowers, Zay - BC Perry, A.T WF Wayne, Jared - UP Hudson, Tyler - LOU DRING Abanikanda, Israel - UP Dunn, Christopher - NCSU	G 11 14 13 12 13 12 12 12 12 15 13 13 13 13	10 12 13 11 10 11 R	371 4444 545 205 560 -68 8ush 1431 1182 990 060 815 0 1 40 1 0 1 TD 21 0	1 2210 1 264! 2 52 252 5 217 0 1568 3 239 Rev 1 146 242 144 248 85 1029 1 1077 1096 1068 1034 XPT 0 28	1	69 512 43 831 40 KR 228 324 192 0 353 0 0 0	2581 3089 3086 2376 2128 2329 Yds 1805 1748 1326 1308 1253 1162 1160 1096 1068 1034 Pts 1 128 0 107 0 107	257.4 235.8 216.0 212.8 211.7 P 164.0 102.0 109.0 96.3 105.6 96.6 84.3 89.0 86.1 P 11.6 8.7 7.7
5. 6. 7. 8. 9. 10. 4. 5. 6. 7. 8. 9. 10. SC 1. 2. 3. 4. 5. 6. 6. 6. 6. 6. 6.	Armstrong, Brennan - UVA Shrader, Garrett - SU Uiagalelei, DJ - CU Wells, Grant - VT Cunningham, Malik - LOU Slovis, Kedon - UP L PURPOSE Abanikanda, Israel - UP Shipley, Will - CU Benson, Trey - FSU Tucker, Sean - SU Jordan, Jawhar - LOU Downs, Josh - UNC Flowers, Zay - BC Perry, A.T WF Wayne, Jared - UP Hudson, Tyler - LOU ORING Abanikanda, Israel - UP Dunn, Christopher - NCSU Sauls, Ben - UP Potter, B.T CU Szmyt, Andre - SU Turner, James - LOU	G 11 14 13 12 13 11 12 13 12 12 12 12 13 13 14 13 14 13 14 13 13 14 13 13 14 15 16 17 18 18 18 18 18 18 18 18 18 18 18 18 18	10 12 13 11 10 11 R	37' 4444 545 205 560 -68	1 221(1 264) 1 264) 1 264) 1 264) 1 264) 1 264) 1 264) 1 266) 1 266) 1 266) 1 266) 1 266) 1 266) 1 266) 1 266) 1 266) 1 266) 1 266) 1 266) 1 266) 1 266) 1 266) 1 266) 2 266) 2 266) 2 266) 2 266)	0 2 5 4 1 5 1 1 4 1 5 1 1 4 1 5 1 1 1 4 1 1 1 1	69 512 43 331 40 KR 228 324 192 0 353 0 0 0	2581 3089 3089 3086 2376 2128 2329 Yds 1805 1748 1326 1308 1253 1162 1096 1068 1034 P Pts 1 128 1 128 1 128 1 100 1 107 1 109 1 09 9 8	257.4 235.8 216.0 212.8 211.7 P 164.0 109.0 96.3 105.6 84.3 89.0 86.1 P 11.6 8.7 7.7 7.6
5. 6. 7. 8. 9. 10. 5. 6. 7. 8. 9. 10. 5. 6. 7. 7. 7. 7. 7. 7. 7. 7. 7. 7. 7. 7. 7.	Armstrong, Brennan - UVA Shrader, Garrett - SU Ulagalelei, DJ - CU Wells, Grant - VT Cunningham, Malik - LOU Slovis, Kedon - UP L PURPOSE Abanikanda, Israel - UP Shipley, Will - CU Benson, Trey - FSU Tucker, Sean - SU Jordan, Jawhar - LOU Downs, Josh - UNC Flowers, Zay - BC Perry, A.T WF Wayne, Jared - UP Hudson, Tyler - LOU ORING Sauls, Ben - UP Dunn, Christopher - NCSU Sauls, Ben - UP Dunn, Christopher - NCSU Szmyt, Andre - SU Turner, James - LOU Szmyt, Andre - SU Turner, James - LOU Burnette, Noah - UNC	G 11 14 13 12 13 11 12 13 12 12 12 13 13 14 13 14 13 14 13 14	10 12 13 11 10 11 R	37' 444 545 560 560 68 1182 990 660 815 0 1 0 1 0 1 0 1 0 1 0 0 1 0 0 0 0 0 0	1 221(4 264) 1 2	1	69 512 43 331 440 KR 228 324 192 0 353 0 0 0 0 0	2581 3089 3089 3066 2376 2128 2329 Yds 1326 1326 1308 1308 1062 1096 1096 1010 1010	257.4 235.8 216.0 212.8 211.7 P 164.0 109.0 96.3 105.6 96.6 84.3 86.1 P 11.6 8.7 7.7 6.7 7.7
5. 6. 7. 8. 9. 10. 1. 2. 3. 4. 5. 6. 7. 8. 9. 10. 5. 6. 7. 8. 7. 8. 8. 9. 10. 1. 2. 3. 4. 5. 6. 7. 8. 8. 9. 10. 1. 2. 3. 4. 5. 6. 7. 8. 8. 9. 10. 1. 2. 3. 4. 5. 6. 7. 8. 8. 9. 10. 1. 1. 2. 3. 4. 5. 6. 7. 8. 1. 1. 2. 1. 1. 2. 1. 1. 2.	Armstrong, Brennan - UVA Shrader, Garrett - SU Uiagalelei, DJ - CU Wells, Grant - VT Cunningham, Malik - LOU Slovis, Kedon - UP L PURPOSE Abanikanda, Israel - UP Shipley, Will - CU Benson, Trey - FSU Tucker, Sean - SU Jordan, Jawhar - LOU Downs, Josh - UNC Flowers, Zay - BC Perry, A.T WF Wayne, Jared - UP Hudson, Tyler - LOU ORING Abanikanda, Israel - UP Dounn, Christopher - NCSU Sauls, Ben - UP Potter, B.T CU Szmyt, Andre - SU Turner, James - LOU Cunningham, Malik - LOU	G 11 14 13 12 13 11 12 13 12 12 12 13 13 14 13 14 13 14 16 16 17 18 18 18 18 18 18 18 18 18 18 18 18 18	10 12 13 11 10 11 11 R	37' 4444 5454 5454 5454 5454 5454 5454 54	1 221(4 2644 2644 2644 2644 2644 2644 2644 26	0 2 4 5 5 4 1 1 5 5 1 1 5 5 1 1 5 5 1 1 5 5 1 1 5 5 1 1 5 5 1 1 5 5 1 1 1 5 5 1	69 512 43 331 440 KR 228 324 192 0 353 0 0 0 0	2581 3089 3089 3086 2376 2128 2329 Yds 1805 1748 1326 1308 1253 1162 1160 1096 1096 1004 114 128 114 101 109 100 100 100 100 100 100 100 100	257.4 235.8 216.0 212.8 211.7 P 164.0 102.0 109.0 96.3 89.0 86.1 P 11.6 8.7 7.7 7.5 7.5 7.2
5. 6. 7. 8. 9. 10. 1. 2. 3. 4. 5. 6. 7. 8. 9. 10. 5. 6. 7. 8. 9. 10.	Armstrong, Brennan - UVA Shrader, Garrett - SU Uiagalelei, DJ - CU Wells, Grant - VT Cunningham, Malik - LOU Slovis, Kedon - UP L PURPOSE Abanikanda, Israel - UP Shipley, Will - CU Benson, Trey - FSU Tucker, Sean - SU Jordan, Jawhar - LOU Downs, Josh - UNC Flowers, Zay - BC Perry, A.T WF Wayne, Jared - UP Hudson, Tyler - LOU ORING Abanikanda, Israel - UP Dunn, Christopher - NCSU Sauls, Ben - UP Potter, B.T CU Szmyt, Andre - SU Turner, James - LOU Burnette, Noah - UNC Cunningham, Malik - LOU Fitzgerald, Ryan - FSU	G 111 14 13 12 13 11 12 13 12 12 12 12 13 13 14 13 14 13 14 15 16 17 18 18 18 18 18 18 18 18 18 18 18 18 18	10 12 13 11 10 11 11 R	37' 4444 5454 5454 5454 5454 5454 5454 54	1 221(4 264; 1 2	10	69 512 43 331 440 KR 228 324 192 0 3553 0 0 0 0 0 0 0 0 0 0 0 0 0 0 0 0	2581 3089 3089 3086 2376 2128 2329 Yds 1805 1748 1326 1308 1096 1096 1096 1096 1010 100 100 100 100 100 100 100 100 1	257.4 235.8 216.0 212.8 211.7 P 164.0 102.0 109.0 96.3 105.6 84.3 89.0 86.1 P 11.6 8.7 7.7 7.6 7.7 7.2
5. 6. 7. 8. 9. 10. AL 1. 2. 3. 4. 5. 6. 7. 8. 9. 10. SC 1. 2. 3. 4. 5. 6. 7. 8. 9. 10.	Armstrong, Brennan - UVA Shrader, Garrett - SU Uiagalelei, DJ - CU Wells, Grant - VT Cunningham, Malik - LOU Slovis, Kedon - UP L PURPOSE Abanikanda, Israel - UP Shipley, Will - CU Benson, Trey - FSU Tucker, Sean - SU Jordan, Jawhar - LOU Downs, Josh - UNC Flowers, Zay - BC Perry, A.T WF Wayne, Jared - UP Hudson, Tyler - LOU ORING Abanikanda, Israel - UP Dunn, Christopher - NCSU Sauls, Ben - UP Potter, B.T CU Szmyt, Andre - SU Turner, James - LOU Burnette, Noah - UNC Fitzgerald, Ryan - FSU Dennis, Matlike - LOU Fitzgerald, Ryan - FSU Dennis, Matthew - WF	G 11 14 13 12 13 11 12 13 12 12 12 13 13 14 13 14 13 14 16 16 17 18 18 18 18 18 18 18 18 18 18 18 18 18	10 12 13 11 10 11 11 R	37' 4444 5454 5454 5454 5454 5454 5454 54	1 221(4) 2644 1	0 4 5 4 1 1 1 4 4 1 1 1 4 4 1 1 1 1 4 4 1 1 1 1 4 1	69 512 43 531 440 KR 228 192 0 353 0 0 0 0 0 0 0 0 0 0 0 0 0 0 0 0 0	2581 3089 3089 3086 2376 2128 2329 Yds 1326 1328 1328 1253 1162 1096 1068 1034 1010 107 1000 1000 1000 1000 1000 1000	257.4 235.8 216.0 212.8 211.7 P P 164.0 109.0 96.3 105.6 84.3 89.0 86.1 1.6 7.7 7.7 7.2 7.2 7.1
5. 6. 7. 8. 9. 10. AL 1. 2. 3. 4. 5. 6. 7. 8. 9. 10. SC 6. 7. 8. 9.	Armstrong, Brennan - UVA Shrader, Garrett - SU Ulagalelei, DJ - CU Wells, Grant - VT Cunningham, Malik - LOU Slovis, Kedon - UP L PURPOSE Abanikanda, Israel - UP Shipley, Will - CU Benson, Trey - FSU Tucker, Sean - SU Jordan, Jawhar - LOU Downs, Josh - UNC Flowers, Zay - BC Perry, A.T WF Wayne, Jared - UP Hudson, Tyler - LOU ORING Abanikanda, Israel - UP Dunn, Christopher - NCSU Sauls, Ben - UP Dunn, Christopher - NCSU Sauls, Ben - UP Cunningham, Malik - LOU Fitzgerald, Ryan - FSU Urner, James - LOU Dennis, Matthew - WF	G 111 14 13 12 13 11 12 13 12 12 12 12 13 13 14 13 14 13 14 15 16 17 18 18 18 18 18 18 18 18 18 18 18 18 18	10 12 13 11 10 11 R	37' 4444 5454 5454 5454 5454 5454 5454 54	1 221(4 264 2 4 4 4 4 4 4 4 4 4 4 4 4 4 4 4 4	10	69 512 43 531 40 KR 228 324 192 0 0 0 0 0 0 0 0 0 0 0 0 0 0 0 0 0 0 0	2581 3089 3089 3066 21376 2128 2329 Yds 1805 1748 1326 1308 1096 1096 1096 1096 1097 1090 1000 1090 1000 1000 1000 1000	257.4 235.8 216.0 212.8 211.7 P 164.0 109.0 96.3 105.6 96.6 84.3 89.0 86.1 11.6 8.7 7.7 7.5 7.2 7.2 7.2 7.2
5. 6. 7. 8. 9. 10. AL 1. 2. 3. 4. 5. 6. 7. 8. 9. 10. SC 1. 2. 3. 4. 5. 6. 7. 8. 9.	Armstrong, Brennan - UVA Shrader, Garrett - SU Uiagalelei, DJ - CU Wells, Grant - VT Cunningham, Malik - LOU Slovis, Kedon - UP L PURPOSE Abanikanda, Israel - UP Shipley, Will - CU Benson, Trey - FSU Tucker, Sean - SU Jordan, Jawhar - LOU Downs, Josh - UNC Flowers, Zay - BC Perry, A.T WF Wayne, Jared - UP Hudson, Tyler - LOU DRING Abanikanda, Israel - UP Dunn, Christopher - NCSU Sauls, Ben - UP POtter, B.T CU Szmyt, Andre - SU Turner, James - LOU Burnette, Noah - UNC Cunningham, Malik - LOU Flitzgerald, Ryan - FSU Dennis, Matthew - WF ELD GOALS PER GAME Dunn, Christopher - NCSU	G 111 14 13 12 13 11 12 13 12 12 12 12 13 13 14 13 14 13 14 15 16 17 18 18 18 18 18 18 18 18 18 18 18 18 18	10 12 13 11 10 11 R	37: 4444	1 2211 1 2212 1 264: 5 252 5 217 1 264: 6 242 1 248 85 1 2029 1 1077 0 096 0 068 0 034 XPT 0 28 2 0 20 2 0 2 0 1 12 FG 2 28	0	69 512 43 531 40 KR 228 324 192 0 0 0 0 0 0 0 0 0 0 0 0 0 0 0 0 0 0 0	2581 3089 3089 3066 21376 2128 2329 Yds 1805 1748 1326 1308 1096 1096 1096 1096 1097 1090 1000 1090 1000 1000 1000 1000	257.4 235.8 216.00 212.8 211.7 P P 164.0 109.0 109.0 96.3 89.0 86.1 P 11.6 8.7 7.7 7.6 7.5 7.2 7.1 7.0
5. 6. 7. 8. 9. 10. 5. 6. 7. 8. 9. 10. 5. 6. 7. 8. 9. 10. FIE 1. 2. 10.	Armstrong, Brennan - UVA Shrader, Garrett - SU Uiagalelei, DJ - CU Wells, Grant - VT Cunningham, Malik - LOU Slovis, Kedon - UP L PURPOSE Abanikanda, Israel - UP Shipley, Will - CU Benson, Trey - FSU Tucker, Sean - SU Jordan, Jawhar - LOU Downs, Josh - UNC Flowers, Zay - BC Perry, A.T WF Wayne, Jared - UP Hudson, Tyler - LOU ORING Abanikanda, Israel - UP Dunn, Christopher - NCSU Sauls, Ben - UP Potter, B.T CU Szmyt, Andre - SU Turner, James - LOU Burnette, Noah - UNC Cunningham, Malik - LOU Fitzgerald, Ryan - FSU Dennis, Matthew - WF LID GOALS PER GAME Dunn, Christopher - NCSU Sauls, Ber - UP	G 111 14 13 12 13 11 12 13 12 12 12 12 13 13 14 13 14 13 14 15 16 17 18 18 18 18 18 18 18 18 18 18 18 18 18	10 12 13 11 10 11 R	37' 4444 545 545 566 -68 1431 1182 9990 060 0 10 1 1 1 1 1 1 1 1 1 1 1 1 1 1 1 1 1	1 2214 1 2214 1 2644 1 2644 1 2644 1 2645 1 3 1646 1 3 1646 1 444 248 85 10079 10077 0 008 200 20 20 20 20 15 16 17 17 18 18 18 18 18 18 18 18 18 18 18 18 18	1	69 ii2 43 ii3i 40 KR 228 324 i92 0 0 0 0 0 0 0 0 0 0 0 0 0 0 0 0 0 0 0	2581 3089 3066 2376 2128 2329 Vds 1805 1748 1326 1326 1326 1096 1096 10068 1034 Pts 1184 1017 107 109 109 98 102 107 20 109 98 102 109 109 109 109 109 109 109 109 109 109	257.4 235.8 216.00 212.8 211.7 P P 164.0 109.0 96.3 109.0 86.1 89.0 86.1 7.7 7.6 7.5 7.2 7.2 7.2 7.1 7.0 96.1 1.6 7.1 7.1 7.1 7.1 7.1 7.1 7.1 7.1 7.1 7.1
5. 6. 7. 8. 9. 10. 1. 2. 3. 4. 5. 6. 7. 8. 9. 10. SC 1. 2. 3. 4. 5. 6. 7. 8. 9. 10.	Armstrong, Brennan - UVA Shrader, Garrett - SU Uiagalelei, DJ - CU Wells, Grant - VT Cunningham, Malik - LOU Slovis, Kedon - UP L PURPOSE Abanikanda, Israel - UP Shipley, Will - CU Benson, Trey - FSU Tucker, Sean - SU Jordan, Jawhar - LOU Downs, Josh - UNC Flowers, Zay - BC Perry, A.T WF Wayne, Jared - UP Hudson, Tyler - LOU ORING ORING DRING DRING Sauls, Ben - UP Dunn, Christopher - NCSU Sauls, Ben - UP Surry, James - LOU Szmyt, Andre - SU Dennis, Matthew - WF LID GOALS PER GAME Dunn, Christopher - NCSU Sauls, Ben - UP Dennis, Matthew - WF LID GOALS PER GAME Dunn, Christopher - NCSU Sauls, Ben - UP Sauls, Ben - UP Sauns, Christopher - NCSU Szmyt, Andre - SU Dennis, Matthew - WF	G 111 14 13 12 13 11 12 13 12 12 12 12 13 13 14 13 14 13 14 15 16 17 18 18 18 18 18 18 18 18 18 18 18 18 18	10 12 13 11 10 11 R	37: 4444 545 205 566 68 566 68 815 0 1 1 40 1 0 1 0 0 0 0 0 0 0 0 0 0 0 0 0 0 0 0	1 2214 1 2644 2 6252 2 65 217 8 627 8 7 7 7 7 7 7 7 7 7 7 7 7 7 7 7 7 7 7	0	69 512 43 331 40 KR 228 324 192 0 0 0 0 0 0 0 0 0 0 0 0 0 0 0 0 0 0 0	2581 3089 3066 2376 2378 24128 2329 Yds 18055 1748 1326 1308 1162 1160 1096 1068 1034 Pts 1128 110 107 10 109 100 10 100 100 10 100 100 100 100 100 1	257.4 235.8 216.00 212.8 211.7 P 164.0 109.0 86.1 105.6 96.6 84.3 89.0 86.1 11.6 8.7 7.7 7.2 7.2 7.1 1.5 1.5 1.5 1.5 1.5 1.5 1.5 1.5 1.5 1
5. 6. 7. 8. 9. 10. 1. 2. 3. 4. 5. 6. 7. 8. 9. 10. SC 1. 2. 3. 4. 5. 6. 7. 8. 9. 10.	Armstrong, Brennan - UVA Shrader, Garrett - SU Uiagalelei, DJ - CU Wells, Grant - VT Cunningham, Malik - LOU Slovis, Kedon - UP L PURPOSE Abanikanda, Israel - UP Shipley, Will - CU Benson, Trey - UP Shipley, Will - CU Downs, Josh - UNC Flowers, Zay - BC Perry, A.T WF Wayne, Jared - UP Hudson, Tyler - LOU Downs, Losh - UNC Sauls, Ben - UP Potter, B.T CU Szmyt, Andre - SU Turner, James - LOU Burnette, Noah - UNC Cunningham, Malik - LOU Fitzgerald, Ryan - FSU Denn, Christopher - NCSU Sauls, Ben - UP Cunningham, Malik - LOU Fitzgerald, Ryan - FSU Dunn, Christopher - NCSU Sauls, Ben - UP Szmyt, Andre - SU Suns, Matthew - WF Lound, Christopher - NCSU Sauls, Ben - UP Szmyt, Andre - SU Turner, James - LOU	G 111 14 13 12 13 11 12 13 12 12 12 12 13 13 14 13 14 13 14 15 16 17 18 18 18 18 18 18 18 18 18 18 18 18 18	10 12 13 11 10 11 11 11 11 13 33 34 10 10 11 11 11 11 11 11 11 11 11 11 11	37: 444 545 205 550 68 8488 1431 1182 990 900 900 100 11 11 11 11 11 11 11 11 11 11 11	2211 2212 1 2 2 2 2 2	0	69 i12 43 i331 40 KR 228 324 192 0 0 353 0 0 0 0 0 C C C C C C C C C C C C C C	2581 23089 3066 2376 2128 2329 Vds 1805 1748 1326 1326 1308 10034 10096 10068 1034 1253 10096 1006 1006 1006 1006 1006 1006 100	257.4 235.8 216.00 212.8 211.7 P 164.0 124.8 102.0 96.3 105.6 96.6 84.3 89.0 86.1 7.5 7.2 7.2 7.1 7.0 FG/ 2.1.1 5.5 6.0 7.5 7.5 7.1 7.5 7.5 7.5 7.5 7.5 7.5 7.5 7.5 7.5 7.5
5. 6. 7. 8. 9. 10. 1. 2. 3. 4. 5. 6. 7. 8. 9. 10. SC (1. 2. 3. 4. 5. 6. 7. 8. 9. 10. FIE 1. 2. 3. 4. 5. 6. 7. 8. 9. 10.	Armstrong, Brennan - UVA Shrader, Garrett - SU Ulagalelei, DJ - CU Wells, Grant - VT Cunningham, Malik - LOU Slovis, Kedon - UP L PURPOSE Abanikanda, Israel - UP Shipley, Will - CU Benson, Trey - FSU Tucker, Sean - SU Jordan, Jawhar - LOU Downs, Josh - UNC Flowers, Zay - BC Perry, A.T WF Wayne, Jared - UP Hudson, Tyler - LOU ORING Abanikanda, Israel - UP Dunn, Christopher - NCSU Sauls, Ben - UP Dunn, Christopher - NCSU Sauls, Ben - UP Cunningham, Malik - LOU Fitzgerald, Ryan - FSU Dennis, Matthew - WF LO GOALS PER GAME Dunn, Christopher - NCSU Szmyt, Andre - SU Turner, James - LOU Dennis, Matthew - WF LO GOALS PER GAME Dunn, Christopher - NCSU Sauls, Ben - UP Szmyt, Andre - SU Turner, James - LOU POtter, B.T CU Szmyt, Andre - SU Turner, James - LOU Potter, B.T CU	G 111 14 13 12 13 11 12 13 12 12 12 12 13 13 14 13 14 13 14 15 16 17 18 18 18 18 18 18 18 18 18 18 18 18 18	10 12 13 11 10 11 11 11 11 11 13 3 3 3 4 0 0 11 11 11 11 11 11 11 11 11 11 11 11	37: 444 545 545 205 566 68 990 060 815 0 1 0 1 0 1 0 0 0 0 0 0 0 0 0 0 0 0 0 0	22	1	69 512 43 331 40 KR 228 324 192 0 353 0 0 0 0 0 0 0 0 0 0 0 0 0 0 0 0 0	2581 2379 3089 3066 2376 2128 2329 Yds 1805 1748 1326 1308 1034 1096 1096 1096 1096 1096 1096 1096 1096	257.4 235.8 216.00 212.8 211.7 P 164.0 102.0 96.3 105.6 96.6 84.3 89.0 86.1 7.7 7.7 7.2 7.2 7.2 7.1 7.0 P F F F F F F F F F F F F F F F F F F
5. 6. 7. 8. 9. 110. 44. 11. 22. 33. 44. 5. 66. 7. 88. 99. 110. 55. 66. 7. 88. 99. 110. 67. 11. 12. 12. 11. 12. 12. 12. 12. 12. 13. 14. 15. 66. 67. 66. 66. 67. 66. 66. 67. 66. 66	Armstrong, Brennan - UWA Shrader, Garrett - SU Uiagalelei, DJ - CU Wells, Grant - VT Cunningham, Malik - LOU Slovis, Kedon - UP L PURPOSE Abanikanda, Israel - UP Shipley, Will - CU Benson, Trey - FSU Tucker, Sean - SU Jordan, Jawhar - LOU Downs, Josh - UNC Flowers, Zay - BC Perry, A.T WF Wayne, Jared - UP Hudson, Tyler - LOU ORING Abanikanda, Israel - UP Dunn, Christopher - NCSU Sauls, Ben - UP POtter, B.T CU Szmyt, Andre - SU Turner, James - LOU Burnette, Noah - UNC Cunningham, Malik - LOU Fitzgerald, Ryan - FSU Dennis, Matthew - WF LID GOALS PER GAME Dunn, Christopher - NCSU Sauls, Ben - UP Szmyt, Andre - SU Turner, James - LOU Szmyt, Andre - SU Turner, James - LOU Potter, B.T CU Szmyt, Andre - SU Turner, James - LOU Potter, B.T CU	G 111 14 13 12 13 11 12 13 12 12 12 12 13 13 14 13 14 13 14 15 16 17 18 18 18 18 18 18 18 18 18 18 18 18 18	10 12 13 11 10 11 R	37: 444 545 205 550 68 8488 1431 1182 990 900 900 100 11 11 11 11 11 11 11 11 11 11 11	2211 2212 1 2 2 2 2 2	0	69 i12 43 i331 40 KR 228 324 192 0 353 0 0 0 0 0 0 0 0 0 0 0 0 0 0 0 0 0	2581 3089 3066 2376 2376 1805 1748 1805 1748 1326 1308 1253 1308 1253 1162 1160 1096 1034 10 107 10 109 10 100 100	257.4 235.8 211.7 P 164.0 124.8 211.7 P 164.0 109.0 109.0 109.0 86.1 87.7 7.6 7.2 7.7 7.6 7.2 7.1 7.1 1.5 1.5 1.5 1.5 1.5 1.5 1.5 1.5 1.5 1
5. 6. 7. 8. 9. 10. ALL 1. 2. 3. 4. 5. 6. 7. 8. 9. 10. SCC 1. 1. 2. 3. 4. 5. 6. 7. 8. 9. 10. SCC 1. 1. 2. 3. 4. 5. 6. 6. 7. 8. 8. 9. 10. SCC 1. 8. 8. 8. 9. 9. 10. SCC 1. 8. 8. 8. 9. 9. 10. SCC 1. 8. 8. 8. 9. 9. 10. SCC 1. 8. 8. 9. 9. 10. SCC 1. 8. 8. 9. 9. 9. 9. 9. 9. 9. 9. 9. 9. 9. 9. 9.	Armstrong, Brennan - UVA Shrader, Garrett - SU Ulagalelei, DJ - CU Wells, Grant - VT Cunningham, Malik - LOU Slovis, Kedon - UP L PURPOSE Abanikanda, Israel - UP Shipley, Will - CU Benson, Trey - FSU Tucker, Sean - SU Jordan, Jawhar - LOU Downs, Josh - UNC Flowers, Zay - BC Perry, A.T WF Wayne, Jared - UP Hudson, Tyler - LOU ORING Abanikanda, Israel - UP Dunn, Christopher - NCSU Sauls, Ben - UP Dunn, Christopher - NCSU Sauls, Ben - UP Cunningham, Malik - LOU Fitzgerald, Ryan - FSU Dennis, Matthew - WF Suls, Ban - UP Szmyt, Andre - SU Turner, James - LOU Dennis, Matthew - WF Suls, Ban - UP Szmyt, Andre - SU Turner, James - LOU Dennis, Matthew - WF Suls, Ban - UP Szmyt, Andre - SU Turner, James - LOU Dennis, Matthew - WF Suls, Ban - UP Szmyt, Andre - SU Turner, James - LOU Derre, B.T CU Borregales, Andre - SU Burnette, Noah - UNC	G 111 14 13 12 13 11 12 13 12 12 12 12 13 13 14 13 14 13 14 15 16 17 18 18 18 18 18 18 18 18 18 18 18 18 18	10 12 13 11 10 11 R	37: 444 545 5205 5606 68: 1818 0 1 0 1 0 1 0 1 0 0 0 0 0 0 0 0 0 0 0 0	22 11 26 1	0 4 1 1 5 1 1 4 1 1 5 1 1 1 4 1 1 1 5 1 1 1 1	69 512 443 531 440 KR 228 324 192 0 0 0 0 0 0 0 0 0 0 0 0 0 0 0 0 0 0 0	2581 3089 3066 2376 2378 24128 2329 Yds 1805 1748 1326 1326 1326 1326 1096 1068 1034 1014 1096 1068 1034 1090 1000 1000 1000 1000 1000 1000 100	257.4 235.8 211.7 P P 164.0 102.0 109.0 96.3 105.6 84.3 89.0 86.1 P 11.6 8.7 7.7 7.2 7.2 7.2 7.1 7.0 P P P P P P P P P P P P P P P P P P P
5. 6. 7. 8. 9. 10. ALL 1. 2. 3. 4. 4. 5. 6. 6. 7. 8. 8. 9. 10. SCC 1. 1. 2. 3. 3. 4. 4. 5. 6. 6. 7. 8. 8. 9. 10. 10. 10. 10. 10. 10. 10. 10. 10. 10	Armstrong, Brennan - UVA Shrader, Garrett - SU Uiagalelei, DJ - CU Wells, Grant - VT Cunningham, Malik - LOU Slovis, Kedon - UP L PURPOSE Abanikanda, Israel - UP Shipley, Will - CU Benson, Trey - FSU Tucker, Sean - SU Jordan, Jawhar - LOU Downs, Josh - UNC Flowers, Zay - BC Perry, A.T WF Wayne, Jared - UP Hudson, Tyler - LOU ORING Abanikanda, Israel - UP Dunn, Christopher - NCSU Sauls, Ben - UP Potter, B.T CU Szmyt, Andre - SU Turner, James - LOU Dennis, Matthew - WF LID GOALS PER GAME LID GOALS	G 111 14 13 12 13 11 12 13 12 12 12 12 13 13 14 13 14 13 14 15 16 17 18 18 18 18 18 18 18 18 18 18 18 18 18	10 12 13 11 10 11 R	37: 4444 545 545 2050 5660 688 1431 1882 0 0 1 0 0 1 0 0 1 0 0 1 0 0 0 0 0 0 0 0 0 0 0	22	1	69 512 443 531 440 KR 228 324 192 0 0 0 0 0 0 0 0 0 0 0 0 0 0 0 0 0 0 0	2581 3089 3066 2376 2376 1805 1748 1805 1748 1326 1308 1253 1308 1253 1162 1160 1096 1034 10 107 10 109 10 100 100	257.4 235.8 211.7 P P 164.0 102.0 109.0 96.3 89.0 86.1 P 11.6 8.7 7.7 7.2 7.2 7.2 7.1 7.0 P F G J 1.5 1.5 1.5 1.5 1.5 1.5 1.5 1.5 1.5 1.5

ATISTICS						
PUNTING AVERAGE	G	Punt	s Y	/ds	LG	Avg
1. Sparks, Daniel - UVA	10	4	6 2	113	63	45.93
2. Hedley, Lou - UM 3. Vassett, Mark - LOU	12	5		84 321	61 68	45.30 44.63
3. Vassett, Mark - LOU 4. Shanahan, David - GT	12	7.		172	65	43.45
5. Swanson, Aidan - CU	14	6		20	67	42.26
6. Moore, Peter - VT 7. Longman, Danny - BC	11 12	7:		42 62	67 76	41.67
8. Von Marburg, Max - SU	12	5		071	55	39.83
KICKOFF RETURNS	G	Ret	Yds	TD	Lg	Avg
Nesbit, Bryson - UNC Rutherford, Malik - GT	14	1	43 39	0	43 39	43.00 39.00
3. Benson, Trey - FSU	13	5	192	1	93	38.40
PUNT RETURNS	G	Ret	Yds	TD	LG	Avg
1. Wilson, Ontaria - FSU 2. ▶ Hagans, Sahmir - DU	12 13	1 4	51 146	0 1	51 81	51.00 36.50
3. Pettaway, George - UNC	11	1	16	0	16	16.00
INTERCEPTIONS	G	Int	Yds	TD	Lg	Avg
1. Kinchens, Kamren - UM	12	6	99		99	0.50
2. White, Aydan - NCSU	13	4	84		84	0.31
3. Carter, Ja'Had - SU 4. Duck, Storm - UNC	12 12	3	34 14	0	34 14	0.25
5. Brooks, LaMiles - GT	12	3	37	1	37	0.25
6. Fagan, Cyrus - NCSU	13	3	30	0	30	0.23
7. Vance, Greedy - FSU 8. Hallett II, Erick - UP	13 13	3	10	0	10	0.23
9. Mickens, R.J CU	13	3	0	0	0	0.23
10. Devonshire, M.J UP	13	3	85	2	56	0.23
PASSES DEFENDED					tal	Avg/G
Cypress II, Fentrell - UVA Johnson, Anthony - UVA		9	14 12	2	14 14	1.56
3. Jones, Elijah - BC		11	13	2	15	1.36
4. Woods, A.J UP		12	13	1	14	1.17
5. Wiggins, Nate - CU 6. Brownlee, Jarvis - LOU		13 13	13 12	2	14 14	1.08
7. Kinchens, Kamren - UM		12	6	6	12	1.00
8. Duck, Storm - UNC		12	9	3	12	1.00
9. White, Aydan - NCSU 10. Hallett II, Erick - UP		13	9	3	13 12	1.00 0.92
TACKLES 1. Jackson, Nick - UVA	G 10	UA 41	A 63		tal 104	PG 10.40
2. Gray, Cedric - UNC	14	82	63		145	10.36
3. Eley, Ayinde - GT	12	57	61		118	9.83
4. Smenda, Jr., Ryan - WF 5. Thomas, Charlie - GT	12 12	41 71	76 41		117	9.75 9.33
6. Dennis, SirVocea - UP	12	42	52		94	7.83
7. Thomas, Drake - NCSU	13	50	51		101	7.77
8. ►Heyward, Shaka - DU 9. Robinson, Jammie - FSU	12 13	48 46	45 53		93	7.75 7.62
10. Jones, Mikel - SU	11	42	41		83	7.55
SACKS	G	Solo	Ast.	To	otal	PG
1. Verse, Jared - FSU	12	8	2		9	0.75
2. Abdullah, Yasir - LOU 3. Garbutt, TyJuan - VT	13 9	<u>8</u>	3		9.5 6.5	0.73
4. Ezeiruaku, Donovan - BC	12	8	1		8.5	0.71
5. Bennett, Jr., Chico - UVA	10	6	2		7	0.70
6. Diaby, YaYa - LOU 7. Kancey, Calijah - UP	13 11	6	3		9 7.5	0.69
8. Mesidor, Akheem - UM	11	6	2		7	0.64
9. White, Keion - GT	12	7	1		7.5	0.63
10. Dennis, SirVocea - UP Gillotte, Ashton - LOU	12 12	5 6	2		<u>7</u>	0.58
Thomas, Drake - NCSU	13	7	1		7.5	0.58
TACKLES FOR LOSS	G	Solo	Ast.	To	otal	PG
1. Thomas, Drake - NCSU	13	14	10		19	1.46
2. Verse, Jared - FSU 3. Garbutt, TyJuan - VT	12 9	13 10	7_ 4		6.5 12	1.38
4. Kancey, Calijah - UP	11	12	5	1	4.5	1.32
* (Minimum Games Played Pct.)	75%, 1.2	5 Total 1	ackles For	Loss/Ga	me)	
FUMBLES FORCED		G		FF 4		PG
1. Abdullah, Yasir - LOU Eley, Ayinde - GT		13 12		4		0.31
Montgomery, Monty - LOU		13		4		0.31
4. Carter, DeWayne - DU		13 12		3		0.23 0.25
Ezeiruaku, Donovan - BC Gray, Cedric - UNC		14		3		0.23
Turner, Kobie - WF		13		3		0.23
8. Bennett, Jr., Chico - UVA Garbutt, TyJuan - VT		10 9		2		0.20
Mustapha, Malik - WF		10		2		0.20
FUMBLES RECOVERED		G		FF		PG
1. ▶Carter, DeWayne - DU		13		3		0.23
Hallett II, Erick - UP		13		3		0.23
Powell-Lee, Clayton - GT		1/		•		
Powell-Lee, Clayton - GT Sanogo, MoMo - LOU		12		3		0.23
Sanogo, MoMo - LOU 5. Collins, Noah - GT		13 11		2		0.18
Sanogo, MoMo - LOU 5. Collins, Noah - GT Eley, Ayinde - GT		13 11 12		2		0.18 0.17
Sanogo, MoMo - LOU 5. Collins, Noah - GT		13 11		2		0.18
Sanogo, MoMo - LOU 5. Collins, Noah - GT Eley, Ayinde - GT Heyward, Shaka - DU		13 11 12 12		2 2 2		0.18 0.17 0.17

	2023 MEDIA	GUIDE
RANKINGS		
Team Category	NCAA	ACC
Scoring Offense (32.8)	31st	5th
Scoring Defense (22.1)	31st	5th
Total Offense (415.69)	43rd	4th
Total Defense (378.92)	67th	11th
Rushing Offense (184.15)	39th	3rd
Rushing Defense (121.62)	26th	4th
Passing Offense (231.54)	67th	8th
Passing Defense (257.31)	104th	12th
Pass Efficiency (140.46)	48th	5th
Pass Efficiency Def. (134.73)	82nd	11th
Turnovers Gained (26)	9th	2nd
Turnovers Lost (10)	5th	1st
Turnover Margin (1.23)	2nd	1st
Net Punting (40.22)	29th	3rd
Kickoff Returns (20.81)	52nd	11th
Kickoff Return Defense (17.19)	21st	2nd
Punt Returns (19.92)	1st	1st
Punt Return Defense (5.69)	37th	5th
Sacks By (2.77)	23rd	7th
Sacks Allowed (1.31)	27th	1st
Tackles For Loss (5.38) Tackles For Loss Allowed (3.92)	79th 8th	12th 1st
First Downs (283)	45th	5th
Opp. First Downs (270)	80th	12th
3rd Down Conv. (42.4)	38th	5th
Opp. 3rd Down Conv. (43.0)	109th	14th
4th Down Conv. (56.0)	44th	2nd
Opp. 4th Down Conv. (42.3)	26th	5th
Fewest Penalty YPG (50.54)	55th	4th
Time of Possession (32:52)	11th	2nd
Redzone Offense (82.1)	78th	8th
Redzone Defense (87.8)	98th	12th
Individual	NCAA	ACC
	(Top-100 Ranking Onl	y)
Combined Kick Return Yards Jaylen Stinson (380)	57th	3rd
Completion Percentage	37111	Siu
Riley Leonard (63.8)	44th	4th
Completions Per Game	11011	1611
Riley Leonard (19.23)	47th	3rd
Field Goals Per Game		
Charlie Ham (0.90)	93rd	11th
Fumbles Recovered		
DeWayne Carter (3)	3rd	1st
Shaka Heyward (2)	22nd	5th
Brandon Johnson (2)	22nd	5th
Passing Efficiency		
Riley Leonard (141.11)	47th	5th
Passing TDs		
Riley Leonard (20)	46th	5th
Passing Yards		
Riley Leonard (2,967)	40th	4th
Passing Yards Per Game		
Riley Leonard (228.23)	40th	4th
Passing Yards Per Completion		
Riley Leonard (11.87)	66th	7th
Points Responsible For		
Riley Leonard (198) Points Responsible For Per Game	21st	3rd

Points Responsible For Per Game

27th

6th

59th

70th

87th

96th

22nd

87th

28th

94th

86th

30th

54th

3rd

1st

8th

9th

9th

11th

3rd

8th

3rd

12th

8th

3rd

6th

Riley Leonard (15.2)

Punt Return TDs

Sahmir Hagasn (1)

Receiving Yards Jalon Calhoun (873)

Receiving Yards Per Game

Jalon Calhoun (67.15)

Receptions Per Game Jalon Calhoun (4.8)

Jordan Moore (4.6)

Jordan Waters (8)

Total Points Scored Riley Leonard (78)

Total Tackles Per Game Shaka Heyward (7.8)

Yards Per Pass Attempt Riley Leonard (7.57)

Rushing TDs Riley Leonard (13)

Total Offense Riley Leonard (282.00)

Total TDs Riley Leonard (13)

2022 DEPARTED SQUAD MEMBERS

RaShawn Allen

#25 • RB • 5-8 • 219

Canton, Mich. (Orchard Lake St. Mary's Prep) [Lehigh]

Lettered one season (2022) ... in 44 career games (26 starts) registered 318 rushes for 1,021 yards (3.21) with five TDs and 23 receptions for 140 yards (6.09) ... in 2022, recorded three rushes for nine yards, including a season-long six-yard scamper against Temple ... graduated from Duke in May 2023, with a master's degree in engineering management.

NOTE: Played at Lehigh in 2018, 2019, 2020 and 2021

Trent Broadnax

#14 • DB • 6-1 • 188

Savannah, Ga. (Benedictine Miltary School)

Two-year squad member (2021-22) ... in seven career games, recorded five tackles ... on the field for 87 career snaps ... in 2022, saw action in six games, registering three tackles.

Trey Brown III

#95 • DE • 6-1 • 205 Phoenix, Ariz. (Arcadia)

Two-year squad member (2021-22) ... in one career game, played 10 snaps ... transferred to Contra Costa College.

Jack Burns

#68 • OL • 6-4 • 295 Kansas City, Kan. (Bishop Miege) [Cornell]

Lettered one season (2022) ... played in 48 career games with 37 starts ... named a 2022 Academic All-ACC, CSC Academic All-District and NFF Hampshire Honor Society selection ... recipient of Duke's K.D. Kennedy Iron Devil Award ... earned 2021 Second Team All-lvy League honors ... played 737 career snaps at Duke ... graduated from Duke's Fuqua School of Business in May 2023, with a master's degree in management studies.

NOTE: Played at Cornell in 2018, 2019, 2020 and 2021

Ron Car

#74 • OL/TE • 6-5 • 257 Solon, Ohio (Solon)

Lettered three seasons (2020-21-22) ... in nine career games, was on the field for 84 snaps ... graduated from Duke in May 2023, with a degree in evolutionary anthropology and a minor in African & African American studies ... transferred to Illinois State.

Ahmad Craig

#91 • DE • 6-5 • 245 Buford, Ga. (Buford)

Lettered three seasons (2020-21-22) ... in 12 career games, posted five tackles, 1.0 TFL and one caused fumble ... recorded lone TFL and caused fumble against Charlotte in 2021 ... played 118 career snaps ... graduated from Duke in May 2023, with a degree in African & African American studies.

Tony Davis

#13 • DB • 6-2 • 195 Gastonia, N.C. (Hunter Huss)

Lettered three seasons (2020-21-22) ... in 16 career games, recorded 13 tackles, two PBUs and one fumble recovery ... finished with a career-best four tackles against Miami in 2022 ... earned lone career fumble recovery against Wake Forest in 2021 ... garnered one PBU against North Carolina A&T and Miami in 2022 ... played 205 career snaps ... graduated from Duke in May 2023, with a degree in sociology, a minor in history and a certificate in markets and management.

Evan Deckers

#45 • LS • 6-4 • 244

Avon, Conn. (Avon Old Farms) [Massachusetts]

Lettered one season (2022) ... named a 2022 Academic All-ACC and NFF Hampshire Honor Society selection ... in 53 career games (53 starts) as the primary long snapper, helped kickers convert 44-of-60 FGs and 154-of-158 PATs ... also assisted the punting units on 272 punts for 11,274 yards (41.45), including 73 punts downed inside the 20 ... played 124 career snaps at Duke ... graduated from Duke's Fuqua School of Business in May 2023, with a master's degree in management studies ... represented Duke at the Hula Bowl in January 2023.

NOTE: Played at Massachusetts in 2018, 2019, 2020 and 2021

Luca Diamont

#2 • QB/WR • 6-2 • 189 Venice, Calif. (Venice)

Lettered two seasons (2020-21) ... in five career games, had one catch for 18 yards ... added seven-of-11 (.636) pass attempts for 59 yards with one INT and 16 rushes for 108 yards (6.75) ... on the field for 48 career snaps.

Brian Foley

#64 • OL • 6-4 • 307

Clarendon Hills, III. (Hinsdale Central) [Holy Cross]

Lettered two seasons (2021-22) ... played in 49 career games with 26 starts ... named a Second Team All-America selection by the American Football Coaches Association FCS Coaches' and Stats Perform FCS in spring of 2021 ... added three-time First Team All-Patriot League honors and All-ECAC Second Team praise in 2019, while being tabbed a *Hero Sports* Honorable Mention Sophomore All-American in 2018 ... recipient of Holy Cross' Davitt Award as the team's top offensive lineman in 2018 and 2019 ... accumulated 162 career snaps at Duke ... graduated from Duke's Fuqua School of Business in May 2022, with a master's degree in management studies.

NOTE: Played at Holy Cross in 2017, 2018, 2019, and 2020

Eric Gallman II

#86 • WR • 5-9 • 184

Charlotte, N.C. (Mountain Island Charter) [Cornell]

Lettered one season (2022) ... in 28 career games (12 starts), registered 74 receptions for 695 yards (9.39) with two TDs ... added one rush for three yards, 17 punt returns for 72 yards (4.24) and nine kickoff returns for 190 yards (21.11) ... had a career-best nine receptions and 98 yards against Dartmouth in 2019 ... recorded 97 receiving vards on nine receptions against Yale in 2017 to set Cornell's single-game freshmen receiving yards record ... tallied first career TD reception at Delaware in 2017 to become the first Cornell freshman to score a TD in collegiate opener since 1994 ... graduated from Duke's Fuqua School of Business in May 2023, with a master's degree in management studies ... represented Duke at the Tropical Bowl in January 2023.

NOTE: Played at Cornell in 2017, 2018, 2019, 2020 and 2021

John Gelotte

#70 • OL • 6-5 • 304 Roebuck, S.C. (Dorman)

Lettered three seasons (2020-21-22) ... played in 28 career games, making 11 starts ... on the field for 774 career snaps ... in 2022, played in four games against Northwestern, North Carolina A&T, Kansas, and Virginia before succumbing to a season-ending injury.

Jack Griffin

#72 • LS • 6-0 • 193

Nichols Hills, Okla. (Heritage Hall)

Lettered two seasons (2020-22) ... graduated from Duke in May 2023, with a degree in public policy, a minor in economics and a certificate in markets and management.

Darrell Harding Jr.

#3 • WR • 6-4 • 222

Winter Garden, Fla. (West Orange)

Lettered four seasons (2019-20-21-22) ... 2022 Academic All-ACC selection ... in 42 career games (five starts), recorded 35 receptions for 452 yards (12.91) ... posted nine career games with 2+ receptions, including a career-best five against North Carolina in 2020 ... tallied a career-high 70 receiving yards during contest with the Tar Heels in 2020 ... posted a career-long 50-yard reception against Northwestern in 2021 ... played 1,200 career snaps ... graduated from Duke in May 2023, with a degree in psychology, a minor in sociology and a certificate in markets and management ... transferred to Buffalo.

Harding Jr.'s Receiving Statistics

Year	Rec.	Yards	Avg.	TD
2019	8	130	16.25	0
2020	12	160	13.33	0
2021	12	141	11.75	0
2022	3	21	7.00	0
Total	35	452	12.91	0

Joe Hardison

#89 • WR • 5-9 • 183 Darien, Conn. (Taft School)

Lettered three seasons (2019-20-22) ... 2022 Academic All-ACC selection ... in 20 career games, played 112 snaps ... graduated from Duke in May 2022 with a degree in economics and a minor in history ... graduated from Duke's Fuqua School of Business in May 2023, with a master's degree in management studies ... was also a five-year member of the Duke men's lacrosse program.

Andre Harris

#55 • OL • 6-4 • 312 Oklahoma City, Okla. (Putnam City North) [Arkansas State]

Lettered one season (2022) ... played in 59 career games with 54 starts ... 2022 honorable mention All-American by *College Football Network* ... two-time honorable mention All-Sun Belt (2019 & 2021) ... played 814 career snaps at Duke.

NOTE: Played at Arkansas State in 2017, 2018, 2019, 2020 and 2021

Shaka Heyward

#42 • LB • 6-3 • 240
Dacula, Ga. (Mill Creek)

Lettered four seasons (2019-20-21-22) ... 2022 team captain ... two-time All-ACC selection in 2021 and 2022 ... recipient of the team's defensive MVP award (2022), Steve Brooks Captain Award (2022), Vincent Rey Award (2021 & 2020), K.D. Kennedy Iron Devil Award (2021), and Sonny Falcone Award (2020) ... in 51 career games (41 starts), compiled 339 tackles, 32.5 TFL, 11.5 sacks, four INTs, five fumble recoveries, nine PBUs, and 12 QB pressures ... had 12 double-digit tackle games, including a career-high 16 stops against North Carolina A&T in 2021 ... posted 36 games with five+ tackles ... recorded 2.0+ TFL on five different occasions with a career-best 2.5 against Pittsburgh in 2021 ... earned one INT against Notre Dame (2019), Kansas (2021), Virginia Tech (2022) and Pittsburgh (2022) ... registered fumble recoveries against Pittsburgh (2019), North Carolina (2019), Georgia Tech (2020), North Carolina (2022), and Miami (2022) ... tallied a safety and special teams TD against Georgia Tech in 2020 ... credited with another safety against Pittsburgh in 2021 ... finished career having recorded at least three+ tackles in 40 straight contests ... played 3,400 career snaps ... graduated tied for eighth in program history in career fumble recoveries (five), 12th in career TFL (32.5), 13th in career tackles (339), and tied for 14th in career sacks (11.5) ... represented Duke at the East-West Shrine Bowl in January 2023 ... NFL Combine participant ... signed free agent contract with the NFL's Cincinnati Bengals in May 2023.

Heyward's Defensive Statistics

Year	UT	AT	TT	TFL	QBS
2018	0	0	0	0.0	0.0
2019	39	29	68	6.5	3.5
2020	49	31	80	8.5	3.0
2021	38	60	98	11.5	3.0
2022	48	45	93	6.0	2.0
Total	174	165	339	32.5	11.5

See page 227-230 for career defensive statistics

Anthony Hinton

#73 • DE • 6-2 • 240 Waxhaw, N.C. (Marvin Ridge)

Lettered two seasons (2020-22) ... in one career game, registered one snap ... graduated from Duke in May 2023, with a degree in neuroscience and a minor in French studies.

Jason Hoffman

#54 • LB • 5-10 • 223 Memphis, Tenn. (Lewisburg [Miss.])

Lettered one season (2021) ... in 20 career games, recorded four tackles ... posted a career-high two tackles against North Carolina A&T in 2021 ... played in 172 career snaps.

Jackson Hubbard

#37 • H/P • 6-3 • 181
Dallas, Texas (Highland Park)

Lettered five seasons (2018-19-20-21-22) ... in 59 career games, played 307 snaps ... 2021 First Team CSC Academic All-America® choice ... two-time Academic All-ACC and CSC Academic All-District II selection (2021 & 2022) ... key component of Duke's placement kicking unit that made 197-of-201 (.980) PATs and 63-of-81 (.777) FGs ... recorded 13 career kickoffs for 773 yards (59.46) with two touchbacks ... graduated from Duke in May 2021, with a computer science degree and a double minor in statistics and economics ... graduated from Duke in May 2023, with a master's in electrical and computer engineering.

Da'Quan Johnson

#17 • DB • 6-1 • 192 Flomation, Ala. (Flomation)

Lettered two seasons (2020-21) ... in 27 career games (three starts), recorded 73 tackles, 1.0 TFL, two PBUs, one caused fumble and one fumble recovery ... tallied 3+ tackles in 13 contests, including a career-best 13 against Miami in 2021 ... caused fumble and fumble recovery came against Miami and Pittsburgh, respectively, in 2021 ... played 719 career snaps.

Darius Joiner

#1 • DB • 6-2 • 200

Roanoke, Ala. (Handley) [Western Illinois]

Lettered one season (2022) ... 2022 Third Team All-ACC selection ... 2022 CSC Academic All-America® Second Team pick, Academic All-ACC and NFF Hampshire Honors Society selection ... 2022 university scholar-athlete by the NFF Bill Dooley Chapter ... recipient of Duke's Defensive Skill Player of the Year Award (2022) ... FCS All-America honoree in 2021 (Associated Press, 1st; Athlon Sports, 1st; Stats Perform, 1st; HERO Sports, 2nd; and Phil Steele, 3rd) ... finished sixth in voting for the 2021 Stats Perform FCS Buck Buchanan Award, which honors the defensive player of the year in college football's FCS subdivision ... tabbed a 2021 First Team All-Missouri Valley Football Conference honoree and was selected to the MVFC All-Newcomer Team ... played in 53 career games (28 starts). compiling 320 tackles, 19.0 TFL, 5.5 sacks, four INTs, 14 PBU, three caused fumbles, one fumble recovery and five QB pressures ... led the FCS in total tackles and solo tackles (79) in 2021 ... recorded a career-high 23 tackles against Youngstown State in 2021, which ranked sixth-best in Fighting Leathernecks' history for a single game ... tabbed the Missouri Valley Football Conference (MVFC) and FCS Stats Perform National Defensive Player of the Week following that performance ... registered double-figure tackles in 13 career games, including 11 outings with 12+ tackles ... posted 2.0+ TFLs on three occasions with a career-best 3.0 TFL performance coming against Southern Illinois in 2021 ... registered one INT against Eastern Illinois (2018), Montana (2021), Virginia (2022) and Wake Forest (2022) ... played 989 career snaps for Duke ... represented Duke at the Hula Bowl in January 2023 ... graduated from Duke's Fugua School of Business in May 2023, with a master's degree in management studies.

Joiner Defensive Statistics

Year	UT	AT	TT	PBU	INT
2017	1	0	1	0	0
2018	17	10	27	3	_1_
2019	8	8	16	0	0
2020	17	20	37	0	0
2021	79	63	142	5	1_
2022	62	35	97	5	2
Total	184	136	320	13	4

NOTE: Played at Jacksonville State in 2017, 2018, 2019 and 2020

NOTE: Played at Western Illinois in 2021

Andrew Jones

#88 • TE • 6-4 • 241

Pfafftown, N.C. (Ronald W. Reagan)

Two-year squad member (2021-22) ... in seven career games, played 53 snaps.

Michael Larbie

#74 • DT • 6-0 • 273

Monroe, N.C. (Sun Valley)

Lettered three seasons (2020-21-22) ... in 12 career games, recorded 11 tackles, 1.0 TFL and 0.5 sacks ... registered a career-best four tackles against North Carolina A&T in 2022 ... played 86 career snaps ... graduated from Duke in May 2023, with a degree in biomedical engineering and a minor in chemistry.

Ty Lenhart

#14 • QB • 6-3 • 223

Gambrills, Md. (DeMatha Catholic) [Columbia]

Lettered one season (2022) ... in 23 career games (nine starts) completed 203-of-341 pass attempts (.595) for 2,081 yards with nine TDs and 11 INTs and recorded 120 rushes for 220 yards with 12 scores ... totaled 2,301 yards of total offense (2,081 passing, 220 rushing) in career ... responsible for 21 career TDs (12 rushing, nine passing) ... garnered four career 200+ yard passing games ... played two career snaps at Duke ... graduated from Duke's Fuqua School of Business in May 2023, with a master's degree in management studies.

NOTE: Played at Columbia in 2018, 2019 2020, and 2021

Chance Lytle

#78 • OL • 6-7 • 329

San Antonio, Texas (Churchill) [Colorado]

Lettered one season (2022) ... played in 43 career games with 17 starts ... named a 2022 Academic All-ACC selection ... played 1,281 career snaps ... graduated from Duke's Fuqua School of Business in May 2023, with a master's degree in management studies.

NOTE: Played at Colorado in 2018, 2019, 2020 and 2021

Dylan Merrell

#28 • DB • 6-1 • 184

Alpharetta, Ga. (Alpharetta)

Two-year squad member (2021-22) ... in 10 career games, recorded one PBU ... played 86 career snaps.

Steven Nahmias

#56 • OL • 6-3 • 289 Dunwoody, Ga. (Marist School)

Squad member (2022) ... played in one career game for five snaps.

Addison Penn

#52 • OL • 6-3 • 305 Southlake, Texas (Carroll Senior)

Lettered two seasons (2020-21) ... saw action in eight career games, with one start at North Carolina in 2021 ... on the field for 87 career snaps ... transferred to Penn State.

Christian Rorie

#99 • DT • 6-6 • 302 Raleigh, N.C. (Enloe)

Lettered three seasons (2020-21-22) ... played in 19 career games, compiling 18 tackles, 0.5 TFL and one QB pressure ... registered a career-high four tackles against Charlotte in 2021 ... played 237 career snaps ... transferred to Texas State.

Mason Russell

#46 • TE • 6-2 • 233

Windermere, Fla. (Windermere Preparatory School)

Lettered three seasons (2020-21-22) ... played in 16 career games for 82 snaps ... graduated from Duke in May 2023, with a degree in economics and a minor in Spanish.

Rocky Shelton II

#43 • LB • 5-10 • 221

Fort Lauderdale, Fla. (St. Thomas Aguinas)

Lettered three seasons (2019-20-22) ... in 36 career games (eight starts), compiled 48 tackles, 4.5 TFL, 1.5 sacks, one INT, one fumble recovery and one blocked punt ... posted 2+ tackles on 11 occasions, including a career-best eight against N.C. State in 2020 ... tallied Ione INT against Virginia in 2020 ... earned a career-best 2.5 TFL and 1.5 sacks against Notre Dame in 2020 ... recorded one fumble recovery against North Carolina A&T in 2019 ... blocked punt came against North Carolina A&T in 2019 ... played 841 career snaps ... graduated from Duke in May 2023, with a degree in political science and a minor in economics ... transferred to Miami.

Matt Smith

#80 • TE • 6-5 • 245 Needham, Mass. (Needham)

Lettered two seasons (2020-22) ... saw action in 18 career games ... on the field for 111 career snaps ... transferred to Massachusetts.

Gavin Spurrier

#9 • QB • 6-4 • 216 Bowling Green, Ky. (South Warren)

Lettered two seasons (2020-22) ... played in one career game, for four snaps ... recipient of the team's Micah Harris Trinity Teammate Award in 2020, which is award annually to an individual who is a true teammate and showcases character, unselfishness, compassion and pride ... graduated from Duke in May 2022 with a degree in economics and a double minor in neuroscience and religion ... graduated from Duke in May 2023, with a master's degree in management studies from Duke's Fuqua School of Business.

Sayyid Stevens

#34 • LB • 6-2 • 227 Midway, Ga. (Calvary Day School)

Lettered three seasons (2020-21-22) ... in 30 career games (one start), recorded 22 tackles and one QB pressure ... carded 2+ tackles in three contests, including a career-best four against Miami in 2021 ... on the field for 505 career snaps ... graduated from Duke in May 2023, with a degree in cultural anthropology, a minor in religion and a certificate in innovation and entrepreneurship ... transferred to Old Dominion.

Mandela Tobin

#51 • DT • 6-3 • 280 San Diego, Calif. (Westview)

Two-year squad member (2021-22) ... in one career game, played one snap.

Nathan Vail

#24 • DB • 6-2 • 195 Kennesaw, Ga. (Harrison)

Squad member (2022).

Eric Weatherly

#21 • RB • 5-7 • 171

St. John's Fla. (Bartram Trail)

Squad member (2022) ... in two career games, recorded two carries for 16 yards with one TD ... scampered for a 14-yard TD against North Carolina A&T n 2022 ... on the field for five career snaps.

Harrison Wellman

#87 • WR • 6-0 • 175

College Station, Texas (College Station) [Johns Hopkins]

Lettered one season (2022) ... in 40 career games (24 starts) registered 179 receptions for 2,670 yards (14.92) with 32 TDs ... added two rushes for six yards (3.00) ... participated in two Division III NCAA Championship Tournaments, including Johns Hopkins' first semifinal appearance in 2018 ... played 13 career snaps at Duke ... graduated from Duke in May 2023, with a master's degree in management studies from Duke's Fuqua School of Business.

NOTE: Played at Johns Hopkins in 2018, 2019, 2020 and 2021

Connor Wood

#49 • K • 5-9 • 188 Lexington, Tenn. (Lexington)

Two-year squad member (2021-22).

Elijah Wroten

#65 • OL • 6-3 • 315 Oreland, Pa. (Germantown Academy)

Lettered two seasons (2020-22) ... saw action in two career games for nine snaps ... graduated from Duke in May 2023, with a double major in African & African American studies and cultural anthropology.

Datrone Young

#5 • DB • 5-9 • 179

Delray Beach, Fla. (Atlantic) [lowa State]

Lettered one season (2022) ... played in 55 career games (37 starts) ... 2020 Second Team Academic All-Big 12 selection ... registered 132 tackles, 5.0 TFL, 14 PBUs, one forced fumble and two INTs ... owned 21 games with 3+ tackles, including a career-high 10 tackles against Wake Forest in 2022 ... tallied one INT against Northern Iowa (2021) and Pittsburgh (2022) ... tallied a career-best three PBUs at Northwestern in 2022 ... participated in five bowl games (2018 Valero Alamo, 2019 Camping World, 2020 PlayStation Fiesta, 2021 Cheez-It, and 2022 Military Bowl) and the 2020 Big 12 Championship game against No. 12 Oklahoma ... played 2,381 career snaps ... represented Duke at the Tropical Bowl in January 2023.

Young Defensive Statistics

Year	UT	AT	TT	PBU	INT
2017	0	0	0	0	0
2018	10	2	12	2	0
2019	12	7	19	1	0
2020	18	7	25	2	0
2021	22	9	31	2	1
2022	30	15	45	7	1
Total	92	40	132	14	2

NOTE: Played at Iowa State in 2017, 2018, 2019, 2020 and 2021

HISTORY

ANNUAL LEDGER

AII	NUAL LLD	GER					
Year	Coach	Record	*Conf.	\$Finish	#AP	Pts.	Opp.
1888	Dr. John F. Crowell	2-1	-	-	_	41	49
1889	Dr. John F. Crowell	2-0	-	-	_	9	4
1890	-	0-1	_	_	_	4	10
1891	_	3-0	_	_	_	122	4
1892	_	1-3	_	_	_	38	108
1893	_	3-1	_	_	_	88	40
1894	_	0-1	_	_	_	0	28
	19 - NO TEAM						
1920	Floyd J. Egan	4-0-1	_	_		53	20
1921	James Baldwin	6-1-2	_	_	_	147	32
1922	Herman Steiner	7-2-1	_	_	_	156	57
1923	S.M. Alexander	5-4	_			205	104
			_				
1924	Howard Jones	4-5				129	99
1925	Pat Herron	4-5				58	142
1926	James DeHart	3-6				124	106
1927	James DeHart	4-5				215	117
1928	James DeHart	5-5				155	117
1929	James DeHart	4-6				153	260
1930	James DeHart	8-1-2	4-1-1	4th		147	48
1931	Wallace Wade	5-3-2	3-3-1	8th		74	46
1932	Wallace Wade	7-3	5-3	9th	_	153	40
1933	Wallace Wade	9-1	4-0	1st		181	42
1934	Wallace Wade	7-2	3-1	t3rd	_	185	40
1935	Wallace Wade	8-2	5-0	1st	_	214	45
1936	Wallace Wade	9-1	7-0	1st	11	208	28
1937	Wallace Wade	7-2-1	5-1	4th	20	228	56
1938	Wallace Wade	9-1	5-0	1st	3	117	7
1939	Wallace Wade	8-1	5-0	1st	8	183	42
1940	Wallace Wade	7-2	4-1	2nd	18	203	52
1941	Wallace Wade	9-1	5-0	1st	2	327	68
1942	Eddie Cameron	5-4-1	3-1-1	5th	_	211	98
1943	Eddie Cameron	8-1	4-0	1st	7	335	34
1944	Eddie Cameron	6-4	4-0	1st	11	230	118
1945	Eddie Cameron	6-2	4-0	1st	13	229	114
1946	Wallace Wade	4-5	3-2	5th	_	134	86
1947	Wallace Wade	4-3-2	3-1-1	4th	19	79	90
1948	Wallace Wade	4-3-2	3-2-1	7th	_	144	92
1949	Wallace Wade ^{SOCON}	6-3	4-2	4th	_	260	117
1950	Wallace Wade	7-3	5-2	6th	_	202	108
1951	Bill Murray	5-4-1	4-2	6th	_	201	157
1952	Bill Murray SOCON	8-2	5-0	1st	16	227	72
1953	Bill Murray	7-2-1	4-0	t1st	18	217	81
1954	Bill Murray ^{ACC}	8-2-1	4-0	1st	14	270	161
1955	Bill Murray	7-2-1	4-0	t1st		196	95
1956	Bill Murray	5-4-1	4-1	2nd	_	184	100
1957	Bill Murray	6-3-2	5-1-1	2nd	16	182	135
1958	Bill Murray	5-5	3-2	3rd	-	128	131
1959	Bill Murray	4-6	2-3	6th	_	104	159
1960	Bill Murray ^{ACC}		<u> </u>		10	173	
		8-3		1st			114
1961	Bill Murray	7-3	5-1	1st	20	183	106
1962	Bill Murray ^{ACC}	8-2	6-0	1st		199	105
1963	Bill Murray	5-4-1	5-2	3rd		230	198
1964	Bill Murray	4-5-1	3-2-1	2nd	-	148	135
1965	Bill Murray	6-4	4-2	^3rd		216	157
1966	Tom Harp	5-5	2-3	6th	_	164	237
1967	Tom Harp	4-6	2-4	6th	_	143	153
1968	Tom Harp	4-6	3-4	5th		214	287
1969	Tom Harp	3-6-1	3-3-1	3rd		161	224
1970	Tom Harp	6-5	5-2	2nd		229	252
1971	Mike McGee	6-5	2-3	3rd	_	170	149
1972	Mike McGee	5-6	3-3	4th	-	132	156
1973	Mike McGee	2-8-1	1-4-1	5th	_	132	204
1974	Mike McGee	6-5	2-4	5th	_	201	208
1975	Mike McGee	4-5-2	3-0-2	2nd	_	197	212
1976	Mike McGee	5-5-1	2-3-1	4th	-	234	245
1977	Mike McGee	5-6	2-4	5th	-	231	221

Year	Coach	Record		\$Finish	#AP	Pts.	Opp.
1978	Mike McGee	4-7	2-4	5th		108	247
1979	Shirley "Red" Wilson		0-6	7th		152	264
1980	Shirley "Red" Wilson		1-5	7th		214	296
1981	Shirley "Red" Wilson		3-3	4th		221	243
1982	Shirley "Red" Wilson		3-3	t3rd	-	307	290
1983	Steve Sloan	3-8	3-3	4th		246	350
1984	Steve Sloan	2-9	1-5	6th		128	301
1985	Steve Sloan	4-7 4-7	2-5 2-5	t6th		193	252
1986 1987	Steve Sloan Steve Spurrier	5-6	2-5 2-5	6th 7th		200 301	284 243
1988	Steve Spurrier ^{ACC}	7-3-1	3-3-1	6th		324	324
1989	Steve SpurrierACC	8-4	6-1	t1st	_	377	335
1990	Barry Wilson	4-7	1-6	7th		240	295
1991	Barry Wilson	4-6-1	1-6	t7th	_	231	280
1992	Barry Wilson	2-9	0-8	9th	_	265	343
1993	Barry Wilson	3-8	2-6	7th	_	214	349
1994	Fred Goldsmith ^{ACC}	8-4	5-3	t3rd	_	380	281
1995	Fred Goldsmith	3-8	1-7	8th	_	282	386
1996	Fred Goldsmith	0-11	0-8	9th	_	162	379
1997	Fred Goldsmith	2-9	0-8	9th	_	223	341
1998	Fred Goldsmith	4-7	2-6	t6th	_	229	319
1999	Carl Franks	3-8	3-5	t6th	_	217	363
2000	Carl Franks	0-11	0-8	9th	_	155	430
2001	Carl Franks	0-11	0-8	9th	_	212	491
2002	Carl Franks	2-10	0-8	9th	_	227	353
2003+	Carl Franks	4-8	2-6	8th	_	211	343
2004	Ted Roof	2-9	1-7	t10th	_	183	322
2005	Ted Roof	1-10	0-8	6th	_	177	408
2006	Ted Roof	0-12	0-8	6th	_	179	406
2007	Ted Roof	1-11	0-8	6th	_	215	398
2008	David Cutcliffe	4-8	1-7	6th		241	281
2009	David Cutcliffe	5-7	3-5	5th		302	340
2010	David Cutcliffe	3-9	1-7	t5th	_	303	425
2011	David Cutcliffe	3-9	1-7	6th	_	270	374
2012	David Cutcliffe ^{ACC}	6-7	3-5	5th	-	410	468
2013	David Cutcliffe ^{ACC}	10-4	6-2	1st	23	459	373
2014	David Cutcliffe	9-4	5-3	2nd		421	283
2015	David Cutcliffe	8-5	4-4	4th		410	330
2016	David Cutcliffe	4-8	1-7	6th		280	338
2017	David Cutcliffe	7-6 8-5	3-5	4th		345	263
2018 2019	David Cutcliffe David Cutcliffe	<u>8-5</u> 5-7	3-5	6th 6th		382	356
2019	David Cutcliffe	2-9	3-5 1-9			303 273	350 419
2020	David Cutcliffe	3-9	0-8	7th		274	419
2022	Mike Elko ^{ACC}	9-4	5-3	t2nd		427	287
LULL	Totals			1211U			
	infai2	220-221-31	^x 267-328-13			LL,000	LL,40L

*Southern Conference (1930-52); Atlantic Coast Conference (1953-present)

\$The ACC went to divisional play from 2005-22; Duke was a member of the Coastal Division #Associated Press final national ranking

^Duke & South Carolina finished the 1965 season tied atop the league standings with identical 4-2 records, but the Gamecocks were required to forfeit their victories (ineligible players) and N.C. State & Clemson were declared co-champions with matching 5-2 records

+Carl Franks dismissed as head coach following Week 7 game vs. Wake Forest; Ted Roof served as interim head coach for the final 5 games (2-3)

XSouthern Conference record: 97-22-5 Atlantic Coast Conference record: 170-306-8 SOUTH CONFERENCE COACH OF the Year

ACC Atlantic Coast Conference Coach of the Year

~One ACC Division Due to Covid-19 Pandemic

ALL-TIME RESULTS

1	R	R	Я	-	R	9
-	u	u	ч	, ,	ч	17

Overall Record: 2-1 Head Coach: Dr. John Crowell Captain: W.A. Johnston

N 27	North Carolina	N ¹	W	16-0	600
M 8	North Carolina	N^1	W	25-17	700
M 29	Wake Forest	N ¹	L	0-32	

1889

Overall Record: 2-0 Head Coach: Dr. John Crowell Captain: S.J. Durham

	North Carolina	Н	W	1-0	Forfeit
N 27	Wake Forest	Α	W	8-4	

1890

Overall Record: 0-1 Head Coach: None Captain: Robert L. Durham

N 29	Virginia	N ²	- 1	4-10

1891

Overall Record: 3-0 Head Coach: None Captain: Tom Daniels

N 14	Furman	N ³	W	96-0	
N 20	North Carolina	Α	W	6-4	
N 28	Virginia	N ²	W	20-0	

1892

Overall Record: 1-3 Head Coach: None Captain: W.W. Flowers

N 12	North Carolina	Α	L	0-24	
	VMI	Α	L	0-32	
N 22	Auburn	Α	W	34-6	
N 24	Virginia	N ⁴	L	4-46	

1893

Overall Record: 3-1 Head Coach: None Captain: Alphonso Avery, Jr.

0 18	Wake Forest	N ¹	W	12-6	
0 28	North Carolina	Н	W	6-4	
N 4	Tennessee	Н	W	70-0	
N 11	Virginia	N ⁵	L	0-30	

1894

Overall Record: 0-1 Head Coach: None Captain: Plato Durham

0 24	North Carolina	Α	L	0-28

1920

Overall Record: 4-0-1 Head Coach: Floyd J. Egan Captain: B.B. Jones

0 16	Guilford	W	20-7	
0 23	Emory & Henry	W	7-0	
0 30	Lynchburg	W	13-7	
N 13	Elon	W	13-6	
N 25	Wofford	T	0-0	

1921

Overall Record: 6-1-2 Head Coach: James Baldwin Captain: Richard Leach

	Lynchburg	Н	W	14-13	
8 0	William & Mary	Н	L	0-12	
0 15	Randolph-Macon	Н	W	6-0	
0 22	Emory & Henry	Α	W	7-0	
0 29	Elon	Н	T	0-0	
N 5	Guilford	Н	W	28-0	
N 11	Wake Forest	N^1	W	17-0	
N 19	New York University	A	T	7-7	
N 24	Wofford	Α	W	68-0	

1922

Overall Record: 7-2-1 Head Coach: Herman Steiner Captain: Tom Neal

Guilford		W	43-0	
Hampden-Sydney		W	27-0	
North Carolina	Α	L	0-20	
William & Mary		L	7-13	
Davidson	N ⁸	W	12-0	
Oglethorpe		W	7-6	
Wake Forest	N^1	W	3-0	
Randolph-Macon		W	25-12	
Presbyterian		T	6-6	
Wofford		W	26-0	
	Hampden-Sydney North Carolina William & Mary Davidson Oglethorpe Wake Forest Randolph-Macon Presbyterian	Hampden-Sydney North Carolina William & Mary Davidson Oglethorpe Wake Forest Randolph-Macon Presbyterian	Hampden-Sydney W	Hampden-Sydney

1923

Overall Record: 5-4 Head Coach: S.M. Alexander Captain: Jimmy Simpson

S 29	Guilford		W	68-0	
0 6	Randolph-Macon		W	54-0	
0 12	North Carolina	Н	L	6-14	
0 20	William & Mary	N^6	L	0-21	
0 27	Virginia	Α	L	0-33	
N 3	Elon	N ⁷	W	39-0	
N 10	Wake Forest	Α	L	6-16	
N 24	Newberry	Н	W	20-14	
N 29	Davidson	N ⁸	W	18-6	

1924

Overall Record: 4-5 Head Coach: Howard Jones Captain: Game captains

	N.C. State	Α	L	0-14	
	Guilford	Н	W	33-6	
0 11	North Carolina	Α	L	0-6	
	Richmond	Α	W	14-0	
	William & Mary	N ⁹	L	3-21	
	Elon	Н	W	54-0	
N 11	Wake Forest	Н	L	0-32	
	Wofford	Н	W	12-0	
	Davidson	Н	L	13-20	

1925

Overall Record: 4-5 Head Coach: Pat Herron Captain: Fred Grigg

	Guilford	Н	W	33-0	
	N.C. State	Н	L	0-13	
0 10	North Carolina	Н	L	0-41	
0 17	Elon	Α	W	6-0	
0 24	William & Mary	N ⁹	L	0-41	
0 31	Richmond	Н	W	10-0	
N 7	Wake Forest	Н	L	3-21	
N 20	Wofford	Α	W	6-0	
N 25	Davidson	Α	L	0-26	

1926

Overall Record: 3-6 Head Coach: James DeHart Captain: James Thompson

	Guilford	Н	W	32-0	
	Richmond	Α	L	7-9	
	Elon	Н	W	32-0	
0 16	North Carolina	Α	L	0-6	
0 30	Wake Forest	N ¹⁰	L	0-21	
N 5	Columbia	Α	L	0-24	
N 12	N.C. State	Α	L	19-26	
N 19	Wofford	Н	W	34-0	
N 24	Davidson	Н	L	0-20	

1927

Overall Record: 4-5 Head Coach: James DeHart Captain: C.C. Bennett

S 23	Furman	Н	L	7-13	
01	Boston College	Α	W	25-9	
0 8	Washington & Lee	Α	L	7-12	
0 15	Richmond	Н	W	72-0	
0 22	Navy	Α	L	6-32	
0 29	Wake Forest	Α	W	32-6	
N 12	N.C. State	Н	L	18-20	12,000
N 19	North Carolina	Н	L	0-18	
N 23	Davidson	A	W	48-7	

1928

Overall Record: 5-5 Head Coach: James DeHart Captain: Roy Hunter

S 29	Furman	Α	L	0-6	
0 6	South Dakota	Н	W	25-7	
0 13	Boston College	Α	L	0-19	
0 20	Navy	Α	L	0-6	
0 27	Georgetown	Α	L	0-35	
N 3	Mercer	Н	W	38-18	
N 10	Wake Forest	Н	W	38-0	
N 17	N.C. State	Α	W	14-12	
N 29	Davidson	Н	W	33-0	
D 8	North Carolina	Α	L	7-14	

1929

Overall Record: 4-6 Head Coach: James DeHart Captain: Henry Kistler

	Mercer	Α	W	19-6	
0 5	Pittsburgh	Н	L	7-52	25,000
0 19	Navy	Α	L	13-45	
0 26	Villanova	Α	L	12-58	
N 2	Boston College	Α	L	12-20	
N 9	Louisiana State	Н	W	32-6	
N 16	N.C. State	Н	W	19-12	
N 23	Wake Forest	Н	W	20-0	500
N 28	Davidson	Α	L	12-13	
D 7	North Carolina	Н	L	7-48	

NOTE: The Duke-Pittsburgh game on October 5 marked the first game in Duke Stadium.

193	80			
Overa	II Record: 8-1-2			SC: 4-1-1 (4th)
	Coach: James DeHart			
Capta	in: Lee Davis			
S 27	South Carolina	Н	L	0-22
0 4	Virginia	Н	W	32-0
0 11	Davidson	Н	W	12-0
0 18	Navy	Α	W	18-0
0 25	Wofford	Н	W	14-0
N 1	Villanova	Α	W	12-6
N 8	Kentucky	Н	W	14-7
N 15	N.C. State	Α	W	18-0
N 22	Wake Forest	Α	T	13-13
N 27	Washington & Lee	Н	W	14-0
D 6	North Carolina	Α	T	0-0
193	1 Record: 5-3-2			
Capta	Coach: Wallace Wade iin: Kidd Brewer			,,,,,,,,,,,,,,,,,,,,,,,,,,,,,,,,,,,,,,,
S 26	South Carolina	Α	L	0-7
0 3	VMI	Н	W	13-0
0 10	Villanova	Н	W	18-0
0 17	Davidson	Α	T	0-0
0 23	Wake Forest	Н	W	28-0
0 31	Tennessee	Α	L	2-25
N 7	Kentucky	Α	W	7-0
N 14	N.C. State	Н	L	0-14
N 21	North Carolina	Н	T	0-0
	North Carolina Washington & Lee	H A	T W	0-0 6-0
N 28	Washington & Lee			
N 28 193	Washington & Lee			
N 28 193 Overa	Washington & Lee			6-0
N 28 193 Overa Head	Washington & Lee			6-0
N 28 193 Overa Head Capta	Washington & Lee 12 111 Record: 7-3 Coach: Wallace Wade 111: Lowell Mason Davidson	A	W	6-0 SC: 5-3 (9th)
N 28 193 Overa Head Capta	Washington & Lee 2 Ill Record: 7-3 Coach: Wallace Wade in: Lowell Mason	A	W	6-0 SC: 5-3 (9th)
N 28 193 Overa Head Capta S 24 0 1 0 8	Washington & Lee	H A A	W W W	6-0 SC: 5-3 (9th) 13-0 44-0 7-18
N 28 193 Overa Head Capta S 24 0 1 0 8 0 15	Washington & Lee 12 11 Record: 7-3 Coach: Wallace Wade 1in: Lowell Mason Davidson VMI Auburn Maryland	H A A A	W W W L	6-0 SC: 5-3 (9th) 13-0 44-0 7-18 34-0
N 28 193 Overa Head Capta S 24 0 1 0 8 0 15	Washington & Lee	H A A	W W W	6-0 SC: 5-3 (9th) 13-0 44-0 7-18
N 28 193 Overa Head Capta S 24 0 1 0 8 0 15 0 21	Washington & Lee 12 11 Record: 7-3 Coach: Wallace Wade 1in: Lowell Mason Davidson VMI Auburn Maryland	H A A A	W W W L	6-0 SC: 5-3 (9th) 13-0 44-0 7-18 34-0
Head	Washington & Lee 12 11 Record: 7-3 Coach: Wallace Wade iin: Lowell Mason Davidson VMI Auburn Maryland Wake Forest	H A A H H	W W W L W	6-0 SC: 5-3 (9th) 13-0 44-0 7-18 34-0 9-0
N 28 193 Overa Head Capta S 24 0 1 0 8 0 15 0 21 0 29	Washington & Lee 12 11 Record: 7-3 Coach: Wallace Wade in: Lowell Mason Davidson VMI Auburn Maryland Wake Forest Tennessee	H A A H H	W W W L W	6-0 SC: 5-3 (9th) 13-0 44-0 7-18 34-0 9-0 13-16
N 28 193 Overa Head Capta S 24 0 1 0 8 0 15 0 21 0 29 N 5	Washington & Lee II Record: 7-3 Coach: Wallace Wade iin: Lowell Mason Davidson VMI Auburn Maryland Wake Forest Tennessee Kentucky	H A A H H A	W W W L W	13-0 44-0 7-18 34-0 9-0 13-16 13-0

N 25	Washington & Lee	Н	W	13-0	
193	3			SC CI	hampions
0vera	Overall Record: 9-1			SC:	4-0 (1st)
Head	Coach: Wallace Wade				
Capta	nin: Carl Schock				
S 30	VMI	N^7	w	37-6	10.000
0.7	Wake Forest	Н.	W	22-0	.0,000
0.14	Tonnossoo	ш	w	10-2	22 000

3 30	A IAI I	114	YY	31.0	10,000
0 7	Wake Forest	Н	W	22-0	
0 14	Tennessee	Н	W	10-2	22,000
0 21	Davidson	Α	W	19-7	
0 28	Kentucky	Α	W	14-7	15,000
N 4	Auburn	Н	W	13-7	
N 11	Maryland	Α	W	38-7	10,000
N 18	North Carolina	Н	W	21-0	32,000
N 25	N.C. State	Н	W	7-0	10,000
D 2	Georgia Tech	Α	L	0-6	16,000

1934
Overall Record: 7-2
Head Coach: Wallace Wade
Captain: Jack Dunlap

S 29	VMI	Α	W	46-0	
0 6	Clemson	Н	W	20-6	7,000
0 13	Georgia Tech	Н	W	20-0	30,000
0 20	Davidson	Α	W	20-0	10,000
0 27	Tennessee	Α	L	6-14	20,000
N 3	Auburn	Α	W	13-6	3,000
N 10	Wake Forest	Н	W	28-7	
N 17	North Carolina	Α	L	0-7	30,000
D 1	N.C. State	Н	W	32-0	9,000

SC: 3-1 (t3rd)

<u> 193</u>	5			SC CI	nampions
Overa	II Record: 8-2			SC:	5-0 (1st)
Head	Coach: Wallace Wade				
Capta	in: James Johnston				
S 21	Wake Forest	N^7	W	26-7	13,000
S 28	South Carolina	Н	W	47-0	8,000
0 5	Washington & Lee	N ²	W	26-0	15,000
0 12	Clemson	Н	W	38-12	9,000
0 19	Georgia Tech	Α	L	0-6	12,000
0 25	Auburn	Н	L	0-7	8,000
N 2	Tennessee	Н	W	19-6	15,000
N 9	Davidson	Α	W	26-7	7,000
N 16	North Carolina	Н	W	25-0	46,880
N 23	N. C. State	Α	W	7-0	10,000

193	36			SC Cha	ampions
Overa	all Record: 9-1			SC:	7-0 (1st
Head	National Ranking: Coach: Wallace Wa ain: Ace Parker				
S 19	Davidson	N ⁷	W	13-0	9,10

S 19	Davidson	N^7	W	13-0	9,101
S 26	Colgate	Н	W	6-0	22,360
0 3	South Carolina	Α	W	21-0	6,382
0 10	Clemson	Н	W	25-0	4,127
0 17	Georgia Tech	Н	W	19-6	29,953
0 24	Tennessee (2/-)	Α	L	13-15	13,263
0 31	Washington & Lee (13/-)	N ²	W	51-0	6,691
N 7	Wake Forest (15/-)	Α	W	20-0	3,546
N 14	North Carolina (13/-)	Α	W	27-7	32,000
N 26	N.C. State (11/-)	Н	W	13-0	17,320

193 <i>1</i>	
Overall Record: 7-2-1	SC: 5-1 (4th)
Final National Ranking: 20th (AP)	
Head Coach: Wallace Wade	
Captain: Woodrow Lipscomb	

S 25	Virginia Tech	N^7	W	25-0	7,768
0 2	Davidson	Α	W	34-6	5,128
0 9	Tennessee	Н	T	0-0	31,683
0 16	Georgia Tech	Α	W	20-19	24,344
0 23	Colgate (10/-)	Α	W	13-0	7,606
0 30	Washington & Lee (13/-)	N^2	W	43-0	6,426
N 6	Wake Forest (11/-)	Н	W	67-0	1,735
N 13	North Carolina (8/-)	Н	L	6-14	35,854
N 20	N.C. State	Α	W	20-7	6,110
N 27	Pittsburgh (18/1)	Н	L	0-10	36.165

1938	SC Champions • Rose Bowl
Overall Record: 9-1	SC: 5-0 (1st)
Final National Ranking: 3rd (AP)	
Head Coach: Wallace Wade	
Captain: Dan Hill & Eric Tipton	

S 24	Virginia Tech	N^7	W	18-0	
0 1	Davidson	Н	W	27-0	
0 8	Colgate	N^{11}	W	7-0	23,950
0 15	Georgia Tech	Н	W	6-0	30,000
0 22	Wake Forest (9/-)	N^{12}	W	7-0	
0 29	North Carolina (11/-)	Α	W	14-0	35,000
N 12	Syracuse (7/-)	Α	W	21-0	
N 19	N.C. State (4/-)	Н	W	7-0	15,000
N 26	Pittsburgh (3/4)	Н	W	7-0	49,138
J 2	Southern California (3/7)	N ¹³	L	3-7	93,000

Final I Head (9 I Record: 8-1 National Ranking: 8th Coach: Wallace Wade in: Allen Johnson	(AP)			5-0 (1st)
S 30	Davidson	Α	W	26-6	10,000
07	Colgate	Н	W	37-0	20,000
0 14	Pittsburgh	Α	L	13-14	50,000
0 21	Syracuse (13/-)	Н	W	33-6	20,000
0 28	Wake Forest (12/-)	Н	W	6-0	16,000
N 4	Georgia Tech (12/-)	Α	W	7-6	30,000
N 11	VMI (15/-)	Α	W	20-7	12,000
N 18	North Carolina (13/7)	Н	W	13-3	52,000
N 25	N.C. State (8/-)	Α	W	28-0	

194	10				
Final Head	ll Record: 7-2 National Ranking: 18th Coach: Wallace Wade iin: Alex Winterson	(AP)		SC:	4-1 (2nd)
S 28	VMI	Н	W	23-0	7,000
0 5	Tennessee	Α	L	0-13	25,000
0 19	Colgate	Α	W	13-0	14,000
0 26	Wake Forest	Α	W	23-0	12,000
N 2	Georgia Tech (19/-)	Н	W	41-7	34,000
N 9	Davidson (12/-)	Α	W	46-13	5,000
N 16	North Carolina (12/-)	Α	L	3-6	41,000
N 23	N.C. State	Н	W	42-6	10,000
N 30	Pittsburgh (20/-)	Н	W	12-7	27.000

194	11		SC Cha	mpions • R	ose Bowl
0 4 Tennessee H W 19-0 45,0 0 11 Maryland N ¹⁴ W 50-0 14,0 0 18 Colgate (3/-) H W 27-14 25,0 0 25 Pittsburgh (4/-) A W 27-14 28,0 N 1 Georgia Tech (4/-) A W 14-0 27,0	5-0 (1st)				
S 27	Wake Forest	Н	W	43-14	7,000
0 4	Tennessee	Н	W	19-0	45,000
0 11	Maryland	N ¹⁴	W	50-0	14,000
0 18	Colgate (3/-)	Н	W	27-14	25,000
0 25	Pittsburgh (4/-)	Α	W	27-14	28,000
N 1	Georgia Tech (4/-)	Α	W	14-0	27,000
N 8	Davidson (4/-)	Α	W	56-0	10,000
N 15	North Carolina (3/-)	Н	W	20-0	45,000
N 22	N.C. State (3/-)	Α	W	55-6	10,000

NOTE: After large crowds had been banned on the West Coast due to the Japanese bombing of Pearl Harbor, Duke hosted the Rose Bowl on January 1, 1942, marking the only time the game has been played away from Pasadena, Calif.

16-20 56,000

Oregon State (2/12)

1942 **SC:** 3-1-1 (5th) Overall Record: 5-4-1 Head Coach: Eddie Cameron Captain: Jim Smith N^{12} 21-0 2,500 S 26 Davidson Wake Forest 7-20 7,000 03 Α 0 10 Georgia Navy 12-26 8,000 Colgate (-/9) N^{11} 34-0 18,782 Pittsburgh Georgia Tech (-/9) 0 24 28-0 20,000 0 31 7-26 24,000 Н N 7 Maryland Н W 42-0 9,000 N 14 North Carolina 13-13 32,000 N 21 N.C. State Н W 47-0 16,000 N 28 Jacksonville NAS 0-13 7,500

Overa	3		SC	Champions	1948				1953		ACC Cha	ampions
Final I	II Record: 8-1 National Ranking: 7th (AP) Coach: Eddie Cameron			C: 4-0 (1st)	Overall Record: 4-3-2 Head Coach: Wallace Wade Captain: Al DeRogatis			SC: 3-2-1 (7th)	Overall Record: 7-2-1 Final National Ranking: 18th (Head Coach: Bill Murray	(AP); 18th (UPI)		-0 (t1st)
Capta	in: Game captains								Captain: Howard Pitt			
S 8	Camp Laiouna	H V	W 40-0	0 12,700	S 25 N.C. State O 2 Tennessee	A H	T T	0-0 20,000 7-7 22,000	S 19 South Carolina (10/-)	A W	20-7	30,000
S 25			V 61-0		0.9 Navy	H	W	28-7 25,000	S 26 Wake Forest (10/-)	H W		20,000
0 2			N 42-0		0 16 Maryland (18/-)	N ¹⁷	W	13-12 22,000	0 3 Tennessee (12/-)	A W		30,000
0 9			L 13-14		0 23 Virginia Tech (15/-)	N ¹⁸	W	7-0 13,500	0 10 Purdue (8/-)	H W		30,000
0 16			V 14-		0 30 Georgia Tech (-/6)	Н	L	7-19 32,000	0 17 Army (7/-)	N ¹⁵ L		23,000
0 30			V 14-		N 6 Wake Forest (-/18)	H	L	20-27 20,000	0 24 N.C. State (16/-)	H W	31-0	15,000
N 6			N 75-0		N 13 George Washington	<u>H</u>	W	62-0 12,000	0 31 Virginia (13/-)	N ⁹ W		25,000
N 13 N 20			N 49-0 N 27-0		N 20 North Carolina (-/5)	A		0-20 44,500	N 7 Navy (10/-) N 21 Georgia Tech (15/12)	N ¹⁴ T A L	0-0 10-13	15,000 40,000
14 20	HOI LII Carollila (0/)	` '		21,000	10.10				N 28 North Carolina	H W		40,000
194	A				1949				The state of the s		00 20	.0,000
-	II Record: 6-4	SC (Champions •	Sugar Bowl 6C: 4-0 (1st)	Overall Record: 6-3 Head Coach: Wallace Wade			SC: 4-2 (4th)	1954	ACC Cham	pions • Oran	ao Poud
	National Ranking: 11th (AP)		3	6: 4-0 (ISI)	Captain: Louis Allen				Overall Record: 8-2-1	ALL CIIdIII		ge вош 4-0 (1st)
	Coach: Eddie Cameron				Captain: Louis Allen				Final National Ranking: 14th ((AP): 14th (UPI)	A00	1 0 (131)
	in: Gordon Carver				S 24 Richmond	Н	W	67-0 12,000	Head Coach: Bill Murray	,,		
•					0 1 Tennessee	Α	W	21-7 40,000	Captain: Jerry Barger			
S 23			V 61-		0 8 Navy (14/-)	Α	L	14-28 22,000				
S 30		A I			0 15 N.C. State	H	W	14-13 20,000	S 25 Pennsylvania (19/-)	A W	52-0	31,000
07			L 6-13		0 22 Virginia Tech	H	W	55-7 10,000	0 2 Tennessee (7/-)	H W		30,000
0 14 0 21			L 0-1 L 7-2		0 29 Georgia Tech N 5 Wake Forest (16/-)	A H	W	27-14 38,000 7-27 35,000	0 9 Purdue (6/5) 0 16 Army (6/18)	A T H L	13-13 14-28	47,000 42,500
N 4			V 19-1:		N 12 George Washington	<u>п</u> А	W	35-0 9,823	0 23 N.C. State (19/-)	A W	21-7	10,200
N 11			W 34-0		N 19 North Carolina		L	20-21 57,500	0 30 Georgia Tech (16/-)	H W		33,000
N 18	, ,		W 34-				_		N 6 Navy (11/19)	N ⁹ L		28,000
N 25		A V	V 33-0		1950				N 13 Wake Forest	A W	28-21	10,000
J1	Alabama (11/-)	N ¹⁶ V	N 29-20	6 73,000				60. F 2 ((HL)	N 20 South Carolina	H W	26-7	13,000
					Overall Record: 7-3 Head Coach: Wallace Wade			SC: 5-2 (6th)	N 27 North Carolina (20/-)	A W		35,000
194	5		SC	Champions	Captain: Billy Cox				J 1 Nebraska (14/-)	N ¹⁹ W	34-7	68,750
	Il Record: 6-2			C: 4-0 (1st)	Supram Siny Cox							
Final I	National Ranking: 13th (AP)				S 23 South Carolina (16/-)	Α	W	14-0 28,000	1955		ACC Cha	ampions
Head	Coach: Eddie Cameron				S 30 Pittsburgh (16/-)	Н	W	28-14 25,000	Overall Record: 7-2-1		ACC: 4	-0 (t1st)
Capta	ins: Ernie Knotts & Kelley Mo	ote			0 7 Tennessee (14/-)	Н	L	7-28 30,000	Final National Ranking: 16th ((UPI)		
					0 14 N.C. State	A	W	7-0 16,500	Head Coach: Bill Murray			
S 22			V 60-0		0 21 Richmond	A	W	41-0 4,000	Captain: Jesse Birchfield			
S 29 0 6			N 76-0 L 0-2		O 28 Maryland N 4 Georgia Tech	H	L W	14-26 20,000 30-21 30,000	S 24 N.C. State	A W	33-7	20,000
0 13			V 26-19		N 4 Georgia Tech N 11 Wake Forest	<u>п</u> Н	L	7-13 25,000	0 1 Tennessee (16/-)	A W A		25,500
0 27		115 L			N 18 Virginia Tech	N ¹²	W	47-6 5,000	0 8 William & Mary (13/-)	H W	47-7	15,000
N 3		-	V 14-0		N 25 North Carolina	A	W	7-0 40,000	0 15 Ohio State (11/14)	A W		82,254
N 10		H V	V 26-13					<u> </u>	0 22 Pittsburgh (5/-)	H L	7-26	31,000
N 24	North Carolina (15/-)	H V	V 14-	7 44,000	1951				0 29 Georgia Tech (17/12)	A L		40,000
								00 10 ((11)	N 5 Navy (-/9)	N ¹⁴ T	7-7	27,119
194												
194	6				Overall Record: 5-4-1 Head Coach: Bill Murray			SC: 4-2 (6th)	N 12 South Carolina (18/-)	A W	41-7	18,000
			S	2: 3-2 (5th)	Head Coach: Bill Murray			SC: 4-2 (6th)	N 19 Wake Forest (20/-)	H W	41-7 14-0	15,000
Overa	6 II Record: 4-5 Coach: Wallace Wade		S	C: 3-2 (5th)				SC: 4-2 (6tn)			41-7 14-0	
Overa Head	Il Record: 4-5		S	C: 3-2 (5th)	Head Coach: Bill Murray Captain: James Gibson S 22 South Carolina	A	W	34-6 28,000	N 19 Wake Forest (20/-) D 3 North Carolina	H W	41-7 14-0	15,000
Overa Head Capta	II Record: 4-5 Coach: Wallace Wade in: Bill Milner				Head Coach: Bill Murray Captain: James Gibson S 22 South Carolina S 29 Pittsburgh	Α	W W	34-6 28,000 19-14 20,000	N 19 Wake Forest (20/-) D 3 North Carolina 1956	H W	41-7 14-0 6-0	15,000 34,000
Overa Head Capta	II Record: 4-5 Coach: Wallace Wade in: Bill Milner N.C. State	A [L 6-1:	3 22,000	Head Coach: Bill Murray Captain: James Gibson S 22 South Carolina S 29 Pittsburgh 0 6 Tennessee (-/3)	A A	W L	34-6 28,000 19-14 20,000 0-26 45,000	N 19 Wake Forest (20/-) D 3 North Carolina 1956 Overall Record: 5-4-1	H W	41-7 14-0 6-0	15,000
Overal Head Capta	Il Record: 4-5 Coach: Wallace Wade in: Bill Milner N.C. State Tennessee	H L	L 6-1; L 7-1;	3 <u>22,000</u> 2 <u>42,000</u>	Head Coach: Bill Murray Captain: James Gibson S 22 South Carolina S 29 Pittsburgh 0 6 Tennessee (-/3) 0 13 N.C. State	A A H	W L W	34-6 28,000 19-14 20,000 0-26 45,000 27-21 23,000	N 19 Wake Forest (20/-) D 3 North Carolina 1956 Overall Record: 5-4-1 Final National Ranking: 20th	H W	41-7 14-0 6-0	15,000 34,000
Overa Head Capta S 28 0 5 0 12	II Record: 4-5 Coach: Wallace Wade in: Bill Milner N.C. State Tennessee Navy N	H L 1 ¹⁴ V	L 6-1; L 7-1; V 21-0	3 22,000 2 42,000 6 38,704	Head Coach: Bill Murray Captain: James Gibson S 22 South Carolina S 29 Pittsburgh 0 6 Tennessee (-/3) 0 13 N.C. State 0 20 Virginia Tech	A A H N ⁹	W L W	34-6 28,000 19-14 20,000 0-26 45,000 27-21 23,000 55-6 20,000	N 19 Wake Forest (20/-) D 3 North Carolina 1956 Overall Record: 5-4-1 Final National Ranking: 20th Head Coach: Bill Murray	H W	41-7 14-0 6-0	15,000 34,000
Overal Head Capta		H L 1 ¹⁴ V H V	L 6-1; L 7-1;	3 22,000 2 42,000 6 38,704 0 10,000	Head Coach: Bill Murray Captain: James Gibson S 22 South Carolina S 29 Pittsburgh 0 6 Tennessee (-/3) 0 13 N.C. State	A A H	W L W	34-6 28,000 19-14 20,000 0-26 45,000 27-21 23,000	N 19 Wake Forest (20/-) D 3 North Carolina 1956 Overall Record: 5-4-1 Final National Ranking: 20th	H W	41-7 14-0 6-0	15,000 34,000
Overa Head Capta S 28 0 5 0 12 0 19		H L V ¹⁴ V H V	L 6-1: L 7-1: V 21-0 V 41-0	3 22,000 2 42,000 6 38,704 0 10,000 9 59,031	Head Coach: Bill Murray Captain: James Gibson S 22 South Carolina S 29 Pittsburgh 0 6 Tennessee (-/3) 0 13 N.C. State 0 20 Virginia Tech 0 27 Virginia	A A H N ⁹	W L W W	34-6 28,000 19-14 20,000 0-26 45,000 27-21 23,000 55-6 20,000 7-30 25,000	N 19 Wake Forest (20/-) D 3 North Carolina 1956 Overall Record: 5-4-1 Final National Ranking: 20th Head Coach: Bill Murray	H W	41-7 14-0 6-0 ACC: 4	15,000 34,000
Overa Head (Capta) S 28 0 5 0 12 0 19 0 26		H I V ¹⁴ V H V V ¹⁵ I H I	L 6-1; L 7-1; N 21-0 N 41-(L 0-1)	3 22,000 2 42,000 6 38,704 0 10,000 9 59,031 4 44,000	Head Coach: Bill Murray Captain: James Gibson S 22 South Carolina S 29 Pittsburgh 0 6 Tennessee (-/3) 0 13 N.C. State 0 20 Virginia Tech 0 27 Virginia N 3 Georgia Tech (-/5)	A A H N ⁹ H	W L W W	34-6 28,000 19-14 20,000 0-26 45,000 27-21 23,000 55-6 20,000 7-30 25,000 14-14 36,000	N 19 Wake Forest (20/-) D 3 North Carolina 1956 Overall Record: 5-4-1 Final National Ranking: 20th Head Coach: Bill Murray Captain: Buddy Bass	H W H W	41-7 14-0 6-0 ACC: 4	15,000 34,000
Overal Head (Capta) S 28 0 5 0 12 0 19 0 26 N 2 N 9 N 16		H I H V H V I I I I I I I I I I I I I I I I I I I	L 6-1: L 7-1: N 21-0 N 41-0 L 0-1: L 0-1: N 13-0	3 22,000 2 42,000 6 38,704 0 10,000 9 59,031 4 44,000 0 25,000 0 18,000	Head Coach: Bill Murray Captain: James Gibson S 22 South Carolina S 29 Pittsburgh 0 6 Tennessee (-/3) 0 13 N.C. State 0 20 Virginia Tech 0 27 Virginia N 3 Georgia Tech (-/5) N 10 Wake Forest	A A H N° H A	W L W U L T	34-6 28,000 19-14 20,000 0-26 45,000 27-21 23,000 55-6 20,000 7-30 25,000 14-14 36,000 13-19 30,000	N 19 Wake Forest (20/-) D 3 North Carolina 1956 Overall Record: 5-4-1 Final National Ranking: 20th Head Coach: Bill Murray Captain: Buddy Bass S 22 South Carolina (16/-) S 29 Virginia D 6 Tennessee (-/9)	H W H W (UPI)	41-7 14-0 6-0 ACC: 4 0-7 40-7 20-33	15,000 34,000 4-1 (2nd) 25,000 17,000 22,000
Overal Head (Capta) S 28 0 5 0 12 0 19 0 26 N 2 N 9		H I H V H V I I I I I I I I I I I I I I I I I I I	L 6-1: L 7-1: N 21-0 N 41-0 L 0-1: L 0-1: N 13-0	3 22,000 2 42,000 6 38,704 0 10,000 9 59,031 4 44,000 0 25,000 0 18,000	Head Coach: Bill Murray Captain: James Gibson S 22 South Carolina S 29 Pittsburgh 0 6 Tennessee (-/3) 0 13 N.C. State 0 20 Virginia Tech 0 27 Virginia N 3 Georgia Tech (-/5) N 10 Wake Forest N 17 William & Mary	A H N° H A H A	W L W W L T L	34-6 28,000 19-14 20,000 0-26 45,000 27-21 23,000 55-6 20,000 7-30 25,000 14-14 36,000 13-19 30,000 13-14 14,000	N 19 Wake Forest (20/-) D 3 North Carolina 1956 Overall Record: 5-4-1 Final National Ranking: 20th Head Coach: Bill Murray Captain: Buddy Bass S 22 South Carolina (16/-) S 29 Virginia O 6 Tennessee (-/9) O 13 SMU (-/19)	(UPI) A L A W H L H W	41-7 14-0 6-0 ACC: 4 0-7 40-7 20-33 14-6	15,000 34,000 1-1 (2nd) 25,000 17,000 22,000 25,000
S 28 0 5 0 12 0 19 0 26 N 2 N 9 N 16 N 23	Il Record: 4-5 Coach: Wallace Wade in: Bill Milner N.C. State Tennessee Navy Richmond (12/-) Army (13/1) Georgia Tech (19/16) Wake Forest (-/13) South Carolina (20/-) North Carolina (-/14)	H I H V H V I I I I I I I I I I I I I I I I I I I	L 6-1: L 7-1: N 21-0 N 41-0 L 0-1: L 0-1: N 13-0	3 22,000 2 42,000 6 38,704 0 10,000 9 59,031 4 44,000 0 25,000 0 18,000	Head Coach: Bill Murray Captain: James Gibson S 22 South Carolina S 29 Pittsburgh 0 6 Tennessee (-/3) 0 13 N.C. State 0 20 Virginia Tech 0 27 Virginia N 3 Georgia Tech (-/5) N 10 Wake Forest N 17 William & Mary N 24 North Carolina	A H N° H A H A	W L W W L T L	34-6 28,000 19-14 20,000 0-26 45,000 27-21 23,000 55-6 20,000 7-30 25,000 14-14 36,000 13-19 30,000 13-14 14,000 19-7 50,000	N 19 Wake Forest (20/-) D 3 North Carolina 1956 Overall Record: 5-4-1 Final National Ranking: 20th Head Coach: Bill Murray Captain: Buddy Bass S 22 South Carolina (16/-) S 29 Virginia D 6 Tennessee (-/9) D 13 SMU (-/19) D 20 Pittsburgh (-/16)	H W H W W W W W W L	41-7 14-0 6-0 ACC: 4 0-7 40-7 20-33 14-6 14-27	25,000 17,000 22,000 25,000 26,000
Overal Head (Capta) S 28 0 5 0 12 0 19 0 26 N 2 N 9 N 16	Il Record: 4-5 Coach: Wallace Wade in: Bill Milner N.C. State Tennessee Navy Richmond (12/-) Army (13/1) Georgia Tech (19/16) Wake Forest (-/13) South Carolina (20/-) North Carolina (-/14)	H I H V H V I I I I I I I I I I I I I I I I I I I	L 6-1: L 7-1: N 21-0 N 41-0 L 0-1: L 0-1: N 13-0	3 22,000 2 42,000 6 38,704 0 10,000 9 59,031 4 44,000 0 25,000 0 18,000	Head Coach: Bill Murray Captain: James Gibson S 22 South Carolina S 29 Pittsburgh 0 6 Tennessee (-/3) 0 13 N.C. State 0 20 Virginia Tech 0 27 Virginia N 3 Georgia Tech (-/5) N 10 Wake Forest N 17 William & Mary	A H N° H A H A	W L W W L T L	34-6 28,000 19-14 20,000 0-26 45,000 27-21 23,000 55-6 20,000 7-30 25,000 14-14 36,000 13-19 30,000 13-14 14,000	N 19 Wake Forest (20/-) D 3 North Carolina 1956 Overall Record: 5-4-1 Final National Ranking: 20th Head Coach: Bill Murray Captain: Buddy Bass S 22 South Carolina (16/-) S 29 Virginia D 6 Tennessee (-/9) D 13 SMU (-/19) D 20 Pittsburgh (-/16) D 27 N.C. State	H W H W W W W W W L H W W W W W W W W W	41-7 14-0 6-0 ACC: 4 0-7 40-7 20-33 14-6 14-27 42-0	25,000 17,000 22,000 25,000 17,000 22,000 26,000 12,000
Overal Head (Captain S 28 0 5 0 12 0 19 0 26 N 2 N 9 N 16 N 23	Il Record: 4-5 Coach: Wallace Wade in: Bill Milner N.C. State Tennessee Navy Richmond (12/-) Army (13/1) Georgia Tech (19/16) Wake Forest (-/13) South Carolina (20/-) North Carolina (-/14)	H I H V H V I I I I I I I I I I I I I I I I I I I	L 6-1: L 7-1: N 21-0 N 41-1: L 0-1: L 0-1: N 13-1: N 39-0 L 7-2:	3 22,000 2 42,000 6 38,704 0 10,000 9 59,031 4 44,000 0 25,000 0 18,000	Head Coach: Bill Murray Captain: James Gibson S 22 South Carolina S 29 Pittsburgh 0 6 Tennessee (-/3) 0 13 N.C. State 0 20 Virginia Tech 0 27 Virginia N 3 Georgia Tech (-/5) N 10 Wake Forest N 17 William & Mary N 24 North Carolina	A A H N° H A H A	W L W W L T L	34-6 28,000 19-14 20,000 0-26 45,000 27-21 23,000 55-6 20,000 7-30 25,000 14-14 36,000 13-19 30,000 13-14 14,000 19-7 50,000 SC Champions	N 19 Wake Forest (20/-) D 3 North Carolina 1956 Overall Record: 5-4-1 Final National Ranking: 20th Head Coach: Bill Murray Captain: Buddy Bass S 22 South Carolina (16/-) S 29 Virginia D 6 Tennessee (-/9) D 13 SMU (-/19) D 20 Pittsburgh (-/16) D 27 N.C. State N 3 Georgia Tech (-/2)	H W H W W W W W W W W H L	41-7 14-0 6-0 ACC: 4 0-7 40-7 20-3 14-6 14-27 42-0 0-7	25,000 17,000 22,000 25,000 26,000 12,000 38,000
Overal Head (Captal S 28 0 5 0 12 0 19 0 26 N 2 N 9 N 16 N 23 19 4 Overal Final I		H I H V H V I I I I I I I I I I I I I I I I I I I	L 6-1: L 7-1: N 21-0 N 41-1: L 0-1: L 0-1: N 13-1: N 39-0 L 7-2:	3 22,000 2 42,000 6 38,704 0 10,000 9 59,031 4 44,000 0 25,000 0 18,000 2 43,385	Head Coach: Bill Murray Captain: James Gibson S 22 South Carolina S 29 Pittsburgh 0 6 Tennessee (-/3) 0 13 N.C. State 0 20 Virginia Tech 0 27 Virginia N 3 Georgia Tech (-/5) N 10 Wake Forest N 17 William & Mary N 24 North Carolina 1952 Overall Record: 8-2 Final National Ranking: 16th (Head Coach: Bill Murray	A A H N° H A H A	W L W W L T L	34-6 28,000 19-14 20,000 0-26 45,000 27-21 23,000 55-6 20,000 7-30 25,000 14-14 36,000 13-19 30,000 13-14 14,000 19-7 50,000 SC Champions	N 19 Wake Forest (20/-) D 3 North Carolina 1956 Overall Record: 5-4-1 Final National Ranking: 20th Head Coach: Bill Murray Captain: Buddy Bass S 22 South Carolina (16/-) S 29 Virginia D 6 Tennessee (-/9) D 13 SMU (-/19) D 20 Pittsburgh (-/16) D 27 N.C. State	H W H W W W W W W L H W W W W W W W W W	41-7 14-0 6-0 ACC: 4 0-7 40-7 20-3 14-6 14-27 42-0 0-7	25,000 17,000 22,000 25,000 17,000 22,000 26,000 12,000
Overal Head (Captal S 28 0 5 0 12 0 19 0 26 N 2 N 9 N 16 N 23 194 Overal Final Head (Captal S 28 194 194 194 194 194 194 194 194 194 194		H I H V H V I I I I I I I I I I I I I I I I I I I	L 6-1: L 7-1: N 21-0 N 41-1: L 0-1: L 0-1: N 13-1: N 39-0 L 7-2:	3 22,000 2 42,000 6 38,704 0 10,000 9 59,031 4 44,000 0 25,000 0 18,000 2 43,385	Head Coach: Bill Murray Captain: James Gibson S 22 South Carolina S 29 Pittsburgh 0 6 Tennessee (-/3) 0 13 N.C. State 0 20 Virginia Tech 0 27 Virginia N 3 Georgia Tech (-/5) N 10 Wake Forest N 17 William & Mary N 24 North Carolina 1952 Overall Record: 8-2 Final National Ranking: 16th	A A H N° H A H A	W L W W L T L	34-6 28,000 19-14 20,000 0-26 45,000 27-21 23,000 55-6 20,000 7-30 25,000 14-14 36,000 13-19 30,000 13-14 14,000 19-7 50,000 SC Champions	N 19 Wake Forest (20/-) D 3 North Carolina 1956 Overall Record: 5-4-1 Final National Ranking: 20th Head Coach: Bill Murray Captain: Buddy Bass S 22 South Carolina (16/-) S 29 Virginia D 6 Tennessee (-/9) D 13 SMU (-/19) D 20 Pittsburgh (-/16) D 27 N.C. State N 3 Georgia Tech (-/2) N 10 Navy (-/12)	H W H W W W W W W W W W W W W W W W W W	41-7 14-0 6-0 ACC: 4 0-7 40-7 20-33 14-6 14-27 42-0 0-7 7-7 26-0	25,000 17,000 22,000 26,000 26,000 12,000 38,000 25,000
Overal Head (Captal S 28 0 5 0 12 0 19 0 26 N 2 N 9 N 16 N 23 194 Overal Final Head (Captal S 28 194 194 194 194 194 194 194 194 194 194		H I H V H V I I I I I I I I I I I I I I I I I I I	L 6-1: L 7-1: N 21-0 N 41-1: L 0-1: L 0-1: N 13-1: N 39-0 L 7-2:	3 22,000 2 42,000 6 38,704 0 10,000 9 59,031 4 44,000 0 25,000 0 18,000 2 43,385	Head Coach: Bill Murray Captain: James Gibson S 22 South Carolina S 29 Pittsburgh 0 6 Tennessee (-/3) 0 13 N.C. State 0 20 Virginia Tech 0 27 Virginia N 3 Georgia Tech (-/5) N 10 Wake Forest N 17 William & Mary N 24 North Carolina 1952 Overall Record: 8-2 Final National Ranking: 16th (Head Coach: Bill Murray Captain: Louis Tepe	A A H N° H A H A H	W L W W L T L U	34-6 28,000 19-14 20,000 0-26 45,000 27-21 23,000 55-6 20,000 14-14 36,000 13-19 30,000 13-14 14,000 19-7 50,000 SC Champions \$C: 5-0 (1st)	N 19 Wake Forest (20/-) D 3 North Carolina 1956 Overall Record: 5-4-1 Final National Ranking: 20th Head Coach: Bill Murray Captain: Buddy Bass S 22 South Carolina (16/-) S 29 Virginia D 6 Tennessee (-/9) D 13 SMU (-/19) D 20 Pittsburgh (-/16) D 27 N.C. State N 3 Georgia Tech (-/2) N 10 Navy (-/12) N 17 Wake Forest	H W H W (UPI)	41-7 14-0 6-0 ACC: 4 0-7 40-7 20-33 14-6 14-27 42-0 0-7 7-7 26-0	25,000 17,000 22,000 22,000 25,000 12,000 12,000 25,000 6,000
Overa Head (Captai S 28 0 5 0 12 0 19 0 26 N 2 N 9 N 16 N 23 194 Captai Head (Captai Captai C	II Record: 4-5 Coach: Wallace Wade in: Bill Milner N.C. State Tennessee Navy Nichmond (12/-) Army (13/1) Wake Forest (-/13) South Carolina (20/-) North Carolina (-/14) II Record: 4-3-2 National Ranking: 19th (AP) Coach: Wallace Wade in: Ben Cittadino	H I I I I I I I I I I I I I I I I I I I	L 6-1: 1 7-1: N 21-1 N 41-1 L 0-1: L 0-1: L 7-2: SC	3 22,000 2 42,000 6 38,704 0 10,000 4 44,000 0 25,000 0 18,000 2 43,385	Head Coach: Bill Murray Captain: James Gibson S 22 South Carolina S 29 Pittsburgh 0 6 Tennessee (-/3) 0 13 N.C. State 0 20 Virginia Tech 0 27 Virginia N 3 Georgia Tech (-/5) N 10 Wake Forest N 17 William & Mary N 24 North Carolina 1952 Overall Record: 8-2 Final National Ranking: 16th (Head Coach: Bill Murray Captain: Louis Tepe S 20 Washington & Lee (19/-)	A A H N° H A H A H A H H A	W L W W L T L L W	34-6 28,000 19-14 20,000 0-26 45,000 27-21 23,000 55-6 20,000 7-30 25,000 14-14 36,000 13-19 30,000 13-14 14,000 19-7 50,000 SC Champions SC: 5-0 (1st)	N 19 Wake Forest (20/-) D 3 North Carolina 1956 Overall Record: 5-4-1 Final National Ranking: 20th Head Coach: Bill Murray Captain: Buddy Bass S 22 South Carolina (16/-) S 29 Virginia D 6 Tennessee (-/9) D 13 SMU (-/19) D 20 Pittsburgh (-/16) D 27 N.C. State N 3 Georgia Tech (-/2) N 10 Navy (-/12) N 17 Wake Forest	H W H W (UPI)	41-7 14-0 6-0 ACC: 4 0-7 40-7 20-33 14-6 14-27 42-0 0-7 7-7 26-0	25,000 17,000 22,000 22,000 25,000 12,000 12,000 25,000 6,000
Overal Head (Captal S 28 0 5 0 12 0 19 0 26 N 2 N 9 N 16 N 23 194 Overal Final I Head (Captal S 27 194 195 195 195 195 195 195 195 195 195 195	II Record: 4-5 Coach: Wallace Wade in: Bill Milner N.C. State Tennessee INAVY Richmond (12/-) Army (13/1) Georgia Tech (19/16) South Carolina (20/-) North Carolina (-/14) II Record: 4-3-2 National Ranking: 19th (AP) Coach: Wallace Wade in: Ben Cittadino N.C. State	H	L 6-1: L 7-1: N 21-0 N 41-0-1: L 0-1: N 13-3 N 39-0 L 7-2:	3 22,000 2 42,000 6 38,704 0 10,000 9 59,031 0 25,000 0 18,000 2 43,385 3 3-1-1 (4th)	Head Coach: Bill Murray Captain: James Gibson S 22 South Carolina S 29 Pittsburgh 0 6 Tennessee (-/3) 0 13 N.C. State 0 20 Virginia Tech 0 27 Virginia N 3 Georgia Tech (-/5) N 10 Wake Forest N 17 William & Mary N 24 North Carolina 1952 Overall Record: 8-2 Final National Ranking: 16th (Head Coach: Bill Murray Captain: Louis Tepe S 20 Washington & Lee (19/-) S 26 SMU (19/-)	A A H N° H A H A H A H A A H	W L W W L T L L W W W W W W W W W W	34-6 28,000 19-14 20,000 0-26 45,000 27-21 23,000 55-6 20,000 7-30 25,000 14-14 36,000 13-19 30,000 19-7 50,000 SC Champions SC: 5-0 (1st)	N 19 Wake Forest (20/-) D 3 North Carolina 1956 Overall Record: 5-4-1 Final National Ranking: 20th Head Coach: Bill Murray Captain: Buddy Bass S 22 South Carolina (16/-) S 29 Virginia D 6 Tennessee (-/9) D 13 SMU (-/19) D 20 Pittsburgh (-/16) D 27 N.C. State N 3 Georgia Tech (-/2) N 10 Navy (-/12) N 17 Wake Forest	H W H W (UPI)	41-7 14-0 6-0 ACC: 4 0-7 40-7 20-33 14-6 14-27 42-0 0-7 7-7 26-0	25,000 17,000 22,000 22,000 25,000 12,000 12,000 25,000 6,000
S 28 0 5 0 12 0 19 0 26 N 2 N 9 N 16 N 23 194 Overa Final I Head (Captai	II Record: 4-5 Coach: Wallace Wade in: Bill Milner N.C. State Tennessee Navy Nichmond (12/-) Army (13/1) N Georgia Tech (19/16) North Carolina (20/-) North Carolina (-/14) II Record: 4-3-2 National Ranking: 19th (AP) Coach: Wallace Wade in: Ben Cittadino N.C. State Tennessee	H	L 6-1: N 21-1 N 41-(N 121-1 N	3 22,000 2 42,000 6 38,704 0 10,000 9 59,031 4 44,000 0 25,000 0 18,000 2 43,385 :: 3-1-1 (4th)	Head Coach: Bill Murray Captain: James Gibson S 22 South Carolina S 29 Pittsburgh 0 6 Tennessee (-/3) 0 13 N.C. State 0 20 Virginia Tech 0 27 Virginia N 3 Georgia Tech (-/5) N 10 Wake Forest N 17 William & Mary N 24 North Carolina 1952 Overall Record: 8-2 Final National Ranking: 16th (Head Coach: Bill Murray Captain: Louis Tepe S 20 Washington & Lee (19/-) S 26 SMU (19/-) 0 4 Tennessee (10/11)	A A H N° H A H A H A H H A H	W L W W L T L L W W W W W W W W W	34-6 28,000 19-14 20,000 0-26 45,000 27-21 23,000 55-6 20,000 7-30 25,000 14-14 36,000 13-19 30,000 19-7 50,000 SC Champions SC: 5-0 (1st) 34-0 16,000 14-7 28,000 7-0 35,000	N 19 Wake Forest (20/-) D 3 North Carolina 1956 Overall Record: 5-4-1 Final National Ranking: 20th Head Coach: Bill Murray Captain: Buddy Bass S 22 South Carolina (16/-) S 29 Virginia D 6 Tennessee (-/9) D 13 SMU (-/19) D 20 Pittsburgh (-/16) D 27 N.C. State N 3 Georgia Tech (-/2) N 10 Navy (-/12) N 17 Wake Forest	H W H W (UPI)	41-7 14-0 6-0 ACC: 4 0-7 40-7 20-33 14-6 14-27 42-0 0-7 7-7 26-0	25,000 17,000 22,000 22,000 25,000 12,000 12,000 25,000 6,000
Overal Head (Captal S 28 0 5 0 12 0 19 0 26 N 2 N 9 N 16 N 23 194 Overal Final I Head (Captal S 27 194 195 195 195 195 195 195 195 195 195 195	II Record: 4-5 Coach: Wallace Wade in: Bill Milner N.C. State Tennessee INAVY Richmond (12/-) Army (13/1) Wake Forest (-/13) North Carolina (20/-) North Carolina (-/14) II Record: 4-3-2 National Ranking: 19th (AP) Coach: Wallace Wade in: Ben Cittadino N.C. State Tennessee Navy (13/-) N	H	L 6-1: L 7-1: N 21-0 N 41-0-1: L 0-1: N 13-3 N 39-0 L 7-2:	3 22,000 2 42,000 6 38,704 0 10,000 9 59,031 4 44,000 0 25,000 0 18,000 2 43,385 :: 3-1-1 (4th)	Head Coach: Bill Murray Captain: James Gibson S 22 South Carolina S 29 Pittsburgh 0 6 Tennessee (-/3) 0 13 N.C. State 0 20 Virginia Tech 0 27 Virginia N 3 Georgia Tech (-/5) N 10 Wake Forest N 17 William & Mary N 24 North Carolina 1952 Overall Record: 8-2 Final National Ranking: 16th (Head Coach: Bill Murray Captain: Louis Tepe S 20 Washington & Lee (19/-) S 26 SMU (19/-)	A A H N° H A H A H A H A A H	W L W W L T L L W W W W W W W W W W	34-6 28,000 19-14 20,000 0-26 45,000 27-21 23,000 55-6 20,000 7-30 25,000 14-14 36,000 13-19 30,000 19-7 50,000 SC Champions SC: 5-0 (1st)	N 19 Wake Forest (20/-) D 3 North Carolina 1956 Overall Record: 5-4-1 Final National Ranking: 20th Head Coach: Bill Murray Captain: Buddy Bass S 22 South Carolina (16/-) S 29 Virginia D 6 Tennessee (-/9) D 13 SMU (-/19) D 20 Pittsburgh (-/16) D 27 N.C. State N 3 Georgia Tech (-/2) N 10 Navy (-/12) N 17 Wake Forest	H W H W (UPI)	41-7 14-0 6-0 ACC: 4 0-7 40-7 20-33 14-6 14-27 42-0 0-7 7-7 26-0	25,000 17,000 22,000 22,000 25,000 12,000 12,000 25,000 6,000
Overa Head (20 12 0 12 0 12 0 19 0 12 0 19 0 26 N 2 N 9 N 16 N 23 19 4 4 4 4 4 4 4 4 4 4 4 4 4 4 4 4 4 4		H I I I I I I I I I I I I I I I I I I I	L 6-1: L 7-1: L 7-1: N 21-: N 41-: L 0-1: L 0-1: L 7-2: SC	3 22,000 2 42,000 6 38,704 0 10,000 9 59,031 4 44,000 0 25,000 0 18,000 2 43,385 3 3-1-1 (4th) 0 38,000 7 41,000 4 35,000 7 20,000	Head Coach: Bill Murray Captain: James Gibson S 22 South Carolina S 29 Pittsburgh 0 6 Tennessee (-/3) 0 13 N.C. State 0 20 Virginia Tech 0 27 Virginia N 3 Georgia Tech (-/5) N 10 Wake Forest N 17 William & Mary N 24 North Carolina 1952 Overall Record: 8-2 Final National Ranking: 16th (Head Coach: Bill Murray Captain: Louis Tepe S 20 Washington & Lee (19/-) S 26 SMU (19/-) 0 4 Tennessee (10/11) 0 11 South Carolina (6/-)	A A H N° H A H A H A H A H A	W L W W L T L U W W W W W W W	34-6 28,000 19-14 20,000 0-26 45,000 27-21 23,000 55-6 20,000 13-19 30,000 13-14 14,000 19-7 50,000 SC Champions SC: 5-0 (1st) 34-0 16,000 14-7 28,000 7-0 35,000 33-7 22,000	N 19 Wake Forest (20/-) D 3 North Carolina 1956 Overall Record: 5-4-1 Final National Ranking: 20th Head Coach: Bill Murray Captain: Buddy Bass S 22 South Carolina (16/-) S 29 Virginia D 6 Tennessee (-/9) D 13 SMU (-/19) D 20 Pittsburgh (-/16) D 27 N.C. State N 3 Georgia Tech (-/2) N 10 Navy (-/12) N 17 Wake Forest	H W H W (UPI)	41-7 14-0 6-0 ACC: 4 0-7 40-7 20-33 14-6 14-27 42-0 0-7 7-7 26-0	25,000 17,000 22,000 22,000 25,000 12,000 12,000 25,000 6,000
Overal Head (Captal Overal No. 12	II Record: 4-5 Coach: Wallace Wade in: Bill Milner N.C. State Tennessee Navy Nichmond (12/-) Army (13/1) Wake Forest (-//3) South Carolina (20/-) North Carolina (-//4) II Record: 4-3-2 National Ranking: 19th (AP) Coach: Wallace Wade in: Ben Cittadino N.C. State Tennessee Navy (13/-) Narlyland (17/-) Wake Forest (15/11)	H	L 6-1: L 7-1: L 7-1: N 21 N 41-0 L 0-1: L 0-1: L 7-2: SC N 7-2: 1 14-1: N 19-7	3 22,000 2 42,000 6 38,704 0 10,000 0 25,000 0 18,000 2 43,385 3 3-1-1 (4th) 0 38,000 7 41,000 4 35,000 7 20,000 6 25,000	Head Coach: Bill Murray Captain: James Gibson S 22 South Carolina S 29 Pittsburgh 0 6 Tennessee (-/3) 0 13 N.C. State 0 20 Virginia Tech 0 27 Virginia N 3 Georgia Tech (-/5) N 10 Wake Forest N 17 William & Mary N 24 North Carolina 1952 Overall Record: 8-2 Final National Ranking: 16th (Head Coach: Bill Murray Captain: Louis Tepe S 20 Washington & Lee (19/-) S 26 SMU (19/-) 0 4 Tennessee (10/11) 0 11 South Carolina (6/-) 0 18 N.C. State (5/-)	A A H N° H A H A H A H A H A A A	W L W W L T L L W W W W W W W	34-6 28,000 19-14 20,000 0-26 45,000 27-21 23,000 55-6 20,000 13-19 30,000 13-14 14,000 19-7 50,000 SC Champions SC: 5-0 (1st) 34-0 16,000 14-7 28,000 7-0 35,000 33-7 22,000 57-0 11,500	N 19 Wake Forest (20/-) D 3 North Carolina 1956 Overall Record: 5-4-1 Final National Ranking: 20th Head Coach: Bill Murray Captain: Buddy Bass S 22 South Carolina (16/-) S 29 Virginia D 6 Tennessee (-/9) D 13 SMU (-/19) D 20 Pittsburgh (-/16) D 27 N.C. State N 3 Georgia Tech (-/2) N 10 Navy (-/12) N 17 Wake Forest	H W H W (UPI)	41-7 14-0 6-0 ACC: 4 0-7 40-7 20-33 14-6 14-27 42-0 0-7 7-7 26-0	25,000 17,000 22,000 22,000 25,000 12,000 12,000 25,000 6,000
Overal Head (Captal N 2 N 16 N 2 3 N 17 N 16 N 2 3 N 17 N 16 N 17 N 17	Il Record: 4-5 Coach: Wallace Wade in: Bill Milner N.C. State Tennessee Navy Nichmond (12/-) Army (13/1) North Carolina (20/-) North Carolina (-/14) Il Record: 4-3-2 National Ranking: 19th (AP) Coach: Wallace Wade in: Ben Cittadino N.C. State Tennessee Navy (13/-) Mary (13/-) Mayke Forest (-/15) North Carolina (-/14) North Carolina (-/14) Wade Forest (15/11) Georgia Tech (9/6) Missouri (13/-)	H	L 6-1: L 7-1: N 21-(N 41-1) N 41-(N 7-2) N 39-(1 7-2) SC N 7-(1 7-2) N 13-3-(1 7-2) L 7-2: L 7-2:	3 22,000 2 42,000 6 38,704 0 10,000 9 59,031 0 25,000 0 18,000 2 43,385 3-1-1 (4th) 0 38,000 7 41,000 4 35,000 7 38,000 6 25,000 7 38,000 8 30,000 8 30,000	Head Coach: Bill Murray Captain: James Gibson S 22 South Carolina S 29 Pittsburgh O 6 Tennessee (-/3) O 13 N.C. State O 20 Virginia Tech O 27 Virginia N 3 Georgia Tech (-/5) N 10 Wake Forest N 17 William & Mary N 24 North Carolina 1952 Overall Record: 8-2 Final National Ranking: 16th (Head Coach: Bill Murray Captain: Louis Tepe S 20 Washington & Lee (19/-) S 26 SMU (19/-) O 4 Tennessee (10/11) O 11 South Carolina (6/-) O 18 N.C. State (5/-) O 25 Virginia (6/9) N 1 Georgia Tech (6/4) N 8 Navy (12/-)	A A H N° H A H A H A H H A H H A H A H A H A H	W L W W L L I (UPI)	34-6 28,000 19-14 20,000 0-26 45,000 27-21 23,000 55-6 20,000 7-30 25,000 14-14 36,000 13-19 30,000 19-7 50,000 SC Champions SC: 5-0 (1st) 34-0 16,000 14-7 28,000 7-0 35,000 33-7 22,000 57-0 11,500 21-7 35,000 7-28 45,000 6-16 25,000	N 19 Wake Forest (20/-) D 3 North Carolina 1956 Overall Record: 5-4-1 Final National Ranking: 20th Head Coach: Bill Murray Captain: Buddy Bass S 22 South Carolina (16/-) S 29 Virginia D 6 Tennessee (-/9) D 13 SMU (-/19) D 20 Pittsburgh (-/16) D 27 N.C. State N 3 Georgia Tech (-/2) N 10 Navy (-/12) N 17 Wake Forest	H W H W (UPI)	41-7 14-0 6-0 ACC: 4 0-7 40-7 20-33 14-6 14-27 42-0 0-7 7-7 26-0	25,000 17,000 22,000 22,000 25,000 12,000 12,000 25,000 6,000
Overal Head (Capta) N 19 N 16 N 23 Pinal Head (Capta) S 27 O 4 O 11 O 18 O 25 N 1	Il Record: 4-5 Coach: Wallace Wade in: Bill Milner N.C. State Tennessee Navy Nichmond (12/-) Army (13/1) North Carolina (20/-) North Carolina (-/14) Il Record: 4-3-2 National Ranking: 19th (AP) Coach: Wallace Wade in: Ben Cittadino N.C. State Tennessee Navy (13/-) Maryland (17/-) Wake Forest (-/15) North Carolina (-/14) North Carolina (-/14) North Carolina (-/14) Il Record: 4-3-2 National Ranking: 19th (AP) Coach: Wallace Wade in: Ben Cittadino N.C. State Tennessee Navy (13/-) Maryland (17/-) Wake Forest (15/11) Georgia Tech (9/6) Missouri (13/-) South Carolina	H	L 6-1: L 7-1: N 21-(N 41-1) N 41-(N 7-2) N 39-(1 7-2) SC N 7-(1 7-2) N 13-3-(1 7-2) L 7-2: L 7-2:	3 22,000 2 42,000 6 38,704 0 10,000 9 59,031 4 44,000 0 25,000 0 18,000 2 43,385 3-1-1 (4th) 0 38,000 7 41,000 4 35,000 7 20,000 7 38,000 7 38,000 7 38,000 8 30,000 0 6,000	Head Coach: Bill Murray Captain: James Gibson S 22 South Carolina S 29 Pittsburgh 0 6 Tennessee (-/3) 0 13 N.C. State 0 20 Virginia Tech 0 27 Virginia N 3 Georgia Tech (-/5) N 10 Wake Forest N 17 William & Mary N 24 North Carolina 1952 Overall Record: 8-2 Final National Ranking: 16th (Head Coach: Bill Murray Captain: Louis Tepe S 20 Washington & Lee (19/-) S 26 SMU (19/-) 0 4 Tennessee (10/11) 0 11 South Carolina (6/-) 0 18 N.C. State (5/-) 0 25 Virginia (6/9) N 1 Georgia Tech (6/4)	A A H N° H A H A H A H A H A H A H A H A H A H	W L W W L T L L W W W W W W W L L	34-6 28,000 19-14 20,000 0-26 45,000 27-21 23,000 55-6 20,000 14-14 36,000 13-19 30,000 13-14 14,000 19-7 50,000 SC Champions SC: 5-0 (1st) 34-0 16,000 14-7 28,000 7-0 35,000 33-7 22,000 57-0 11,500 21-7 35,000 7-28 45,000	N 19 Wake Forest (20/-) D 3 North Carolina 1956 Overall Record: 5-4-1 Final National Ranking: 20th Head Coach: Bill Murray Captain: Buddy Bass S 22 South Carolina (16/-) S 29 Virginia D 6 Tennessee (-/9) D 13 SMU (-/19) D 20 Pittsburgh (-/16) D 27 N.C. State N 3 Georgia Tech (-/2) N 10 Navy (-/12) N 17 Wake Forest	H W H W (UPI)	41-7 14-0 6-0 ACC: 4 0-7 40-7 20-33 14-6 14-27 42-0 0-7 7-7 26-0	25,000 17,000 22,000 22,000 25,000 12,000 12,000 25,000 6,000

<u>1957</u>			Orange Bowl	<u> 196</u>				ACC Champions	<u>1965</u>				
Overall Record: 6-3-2			ACC: 5-1-1 (2nd)		II Record: 7-3			ACC: 5-1 (1st)	Overall Record: 6-4			ACC:	4-2 (3rd
Final National Ranking: 16th	(AP); 14t	h (UPI)			National Ranking: 20th	h (AP)			Head Coach: Bill Murray				
Head Coach: Bill Murray					Coach: Bill Murray				Captain: John Gutekunst				
Captain: Hal McElhany				Capta	in: Jack Wilson								
S 21 South Carolina (10/-)		w	26-14 40.000	S 23	South Carolina	Α.	W	7-6 35.000	S 18 Virginia S 25 South Carolina	A	W	21-7 20-15	39.000
S 21 South Carolina (10/-) S 28 Virginia (7/-)	A H	W	40-0 14,000	S 30	Virginia	A N ²	W	42-0 20,000	0 2 Rice	A	W	41-21	22,000
0.5 Maryland (4/-)	<u>п</u> Н	W	14-0 25,000	07	Wake Forest	H	W	23-3 20,000	0.9 Pittsburgh	<u> н</u>	W	21-13	25,000
0 12 Rice (5/15)	<u>п</u> А	W	7-6 52,000	0 14	Georgia Tech	<u>п</u> А	L	0-21 44,015	0 16 Clemson	H	L	2-3	31,000
0 12 Kice (5/15) 0 19 Wake Forest (5/-)	A	W	34-7 17,600	0 14	Clemson	H	L	7-17 30,000	0 23 Illinois	<u>п</u> А	L	14-28	47,07
0 26 N.C. State (4/11)	<u>п</u> А	T	14-14 21,000	0 28	N.C. State	A	W	17-6 21,800	0 30 Georgia Tech	A	- L	23-35	46,98
N 2 Georgia Tech (7/-)	A	L	0-13 40.000	N 4	Michigan	A	L	14-28 56.488	N 6 N.C. State	A	L	0-21	19,500
N 9 Navy (16/7)	N14	T	6-6 31,000	N 11	Navv	N ⁹	W	30-9 32,000	N 13 Wake Forest	H	W	40-7	25,000
N 16 Clemson (11/14)	H	W	7-6 22,000	N 18	North Carolina	H	W	6-3 41.000	N 20 North Carolina	<u>п</u> Н	W	34-7	45,000
N 23 North Carolina (11/-)	<u>п</u> Н	w L	13-21 40,000	D 2	Notre Dame	<u>п</u> Н	W	37-13 35,000	N 20 NOITH Carollia	п	W	34-1	45,000
J 1 Oklahoma (16/-)	N19	L	21-48 76,318	υZ	Notie Daille	п	VV	31-13 33,000					
J I UKIdilUllid (16/-)	IN		21-40 10,310		_				1966				
				196	2			ACC Champions	Overall Record: 5-5			ACC:	2-3 (6th
1958				Overa	II Record: 8-2			ACC: 6-0 (1st)	Head Coach: Tom Harp				
Overall Record: 5-5			ACC: 3-2 (3rd)	Final I	National Ranking: 14th	(UPI)			Captains: Bob Matheson & M	ike Shasby	1		
Head Coach: Bill Murray					Coach: Bill Murray				•				
Captain: Pryor Millner				Captai	in: Johnny Markas				S 17 West Virginia	Н	W	34-15	25,000
• •				•	•				S 24 Pittsburgh	Α	W	14-7	24,684
S 20 South Carolina	Α	L	0-8 38,000	S 22	Southern California (8	8/-) A	L	7-14 26,400	0 1 Virginia	Н	W	27-8	10,000
S 27 Virginia	Α	L	12-15 15,000	S 29	South Carolina	Н	W	21-8 24,500	0 8 Maryland	Α	L	19-21	28,400
0 4 Illinois	Н	W	15-13 25,000	0 6	Florida	N ²¹	W	28-21 30,000	0 15 Clemson	Α	L	6-9	30,000
0 11 Baylor	Н	W	12-7 26,000	0 13	California	Н	W	21-7 31,000	0 22 N.C. State	Н	L	7-33	27,000
0 18 Notre Dame (-/12)	Α	L	7-9 59,068	0 20	Clemson	Α	W	16-0 38,000	0 29 Georgia Tech (-/6)	Н	L	7-48	42,000
0 25 N.C. State	Н	W	20-13 20,000	0 27	N.C. State	Н	W	21-14 23,000	N 5 Navy	Α	W	9-7	22,203
N 1 Georgia Tech	Н	L	8-10 30,000	N 3	Georgia Tech	Н	L	9-20 44,000	N 12 Notre Dame (-/1)	Α	L	0-64	59,075
N 8 LSU (-/1)	Α	L	18-50 63,000	N 10	Maryland	Н	W	10-7 26,000	N 19 North Carolina	Α	W	41-25	46,000
N 15 Wake Forest	Α	W	29-0 20,000	N 17	Wake Forest	Α	W	50-0 12,000	_				
N 22 North Carolina (-/17)	Α	W	7-6 44,500	N 24	North Carolina	Α	W	16-14 40,000	1967				
													1 ///
1959				196	3				Overall Record: 4-6 Head Coach: Tom Harp			ACC:	2-4 (6th
Overall Record: 4-6			ACC: 2-3 (6th)		Il Record: 5-4-1			ACC: 5-2 (3rd)	Captains: Mike Murphy & Bol	h Foylo			
Head Coach: Bill Murray			ACC: 2-3 (BIII)		Coach: Bill Murray			ACC: 5-2 (310)	captains: Mike Mulphy & DOI	o i oyie			
Captain: Mike McGee					in: Chuck Walker				S 16 Wake Forest	N^1	W	31-13	22,452
oupsuille mine modee				capta	III. CIIUCK WAINCI				S 23 Michigan	A		7-10	79,497
S 19 South Carolina	Α	L	7-12 37,000	S 21	South Carolina	Н	W	22-14 25,000	S 30 South Carolina	H	L	17-21	25,000
S 26 Ohio State (-/12)	A	L	13-14 82,834	S 28	Virginia	<u>п</u> А	W	30-8 17,000	0.7 Army	<u>п</u> А	W	10-7	31,000
0 3 Rice	H	W	24-7 21,000	0 5	Maryland	N ²	W	30-12 20,000	0 14 Virginia	A	W	13-6	25,000
0 10 Pittsburgh	<u>п</u> А	I	0-12 38,749	0 12	California	N-	T	22-22 36,000	0 21 Clemson	H	w	7-13	28,000
O 17 Armv	H	L	6-21 33,500	0 12	Clemson	H	W	35-30 28.000	0 28 N.C. State (-/5)	<u>п</u>	L	7-28	44.000
0 24 N.C. State	<u>п</u> А	W	17-15 14,000	0 19	N.C. State	<u>п</u> А	L	7-21 21,500	N 4 Georgia Tech	A	L	7-19	50,103
0 31 Georgia Tech (-/9)	A	W	10-7 44,174	N 2	Georgia Tech	A	L	6-30 52,266	N 11 Navv	N ⁹	W	35-16	30,000
N 7 Clemson (-/10)	A	w L	0-6 40.000	N 2	Wake Forest	<u>н</u>	W	39-7 18.000	N 18 North Carolina	H	w	9-20	44,000
N 14 Wake Forest	H	W	27-15 25,000	N 9 N 16		H	L	25-38 41,000	N 10 NOI LII CATOIIIIA	п	L	7-20	44,000
	<u>н</u> Н	w L		N 28	Navy (-/2)	<u>н</u> Н	<u>L</u>						
N 26 North Carolina	н	L	0-50 33,000	N Z8	North Carolina	н	L	14-16 47,500	1968				
									Overall Record: 4-6			ACC:	3-4 (5th
1960		ACC Cham	pions • Cotton Bowl	196	4				Head Coach: Tom Harp				
Overall Record: 8-3		onan	ACC: 5-1 (1st)		II Record: 4-5-1			ACC: 3-2-1 (2nd)	Captain: J.B. Edwards				
Final National Bankings 10th	(AD). 111	h (IIDI)	A00. 5 1 (13t)		Conche Dill Murray								

1960	ACC Champions • Cotton Bowl
Overall Record: 8-3	ACC: 5-1 (1st)
Final National Ranking: 10th (A	P); 11th (UPI)
Head Coach: Bill Murray	
Captains: Art Browning & Butch	Allie

S 24	South Carolina	Α	W	31-0	37,000
0 1	Maryland	Α	W	20-7	25,000
0 8	Michigan	Α	L	6-31	77,183
0 15	N.C. State	Н	W	17-13	28,000
0 22	Clemson	Н	W	21-6	33,000
0 29	Georgia Tech (15/-)	Н	W	6-0	40,000
N 5	Navy (13/4)	Н	W	19-10	46,000
N 12	Wake Forest (7/-)	Α	W	34-7	16,500
N 19	North Carolina (6/-)	Α	L	6-7	42,000
D 3	UCLA (10/-)	Α	L	6-27	23,357
J 2	Arkansas (10/7)	N^{20}	W	7-6	74,000

O vera	II Record: 4-5-1			ACC: 3	·2-1 (2nd)			
Head	Coach: Bill Murray							
Capta	ins: Dan Lonon							
S 19	South Carolina	Α	T	9-9	35,000			
S 26	Virginia	Н	W	30-0	20,000			
0 10	Maryland	Н	W	24-17	27,000			
0 17	N.C. State	Н	W	35-3	34,000			
0 24	Army	Α	W	6-0	31,843			
0 31	Georgia Tech (-/8)	Н	L	8-21	45,000			
N 7	Wake Forest	Α	L	7-20	17,000			
N 14	Navy	Α	L	14-27	28,014			
N 21	North Carolina	Α	L	15-21	45,000			
N 28	Tulane	Α	L	0-17	12,000			

01 08	Virginia	H	W L	27-8 19-21	10,000
8 0			- 1	10-21	28 400
	Maryland	A		17 61	LO, 101
0 15	Clemson	Α	L	6-9	30,000
0 22	N.C. State	Н	L	7-33	27,000
0 29	Georgia Tech (-/6)	Н	L	7-48	42,000
N 5	Navy	Α	W	9-7	22,20
N 12	Notre Dame (-/1)	Α	L	0-64	59,07
N 19	North Carolina	A	W	41-25	46,000
196	7 Record: 4-6			ACC.	2-4 (6th
	Coach: Tom Harp			ACC.	L 4 (UIII
	ins: Mike Murphy & Bob	Foyle			
S 16	Wake Forest	N¹	W	31-13	22,45
S 23	Michigan	Α	L	7-10	79,49
S 30	South Carolina	Н	L	17-21	25,000
07	Army	Α	W	10-7	31,000
0 14	Virginia	Α	W	13-6	25,00
0 21	Clemson	Н	L	7-13	28,00
0 28	N.C. State (-/5)	Α	L	7-28	44,00
N 4	Georgia Tech	A	L	7-19	50,10
N 11	Navy	N ⁹	W	35-16	30,00
N 18	North Carolina	Н	L	9-20	44,00
Overa Head	II Record: 4-6 Coach: Tom Harp			ACC:	3-4 (5th
Overa Head Capta	II Record: 4-6 Coach: Tom Harp in: J.B. Edwards	Δ.	W		•
Head Capta S 21	II Record: 4-6 Coach: Tom Harp in: J.B. Edwards South Carolina	A	W	14-7	42,23
Overa Head Capta S 21 S 28	II Record: 4-6 Coach: Tom Harp in: J.B. Edwards South Carolina Michigan	Н	L	14-7 10-31	42,23 25,000
Overa Head Capta S 21 S 28 O 5	II Record: 4-6 Coach: Tom Harp in: J.B. Edwards South Carolina Michigan Maryland	H N ⁹	L W	14-7 10-31 30-28	42,23 25,00 21,00
Overa Head Capta S 21 S 28 O 5 O 12	II Record: 4-6 Coach: Tom Harp in: J.B. Edwards South Carolina Michigan Maryland Virginia	H N ⁹ H	L W L	14-7 10-31 30-28 20-50	42,23 25,00 21,00 22,00
Overa Head Capta S 21 S 28 O 5 O 12 O 19	II Record: 4-6 Coach: Tom Harp in: J.B. Edwards South Carolina Michigan Maryland Virginia Clemson	H N ⁹ H A	L W L L	14-7 10-31 30-28 20-50 22-39	42,23 25,00 21,00 22,00 30,00
Overa Head Capta S 21 S 28 O 5 O 12 O 19 O 26	II Record: 4-6 Coach: Tom Harp in: J.B. Edwards South Carolina Michigan Maryland Virginia Clemson Army	H N ⁹ H A	L W L L	14-7 10-31 30-28 20-50 22-39 25-57	42,23 25,00 21,00 22,00 30,00 32,00
Overa Head Capta S 21 S 28 O 5 O 12 O 19 O 26 N 2	II Record: 4-6 Coach: Tom Harp in: J.B. Edwards South Carolina Michigan Maryland Virginia Clemson Army Georgia Tech	H N ⁹ H A A	L W L L	14-7 10-31 30-28 20-50 22-39 25-57 46-30	42,23 25,00 21,00 22,00 30,00 32,00 25,00
Overa Head Capta S 21 S 28 O 5 O 12 O 19 O 26 N 2 N 9	II Record: 4-6 Coach: Tom Harp in: J.B. Edwards South Carolina Michigan Maryland Virginia Clemson Army Georgia Tech N.C. State	H N° H A A H	L W L L U	14-7 10-31 30-28 20-50 22-39 25-57 46-30 15-17	42,23 25,00 21,00 22,00 30,00 32,00 25,00 25,00
Overa Head (Capta S 21 S 28 O 5 O 12 O 19 O 26 N 2 N 9 N 16	II Record: 4-6 Coach: Tom Harp in: J.B. Edwards South Carolina Michigan Maryland Virginia Clemson Army Georgia Tech N.C. State Wake Forest	H N° H A A H	L W L L W L	14-7 10-31 30-28 20-50 22-39 25-57 46-30 15-17 18-3	42,23 25,00 21,00 22,00 30,00 32,00 25,00 17,50
Overa Head (Capta) S 21 S 28 O 5 O 12 O 19 O 26 N 2 N 9 N 16 N 23	II Record: 4-6 Coach: Tom Harp in: J.B. Edwards South Carolina Michigan Maryland Virginia Clemson Army Georgia Tech N.C. State Wake Forest North Carolina	H N° H A A H	L W L L U	14-7 10-31 30-28 20-50 22-39 25-57 46-30 15-17	42,23 25,00 21,00 22,00 30,00 32,00 25,00 17,50
Overa Head Capta S 21 S 28 O 5 O 12 O 19 O 26 N 2 N 9 N 16 N 23 COVERA D CO	II Record: 4-6 Coach: Tom Harp in: J.B. Edwards South Carolina Michigan Maryland Virginia Clemson Army Georgia Tech N.C. State Wake Forest North Carolina	H N° H A A H	L W L L W L	14-7 10-31 30-28 20-50 22-39 25-57 46-30 15-17 18-3 14-25	42,23 25,00 21,00 22,00 30,00 32,00 25,00 17,50 44,50
Overa Head (Capta S 21 S 28 O 5 O 12 O 19 O 26 N 2 N 9 N 16 N 23 O 24 O	II Record: 4-6 Coach: Tom Harp in: J.B. Edwards South Carolina Michigan Maryland Virginia Clemson Army Georgia Tech N.C. State Wake Forest North Carolina	H N° H A A H	L W L L W L	14-7 10-31 30-28 20-50 22-39 25-57 46-30 15-17 18-3 14-25	42,23 25,00 21,00 22,00 30,00 32,00 25,00 17,50 44,50
Overa Head (Capta S 21 S 28 O 5 O 12 O 19 O 26 N 2 N 9 N 16 N 23 Capta Head (Capta S 20 S 2	II Record: 4-6 Coach: Tom Harp in: J.B. Edwards South Carolina Michigan Maryland Virginia Clemson Army Georgia Tech N.C. State Wake Forest North Carolina II Record: 3-6-1 Coach: Tom Harp in: Jim Dearth South Carolina	H N° H A A H H H	L W L L W L	14-7 10-31 30-28 20-50 22-39 25-57 46-30 15-17 18-3 14-25	42,23 25,00 21,00 30,00 32,00 25,00 25,00 17,50 44,50
Overa Head (Capta) S 21 S 28 O 5 O 12 O 19 O 26 N 2 N 9 N 16 N 23 O 5 O 0 0 0 0 0 0 0 0 0 0 0 0 0 0 0 0 0	II Record: 4-6 Coach: Tom Harp in: J.B. Edwards South Carolina Michigan Maryland Virginia Clemson Army Georgia Tech N.C. State Wake Forest North Carolina II Record: 3-6-1 Coach: Tom Harp in: Jim Dearth South Carolina Virginia	H N° H A A H H A	L W L L U W L L L L L L L L L L L L L L	14-7 10-31 30-28 20-50 22-39 25-57 46-30 15-17 18-3 14-25	42,233 25,000 21,000 30,000 32,000 25,000 77,500 44,500
Overa Head S 21 S 28 O 5 O 12 O 19 O 26 N 2 N 9 N 16 N 23 O 24	II Record: 4-6 Coach: Tom Harp in: J.B. Edwards South Carolina Michigan Maryland Virginia Clemson Army Georgia Tech N.C. State Wake Forest North Carolina II Record: 3-6-1 Coach: Tom Harp in: Jim Dearth South Carolina Virginia Pittsburgh	H N° H A A H H A A	L W L L W L L L L L L L L L L L L L L L	14-7 10-31 30-28 20-50 22-39 25-57 46-30 15-17 18-3 14-25 ACC: 3	42,23 25,00 21,00 22,00 30,00 32,00 25,00 17,50 44,50 42,79 25,00 18,00
Overa Head (Capta S 21 S 28 O 5 O 12 O 19 O 26 N 2 N 9 N 16 N 23 Head (Capta S 20 S 27 O 4 O 11	II Record: 4-6 Coach: Tom Harp in: J.B. Edwards South Carolina Michigan Maryland Virginia Clemson Army Georgia Tech N.C. State Wake Forest North Carolina II Record: 3-6-1 Coach: Tom Harp in: Jim Dearth South Carolina Virginia Pittsburgh Wake Forest	H N° H A H H A H H A	L W L U U U U U U U U U U U U U U U U U	14-7 10-31 30-28 20-50 22-39 25-57 46-30 15-17 18-3 14-25 ACC: 3	42,233 25,000 21,000 22,000 30,000 25,000 17,500 44,500 42,799 25,000 18,000 21,000
Overa Head (Capta) 5 21 5 28 0 5 0 12 0 19 0 26 N 2 N 9 N 16 N 23 19 6 Overa Head (Capta) 5 20 5 27 0 4 0 11 0 18	II Record: 4-6 Coach: Tom Harp in: J.B. Edwards South Carolina Michigan Maryland Virginia Clemson Army Georgia Tech N.C. State Wake Forest North Carolina II Record: 3-6-1 Coach: Tom Harp in: Jim Dearth South Carolina Virginia Pittsburgh Wake Forest Maryland	H N° H A A H H H A	L W L U W L U U U U U U U U U U U U U U	14-7 10-31 30-28 20-50 22-39 25-57 46-30 15-17 18-3 14-25 ACC: 3	42,23 25,000 21,000 22,000 30,000 32,000 25,000 17,500 44,50 42,79 25,000 18,000 21,000 26,700
Overa Head (Capta S 21 S 28 O 5 O 12 O 19 O 26 N 2 N 9 N 16 N 23 Head (Capta S 20 S 27 O 4 O 11	II Record: 4-6 Coach: Tom Harp in: J.B. Edwards South Carolina Michigan Maryland Virginia Clemson Army Georgia Tech N.C. State Wake Forest North Carolina II Record: 3-6-1 Coach: Tom Harp in: Jim Dearth South Carolina Virginia Pittsburgh Wake Forest	H N° H A H H A H H A	L W L U U U U U U U U U U U U U U U U U	14-7 10-31 30-28 20-50 22-39 25-57 46-30 15-17 18-3 14-25 ACC: 3	42,23 25,000 21,000 30,000 32,000 25,000 17,500 44,500
Overa Head (Capta) 5 21 5 28 0 5 0 12 0 19 0 26 N 2 N 9 N 16 N 23 19 6 Overa Head (Capta) 5 20 5 27 0 4 0 11 0 18	II Record: 4-6 Coach: Tom Harp in: J.B. Edwards South Carolina Michigan Maryland Virginia Clemson Army Georgia Tech N.C. State Wake Forest North Carolina II Record: 3-6-1 Coach: Tom Harp in: Jim Dearth South Carolina Virginia Pittsburgh Wake Forest Maryland	H N° H A A H H H A	L W L U W L U U U U U U U U U U U U U U	14-7 10-31 30-28 20-50 22-39 25-57 46-30 15-17 18-3 14-25 ACC: 3	42,233 25,000 21,000 22,000 30,000 32,000 17,500 44,500 42,799 25,000 18,000 21,000 26,700
Overa Head Capta S 21 S 28 O 5 O 12 O 19 N 16 N 23 S 20 O 5 O 26 O 5 O 26 O 7 O 7 O 7 O 7 O 7 O 7 O 7 O 7 O 7 O	II Record: 4-6 Coach: Tom Harp in: J.B. Edwards South Carolina Michigan Maryland Virginia Clemson Army Georgia Tech N.C. State Wake Forest North Carolina II Record: 3-6-1 Coach: Tom Harp in: Jim Dearth South Carolina Virginia Pittsburgh Wake Forest Maryland N.C. State	H N° H A A H H A A A A A A A A	L W L L W L W L T	14-7 10-31 30-28 20-50 22-39 25-57 46-30 15-17 18-3 14-25 ACC: 3	42,233 25,000 21,000 22,000 30,000 32,000 17,500 44,500 44,500 42,79 25,000 18,000 21,000 21,000 41,111
Overa Head Capta S 21 S 28 O 5 O 12 O 19 O 26 N 2 N 9 N 16 N 23 S 20 O 5 O 4 O 11 O 18 O 25	II Record: 4-6 Coach: Tom Harp in: J.B. Edwards South Carolina Michigan Maryland Virginia Clemson Army Georgia Tech N.C. State Wake Forest North Carolina II Record: 3-6-1 Coach: Tom Harp in: Jim Dearth South Carolina Virginia Pittsburgh Wake Forest Maryland N.C. State Georgia Tech	H N° H A A H H A A A A A A A A A A	L W L L W L U U U U U U U U U U U U U U	14-7 10-31 30-28 20-50 22-39 25-57 46-30 15-17 18-3 14-25 ACC: 3	42,233 25,000 21,000 30,000 32,000 25,000 25,000 44,500 44,500 42,79 25,000 18,000 26,700 32,700 32,700

1970				1974					197	8				
Overall Record: 6-5 Head Coach: Tom Harp Captains: Dick Biddle & Leo Har	t		ACC: 5-2 (2nd)	Overall Record: 6-5 Head Coach: Mike McGee Captains: Mike Bomgardner &	Keith St	oneback	ACC:	2-4 (5th)	Overa Head	II Record: 4-7 Coach: Mike McGee ins: Mike Dunn, Carl McG	iee & Da	n Brooks		2-4 (5th
S 12 Florida	N ²¹	L	19-21 53,841	S 14 N.C. State (-/16)	Α	1	21-35	42,200	S 9	Georgia Tech	Н	W	28-10	27,86
S 19 Maryland	H	W	13-12 12,877	S 21 South Carolina	A	W	20-14	45,620	S 23	South Carolina	Н.	W	16-12	33,89
S 26 Virginia	Н	W	17-7 24,478	S 28 Virginia	Н	W	27-7	18,250	S 30	Michigan (-/4)	Α	L	0-52	104,83
0 3 Ohio State (-/1)	Α	L	10-34 86,123	0 5 Purdue	Н	W	16-14	20,500	0 7	Virginia	Н	W	20-13	20,37
0 10 West Virginia (-/11)	Α	W	21-13 35,000	0 12 Army	Н	W	33-14	28,500	0 14	Navy	Α	L	8-31	21,43
0 17 N.C. State	Α	W	22-6 26,400	0 19 Clemson	Α	L	13-17	41,000	0 21	Clemson	Α	L	8-28	51,10
24 Clemson	Α	W	21-10 30,000	0 26 Florida (-/12)	Α	L	13-30	56,251	0 28	Maryland (-/5)	Н	L	0-27	23,60
) 31 Georgia Tech	Н	L	16-24 32,650	N 2 Georgia Tech	Н	W	9-0	34,500	N 4	Tennessee	Α	L	0-34	83,09
N 7 Wake Forest	H	L	14-28 28,600	N 9 Wake Forest	H	W	23-7	18,200	N 11	Wake Forest	H	W	3-0	19,82
N 14 South Carolina	A	W	42-38 42,454	N 16 Maryland (-/13)	N ⁹	L	13-56	24,000	N 18	N.C. State	Α	L	10-24	43,30
N 21 North Carolina	A	L	34-59 48,600	N 23 North Carolina	Α	L	13-14	47,300	N 25	North Carolina	Α	L	15-16	45,00
1971				1975					197	<u>- </u>				
Overall Record: 6-5			ACC: 2-3 (3rd)	Overall Record: 4-5-2			ACC: 3-	0-2 (2nd)		II Record: 2-8-1			ACC:	0-6 (7th
Head Coach: Mike McGee				Head Coach: Mike McGee						Coach: Red Wilson				
Captains: Rich Searl, Lanny Mu	rdock &	Dennis S	Satyshur	Captains: Ernie Clark, Dave M	eier & Ha	al Spears			Capta	ins: Bob Riordan & Craig	Hoskins			
11 Florida	N ²²	W	12-6 51,677	S 12 Southern California (-/	(4) A	L	7-35	56,727	S 15	East Carolina	Н	W	28-14	33,80
18 South Carolina (-/19)	Н	W	28-12 35,113	S 20 South Carolina	Н	L	16-24	21,500	S 22	South Carolina	Α	L	0-35	53,74
5 25 Virginia (20/-)	Α	W	28-0 18,500	S 27 Virginia	Н	W	26-11	21,750	S 29	Virginia	Α	L	12-30	26,94
) 2 Stanford (19/10)	Α	W	9-3 61,000	0 4 Pittsburgh	A	L	0-14	33,778	0 6	Army	Α	T	17-17	33,87
9 Clemson (14/-)	N ⁹	L	0-3 20,000	0 11 Army	A	W	21-10	36,577	0 13	Richmond	A	W	34-7	10,50
0 16 N.C. State	H	W	41-13 28,174	0 18 Clemson	<u>H</u>	W	25-21	31,500	0 20	Clemson	H	L	10-28	24,60
) 23 Navy (10/-)	Α	L	14-15 24,844	0 25 Florida (-/12)	A	<u>L</u>	16-24	62,222	0 27	Maryland	H	L	0-27	34,20
0 30 Georgia Tech	A H	L W	0-21 49,886	N 1 Georgia Tech	A	L W	6-21	44,116	N 3	Georgia Tech	Α	L L	14-24	23,44
N 6 West Virginia N 13 Wake Forest	<u>п</u> А	L	31-15 30,150 7-23 32,000	N 8 Wake Forest N 15 N.C. State	H	T	42-14 21-21	28,900 43,200	N 10 N 17	Wake Forest (-/20) N.C. State	A H	L	14-17 7-28	28,30 24,10
N 20 North Carolina	H	L	0-38 51,500	N 22 North Carolina	H	Ť	17-17	42,100	N 24	North Carolina	H	L	16-37	39,80
	<u></u>		0 30 31,300					12,100					10 01	37,00
1972				1976					<u> 198</u>					
Overall Record: 5-6			ACC: 3-3 (4th)	Overall Record: 5-5-1			ACC: 2	-3-1 (4th)		Il Record: 2-9			ACC:	: 1-5 (7th
lead Coach: Mike McGee Captains: Dale Grimes, Bill Han	eberg &	Steve J	ones	Head Coach: Mike McGee Captains: Tony Benjamin, Billy	y Bryan &	Bob Gru	рр			Coach: Red Wilson ins: Dennis Tabron & Ed I	Brown			
5 9 Alabama (-/7)	N ²³	L	12-35 71,281	S 11 Tennessee	Α	W	21-18	82,687	S 6	East Carolina	Н	L	10-35	27,40
S 16 Washington (-/12)	Α	L	6-14 59,200	S 18 South Carolina	Α	L	6-24	52,237	S 20	Auburn (-/19)	Α	L	28-35	57,74
S 23 Stanford (-/19)	Н	L	6-10 24,600	S 25 Virginia	Α	W	21-6	20,000	S 27	Virginia	Н	L	17-20	14,14
30 Virginia	Н	W	37-13 20,806	0 2 Pittsburgh (-/2)	Н	L	31-44	37,200	0 4	Indiana	Α	L	21-31	43,12
7 N.C. State	Α	L	0-17 38,200	0 9 Miami	Α	W	20-7	13,811	0 11	South Carolina (-/17)	Α	L	7-20	56,4
14 Clemson	Α	W	7-0 33,000	0 16 Clemson	Α	T	18-18	41,500	0 18	Clemson	Α	W	34-17	60,30
21 Maryland	Н	W	20-14 21,300	0 23 Maryland (-/6)	Н	L	3-30	20,200	0 25	Maryland	Н	L	14-17	17,40
) 28 Navy	N ⁹	W	17-16 26,000	0 30 Georgia Tech	Н	W	31-7	30,300	N 1	Georgia Tech	Н	W	17-12	18,20
N 4 Georgia Tech	H	W	20-14 37,300	N 6 Wake Forest	Н	L	17-38	23,600	N 8	Wake Forest	Н	L	24-27	23,00
al 11 Maka Farant	Н	L	7-9 18,025	N 13 N.C. State	Α	W	28-14	41,600	N 15	N.C. State	Α	L	21-38	42,80
N 11 Wake Forest N 18 North Carolina (-/16)	Α	Ĺ	0-14 47,000	N 20 North Carolina	Α	L	38-39	48,000	N 22	North Carolina (-/15)	Α	L	21-44	51,38

1973	
Overall Record: 2-8-1	ACC: 1-4-1 (5th)
Head Coach: Mike McGee	
Captains: Mark Johnson, John Ricca & Keith Stor	neback

S 15	Tennessee (-/9)	A	L	17-21	70,787
S 22	Washington	Н	W	23-21	22,500
S 29	Virginia	Α	L	3-7	20,300
0 6	Purdue	Α	L	7-27	53,241
0 13	Tulane (-/18)	Н	L	17-24	20,500
0 20	Clemson	Н	L	8-24	33,800
0 27	Maryland	N ⁹	L	10-30	20,500
N 3	Georgia Tech	Α	L	10-12	47,129
N 10	Wake Forest	Α	T	7-7	20,500
N 17	N.C. State (-/20)	Н	L	3-21	40,380
N 24	North Carolina	Н	W	27-10	44,600

<u>1977</u>									
Overa	Overall Record: 5-6 ACC: 2-4 (5th)								
	Coach: Mike McGee nins: Frank DeStefano	& Jeff Gree	n						
S 10	East Carolina	Н	L	16-17	38,200				
S 17	Michigan (-/1)	Α	L	9-21	104,072				
S 24	Virginia	Α	W	31-7	26.000				

S 10	East Carolina	Н	L	16-17	38,200
S 17	Michigan (-/1)	Α	L	9-21	104,072
S 24	Virginia	Α	W	31-7	26,000
01	Navy	Н	W	28-16	24,800
8 0	South Carolina	Α	W	25-21	49,385
0 15	Clemson	Н	L	11-17	26,500
0 22	Maryland	Α	L	13-31	44,687
0 29	Georgia Tech	Α	W	25-24	47,131
N 5	Wake Forest	Α	W	38-14	15,100
N 12	N.C. State	Н	L	32-37	28,350
N 19	North Carolina (-/18)	Н	L	3-16	40,078

IN IO	N.C. State	А		21 30	42,000
N 22	North Carolina (-/15)	Α	L	21-44	51,389
198	1				
Overa	II Record: 6-5			ACC:	3-3 (4th)
Head	Coach: Red Wilson				
Capta	ins: Dennis Tabron, Dan `	Yellott,			
	Greg Bamberger & Ced	ric Jones	5		
S 12	Ohio State (-/11)	Α	L	13-34	86.266
S 19	South Carolina	Α	L	3-17	56,321
S 26	Virginia	Α	W	29-24	27,523
0 3	East Carolina	Н	W	24-14	18,250
0 10	Virginia Tech	Н	W	14-7	32,000
0 17	Clemson (-/6)	Н	L	10-38	26,000
0 24	Maryland	Α	L	21-24	31,800
0 31	Georgia Tech	Α	W	38-24	30,232
N 7	Wake Forest	Α	W	31-10	22,000
N 14	N.C. State	Н	W	17-7	26,750
N 21	North Carolina (-/15)	Н	L	10-31	38,525

1982					198	6					199	0				
Overall Record: 6-5			ACC: 3	3-3 (t3rd)	Overa	II Record: 4-7			ACC:	2-5 (6th)	Overa	I Record: 4-7			ACC:	1-6 (7th
ead Coach: Red Wilson						Coach: Steve Sloan					Head (Coach: Barry Wilson				
aptains: Robert Oxendine & E	Emmett Ti	illey			Capta	ins: Paul Constantino	& Mike Jun	kin			Captai	ins: Chip Nitowski, Erw Mike Urso & Randy Jo		n,		
4 Tennessee	Α	W	25-24	95,223	<u>S</u> 6	Northwestern	Α	W	17-6	21,514		mine or so a namay oc	1103			
18 South Carolina	Α	W	30-17	66,928	S 13	Georgia (-/19)	Α	L	7-31	80,420	S 1	South Carolina	Α	L	10-21	71,60
25 Virginia	Н	W	51-17	21,725	S 20	Ohio	Н	W	22-7	28,500	8 8	Northwestern	A	W	27-24	28,1
2 Navy	Н	L	21-27	32,750	S 27	Virginia	Н	W	20-13	20,500	S 22	Virginia (-/10)	Н	L	0-59	24,8
9 Virginia Tech	Н	L	21-22	25,125	0 4	Vanderbilt	A	L	18-24	38,874	S 29	Clemson (-/19)	Α	L	7-26	81,50
16 Clemson (-/20)	A	L	14-49	63,500	0 18	Clemson (-/17)	A	L	3-35	81,500	0 6	Army	A	W	17-16	41,0
23 Maryland	Α	L	22-49	40,100	0 25	Maryland	Н	L	19-27	18,600	0 13	Western Carolina	Н	W	49-18	15,70
30 Georgia Tech	A	W	38-21	36,562	N 1	Georgia Tech	A	L	6-34	37,102	0 20	Maryland	Н	L	20-23	23,20
6 Wake Forest	Н	W	46-26	21,500	N 8	Wake Forest	Н	W	38-36	36,200	0 27	Georgia Tech (-/16)	A	L	31-48	44,0
13 N.C. State	Α	L	16-21	42,800	N 15	N.C. State	A	L	15-29	41,800	N 3	Wake Forest	H	W	57-20	32,70
20 North Carolina	Н	W	23-17	33,941	N 22	North Carolina	Н	L	35-42	33,500	N 10 N 17	N.C. State North Carolina	A H	L	0-16 22-24	36,80 31,60
983					198	7					N II	North Carolina				31,00
verall Record: 3-8			ACC:	3-3 (4th)		II Record: 5-6			ACC:	2-5 (7th)	199	1				
ead Coach: Steve Sloan					Head	Coach: Steve Spurrier	r			, , ,	Overa	I Record: 4-6-1			ACC: 1	1-6 (t7t
aptain: Philip Ebinger					Capta	ins: Jason Cooper, Da	ive Denmor	e & Dewa	yne Terry		Head (Coach: Barry Wilson				
					•	•					Captai	i ns: Erwin Sampson & F	ete Petrof	f		
3 Virginia	Α	L	30-38	28,947	S 5	Colgate	Н	W	41-6	18,300	•	,				
10 Indiana	Α	L	10-15	41,120	S 12	Northwestern	Н	W	31-16	19,600	S 7	South Carolina	Α	T	24-24	71,20
17 South Carolina	Н	L	24-31	20,500	S 19	Vanderbilt	Н	W	35-31	23,100	S 14	Rutgers	Н	W	42-22	15,40
1 Miami (-/15)	Н	L	17-56	28,750	S 26	Virginia	Α	L	17-42	35,500	S 21	Colgate	Н	W	42-14	24,20
8 Virginia Tech	Α	L	14-27	40,700	0 3	Rutgers	Α	L	0-7	13,247	S 28	Virginia	Α	L	3-34	43,40
15 Clemson	Н	L	31-38	19,300	0 17	Clemson (-/7)	Α	L	10-17	72,000	0 5	Vanderbilt	Н	W	17-13	20,60
22 Maryland (-/15)	Α	L	3-38	40,100	0 24	Maryland	Α	L	22-23	37,400	0 26	Maryland	Α	W	17-13	35,47
29 Georgia Tech	Н	W	32-26	17,650	0 31	Georgia Tech	Н	W	48-14	30,800	N 2	Georgia Tech	Н	L	6-17	38,73
5 Wake Forest	Α	W	31-21	21,400	N 7	Wake Forest	Α	L	27-30	23,500	N 9	Wake Forest	Α	L	14-31	15,75
10 N.C. State	Н	W	27-26	19,100	N 14	N.C. State	Н	L	45-47	24,700	N 16	N.C. State (-/24)	Н	L	31-32	28,9
19 North Carolina	Α	L	27-34	49,500	N 21	North Carolina	Α	W	25-10	46,000	N 23	North Carolina	Α	L	14-47	50,50
											N 30	Clemson (-/13)	N ²⁴	L	21-33	50,00
1984					<u> 198</u>						100	•				
Overall Record: 2-9			ACC: 1	1-5 (t6th)		II Record: 7-3-1			ACC: 3	-3-1 (6th)	<u> 199</u>					
lead Coach: Steve Sloan						Coach: Steve Spurrier						I Record: 2-9			ACC:	0-8 (9th
aptain: Johnny Hill					Capta	ins: Wayne Charles, Ar	ithony Dilwe	eg & Jeff	Patten			Coach: Barry Wilson	Darrall Car	lla.		
8 Indiana	Н	W	31-24	23,500	S 3	Northwestern	Α	W	31-21	24,713	Сарта	ins: Randy Cuthbert & I	Jaireii Spe	:115		
		Ĺ	0-21	68,300	S 10	Tennessee	A	W	31-26	93,144	S 5	Florida State (-/4)	Α	L	21-48	60,7
22 South Carolina	Α	L	9-13	39,026	S 17	The Citadel	Н	W	41-17	12,400	S 12	Vanderbilt	A	L	37-42	40,0
	A A			17,200	S 24	Virginia	Н	W	38-34	20,200	S 19	Rice			17-12	11,40
29 Army		L	10-38		J L7		- 11						Н	W		24,40
29 Army 6 Virginia	Α		10-38 0-27	36,400	01	Vanderbilt	A	W	17-15	39,372	S 26	Virginia (-/14)	<u>Н</u> Н	W L	28-55	
29 Army 6 Virginia 13 Virginia Tech	A H	L						W L		39,372 83,500	S 26 0 10	Virginia (-/14) East Carolina				34,10
29 Army 6 Virginia 13 Virginia Tech 20 Clemson	A H A	L L	0-27	36,400	01	Vanderbilt	Α		17-15				Н	L	28-55	
29 Army 6 Virginia 13 Virginia Tech 20 Clemson 27 Maryland	A H A A	L L L	0-27 21-54	36,400 80,500	0 1 0 15	Vanderbilt Clemson (-/11)	A A	L	17-15 17-49	83,500	0 10	East Carolina	H H	L W	28-55 45-14	78,00
29 Army 6 Virginia 13 Virginia Tech 20 Clemson 27 Maryland 3 Georgia Tech	A H A A	L L L	0-27 21-54 7-43	36,400 80,500 17,500	0 1 0 15 0 22	Vanderbilt Clemson (-/11) Maryland	A A H	L L	17-15 17-49 24-34	83,500 23,800	0 10 0 17	East Carolina Clemson (-/19)	H H A	L W L	28-55 45-14 6-21	78,00 17,85
29 Army 6 Virginia 13 Virginia Tech 20 Clemson 27 Maryland 3 Georgia Tech 10 Wake Forest	A H A A H	L L L	0-27 21-54 7-43 3-31	36,400 80,500 17,500 36,393	0 1 0 15 0 22 0 29	Vanderbilt Clemson (-/11) Maryland Georgia Tech	A A H A	L L W	17-15 17-49 24-34 31-21	83,500 23,800 40,393	0 10 0 17 0 24	East Carolina Clemson (-/19) Maryland	H H A H	L W L L	28-55 45-14 6-21 25-27	78,00 17,85 44,12
29 Army 6 Virginia 13 Virginia Tech 20 Clemson 27 Maryland 3 Georgia Tech 10 Wake Forest 17 N.C. State	A H A A H A	L L L L	0-27 21-54 7-43 3-31 16-20	36,400 80,500 17,500 36,393 28,000	0 1 0 15 0 22 0 29 N 5	Vanderbilt Clemson (-/11) Maryland Georgia Tech Wake Forest	A A H A	L L W L	17-15 17-49 24-34 31-21 16-35	83,500 23,800 40,393 35,500	0 10 0 17 0 24 0 31	East Carolina Clemson (-/19) Maryland Georgia Tech	H H A H	L W L L	28-55 45-14 6-21 25-27 17-20	78,00 17,85 44,12 33,60
29 Army 6 Virginia 13 Virginia Tech 20 Clemson 27 Maryland 3 Georgia Tech 10 Wake Forest 17 N.C. State	A H A A H A H A	L L L L L	0-27 21-54 7-43 3-31 16-20 16-13	36,400 80,500 17,500 36,393 28,000 35,200	0 1 0 15 0 22 0 29 N 5 N 12	Vanderbilt Clemson (-/11) Maryland Georgia Tech Wake Forest N.C. State	A A H A H	L U W L	17-15 17-49 24-34 31-21 16-35 43-43	83,500 23,800 40,393 35,500 52,000	0 10 0 17 0 24 0 31 N 7	East Carolina Clemson (-/19) Maryland Georgia Tech Wake Forest	H H A H A	L W L L	28-55 45-14 6-21 25-27 17-20 14-28	78,00 17,85 44,12 33,60 46,35
29 Army 6 Virginia 13 Virginia Tech 20 Clemson 27 Maryland 3 Georgia Tech 10 Wake Forest 17 N.C. State 24 North Carolina	A H A A H A H A	L L L L L	0-27 21-54 7-43 3-31 16-20 16-13 15-17	36,400 80,500 17,500 36,393 28,000 35,200 31,200	0 1 0 15 0 22 0 29 N 5 N 12 N 19	Vanderbilt Clemson (-/II) Maryland Georgia Tech Wake Forest N.C. State North Carolina	A A H A H A	L W L T	17-15 17-49 24-34 31-21 16-35 43-43 35-29	83,500 23,800 40,393 35,500 52,000 28,600	0 10 0 17 0 24 0 31 N 7 N 14 N 21	East Carolina Clemson (-/19) Maryland Georgia Tech Wake Forest N.C. State (-/14) North Carolina (-/21)	H H A H A	L W L L L	28-55 45-14 6-21 25-27 17-20 14-28 27-45	78,00 17,85 44,12 33,60 46,35
29	A H A A H A H A	L L L L L	0-27 21-54 7-43 3-31 16-20 16-13 15-17	36,400 80,500 17,500 36,393 28,000 35,200	0 1 0 15 0 22 0 29 N 5 N 12 N 19	Vanderbilt Clemson (-/II) Maryland Georgia Tech Wake Forest N.C. State North Carolina	A A H A H A	L W L T	17-15 17-49 24-34 31-21 16-35 43-43 35-29	83,500 23,800 40,393 35,500 52,000 28,600	0 10 0 17 0 24 0 31 N 7 N 14	East Carolina Clemson (-/19) Maryland Georgia Tech Wake Forest N.C. State (-/14) North Carolina (-/21)	H H A H A	L W L L L	28-55 45-14 6-21 25-27 17-20 14-28 27-45	78,00 17,85 44,12 33,60 46,35
29 Army 6 Virginia 13 Virginia Tech 20 Clemson 27 Maryland 3 Georgia Tech 10 Wake Forest 17 N.C. State 24 North Carolina 985 verall Record: 4-7	A H A A H A H A	L L L L L	0-27 21-54 7-43 3-31 16-20 16-13 15-17	36,400 80,500 17,500 36,393 28,000 35,200 31,200	0 1 0 15 0 22 0 29 N 5 N 12 N 19	Vanderbilt Clemson (-/II) Maryland Georgia Tech Wake Forest N.C. State North Carolina	A A H A H A H A H A H A H A H A H A H A	L W L T	17-15 17-49 24-34 31-21 16-35 43-43 35-29	83,500 23,800 40,393 35,500 52,000 28,600	0 10 0 17 0 24 0 31 N 7 N 14 N 21 199 Overal	East Carolina Clemson (-/19) Maryland Georgia Tech Wake Forest N.C. State (-/14) North Carolina (-/21) 3 Il Record: 3-8	H H A H A	L W L L L	28-55 45-14 6-21 25-27 17-20 14-28 27-45 28-31	78,00 17,85 44,12 33,60 46,35 28,68
29 Army 6 Virginia 13 Virginia Tech 20 Clemson 27 Maryland 3 Georgia Tech 10 Wake Forest 17 N.C. State 24 North Carolina 985 verall Record: 4-7 lead Coach: Steve Sloan	A H A A H A H A	L L L L L	0-27 21-54 7-43 3-31 16-20 16-13 15-17	36,400 80,500 17,500 36,393 28,000 35,200 31,200	0 1 0 15 0 22 0 29 N 5 N 12 N 19	Vanderbilt Clemson (-/II) Maryland Georgia Tech Wake Forest N.C. State North Carolina	A A H A H A H A CC Cha	L W L T	17-15 17-49 24-34 31-21 16-35 43-43 35-29	83,500 23,800 40,393 35,500 52,000 28,600	0 10 0 17 0 24 0 31 N 7 N 14 N 21 199 Overal	East Carolina Clemson (-/19) Maryland Georgia Tech Wake Forest N.C. State (-/14) North Carolina (-/21) 3 Il Record: 3-8 Coach: Barry Wilson	H H A H A H	L W L L L L	28-55 45-14 6-21 25-27 17-20 14-28 27-45 28-31	34,10 78,00 17,85 44,12 33,60 46,35 28,68
29 Army 6 Virginia 13 Virginia Tech 20 Clemson 27 Maryland 3 Georgia Tech 10 Wake Forest 17 N.C. State 24 North Carolina 985 verall Record: 4-7 ead Coach: Steve Sloan aptain: Pete Stubbs	A H A A H A H H A	L L L L L W	0-27 21-54 7-43 3-31 16-20 16-13 15-17	36,400 80,500 17,500 36,393 28,000 35,200 31,200	0 1 0 15 0 22 0 29 N 5 N 12 N 19 198 Overa Head Capta	Vanderbilt Clemson (-/II) Maryland Georgia Tech Wake Forest N.C. State North Carolina Il Record: 8-4 Coach: Steve Spurrier ins: John Howell & Ca	A A H A H A H A H r arey Metts	L L W L T W	17-15 17-49 24-34 31-21 16-35 43-43 35-29 • All Ameri ACC:	83,500 23,800 40,393 35,500 52,000 28,600 ican Bowl 6-1 (t1st)	0 10 0 17 0 24 0 31 N 7 N 14 N 21 199 Overal	East Carolina Clemson (-/19) Maryland Georgia Tech Wake Forest N.C. State (-/14) North Carolina (-/21) Il Record: 3-8 Coach: Barry Wilson ins: Steve Alderfer, Rol	H H A H A H A H A H A H A H A H A H A H	L W L L L L	28-55 45-14 6-21 25-27 17-20 14-28 27-45 28-31	78,00 17,85 44,12 33,60 46,35 28,68
29 Army 6 Virginia 13 Virginia Tech 20 Clemson 27 Maryland 3 Georgia Tech 10 Wake Forest 17 N.C. State 24 North Carolina 985 verall Record: 4-7 ead Coach: Steve Sloan aptain: Pete Stubbs 7 Northwestern	A H A A H A H H H	L L L L L W L	0-27 21-54 7-43 3-31 16-20 16-13 15-17 ACC: 2	36,400 80,500 17,500 36,393 28,000 35,200 31,200	0 1 0 15 0 22 0 29 N 5 N 12 N 19 198 Overa Head Capta	Vanderbilt Clemson (-/II) Maryland Georgia Tech Wake Forest N.C. State North Carolina Il Record: 8-4 Coach: Steve Spurrier ins: John Howell & Ca South Carolina	A A H A H A H A r r r r r r r A A A A A	L W L T W	17-15 17-49 24-34 31-21 16-35 43-43 35-29 • All Amer. ACC:	83,500 23,800 40,393 35,500 52,000 28,600 cican Bowl 6-1 (t1st)	0 10 0 17 0 24 0 31 N 7 N 14 N 21 199 Overal	East Carolina Clemson (-/19) Maryland Georgia Tech Wake Forest N.C. State (-/14) North Carolina (-/21) 3 Il Record: 3-8 Coach: Barry Wilson	H H A H A H A H A H A H A H A H A H A H	L W L L L L	28-55 45-14 6-21 25-27 17-20 14-28 27-45 28-31	78,00 17,85 44,12 33,60 46,35 28,68
29 Army 6 Virginia 13 Virginia Tech 20 Clemson 27 Maryland 3 Georgia Tech 10 Wake Forest 17 N.C. State 24 North Carolina 985 verall Record: 4-7 ead Coach: Steve Sloan aptain: Pete Stubbs 7 Northwestern 14 West Virginia	A H A A H A H H A H A	L L L L L W L	0-27 21-54 7-43 3-31 16-20 16-13 15-17 ACC: 2	36,400 80,500 17,500 36,393 28,000 35,200 31,200 2-5 (t6th)	0 1 0 15 0 22 0 29 N 5 N 12 N 19 198 Overa Head Capta	Vanderbilt Clemson (-/II) Maryland Georgia Tech Wake Forest N.C. State North Carolina 19 Il Record: 8-4 Coach: Steve Spurrier ins: John Howell & Ca South Carolina Northwestern	A A H A A H A A CC Cha	L W L T W	17-15 17-49 24-34 31-21 16-35 43-43 35-29 • All Ameri ACC: 21-27 41-31	83,500 23,800 40,393 35,500 52,000 28,600 ican Bowl 6-1 (t1st) 74,222 15,220	0 10 0 17 0 24 0 31 N 7 N 14 N 21 199 Overal Head (East Carolina Clemson (-/19) Maryland Georgia Tech Wake Forest N.C. State (-/14) North Carolina (-/21) Il Record: 3-8 Coach: Barry Wilson ins: Steve Alderfer, Rol Brad Sherrod & Scott	H H A H A H A H A Y Output Bert Baldw	L W L L L L	28-55 45-14 6-21 25-27 17-20 14-28 27-45 28-31	78,00 17,85 44,12 33,60 46,35 28,68
29 Army 6 Virginia 13 Virginia Tech 20 Clemson 27 Maryland 3 Georgia Tech 10 Wake Forest 17 N.C. State 24 North Carolina 985 verall Record: 4-7 ead Coach: Steve Sloan aptain: Pete Stubbs 7 Northwestern 14 West Virginia 21 Ohio	A H A A H A H A H A H A H H A H	L L L L W L	0-27 21-54 7-43 3-31 16-20 16-13 15-17 ACC: 2	36,400 80,500 17,500 36,393 28,000 31,200 2-5 (t6th)	0 1 0 15 0 22 0 29 N 5 N 12 N 19 198 Overa Head Capta	Vanderbilt Clemson (-/II) Maryland Georgia Tech Wake Forest N.C. State North Carolina 19 Il Record: 8-4 Coach: Steve Spurrier ins: John Howell & Ca South Carolina Northwestern Tennessee (-/I7)	A A H A H A H A F F F F F F F F F F F F	L W L T W ampions	17-15 17-49 24-34 31-21 16-35 43-43 35-29 • All Amer ACC: 21-27 41-31 6-28	83,500 23,800 40,393 35,500 52,000 28,600 (ican Bowl 6-1 (t1st) 74,222 15,220 93,659	0 10 0 17 0 24 0 31 N 7 N 14 N 21 199 Overal Head (Captai	East Carolina Clemson (-/19) Maryland Georgia Tech Wake Forest N.C. State (-/14) North Carolina (-/21) 3 Il Record: 3-8 Coach: Barry Wilson ins: Steve Alderfer, Rol Brad Sherrod & Scott Florida State (-/1)	H H A H A H A H A H H H H H	L W L L L L L	28-55 45-14 6-21 25-27 17-20 14-28 27-45 28-31	78,00 17,85 44,12 33,60 46,35 28,68 2-6 (7t
29 Army 6 Virginia 13 Virginia Tech 20 Clemson 27 Maryland 3 Georgia Tech 10 Wake Forest 17 N.C. State 24 North Carolina 985 verall Record: 4-7 ead Coach: Steve Sloan aptain: Pete Stubbs 7 Northwestern 14 West Virginia 21 Ohio 5 Virginia	A H A A H A H A H A H A H A H A H A H A	L L L L W L	0-27 21-54 7-43 3-31 16-20 16-13 15-17 ACC: 2 40-17 18-20 34-13 14-37	36,400 80,500 17,500 36,393 28,000 31,200 2-5 (t6th) 21,000 61,181 18,150 41,500	0 1 0 15 0 22 0 29 N 5 N 12 N 19 198 Overa Head Capta \$ 2 \$ 9 \$ 16 \$ 23	Vanderbilt Clemson (-/II) Maryland Georgia Tech Wake Forest N.C. State North Carolina 19 Il Record: 8-4 Coach: Steve Spurrier ins: John Howell & Ca South Carolina Northwestern Tennessee (-/IT) Virginia	A A H A A H A A H H A A CC Cha	L W L T W ampions	17-15 17-49 24-34 31-21 16-35 43-43 35-29 • All Ameri ACC: 21-27 41-31 6-28 28-49	83,500 23,800 40,393 35,500 52,000 28,600 (ican Bowl 6-1 (t1st) 74,222 15,220 93,659 37,800	0 10 0 17 0 24 0 31 N 7 N 14 N 21 199 Overal Head 0 Captai	East Carolina Clemson (-/19) Maryland Georgia Tech Wake Forest N.C. State (-/14) North Carolina (-/21) 3 Il Record: 3-8 Coach: Barry Wilson ins: Steve Alderfer, Rol Brad Sherrod & Scott Florida State (-/1) Rutgers	H H A H A H A H A H A H A H A A H A A H A	L W L L L L	28-55 45-14 6-21 25-27 17-20 14-28 27-45 28-31 ACC:	78,00 17,85 44,12 33,60 46,35 28,68 2-6 (7th
29 Army 6 Virginia 13 Virginia Tech 20 Clemson 27 Maryland 3 Georgia Tech 10 Wake Forest 17 N.C. State 24 North Carolina 985 Perall Record: 4-7 lead Coach: Steve Sloan captain: Pete Stubbs 7 Northwestern 14 West Virginia 12 South Carolina	A H A A H A H A H A H A H A H A H A A H A A H A A A A	L L L L W L	0-27 21-54 7-43 3-31 16-20 16-13 15-17 ACC: 2 40-17 18-20 34-13 14-37 7-28	36,400 80,500 17,500 36,393 28,000 35,200 31,200 2-5 (t6th) 21,000 61,181 18,150 41,500 71,150	0 1 0 15 0 22 0 29 N 5 N 12 N 19 198 Overa Head Capta \$ 2 \$ 9 \$ 16 \$ 23 \$ 30	Vanderbilt Clemson (-/II) Maryland Georgia Tech Wake Forest N.C. State North Carolina 19 Il Record: 8-4 Coach: Steve Spurrier ins: John Howell & Ca South Carolina Northwestern Tennessee (-/I7) Virginia Clemson (-/7)	A A H A A H A ACC Cha	L W L T W ampions L W L L W	17-15 17-49 24-34 31-21 16-35 43-43 35-29 • All Ameri ACC: 21-27 41-31 6-28 28-49 21-17	83,500 23,800 40,393 35,500 52,000 28,600 (ican Bowl 6-1 (t1st) 74,222 15,220 93,659 37,800 22,600	0 10 0 17 0 24 0 31 N 7 N 14 N 21 199 Overal Head (Captai	East Carolina Clemson (-/19) Maryland Georgia Tech Wake Forest N.C. State (-/14) North Carolina (-/21) Il Record: 3-8 Coach: Barry Wilson ins: Steve Alderfer, Rol Brad Sherrod & Scott Florida State (-/1) Rutgers Army	H H A H A H A H A H A H A H H A H H H H	L W L L L L L	28-55 45-14 6-21 25-27 17-20 14-28 27-45 28-31 ACC: 7-45 38-39 42-21	78,00 17,85 44,12 33,60 46,35 28,68 2-6 (7t
29 Army 6 Virginia 13 Virginia Tech 20 Clemson 27 Maryland 3 Georgia Tech 10 Wake Forest 17 N.C. State 24 North Carolina 985 verall Record: 4-7 lead Coach: Steve Sloan aptain: Pete Stubbs 7 Northwestern 14 West Virginia 21 Ohio 5 Virginia 12 South Carolina 19 Clemson	A H A A H H A H A H A H A H H A H H A H H A H H A H H A H H A H A H H A H A H A H A H A H A H A H A H A H A H A H A H A H A H A A H A H A A H A A H A A H A A H A A H A A A H A A A H A A A B B A A B B B B	L L L L W L	0-27 21-54 7-43 3-31 16-20 16-13 15-17 ACC: 2 40-17 18-20 34-13 14-37 7-28 9-21	36,400 80,500 17,500 36,393 28,000 35,200 31,200 2-5 (t6th) 21,000 61,181 18,150 41,500 71,150 31,700	0 1 0 15 0 22 0 29 N 5 N 12 N 19 198 Overa Head Capta S 2 S 9 S 16 S 23 S 30 O 7	Vanderbilt Clemson (-/II) Maryland Georgia Tech Wake Forest N.C. State North Carolina Il Record: 8-4 Coach: Steve Spurrier ins: John Howell & Ca South Carolina Northwestern Tennessee (-/IT) Virginia Clemson (-/T) Army	A A H A A A CC Charrier Metts A H A A A A H H H H H H H H H H	L W L T W ampions	17-15 17-49 24-34 31-21 16-35 43-43 35-29 • All Ameri ACC: 21-27 41-31 6-28 28-49 21-17 35-29	83,500 23,800 40,393 35,500 52,000 28,600 (ican Bowl 6-1 (t1st) 74,222 15,220 93,659 37,800 22,600 25,200	0 10 0 17 0 24 0 31 N 7 N 14 N 21 199 Overal Head (Captai	East Carolina Clemson (-/19) Maryland Georgia Tech Wake Forest N.C. State (-/14) North Carolina (-/21) Il Record: 3-8 Coach: Barry Wilson ins: Steve Alderfer, Rol Brad Sherrod & Scott Florida State (-/1) Rutgers Army Virginia (-/22)	H H A H A H A H A H A H A H A H A H A H	L W L L L L L	28-55 45-14 6-21 25-27 17-20 14-28 27-45 28-31 ACC: 7-45 38-39 42-21 0-35	78,00 17,85 44,12 33,60 46,35 28,68 2-6 (7t 26,80 26,85 21,30 37,70
29 Army 6 Virginia 13 Virginia Tech 20 Clemson 27 Maryland 3 Georgia Tech 10 Wake Forest 17 N.C. State 24 North Carolina 985 verall Record: 4-7 lead Coach: Steve Sloan laptain: Pete Stubbs 7 Northwestern 14 West Virginia 21 Ohio 5 Virginia 12 South Carolina 19 Clemson 26 Maryland	A H A A H A H A H A H A H A H A H A H A	L L L L W L	0-27 21-54 7-43 3-31 16-20 16-13 15-17 ACC: 2 40-17 18-20 34-13 14-37 7-28 9-21 10-40	36,400 80,500 17,500 36,393 28,000 35,200 31,200 2-5 (t6th) 21,000 61,181 18,150 41,500 71,150 31,700 46,175	0 1 0 15 0 22 0 29 N 5 N 12 N 19 198 Overa Head Capta S 2 S 9 S 16 S 23 S 30 0 7 0 21	Vanderbilt Clemson (-/II) Maryland Georgia Tech Wake Forest N.C. State North Carolina 19 11 Record: 8-4 Coach: Steve Spurrier ins: John Howell & Ca South Carolina Northwestern Tennessee (-/IT) Virginia Clemson (-/T) Army Maryland	A A H A A H H A ACC Charrey Metts A H A A H A A H A A A A A H H A A A A	L W L T W Ampions	17-15 17-49 24-34 31-21 16-35 43-43 35-29 • All Ameri ACC: 21-27 41-31 6-28 28-49 21-17 35-29 46-25	83,500 23,800 40,393 35,500 28,600 28,600 6-1 (t1st) 74,222 15,220 93,659 37,800 22,600 25,200 38,617	0 10 0 17 0 24 0 31 N 7 N 14 N 21 199 Overal Head (Captai	East Carolina Clemson (-/19) Maryland Georgia Tech Wake Forest N.C. State (-/14) North Carolina (-/21) 3 If Record: 3-8 Coach: Barry Wilson ins: Steve Alderfer, Rol Brad Sherrod & Scott Florida State (-/1) Rutgers Army Virginia (-/22) Tennessee (-/11)	H H A H A H A H A H A H A H A H A A H A A A A A	L W L L L L L L L L L L L L L L L L L L	28-55 45-14 6-21 25-27 17-20 14-28 27-45 28-31 ACC: 7-45 38-39 42-21 0-35 19-52	78,00 17,81 44,1; 33,66 46,31 28,60 2-6 (7t 26,81 26,81 37,70 96,1
29 Army 6 Virginia 13 Virginia Tech 20 Clemson 27 Maryland 3 Georgia Tech 10 Wake Forest 17 N.C. State 24 North Carolina 985 verall Record: 4-7 lead Coach: Steve Sloan laptain: Pete Stubbs 7 Northwestern 14 West Virginia 21 Ohio 5 Virginia 12 South Carolina 19 Clemson 26 Maryland	A H A A H H A H A H A H A H H A H H A H H A H H A H H A H H A H A H H A H A H A H A H A H A H A H A H A H A H A H A H A H A H A A H A H A A H A A H A A H A A H A A H A A A H A A A H A A A B B A A B B B B	L L L L W L	0-27 21-54 7-43 3-31 16-20 16-13 15-17 ACC: 2 40-17 18-20 34-13 14-37 7-28 9-21	36,400 80,500 17,500 36,393 28,000 35,200 31,200 2-5 (t6th) 21,000 61,181 18,150 41,500 71,150 31,700	0 1 0 15 0 22 0 29 N 5 N 12 N 19 198 Overa Head Capta S 2 S 9 S 16 S 23 S 30 O 7	Vanderbilt Clemson (-/II) Maryland Georgia Tech Wake Forest N.C. State North Carolina 189 11 Record: 8-4 Coach: Steve Spurrier ins: John Howell & Ca South Carolina Northwestern Tennessee (-/IT) Virginia Clemson (-/7) Army Maryland Georgia Tech	A A H A A A CC Charrier Metts A H A A A A H H H H H H H H H H	L W L T W ampions	17-15 17-49 24-34 31-21 16-35 43-43 35-29 • All Ameri ACC: 21-27 41-31 6-28 28-49 21-17 35-29	83,500 23,800 40,393 35,500 52,000 28,600 (ican Bowl 6-1 (t1st) 74,222 15,220 93,659 37,800 22,600 25,200	0 10 0 17 0 24 0 31 N 7 N 14 N 21 199 Overal Head (Captai	East Carolina Clemson (-/19) Maryland Georgia Tech Wake Forest N.C. State (-/14) North Carolina (-/21) Il Record: 3-8 Coach: Barry Wilson ins: Steve Alderfer, Rol Brad Sherrod & Scott Florida State (-/1) Rutgers Army Virginia (-/22)	H H A H A H A H A H A H A H A H A H A H	L W L L L L L	28-55 45-14 6-21 25-27 17-20 14-28 27-45 28-31 ACC: 7-45 38-39 42-21 0-35	78,00 17,85 44,13 33,60 46,35 28,68 2-6 (7t 26,80 26,85 21,30 37,70 96,1
29 Army 6 Virginia 13 Virginia Tech 20 Clemson 27 Maryland 3 Georgia Tech 10 Wake Forest 17 N.C. State 24 North Carolina 985 verall Record: 4-7 ead Coach: Steve Sloan aptain: Pete Stubbs 7 Northwestern 14 West Virginia 21 Ohio 5 Virginia 12 South Carolina 19 Clemson 26 Maryland 2 Georgia Tech	A H A A H A H A H A H A H A H A H A H A		0-27 21-54 7-43 3-31 16-20 16-13 15-17 ACC: 2 40-17 18-20 34-13 14-37 7-28 9-21 10-40	36,400 80,500 17,500 36,393 28,000 35,200 31,200 2-5 (t6th) 21,000 61,181 18,150 41,500 71,150 31,700 46,175	0 1 0 15 0 22 0 29 N 5 N 12 N 19 198 Overa Head Capta S 2 S 9 S 16 S 23 S 30 0 7 0 21	Vanderbilt Clemson (-/II) Maryland Georgia Tech Wake Forest N.C. State North Carolina 19 11 Record: 8-4 Coach: Steve Spurrier ins: John Howell & Ca South Carolina Northwestern Tennessee (-/IT) Virginia Clemson (-/T) Army Maryland	A A H A A H H A ACC Charrey Metts A H A A H A A H A A A A A H H A A A A	L W L T W Ampions	17-15 17-49 24-34 31-21 16-35 43-43 35-29 • All Ameri ACC: 21-27 41-31 6-28 28-49 21-17 35-29 46-25	83,500 23,800 40,393 35,500 28,600 28,600 6-1 (t1st) 74,222 15,220 93,659 37,800 22,600 25,200 38,617	0 10 0 17 0 24 0 31 N 7 N 14 N 21 199 Overal Head (Captai	East Carolina Clemson (-/19) Maryland Georgia Tech Wake Forest N.C. State (-/14) North Carolina (-/21) 3 If Record: 3-8 Coach: Barry Wilson ins: Steve Alderfer, Rol Brad Sherrod & Scott Florida State (-/1) Rutgers Army Virginia (-/22) Tennessee (-/11)	H H A H A H A H A H A H A H A H A A H A A A A A	L W L L L L L L L L L L L L L L L L L L	28-55 45-14 6-21 25-27 17-20 14-28 27-45 28-31 ACC: 7-45 38-39 42-21 0-35 19-52	78,00 17,85 44,12 33,60 46,35 28,68 2-6,80 26,85 21,30 37,70 96,11 18,60
29 Army 6 Virginia 13 Virginia Tech 20 Clemson 27 Maryland 3 Georgia Tech 10 Wake Forest 17 N.C. State 24 North Carolina 985 verall Record: 4-7 lead Coach: Steve Sloan laptain: Pete Stubbs 7 Northwestern 14 West Virginia 21 Ohio 15 Virginia 12 South Carolina 19 Clemson 26 Maryland 2 Georgia Tech 19 Wake Forest	A H A A H A H A H A H A H A H A H A H A		0-27 21-54 7-43 3-31 16-20 16-13 15-17 ACC: 2 40-17 18-20 34-13 14-37 7-28 9-21 10-40 0-9	36,400 80,500 17,500 36,393 28,000 35,200 31,200 2-5 (t6th) 21,000 61,181 18,150 41,500 71,150 46,175 14,400	0 1 0 15 0 22 0 29 N 5 N 12 N 19 198 Overa Head Capta \$ 2 \$ 9 \$ 16 \$ 23 \$ 30 0 7 0 21 0 28	Vanderbilt Clemson (-/II) Maryland Georgia Tech Wake Forest N.C. State North Carolina 189 11 Record: 8-4 Coach: Steve Spurrier ins: John Howell & Ca South Carolina Northwestern Tennessee (-/IT) Virginia Clemson (-/7) Army Maryland Georgia Tech	A A H A H A H A CC Cha r arey Metts A H A A H A H A H A H H A H H H H H H	L W L T W ampions	17-15 17-49 24-34 31-21 16-35 43-43 35-29 • All Ameri ACC: 21-27 41-31 6-28 28-49 21-17 35-29 46-25 30-19	83,500 23,800 40,393 35,500 28,600 28,600 74,222 15,220 93,659 37,800 22,600 25,200 38,617 38,621	0 10 0 17 0 24 0 31 N 7 N 14 N 21 199 Overal Head (Captai	East Carolina Clemson (-/19) Maryland Georgia Tech Wake Forest N.C. State (-/14) North Carolina (-/21) 3 Il Record: 3-8 Coach: Barry Wilson ins: Steve Alderfer, Rol Brad Sherrod & Scott Florida State (-/1) Rutgers Army Virginia (-/22) Tennessee (-/11) Clemson	H H A H A H A H A H A H A H A H A H H A A H A H A A H A A H A A H B A A H B A A H B A A A H B A A A H B B B B	L W L L L L L L L L L L L L L L L L L L	28-55 45-14 6-21 25-27 17-20 14-28 27-45 28-31 ACC: 7-45 38-39 42-21 0-35 19-52 10-13	78,00 17,85 44,12 33,66 46,32 28,68 2-6 (7t 26,88 21,30 37,70 96,11 18,60 31,48
29 Army 6 Virginia 13 Virginia Tech 120 Clemson 127 Maryland 13 Georgia Tech 110 Wake Forest 117 N.C. State 124 North Carolina 1985 1985 1985 1985 1986 1986 1987 1988 1988 7 Northwestern 14 West Virginia 15 Virginia 16 Virginia 17 South Carolina 1886 1987 1988 19	A H A A H A H A H A H A H A H A H A H A		0-27 21-54 7-43 3-31 16-20 16-13 15-17 ACC: 2 40-17 18-20 34-13 14-37 7-28 9-21 10-40 0-9	36,400 80,500 17,500 36,393 28,000 31,200 31,200 2-5 (t6th) 21,000 61,181 18,150 41,500 71,150 31,700 46,175 14,400 19,800	0 1 0 15 0 22 0 29 N 5 N 12 N 19 198 Overa Head Capta \$ 2 \$ 9 \$ 16 \$ 23 \$ 30 0 7 0 21 0 28 N 4	Vanderbilt Clemson (-/II) Maryland Georgia Tech Wake Forest N.C. State North Carolina 19 11 Record: 8-4 Coach: Steve Spurrier ins: John Howell & Ca South Carolina Northwestern Tennessee (-/IT) Virginia Clemson (-/T) Army Maryland Georgia Tech Wake Forest	A A H A H A H A H A H A H A H A H A H A	L W L T W Ampions	17-15 17-49 24-34 31-21 16-35 43-43 35-29 • All Amer ACC: 21-27 41-31 6-28 28-49 21-17 35-29 46-25 30-19 52-35	83,500 23,800 40,393 35,500 52,000 28,600 6-1 (t1st) 74,222 15,220 93,659 37,800 22,600 25,200 38,621 18,600	0 10 0 17 0 24 0 31 N 7 N 14 N 21 199 Overal Head (Captai	East Carolina Clemson (-/19) Maryland Georgia Tech Wake Forest N.C. State (-/14) North Carolina (-/21) 3 Il Record: 3-8 Coach: Barry Wilson ins: Steve Alderfer, Rol Brad Sherrod & Scott Florida State (-/1) Rutgers Army Virginia (-/22) Tennessee (-/11) Clemson Maryland	H H A A H A A A A A A A A A A A A A A A	L W L L L L L L L L L L L L L L L L L L	28-55 45-14 6-21 25-27 17-20 14-28 27-45 28-31 ACC: 7-45 38-39 42-21 0-35 19-52 10-13	78,000 17,852 44,12 33,600 46,352 28,688 2-6,802 2-6,802 37,702 96,101 31,444 20,12
is 29 Army is 29 Army is 6 Virginia is 13 Virginia Tech is 20 Clemson is 27 Maryland is 3 Georgia Tech is 10 Wake Forest is 17 N.C. State is 24 North Carolina is 25 Virginia is 26 Northwestern is 14 West Virginia is 21 Ohio is 5 Virginia is 22 South Carolina is 26 Maryland is 26 Maryland is 27 Make Forest is 30 Maryland is 28 Georgia Tech is 30 Wake Forest is 40 Virginia is 29 Make Forest is 41 Make Forest is 50 Maryland is 20 Maryland is 21 Make Forest is 30 Maryland is 30 Maryla	A H A A H A H A H A H A H A H A H A H A		0-27 21-54 7-43 3-31 16-20 16-13 15-17 ACC: 2 40-17 18-20 34-13 14-37 7-28 9-21 10-40 0-9 7-27 31-19	36,400 80,500 17,500 36,393 28,000 35,200 31,200 2-5 (t6th) 21,000 61,181 18,150 41,500 71,150 31,700 46,175 14,400 19,800 16,200	0 1 0 15 0 22 0 29 N 5 N 12 N 19 198 Overa Head Capta S 2 S 9 S 16 S 23 S 30 O 7 O 21 O 28 N 11	Vanderbilt Clemson (-/II) Maryland Georgia Tech Wake Forest N.C. State North Carolina 19 Il Record: 8-4 Coach: Steve Spurrier ins: John Howell & Ca South Carolina Northwestern Tennessee (-/IT) Virginia Clemson (-/T) Army Maryland Georgia Tech Wake Forest N.C. State	A A H A A H H A A A A H H A A A H H A A H H A A H H A A H H A A H H A A H H A A H H A A H H A A H H A A H H A A H H A A H H A A H H H A A H H A A H H H A A H H H A A H H H A A H H H A A H H H A A H H H A A H H H A A H H H A A H H H A A H H H A A H H H A A H H H A A H H H A A H H H A A H H H A A A H H H A A A H H H A A H H H A A A H H H A A A H H H A A A H H H A A A H H H A	L W L T W Ampions	17-15 17-49 24-34 31-21 16-35 43-43 35-29 • All Ameri ACC: 21-27 41-31 6-28 28-49 21-17 35-29 46-25 30-19 52-35 35-26	83,500 23,800 40,393 35,500 52,000 28,600 (can Bowl 6-1 (t1st) 74,222 15,220 93,659 37,800 22,600 25,200 38,617 18,600 41,200	0 10 0 17 0 24 0 31 N 7 N 14 N 21 199 Overal Head (Captai \$ 4 \$ 11 \$ 18 \$ 25 0 2 0 9 0 16 0 23	East Carolina Clemson (-/19) Maryland Georgia Tech Wake Forest N.C. State (-/14) North Carolina (-/21) Il Record: 3-8 Coach: Barry Wilson ins: Steve Alderfer, Rol Brad Sherrod & Scott Florida State (-/1) Rutgers Army Virginia (-/22) Tennessee (-/11) Clemson Maryland Wake Forest	H H A H A H H A A H A A A A A A	L W L L L L L L L L L L L L L L L L L L	28-55 45-14 6-21 25-27 17-20 14-28 27-45 28-31 ACC: 7-45 38-39 42-21 0-35 19-52 10-13 18-26 21-13	78,00 17,85 44,12 33,60 46,35 28,68

1994 Hall of Fame Bowl Overall Record: 8-4 ACC: 5-3 (t3rd) Head Coach: Fred Goldsmith Captains: Zaid Abdul-Aleem, Robert Baldwin & Matt Williams

Maryland 49-16 20,831 S 10 East Carolina Н 13-10 36,420 S 15 Army Н W 43-7 24,342 40,107 S 24 Georgia Tech 27-12 0 1 47-14 25,579 Navy 0 15 Clemson (25/-) Н 19-13 29,432 0 22 Wake Forest (20/-) 51-26 21,445 0 29 Florida State (16/9) 20-59 73,889 33,941 Virginia (23/13) 28-25 N 12 N.C. State (19/-) 53,900 23-24 North Carolina (25/-) 40,103 N 19 40-41 J2 Wisconsin (25/-) N22 20-34 61,384

1995

Overall Record: 3-8 ACC: 1-7 (8th) Head Coach: Fred Goldsmith Captains: Spence Fischer & Jon Merrill

S 2	Florida State (-/1)	N^{25}	L	26-70	51,200
S 9	Rutgers	Н	W	24-14	25,400
S 16	Army	Α	W	23-21	33,031
S 23	Maryland (-/24)	Α	L	28-41	41,013
S 30	Navy	Н	L	9-30	29,400
07	Georgia Tech	Н	L	21-37	20,110
0 14	Virginia (-/19)	Α	L	30-44	40,200
0 21	N.C. State	Н	L	38-41	24,117
0 28	Wake Forest	Н	W	42-26	31,752
N 11	Clemson (-/24)	Α	L	17-34	63,000
N 18	North Carolina	Α	L	24-28	47,000

1996

Overall Record: 0-11 ACC: 0-8 (9th) Head Coach: Fred Goldsmith

Captains: Gerald Ford, Billy Granville & John Krueger

S 7	Florida State (-/3)	Α	L	7-44	70,181
S 14	Northwestern	Н	L	13-38	29,321
S 21	Army	Α	L	17-35	36,049
S 26	Georgia Tech	Α	L	22-48	44,145
0 5	Navy	Α	L	27-64	31,365
0 12	Clemson	Н	L	6-13	23,586
0 26	Maryland	Н	L	19-22	18,751
N 2	Virginia (-/16)	Н	L	3-27	28,276
N 9	N.C. State	Α	L	22-44	47,200
N 16	Wake Forest	Α	L	16-17	17,842
N 23	North Carolina (-/13)	Н	L	10-27	30,264

1997

Overall Record: 2-9 ACC: 0-8 (9th) Head Coach: Fred Goldsmith

Captains: Chike Egbuniwe & Jeff Hodrick

S 6	N.C. State	Н	L	14-45	33,214
S 13	Northwestern	Α	L	20-24	36,225
S 20	Army	Н	W	20-17	21,748
S 27	Navy	Н	W	26-17	17,370
0 4	Maryland	Α	L	10-16	23,206
0 11	Florida State (-/4)	Н	L	27-51	21,557
0 18	Virginia	Α	L	10-13	36,600
0 25	Wake Forest	Н	L	24-38	28,276
N 8	Clemson	A ^{ot}	L	20-29	61,500
N 15	Georgia Tech	Н	L	38-41	22,638
N 22	North Carolina (-/8)	Α	L	14-50	53.500

1998

Overall Record: 4-7 ACC: 2-6 (t6th) Head Coach: Fred Goldsmith Captains: Lennie Friedman, Dawud Rasheed & Eric Scanlan

S 5	Western Carolina	Н	W	24-10	22,460
S 12	Northwestern	Α	W	44-10	40,178
S 19	Florida State (-/11)	Α	L	13-62	80,032
S 26	Virginia (-/11)	Н	L	0-24	24,380
0 3	Georgia Tech	Α	L	13-41	35,724
0 10	Wake Forest	Α	W	19-16	22,037
0 17	N.C. State	Α	L	24-27	50,200
0 24	Clemson	Н	W	28-23	30,630
0 31	Vanderbilt	A ^{20T}	L	33-36	27,214
N 14	Maryland	Н	L	25-42	15,272
N 21	North Carolina	Н	L	6-28	25,740

1999

Overall Record: 3-8 ACC: 3-5 (t6th) Head Coach: Carl Franks Captains: Chris Combs, Eric Jones,

Scottie Montgomery & Austin Smithwick

S 11	East Carolina	Α	L	9-27	42,052
S 18	Northwestern	H ^{ot}	L	12-15	18,720
S 25	Vanderbilt	Н	L	14-31	20,483
0 2	Florida State (-/1)	N ²¹	L	23-51	37,310
0 9	Virginia	A ^{20T}	W	24-17	43,600
0 16	Georgia Tech (-/8)	Н	L	31-38	16,648
0 23	N.C. State	H ^{ot}	L	24-31	26,179
0 30	Maryland	Α	W	25-22	30,222
N 6	Clemson	Α	L	7-58	75,000
N 13	Wake Forest	Н	W	48-35	29,457
N 20	North Carolina	Α	L	0-38	35,000

2000

Overall Record: 0-11 ACC: 0-8 (9th) Head Coach: Carl Franks

Captains: Troy Andrew, Troy Austin,

Todd DeLamielleure & Spencer Romine

S 2	East Carolina	Н	L	0-38	30,224
S 9	Northwestern	Α	L	5-38	23,209
S 16	Virginia	Н	L	10-26	18,776
S 23	Vanderbilt	Α	L	7-26	35,391
S 30	Clemson (-/7)	Н	L	22-52	16,872
0 14	Florida State (-/7)	Α	L	14-63	80,280
0 21	Georgia Tech	Α	L	10-45	36,908
0 28	Maryland	Н	L	9-20	20,033
N 4	Wake Forest	Α	L	26-28	19,224
N 11	N.C. State	Α	L	31-35	51,680
N 18	North Carolina	Н	L	21-59	24,673

2001

Overall Record: 0-11 ACC: 0-8 (9th) Head Coach: Carl Franks Captains: Ben Erdeljac, Ronnie Hamilton, Mike Hart & Nate Krill

<u>S 1</u>	Florida State (-/6)	Н	L	13-55	23,312
8 2	Rice	Α	L	13-15	17,745
S 22	Northwestern (-/16)	Н	L	7-44	18,427
S 29	Virginia	Α	L	10-31	54,653
0 6	Georgia Tech (-/17)	Н	L	10-37	10,431
0 13	Wake Forest	Н	L	35-42	10,835
0 20	Maryland (-/12)	Α	L	17-59	43,528
0 27	Vanderbilt	Н	L	28-42	18,332
N 3	N.C. State	Н	L	31-55	35,206
N 17	North Carolina	Α	L	17-52	52,000
D 1	Clemson	Α	L	31-59	72,000

NOTE: The Duke-Clemson game was originally scheduled for September 15, but was shifted to December 1 following the series of attacks on the United States on September 11.

2002

Overall Record: 2-10 ACC: 0-8 (9th) Head Coach: Carl Franks Captains: Ryan Fowler, Jamyon Small & Drew Strojny

A 31	East Carolina	Н	W	23-16	23,276
S 7	Louisville	Н	L	3-40	25,486
S 14	Northwestern	Α	L	21-26	22,910
S 21	Florida State (-/5)	Α	L	17-48	82,397
S 28	Navy	Α	W	43-17	31,647
0 5	Virginia	Н	L	22-27	17,638
0 12	Wake Forest	Α	L	10-36	25,856
0 19	N.C. State (-/13)	Α	L	22-24	51,500
0 26	Maryland	Н	L	12-45	23,451
N 2	Clemson	Н	L	31-34	16,479
N 16	Georgia Tech	Α	L	2-17	41,335
N 23	North Carolina	Н	L	21-23	33.002

2003

Overall Record: 4-8 ACC: 2-6 (8th) Head Coach: Carl Franks Captains: Ryan Fowler, Terrell Smith, Drew Strojny & Alex Wade

A 30	Virginia (-/18)	Α	L	0-27	61,737
S 6	Western Carolina	Н	W	29-3	18,022
S 13	Rice	H ^{ot}	W	27-24	18,742
S 20	Northwestern	Н	L	10-28	21,143
S 27	Florida State (-/6)	Н	L	7-56	24,370
0 11	Maryland	Α	L	20-33	50,084
0 18	Wake Forest	Н	L	13-42	17,314
0 25	N.C. State	Н	L	21-28	27,614
N 1	Tennessee (-/19)	Α	L	6-23	104,772
N 8	Georgia Tech	Н	W	41-17	12,976
N 15	Clemson	Α	L	7-40	70,000
N 22	North Carolina	Α	W	30-22	48,000

NOTE: Ted Roof served as interim head coach for the final five games of the 2003 season.

2004

Overall Record: 2-9 ACC: 1-7 (t10th) Head Coach: Ted Roof Captains: Giuseppe Aguanno, Phillip Alexander, Chris Dapolito & Kenneth Stanford

S 4	Navy	Α	L	12-27	29,027
S 11	Connecticut	Α	L	20-22	40,000
S 18	Virginia Tech	Α	L	17-41	65,115
S 25	Maryland (-/23)	Н	L	21-55	16,298
0 2	The Citadel	Н	W	28-10	16,814
0 16	Georgia Tech	Α	L	7-24	46,856
0 23	Virginia (-/14)	Н	L	16-37	24,157
0 30	Wake Forest	Α	L	22-24	25,762
N 6	Florida State (-/13)	Α	L	7-29	80,598
N 13	Clemson	Н	W	16-13	24,714
N 20	North Carolina	Н	L	17-40	30,54

2005

Overall Record: 1-10 ACC: 0-8 (6th/Coastal) Head Coach: Ted Roof Captains: Phillip Alexander, Brendan Dewan & Ronnie Elliott

S 3	East Carolina	Α	L	21-24	35,107
S 10	Virginia Tech (-/7)	Н	L	0-45	25,014
S 17	VMI	Н	W	40-14	10,126
S 24	Virginia (-/23)	Α	L	7-38	61,021
0 1	Navy	Н	L	21-28	15,246
0 8	Miami (-/9)	Α	L	7-52	40,315
0 15	Georgia Tech	Н	L	10-35	17,451
0 22	Florida State (-/11)	Н	L	24-55	21,731
0 29	Wake Forest	Н	L	6-44	15,347
N 3	Clemson	Α	L	20-49	77,000
N 19	North Carolina	Α	L	21-24	50,000

2006

Overall Record: 0-12 ACC: 0-8 (6th/Coastal) Head Coach: Ted Roof

Captains: Casey Camero, Eli Nichols & John Talley

S 2	Richmond	Н	L	0-13	27,546
S 9	Wake Forest	Α	L	13-14	26,071
S 16	Virginia Tech (-/14)	Α	L	0-36	66,233
S 30	Virginia	Н	L	0-37	19,241
07	Alabama	Α	L	14-30	92,138
0 14	Florida State	Н	L	24-51	17,525
0 21	Miami	Н	L	15-20	16,291
0 28	Vanderbilt	Н	L	28-45	14,198
N 4	Navy	Н	L	13-38	17,782
N 11	Boston College (-/22)	Α	L	7-28	42,326
N 18	Georgia Tech (-/18)	Α	L	21-49	46,768
N 25	North Carolina	Н	L	44-45	24,478

2007

Overall Record: 1-11 ACC: 0-8 (6th/Coastal) Head Coach: Ted Roof

Captains: Patrick Bailey, Chris Davis, Matt Rumsey & Jomar Wright

S 1	Connecticut	Н	L	14-45	17,251
8 2	Virginia	Α	L	13-24	58,554
S 15	Northwestern	Α	W	20-14	23,716
S 22	Navy	Α	L	43-46	31,278
S 29	Miami	Α	L	14-24	30,614
0 6	Wake Forest	Н	L	36-41	20,134
0 13	Virginia Tech (-/12)	Н	L	14-43	23,691
0 27	Florida State	Α	L	6-25	79,159
N 3	Clemson (-/25)	Н	L	10-47	20,457
N 10	Georgia Tech	Н	L	24-41	18,788
N 17	Notre Dame	Α	L	7-28	80,975
N 24	North Carolina	A^{OT}	L	14-20	52,000

2008

Overall Record: 4-8

ACC: 1-7 (6th/Coastal) Head Coach: David Cutcliffe

Captains: Greg Akinbiyi, Re'quan Boyette, Cameron Goldberg, Eron Riley, Vincent Rey, Tielor Robinson, Michael Tauiliili & Glenn Williams

A 30	James Madison	Н	W	31-7	32,571
S 6	Northwestern	Н	L	20-24	23,614
S 13	Navy	Н	W	41-31	25,082
S 27	Virginia	Н	W	31-3	25,527
0 4	Georgia Tech	Α	L	0-27	46,104
0 18	Miami	Н	L	31-49	32,011
0 25	Vanderbilt	Α	W	10-7	38,270
N 1	Wake Forest	A ^{ot}	L	30-33	32,226
N 8	N.C. State	Н	L	17-27	31,964
N 15	Clemson	Α	L	7-31	74,272
N 22	Virginia Tech	Α	L	3-14	66,233
N 29	North Carolina	Н	L	20-28	30,322

2009

Overall Record: 5-7 ACC: 3-5 (5th/Coastal)

Head Coach: David Cutcliffe

Captains: Thaddeus Lewis & Vincent Rey

S 5	Richmond	Н	L	16-24	33,311
S 12	Army	Α	W	35-19	25,698
S 19	Kansas (-/22)	Α	L	16-44	50,101
S 26	N.C. Central	Н	W	49-14	26,390
0 3	Virginia Tech (-/6)	Н	L	26-34	26,211
0 10	N.C. State	Α	W	49-28	56,452
0 24	Maryland	Н	W	17-13	24,650
0 31	Virginia	Α	W	28-17	41,713
N 7	North Carolina	Α	L	6-19	59,750
N 14	Georgia Tech (-/7)	Н	L	10-49	25,899
N 21	Miami (-/20)	Α	L	16-34	38,200
N 28	Wake Forest	Н	L	34-45	21,420

2010

Overall Record: 3-9 ACC: 1-7 (t5th/Coastal) Head Coach: David Cutcliffe

Captains: Abraham Kromah, Bryan Morgan & Chris Rwabukamba

S 4	Elon	Н	W	41-27	33,941
S 11	Wake Forest	Α	L	48-54	31,673
S 18	Alabama (-/1)	Н	L	13-62	39,042
S 25	Army	Н	L	21-35	28,289
0 2	Maryland	Α	L	16-21	39,106
0 16	Miami	Н	L	13-28	25,911
0 23	Virginia Tech (-/23)	Α	L	7-44	66,233
0 30	Navy	Α	W	34-31	34,117
N 6	Virginia	Н	W	55-48	22,741
N 13	Boston College	Н	L	16-21	21,420
N 20	Georgia Tech	Α	L	20-30	42,110
N 27	North Carolina	Н	L	19-24	30,904

2011

Overall Record: 3-9 ACC: 1-7 (6th/Coastal) Head Coach: David Cutcliffe

Captains: Matt Daniels, Charlie Hatcher, Kyle Hill & Sean Renfree

S 3	Richmond	Н	L	21-23	32,741
S 10	Stanford (-/6)	Н	L	14-44	24,785
S 17	Boston College	Α	W	20-19	35,812
S 24	Tulane	Н	W	48-27	20,138
01	FIU	Α	W	31-27	22,682
0 15	Florida State	Н	L	16-41	24,687
0 22	Wake Forest	Н	L	23-24	22,258
0 29	Virginia Tech (-/15)	Н	L	10-14	27,392
N 5	Miami	Α	L	14-49	62,053
N 12	Virginia	Α	L	21-31	45,733
N 19	Georgia Tech	Н	L	31-38	18,747
N 26	North Carolina	Α	L	21-37	58,500

2012

Belk Bowl Overall Record: 6-7 ACC: 3-5 (5th/Coastal) Head Coach: David Cutcliffe

Captains: Walt Canty, Ross Cockrell, Sean Renfree & Conner Vernon

S 1	FIU	Н	W	46-26	31,117
S 8	Stanford (-/25)	Α	L	13-50	44,016
S 15	N.C. Central	Н	W	54-17	22,829
S 22	Memphis	Н	W	38-14	23,658
S 29	Wake Forest	Α	W	34-27	28,743
0 6	Virginia	Н	W	42-17	26,856
0 13	Virginia Tech	Α	L	20-41	65,632
0 20	North Carolina	Н	W	33-30	33,941
0 27	Florida State (-/11)	Α	L	7-48	71,467
N 3	Clemson (-/10)	Н	L	20-56	31,894
N 17	Georgia Tech	Α	L	24-42	41,904
N 24	Miami	Н	L	45-52	26,895
D 27	Cincinnati	N ⁸	L	34-48	48,128

2013 ACC Coastal Division Champions • Chick-fil-A Bowl Overall Record: 10-4 ACC: 6-2 (1st/Coastal) Final National Ranking: 22nd (USA Today/Coaches); 23rd (AP); 24th (BCS) Head Coach: David Cutcliffe

Captains: Anthony Boone, Ross Cockrell, Justin Foxx, Dave Harding & Juwan Thompson

A 31	N.C. Central	Н	W	45-0	22,521
S 7	Memphis	Α	W	28-14	44,237
S 14	Georgia Tech	Н	L	14-38	21,267
S 21	Pittsburgh	Н	L	55-58	22,714
S 28	Troy	Н	W	38-31	30,126
0 12	Navy	Н	W	35-7	23,749
0 19	Virginia	Α	W	35-22	39,071
0 26	Virginia Tech (-/16)	Α	W	13-10	63,326
N 9	N.C. State	Н	W	38-20	32,010
N 16	Miami (-/24)	Н	W	48-30	30,044
N 23	Wake Forest (25/-)	Α	W	28-21	28,463
N 30	North Carolina (24/-)	Α	W	27-25	62,000
D 7	Florida State (20/1)	N ⁸	L	7-45	67,694
D 31	Texas A&M (22/20)	N ⁴	L	48-52	67,946

2014 Hyundai Sun Bowl

Overall Record: 9-4 ACC: 5-3 (2nd/Coastal)

Head Coach: David Cutcliffe

Captains: Anthony Boone, Kelby Brown, Jeremy Cash, Jamison Crowder & Laken Tomlinson

A 30	Elon	Н	W	52-13	31,213
S 6	Troy	Α	W	34-17	21,331
S 13	Kansas	Н	W	41-3	25,203
S 20	Tulane	Н	W	47-13	20,197
S 27	Miami	Α	L	10-22	44,559
0 11	Georgia Tech (-/22)	Α	W	31-25	44,281
0 18	Virginia	Н	W	20-13	28,131
N 1	Pittsburgh (24/-)	A ^{20T}	W	51-48	39,293
N 8	Syracuse (22/-)	Α	W	27-10	39,331
N 15	Virginia Tech (19/-)	Н	L	16-17	30,107
N 20	North Carolina	Н	L	20-45	33,941
N 29	Wake Forest	Н	W	41-21	22,247
D 27	Arizona State (-/15)	N ²⁶	L	31-36	47,809

2015 New Era Pinstripe Bowl **Overall Record:** 8-5 ACC: 4-4 (t4th/Coastal) Head Coach: David Cutcliffe Captains: Jeremy Cash & Matt Skura

S 3	Tulane	Α	W	37-7	25,470
S 12	N.C. Central	Н	W	55-0	33,941
S 19	Northwestern (-/23)	Н	L	10-19	24,127
S 26	Georgia Tech (-/20)	Н	W	34-20	20,101
0 3	Boston College	Н	W	9-7	20,009
0 10	Army West Point	Α	W	44-3	39,712
0 24	Virginia Tech (23/-)	A ^{40T}	W	45-43	63,257
0 31	Miami (22/-)	Н	L	27-30	30,143
N 7	North Carolina (-/21)	Α	L	31-66	60,000
N 14	Pittsburgh	Н	L	13-31	30,241
N 21	Virginia	Α	L	34-42	35,178
N 28	Wake Forest	Α	W	27-21	26,435
D 26	Indiana	N ^{15 OT}	W	44-41	37,218

2016

Overall Record: 4-8 ACC: 1-7 (t6th/Coastal) Head Coach: David Cutcliffe

Captains: Jela Duncan, DeVon Edwards, Thomas Sirk & A.J. Wolf

S 3	N.C. Central	Н	W	49-6	35,049
S 10	Wake Forest	Н	L	14-24	21,077
S 17	Northwestern	Α	L	13-24	34,464
S 24	Notre Dame	Α	W	38-35	80,795
0 1	Virginia	Н	L	20-34	25,201
0 8	Army West Point	Н	W	13-6	20,613
0 14	Louisville (-/7)	Α	L	14-24	55,121
0 29	Georgia Tech	Α	L	35-38	43,886
N 5	Virginia Tech (-/23)	Н	L	21-24	38,217
N 10	North Carolina (-/15)	Н	W	28-27	39,212
N 19	Pittsburgh	Α	L	14-56	35,425
N 26	Miami	Α	L	21-40	57.396

2017 Quick Lane Bowl Overall Record: 7-6 ACC: 3-5 (t4th/Coastal)

Head Coach: David Cutcliffe Captains: Austin Davis, Bryon Fields Jr., Daniel Jones & Mike Ramsay

S 2	N.C. Central	Н	W	60-7	30,477
S 9	Northwestern	Н	W	41-17	20,241
S 16	Baylor	Н	W	34-20	26,714
S 23	North Carolina	Α	W	27-17	59,000
S 30	Miami (-/14)	Н	L	6-31	36,314
07	Virginia	Α	L	21-28	38,638
0 14	Florida State	Н	L	10-17	31,073
0 21	Pittsburgh	Н	L	17-24	22,621
0 28	Virginia Tech (-/13)	Α	L	3-24	60,914
N 11	Army West Point	Α	L	16-21	38,851
N 18	Georgia Tech	Н	W	43-20	20,141
N 25	Wake Forest	Α	W	31-23	27,016
D 26	Northern Illinois	N ²⁷	W	36-14	20,211

 2018
 Walk-On's Independence Bowl

 Overall Record: 8-5
 ACC: 3-5 (6th/Coastal)

Head Coach: David Cutcliffe

Captains: Joe Giles-Harris, Ben Humphreys, Daniel Jones & Johnathan Lloyd

A 31	Army West Point	Н	W	34-14	26,017
S 8	Northwestern	Α	W	21-7	40,654
S 15	Baylor	Α	W	40-27	40,442
S 22	N.C. Central	Н	W	55-13	25,132
S 29	Virginia Tech (22/-)	Н	L	14-31	32,177
0 13	Georgia Tech	Α	W	28-14	41,709
0 20	Virginia	Н	L	14-28	20,277
0 27	Pittsburgh	Α	L	45-54	31,510
N 3	Miami	Α	W	20-12	62,754
N 10	North Carolina	Н	W	42-35	35,493
N 17	Clemson (-/2)	Α	L	6-35	81,313
N 24	Wake Forest	Н	L	7-59	20,782
D 27	Temple	N ²⁸	W	56-27	27,492

2022 Military Bowl
Overall Record: 9-4 ACC: 5-3 (t2nd/Coastal)
Head Coach: Mike Elko
Captains: DeWayne Carter, Shaka Heyward & Jacob Monk

S 2	Temple	Н	W	30-0	20,722
S 10	Northwestern	Α	W	31-23	24,622
S 17	North Carolina A&T	Н	W	49-20	32,802
S 24	Kansas	Α	L	27-35	47,233
0 1	Virginia	Н	W	38-17	15,152
0 8	Georgia Tech	A^{OT}	L	20-23	32,041
0 15	North Carolina	Н	L	35-38	40,004
0 22	Miami	Α	W	45-21	57,421
N 4	Boston College	Α	W	38-31	34,092
N 12	Virginia Tech	Н	W	24-7	20,857
N 19	Pittsburgh	Α	L	26-28	45,362
N 26	Wake Forest	Н	W	34-31	17,492
D 28	UCF	N^{29}	W	30-13	17,974

2019

Overall Record: 5-7

ACC: 3-5 (6th/Coastal)

Head Coach: David Cutcliffe

Captains: Zach Baker, Edgar Cerenord, Quentin Harris, Tre Hornbuckle, Koby Quansah & Dylan Singleton

A 31	Alabama (-/2)	N^4	L	3-42	71,916
S 7	North Carolina A&T	Н	W	45-13	38,313
S 14	Middle Tennessee	Α	W	41-18	19,852
S 27	Virginia Tech	Α	W	45-10	59,537
0 5	Pittsburgh	Н	L	30-33	22,610
0 12	Georgia Tech	Н	W	41-23	21,741
0 19	Virginia	Α	L	14-48	52,847
0 26	North Carolina	Α	L	17-20	50,500
N 9	Notre Dame (-/15)	Н	L	7-38	40,004
N 16	Syracuse	Н	L	6-49	16,286
N 23	Wake Forest	Α	L	27-39	24,130
N 30	Miami	Н	W	27-17	15,913

2020

One ACC Division Due to COVID-19 Pandemic

Overall Record: 2-9

ACC: 1-9 (T-14th)

Head Coach: David Cutcliffe

Captains: Michael Carter II, Noah Gray, Deon Jackson, Chris Rumph II & Jack Wohlabaugh

S 12	Notre Dame (-/10)	Α	L	13-27	10,097
S 19	Boston College	Н	L	6-26	0
S 26	Virginia	Α	L	20-38	1,000
0 3	Virginia Tech	Н	L	31-38	0
0 10	Syracuse	Α	W	38-24	0
0 17	NC State	Α	L	20-31	4,032
0 31	Charlotte	Н	W	53-19	0
N 7	North Carolina	Н	L	24-56	0
N 28	Georgia Tech	Α	L	33-56	11,000
D 5	Miami (-/9)	Н	L	0-48	0
D 12	Florida State	Α	L	35-56	14,872

2021

Overall Record: 3-9

ACC: 0-8 (7th/Coastal)

Head Coach: David Cutcliffe

Captains: Jake Bobo, DeWayne Carter, Gunnar Holmberg

& Leonard Johnson

S 3	Charlotte	Α	L	28-31	14,125
S 10	North Carolina A&T	Н	W	45-17	18,091
S 18	Northwestern	Н	W	30-23	12,323
S 25	Kansas	Н	W	52-33	19,128
0 2	North Carolina	Α	L	7-38	45,812
0 9	Georgia Tech	Н	L	27-31	11,849
0 16	Virginia	Α	L	0-48	38,489
0 30	Wake Forest (-/13)	Α	L	7-45	31,613
N 6	Pittsburgh	Н	L	29-54	20,693
N 13	Virginia Tech	Α	L	17-48	56,730
N 18	Louisville	Н	L	22-62	8,493
N 27	Miami	Н	L	10-47	17,391

NEUTRAL SITE KEY

N ¹	Raleigh, N.C.
N ²	Richmond, Va.
N ³	Columbia, S.C.
N ⁴	Atlanta, Ga.
N ⁵	Lynchburg, Va.
N ⁶	Rocky Mount, N.C.
N ⁷	Greensboro, N.C.
N ⁸	Charlotte, N.C.
N ⁹	Norfolk, Va.
N ¹⁰	Goldsboro, N.C.
N ¹¹	Buffalo, N.Y.
N ¹²	Winston-Salem, N.C.
N ¹³	Pasadena, Calif.
N ¹⁴	Baltimore, Md.
N ¹⁵	New York, N.Y.

N ¹⁶	New Orleans, La.
N^{17}	Washington, D.C.
N ¹⁸	Roanoke, Va.
N ¹⁹	Miami, Fla.
N ²⁰	Dallas, Texas
N ²¹	Jacksonville, Fla.
N ²²	Tampa, Fla.
N ²³	Birmingham, Ala.
N ²⁴	Tokyo, Japan
N ²⁵	Orlando, Fla.
N ²⁶	El Paso, Texas
N ²⁷	Detroit, Mich.
N ²⁸	Shreveport, La.
N ²⁹	Annapolis, Md.
	·

2020

Α L 33-56

S LEDGERS

7-6

13-7

28-31

41-17

28-10

20-6

38-12 25-0

7-6

Alabam	TIL	S	<u>LEI</u>
	-		
1945	N	W	29-20
1972	A	_L_	12-3
2006	Α	L	14-30
2010	Н	L	13-62
2019	N	L	3-42
Arizona 2014	Stat		1) 31-36
Arkans			7 /
1960			7-6
Army V 1944	Vest P N	oint (L	7-27
1945	N	L	13-48
1946	N	L	0-19
1953	N	L	13-14
1954	Н	L	14-28
1959	Н	L	6-2
1964	A	W	6-0
1967	Α	W	10-
1968	Α	Ĺ	25-5
1974	H	W	33-14
1975	A	W	21-10
1979	A	Ť	17-1
1984	A	Ė	9-13
1989	H	W	35-29
1990	A	W	17-16
1993	H	w	42-2
1994	H	w	43-
1995	Ä	w	23-2
1996	Ā	-"-	17-3
	H	W	20-1
1997			
2009	A	W	35-19
2010	H	L	21-3
2015	A	W	44-3
2016	<u>H</u>	W	13-6
2017	A	L	16-2
2018	Н	W	34-14
Auburn	•	•	24.
1892 1932	A A	W	34-6 7-18
1933			
	H A	W	13-
1934			13-6
1935 1980	H A	L L	0-1 28-3!
Baylor	(3-0)		
1958	H	W	12-
	Н	W	34-20
2017	Α	W	40-2
2017 2018			.E\
2018 Boston		•	
2018 Boston 1927	Α	W	25-
2018 Boston 1927 1928	A A	W L	25-9 0-19
2018 Boston 1927	A A	W L L	25-9 0-19 12-20
2018 Boston 1927 1928 1929 2006	A A A	W L L	25-9 0-19 12-20 7-28
2018 Boston 1927 1928 1929 2006 2010	A A	W L L L	25-9 0-19 12-20 7-28
2018 Boston 1927 1928 1929 2006	A A A	W L L	25-9 0-19 12-20 7-28 16-2 20-19
2018 Boston 1927 1928 1929 2006 2010 2011 2015	A A A A	W L L L	25-9 0-19 12-20 7-28 16-2 20-19
2018 Boston 1927 1928 1929 2006 2010 2011	A A A H A	W L L L	25-9 0-19 12-20 7-28 16-2 20-19
2018 Boston 1927 1928 1929 2006 2010 2011 2015	A A A H A	W L L L U	25-9 0-19 12-20 7-28 16-2 20-19 9-
2018 Boston 1927 1928 1929 2006 2010 2011 2015 2020	A A A A H A H	W L L L L W W	25-9 0-19 12-20 7-28 16-2 20-19 9-
2018 Boston 1927 1928 1929 2006 2010 2011 2015 2020 2022	A A A A H A H	W L L L L W W	25-19 0-19 12-20 7-28 16-2 20-19 9- 6-20 38-3
2018 Boston 1927 1928 1929 2006 2010 2011 2015 2020 2022 Califori	A A A H A H H A	W L L L W W L W -0-1)	25-9 0-19 12-20 7-28 16-2 20-19 9- 6-20 38-3
2018 Boston 1927 1928 1929 2006 2010 2011 2015 2020 2022 Califor 1962	A A A H A H H A	W L L L W W L W T T	25-9 0-19 12-20 7-20 16-2 20-19 9- 6-20 38-3
2018 Boston 1927 1928 1929 2006 2010 2011 2015 2020 2022 Californ 1962 1963 Charlot 2020	A A A H H H A nia (1- H A	W L L W W L W T T T W W	25-9 0-19 12-20 7-20 16-2 20-19 9- 6-20 38-3 21- 22-20
2018 Boston 1927 1928 1929 2006 2010 2011 2015 2020 2022 Californ 1962 1963 Charlot	A A A H A H H A H A A tte (1-	W L L W W L W T T	25-9 0-19 12-20 7-28 16-2 20-19 9-1 6-26 38-3 21-1 22-22

GER	S		
1959	Α	L	0-6
1960	Н	W	21-6
1961	Н	L	7-17
1962	A	W	16-0
1963	Н	W	35-30
1965	Н	Ĺ	2-3
1966	Α	L	6-9
1967	Н	L	7-13
1968	Α	L	22-39
1969	Н	W	34-27
1970	Α	W	21-10
1971	N	L	0-3
1972	Α	W	7-0
1973	Н	L	8-24
1974	Α	L	13-17
1975	Н	W	25-21
1976	Α	T	18-18
1977	Н	L	11-17
1978	Α	L	8-28
1979	Н	L	10-28
1980	Α	W	34-17
1981	Н	L	10-38
1982	Α	L	14-49
1983	Н	L	31-38
1984	Α	L	21-54
1985	Н	L	9-21
1986	Α	L	3-35
1987	Α	L	10-17
1988	Α	L	17-49
1989	Н	W	21-17
1990	Α	L	7-26
1991	N	L	21-33
1992	Α	L	6-21
1993	Н	L	10-13
1994	Н	W	19-13
1995	Α	L	17-34
1996	Н	L	6-13
1997 от	Α	L	20-29
1998	Н	W	28-23
1999	Α	L	7-58
2000	Н	L	22-52
2001	Α	L	31-59
2002	Н	L	31-34
2003	Α	L	7-40
2004	Н	W	16-13
2005	Α	L	20-49
2007	Н	L	10-47
2008	Α	L	7-31
2012	Н	L	20-56
2018	Α	L	6-35
Colgate	(9-0))	
1936	Н	W	6-0
1937	Α	W	13-0
1938	N	W	7-0
1939	Н	W	37-0
1940	Α	W	13-0

2018	Α	L	6-35
Colgat	e (9-0))	
1936	Н	W	6-0
1937	Α	W	13-0
1938	N	W	7-0
1939	Н	W	37-0
1940	Α	W	13-0
1941	Н	W	27-14
1942	N	W	34-0
1987	Н	W	41-6
1991	Н	W	42-14

1926	Α	Ľ	0-24				
Connecticut (0-2)							
2004	Α	L	20-22				
2007	Н	L	14-45				

2020

1891

1949

1928

1986

Α

George Washington (2-0) 1948 H W

Georgetown (0-1)

Georgia (0-1)

A

Georgia Tech (35-54-1)

Furman (1-2)

35-56

96-0

7-13

0-6

62-0

35-0

0-35

7-31

0-6

20-0

Columbia (0-1)

2007	Н	L	14-45					
Davidson (16-4-1)								
1922		W	12-0					
1923	N	W	18-6					
1924	Н	L	13-20					
1925	Α	L	0-26					
1926	Н	L	0-20					
1927	Α	W	48-7					
1928	Н	W	33-0					
1929	Α	L	12-13					
1930	Н	W	12-0					
1931	Α	T	0-0					
1932	Н	W	13-0					
1933	Α	W	19-7					
1934	Α	W	20-0					
1935	Α	W	26-7					
1936	N	W	13-0					

1937	A	W	34-6	1935	Α	L	0-6
1938	Н	W	27-0	1936	Н	W	19-6
1939	Α	W	26-6	1937	Α	W	20-19
1940	Α	W	46-13	1938	Н	W	6-0
1941	Α	W	56-0	1939	Α	W	7-6
1942	N	W	21-0	1940	Н	W	41-7
				1941	Α	W	14-0
East Ca	arolina	a (5-5	5)	1942	Н	L	7-26
1977	Н	Ĺ	16-17	1943	A	W	14-7
1979	H	W	28-14	1944	Н	W	19-13
1980	H	- Ë	10-35	1945	A	W	14-6
1981	H	W	24-14	1946	H	L	0-14
1992	 H	W	45-14	1947	A	Ĺ	0-7
1994	-ii-	w	13-10	1948	H	ī	7-19
1999	A	-Ë	9-27	1949	A	W	27-14
2000	H	ī	0-38	1950	H	w	30-21
2002	- !'	W	23-16	1951	Ä	"	14-14
2005	A	-ï-	21-24	1952	H	Ė	7-28
2003	_ A		21 24	1953	A	i	10-13
Elon (7	-0-1\			1954	H	W	21-20
1920	-0-1)	W	13-6		<u>п</u> А	w L	0-27
	- 11			1955			
1921	H	T	0-0	1956	H	L_	0-7
1923	N_	W	39-0	1957	A	_ <u>L</u> _	0-13
1924	H	W	54-0	1958	<u>H</u>	L	8-10
1925	A	W	6-0	1959	A	W	10-7
1926	Н	W	32-0	1960	H	W	6-0
2010	Н	W	41-27	1961	Α	L	0-21
2014	Н	W	52-13	1962	Н	L	9-20
_				1963	A	L	6-30
Emory	& Her			1964	Н	L	8-21
1920		W	7-0	1965	A	L	23-35
1921	Α	W	7-0	1966	Н	L	7-48
				1967	Α	L	7-19
Florida	(2-3)			1968	Н	W	46-30
1962	N	W	28-21	1969	Α	L	7-20
1970	N	L	19-21	1970	Н	L	16-24
1971	N	W	12-6	1971	Α	L	0-21
1974	Α	L	13-30	1972	H	W	20-14
1975	Α	L	16-24	1973	Α	L	10-12
				1974	Н	W	9-0
FIU (2	·0)			1975	Α	L	6-21
2011	Α	W	31-27	1976	Н	W	31-7
2012	Н	W	46-26	1977	Α	W	25-24
				1978	Н	W	28-10
Florida	State	(0-2	1)	1979	Α	L	14-24
1992	Α	L	21-48	1980	Н	W	17-12
1993	Н	L	7-45	1981	Α	W	38-24
1994	Α	L	20-59	1982	Α	W	38-21
1995	N	L	26-70	1983	Н	W	32-26
				1004			3-31
	Α	L	7-44	1984	Α	L	3-31
1996	A H	L L	<u>7-44</u> 27-51	1985	A H	<u>L</u>	0-9
1996 1997							
1996 1997 1998	H A	L L	27-51 13-62	1985 1986	Н	L	0-9
1996 1997 1998 1999	H A N	L L	27-51 13-62 23-51	1985 1986 1987	H A H	L L W	0-9 6-34 48-14
1996 1997 1998 1999 2000	H A N A	L L L	27-51 13-62 23-51 14-63	1985 1986 1987 1988	H A H A	L W W	0-9 6-34 48-14 31-21
1996 1997 1998 1999 2000 2001	H A N A	L L L	27-51 13-62 23-51 14-63 13-55	1985 1986 1987 1988 1989	H A H A	L W W	0-9 6-34 48-14 31-21 30-19
1996 1997 1998 1999 2000 2001 2002	H A N A H	L L L L	27-51 13-62 23-51 14-63 13-55 17-48	1985 1986 1987 1988 1989 1990	H A H A H	L W W W	0-9 6-34 48-14 31-21 30-19 31-48
1996 1997 1998 1999 2000 2001 2002 2003	H A N A H A	L L L L	27-51 13-62 23-51 14-63 13-55 17-48 7-56	1985 1986 1987 1988 1989 1990	H A H A H A	L W W W L	0-9 6-34 48-14 31-21 30-19 31-48 6-17
1996 1997 1998 1999 2000 2001 2002 2003 2004	H A N A H A		27-51 13-62 23-51 14-63 13-55 17-48 7-56 7-29	1985 1986 1987 1988 1989 1990 1991 1992	H A H A H A	L W W W L L	0-9 6-34 48-14 31-21 30-19 31-48 6-17 17-20
1996 1997 1998 1999 2000 2001 2002 2003 2004 2005	H A N A H A H A		27-51 13-62 23-51 14-63 13-55 17-48 7-56 7-29 24-55	1985 1986 1987 1988 1989 1990 1991 1992 1993	H A H A H A H	L W W W L L	0-9 6-34 48-14 31-21 30-19 31-48 6-17 17-20 14-47
1996 1997 1998 1999 2000 2001 2002 2003 2004 2005 2006	H A N A H A H A H		27-51 13-62 23-51 14-63 13-55 17-48 7-56 7-29 24-55 24-51	1985 1986 1987 1988 1989 1990 1991 1992 1993 1994	H A H A H A H A	L W W W L L L	0-9 6-34 48-14 31-21 30-19 31-48 6-17 17-20 14-47 27-12
1996 1997 1998 1999 2000 2001 2002 2003 2004 2005 2006 2007	H A N A H A H A H		27-51 13-62 23-51 14-63 13-55 17-48 7-56 7-29 24-55 24-51 6-25	1985 1986 1987 1988 1989 1990 1991 1992 1993 1994 1995	H A H A H A H A H	L W W W L L L L	0-9 6-34 48-14 31-21 30-19 31-48 6-17 17-20 14-47 27-12 21-37
1996 1997 1998 1999 2000 2001 2002 2003 2004 2005 2006 2007 2011	H A N A H A H A H H H H		27-51 13-62 23-51 14-63 13-55 17-48 7-56 7-29 24-55 24-51 6-25 16-41	1985 1986 1987 1988 1989 1990 1991 1992 1993 1994 1995 1996	H A H A H A H A H A	L L W W L L L L	0-9 6-34 48-14 31-21 30-19 31-48 6-17 17-20 14-47 27-12 21-37 22-48
1996 1997 1998 1999 2000 2001 2002 2003 2004 2005 2006 2007 2011	H A N A H A H A H A H A H A A H A		27-51 13-62 23-51 14-63 13-55 17-48 7-56 7-29 24-55 24-51 6-25 16-41 7-48	1985 1986 1987 1988 1989 1990 1991 1992 1993 1994 1995 1996	H A H A H A H A H A	L W W W L L L L L	0-9 6-34 48-14 31-21 30-19 31-48 6-17 17-20 14-47 27-12 21-37 22-48 38-41
1996 1997 1998 1999 2000 2001 2002 2003 2004 2005 2006 2007 2011 2012 2013	H A N A H A H A H A N N N N N N N N N N		27-51 13-62 23-51 14-63 13-55 17-48 7-56 7-29 24-55 24-51 6-25 16-41 7-48 7-45	1985 1986 1987 1988 1989 1990 1991 1992 1993 1994 1995 1996 1997	H A H A H A H A H A H A	L U W W L L L L L L L L L L L L L L L L	0-9 6-34 48-14 31-21 30-19 31-48 6-17 17-20 14-47 27-12 21-37 22-48 38-41 13-41
1996 1997 1998 1999 2000 2001 2002 2003 2004 2005 2006 2007 2011	H A N A H A H A H A H A H A A H A		27-51 13-62 23-51 14-63 13-55 17-48 7-56 7-29 24-55 24-51 6-25 16-41 7-48	1985 1986 1987 1988 1989 1990 1991 1992 1993 1994 1995 1996	H A H A H A H A H A	L W W W L L L L L	0-9 6-34 48-14 31-21 30-19 31-48 6-17 17-20 14-47 27-12 21-37 22-48 38-41

1950	H	W	30-21
1951	Α	T	14-14
1952	H	L	7-28
1953	A	L	10-13
1954 1955	H A	W L	21-20 0-27
1956	H	L	0-7
1957	Α	L	0-13
1958	H	L	8-10
1959 1960	A H	W	10-7 6-0
1961	A	L	0-21
1962	Н	L	9-20
1963	Α	L	6-30
1964	H	<u>L</u>	8-21
1965 1966	A H	L L	23-35 7-48
1967	A	L	7-19
1968	H	W	46-30
1969	Α	L	7-20
1970	H	_ <u>L</u>	16-24
1971 1972	A H	L W	0-21 20-14
1973	A	L	10-12
1974	Н	W	9-0
1975	Α	L	6-21
1976	H	W	31-7
1977 1978	A H	W	25-24 28-10
1979	A	L	14-24
1980	Н	W	17-12
1981	Α	W	38-24
1982	A	W	38-21
1983 1984	H A	W L	32-26 3-31
1985	H	L	0-9
1986	Α	L	6-34
1987	Н	W	48-14
1988	A	W	31-21
1989 1990	H A	W L	30-19 31-48
1991	H	L	6-17
1992	Α	L	17-20
1993	H	L	14-47
1994	A	W	27-12
1995 1996	H A	L L	21-37 22-48
1997	H	ī	38-41
1998	Α	L	13-41
1999	Н	L	31-38
2000 2001	A H	L L	10-45 10-37
2002	A	L	2-17
2003	H	W	41-17
2004	Α	L	7-24
2005	Н	L	10-35
2006 2007	A H	L L	21-49 24-41
2008	A	L	0-27
2009	H	L	10-49
2010	Α	L	20-30
2011	Н	L	31-38
2012 2013	A	_ <u>L</u>	24-42
2013	H A	L W	14-38 31-25
2015	H	W	34-20
2016	Α	L	35-38
2017	Н	W	43-20
2018	A	W	28-14
2019	Н	W	41-23

2021			
	Н	L	27-31
2022 от	Α	L	20-23
Guilford	1 (7-0))	
1920		W	20-7
1921	Н	W	28-0
1922		W	43-0
1923		W	68-0
1924	Н	W	33-6
1925	H	W	33-0
1926	Н.	W	32-0
1720	- 11	"	3L 0
Illinois	(1-1)		
1958	Ή.	W	15-13
	A	L	
1965	Α		14-28
Indiana	12-2	`	
111utatia 1980	A	, L	21-31
1983	A	L	10-15
1984	<u>H</u>	W	31-24
2015 от	N	W	44-41
			••
James		-	-
2008	Н	W	31-7
Kansas	(2-2)	
2009	Α	L	16-44
2014	Н	W	41-3
2021	Н	W	52-33
2022	A	- Ľ	27-35
			55
Kentuc	kv (4	-0)	
1930	ny t⊸ H	W	14-7
1931	A	W	7-0
1932	H	W	13-0
	A	W	14-7
1933	А	YY	14-7
1 (11 /4	1\		
LSU (1-	•		22.1
1929	<u>H</u>	W	32-6
1958	A	L	18-50
		21	
Louisvi		-	
	Н	L	3-40
2002	- "		
2016	Α	Ĺ	14-24
2016			
2016 2021	A H	L L	14-24
2016 2021 Lynchb	A H	L L 2-0)	14-24 22-62
2016 2021 Lynchb 1920	A H	L L	14-24
2016 2021 Lynchb 1920	A H	L L 2-0)	14-24 22-62
2016 2021 Lynchb 1920 1921	A H urg (2	L L 2-0) W W	14-24 22-62 13-7
2016 2021 Lynchb 1920 1921	A H urg (2	L L 2-0) W W	14-24 22-62 13-7
2016 2021 Lynchb 1920 1921 Maryla	A H urg (2	L L 2-0) W W	14-24 22-62 13-7
2016 2021 Lynchb 1920 1921 Maryla 1932	A H urg (2 H	L L 2-0) W W	14-24 22-62 13-7 14-13
2016 2021 Lynchb 1920 1921 Maryla 1932 1933	A H urg (2 H nd (19 H A	2-0) W W	14-24 22-62 13-7 14-13 34-0 38-7
2016 2021 Lynchb 1920 1921 Maryla 1932 1933 1941	A H urg (2 H nd (19 H A N	L L 2-0) W W 9-31) W W	14-24 22-62 13-7 14-13 34-0 38-7 50-0
2016 2021 Lynchb 1920 1921 Maryla 1932 1933 1941	A H urg (2 H ad (19 H A N H	2-0) W W W 9-31) W W W	14-24 22-62 13-7 14-13 34-0 38-7 50-0 42-0
2016 2021 Lynchb 1920 1921 Maryla 1932 1933 1941 1942	A H urg (2 H ad (19 H A N H	2-0) W W W 9-31) W W W W	14-24 22-62 13-7 14-13 34-0 38-7 50-0 42-0 19-7
2016 2021 Lynchb 1920 1921 Marylai 1932 1933 1941 1942 1947	A H urg (2 H a (19 H A N H H H	L L 2-0) W W 9-31) W W W W	14-24 22-62 13-7 14-13 34-0 38-7 50-0 42-0 19-7 13-12
2016 2021 Lynchb 1920 1921 Marylai 1932 1933 1941 1942 1947 1948	A H urg (2 H A N H H H N	L L 2-0) W W 9-31) W W W W W W	14-24 22-62 13-7 14-13 34-0 38-7 50-0 42-0 19-7 13-12 14-26
2016 2021 Lynchb 1920 1921 Marylai 1932 1933 1941 1942 1947 1948 1950	A H urg (2 H nd (19 H A N H H N H H	2-0) W W W 9-31) W W W W W W	14-24 22-62 13-7 14-13 34-0 38-7 50-0 42-0 19-7 13-12 14-26 14-0
2016 2021 Lynchb 1920 1921 Marylai 1932 1933 1941 1942 1947 1948 1950 1957	A H urg (2 H A (19 H A N H H H N H	L L 2-0) W W W W W W W W W W	14-24 22-62 13-7 14-13 34-0 38-7 50-0 42-0 42-0 19-7 13-12 14-26 14-0 20-7
2016 2021 Lynchb 1920 1921 Marylai 1932 1933 1941 1942 1947 1948 1950 1957	A H urg (2 H nd (19 H A N H H N H H	2-0) W W W 9-31) W W W W W W	14-24 22-62 13-7 14-13 34-0 38-7 50-0 42-0 19-7 13-12 14-26 14-0
2016 2021 Lynchb 1920 1921 Marylar 1932 1933 1941 1942 1947 1948 1950 1957	A H urg (2 H A (19 H A N H H H N H	L L 2-0) W W W W W W W W W W	14-24 22-62 13-7 14-13 34-0 38-7 50-0 42-0 42-0 19-7 13-12 14-26 14-0 20-7
2016 2021 Lynchb 1920 1921 Marylai 1932 1933 1941 1942 1947 1948 1950 1957 1960	A H H Od (19 H A N H H N H H N H H N H H N H H N H H N H	L L 2-0) W W 9-31) W W W W W W W W W	14-24 22-62 13-7 14-13 34-0 38-7 50-0 42-0 19-7 13-12 14-20 14-0 20-7 10-7
2016 2021 Lynchb 1920 1921 Maryla 1932 1933 1941 1942 1947 1948 1950 1950 1960 1962	A H H H A N H H H H H H H H H H H H H H	2-0) W W W 9-31) W W W W W W W W W	14-24 22-62 13-7 14-13 34-0 38-7 50-0 42-0 19-7 13-12 14-26 14-0 20-7 10-7 30-12 24-17
2016 2021 Lynchb 1920 1921 Marylai 1932 1933 1941 1942 1947 1948 1950 1957 1960 1962 1963 1964	H H A N H H A A H A A A A A A A A A A A	L L V W W W W W W W W W W W W W W W W W	14-24 22-62 13-7 14-13 34-0 38-7 50-0 42-0 19-7 13-12 14-26 14-0 20-7 10-7 30-12 24-17 19-21
2016 2021 Lynchb 1920 1921 Maryla 1932 1932 1941 1942 1947 1950 1950 1957 1960 1962 1963 1964 1966	H H A N H H A N N H A N N N H N N N H N N N H N N N N	L L W W W W W W W W W W W W W W W W W W	14-24 22-62 13-7 14-13 34-0 38-7 50-0 42-0 19-7 13-12 14-26 14-0 20-7 10-7 30-12 24-17 19-21 30-28
2016 2021 Lynchbi 1920 1921 Marylai 1932 1933 1941 1942 1947 1948 1950 1957 1960 1962 1963 1964 1966 1966	A H H H Od (19 H A N H H N H H N H A N N H A N N A	L L W W W W W W W W W W W W W W W W W W	14-24 22-62 13-7 14-13 34-0 38-7 50-0 42-0 19-7 13-12 14-26 14-0 20-7 10-7 30-12 24-17 19-21 30-28 7-20
2016 2021 Lynchb 1920 1921 Marylai 1932 1933 1941 1942 1947 1950 1957 1960 1962 1963 1964 1966 1968 1969	H H H H H H H N H H A A H H H H H H H H	L L L 22-0) W W W W W W W W W W W W W W W W W W W	14-24 22-62 13-7 14-13 34-0 38-7 50-0 42-0 14-26 14-26 14-20 14-27 19-21 19-21 30-12 24-17 19-21 30-28 7-20 13-12
2016 2021 Lynchb 1920 1921 Marylai 1932 1933 1941 1942 1947 1950 1957 1960 1963 1964 1966 1968 1969 1970	A H H H A N H H A N H H A A H H H H H H H H H H H H H H H H	L L W W W W W W W W W W W W W W W W W W	14-24 22-62 13-7 14-13 34-0 38-7 50-0 42-0 19-7 13-12 14-26 14-0 20-7 10-7 30-12 24-17 19-21 30-28 7-20 13-12 20-14
2016 2021 Lynchb 1920 1921 Marylai 1932 1933 1941 1942 1947 1950 1957 1960 1962 1963 1964 1966 1968 1969 1970	A H H H A N H H A N H H A N H H N H N H N H N H N H N N H N N N N	L L V W W W W W W W W W W W W W W W W W	14-24 22-62 13-7 14-13 34-0 38-7 50-0 42-0 19-7 13-12 20-7 10-7 30-12 24-17 19-21 30-28 7-20 13-14 10-30
2016 2021 Lynchb 1920 1921 Marylai 1932 1932 1933 1941 1942 1950 1957 1960 1962 1963 1964 1968 1968 1969 1970 1972	A H H H A N H H H A N H H H A N H H H N N N N N N N N N	L L L 22-0) W W W W W W W W W W W W W W W W W W W	14-24 22-62 13-7 14-13 34-0 38-7 50-0 42-0 19-7 13-12 14-26 14-26 20-7 10-7 30-12 24-17 19-71 30-28 7-20 13-12 20-14 10-30 13-56
2016 2021 Lynchb 1920 1921 Marylai 1932 1932 1933 1941 1942 1950 1957 1960 1962 1963 1964 1968 1968 1969 1970 1972	A H H H A N H H A N H H A N H H N H N H N H N H N H N N H N N N N	L L V W W W W W W W W W W W W W W W W W	14-24 22-62 13-7 14-13 34-0 38-7 50-0 42-0 19-7 13-12 14-26 14-26 20-7 10-7 30-12 24-17 19-71 30-28 7-20 13-12 20-14 10-30 13-56
2016 2021 Lynchb 1920 1921 Marylai 1932 1933 1941 1942 1950 1957 1962 1963 1964 1966 1969 1970 1970 1972 1973 1974	A H H H A N H H H A N H H H A N H H H N N N N N N N N N	L L L 22-0) W W W W W W W W W W W W W W W W W W W	14-24 22-62 13-7 14-13 34-0 38-7 50-0 42-0 19-7 13-12 20-7 10-7 30-12 24-17 19-21 30-28 7-20 13-14 10-30
2016 2021 Lynchb 1920 1921 Marylai 1932 1933 1941 1942 1947 1950 1957 1960 1962 1963 1964 1966 1969 1970 1972 1973 1974	H H H H H H H H H H H H H H H H H H H	L L L W W W W W W W W W W W W W W W W W	14-24 22-62 13-7 14-13 34-0 38-7 50-0 42-0 14-26 14-26 14-26 14-26 20-7 10-7 30-12 24-17 19-21 30-28 7-20 13-12 20-14 10-30 13-30 13-30 13-31
2016 2021 Lynchb 1920 1921 Marylai 1932 1933 1941 1942 1947 1950 1957 1960 1963 1964 1966 1968 1969 1970 1972 1973 1974 1976	A H H H A N H H A N H H A N H H A N H H A A N H H H H A A N H H H H H H H H H H H H H H H H H H	L L L W W W W W W W W W W W W W W W W W	14-24 22-62 13-7 14-13 34-0 38-7 50-0 42-0 19-7 13-12 14-26 14-0 20-7 10-7 30-12 24-17 19-21 30-28 7-20 13-12 20-14 10-30 13-56 3-30 13-31 0-27
2016 2021 Lynchb 1920 1921 Marylai 1932 1933 1941 1942 1947 1950 1957 1960 1962 1963 1964 1966 1968 1969 1970 1970 1971 1970 1971 1971 1971	A H H A H H A H H A H H	L L L 22-0) W W W W W W W W W W W W W U L W W L L U W L L L L	14-24 22-62 13-7 14-13 34-0 38-7 50-0 42-0 19-7 13-12 20-7 10-7 30-12 24-17 19-21 30-28 7-20 13-56 3-30 13-56 3-30 13-31 0-27 0-27
2016 2021 Lynchbi 1920 1921 Marylai 1932 1933 1941 1942 1950 1957 1962 1963 1964 1969 1970 1970 1972 1973 1974 1976 1977 1976	A H H H A N H H N H H N H H N H H N H H H H H H H	L L L W W W W W W W W W W W W W U L W W W L L W L L L L	14-24 22-62 13-7 14-13 34-0 38-7 50-0 42-0 19-7 13-12 14-26 14-0 24-17 19-21 30-12 24-17 19-21 30-12 20-14 10-30 13-30 13-31 0-27 0-27 14-17
2016 2021 Lynchb 1920 1921 Marylai 1932 1933 1941 1942 1948 1950 1957 1963 1964 1966 1968 1969 1970 1972 1973 1974 1976 1977 1978	A H H H A N H H A N H H N H H A N H H H A A H H H H A A H H H A A H H H A A H H A A H H A A H A A H H A A H	L L L W W W W W W W W W W W W W L W W W L L U L L L L	14-24 22-62 13-7 14-13 34-0 38-7 50-0 42-0 19-7 13-12 14-26 14-0 20-7 10-7 30-12 24-17 19-21 30-28 7-20 13-12 20-14 10-30 13-31 0-27 0-27 14-17 12-24 14-17 13-24 13-34
2002 2016 2021 Lynchb 1920 1921 Marylai 1932 1933 1941 1942 1947 1948 1950 1957 1960 1963 1964 1969 1970 1970 1971 1973 1974 1976 1977 1978	A H H H A A H H H A A A A A A	L L L W W W W W W W W W W W W U L W W L L L L	14-24 22-62 13-7 14-13 34-0 38-7 50-0 42-0 13-12 14-26 14-0 20-7 10-7 30-12 24-17 19-21 30-28 7-20 13-12 20-14 10-30 13-30 13-31 0-27 0-27 14-17 21-24 22-49
2016 2021 Lynchb 1920 1921 Marylai 1932 1933 1941 1942 1947 1948 1950 1957 1960 1963 1964 1966 1968 1969 1970 1972 1973 1974 1976 1977 1978 1979 1979 1979 1980 1981 1981	A H H H A A A A A A	L L L 22-0) W W W W W W W W W W W L W W W L L L L	14-24 22-62 13-7 14-13 34-0 38-7 50-0 42-0 19-7 13-12 14-26 14-0 20-7 19-21 30-28 7-20 13-12 24-17 19-21 30-28 7-20 13-12 20-14 10-30 13-56 3-30 13-56 0-27 0-27 14-17 21-24 21-24 21-24 21-24 21-24 31-38
2016 2021 Lynchbi 1920 1921 Marylai 1932 1933 1941 1942 1947 1948 1950 1962 1963 1964 1968 1969 1970 1970 1971 1973 1974 1976 1977 1978 1979 1980 1981 1982 1983	A H H A A A H H H A A A H H H A A A A H H	L L L W W W W W W W W W W W U L W W W L L L L	14-24 22-62 13-7 14-13 34-0 38-7 50-0 42-0 19-7 13-12 14-26 14-0 20-7 10-7 30-12 24-17 19-21 30-28 7-20 13-12 20-14 10-30 13-56 3-30 13-31 0-27 0-27 14-17 21-24 22-49 3-38 7-43
2016 2021 Lynchb 1920 1921 Marylai 1932 1933 1941 1942 1950 1957 1962 1963 1964 1966 1969 1970 1970 1971 1978 1979 1979 1979 1979 1979 1980 1981 1982 1983 1984 1988	A H H H A A A A A A A A A A A A A A A A	L L L 22-0) W W W W W W W W W W W L W W W L L L L	14-24 22-62 13-7 14-13 34-0 38-7 50-0 42-0 19-7 13-12 14-26 14-0 20-7 19-21 30-28 7-20 13-12 24-17 19-21 30-28 7-20 13-12 20-14 10-30 13-56 3-30 13-56 0-27 0-27 14-17 21-24 21-24 21-24 21-24 21-24 31-38
2016 2021 Lynchb 1920 1921 Marylai 1932 1933 1941 1942 1950 1957 1962 1963 1964 1966 1969 1970 1970 1971 1978 1979 1979 1979 1979 1979 1980 1981 1982 1983 1984 1988	A H H A A A H H H A A A H H H A A A A H H	L L L W W W W W W W W W W W U L W W W L L L L	14-24 22-62 13-7 14-13 34-0 38-7 50-0 42-0 19-7 13-12 14-26 14-0 20-7 10-7 30-12 24-17 19-21 30-28 7-20 13-12 20-14 10-30 13-56 3-30 13-31 0-27 0-27 14-17 21-24 22-49 3-38 7-43
2016 2021 Lynchb 1920 1921 Marylai 1932 1933 1941 1942 1948 1950 1957 1960 1962 1963 1964 1966 1968 1969 1970 1972 1973 1974 1976 1977 1978 1977 1978 1979 1979	A H H H A A A A A A A A A A A A A A A A	L L L W W W W W W W W W W W U L W W W L L L L	14-24 22-62 13-7 14-13 34-0 38-7 50-0 42-0 19-7 13-12 24-17 19-21 30-12 24-17 19-21 30-12 20-14 10-30 13-31 0-27 0-27 14-17 21-24 22-49 3-38 7-20 10-40

1990				
1992 H L 25-27 1993 A L 18-26 1994 H W 49-16 1995 A L 28-41 1996 H L 19-22 1997 A L 10-16 1998 H L 25-42 1999 A W 25-22 2000 H L 9-20 2001 A L 17-59 2002 H L 12-45 2003 A L 20-33 2004 H L 21-55 2009 H W 17-13 2010 A L 16-21 Memphis (2-0) 2012 H W 38-14 2013 A W 28-14 Mercer (2-0) 1928 H W 38-18	1990	Н	L	20-23
1993	1991	A	W	17-13
1994 H W 49-16 1995 A L 28-41 1996 H L 19-22 1997 A L 10-16 1998 H L 25-42 1999 A W 25-22 2000 H L 9-20 2001 A L 17-59 2002 H L 12-45 2003 A L 20-33 2004 H L 21-55 2009 H W 17-13 2010 A L 16-21 Memphis (2-0) 2012 H W 38-14 2013 A W 28-14 Mercer (2-0) 1928 H W 38-18	1992	Н	L	25-27
1995	1993	Α	L	18-26
1996	1994	Н	W	49-16
1997 A L 10-16 1998 H L 25-42 1999 A W 25-22 2000 H L 9-20 2001 A L 17-59 2002 H L 12-45 2003 A L 20-33 2004 H L 21-55 2009 H W 17-13 2010 A L 16-21 Memphis (2-0) 2012 H W 38-14 2013 A W 28-14 Mercer (2-0) 1928 H W 38-18	1995	Α	L	28-41
1998 H L 25-42 1999 A W 25-22 2000 H L 9-20 2001 A L 17-59 2002 H L 12-45 2003 A L 20-33 2004 H L 21-55 2009 H W 17-13 2010 A L 16-21 Memphis (2-0) 2012 H W 38-14 2013 A W 28-14 Mercer (2-0) 1928 H W 38-18	1996	Н	L	19-22
1999	1997	Α	L	10-16
2000 H L 9-20 2001 A L 17-59 2002 H L 12-45 2003 A L 20-33 2004 H L 21-55 2009 H W 17-13 2010 A L 16-21 Memphis (2-0) 2012 H W 38-14 2013 A W 28-14 Mercer (2-0) 1928 H W 38-18	1998	Н	L	25-42
2001 A L 17-59 2002 H L 12-45 2003 A L 20-33 2004 H L 21-55 2009 H W 17-13 2010 A L 16-21 Memphis (2-0) 2012 H W 38-14 2013 A W 28-14 Mercer (2-0) 1928 H W 38-18	1999	Α	W	25-22
2002 H L 12-45 2003 A L 20-33 2004 H L 21-55 2009 H W 17-13 2010 A L 16-21 Memphis (2-0) 2012 H W 38-14 2013 A W 28-14 Mercer (2-0) 1928 H W 38-18	2000	Н	L	9-20
2003 A L 20-33 2004 H L 21-55 2009 H W 17-13 2010 A L 16-21 Memphis (2-0) 2012 H W 38-14 2013 A W 28-14 Mercer (2-0) 1928 H W 38-18	2001	Α	L	17-59
2004 H L 21-55 2009 H W 17-13 2010 A L 16-21 Memphis (2-0) 2012 H W 38-14 2013 A W 28-14 Mercer (2-0) 1928 H W 38-18	2002	Н	L	12-45
2009 H W 17-13 2010 A L 16-21 Memphis (2-0) 2012 H W 38-14 2013 A W 28-14 Mercer (2-0) 1928 H W 38-18	2003	Α	L	20-33
2010 A L 16-21 Memphis (2-0) 2012 H W 38-14 2013 A W 28-14 Mercer (2-0) 1928 H W 38-18	2004	Н	L	21-55
Memphis (2-0) 2012 H W 38-14 2013 A W 28-14 Mercer (2-0) 1928 H W 38-18	2009	Н	W	17-13
2012 H W 38-14 2013 A W 28-14 Mercer (2-0) 1928 H W 38-18	2010	Α	L	16-21
2013 A W 28-14 Mercer (2-0) 1928 H W 38-18	Memph	is (2-	0)	
Mercer (2-0) 1928 H W 38-18	2012	Н	W	38-14
1928 H W 38-18	2013	Α	W	28-14
	Mercer	(2-0))	
1929 A W 19-6	1928	Н	W	38-18
	1929	Α	W	19-6

Miami	(5-15))	
1976	Α	W	20-7
1983	Н	L	17-56
2005	Α	L	7-52
2006	Н	L	15-20
2007	Α	L	14-24
2008	Н	L	31-49
2009	Α	L	16-34
2010	Н	L	13-28
2011	Α	L	14-49
2012	Н	L	45-52
2013	Н	W	48-30
2014	Α	L	10-22
2015	Н	L	27-30
2016	Α	L	21-40
2017	Н	L	6-31
2018	Α	W	20-12
2019	Н	W	27-17
2020	Н	L	0-48
2021	Н	L	10-47
2022	Α	W	45-21

Michigan (0-6)					
1960	Α	L	6-31		
1961	Α	L	14-28		
1967	Α	L	7-10		
1968	Н	L	10-31		
1977	Α	L	9-21		
1978	Α	L	0-52		

miduic	υ,		
2019	Α	W	41-18
Missou	ri (0-	1)	

MISSOL	Iri (U-	I)	
1947	Н	L	7-28
Navy (15-20	-5)	
1927	Α	L	6-32
1928	Α	L	0-6
1929	Α	L	13-45
1930	Α	W	18-0
1943	N	L	13-14
1944	N	L	7-27
1945	Н	L	0-21
1946	N	W	21-6
1947	N	T	14-14
1948	Н	W	28-7
1949	Α	L	14-28
1952	Н	L	6-16
1953	N	T	0-0
1954	N	L T	7-40
1955	N	T	7-7
1956	Н	Ť	7-7
1957	N	T	6-6
1960	Н	W	19-10
1961	N	W	30-9
1963	Н	L	25-38
1964	Α	L	14-27
1966	Α	W	9-7

24-34

1988

2004

1934

1935

1936

The Citadel (2-0)

Clemson (16-37-1)

DUKE FOOT	DALL					2023 MEDIA GUIDE
1967 N	W 35-16	1972 A L 0-14	1945 H W 26-13	2018 A W 21-7	Richmond (9-4)	1939 H W 33-0
971 A	L 14-15	1973 H W 27-10	1946 A L 6-13	2021 H W 30-23	1924 A W 14-0	2014 A W 27-10
972 N	W 17-16	1974 A L 13-14	1947 H W 7-0	2022 A W 31-23	1925 H W 10-0	2019 H L 6-49
977 H	W 28-16	1975 H T 17-17	1948 A T 0-0		1926 A L 7-9	2020 A W 38-2
978 A	L 8-31	1976 A L 38-39	1949 H W 14-13	Notre Dame (2-5)	1927 H W 72-0	
982 H	L 21-27	1977 H L 3-16	1950 A W 7-0	1958 A L 7-9	1943 H W 61-0	Temple (2-0)
994 A	W 47-14	1978 A L 15-16	1951 H W 27-21	1961 H W 37-13	1944 H W 61-7	2018 N W 56-2
995 H	L 9-30	1979 H L 16-37	1952 A W 57-0	1966 A L 0-64	1946 H W 41-0	2022 H W 30-
996 A	L 27-64	1980 A L 21-44	1953 H W 31-0	2007 A L 7-28	1949 H W 67-0	
997 H	W 26-17	1981 H L 10-31	1954 A W 21-7	2016 A W 38-35	1950 A W 41-0	Tennessee (13-14-2)
002 A	W 43-17	1982 H W 23-17	1955 A W 33-7	2019 H L 7-38	1979 A W 34-7	1893 H W 70-
004 A	L 12-27	1983 A L 27-34	1956 H W 42-0	2020 A L 13-27	2006 H L 0-13	1931 A L 2-2
2005 H	L 21-28	1984 H L 15-17	1957 A T 14-14	10 L1	2009 H L 16-24	1932 A L 13-
2006 H	L 13-38	1985 A W 23-21	1958 H W 20-13	Oglethorpe (1-0)	2011 H L 21-23	1933 H W 10
2007 A	L 43-46	1986 H L 35-42	1959 A W 17-15	1922 W 7-6	2011 II L 21723	1934 A L 6-
2008 H	W 41-31	1987 A W 25-10	1960 H W 17-13	1722 11 1 0	Rutgers (2-2)	1935 H W 19
2010 A	W 34-31	1988 H W 35-29	1961 A W 17-6	Ohio State (1-3)		1936 A L 13-
2013 H	W 35-7	1989 A W 41-0	1962 H W 21-14	1955 A W 20-14	1987 A L 0-7 1991 H W 42-22	1937 H T 0
013 11	W 33-1	1990 H L 22-24	1963 A L 7-21	1959 A L 13-14		1940 A L 0-
lebraska (1-0	۸.	1990 H L 22-24 1991 A L 14-47	1964 H W 35-3	1970 A L 10-34	1993 A L 38-39 1995 H W 24-14	1940 A L 0
					1995 H W 24-14	
954 N	W 34-7			1981 A L 13-34	C	
law Vark IIniwa	weiter (0-0-1)	1993 A L 24-38	1966 H L 7-33	Ohio University (2-0)	South Carolina (24-17-3)	1947 A W 19
New York Unive	,	1994 H L 40-41	1967 A L 7-28	Ohio University (2-0)	1930 H L 0-22	1948 H T 7
1921 A	T 7-7	1995 A L 24-28	1968 H L 15-17	1985 H W 34-13	1931 A L 0-7	1949 A W 21
Nowborn 11 1		1996 H L 10-27	1969 A T 25-25	1986 H W 22-7	1935 H W 47-0	1950 H L 7-7
Newberry (1-0		1997 A L 14-50	1970 A W 22-6	Oblahama (O.1)	1936 A W 21-0	1951 A L 0-7
923 H	W 20-14	1998 H L 6-28	1971 H W 41-13	Oklahoma (O-1)	1944 A W 34-7	1952 H W 7
danth o- "		1999 A L 0-38	1972 A L 0-17	<u>1957 N L 21-48</u>	1945 H W 60-0	1953 A W 21
lorth Carolina		2000 H L 21-59	1973 H L 3-21		1946 A W 39-0	1954 H W 7
888 N	W 16-0	2001 A L 17-52	1974 A L 21-35	Oregon State (0-1)	1947 H T 0-0	1955 A W 21
889 ^{SPRING} N	W 25-17	2002 H L 21-23	1975 H T 21-21	1941 H L 16-20	1950 A W 14-0	1956 H L 20-
889 ^{FALL} H	W 1-0	2003 A W 30-22	1976 A W 28-14		1951 A W 34-6	1973 A L 17-
891 A	W 6-4	2004 H L 17-40	1977 H L 32-37	Pennsylvania (1-1)	1952 A W 33-7	1976 A W 21-
892 A	L 0-24	2005 A L 21-24	1978 A L 10-24	1944 A L 7-18	1953 A W 20-7	1978 A L 0-3
893 H	W 6-4	2006 H L 44-45	1979 H L 7-28	<u>1954 A W 52-0</u>	1954 H W 26-7	1982 A W 25-
894 A	L 0-28	2007 ot A L 14-20	1980 A L 21-38		1955 A W 41-7	1988 A W 31-2
922 A	L 0-20	2008 H L 20-28	<u>1981 H W 17-7</u>	Pittsburgh (9-17)	<u>1956 A L 0-7</u>	1989 A L 6-7
923 A	L 6-14	2009 A L 6-19	1982 A L 16-21	1929 H L 7-52	1957 A W 26-14	1993 A L 19-5
924 A	L 0-6	2010 H L 19-24	1983 H W 27-26	<u>1937 H L 0-10</u>	1958 A L 0-8	2003 A L 6-7
925 H	L 0-41	2011 A L 21-37	1984 A W 16-13	1938 H W 7-0	1959 A L 7-12	
1926 A	L 0-6	2012 H W 33-30	1985 H W 31-19	1939 A L 13-14	1960 A W 31-0	Texas A&M (0-1)
1927 H	L 0-18	2013 A W 27-25	1986 A L 15-29	1940 H W 12-7	1961 A W 7-6	2013 N L 48-5
1928 A	L 7-14	2014 H L 20-45	1987 H L 45-47	1941 A W 27-14	1962 H W 21-8	
1929 H	L 7-48	2015 A L 31-66	1988 A T 43-43	1942 A W 28-0	1963 H W 22-14	Texas Tech (0-1)
1930 A	T 0-0	2016 H W 28-27	1989 H W 35-26	1950 H W 28-14	1964 A T 9-9	1989 N L 21-4
1931 H	T 0-0	2017 A W 27-17	1990 A L 0-16	1951 A W 19-14	1965 A W 20-15	
1932 A	W 7-0	2018 H W 42-35	1991 H L 31-32	1955 H L 7-26	1967 H L 17-21	Troy (2-0)
1933 H	W 21-0	2019 A L 17-20	1992 A L 27-45	1956 N L 14-27	1968 A W 14-7	2013 H W 38-
1934 A	L 0-7	2020 H L 24-56	1993 H W 21-20	1959 A L 0-12	1969 A L 20-27	2014 A W 34-
1935 H	W 25-0	2021 A L 7-38	1994 A L 23-24	1965 H W 21-13	1970 A W 42-38	
1936 A	W 27-7	2022 H L 35-38	1995 H L 38-41	1966 A W 14-7	1971 H W 28-12	Tulane (3-2)
1937 H	L 6-14		1996 A L 22-44	1969 H L 12-14	1974 A W 20-14	1964 A L 0-
1938 A	W 14-0	N.C. A&T (3-0)	1997 H L 14-45	1975 A L 0-14	1975 H L 16-24	1973 H L 17-1
1939 H	W 13-3	2019 H W 45-13	1998 A L 24-27	1976 H L 31-44	1976 A L 6-24	2011 H W 48-
1940 A	L 3-6	2021 H W 45-17	1999 or H L 24-31	2013 H L 55-58	1977 A W 25-21	2014 H W 47-
1941 H	W 20-0	2022 H W 49-20	2000 A L 31-35	2014 20T A W 51-48	1978 H W 16-12	2015 A W 37
1942 A	T 13-13	II II 47 EU	2001 H L 31-55	2015 H L 13-31	1979 A L 0-35	
1943 H	W 14-7	N.C. Central (7-0)	2002 A L 22-24	2016 A L 14-56	1980 A L 7-20	UCF (1-0)
1943 A	W 27-6	2009 H W 49-14	2003 H L 21-28	2017 H L 17-24	1981 A L 3-17	2022 N W 30-
1944 A	W 33-0	2012 H W 54-17	2008 H L 17-27	2018 A L 45-54	1982 A W 30-17	
1945 H	W 14-7	2012 H W 45-0	2009 A W 49-28	2019 H L 30-33	1983 H L 24-31	UCLA (0-1)
1945 п 1946 A	L 7-22	2015 H W 55-0	2013 H W 38-20	2021 H L 29-54		
1946 A 1947 H	L 1-22 L 0-21	2016 H W 49-6	2020 A L 20-31	2021 H L 29-34 2022 A L 26-28	1984 A L 0-21	1960 A L 6-7
			FOFO W F 50-31	LULL M L 20-20	1985 A L 7-28	Vanderbilt (4-7)
1948 A			Northern Illinois (1-0)	Presbyterian (0-0-1)	1989 A L 21-27	
1949 H		2018 H W 55-13			1990 A L 10-21	1700 /1 2 10 1
950 A	W 7-0	N.C. Cénés (41-27 F)	2017 N W 36-17	<u>1922 T 6-6</u>	<u>1991 A T 24-24</u>	1987 H W 35-
951 H	W 19-7	N.C. State (41-37-5)	Northwootorn /12-101	Durduo (2-1-1)	Could Delete 45 C	1988 A W 17-
1952 A	W 34-0	1924 A L 0-14	Northwestern (12-10)	Purdue (2-1-1)	South Dakota (1-0)	1991 H W 17-
1953 H	W 35-20	1925 H L 0-13	1985 H W 40-17	1953 H W 20-14	1928 H W 25-7	1992 A L 37-4
1954 A	W 47-12	1926 A L 19-26	1986 A W 17-6	1954 A T 13-13	0	1998 20T A L 33-3
955 H	W 6-0	1927 H L 18-20	1987 H W 31-16	1973 A L 7-27	Southern California (0-3)	1999 H L 14-
1956 A	W 21-6	1928 A W 14-12	1988 A W 31-21	<u>1974 H W 16-14</u>	1938 N L 3-7	2000 A L 7-7
957 H	L 13-21	1929 H W 19-12	1989 H W 41-31		1962 A L 7-14	2001 H L 28-4
958 A	W 7-6	1930 A W 18-0	1990 A W 27-24	Randolph Macon (3-0)	1975 A L 7-35	2006 H L 28-
959 H	L 0-50	1931 H L 0-14	1996 H L 13-38	<u>1921 H W 6-0</u>		2008 A W 10
1960 A	L 6-7	1932 A L 0-6	1997 A L 20-24	1922 W 25-12	SMU (2-0)	
961 H	W 6-3	1933 H W 7-0	1998 A W 44-10	1923 W 54-0	1952 A W 14-7	Villanova (2-1)
962 A	W 16-14	1934 H W 32-0	1999 ot H L 12-15		1956 H W 14-6	1929 A L 12-
963 H	L 14-16	1935 A W 7-0	2000 A L 5-38	Rice (5-1)		1930 A W 12
1964 A	L 15-21	1936 H W 13-0	2001 H L 7-44	1957 A W 7-6	Stanford (1-3)	1931 H W 18
965 H	W 34-7	1937 A W 20-7	2002 A L 21-26	1959 H W 24-7	1971 A W 9-3	
966 A	W 41-25	1938 H W 7-0	2003 H L 10-28	1965 A W 41-21	1972 H L 6-10	Virginia (34-40)
	L 9-20	1939 A W 28-0	2007 A W 20-14	1992 H W 17-12	2011 H L 14-44	1890 N L 4-
1967 H	L 14-25	1940 H W 42-6	2008 H L 20-24	2001 A L 13-15		1891 N W 20
1967 H 1968 A		וו שדעו וו אר 42"0		2001 A L 13-15 2003 ot H W 27-24	2012 A L 13-50	
1968 A		19Δ1 Δ W 55-6	2015 H I 10-10			
1968 A 1969 H	W 17-13	1941 A W 55-6	2015 H L 10-19 2016 A I 13-24	2003 01 11 W 21 24	Syracuse (A-1)	1892 N L 4-4
968 A		1941 A W 55-6 1942 H W 47-0 1943 A W 75-0	2015 H L 10-19 2016 A L 13-24 2017 H W 41-17	2003 01 11 W 21-24	Syracuse (4-1) 1938 A W 21-0	1892 N L 4-4 1893 N L 0-3 1923 A L 0-3

2023 MEDIA GUIDE

DUKE	F00	TBA	LL
1020		w	22.0
1930	H	W	32-0
1943 1951	H	W	49-0 7-30
1952	A	W	21-7
1953	N	W	48-6
1956	A	W	40-7
1957	Н	W	40-0
1958	Α	L	12-15
1961	N	W	42-0
1963	Α	W	30-8
1964	Н	W	30-0
1965	A	W	21-7
1966	H	W	27-8
1967	A H	W L	13-6 20-50
1968 1969	A	- L	0-10
1970	H	W	17-7
1971	A	W	28-0
1972	Н	W	37-13
1973	Α	L	3-7
1974	Н	W	27-7
1975	Н	W	26-11
1976	Α	W	21-6
1977	A	W	31-7
1978	<u>H</u>	W	20-13
1979	Α	<u>L</u>	12-30
1980 1981	H	L	17-20 29-24
1982	A H	W	51-17
1983	A	L	30-38
1984	H	ī	10-38
1985	A	Ĺ	14-37
1986	H	W	20-13
1987	Α	L	17-42
1988	Н	W	38-34
1989	Α	L	28-49
1990	<u>H</u>	L	0-59
1991	Α	L_	3-34
1992	<u>H</u>	_ <u>L</u> _	28-55
1993 1994	A H	L W	0-35 28-25
1995	A	L	30-44
1996	Ĥ	ī	3-27
1997	A	L	10-13
1998	Н	Ĺ	0-24
1999 20T	Α	W	24-17
2000	Н	L	10-26
2001	Α	L	10-31
2002	H	L	22-27
2003	Α	L	0-27
2004	H	L	16-37
2005	A	<u> </u>	7-38 0-37
2006 2007	H A	<u>L</u>	13-24
2008	H	W	31-3
2009	Α	W	28-17
2010	H	W	55-48
2011	A	Ĺ	21-31
2012	Н	W	42-17
2013	Α	W	35-22
2014	Н	W	20-13
2015	A	L	34-42
2016	<u>H</u>	L	20-34
2017	A	_ <u>L</u> _	21-28
2018	H	<u>L</u>	14-28
2019 2020	A A	L L	14-48 20-38
2020	A	<u> </u>	0-48
2022	H	W	38-17
LULL		.,	33 11
VMI (7-	1)		

1967	Α	W	13-6	2012	Α	L	20-41
1968	Н	L	20-50	2013	Α	W	13-10
1969	Α	L	0-10	2014	Н	L	16-17
1970	Н	W	17-7	2015 40T	Α	W	45-43
1971	Α	W	28-0	2016	Н	L	21-24
1972	H	W	37-13	2017	A	L	3-24
1973	Α	L	3-7	2018	H	L	14-31
1974	Н	W	27-7	2019	Α	W	45-10
1975	<u>H</u>	W	26-11	2020	<u>H</u>	_ <u>L</u>	31-38
1976	Α	W	21-6	2021	A	L	17-48
1977	A	W	31-7	2022	Н	W	24-7
1978	H	W	20-13				
1979	Α	L	12-30	Wake Fo		-	
1980	H	L	17-20	1889	N	L	0-32
1981	Α	W	29-24	1889	Α	W	8-4
1982	H	W	51-17	1893	N	W	12-6
1983	Α	L	30-38	1921	N	W	17-0
1984	Н	L	10-38	1922	N	W	3-0
1985	A	L	14-37	1923	A	L	6-16
1986	H	W	20-13	1924	Н	L	0-32
1987	A	L	17-42	1925	H	L	3-21
1988	H	W	38-34	1926	N	L	0-21
1989	Α	L	28-49	1927	Α	W	32-6
1990	H	L	0-59	1928	H	W	38-0
1991	Α	L	3-34	1929	Н	W	20-0
1992	H	L	28-55	1930	A	T	13-13
1993	Α	L	0-35	1931	Н	W	28-0
1994	Н	W	28-25	1932	Н	W	9-0
1995	Α	L	30-44	1933	Н	W	22-0
1996	Н	L	3-27	1934	Н	W	28-7
1997	A	L	10-13	1935	N	W	26-7
1998	H	L	0-24	1936	A	W	20-0
1999 20Т	Α	W	24-17	1937	Н	W	67-0
2000	H	L	10-26	1938	N	W	7-0
2001	Α	L	10-31	1939	H	W	6-0
2002	H	L	22-27	1940	A	W	23-0
2003	Α	L	0-27	1941	H	W	43-14
2004	Н	L	16-37	1942	Α	L	7-20
2005	A	L	7-38	1944	H	W	34-0
2006	Н	L	0-37	1945	Α	W	26-19
2007	A	L	13-24	1946	H	W	13-0
2008	Н	W	31-3	1947	Α	W	13-6
2009	Α	W	28-17	1948	Н	L	20-27
2010	H	W	55-48	1949	H	L	7-27
2011	Α	L	21-31	1950	Н	L	7-13
2012	H	W	42-17	1951	H	L	13-19
2013	Α	W	35-22	1952	A	W	14-7
2014	Н	W	20-13	1953	Н	W	19-0
2015	A	L	34-42	1954	A	W	28-21
2016	Н	L	20-34	1955	Н	W	14-0
2017	A	L	21-28	1956	A	W	26-0
2018	Н	L	14-28	1957	Н	W	34-7
2019	Α	L	14-48	1958	Α	W	29-0
2020	A	L	20-38	1959	H	W	27-15
2021	Α	L	0-48	1960	Α	W	34-7
2022	Н	W	38-17	1961	Н	W	23-3
:= :				1962	Α	W	50-0
VMI (7-1	-			1963	Н	W	39-7
1892	Α	L	0-32	1964	A	L	7-20
1931	Н	W	13-0	1965	Н	W	40-7
1932	A	W	44-0	1967	N	W	31-13
1933	N	W	37-6	1968	Н	W	18-3
1934	Α	W	46-0	1969	Α	W	27-20
1939	A	W	20-7	1970	H	L	14-28
1940	Н	W	23-0	1971	Α	L	7-23
2005	Н	W	40-14	1972	H	<u>L</u>	7-9
			••	1973	Α	T	7-7
Virginia		-	-	1974	H	W	23-7
1937	N	W	25-0	1975	Α	W	42-14
1938	N	W	18-0	1976	Н	L	17-38
1948	N	W	7-0	1977	A	W	38-14
1949	H	W	55-7	1978	<u>H</u>	W	3-0
1950	N	W	47-6	1979	Α	L	14-17
1951	N	W	55-6	1980	Н	L	24-27
106							

1981 1982 1983

1984

2004

2005

2006

2007

2009

2010

2011

2012

12-48	1981	Α	W	31-10
14-7	1982	Н	W	46-26
21-22	1983	Α	W	31-2
14-27	1984	Н	L	16-20
0-27	1985	Α	L	7-27
17-41	1986	Н	W	38-36
0-45	1987	Α	L	27-30
0-36	1988	Н	L	16-35
14-43	1989	Α	W	52-35
3-14	1990	Н	W	57-20
26-34	1991	Α	L	14-3
7-44	1992	Н	L	14-28
10-14	1993	Α	W	21-13
20-41	1994	Α	W	51-26
13-10	1995	Н	W	42-26
16-17	1996	Α	L	16-17
45-43	1997	Н	L	24-38
21-24	1998	Α	W	19-16
3-24	1999	Н	W	48-35
14-31	2000	Α	L	26-28
45-10	2001	Н	L	35-42
31-38	2002	Α	L	10-36
17-48	2003	Н	L	13-42
24-7	2004	Α	L	22-24
	2005	Н	L	6-44
·2)	2006	Α	L	13-14
0-32	2007	Н	L	36-4
8-4	2008 от	Α	L	30-33
12-6	2009	Н	L	34-45
17-0	2010	Α	L	48-54
3-0	2011	Н	L	23-24
6-16	2012	Α	W	34-27
0-32	2013	Α	W	28-2
3-21	2014	Н	W	41-2
0-21	2015	Α	W	27-2
32-6	2016	Н	L	14-24
38-0	2017	Α	W	31-23
20-0	2018	Н	L	7-59
10.10	2010			27.20

ngton (1-1)	
Α	L	6-14
Н	W	23-21
ngton 8	k Lee	(7-1)
Α	L	7-12
Н	W	14-0
Α	W	6-0
Н	W	13-0
N	W	26-0
N	W	51-0
N	W	43-0
Н	W	34-0
	A H A H N N N	H W ngton & Lee A L H W A W H W N W N W N W

2019

7-59 27-39 7-45

West	Virginia	ı (3-1)	
1966	Н	W	34-15
1970	Α	W	21-13
1971	Н	W	31-15
1985	Α	L	18-20

Western Carolina (3-0)

49-18

1998	Н	W	24-10		
2003	Н	W	29-3		
William & Mary (1-6)					
1921	Н	L	0-12		
1922		L	7-13		
1923	N	L	0-21		
1924	N	L	3-21		
1925	Α	L	0-41		
1951	Α	L	13-14		
1955	Н	W	47-7		

1994	N	L	20-34
Woffor	d (6-0)-1)	
1920	- ,	T	0-0
1921	Α	W	68-0
1922		W	26-0
1924	Н	W	12-0
1925	Α	W	6-0
1926	Н	W	34-0
1930	Н	W	14-0

Wisconsin (0-1)

MILESTONE GAMES

#	Final Score	Date	Location	Attn.
1	Duke 16, North Carolina 0	November 27, 1888	Raleigh, N.C.	600
50	Duke 20, Newberry 14	November 24, 1923	Durham, N.C.	-
100	Navy 45, Duke 13	October 19, 1929	Annapolis, Md.	-
200	Pittsburgh 14, Duke 13	October 14, 1939	Pittsburgh, Pa.	50,000
300	[16] Duke 28, Pittsburgh 14	September 30, 1950	Durham, N.C.	25,000
400	North Carolina 50, Duke 0	November 26, 1959	Durham, N.C.	33,000
500	Virginia Tech 48, Duke 12	November 15, 1969	Norfolk, Va.	23,000
600	North Carolina 16, Duke 15	November 25, 1978	Chapel Hill, N.C.	45,000
700	Duke 31, Northwestern 21	September 3, 1988	Evanston, III.	24,713
800	[13] North Carolina 27, Duke 10	November 23, 1996	Durham, N.C.	30,264
900	Clemson 49, Duke 20	November 3, 2005	Clemson, S.C.	77,000
1,000	[20] Texas A&M 52, [22] Duke 48	December 31, 2013	Atlanta, Ga.	67,946
1,111	Duke 30, UCF 13	December 28, 2022	Annapolis, Md.	17,974

MILESTONE WINS

#	Final Score	Date	Location	Attn.
1	Duke 16, North Carolina 0	November 27, 1888	Raleigh, N.C.	600
50	Duke 38, Mercer 18	November 3, 1928	Durham, N.C.	-
100	Duke 25, North Carolina 0	November 16, 1935	Durham, N.C.	46,880
150	[3] Duke 55, N.C. State 6	November 22, 1941	Raleigh, N.C.	10,000
200	Duke 7, North Carolina 0	November 25, 1950	Chapel Hill, N.C.	40,000
250	Duke 29, Wake Forest 0	November 15, 1958	Winston-Salem, N.O	20,000
300	Duke 10, Army 7	October 7, 1967	West Point, N.Y.	31,000
350	Duke 16, South Carolina 12	September 23, 1978	Durham, N.C.	33,895
400	Duke 35, N.C. State 26	November 11, 1989	Durham, N.C.	41,200
450	Duke 49, N.C. Central 14	September 26, 2009	Durham, N.C.	26,390
475	[24] Duke 27, North Carolina 25	November 30, 2013	Chapel Hill, N.C.	62,000
500	Duke 27, North Carolina 17	September 23, 2017	Chapel Hill, N.C.	59,000
530	Duke 30, UCF 13	December 28, 2022	Annapolis, Md.	17,974

LARGEST CROWDS

Attn.	Score	Date	Location
104,832	[4] Michigan 52, Duke 0	September 30, 1978	Ann Arbor, Mich.
104,772	[19] Tennessee 23, Duke 6	November 1, 2003	Knoxville, Tenn.
104,072	[1] Michigan 21, Duke 9	September 17, 1977	Ann Arbor, Mich.
96,173	[11] Tennessee 52, Duke 19	October 2, 1993	Knoxville, Tenn.
95,223	Duke 25, Tennessee 24	September 4, 1982	Knoxville, Tenn.
93,659	[17] Tennessee 28, Duke 6	September 16, 1989	Knoxville, Tenn.
93,144	Duke 31, Tennessee 26	September 10, 1988	Knoxville, Tenn.
93,000	[7] So. California 7, [3] Duke 3	January 2, 1939	Pasadena, Calif.
92,138	Alabama 30, Duke 14	October 7, 2006	Tuscaloosa, Ala.
86,266	[11] Ohio State 34, Duke 13	September 12, 1981	Columbus, Ohio
86,123	[1] Ohio State 34, Duke 10	October 3, 1970	Columbus, Ohio
83,500	[11] Clemson 49, Duke 17	October 15, 1988	Clemson, S.C.
83,098	Tennessee 34, Duke 0	November 4, 1978	Knoxville, Tenn.
82,834	[12] Ohio State 14, Duke 13	September 26, 1959	Columbus, Ohio
82,687	Duke 21, Tennessee 18	September 11, 1976	Knoxville, Tenn.
	104,832 104,772 104,072 96,173 95,223 93,659 93,144 93,000 92,138 86,266 86,123 83,500 83,098	104,832 [4] Michigan 52, Duke 0 104,772 [19] Tennessee 23, Duke 6 104,072 [1] Michigan 21, Duke 9 96,173 [11] Tennessee 52, Duke 19 95,223 Duke 25, Tennessee 24 93,659 [17] Tennessee 28, Duke 6 93,144 Duke 31, Tennessee 26 93,000 [7] So. California 7, [3] Duke 3 92,138 Alabama 30, Duke 14 86,266 [11] Ohio State 34, Duke 13 86,123 [1] Ohio State 34, Duke 10 83,500 [11] Clemson 49, Duke 17 83,098 Tennessee 34, Duke 0 82,834 [12] Ohio State 14, Duke 13	104,832 [4] Michigan 52, Duke 0 September 30, 1978 104,772 [19] Tennessee 23, Duke 6 November 1, 2003 104,072 [1] Michigan 21, Duke 9 September 17, 1977 96,173 [11] Tennessee 52, Duke 19 October 2, 1993 95,223 Duke 25, Tennessee 24 September 4, 1982 93,659 [17] Tennessee 28, Duke 6 September 16, 1989 93,144 Duke 31, Tennessee 26 September 10, 1988 93,000 [7] So. California 7, [3] Duke 3 January 2, 1939 92,138 Alabama 30, Duke 14 October 7, 2006 86,266 [11] Ohio State 34, Duke 13 September 12, 1981 86,123 [1] Ohio State 34, Duke 10 October 3, 1970 83,500 [11] Clemson 49, Duke 17 October 15, 1988 83,098 Tennessee 34, Duke 0 November 4, 1978 82,834 [12] Ohio State 14, Duke 13 September 26, 1959

LARGEST HOME CROWDS

	Attn.	Score	Date	Location
1.	57,500	North Carolina 21, Duke 20	November 19, 1949	Durham, N.C.
2.	56,500	North Carolina 21, [13] Duke 0	November 22, 1947	Durham, N.C.
3.	56,000	[12] Oregon State 20, [2] Duke 16	January 1, 1942	Durham, N.C.
4.	52,000	[13] Duke 13, [7] North Carolina 3	November 18, 1939	Durham, N.C.
5.	51,500	North Carolina 38, Duke 0	November 20, 1971	Durham, N.C.
6.	50,000	Duke 19, North Carolina 7	November 24, 1951	Durham, N.C.
7.	49,138	[3] Duke 7, [4] Pittsburgh 0	November 26, 1938	Durham, N.C.
8.	47,500	North Carolina 16, Duke 14	November 28, 1963	Durham, N.C.
9.	46,880	Duke 25, North Carolina 0	November 16, 1935	Durham, N.C.
10.	46,000	[13] Duke 19, [4] Navy 10	November 5, 1960	Durham, N.C.
11.	45,000	Duke 19, Tennessee 0	October 4, 1941	Durham, N.C.
	45,000	[3] Duke 20, North Carolina 0	November 15, 1941	Durham, N.C.
	45,000	[4] Georgia Tech 28, [6] Duke 7	November 1, 1952	Durham, N.C.
	45,000	[8] Georgia Tech 21, Duke 8	October 31, 1964	Durham, N.C.
	45,000	Duke 34. North Carolina 7	November 20, 1965	Durham, N.C.

BOWL GAME SUMMARIES (7-8)

[7] Southern California 7, [3] Duke 3

Rose Bowl • January 2, 1939 • Pasadena, Calif.

The Blue Devils' famed "Iron Dukes," with co-captains **Dan Hill** and **Eric Tipton** leading the way, entered the Rose Bowl having completed the regular season unbeaten, untied and unscored upon, but Southern Cal ruined that perfect season in the final minute of Duke's first bowl appearance.

Coach **Wallace Wade** said, "I hated to see the boys lose it when they played such a great game. We did well as long as they used only two teams, but when they put in those third and fourth teams, they were too much for us."

But Duke probably won more national fans that day than it would have had it won. **Bill Stern's** NBC radio broadcast went into homes here and abroad and millions of fans mourned with the Blue Devil faithful.

The game itself rocked back and forth for three quarters, mostly a punting duel between **Granny Lansdell** and **Mickey Anderson** of the Troians and Tipton of the Blue Devils.

Late in the third quarter, Lansdell booted one to George McAfee who returned it 28 yards to the Trojan 42, and two plays later, McAfee took a pass from Tipton and went to the USC 25.

After **Roger Robinson**, Tipton and **Robert O'Mara** had picked up eight yards in three rushes, **Tony Ruffa** booted a field goal and Duke led, 3-0, with just a minute played in the fourth quarter.

With seven minutes remaining in the game, a Duke fumble gave the Trojans the ball on the Blue Devil 10-yard line, but three plays later they were back at the 15-yard line and then missed a 24-yard field goal attempt.

It looked like Duke had it, but with two minutes to go and the Trojans on the Duke 39, coach **Howard Jones** sent in **Doyle Nave**, their number four quarterback. He simply completed three straight passes to **Al Krueger**, their number two left end, with the clincher coming from the 15-yard line.

But the game was not over. On the very last play, Tipton threw a forward pass to McAfee who went 17 yards to the Duke 40-yard line where the final Trojan caught him.

USC's winning touchdown ended Duke's defensive domination after the Blue Devils had held opponents scoreless in the previous nine games.

Anthony J. McKevlin, sports editor of the *Raleigh News & Observer*, reported that "the fans who jammed the huge Rose Bowl got more than they expected. They were treated to a football battle worthy of the setting. Long will they talk about this game, and always the talk of the great play of the Blue Devils will be words of praise."

The Duke starting lineup included **Bolo Perdue** (left end), **Frank Ribar** (left tackle), **Fred Yorke** (left guard), Hill (center), **Allen Johnson** (right guard), **Bob Haas** (right tackle), **Bill Bailey** (right end), **Bob Spangler** (quarterback), **Willard Eaves** (left halfback), Tipton (right halfback) and O'Mara (fullback).

The Blue Devils became one of just three teams since 1920 to go through the regular season unbeaten, untied and unscored upon, joining Colgate in 1932 and Tennessee in 1939.

	1	2	3	4		Final
Duke	0	0	0	3	=	3
Southern Cal	0	0	0	7	=	7

Team	Qtr	Time	Píay
DUKE	4	14:00	Ruffa 24 FG
USC	4	0:40	Krueger 18 pass from Nave (Gasper kick)

	Southern Cal	Duke
First Downs	14	7
Rushing Attempts-Net Yards	39-130	31-79
Passing (C-A-I)	13-30-3	5-13-2
Passing Yards	93	49
Total Offensive Yards	223	128
Fumbles-Lost	1-1	2-2
Penalties-Yards	6-43	4-28
Punts-Average	17-34.7	17-36.4

RUSHING – Duke: Tipton 16-52, W. McAfee 2-18, O'Mara 7-15, Robinson 1-5, Darnell 1-2, G. McAfee 2-(-5), Spangler 2-(-8); Southern Cal: Lansdell 14-91, Anderson 7-27, Jones 4-10, Banta 4-7, Sangster 2-4, Krueger 1-2, Peoples 1-1, Day 4-(-4), Morgan 2-(-8).

PASSING - Duke: Tipton 5-13-2-49; Southern Cal: Lansdell 9-19-2-54, Nave 4-4-0-39, Day 0-5-1-0, Peoples 0-1-0-0, Anderson 0-1-0-0.

RECEIVING - Duke: G. McAfee 3-39, Spangler 2-10; Southern Cal: Krueger 4-39, Sangster 3-14, Hoffman 3-13, Winslow 1-15, Peoples 1-7, Jones 1-5.

[12] Oregon State 20, [2] Duke 16

Rose Bowl • January 1, 1942 • Durham, N.C.

The 1942 Rose Bowl game is like no other in the history of this famous contest. Large crowds had been banned on the West Coast due to the Japanese bombing of Pearl Harbor, and bowl officials accepted an offer from Duke to host the game in Durham, making this the only time the game has ever been played outside of Pasadena.

Often called the most hectic week in Durham's history, the final days leading to the transplanted 1942 Rose Bowl only served as a prelude to what transpired on the field of play. Not even a steady rain that chilled the 56,000 spectators at Duke Stadium could detract from a marvelously contested affair between the Southern Conference champion Blue Devils and the invaders from Oregon State.

Coach **Wallace Wade's** team, during a 9-0 regular season, averaged 34.5 points a game and scored at least 50 three times, making Duke the second-highest scoring club in the country.

The Blue Devils promptly fumbled away the opening kickoff to their guests. That play certainly set the tone for the rest of the afternoon.

The Beavers' first scoring march started on their own 49 and proceeded to inside the Duke 20 before it ran into a snag at the 15. It was third down and eight to go and everyone in the stadium knew it was a passing down except **Don Durdan**. He took the toss from center and dropped back a few feet as if to pass. Duke's onrushing linemen stormed in but were caught by surprise when Durdan took off running around the right and crossed the goal line without being touched.

Steve Lach scored Duke's first touchdown, scampering into the end zone on a reverse from four yards out. Durham's own **Bob Gantt** converted the extra point to tie the score at 7-7.

The third period featured three touchdowns. The first one was the direct result of two big plays, with **Gene Gray** carrying the ball 24 yards from his own 45 to Duke's 31. After a four-yard running play and an offsides penalty, left halfback **Bob Dethman** shot a pass to left end **George Zellick** for the touchdown.

Duke struck back only two minutes later. Lach turned in the key yardage by bolting 39 yards on another reverse to put the ball at the Beaver 25. After a Lach run and a penalty, **Winston Siegfried** plunged in with no difficulty from the one-yard line and **Tommy Prothro** booted an extra point to tie the score again.

Just three plays after taking the Duke kickoff, Dethman rifled a 68-yard touchdown pass to Gray to give Oregon State the lead for good.

Duke added a safety in the fourth quarter when Durdan was swarmed by five Duke players on a bad snap from center. Duke threatened offensively throughout the final period, three times advancing inside the Oregon State 40 and once to the 20 before **George Peters** intercepted a pass. The game ended with Dethman intercepting a Blue Devil pass, with the score 20-16.

	1	2	3	4		Final
Oregon State	7	0	13	0	=	20
Duke	0	7	7	2	=	16

Team	Qtr	Time	Play
OSU	1	2:00	Durdan 15 run (Simas kick)
DUKE	2	9:00	Lach 4 run (Gantt kick)
OSU	3	4:00	Zellick 32 pass from Dethman (Simas kick)
DUKE	3	2:00	Siegfried 1 run (Prothro kick)
OSU	3	0:45	Gray 68 pass from Dethman (Simas kick failed)
DUKE	4	12:10	SAFETY — Durdan tackled in end zone by Karmazin

	Oregon State	Duke
First Downs	17	15
Rushing Attempts-Net Yards	54-174	42-207
Passing (C-A-I)	6-15-2	5-16-4
Passing Yards	149	109
Total Offensive Yards	323	316
Fumbles-Lost	1-1	3-3
Penalties-Yards	2-23	3-25
Punts-Average	8-46.4	8-46.4

RUSHING – Duke: Lach 12-124, Davis 14-47, Long 4-28, Siegfried 9-18, Rute 2-2, Smith 1-(-12); Oregon State: Durdan 20-71, Day 20-64, Gray 1-24, Smith 2-8, Dethman 7-4, Libbee 1-3, Shelton 3-0.

PASSING - Duke: Rute 3-8-1-71, Davis 2-8-3-38; Oregon State: Dethman 6-7-1-149, Durdan 0-7-0-0 Libbee 0-1-1-0

RECEIVING - Duke: Gantt 4-91, Smith 1-18; Oregon State: Peters 3-8, Gray 1-68, Durdan 1-41, Zellick 1-32.

[11] Duke 29, Alabama 26

Sugar Bowl • January 1, 1945 • New Orleans, La.

In a game that sportswriter **Grantland Rice** called, "one of the greatest thrillers of all time," the Blue Devils were forced to come from behind twice in the Sugar Bowl.

Despite its 5-4 record, Duke again was cast in the favorite's role. After a 61-7 crunching of Richmond in the season opener, Duke lost in succession to Pennsylvania, North Carolina Pre-Flight, Navy and Army. The Blue Devils had gained much prestige with their showings against the service academies, and Duke was the only team to hold a lead on Army all season.

Duke's explosive offense, nicknamed the "Whiz Kids" for its speed and wide-open style of play, was led by running backs **Tom Davis** and **George Clark** as Davis picked up 105 yards on 27 carries and Clark 122 on 14 with each adding two touchdowns.

As expected, Duke head coach **Eddie Cameron's** charges started the game with a flurry, scoring the first touchdown just 2:25 into the contest. It took only four plays for the Blue Devils to cross the goal line. Clark returned the opening kickoff and then ran around left end on the first play for a gain of 52 yards. Three plays later, Clark scrambled for the touchdown with a PAT success from **Harold Raether**.

Alabama, led by quarterback **Harry Gilmer**, who completed all seven of his passes for 123 yards, came back with three straight scores for a 19-7 lead.

It was now time for a Duke comeback, and Cameron decided to try the passing attack. He installed **Cliff Lewis** and he promptly engineered a 63-yard scoring drive. Lewis pitched once to Raether for 13 yards, then to **Gordon Carver** for 15. Next, Lewis ran around the right side for 26 yards to the 1-yard line. Davis scored the touchdown and made it a 19-13 halftime deficit.

Duke returned to its more traditional power tactics after the break with Davis carrying the ball on 11 of the 12 plays of the first drive of the second half. He capped the 64-yard drive with a one-yard scoring plunge, putting Duke back ahead 20-19.

The Blue Devils started a fourth quarter drive at the Tide 44-yard line when Lewis, looking to pass to Carver, threw wildly and was intercepted by Alabama's **Hugh Morrow** who ran it back 78 yards for a score. Then he hit the extra point to make it 26-20.

Alabama took possession with just under three minutes to play and elected to take a safety on first down to avoid any gambles on a bad pass from center. The result was disastrous as Clark took the ensuing free kick and brought it all the way back to the Alabama 39.

Jim LaRue followed with a 19-yard gain on a reverse to set the stage for a dramatic, game-winning 20-yard run by Clark for the 29-26 final score. The score was not ultimately settled until the final play when Carver pulled down an Alabama receiver on the 25-yard line as the clock expired.

The Duke offense rolled up 373 yards on the ground while the Blue Devil defensive unit limited the Crimson Tide to just 244 yards of total offense.

	1	2	3	4		Final
Alabama	12	7	0	7	=	26
Duke	7	6	7	9	=	29

Team	Qtr	Time	Play
DUKE	1	12:35	Clark 14 run (Raether kick)
ALA	1	5:20	Hodges 1 run (Morrow kick failed)
ALA	1	2:00	Hodges 1 run (Morrow kick blocked)
ALA	2	10:30	Jones 12 pass from Tew (Morrow kick)
DUKE	2	5:30	Davis 1 run (Raether kick failed)
DUKE	3	5:00	Davis 1 run (Raether kick)
ALA	4	10:00	Morrow 78 interception return (Morrow kick)
DUKE	4	2:50	SAFETY — Gilmer tackled in end zone
DUKE	4	2:00	Clark 20 run (Raether kick)

	Alabama	Duke
First Downs	10	20
Rushing Attempts-Net Yards	32-109	62-327
Passing (C-A-I)	8-8-0	5-9-1
Passing Yards	135	46
Total Offensive Yards	244	373
Fumbles-Lost	1-1	5-1
Penalties-Yards	1-5	1-6
Punts-Average	5-34.6	4-34.0

RUSHING – **Duke:** Clark 14-122, Davis 27-105, Lewis 11-54, Carver 2-30, LaRue 1-19, Spears 5-3, Jones 1-(-1), Haggerty 1-(-5); **Alabama:** Gilmer 11-47, Tew 5-26, Hodges 11-25, Grant 3-12, Albright 1-0, TEAM 1-(-1).

PASSING - Duke: Lewis 4-8-1-39, Davis 1-1-0-7; Alabama: Gilmer 7-7-0-123, Tew 1-1-0-12. RECEIVING - Duke: Carver 3-34, Raether 1-13, Davis 1-(-1); Alabama: Jones 4-127, Self 2-6, Morrow 2-2.

[14] Duke 34, Nebraska 7

Orange Bowl • January 1, 1955 • Miami, Fla.

Seeing their first bowl action in 10 years, the Blue Devils, champions of the Atlantic Coast Conference, represented the league in the Orange Bowl and came away with an impressive 34-7 win over Nebraska.

It was Duke's rushing game that proved too tough for the Cornhuskers as the Blue Devils tallied 297 yards to Nebraska's 87. Duke gained 379 total yards to the slim 114-yard attack that Nebraska mounted.

After a scoreless first quarter, Duke unleashed a relentless offensive attack. On the first possession of the second quarter, captain **Jerry Barger** directed Duke 65 yards to its first score. The senior quarterback hit end **Sonny Sorrell** with a 18-yard pass for the biggest gainer of the drive. Left halfback **Bob Pascal** had a 16-yard run in the series and climaxed the march with a six-yard jaunt around the end untouched. **Jim Nelson's** extra point made it 7-0 with 11 minutes to play in the first half.

Later in the quarter, Nebraska's number two quarterback, **Don Erway**, tried to pass from his own 20-yard line. Duke fullback **Bryant Aldridge** intercepted downfield and returned the ball to the 21, and three plays later the Blue Devils were on top 14-0. **Jerry Kocourek** scored on a pefect two-yard pass from Barger just 28 seconds before halftime.

"That intercepted pass gave us that second touchdown and put us on the ice," said head coach **Bill Murray**. "Nebraska had a good, tough team. But we got the big break. Nebraska gave us the big chance with that pass and we took advantage of it."

After Nebraska made it 14-7 in the third quarter, Duke took the next kickoff and drove 65 yards in eight plays, the last of which was a 17-yard pass from Barger to Sorrell for the touchdown to put Duke up 20-7.

On the Blue Devils' next possession, following a **Nick McKeithan** interception and 25-yard return, McKeithan got the score on a one-yard buck through the line, putting Duke on top 27-7.

The Blue Devils ended the scoring the very next time they got the ball on a 10-play, 51-yard drive with a **Sam Eberdt** three-yard run to the end zone.

Many of the record 68,750 spectators started leaving the stands when Duke made it 27-7. That was of little concern to Murray, however, as he completely cleared his bench and allowed all 36 players who dressed for the game to play in it.

"I knew we'd have to play our best to stand a chance of beating Duke," said Nebraska head coach **Bill Glasford**. "But we came up with a stinking performance and got spanked. That Duke line outcharged us. Those linemen were on top of our ball carriers before they got started."

	1	2	3	4		Final
Nebraska	0	0	7	0	=	7
Duke	0	14	6	14	=	34

Team	Qtr	Time	Play
DUKE	2	12:30	Pascal 6 run (Nelson kick)
DUKE	2	0:28	Kocourek 2 pass from Barger (Nelson kick)
NEB	3	6:22	Comstock 3 run (Smith kick)
DUKE	3	2:27	Sorrell 17 pass from Barger (Nelson kick failed)
DUKE	4	14:58	McKeithan 1 run (Nelson kick)
DUKE	4	6:42	Eberdt 3 run (Nelson kick)

	Nebraska	Duke
First Downs	6	23
Rushing Attempts-Net Yards	36-87	65-297
Passing (C-A-I)	1-10-2	7-13-0
Passing Yards	27	82
Total Offensive Yards	114	379
Fumbles-Lost	0-0	2-1
Penalties-Yards	2-20	2-35
Punts-Average	7-31.9	5-22.6

RUSHING - Duke: Pascal 9-92, McKeithan 9-50, Aldridge 11-47, Lutz 4-22, Bass 7-21, Eberdt 5-19, Barger 5-14, Beasley 1-9, Jurgensen 3-9, Conner 2-6, Post 2-5, Murray 2-4, Blaney 5-(-1); Nebraska: Smith 6-23, Comstock 3-21, Korinek 7-19, Edwards 4-18, Clark 7-15, Johnson 3-8, Greenlaw 3-1, Brown 2-(-7), Erway 1-(-11).

PASSING - Duke: Barger 7-10-0-82, Bass 0-1-0-0, Pascal 0-1-0-0, Jurgensen 0-1-0-0; Nebraska: Greenlaw 1-2-0-27, Brown 0-4-0-0, Clark 0-1-0-0, Comstock 0-1-1-0, Erway 0-1-1-0. Johnson 0-1-0-0.

RECEIVING - Duke: Sorrell 3-54, Blaney 1-11, Aldridge 1-10, Bass 1-5, Kocourek 1-2; Nebraska: Korinek 1-27.

[4] Oklahoma 48, [16] Duke 21

Orange Bowl • January 1, 1958 • Miami, Fla.

Duke found its return trip to the Orange Bowl a little sour in 1958.

First of all, 1957 marked the last year that the ACC would send its champion to the Orange Bowl, and Duke earned the trip as league leader N.C. State was on NCAA probation. The Blue Devils were paired against highly-favored and fourth-ranked Oklahoma.

Duke, which started out the 1957 campaign with a 5-0 record but went 1-2-2 to close the regular season, kept pace with the 9-1 Sooners through the first three quarters.

No one, however, could have expected the game to be decided the way it was — by the Sooners turning six Duke mistakes into touchdowns.

Duke served up the Sooners' first two scores as Oklahoma built an early 14-0 lead. Blue Devil mistakes also accounted for the Sooners' final four as Oklahoma scored 27 points in the fourth quarter to break open a 21-14 nail biter. The six strikes came on quick conversions of two fumbles, two interceptions, a blocked punt and a wild snap from center.

Oklahoma's first conversion came after Duke moved deep into Sooner territory. Quarterback **George Harris** tossed a wild pass into the right flat, which **David Baker** picked off at the six-yard line and ran it back 94 yards to paydirt.

Soon after, Oklahoma was back in the scoring column after a bad snap in punt formation, which **Clendon Thomas** took at the Duke 13-yard line and returned for a 14-0 lead.

To Duke's credit, the Blue Devils responded with fury and took the ball 65 yards in seven plays for a score to make it 14-7 at the half. Key plays in the drive included **Wray Carlton's** 20-yard run and a twisting 17-yard run by **George Dutrow** that put the ball on the three. Team captain **Hal McElhaney** scored the first two times he touched the ball in this game.

Both teams scored in the third quarter with Oklahoma first on a six-inch sneak by **Carl Dodd**. He set up the score with 35-yard punt return to the Duke 14.

Duke came right back and pushed its way with authority through the Oklahoma defense for 85 yards on 11 plays. **Pryor Millner's** passing and Dutrow's running ate up the yardage. Then Dutrow circled around the end eight yards for the score behind a jarring block by **Roy Hord**. After that, very little went right for Duke.

	1	2	3	4		Final
Duke	0	7	7	7	=	21
Oklahoma	7	7	7	27	=	48

Team	Qtr	Time	Play	
OKLA	1	4:07	Baker 94 interception return (Dodd kick)	
OKLA	2	10:04	Thomas 13 run (Dodd kick)	
DUKE	2	7:51	McElhaney 1 run (Carlton kick)	
OKLA	3	8:40	Dodd 1 run (Dodd kick)	
DUKE	3	0:52	Dutrow 8 run (Carlton kick)	
OKLA	4	11:07	Sandefer 4 run (Dodd kick)	
OKLA	4	9:50	Baker 29 pass from Hobby (Dodd kick)	
OKLA	4	7:44	Hobby 9 pass from Baker (Rolle kick failed)	
DUKE	4	4:24	McElhaney 4 run (Carlton kick)	
OKLA	4	0:59	Carpenter 30 interception return (McDaniel kick)	

	Oklahoma	Duke
First Downs	11	16
Rushing Attempts-Net Yards	46-171	69-233
Passing (C-A-I)	9-18-3	8-13-2
Passing Yards	114	76
Total Offensive Yards	285	309
Fumbles-Lost	2-1	3-2
Penalties-Yards	13-165	3-15
Punts-Average	7-34.7	10-27.8

RUSHING - Duke: Carlton 15-83, Dutrow 14-70, Rushton 10-37, Fetsko 10-32, McElhaney 3-13, Harris 3-9, Lee 3-8, Cutler 2-2, Bell 1-2, Dupler 1-0, Brodhead 6-(-11), Cottingham 1-(-12); Oklahoma: Thomas 14-66, Rolle 5-35, Sandefer 5-27, Morris 5-20, Baker 5-14, Dodd 7-11, Hobby 4-9, Boyd 1-(-11).

PASSING - Duke: Brodhead 4-6-1-39, Millner 3-4-0-33, Dutrow 1-1-0-4, Harris 0-1-1-0, Carlton 0-1-0-0; Oklahoma: Hobby 2-3-0-43, Dodd 3-5-1-32, Baker 2-3-1-22, Thomas 1-3-0-12, Boyd 1-1-0-5, Sandefer 0-3-1-0.

RECEIVING – Duke: Lattimore 3-33, Dutrow 1-19, McElhaney 1-17, Thompson 1-13, Carlton 1-4, Fetsko 1-(-10); Oklahoma: Stiller 2-27, Sandefer 2-17, Baker 1-29, Coyle 1-14, Thomas 1-13, Hobby 1-9, Jennings 1-5.

TACKLES – Duke: Recinella 5-1=6, McElhaney 4-2=6, Topping 3-3=6, McGee 1-4=5, Dutrow 3-2=5, Thompson 1-4=5, Byrd 1-4=5, Hord 3-1=4, Carlton 2-2=4; **Oklahoma:** Jennings 5-6=11, Baker 5-4=9, Harrison 3-6=9, Davis 2-6=8, Krisher 2-5=7, Coyle 3-3=6, Corbitt 1-5=6.

[10] Duke 7, [7] Arkansas 6

Cotton Bowl • January 2, 1961 • Dallas, Texas

Duke won its fourth ACC football title in 1960 and landed squarely in its first Cotton Bowl. But don't get the impression that the Blue Devils and their 7-3 record rolled into Dallas on a high note. Coach **Bill Murray's** team lost its last two regular season games and had plenty to prove when it met Arkansas.

Two of the nation's premier passing teams were to showcase their aerial talents, but defense proved to be the final factor. Quarterback **Don Altman** led the Blue Devils' attack as they captured a narrow 7-6 victory over Arkansas in Duke's only trip to the Cotton Bowl.

The first ever tilt with the Hogs marked one of Duke's all-time great comeback victories. The Blue Devils didn't have far to come back from but they waited until the very end and did it in a dramatic fashion.

After a scoreless first half, Arkansas' great back, Lance Alworth, ended the shutout with 2:53 remaining in the third period by returning a Duke punt 49 yards for a touchdown. Duke stopped the extra point when Dave Unser broke through the line to smother the attempt.

Finally, Duke's offense came to life in the fourth quarter. Arkansas had yielded only one touchdown in its final four regular season contests. Duke knew the yards would come tough, and they did. The Blue Devils managed only 206 yards for the game and 73 came on one drive.

Duke's game-winning touchdown drive came in the face of this defense and can only be called remarkable. With determination, the Blue Devils marched 73 yards into the teeth of the Razorbacks and scored with just 2:45 to play. Altman engineered the drive, which featured no long gains and took 18 snaps to accomplish. Two of those plays were fourth down conversions and six were passes hauled in by All-America end **Claude "Tee" Moorman**.

Three plays leading up to the TD were considered especially devastating from the Razorbacks' side of the field. First, there was a six-yard pass from Altman to **Bob Spada** after Altman had appeared to be trapped for a long loss. Then, Duke had third-and-three on the Arkansas 30-yard line and the Hogs suspected a pass in the flat to Moorman. They guessed right with Alworth getting his hands on the ball only to have Moorman struggle it away but for a three-yard loss.

That set up fourth down and Altman calmly found **Dean Wright** in the clear and hit him with a pass good for 11 yards.

Four plays later came the tying touchdown pass, and it involved just a little tomfoolery. The play went down in the scoring summary as a nine-yard pass from Altman to Moorman, but there were two spur-of-the-moment wrinkles on this play. The play, 31-rollback, had been used before with Altman pitching it to the halfback who then pitches it back before entering the line and Altman peels left to find his receiver.

Altman called the play and got the ball back but curled to his right where he found a wide open Moorman who had faked Alworth with a look in and a cut out — the opposite of the usual play.

Captain Art Browning then came in to kick the extra point - perfect.

	1	2	3	4		Final
Arkansas	0	0	6	0	=	6
Duke	0	0	0	7	=	7

Team	Qtr	Time	Play
ARK	3	2:53	Alworth 49 punt return (Cissell kick blocked)
DUKE	4	2:45	Moorman 9 pass from Altman (Browning kick)

	Arkansas	Duke
First Downs	13	11_
Rushing Attempts-Net Yards	46-152	44-117
Passing (C-A-I)	5-13-1	13-17-1
Passing Yards	71	89
Total Offensive Yards	223	206
Fumbles-Lost	2-2	1-1
Penalties-Yards	4-40	3-15
Punts-Average	6-34.0	8-36.6

RUSHING - Duke: Wilson 13-43, Wright 9-26, Arrington 5-19, McGee 3-10, Leggett 5-8, Tinnell 5-8, Rappold 2-4, Burch 1-0, Altman 1-(-1); Arkansas: Alworth 12-42, Alberty 12-36, Horton 6-35, McKinney 10-31, Moore 4-7, Cox 1-1, Moody 1-0.

PASSING - Duke: Altman 13-16-0-89, Rappold 0-1-1-0; Arkansas: McKinney 4-10-1-58, Moore 1-3-0-13.

RECEIVING - Duke: Moorman 8-44, Wilson 3-28, Wright 1-11, Spada 1-6; Arkansas: Alworth 3-41, Collier 2-30.

TACKLES – Duke: Bumgarner 4-9=13, Berry 1-8=9, Browning 1-8=9, Gregory 1-7=8, McGee 0-8=8, Unser 1-6=7; **Arkansas:** Harris 3-16=19, Henderson 2-7=9, Cox 5-3=8, Brabham 2-5=7, Epp 2-5=7, Garrett 0-5=5.

[24] Texas Tech 49, [20] Duke 21

All American Bowl • December 28, 1989 • Birmingham, Ala.

After sharing the ACC title and making its first bowl appearance in over 25 years, Duke had its sights set on the first nine-win season since the Rose Bowl team of 1941.

The Blue Devils came into the game winners of seven straight after a 1-3 start. The record-setting squad was led by ACC Coach of the Year **Steve Spurrier** and his "Airball" attack featuring All-America wide receiver **Clarkston Hines**.

Texas Tech running back **James Gray** quickly dashed those thoughts, though, as the Red Raiders scored the first four touchdowns of the contest to take an early 28-0 lead and set the tone for an eventual 49-21 Duke loss.

The first 20 minutes were dominated by Texas Tech and Gray, who set an All American Bowl record with three touchdowns in one half. Duke turned the ball over three times and fell behind 28-0 before a quick rally made it 28-14 at the half.

Sophomore quarterback **Dave Brown** came in to lead Duke on two quick scoring strikes. The first drive took but 25 seconds and two plays with **Bud Zuberer** hauling in a 30-yard pass down the right sideline with 8:03 left in the half. The second took 50 seconds and four plays, with **Dave Colonna** catching a 25-yard scoring pass over the middle with 2:31 to go in the half.

Brown finished the night completing 17-of-30 pass attempts for 268 yards and three touchdowns.

Texas Tech regained the second half momentum. The Red Raiders stayed on the ground for 11 plays and 62 yards and capped the 6:12 drive with a one-yard run by reserve **Anthony Lynn**.

The Red Raiders upped the lead to 42-14 entering the fourth quarter.

Hines finished his Duke career with another stellar performance, catching six passes for 112 yards while Duke's 1,000-yard rusher, **Randy Cuthbert**, could manage just 31 yards on five attempts. A two-time All-America pick and the 1989 ACC Player of the Year, Hines ended his career as Duke's all-time leader in career catches, yards, touchdowns and 100-yard receiving games.

The game also was Spurrier's last as the coach of the Blue Devils. He took over the Florida program, his alma mater, following the season. The two-time ACC Coach of the Year pick finished his Duke head coaching career with a 20-13-1 record.

	1	2	3	4		Final
Duke	0	14	0	7	=	21
Texas Tech	14	14	14	7	=	49

Team	Qtr	Time	Play
TECH	1	8:30	Gray 2 run (Elliott kick failed)
TECH	1	1:45	Price 36 pass from Gill (Talkington pass from Gill)
TECH	2	11:48	Gray 54 run (Elliott kick)
TECH	2	8:37	Gray 18 run (Elliott kick)
DUKE	2	8:03	Zuberer 30 pass from Brown (Gardner kick)
DUKE	2	2:31	Colonna 25 pass from Brown (Gardner kick)
TECH	3	8:48	Lynn 1 run (Elliott kick)
TECH	3	4:20	Gill 1 run (Elliott kick)
DUKE	4	13:26	Colonna 16 pass from Brown (Gardner kick)
TECH	4	11:26	Gray 32 run (Elliott kick)

	Texas Tech	Duke
First Downs	22	19
Rushing Attempts-Net Yards	68-349	17-67
Passing (C-A-I)	6-15-0	25-42-2
Passing Yards	171	349
Total Offensive Yards	520	416
Fumbles-Lost	0-0	3-2
Penalties-Yards	7-65	4-40
Punts-Average	5-37.0	5-36.4

RUSHING – Duke: Cuthbert 5-31, Boone 2-24, Ray 3-19, C. Brown 1-7, R. Jones 1-(-2), Verona 1-(-4), D. Brown 4-(-10); Texas Tech: Gray 33-280, Lynn 13-64, McAfee 5-14, Sheffield 5-9, Winston 3-9, Ratton 1-3, Williams 1-2, Sears 1-1, Price 1-(-7), Gill 5-(-26).

PASSING – Duke: Ray 7-11-1-69, D. Brown 17-30-1-268, Clements 1-1-0-12;

Texas Tech: Gill 6-14-0-171, Ratton 0-1-0-0.

RECEIVING – **Duke:** Hines 6-112, Colonna 5-63, Cuthbert 4-49, Zuberer 2-47, W. Jones 3-46, Ray 1-12, Boone 2-9, C. Brown 1-9, Mays 1-2; **Texas Tech:** Price 3-86, Lynn 2-57, Manuscather 1-39

TACKLES – Duke: Sampson 8-2=10, Rising 8-0=8, Howell 6-1=7, Jackson 6-1=7, Edwards 4-3=7, Youmans 5-1=6, Corpus 5-1=6; **Texas Tech:** Wingo 4-1=5, Dubiski 3-1=4, Saul 3-1=4, Gerlich 3-0=3, Weatherspoon 3-0=3, Washington 3-0=3, Ferguson 2-1=3, Rhodes 2-1=3.

Wisconsin 34, [25] Duke 20

Hall of Fame Bowl • January 2, 1995 • Tampa, Fla.

The Blue Devils battled back from a disastrous first quarter to tie Wisconsin at 13-13 in the second half of the 1995 Hall of Fame Bowl. But when push came to shove, it was the Badgers' huge offensive line that did the pushing and shoving, paving the way for the 241 rushing yards by **Terrell Fletcher** and a 34-20 Wisconsin win.

Wisconsin opened the scoring just six minutes into the contest when **Jeff Messenger** returned a **Spence Fischer** interception 19 yards for a Badger touchdown. Fischer actually had three interceptions in the game's first eight minutes after throwing just five interceptions in Duke's last nine regular season games.

The Duke defense kept the game close with a fourth down stop while forcing Wisconsin to kick two long field goals in the first quarter.

Fischer rebounded in the second frame, directing the Blue Devils to two scoring drives, including a 13-play, 90-yard drive capped by a **Robert Baldwin** 7-yard run for paydirt. At the end of the half placekicker **Tom Cochran** was true on a 30-yard effort to make it just 13-10 heading into the locker room.

Duke responded in the second half with another Cochran field goal 6:30 into the third quarter to tie the score at 13 apiece.

After that, the Badgers' offensive line took full force, marching 78 yards on 10 plays - all on the ground - to take a 19-13 lead. **Ray Farmer** blocked the point after to leave the Blue Devils just six behind. Wisconsin scored the eventual winning score midway through the fourth quarter when quarterback **Darrell Bevell** hooked up with **Jason Burns** for an 11-yard touchdown. The two-point conversion made it 27-13.

Even then, the Blue Devils were not through. Fischer rallied Duke to an 80-yard scoring march on 10 plays, topped by another Baldwin scoring run with just 4:10 to play.

Duke's defense couldn't hold in the end. On third and one at the Duke 49-yard line with just barely two minutes to play, Fletcher galloped 49 yards for paydirt and the clincher for the Badgers.

On the offensive side of the ball, Duke turned to its passing game and the arm of Fischer. He completed 28-of-46 passes for 314 yards, connecting with tight end **Bill Khayat** 11 times for 109 of those yards. Wide receiver **Jon Jensen** had six catches for 97 additional yards.

However, the Blue Devils could not get a throw into the endzone, as Duke's two touchdowns came from the rushing efforts of Baldwin, the 1994 ACC Player of the Year and third team All-America pick, who rushed for 70 yards on 21 carries on the day.

"Our players fought back from adversity and kept the outcome in doubt until the final two minutes," said Duke's **Fred Goldsmith**, the 1994 National Coach of the Year.

	1	2	3	4		Final
Duke	0	10	3	7	=	20
Wisconsin	13	0	6	15	=	34

Team	Qtr	Time	Play
WISC	1	9:04	Messenger 19 interception return (Schnetzky kick)
WISC	1	3:59	Hall 48 FG
WISC	1	0:04	Hall 43 FG
DUKE	2	8:31	Baldwin 7 run (Cochran kick)
DUKE	2	0:05	Cochran 30 FG
DUKE	3	8:30	Cochran 30 FG
WISC	3	4:05	Fletcher 1 run (Schnetzky kick blocked)
WISC	4	7:08	Burns 11 pass from Bevell (Fletcher pass from Bevell)
DUKE	4	4:10	Baldwin 2 run (Cochran kick)
WISC	4	1:59	Fletcher 49 run (Schnetzky kick)
WISC DUKE	4	7:08 4:10	Burns 11 pass from Bevell (Fletcher pass from Bevell) Baldwin 2 run (Cochran kick)

	Wisconsin	Duke
First Downs	20	24
Rushing Attempts-Net Yards	48-285	29-85
Passing (C-A-I)	11-20-1	28-46-4
Passing Yards	161	314
Total Offensive Yards	446	399
Fumbles-Lost	2-2	0-0
Penalties-Yards	12-86	5-40
Punts-Average	1-38.0	4-42.5

RUSHING - Duke: Baldwin 21-70, Fischer 6-15, White 1-0, Lowman 1-0;

Wisconsin: Fletcher 39-241, Burns 6-45, TEAM 1-0, Bevell 2-(-1).

PASSING - Duke: Fischer 28-46-4-314; Wisconsin: Bevell 11-20-1-161.

RECEIVING – Duke: Khayat 11-109, Jensen 6-97, Farquhar 3-41, Thomas 3-30, Flemming 2-13, Lowman 1-10, Baldwin 1-9, Opalenick 1-5; Wisconsin: Dawkins 3-29, Burns 2-28, Johnson 2-17, Simmons 1-52, Roan 1-17, Jackson 1-10, Fletcher 1-8.

TACKLES – Duke: Pollock 9-1=10, Farmer 8-1=9, Kirkland 6-0=6, Granville 4-2=6, Bagley 4-1=5, Ellis 4-0=4, Edwards 4-0=4, Abdul-Aleem 4-0=4; Wisconsin: Monty 10-1=11, Unverzagt 8-1=9, Thompson 5-0=5, Brown 4-1=5, Gales 4-0=4, Tucker 4-1=4, Cascadden 3-0=3, Campbell 3-0=3.

Final

Duke

Cincinnati 48, Duke 34

Belk Bowl • December 27, 2012 • Charlotte, N.C.

Cincinnati scored two touchdowns in the final minute of play to post a 48-34 victory over Duke in the Belk Bowl as 48,128 fans watched at Bank of America Stadium. The two teams combined for 54 first downs and 1.114 total vards on the night.

With the score tied at 34-34, Duke held possession deep in Bearcat territory late in the fourth period, but lost a fumble on the six yard line with 1:20 on the clock. The Bearcats took advantage of the turnover, striking for an 83-yard touchdown pass to take the lead before sealing the win with a defensive touchdown.

The Blue Devils jumped out to a 16-0 lead, thanks in part to a blocked punt and recovery for a touchdown by **Tony Foster**, but the Bearcats responded with 27 unanswered points to claim a 27-16 advantage midway through the third quarter on **George Winn's** 46-yard touchdown run.

In the fourth period, after touchdown receptions by Duke's **Conner Vernon** and **David Reeves**, Cincinnati reclaimed the lead at 34-31 when **Brandon Kay** tossed a 25-yard scoring pass to **Chris Moore**. Duke rallied to tie the game at 34-34 on **Ross Martin's** 52-yard field goal with 7:24 left on the clock.

Duke quarterback **Sean Renfree** set Belk Bowl records for passing attempts (49), pass completions (37) and passing yardage (358 yards) while Vernon closed his career with a 10-catch, 119-yard performance. **Josh Snead** rushed 17 times for 107 yards.

Kay threw four touchdown passes on the night to lead the Bearcats.

2

				~	J	~		i illai	
Cincin	nati		3	14	10	21	=	48	
Duke			16	0	8	10	=	34	
Team	Qtr	Time	Play					Drive	
DUKE	1	11:48	Connet	te 5 run (M	artin kick blo	cked)		8-79; 3:12	
DUKE	1	6:12	Martin	33 FG				11-44; 3:38	
DUKE	1	4:45	Foster	0 blocked p	unt return (M	(artin kick		_	
CIN	1	1:43	Miliano	Miliano 45 FG					
CIN	2	4:02	McClun	McClung 25 pass from Kay (Miliano kick)					
CIN	2	0:42	Aberna	Abernathy 41 pass from Kay (Miliano kick)					
CIN	3	10:02	Miliano	Miliano 27 FG					
CIN	3	7:41	Winn 4	6 run (Milia	no kick)			2:60; 0:41	
DUKE	3	3:00	Vernon 1	0 pass from	Renfree (Blake	ney pass from	Renfree)	11-86; 4:39	
DUKE	4	12:45	Reeves	2 pass from	m Connette (I	Martin kick)		9-68; 2:55	
CIN	4	11:19	Moore	25 pass fro	m Kay (Miliar	o kick)		4-77; 1:18	
DUKE	4	7:24	Martin	52 FG				10-46; 3:48	
CIN	4	0:44	Kelce 8	3 pass fron	n Kay (Miliano	kick)		4-94; 0:36	
CIN	4	0:14	Temple	55 interce	ption return (Miliano kick)		

	Cincinnati	Duke
First Downs	18	36
Rush-Pass-Penalty	8-9-1	14-20-2
Rushing Attempts-Net Yards	28-222	39-200
Passing CompAttInt	17-25-0	38-50-2
Passing Yards	332	360
Total Offensive Plays-Yards	53-554	89-560
Fumbles-Lost	0-0	3-2
Penalties-Yards	6-59	5-48
Punts-Yards-Average	4-157-39.2	1-79-79.0
Time of Possession	26:18	33:42
Sacks By	0-0	2-12
Third Down / Fourth Down Conversions	3-10 / 0-0	7-13 / 1-2
Red Zone	1-1	4-6

RUSHING - Cincinnati: Winn 16-130, Kay 10-76, McClung 1-14, Luallen 1-2; Duke: Snead 17-107, Duncan 10-37, Thompson 4-30, Crowder 1-12, Connette 5-8, Renfree 2-6.

PASSING – **Cincinnati:** Kay 17-25-0-332; **Duke:** Renfree 37-49-2-358, Connette 1-1-0-2. **RECEIVING** – **Cincinnati:** Kelce 5-123, McClung 3-110, Abernathy 3-44, Winn 3-12, Thompkins 2-18, Moore 1-25; **Duke:** Vernon 10-119, Crowder 6-49, Scott 5-60, Duncan 5-27, Connette 4-31, Blakeney 3-26, Thompson 2-35, Reeves 2-8, Snead 1-5.

TACKLES – Cincinnati: Blair 6-9=15, Cheatham 9-1=10, Bomar 6-4=10, Frey 3-5=8, Chenault 5-2=7, Temple 5-1=6; Duke: Cockrell 7-1=8, Canty 2-5=7, Young-Wiseman 2-3=5, France 1-3=4, Foxx 1-3=4, Byas 3-0=3, Norman 1-2=3, Braxton 1-2=3.

[20] Texas A&M 52, [22] Duke 48

Chick-fil-A Bowl • December 31, 2013 • Atlanta, Ga.

Texas A&M quarterback **Johnny Manziel** accounted for 455 total yards and five touchdowns as the 20th-ranked Aggies defeated No. 22 Duke, 52-48, in the 46th annual Chick-fil-A Bowl as 67,946 spectators watched at the Georgia Dome in Atlanta, Ga.

Texas A&M took its first lead of the game at the 3:33 mark of the final period when **Toney Hurd, Jr.** returned an interception 55 yards for a touchdown to put the Aggies ahead, 52-48. The Aggie defense then recorded a second interception on Duke's next possession to seal the win.

The game earned the highest viewing rating for non-BCS bowl games in **ESPN** history as the two squads combined to set 20 Chick-fil-A Bowl records including most combined points (100) and most combined total offensive yards (1,202).

Duke's **Anthony Boone** threw for a career-high and school bowl game record 427 yards with three TDs while rushing for 27 yards and one more score as the Blue Devils rolled up 661 total offensive yards to mark the third-highest single-game total in Duke history. Boone's two favorite targets were wideout **Jamison Crowder** (12-163) and tight end **Braxton Deaver** (6-116).

The Blue Devils scored on all six of their first half possessions and claimed a 38-17 lead at intermission. Texas A&M scored touchdowns on its first five possessions in the second half to mount the comeback.

The Blue Devil ground attack was paced by running backs **Josh Snead** (17-104) and **Juwan Thompson** (11-92). Snead had two touchdowns on the night on an 11-yard pass from Boone and a 25-yard run.

3

2

24

1

14

Texas	A&M		3	14	14	21	=	52
Team	Qtr	Time	Play					Drive
DUKE	1_	8:50	Snead	111 pass from	n Boone (Mar	tin kick)		8-63; 3:47
TAMU	1	5:31	Lamb	o 45 FG				11-53; 3:14
DUKE	1	4:12	Conne	ette 3 run (M	artin kick)			5-79; 1:14
DUKE	2	14:21	Boon	e 11 run (Mart	in kick)			3-24; 1:18
TAMU	2	13:04	Labha	art 23 pass fr	om Manziel	(Lambo kick)		4-75; 1:17
DUKE	2	11:49	Crow	der 59 pass f	rom Boone (Martin kick)		3-75; 1:15
TAMU	2	6:45	Labha	art 9 pass fro	m Manziel (L	ambo kick)		13-75; 5:04
DUKE	2	2:31	Snead	d 25 run (Mar	tin kick)			11-75; 4:14
DUKE	2	0:00	Marti	n 18 FG				7-49; 2:28
TAMU	3	9:55	Labha	art 19 pass fro	om Manziel (Lambo kick)		6-64; 2:03
TAMU	3	5:05	Carso	n 21 run (Lan	nbo kick)			6-70; 2:03
DUKE	3	0:43	Marti	n 20 FG				9-73; 4:22
TAMU	4	12:48	Manz	iel 3 run (Lan	nbo kick)			8-65; 2:55
DUKE	4	6:46	Reeve	es 21 pass fro	m Boone (M	artin kick)		14-75; 6:02
TAMU	4	5:44	Walke	r 44 pass fro	m Manziel (I	Lambo kick)		3-67; 0:53
TAMU	4	3:33	Hurd	55 intercepti	on return (L	ambo kick)		_

	Duke	Texas A&M
First Downs	29	30
Rush-Pass-Penalty	12-17-0	9-20-1
Rushing Attempts-Net Yards	37-234	30-159
Passing CompAttInt	29-45-2	30-38-0
Passing Yards	427	382
Total Offensive Plays-Yards	82-661	68-541
Fumbles-Lost	1-0	0-0
Penalties-Yards	3-30	4-40
Punts-Yards-Average	0-0-0.00	1-0-0.00
Time of Possession	35:02	24:58
Sacks By	0-0	1-7
Third Down / Fourth Down Conversions	9-15 / 3-4	4-9 / 1-1
Red Zone	5-5	3-3

RUSHING – **Duke:** Snead 17-104, Thompson 11-92, Boone 5-27, Powell 2-7, Connette 2-4; **Texas A&M:** Manziel 11-73, Malena 8-45, Williams 4-23, Carson 4-21, TEAM 3-(-3).

PASSING - Duke: Boone 29-45-2-427; Texas A&M: Manziel 30-38-0-382.

RECEIVING - Duke: Crowder 12-163, Deaver 6-116, Snead 3-21, Braxton 3-17, Barnes 2-48, Blakeney 1-23, Reeves 1-21, Thompson 1-18; Texas A&M: Labhart 7-76, Walker 6-113, Kennedy 5-52, Evans 4-72, Gonzalez 3-18, Clear 2-38, Malena 1-6, J. Williams 1-6, T. Williams 1-1.

TACKLES – Duke: Helton 9-2=11, Edwards 7-2=9, Ke. Brown 6-2=8, Cockrell 6-0=6, Cash 3-1=4, Foxx 2-2=4; **Texas A&M:** Honeycutt 6-3=9, Mastrogiovan 4-4=8, Jenkins 2-5=7, Hurd 4-2=6, Arnold 3-3=6, Everett 5-0=5, Askew 3-2=5.

Final

48

Indiana

[15] Arizona State 36, Duke 31

Sun Bowl • December 27, 2014 • El Paso, Texas

Arizona State scored the go-ahead touchdown with 4:45 remaining in the game and intercepted Duke quarterback **Anthony Boone** in the end zone with 45 seconds left to record a 36-31 Sun Bowl victory against the Blue Devils in front of 47,809 fans at Sun Bowl Stadium

After falling behind 20-3 midway through the second quarter, Duke clawed its way back and took its first lead at 31-30 with 5:03 to play in the fourth period as wide receiver **Jamison Crowder** threw a 12-yard touchdown pass to wide receiver **Issac Blakeney**. The drive was kept alive with a 30-yard completion on a fake punt from **Will Monday** to wide receiver **Johnell Barnes** that set Duke up with a first-and-10 at the ASU 20.

Kalen Ballage returned the ensuing kickoff 96 yards to give the Sun Devils first-and-goal at the Duke four-yard line. Quarterback Sean Kelly tossed his second touchdown of the day to Demario Richard on the next play to put ASU back ahead.

After the score, Duke took over at its own 29-yard line and used a 43-yard completion from Boone to Crowder to reach the Sun Devil 24-yard line. On third-and-10 from the ASU 14 with under a minute to play, Boone was intercepted in the end zone to seal the victory for the Sun Devils.

Crowder was a spark throughout the game, finishing with seven receptions for 102 yards and a 68-yard punt return for a touchdown as well as the 12-yard scoring pass to Blakeney. The seven catches moved Crowder into a tie for first with former Blue Devil **Conner Vernon** on the ACC and Duke career reception total charts with 283. Richard had the two receiving scores and two rushing TDs to pace Arizona State.

			1	2	3	4		Final
Arizona State		10	10	10	6	=	36	
Duke			3	14	0	14	=	31
Team	Qtr	Time	Play					Drive
FSU	2	12:36	Benjan	nin 14 pass f	rom Winston	(Aguayo kick	()	9-64; 4:03
ASU	1	10:50	Richar	d 9 yd run ((Gonzalez kic	k)		5-49; 1:33
ASU	1	7:39	Gonza	Gonzalez 28 yd field goal				7-68; 1:43
DUKE	1	2:59	Martin	40 yd field		11-43; 4:33		
ASU	2	12:55	Gonza	lez 38 yd fie	ld goal			14-54; 5:04
ASU	2	7:31	Richar	d 1 yd run (G	onzalez kick	()		12-66; 4:23
DUKE	2	3:44	Powell	14 yd pass f	rom Boone ((Martin kick)		8-78; 3:41
DUKE	2	1:49	Crowd	er 68 yd pur	ıt return (Ma	rtin kick)		_
ASU	3	11:08	Richar	d 11 yd pass	from Kelly ((Gonzalez kick)	8-75; 3:52
ASU	3	2:23	Gonzal	lez 47 yd fie	ld goal			7-34; 2:43
DUKE	4	10:10	Barnes	14 yd pass	from Boone	(Martin kick)		15-69; 7:05
DUKE	4	5:03	Blaken	ey 12 yd pas	s from Crow	der (Martin k	ick)	11-60; 4:19
ASU	4	4:45	Richar	d 4 yd pass	from Kelly (K	Celly rush fail	ed)	1-4; 0:05

	Arizona State	Duke
First Downs	22	21
Rush-Pass-Penalty	8-13-1	10-11-0
Rushing Attempts-Net Yards	35-152	44-165
Passing CompAttInt	24-34-0	17-33-1
Passing Yards	240	235
Total Offensive Plays-Yards	69-392	77-400
Fumbles-Lost	2-0	1-1
Penalties-Yards	2-10	4-35
Punts-Yards-Average	1-43-43.0	3-109-36.3
Time of Possession	24:53	35:07
Sacks By	0-0	3-22
Third Down / Fourth Down Conversions	4-13 / 2-4	10-20 / 4-4
Red Zone	6-6	3-4

RUSHING - Arizona State: Foster 11-79, Richard 7-41, Kelly 9-24, Ballage 5-14, TEAM 3-(-6); Duke: Powell 29-117, Boone 6-29, Wilson 4-8, Sirk 2-6, Crowder 1-3, Snead 2-2.

<u>PASSING</u> – Arizona State: Kelly 24-34-0-240; **Duke:** Boone 15-31-1-193, Crowder 1-1-0-12, Monday 1-1-0-30.

RECEIVING - Arizona State: Strong 7-103, Richard 5-22, Gammage 4-23, Foster 3-42, Kohl 2-22, Chambers 1-14, Jefferson 1-7, Nelson 1-7; **Duke:** Crowder 7-102, Blakeney 4-38, Powell 3-52, Barnes 2-44, McCaffrey 1-(-1).

TACKLES – Arizona State: Longino 2-15=17, Hardison 3-10=13, Fiso 3-9=12, Simone 1-9=10, Moeakiola 2-7=9, Smallwood 3-3=6, Randall 2-3=5; **Duke:** Edwards 6-8=14, Singleton 5-5=10, Helton 3-6=9, Cash 4-4=8, France 3-4=7, Fields 2-2=4, Brown 0-4=4.

Duke 44, Indiana 41 (0T)

Pinstripe Bowl • December 26, 2015 • New York, N.Y.

Duke kicked a field goal in overtime and watched as Indiana missed its tying attempt to secure the Blue Devils' first bowl victory since 1961. **Thomas Sirk** and **Shaun Wilson** shared MVP honors in Duke's first postseason win since a 7-6 win over Arkansas in the Cotton Bowl played on January 1, 1961.

A **Ross Martin** 36-yard field goal put the finishing touches on a game of momentum swings and big plays as Duke jumped out to a 10-0 lead only to trail by seven with 42 seconds to play.

A Martin field goal and 85-yard touchdown run by Wilson pushed the Blue Devils to a 10-0 advantage at the end of the opening quarter before Indiana answered in the second frame with two touchdowns to go up 14-10 with 1:25 remaining in the half. A Sirk 73-yard TD run put Duke up 17-14 with 60 seconds left in the second quarter, but Indiana kicked a 45-yard field goal to even the score at intermission.

The lead changed hands four times in the third quarter with Indiana owning a four-point edge at 31-27 to begin the fourth period. The Hoosiers made it a seven-point cushion on a **Griffin Oakes** 27-yard field goal, but Wilson's 98-yard kickoff return evened the score again.

Nate Sudfeld put Indiana in great position for the win with a 25-yard touchdown pass to **Mitchell Paige** with 4:03 to play in regulation, but Sirk marched the Blue Devils 78 yards on 13 plays and scored on a five-yard run with 41 seconds left to force overtime.

3

OT

0

10

Final

41

2

Duke			10	7	10	14	3	=	44
Team	Qtr	Time	Play						Drive
DUKE	1	9;48	Martin 5	2 FG					13-45; 4:15
DUKE	1	1:16	Wilson 8	5 run (Ma	artin kick)				1-85; 0:14
IND	2	6:56	Timian 2	7 pass fr	om Sudfel	d (Oakes k	ick)		10-78; 3:25
IND	2	1:25	Redding	17 run (0	akes kick)			6-53; 2:00
DUKE	2	1:00	Sirk 73 r	un (Mart	in kick)				2-73; 0:21
IND	2	0:03	0akes 4	5 FG					7-49; 0:51
DUKE	3	11:00	Martin 3	4 FG				1	0-59; 4:00
IND	3	7:11	Westbro	ok 3 pass	from Sud	feld (Oake:	s kick)		8-59; 3:39
DUKE	3	5:25	Deaver 1	0 pass fr	om Sirk (N	Martin kick)		3-19; 0:54
IND	3	1:20	Rodrigu	ez 10 run	(Oakes kie	ck)			6-65; 1:52
IND	4	11:12	Oakes 2	7 FG					7-43; 1:42
DUKE	4	10:55	Wilson 9	8 yd kick	off return	(Martin ki	ck)		_
IND	4	4:03	Paige 25	yd pass	from Sudf	eld (Oakes	kick)		5-82; 2:04
DUKE	4	0:41	Sirk 5 yo	d run (Ma	rtin kick)				13-78; 3:12
DUKE	OT.	0:00	Martin 3	6 FG					3-8; 0:00

	Indiana	Duke
First Downs	33	23
Rush-Pass-Penalty	14-16-3	15-7-1
Rushing Attempts-Net Yards	47-278	46-373
Passing CompAttInt	28-52-2	17-40-3
Passing Yards	389	163
Total Offensive Plays-Yards	99-667	86-536
Fumbles-Lost	1-1	0-0
Penalties-Yards	7-54	5-61
Punts-Yards-Average	5-212-42.4	5-210-42.0
Time of Possession	31:27	28:33
Sacks By	1-4	0-0
Third Down / Fourth Down Conversions	10-20 / 1-3	7-19 / 1-3
Red Zone	4-5	3-4

RUSHING - Indiana: Redding 35-227, Sudfeld 3-20, Rodriguez 4-16, Brookins 3-8, Wilson 1-5, Paige 1-2; **Duke:** Sirk 20-155, Duncan 13-109, Wilson 9-103, Powell 3-8, TEAM 1-(-2).

PASSING - Indiana: Sudfeld 28-51-2-389; Paige 0-1-0-0; Duke: Sirk 17-37-2-163, Monday 0-1-0-0, Boehme 0-1-0-0, Wilson 0-1-1-0.

RECEIVING – Indiana: Paige 11-95, Cobbs 6-121, Jones 4-89, Westbrook 2-26, Timian 1-27, Corsaro 1-12, Booker 1-9, Redding 1-7, Cooper 1-3; **Duke:** McCaffrey 4-42, Rahming 3-49, Powell 3-17, Deaver 2-15, Wilson 2-15, Schneider 1-17, Duncan 1-4, Nash 1-4.

TACKLES – Indiana: Newton 7-8=15, Oliver 4-6=10, Crawford 4-5=9, Scales 5-3=8, Dawkins 5-2=7, Shaw 5-2=7, Latham 1-4=5; **Duke:** Singleton 6-6=12, Humphreys 5-6=11, Norman 6-4=10, Edwards 7-1=8, Wary 4-4=8, Carter 5-1=6, Brown 1-5=6.

Duke 36, Northern Illinois 14

Quick Lane Bowl • December 26, 2017 • Detroit, Mich.

Duke won its second straight bowl game with a 36-14 Quick Lane victory against Northern Illinois in front of 20,211 fans at Ford Field. Most Valuable Player **Daniel Jones** helped the Blue Devils to the win, throwing for 252 yards, rushing for 86 and accounting for three touchdowns as Duke secured its seventh victory of the year.

After Duke jumped out to a 14-0 lead after the first quarter, the Huskies answered at the beginning of the second frame with two quick touchdowns to even the game at 14-14 with 12:22 to play in the opening half.

From there, Jones took control, throwing a 33-yard touchdown pass to wide receiver **T.J. Rahming** at the 6:09 mark of the second quarter and tossing an 11-yard scoring strike to running back **Shaun Wilson** with 93 seconds to go in the half to put Duke ahead 26-14 at intermission.

A seven yard scoring run for **Brittain Brown** in the third quarter and 24-yard field goal from **William Holmquist** capped the second half scoring as the Blue Devils tallied the game's final 22 points.

Jones' 252 passing yards were the fifth most by a Blue Devil in a bowl game while his three touchdowns accounted for are tied for the second most in Duke bowl history. His two passing touchdowns tied the Quick Lane Bowl record and 27 completions set the game's record.

With the victory, the Blue Devils won consecutive bowl games for just the second time in program history, joining the 1945 Sugar Bowl and 1955 Orange Bowl triumphs. Duke also earned its fourth winning season in the last five years, the most successful stretch for the program since four winning campaigns in five seasons between 1960-64.

	1	2	3	4		Final
Duke	14	12	7	3	=	36
Northern Illinois	0	14	0	0	=	14

58; 3:28
3-11; 1:15
68; 0:28
69; 0:37
80; 2:53
64; 2:32
-67; 3:52
64; 7:38

	Northern Illinois	Duke
First Downs	13	27
Rush-Pass-Penalty	5-6-2	14-13-0
Rushing Attempts-Net Yards	29-65	52-213
Passing CompAttInt.	15-28-0	27-40-0
Passing Yards	234	252
Total Offensive Plays-Yards	57-299	92-465
Fumbles-Lost	2-1	0-0
Penalties-Yards	3-11	2-30
Punts-Yards-Average	5-208-41.6	5-177-35.4
Time of Possession	21:39	38:21
Sacks By	2-10	2-18
Third Down / Fourth Down Conversions	1-12/0-6	10-19/2-3
Red Zone	0-1	5-6

RUSHING – **Northern Illinois:** Harbison 13-59, Childers 11-19, Jones 1-3, Tears 1-(-2), Blake 2-(-3), Orne 1-(-11); **Duke:** Jones 16-86, Wilson 16-75, Brown 13-41, Harris 2-7, Jackson 4-6, TEAM 1-(-2).

PASSING - Northern Illinois: Childers 15-26-0-234, Ference 0-1-0-0, Blake 0-1-0-0; Duke: Jones 27-40-0-252.

RECEIVING – **Northern Illinois:** Tears 4-67, Brown 4-23, Blake 3-28, Wesley 2-109, Jones 1-4, Harbison 1-3; **Duke:** Helm 5-73, Taylor 5-48, Rahming 4-62, Koppenhaver 4-35, Wilson 4-22, Brown 2-3, Lloyd 2-3, Young 1-6.

TACKLES - Northern Illinois: Allen 8-4=12, Johnson 6-6=12, Jones 6-4=10, Smith 4-3=7, Williams 5-0=5, Lorbeck 2-3=5, Corley 3-1=4, Schwab 3-1=4, Olootu 3-1=4; Duke: Singleton 9-1=10, Giles-Harris 3-5=8, Humphreys 4-2=6, Gilbert 3-1=4, Saxton II 2-2=4, Hill 3-0=3, Carter II 2-1=3.

Duke 56, Temple 27

Walk-On's Independence Bowl • December 27, 2018 • Shreveport, La.

Redshirt junior quarterback **Daniel Jones** threw for 423 yards and five touchdowns, senior wide receiver **T.J. Rahming** caught 12 passes for 240 yards and two scores, and Duke blew past Temple 56-27 in the Walk-On's Independence Bowl.

The Blue Devils scored touchdowns on seven straight drives, flipping a 27-14 deficit in the second quarter to a 56-27 lead by midway through the fourth by scoring 42 unanswered points.

Jones' five touchdown passes and 423 yards passing both set Independence Bowl records. So did Duke's 56 points.

Duke, which won its third consecutive bowl game, now owns four seasons with eight or more wins in the last six years, the most successful stretch for the program since four in six from 1938-43.

Head coach **David Cutcliffe** won his fourth Independence Bowl. He led Ole Miss to victories in Shreveport in 1998, 1999 and 2002 and is already enshrined in the bowl's Hall of Honor. Cutcliffe won his third bowl game with the Blue Devils, the most for any Duke head coach in program history.

Temple took a 13-7 lead in the first half after **Delvon Randall's** 52-yard interception return for a touchdown. The Owls then pushed ahead 27-14 late in the second quarter, but Duke responded with 22-yard touchdown pass from Jones to Rahming to pull within 27-21 by halftime.

	1	2	3	4		Final
Temple	13	14	0	0	=	27
Duke	7	14	21	14	=	56_

Team	Qtr	Time	Play	Drive
DU	1	10:36	Harris 2 run (Wareham kick)	6-77; 2:29
TEM	1	8:43	Russo 15 run (Mobley kick)	5-26; 1:53
TEM	1	5:42	Randall 52 interception return (Mobley kick failed)	
TEM	2	10:25	Ritrovato 1 run (Mobley kick)	10-58; 3:13
DU	2	7:42	Taylor 34 pass from Jones (Wareham kick)	7-70; 2:43
TEM	2	4:26	Yancy 8 pass from Russo (Mobley kick)	9-79; 3:16
DU	2	1:11	Rahming 22 pass from Jones (Wareham kick)	10-75; 3:15
DU	3	11:06	Jones 1 run (Wareham kick)	9-59; 3:54
DU	3	7:28	Rahming 85 pass from Jones (Wareham kick)	2-83; 0:45
DU	3	2:49	Bobo 7 pass from Jones (Wareham kick)	9-68; 3:01
DU	4	14:55	Brown 4 run (Wareham kick)	3-10; 1:22
DU	4	10:16	Koppenhaver 4 pass from Jones (Wareham kick)	7-43; 2:56

	Temple	Duke
First Downs	19	22
Rush-Pass-Penalty	3-15-1	7-15-0
Rushing Attempts-Net Yards	29-53	39-123
Passing CompAttInt	25-46-1	32-44-3
Passing Yards	228	440
Total Offensive Plays-Yards	75-281	83-563
Fumbles-Lost	2-1	1-0
Penalties-Yards	3-35	4-30
Punts-Yards-Average	5-216-43.2	3-122-40.7
Time of Possession	25:53	34:07
Sacks By	3-13	3-20
Third Down / Fourth Down Conversions	6-14/0-3	10-17/2-3
Red Zone	3-3	6-6

RUSHING – Temple: Gardner 7-34, Ritrovato 8-15, Russo 7-12, Jennings 6-12; Duke: Jackson 10-41, Brown 5-19, Holmberg 1-19, Rahming 2-17, Harris 6-16, Deveaux 3-7, Durant 3-4, Carter 2-3, Wolitzer 1-3, Jones 6-(-6).

PASSING - Temple: Russo 25-46-228-1; **Duke:** Jones 30-41-423-2, Harris 2-3-17-1.

RECEIVING — **Temple:** Yancy 5-57, Bryant 4-31, Mack 3-45, Ryan 3-44, Jones 2-17, Yeboah 2-11, Myarick 2-10, Williams 1-13, Gardner 1-3, Ritrovato 1-(-1), Johnson 1-(-2); **Duke:** Rahming 12-240, Lloyd 5-47, Helm 4-23, Taylor 3-56, Jackson 2-7, Harris 1-24, Philyaw-Johnson 1-20, Bobo 1-7, Gray 1-6, Jones 1-6, Koppenhaver 1-4.

TACKLES – Temple: Roche 6-2=8, Randall 7-0=7, Graham-Mobley 4-3=7, Bradley 4-2=6, Franklin 5-0=5, Russell 4-1=5, Thomas 4-0=4, Walls 2-2=4, Jones 2-2=4; **Duke:** Neal 7-1=8, Johnson 5-3=8, Young IV 6-1=7, Hill 1-5=6, Quansah 5-0=5, Jordan 4-1=5, Blackwell 4-1=5, Feamster 4-0=4, Waters 2-1=3, McSwain 2-0=2, Jackson 2-0=2, Tangelo 1-1=2.

Duke 30, UCF 13

Military Bowl • December 28, 2022 • Annapolis, Md.

Sophomore quarterback **Riley Leonard** was named the Military Bowl MVP after rolling up 236 total yards and scoring a pair of rushing touchdowns as Duke capped a nine-win season by beating UCF, 30-13, in the Military Bowl, presented by Peraton.

ACC Coach of the Year **Mike Elko** finished his first season at Duke with a 9-4 record and the program's seventh bowl victory, including a current bowl winning streak of four consecutive.

The nation's second-leading team in turnover margin, Duke was plus-two vs. UCF with a fumble recovery and a game-sealing interception in the game's final seconds by rookie **Chandler Rivers**.

Led by Leonard's two rushing scores, the Blue Devils converted three rushing touchdowns in the game to finish the season with 31, setting a new Duke standard for a single-season.

On defense, Duke matched its season-high in sacks with six to set a Military Bowl record for a single-game.

	1	2	3	4		Final
UCF	7	0	0	6	=	13
Duke	7	13	3	7	=	30

Team	Qtr	Time	Play	Drive
DU	1	7:47	Ja. Moore 14 yard touchdown rush (Pelino Kick)	9-87; 4:46
UCF	1	2:10	Bowser 1 yard touchdown rush (Boomer Kick)	14-75; 5:37
DU	2	6:28	Pelino 22 yard field goal	11-66; 5:11
DU	2	1:54	Leonard 1 yard touchdown rush (Pelino Kick)	7-58; 3:50
DU	2	:00	Pelino 48 yard field goal	9-38; 1:14
DU	3	8:02	Pelino 38 yard field goal	13-54; 6:58
UCF	4	9:03	Bowser 2 yard touchdown rush (Pass Failed)	11-91; 5:07
DU	4	2:29	Leonard 3 yard touchdown rush (Pelino Kick)	7-26; 2:56

	UCF	Duke
First Downs	21	22
Rush-Pass-Penalty	10-11-0	10-10-2
Rushing Attempts-Net Yards	36-128	40-177
Passing CompAttInt	22-35-1	19-29-0
Passing Yards	198	173
Total Offensive Plays-Yards	71-326	69-350
Fumbles-Lost	3-1	0-0
Penalties-Yards	3-27	1-5
Punts-Yards-Average	4-189-47.2	4-171-42.8
Time of Possession	25:32	34:28
Sacks By	0-0	6-45
Third Down / Fourth Down Conversions	5-14/2-4	7-14/0-0
Red Zone	2-3	4-4

RUSHING – Duke: Leonard 10-63, Coleman 7-53, Ja. Moore 12-43, T. Moore 6-16, Waters 3-5, TEAM 2--3;

UCF: Bowser 11-39, Richardson 3-30, Harvey 6-29, Plumlee 14-45, Townsend 2-9, Swoboda 0-0 **PASSING** – **Duke:** Leonard 19-28-173-0;

UCF: Plumlee 21-34-182-1, Harvey 1-16

RECEIVING – **Duke:** Calhoun 6-62, Ja. Moore 1-32, Hagans 4-32, J. Moore 3-13, Pancol 2-12, Finney 1-12, T. Moore 1-8, Coleman 1-2;

UCF: Hudson 5-63, Baker 2-49, Townsend 7-25, Harvey 3-25, Holler 2-18, Plumlee 1-16, Pichardson 2-2

TACKLES - Duke: Dillon 6-3=9, Joiner 4-3=7, Rivers 5-1=6, Johnson 4-2=6, Stinson 2-3=5, Young 4-1=5, Freeman 3-2=5, Mausi 1-3=4, Anthony Jr. 2-2=4, Djungu-Sungu 1-2=3, Smith 1-2=3. Peebles 1-1=2

UCF: Perry 4-6=10, Yates 6-3=9, Thornton 5-2=7, Johnson 4-3=7, Barber 2-3=5, Adams 4-1=5, Celiscar 2-3=5, Henderson 2-1=3, Hunter 2-0=2, Henderson 2-0=2, Martinez 1-1=2, Moore 1-1=2, Alexander 0-2=2

ACC CHAMPIONSHIP GAME SUMMARY

[1] Florida State 45, [20] Duke 7

Dr Pepper ACC Championship Game • December 7, 2013 Bank of America Stadium • Charlotte, N.C. • ABC

Florida State quarterback **Jameis Winston** threw for 330 yards and accounted for four total touchdowns as the top-ranked Seminoles defeated No. 20 Duke 45-7 in the Dr Pepper ACC Football Championship Game at Bank of America Stadium.

Duke freshman **Breon Borders** picked off a pair of Winston passes, becoming the first player in ACC Football Championship Game history with two interceptions. The picks gave Borders four on the year, setting the Duke freshman single-season record.

Duke managed only 239 yards of total offense and was plagued by three turnovers.
Wide receiver **Jamison Crowder** caught a game-high eight passes for 66 yards,

breaking Duke's single-season receiving yards record in the process. The yardage raised Crowder's total to 1,197 receiving yards. His 96 catches are also a Duke single-season record.

Running back **Josh Snead** scored Duke's lone touchdown of the night on a fiveyard run with just over a minute left in the game.

	1	2	3	4		Final
Duke	0	0	0	7	=	7
Florida State	0	17	21	7	=	45

Team	Qtr	Time	Play	Drive
FSU	2	12:36	Benjamin 14 pass from Winston (Aguayo kick)	9-64; 4:03
FSU	2	3:37	Williams 12 run (Aguayo kick)	11-73; 5:01
FSU	2	0:25	Aguayo 45 FG	7-53; 0:58
FSU	3	9:52	Shaw 11 pass from Winston (Aguayo kick)	3-26; 1:01
FSU	3	6:31	Benjamin 54 pass from Winston (Aguayo kick)	5-87; 1:49
FSU	3	2:38	Winston 17 run (Aguayo kick)	4-61; 1:25
FSU	4	7:25	Freeman 7 run (Aguayo kick)	9-92; 4:33
DUKE	4	1:01	Snead 5 run (Martin kick)	14-75; 6:24

	Duke	Florida State
First Downs	15	31_
Rush-Pass-Penalty	6-8-1	13-16-2
Rushing Attempts-Net Yards	31-99	43-239
Passing CompAttInt	21-42-2	19-32-2
Passing Yards	140	330
Total Offensive Plays-Yards	73-239	75-569
Fumbles-Lost	1-1	1-1
Penalties-Yards	3-32	6-65
Punts-Yards-Average	9-375-41.7	4-167-41.8
Time of Possession	30:44	29:16
Sacks By	1-9	2-5
Third Down / Fourth Down Conversions	7-20 / 0-0	6-11 / 0-0
Red Zone	1-1	5-5

RUSHING – Duke: Powell 8-44, Thompson 6-19, Snead 7-17, Duncan 5-16, Crowder 1-4, Connette 1-4, Boone 3-(-5); Florida State: Freeman 18-91, Winston 10-59, Williams 7-55, Wilder 5-25, Stevenson 1-6, Abram 1-2, Green 1-1.

PASSING - Duke: Boone 20-40-2-138, Connette 1-1-0-2, Crowder 0-1-0-0;

Florida State: Winston 19-32-2-330.

RECEIVING – **Duke:** Crowder 8-66, Deaver 4-17, Blakeney 2-22, McCaffrey 2-14, Barnes 2-(-2), Reeves 1-10, Duncan 1-8, Powell 1-5; **Florida State:** Greene 6-67, Benjamin 5-119, Shaw 4-74. O'Leary 3-48. Freeman 1-22.

TACKLES – Duke: Cash 5-3=8, Helton 4-4=8, Ke. Brown 5-0=5, Singleton 4-1=5; Florida State: Jernigan 5-5=10, Tel. Smith 7-1=8, Andrews 5-0=5, Williams 3-1=4.

OVERTIME GAMES (5-7)

OVENTIME	ONINES (3-1)		
Date	Final Score	OT.	Location
	Game-Winning Scoring Play		
November 8, 1997	Clemson 29, Duke 20	1	Clemson, S.C.
	David Richardson 36-yard FG & Ra	him Abdu	Illah 63-yard INT return
October 31, 1998	Vanderbilt 36, Duke 33	2	Nashville, Tenn.
	John Markham 19-yard FG		
September 18, 1999	Northwestern 15, Duke 12	1	Durham, N.C.
	Sam Simmons 27-yard pass from N	lick Kreir	brink
October 9, 1999	Duke 24, Virginia 17	2	Charlottesville, Va.
	Benjamin Watson 7-yard pass from	Spencei	Romine
October 23, 1999	N.C. State 31, Duke 24	1	Durham, N.C.
	Jamie Barnette 7-yard run		
September 13, 2003	Duke 27, Rice 24	1	Durham, N.C.
	Brent Garber 30-yard FG		
November 24, 2007	North Carolina 20, Duke 14	1	Chapel Hill, N.C.
	Greg Little 25-yard rush		
November 1, 2008	Wake Forest 33, Duke 30	1	Winston-Salem, N.C.
	Shane Popham 28-yard FG		
November 1, 2014	[24] Duke 51, Pittsburgh 48	2	Pittsburgh, Pa.
	Thomas Sirk 5-yard run		
October 24, 2015	[23] Duke 45, Virginia Tech 43	4	Blacksburg, Va.
	Erich Schneider 25-yard reception	& Thoma	as Sirk 2-point PAT
December 26, 2015	Duke 44, Indiana 41	1	New York, N.Y.
	Ross Martin 36-yard FG		
October 8, 2022	Georgia Tech 23, Duke 20	1	Atlanta, Ga.
	Gavin Stewart 37-yard FG		

DUKE IN THE AP POLL

1936		1941		1947		1954		1971	
0 19 2	nd	0 13	3rd	0 6	13th	S 20	19th	S 20	20th
0 26 13	3th	0 20	4th	0 13	17th	S 27	7th	S 27	19th
N 2 15	5th	0 27	4th	0 20	15th	0 4	6th	0 4	14th
N 9 13	3th	N 3	4th	0 27	9th	0 11	6th	0 18	19th
N 16 16	6th	N 10	3rd	N 3	13th	0 18	19th		
N 23 11	lth	N 17	3rd	*D 8	19th	0 25	16th	1989	
*N 30 11	lth	N 24	3rd			N 1	11th	N 14	25th
		*D 1	2nd	1948		N 22	20th	N 21	23rd
1937				0 11	18th	*N 29	14th	N 28	20th
	0th	1943		0 18	15th			D 5	20th
	3th	0 4	5th			1955		D 12	20th
	lth	0 11	6th	1949		S 26	16th		
N 8 8	th	0 18	9th	0 3	14th	0 3	13th	1994	
	8th	0 25	8th	0 31	16th	0 10	11th	0 11	25th
*N 29 2	0th	N 1	9th			0 17	5th	0 18	20th
		N 8	7th	1950		0 24	17th	0 25	16th
1938		N 15	6th	0 2	14th	N 7	18th	N 1	23rd
	th	N 22	5th			N 14	20th	N 8	18th
	lth	*N 29	7th	1951		N 21	18th	N 15	24th
	th			01	16th			N 29	25th
	th	1944				1957		D 6	25th
	th	N 6	20th	1952	4011	S 23	7th		
	rd	N 13	10th	S 29	10th	S 30	4th	2013	
	rd	N 20	11th	0 6	6th	07	5th	N 17	25th
*D 5 3	rd	N 27	11th	0 13	5th	0 14	5th	N 24	24th
		*D 4	11th	0 22	6th	0 21	4th	D 1	20th
1939				0 27	6th	0 28	7th	D 8	22nd
	3th_	1945		N 3	12th	N 4	16th	*J 7	23rd
	2th_	0 8	13th	N 17	20th	N 11	11th		
	2th_	0 15	16th	N 24	13th	N 25	16th	2014	
	5th_	0 22	19th	*D 1	16th	*D 2	16th	0 26	24th
	3th_	0 29	18th	1953				N 2	22nd
	th	N 5	16th		10th	1960	4=11	N 9	19th
	th	N 12	20th	S 13	12th	0 24	15th	N 16	25th
	th	N 19	15th	S 28		0 31	13th	201E	
*D 11 8	th	N 26	11th	05	8th	N 7	7th	2015	2546
		*D 3	13th	0 12 0 19	7th 16th	N 14	6th	0 11	25th
1940	011					N 21	11th	0 18	23rd
	8th_	1946	1746	0 26 N 2	13th 10th	*N 28	10th	0 25	22nd
	2th	0 14	17th	N 2	14th	10//		2018	
	2th_	0 21	13th			1961	2011	S 23	22nd
	0th_	0 28	19th	N 16 *N 30	15th 18th	*D 4	20th	3 23	LLIIU
*D 2 18	8th	N 11	20th	N 30	10111			*Final	l noll

*Final poll

HOMECOMING RESULTS (46-51-1)

ПU	MECOMI	NU	KE:
1924	Wake Forest	L	0-32
1925	Wake Forest	L	3-21
1926	Davidson	L	0-20
1927	North Carolina	L	0-18
1928	South Dakota	W	25- 7
1929	Pittsburgh	L	7-52
1930	Virginia	W	32-0
1931	VMI	W	13-0
1932	Maryland	W	34-0
1933	Tennessee	W	10-2
1934	Georgia Tech	W	20-0
1935	Tennessee	W	19-6
1936	Colgate	W	6-0
1937	Tennessee	T	0-0
1938	Georgia Tech	W	6-0
1939	Syracuse	W	33-6
1940	Georgia Tech	W	41-7
1941	Tennessee	W	19-0
1942	Georgia Tech	L	7-26
1943	North Carolina	W	14-7
1944	Georgia Tech	W	19-13
1945	Navy	L L	0-21
1946	Georgia Tech	- L	0-14
1947	Missouri	L	7-28
1948	Georgia Tech	Ĺ	7-19
1949	Virginia Tech	W	55-7
1950	Georgia Tech	W	30-21
1951	Virginia Virginia	- ï	7-30
1952	Georgia Tech		7-28
1953	Purdue	W	20-14
1954	Army		14-28
1955	Pittsburgh	L	7-26
1956	SMU	W	14-6
1957	Maryland	W	14-0
1958	Baylor	w	12-7
1959	Army		6-21
1960	Georgia Tech	W	6-0
1961	Clemson	- ï	7-17
1962	California	W	21-7
1963	Clemson	w	35-30
1964	Georgia Tech		8-21
1965	Clemson	L	2-3
1966	Georgia Tech	ī	7-48
1967	Clemson	L	7-13
1968	Virginia	ī	20-50
1969	North Carolina	W	17-13
1970	Georgia Tech	<u>"</u> _	16-24
1971	N.C. State	W	41-13
1972	Maryland	W	20-14
1973	Tulane	<u>"</u> _	17-24
1713	raidite		11 44

1974	Army	W	33-14
1975	Clemson	W	25-21
1976	Maryland	L	3-30
1977	Clemson	L	11-17
1978	Maryland	L	0-27
1979	Clemson	L	10-28
1980	Georgia Tech	W	17-12
1981	Clemson	L	10-38
1982	Wake Forest	W	46-26
1983	Georgia Tech	W	32-26
1984	Wake Forest	L	16-20
1985	Georgia Tech	L	0-9
1986	Maryland	L	19-27
1987	Georgia Tech	W	48-14
1988	Maryland	L	24-34
1989	N.C. State	W	35-26
1990	Wake Forest	W	57-20
1991	Georgia Tech	L	6-17
1992	Maryland	L	25-27
1993	Georgia Tech	L	14-47
1994	North Carolina	L	40-41
1995	Georgia Tech	L	21-37
1996	Clemson	L	6-13
1997	Navy	W	26-17
1998	Virginia	L	0-24
1999	Vanderbilt	L	14-31
2000	North Carolina	L	21-59
2001	Georgia Tech	L	10-37
2002	Virginia	L	22-27
2003	Wake Forest	L	13-42
2004	The Citadel	W	28-10
2005	Navy	L	21-28
2006	Virginia	L	0-37
2007	Virginia Tech	L	14-43
2008	Miami	L	31-49
2009	N.C. Central	W	49-14
2010	Army	L	21-35
2011	Tulane	W	48-27
2012	Memphis	W	38-14
2013	Troy	W	38-31
2014	Tulane	W	47-13
2015	Boston College	W	9-7
2016	Virginia	L	20-34
2017	Baylor	W	34-20
2018	N.C. Central	W	55-13
2019	Georgia Tech	W	41-23
2020	N/A Due to Covid-1	9 Pande	mic
2021	Pittsburgh	L	29-54
2022	Virginia	W	38-17
	·		

DIIKE VC NATION/	ALLY-RANKED OPPO	NENTC #	
			-146-6 Overall; 10-61-4 vs. Top 10)
1937 N 27 Pittsburgh <i>(18/1)</i> H L 0-10	1959 S 26 Ohio State (-/12) A L 13-14	1986 S 13 Georgia (-/19) A L 7-31	2004 S 25 Maryland (-/23) H L 21-55
N 21 Tittsburgii (10/1/) II E 0 10	0 31 Georgia Tech (-/9) A W 10-7	0 18 Clemson (-/17) A L 3-35	0 23 Virginia (-/14) H L 16-37
1938	N 7 Clemson (-/10) A L 0-6		N 6 Florida State (-/13) A L 7-29
N 26 Pittsburgh (3/4) H W 7-0	1960	1987 0 17 Clemson (-/7) A L 10-17	2005
1939	N 5 Navy (13/4) H W 19-10	O 17 CIEIIISOII (-7/7) A L 10-17	S 10 Virginia Tech (-/7) H L 0-45
J 2 Southern Cal (3/7) N ¹³ L 3-7		1988	S 24 Virginia (-/23) A L 7-38
N 18 North Carolina (13/7) H W 13-3	1961	0 15 Clemson (-/11) A L 17-49	0.8 Miami (-/9) A L 7-52
1942	J 2 Arkansas (10/7) N ²⁰ W 7-6	1989	0 22 Florida State (-/11) H L 24-55
J 1 Oregon State (2/12) H L 16-20	1963	S 16 Tennessee (-/17) A L 6-28	2006
0 17 Colgate (-/9) N ¹¹ W 34-0	N 16 Navy (-/2) H L 25-38	S 30 Clemson (-/7) H W 21-17	S 16 Virginia Tech (-/14) A L 0-36
<u>0 31 Georgia Tech (-/9) H L 7-26</u>	1964	D 28 Texas Tech (20/24) N ²³ L 21-49	N 11 Boston College (-/22) A L 7-28 N 18 Georgia Tech (-/18) A L 21-49
1943	0 31 Georgia Tech (-/8) H L 8-21	1990	N 18 Georgia Tech (-/18) A L 21-49
0 9 Navy (5/4) N ¹⁴ L 13-14		S 22 Virginia (-/10) H L 0-59	2007
10.4.4	1966	S 29 Clemson (-/19) A L 7-26	0 13 Virginia Tech (-/12) H L 14-43
1944 0 14 Navy (-/6) N ¹⁴ L 0-7	0 29 Georgia Tech (-/6) H L 7-48 N 12 Notre Dame (-/1) A L 0-64	0 27 Georgia Tech (-/16) A L 31-48	N 3 Clemson (-/25) H L 10-47
0 21 Army (-/2) N ¹⁵ L 7-27	NE Notice Banic (71) N E 001	1991	2009
N 4 Georgia Tech (-/5) H W 19-13	1967	N 16 N.C. State (-/24) H L 31-32	S 19 Kansas (-/22) A L 16-44
N 11 Wake Forest (20/12) H W 34-0	0 28 N.C. State (-/5) A L 7-28	N 30 Clemson (-/13) N ²⁴ L 21-33	0 3 Virginia Tech (-/6) H L 26-34 N 14 Georgia Tech (-/7) H L 10-49
1945	1970	1992	N 21 Miami (-/20) A L 16-34
0 27 Army (19/1) N ¹⁵ L 13-48	0 3 Ohio State (-/1) A L 10-34	S 5 Florida State (-/4) A L 21-48	
10.44	0 10 West Virginia (-/11) A W 21-13	S 26 Virginia (-/14) H L 28-55	2010
1946 0 26 Army (13/1) N ¹⁵ L 0-19	1971	0 17 Clemson (-/19) A L 6-21 N 14 N.C. State (-/14) A L 27-45	S 18 Alabama (-/1) H L 13-62 0 23 Virginia Tech (-/23) A L 7-44
N 2 Georgia Tech (19/16) H L 0-14	S 18 South Carolina (-/19) H W 28-12	N 21 North Carolina (-/21) H L 28-31	O ES Virginia leen (723) A E 1 44
N 9 Wake Forest (-/13) H W 13-0	0 2 Stanford (19/10) A W 9-3		2011
N 23 North Carolina (-/14) A L 7-22	1972	1993 S 4 Florida State (-/1) H L 7-45	S 10 Stanford (-/6) H L 14-44 0 29 Virginia Tech (-/15) H L 10-14
1947	S 9 Alabama (-/7) N ²³ L 12-35	S 25 Virginia (-/22) A L 0-35	0 29 Virgilia lecti (7/5) H L 10-14
0 25 Wake Forest (15/11) A W 13-6	S 16 Washington (-/12) A L 6-14	0 2 Tennessee (-/11) A L 19-52	2012
N 1 Georgia Tech (9/6) A L 0-7	S 23 Stanford (-/19) H L 6-10	N 6 N.C. State (-/22) H W 21-20	S 8 Stanford (-/25) A L 13-50
10.40	N 18 North Carolina (-/16) A L 0-14	N 26 North Carolina (-/13) A L 24-38	0 27 Florida State (-/11) A L 7-48 N 3 Clemson (-/10) H L 20-56
1948 0 30 Georgia Tech (-/6) H L 7-19	1973	1994	N 3 Clemson (-/10) H L 20-56
N 6 Wake Forest (-/18) H L 20-27	S 15 Tennessee (-/9) A L 17-21	0 29 Florida State (16/9) A L 20-59	2013
N 20 North Carolina (-/5) A L 0-20	0 13 Tulane (-/18) H L 17-24	N 5 Virginia (23/13) H W 28-25	0 26 Virginia Tech (-/16) A W 13-10
1951	N 17 N.C. State (-/20) H L 3-21	1995	N 16 Miami (-/24) H W 48-30 D 7 Florida State (20/1) N ⁸ L 7-45
0 6 Tennessee (-/3) A L 0-26	1974	S 2 Florida State (-/1) N ²⁵ L 26-70	D 7 Florida State (20/1) N ⁸ L 7-45 D 31 Texas A&M (22/20) N ⁴ L 48-52
N 3 Georgia Tech (-/5) A T 14-14	S 14 N.C. State (-/16) A L 21-35	S 23 Maryland (-/24) A L 28-41	B ST TEXAS NAM (EL/LO) TO SE
	0 26 Florida (-/12) A L 13-30	0 14 Virginia (-/19) A L 30-44	2014
1952	N 16 Maryland (-/13) N° L 13-56	N 11 Clemson (-/24) A L 17-34	0 11 Georgia Tech (-/22) A W 31-25
0 4 Tennessee (10/11) H W 7-0 0 25 Virginia (6/9) A W 21-7	1975	1996	D 27 Arizona State (-/15) N ²⁶ L 31-36
N 1 Georgia Tech (6/4) H L 7-28	S 12 Southern Cal (-/4) A L 7-35	S 7 Florida State (-/3) A L 7-44	2015
	0 25 Florida (-/12) A L 16-24	N 2 Virginia (-/16) H L 3-27	S 19 Northwestern (-/23) H L 10-19
1953	107/	N 23 North Carolina (-/13) H L 10-27	S 26 Georgia Tech (-/20) H W 34-20 N 11 North Carolina (-/21) A L 31-66
N 21 Georgia Tech (15/12) A L 10-13	1976 0 2 Pittsburgh <i>(-/2)</i> H L 31-44	1997	N 11 North Carolina (-/21) A L 31-66
1954	0 23 Maryland (-/6) H L 3-30	0 11 Florida State (-/4) H L 27-51	2016
0 9 Purdue (6/5) A T 13-13		N 22 North Carolina (-/8) A L 14-50	0 14 Louisville (-/7) A L 14-24
0 16 Army (6/18) H L 14-28	1977	1000	N 5 Virginia Tech (-/23) H L 21-24
N 6 Navy (11/19) N° L 7-40	S 17 Michigan (-/1) A L 9-21 N 19 North Carolina (-/18) H L 3-16	1998 S 19 Florida State (-/11) A L 13-62	N 10 North Carolina (-/15) H W 28-27
1955	N I North Carolina (710) II E 5 10	S 26 Virginia (-/11) H L 0-24	2017
0 15 Ohio State (11/14) A W 20-14	1978		S 29 Miami (-/14) H L 6-31
0 29 Georgia Tech (17/12) A L 0-27 N 5 Navy (-/9) N¹4 T 7-7	S 30 Michigan (-/4) A L 0-52 0 28 Maryland (-/5) H L 0-27	1999	0 28 Virginia Tech (-/13) A L 3-24
N 5 Navy (-/9) N ¹⁴ T 7-7	0 28 Maryland (-/5) H L 0-27	0 2 Florida State (-/1) N ²¹ L 23-51 0 16 Georgia Tech (-/8) H L 31-38	2018
1956	1979	o to designate entity of the E St SO	N 17 Clemson (-/2) A L 6-35
0 6 Tennessee (-/9) H L 20-33	N 10 Wake Forest (-/20) A L 14-17	2000	
0 13 SMU (-/19) H W 14-6	1000	S 30 Clemson (-/7) H L 22-52	2019
0 20 Pittsburgh (-/16) N° L 14-27 N 3 Georgia Tech (-/2) H L 0-7	1980 S 20 Auburn (-/19) A L 28-35	0 14 Florida State (-/7) A L 14-63	A 31 Alabama (-/2) N L 3-42 N 9 Notre Dame (-/15) H L 7-38
N 10 Navy (-/12) H T 7-7	0 11 South Carolina (-/17) A L 7-20	2001	Notic Ballic (713) 11 E 1 30
	N 22 North Carolina (-/15) A L 21-44	S 1 Florida State (-/6) H L 13-55	2020
1957	1001	S 22 Northwestern (-/16) H L 7-44	S 12 Notre Dame (-/10) A L 13-27
0 12 Rice (5/15) A W 7-6 0 26 N.C. State (4/11) A T 14-14	1981 S 12 Ohio State (-/11) A L 13-34	0 6 Georgia Tech (-/17) H L 10-37 0 20 Maryland (-/12) A L 17-59	D 5 Miami (-/9) H L 0-48
N 9 Navy (16/7) N ¹⁴ T 6-6	0 17 Clemson (-/6) H L 10-38	5 2 3 maryiana (//L/ A L 11 37	2022
N 16 Clemson (11/14) H W 7-6	N 21 North Carolina (-/15) H L 10-31	2002	0 30 Wake Forest (-/13) A L 7-45
1050	1982	S 21 Florida State (-/5) A L 17-48	See made 102 for married site trees
1958 J 1 Oklahoma <i>(16/4)</i> N ¹⁹ L 21-48	0 16 Clemson (-/20) A L 14-49	0 19 N.C. State (-/13) A L 22-24	See page 103 for neutral site key
0 18 Notre Dame (-/12) A L 7-9	O TO OTCHISOTI (720) A L 17 47	2003	
N 8 LSU (-/1) A L 18-50	1983	A 30 Virginia (-/18) A L 0-27	
N 22 North Carolina (-/17) A W 7-6	01 Miami (-/15) H L 17-56	S 27 Florida State (-/6) H L 7-56	
	0 22 Maryland (-/15) A L 3-38	N 1 Tennessee (-/19) A L 6-23	

DUKE WHEN NATIONALLY-RANKED (AP Poll)

102	. 12.	.E 1	n.,,	rall)
17/-	4.7			Idiii

936					1947				
24	Tennessee (2/-)	Α	L	13-15	0 11	Navy (13/-)	N ¹⁴	Т	14-14
31	Washington & Lee (13/-)	N ²	W	51-0	0 18	Maryland (17/-)	Н	W	19-7
7	Wake Forest (15/-)	Α	W	20-0	0 25	Wake Forest (15/11)	Α	W	13-6
14	North Carolina (13/-)	A	W	27-7	N 1	Georgia Tech (9/6)	A	L	0-7
26	N.C. State (11/-)	H	W	13-0	N 8	Missouri (13/-)	H	Ŀ	7-28
20	N.C. State (II/-)	п	VV	13-0	N 22	North Carolina (13/-)	<u>п</u>	L	0-21
37									
23	Colgate (10/-)	A	W	13-0	1948				
30	Washington & Lee (13/-)	N ²	W	43-0	0 16	Maryland (18/-)	N ¹⁷	W	13-12
6	Wake Forest (11/-)	Н	W	67-0	0 23	Virginia Tech (15/-)	N ¹⁸	W	7-0
13	North Carolina (8/-)	Н	L	6-14					
27	Pittsburgh (18/1)	Н	L	0-10	1949				
					8 0	Navy (14/-)	Α	L	14-28
38					N 5	Wake Forest (16/-)	Н	L	7-27
22	Wake Forest (9/-)	N ¹²	W	7-0					
29	North Carolina (11/-)	Α	W	14-0	1950				
12	Syracuse (7/-)	Α	W	21-0	S 23	South Carolina (16/-)	Α	W	14-0
19	N.C. State (4/-)	Н	W	7-0	S 30	Pittsburgh (16/-)	Н	W	28-14
26	Pittsburgh (3/4)	Н	W	7-0	0 7	Tennessee (14/-)	Н	L	7-28
39	Couthorn Cal (2/7)	M113		2.7	1952	Washington Class (24)	U	W	24.0
2	Southern Cal (3/7)	N ¹³	L	3-7	S 20	Washington & Lee (19/-)		W	34-0
21	Syracuse (13/-)	<u>H</u>	W	33-6	S 26	SMU (19/-)	_A	W	14-7
28	Wake Forest (12/-)	<u>H</u>	W	6-0	0 4	Tennessee (10/11)	H	W	7-0
4	Georgia Tech (12/-)	Α	W	7-6	0 11	South Carolina (6/-)	Α	W	33-7
11	VMI (15/-)	Α	W	20-7	0 18	N.C. State (5/-)	Α	W	57-0
18	North Carolina (13/7)	Н	W	13-3	0 25	Virginia (6/9)	Α	W	21-7
25	N.C. State (8/-)	Α	W	28-0	N 1	Georgia Tech (6/4)	Н	L	7-28
				_	N 8	Navy (12/-)	Н	L	6-16
40					N 22	North Carolina (20/-)	Α	W	34-0
2	Georgia Tech (19/-)	Н	W	41-7					
9	Davidson (12/-)	Α	W	46-13	1953				
16	North Carolina (12/-)	Α	L	3-6	S 19	South Carolina (10/-)	Α	W	20-7
30	Pittsburgh (20/-)	Н	W	12-7	S 26	Wake Forest (10/-)	Н	W	19-0
					0 3	Tennessee (12/-)	Α	W	21-7
41					0 10	Purdue (8/-)	H	W	20-14
18	Colgate (3/-)	Н	W	27-14	0 17	Army (7/-)	N ¹⁵	- L	13-14
25	Pittsburgh (4/-)	Ä	W	27-14	0 24	N.C. State (16/-)	H	w	31-0
1	Georgia Tech (4/-)	A	W	14-0	0 31	Virginia (13/-)	N ⁹	W	48-6
<u>. </u>	Davidson (4/-)	A	W	56-0	N 7	Navy (10/-)	N ¹⁴	- <u>''</u> -	0-0
15	North Carolina (3/-)	H	W	20-0	N 21	Georgia Tech (15/12)	A	<u> </u>	10-13
22	N.C. State (3/-)	<u>п</u>	W	55-6	11 41	ocorgia icui (13/12)	Λ		10 13
	11.0. Juic (J/-)	-п	17	JJ 0	1954				
42					S 25	Pennsylvania (19/-)	Α	W	52-0
- <u>-</u>	Oregon State (2/12)	Н	L	16-20	02	Tennessee (7/-)	H	W	7-6
	oregon state (4/14)	-11		10 20	0.9	Purdue (6/5)	A	T	13-13
43					0 16		H	<u> </u>	14-28
	Name (E/A)	N114		12.14		Army (6/18)			
9	Navy (5/4)	N ¹⁴	L	13-14	0 23	N.C. State (19/-)	A	W	21-7
16	North Carolina (6/-)	<u>H</u>	W	14-7	0 30	Georgia Tech (16/-)	H	W	21-20
30	Georgia Tech (8/-)	Α_	W	14-7	N 6	Navy (11/19)	N ⁹	L	7-40
6	N.C. State (9/-)	Α_	W	75-0	N 27	North Carolina (20/-)	Α	W	47-12
13 20	Virginia (7/-)	H	W	49-0	1055				
20	North Carolina (6/-)	A	W	27-6	1955 J 1	Nebraska (14/-)	N ¹⁹	W	34-7
44					01	Tennessee (16/-)	A	W	21-0
 1	Wake Forest (20/12)	Н	W	34-0	0.8	William & Mary (13/-)	H	W	47-7
18	South Carolina (10/-)	A	W	34-7	0 15	Ohio State (11/14)	A	W	20-14
	North Carolina (11/-)								
25_	NOT LIT CATOLINA (II/-)	Α	W	33-0	0 22	Pittsburgh (5/-)	<u>H</u>	_ <u>L</u> _	7-26
4-					0 29	Georgia Tech (17/12)	_A_	L	0-27
45				20.5	N 12	South Carolina (18/-)	A	W	41-7
_	Alabama (11/-)	N ¹⁶	W	29-26	N 19	Wake Forest (20/-)	Н	W	14-0
13	Wake Forest (13/-)	A	W	26-19					
27	Army (19/1)	N ¹⁵	L	13-48	1956				
3	Georgia Tech (18/-)	Α	W	14-6	S 22	South Carolina (16/-)	Α	L	0-7
10	N.C. State (16/-)	Н	W	26-13					
24	North Carolina (15/-)	Н	W	14-7	1957				
					S 21	South Carolina (10/-)	Α	W	26-14
46					S 28	Virginia (7/-)	Н	W	40-0
19	Richmond (12/-)	Н	W	41-0	0 5	Maryland (4/-)	Н	W	14-0
26	Army (13/1)	N ¹⁵	L	0-19	0 12	Rice (5/15)	A	W	7-6
2	Georgia Tech (19/16)	H	L	0-14	0 19	Wake Forest (5/-)	H	W	34-7
16	South Carolina (20/-)		W	39-0	0 26	N.C. State (4/11)	A	T	14-14
0	Journ Carollila (20/-)	М	YY	39-0					
					N 2	Georgia Tech (7/-)	A N ¹⁴	_ <u>L</u>	0-13
					N 9	Navy (16/7)	N'4	T	6-6

 N 9
 Navy (16/7)
 NI¹⁴
 T
 6-6

 N 16
 Clemson (11/14)
 H
 W
 7-6

 N 23
 North Carolina (11/-)
 H
 L
 13-21

1960	1958				
1960 0 29 Georgia Tech (15/-) H W 6-0 N 5 Navy (13/4) H W 19-10 N 12 Wake Forest (7/-) A W 34-7 N 19 North Carolina (6/-) A L 6-7 D 3 UCLA (10/-) A L 6-27 1961 J 2 Arkansas (10/7) N ²⁰ W 7-6 1962 S 22 Southern Cal (8/-) A L 7-14 1971 S 25 Virginia (20/-) A W 28-0 O 2 Stanford (19/10) A W 9-3 O 9 Clemson (14/-) N ⁹ L 0-3 O 23 Navy (10/-) A L 14-15 1989 D 28 Texas Tech (20/24) N ²³ L 21-49 1994 O 15 Clemson (25/-) H W 19-13 O 22 Wake Forest (20/-) A W 51-26 O 29 Florida State (16/9) A L 20-59 N 5 Virginia (23/13) H W 28-25 N 12 N.C. State (19/-) A L 23-24 N 19 North Carolina (25/-) H L 40-41 1995 J 2 Wisconsin (25/-) N ²² L 20-34 2013 N 23 Wake Forest (25/-) A U 23-24 N 19 North Carolina (25/-) H L 40-41 1995 J 2 Wisconsin (25/-) N ²² L 20-34 2013 N 23 Wake Forest (25/-) N U 28-21 N 30 North Carolina (24/-) A W 27-25 D 7 Florida State (20/1) N ⁸ L 7-45 D 31 Texas A&M (22/20) N ⁴ L 48-52 2014 N 1 Pittsburgh (24/-) A W 27-10 N 15 Virginia Tech (19/-) H L 16-17 2015 O 24 Virginia Tech (19/-) H L 16-17		Oklahoma (16/4)	N ¹⁹	L	21-48
0 29 Georgia Tech (15/-) H W 6-0 N 5 Navy (13/4) H W 19-10 N 12 Wake Forest (7/-) A W 34-7 N 19 North Carolina (6/-) A L 6-7 D 3 UCLA (10/-) A L 6-27 1961 J 2 Arkansas (10/7) N²0 W 7-6 1962 S 22 Southern Cal (8/-) A L 7-14 1971 5 25 Virginia (20/-) A W 28-0 0 2 Stanford (19/10) A W 9-3 0 9 Clemson (14/-) N³ L 0-3 0 9 Clemson (25/-) A L 14-15 1989 D 28 Texas Tech (20/24) N²3 L 21-49 1994 O 15 Clemson (25/-) H W 19-13 0 22 Wake Forest (20/-) A W <	•	V		_	
N 5 Navy (13/4)	1960				
N 12	0 29	Georgia Tech (15/-)	Н	W	6-0
N 12	N 5		Н	W	19-10
D 3 UCLA (10/-) A L 6-27 1961 J 2 Arkansas (10/7) N²0 W 7-6 1962 S 22 Southern Cal (8/-) A L 7-14 1971 S 25 Virginia (20/-) A W 28-0 0 2 Stanford (19/10) A W 9-3 0 9 Clemson (14/-) N³ L 0-3 0 23 Navy (10/-) A L 14-15 1989 D 28 Texas Tech (20/24) N²3 L 21-49 1994 O 15 Clemson (25/-) H W 19-13 0 22 Wake Forest (20/-) A W 51-26 0 29 Florida State (16/9) A L 20-59 N 5 Virginia (23/13) H W 28-25 N 12 N.C. State (19/-) A L 23-24 N 19 North Carolina (25/-) H L 20-34 2013	N 12		Α	W	34-7
D 3 UCLA (10/-) A L 6-27 1961 J 2 Arkansas (10/7) N²0 W 7-6 1962 S 22 Southern Cal (8/-) A L 7-14 1971 S 25 Virginia (20/-) A W 28-0 0 2 Stanford (19/10) A W 9-3 0 9 Clemson (14/-) N³ L 0-3 0 23 Navy (10/-) A L 14-15 1989 D 28 Texas Tech (20/24) N²3 L 21-49 1994 O 15 Clemson (25/-) H W 19-13 0 22 Wake Forest (20/-) A W 51-26 0 29 Florida State (16/9) A L 20-59 N 5 Virginia (23/13) H W 28-25 N 12 N.C. State (19/-) A L 23-24 N 19 North Carolina (25/-) H L 20-34 2013	N 19	North Carolina (6/-)	Α	L	6-7
J 2				L	
J 2					
1962 S 222 Southern Cal (8/-) A L 7-14 1971 S 25 Virginia (20/-) A W 28-0 0 2 Stanford (19/10) A W 9-3 0 9 Clemson (14/-) N³ L 0-3 0 23 Navy (10/-) A L 14-15 1989 D 28 Texas Tech (20/24) N²3 L 21-49 1994 O 15 Clemson (25/-) H W 19-13 0 22 Wake Forest (20/-) A W 51-26 0 29 Florida State (16/9) A L 20-59 N 5 Virginia (23/13) H W 28-25 N 12 N.C. State (19/-) A L 23-24 N 19 North Carolina (25/-) H L 40-41 1995 J 2 Wisconsin (25/-) N²2 L 20-34 2013 N 23 Wake Forest (25/-) A W 27-25 D 7 Florida State (20/1) N³ L 7-45 D 31 Texas A&M (22/20) N⁴ L 48-52 2014 N 1 Pittsburgh (24/-) A W 27-10 N 15 Virginia Tech (19/-) H L 16-17 2015 O 24 Virginia Tech (23/-) A A401 W 45-43 0 31 Miami (22/-) H L 27-30 2018	1961				
S 22 Southern Cal (8/-) A L T-14 1971 S 25	J 2	Arkansas (10/7)	N^{20}	W	7-6
S 22 Southern Cal (8/-) A L T-14 1971 S 25					
1971 S 25	1962				
S	S 22	Southern Cal (8/-)	Α	L	7-14
S					
0 2 Stanford (19/10) A W 9-3 0 9 Clemson (14/-) N³ L 0-3 0 23 Navy (10/-) A L 14-15 1989 D 28 Texas Tech (20/24) N²³ L 21-49 1994 0 15 Clemson (25/-) H W 19-13 0 22 Wake Forest (20/-) A W 51-26 0 29 Florida State (16/9) A L 20-59 N 5 Virginia (23/13) H W 28-25 N 12 N.C. State (19/-) A L 23-24 N 19 North Carolina (25/-) H L 40-41 1995 J 2 Wisconsin (25/-) N²²² L 20-34 2013 N 23 Wake Forest (25/-) N²²² L 20-34 2013 N 23 Wake Forest (25/-) A W 28-21	1971				
0 9 Clemson (14/-) N³ L 0-3 0 23 Navy (10/-) A L 14-15 1989 D 28 Texas Tech (20/24) N²³ L 21-49 1994 0 15 Clemson (25/-) H W 19-13 0 22 Wake Forest (20/-) A W 51-26 0 29 Florida State (16/9) A L 20-59 N 5 Virginia (23/13) H W 28-25 N 12 N.C. State (19/-) A L 23-24 N 19 North Carolina (25/-) H L 40-41 1995 J 2 Wisconsin (25/-) N²²² L 20-34 2013 N 23 Wake Forest (25/-) A W 28-21 N 30 North Carolina (24/-) A W 27-25 D 7 Florida State (20/1) N³ L 7-45 D 31 Texa	S 25	Virginia (20/-)	Α	W	28-0
1989 A L 14-15 1989 D 28 Texas Tech (20/24) N²³ L 21-49 1994 0 15 Clemson (25/-) H W 19-13 0 22 Wake Forest (20/-) A W 51-26 0 29 Florida State (16/9) A L 20-59 N 5 Virginia (23/13) H W 28-25 N 12 N.C. State (19/-) A L 23-24 N 19 North Carolina (25/-) H L 40-41 1995 J Wisconsin (25/-) N²² L 20-34 2013 N Wisconsin (25/-) N²² L 20-34 2013 N Wisconsin (25/-) N²² L 20-34 2013 N Wisconsin (25/-) A W 28-21 N N Wisconsin (25/-) A W 27-25 D 7 Florida State (20/1) N³ L 7-45	0 2	Stanford (19/10)	Α	W	9-3
1989 D 28 Texas Tech (20/24) N ²³ L 21-49 1994 O 15 Clemson (25/-) H W 19-13 0 22 Wake Forest (20/-) A W 51-26 0 29 Florida State (16/9) A L 20-59 N 5 Virginia (23/13) H W 28-25 N 12 N.C. State (19/-) A L 23-24 N 19 North Carolina (25/-) H L 40-41 1995 J 2 Wisconsin (25/-) N ²² L 20-34 2013 N 23 Wake Forest (25/-) A W 28-21 N 30 North Carolina (24/-) A W 27-25 D 7 Florida State (20/1) N ⁸ L 7-45 D 31 Texas A&M (22/20) N ⁴ L 48-52 2014 N 1 Pittsburgh (24/-) A W 27-10 N 15 Virginia Tech (19/-) H L 16-17 2015 O 24 Virginia Tech (23/-) A ^{40T} W 45-43 O 31 Miami (22/-) H L 27-30 2018	0 9	Clemson (14/-)	N ⁹	L	0-3
D 28 Texas Tech (20/24) N ²³ L 21-49 1994 0 15 Clemson (25/-) H W 19-13 0 22 Wake Forest (20/-) A W 51-26 0 29 Florida State (16/9) A L 20-59 N 5 Virginia (23/13) H W 28-25 N 12 N.C. State (19/-) A L 23-24 N 19 North Carolina (25/-) H L 40-41 1995 J 2 Wisconsin (25/-) N ²² L 20-34 2013 N 23 Wake Forest (25/-) A W 28-21 N 30 North Carolina (24/-) A W 27-25 D 31 Texas A&M (22/20) N ⁴ L 48-52 2014 N 1 Pittsburgh (24/-) A W 27-10 N 15 Virginia Tech (19/-) H L 16-17 2015 0 24 Virginia Tech (23/-) A A ^{40T} W 45-43 0 31 Miami (22/-) H L 27-30 2018	0 23	Navy (10/-)	Α	L	14-15
D 28 Texas Tech (20/24) N ²³ L 21-49 1994 0 15 Clemson (25/-) H W 19-13 0 22 Wake Forest (20/-) A W 51-26 0 29 Florida State (16/9) A L 20-59 N 5 Virginia (23/13) H W 28-25 N 12 N.C. State (19/-) A L 23-24 N 19 North Carolina (25/-) H L 40-41 1995 J 2 Wisconsin (25/-) N ²² L 20-34 2013 N 23 Wake Forest (25/-) A W 28-21 N 30 North Carolina (24/-) A W 27-25 D 31 Texas A&M (22/20) N ⁴ L 48-52 2014 N 1 Pittsburgh (24/-) A W 27-10 N 15 Virginia Tech (19/-) H L 16-17 2015 0 24 Virginia Tech (23/-) A A ^{40T} W 45-43 0 31 Miami (22/-) H L 27-30 2018					
1994 0 15	1989				
O 15	D 28	Texas Tech (20/24)	N^{23}	L	21-49
O 15					
0 22 Wake Forest (20/-) A W 51-26 0 29 Florida State (16/9) A L 20-59 N 5 Virginia (23/13) H W 28-25 N 12 N.C. State (19/-) A L 23-24 N 19 North Carolina (25/-) H L 40-41 1995 J 2 Wisconsin (25/-) N²² L 20-34 2013 N 23 Wake Forest (25/-) A W 28-21 N 30 North Carolina (24/-) A W 27-25 D 7 Florida State (20/1) N³ L 7-45 D 31 Texas A&M (22/20) N⁴ L 48-52 2014 N 1 Pittsburgh (24/-) A²01 W 51-48 N 8 Syracuse (22/-) A W 27-10 N 15 Virginia Tech (19/-) H L 16-17 2015 0 24	1994				
0 29 Florida State (16/9) A L 20-59 N 5 Virginia (23/13) H W 28-25 N 12 N.C. State (19/-) A L 23-24 N 19 North Carolina (25/-) H L 40-41 1995 J 2 Wisconsin (25/-) N²² L 20-34 2013 N 23 Wake Forest (25/-) A W 28-21 N 30 North Carolina (24/-) A W 27-25 D 7 Florida State (20/1) N³ L 7-45 D 31 Texas A&M (22/20) N⁴ L 48-52 2014 N 1 Pittsburgh (24/-) A W 27-10 N 15 Virginia Tech (19/-) H L 16-17 2015 0 24 Virginia Tech (23/-) A ^{40T} W 45-43 0 31 Miami (22/-) H L 27-30	0 15	Clemson (25/-)	Н	W	19-13
N 5 Virginia (23/13) H W 28-25 N 12 N.C. State (19/-) A L 23-24 N 19 North Carolina (25/-) H L 40-41 1995 J 2 Wisconsin (25/-) N ²² L 20-34 2013 N 23 Wake Forest (25/-) A W 28-21 N 30 North Carolina (24/-) A W 27-25 D 7 Florida State (20/1) N ⁸ L 7-45 D 31 Texas A&M (22/20) N ⁴ L 48-52 2014 N 1 Pittsburgh (24/-) A W 27-10 N 15 Virginia Tech (19/-) H L 16-17 2015 0 24 Virginia Tech (23/-) A ^{40T} W 45-43 0 31 Miami (22/-) H L 27-30	0 22	Wake Forest (20/-)	Α	W	51-26
N12	0 29	Florida State (16/9)	Α	L	20-59
N 19	N 5	Virginia (23/13)	Н	W	28-25
1995 J 2 Wisconsin (25/-) N ²² L 20-34 2013 N 23 Wake Forest (25/-) A W 28-21 N 30 North Carolina (24/-) A W 27-25 D 7 Florida State (20/1) N ⁸ L 7-45 D 31 Texas A&M (22/20) N ⁴ L 48-52 2014 N 1 Pittsburgh (24/-) A W 27-10 N 15 Virginia Tech (19/-) H L 16-17 2015 0 24 Virginia Tech (23/-) A ^{40T} W 45-43 0 31 Miami (22/-) H L 27-30	N 12	N.C. State (19/-)	Α	L	23-24
N 23	N 19	North Carolina (25/-)	Н	L	40-41
N 23					
2013 N 23 Wake Forest (25/-) A W 28-21 N 30 North Carolina (24/-) A W 27-25 D 7 Florida State (20/1) N ⁸ L 7-45 D 31 Texas A&M (22/20) N ⁴ L 48-52 2014 N 1 Pittsburgh (24/-) A ^{20T} W 51-48 N 8 Syracuse (22/-) A W 27-10 N 15 Virginia Tech (19/-) H L 16-17 2015 0 24 Virginia Tech (23/-) A ^{40T} W 45-43 0 31 Miami (22/-) H L 27-30	1995				
N 23 Wake Forest (25/-) A W 28-21 N 30 North Carolina (24/-) A W 27-25 D 7 Florida State (20/1) N ⁸ L 7-45 D 31 Texas A&M (22/20) N ⁴ L 48-52 2014 N 1 Pittsburgh (24/-) A ^{20T} W 51-48 N 8 Syracuse (22/-) A W 27-10 N 15 Virginia Tech (19/-) H L 16-17 2015 0 24 Virginia Tech (23/-) A ^{40T} W 45-43 0 31 Miami (22/-) H L 27-30 2018	J 2	Wisconsin (25/-)	N ²²	L	20-34
N 23 Wake Forest (25/-) A W 28-21 N 30 North Carolina (24/-) A W 27-25 D 7 Florida State (20/1) N ⁸ L 7-45 D 31 Texas A&M (22/20) N ⁴ L 48-52 2014 N 1 Pittsburgh (24/-) A ^{20T} W 51-48 N 8 Syracuse (22/-) A W 27-10 N 15 Virginia Tech (19/-) H L 16-17 2015 0 24 Virginia Tech (23/-) A ^{40T} W 45-43 0 31 Miami (22/-) H L 27-30 2018					
N 30 North Carolina (24/-) A W 27-25 D 7 Florida State (20/1) N³ L 7-45 D 31 Texas A&M (22/20) N⁴ L 48-52 2014 N 1 Pittsburgh (24/-) A²0T W 51-48 N 8 Syracuse (22/-) A W 27-10 N 15 Virginia Tech (19/-) H L 16-17 2015 0 24 Virginia Tech (23/-) A⁴0T W 45-43 0 31 Miami (22/-) H L 27-30 2018	2013				
D 7 Florida State (20/1) N8 L 7-45 D 31 Texas A&M (22/20) N4 L 48-52 2014 N1 Pittsburgh (24/-) A ^{20T} W 51-48 N 8 Syracuse (22/-) A W 27-10 N 15 Virginia Tech (19/-) H L 16-17 2015 D 24 Virginia Tech (23/-) A ^{40T} W 45-43 D 31 Miami (22/-) H L 27-30			Α	W	28-21
2014 N4 L 48-52 2014 N1 Pittsburgh (24/-) A ^{20T} W 51-48 N 8 Syracuse (22/-) A W 27-10 N 15 Virginia Tech (19/-) H L 16-17 2015 O 24 Virginia Tech (23/-) A ^{40T} W 45-43 0 31 Miami (22/-) H L 27-30 2018				W	
2014 N1 Pittsburgh (24/-) A ^{20T} W 51-48 N 8 Syracuse (22/-) A W 27-10 N 15 Virginia Tech (19/-) H L 16-17 2015 0 24 Virginia Tech (23/-) A ^{40T} W 45-43 0 31 Miami (22/-) H L 27-30	D 7	Florida State (20/1)	N ⁸	L	7-45
N1 Pittsburgh (24/-) A ²⁰⁷ W 51-48 N 8 Syracuse (22/-) A W 27-10 N 15 Virginia Tech (19/-) H L 16-17 2015 Triginia Tech (23/-) A ⁴⁰⁷ W 45-43 0 31 Miami (22/-) H L 27-30 2018	D 31	Texas A&M (22/20)	N ⁴	L	48-52
N1 Pittsburgh (24/-) A ²⁰⁷ W 51-48 N 8 Syracuse (22/-) A W 27-10 N 15 Virginia Tech (19/-) H L 16-17 2015 Triginia Tech (23/-) A ⁴⁰⁷ W 45-43 0 31 Miami (22/-) H L 27-30 2018					
N 8 Syracuse (22/-) A W 27-10 N 15 Virginia Tech (19/-) H L 16-17 2015 5 4 Virginia Tech (23/-) A407 W 45-43 0 31 Miami (22/-) H L 27-30 2018	2014				
N 15 Virginia Tech (19/-) H L 16-17 2015 0 24 Virginia Tech (23/-) A ^{40T} W 45-43 0 31 Miami (22/-) H L 27-30 2018	N 1	Pittsburgh (24/-)	A ^{20T}		
2015 0 24 Virginia Tech (23/-) A ^{40T} W 45-43 0 31 Miami (22/-) H L 27-30 2018	N 8	Syracuse (22/-)	Α	W	27-10
0 24 Virginia Tech (23/-) A ⁴⁰⁷ W 45-43 0 31 Miami (22/-) H L 27-30 2018	N 15	Virginia Tech (19/-)	Н	L	16-17
0 24 Virginia Tech (23/-) A ⁴⁰⁷ W 45-43 0 31 Miami (22/-) H L 27-30 2018					
0 31 Miami (22/-) H L 27-30 2018					
2018			A ^{40T}	W	
====	0 31	Miami (22/-)	Н	L	27-30
====					
S 29 Virginia Tech (22/-) H L 14-31					
	S 29	Virginia Tech (22/-)	Н	L	14-31

See page 103 for neutral site key

LARGEST COMEBACKS (Trailing in 2nd half)

Pts.	Final Score	Date	Location	Notes
21	Duke 28, Florida 21	October 6, 1962	Jacksonville, Fla.	Florida leads 21-0 at halftime; Duke scores three TDs in the third
				period before Mike Curtis scores the game-winning TD in the fourth
20	[16] Duke 21, Georgia Tech 20	October 30, 1954	Durham, N.C.	Trailing 20-0 in the third quarter, Duke scores three TDs over the
	·			final 17 minutes; decisive score and PAT come with 42 seconds remaining
19	Duke 27, N.C. State 26	November 12, 1983	Durham, N.C.	After trailing 26-7 in the third period, Ben Bennett's scoring toss to Mark
				Militello with 26 seconds left in the game wins the game for Duke
18	Duke 25, South Carolina 21	October 8, 1977	Columbia, S.C.	Behind 21-3 at halftime, Duke's comeback is highlighted by a 30-yard
				interception return for a TD by Earl Cook with less than five minutes left
18	Duke 23, North Carolina 21	November 23, 1985	Chapel Hill, N.C.	The Tar Heels lead 21-3 late in the third quarter, but Steve Slayden hooks
				up with Doug Green for three TDs in the final 17 minutes for the victory;
				trailing by five points with less than two minutes left, Duke's Fonda Williams
				recovers a fumble at the Blue Devil 44 yard line and, with no timeouts,
				Slayden engineers a drive that ends with a five-yard scoring strike to Green
15	Duke 25, Georgia Tech 24	October 29, 1977	Atlanta, Ga.	The Blue Devils trail 24-9 at the end of three quarters, and Mike Dunn's
				seven-yard TD pass to Tom Hall with 13 seconds remaining caps the rally
15	Duke 35, Virginia 22	October 19, 2013	Charlottesville, Va.	Duke scores 35 unanswered points after trailing 22-0 (22-7 at halftime), with
				Brandon Connette's 47-yard TD pass to Braxton Deaver with 11:44 left in the
				fourth period providing the go-ahead points
14	Duke 31, Wake Forest 21	November 5, 1983	Winston-Salem, N.C.	Wake Forest leads 21-7 in the third quarter, but Duke scores 24 second half
				points as Mike Grayson finds the end zone twice on the ground
14	Duke 21, [7] Clemson 17	September 30, 1989	Durham, N.C.	Duke rallies from 14-0 halftime deficit to beat No. 7 Clemson on Billy Ray's
				seven-yard TD pass to Chris Brown with 3:18 remaining in the fourth period
12	Duke 25, Tennessee 24	September 4, 1982	Knoxville, Tenn.	Down 24-12 late in the third quarter, Greg Boone takes a kickoff 100 yards
				for a TD and Joel Blunk scores on a 13-yard run in the fourth period
12	Duke 32, Georgia Tech 26	October 29, 1983	Durham, N.C.	Behind 26-14 in the third quarter, Duke scores the final 18 points of the
				game for the win; Darryl Brunson ices the win with a late fourth quarter INT
10	Duke 31, FIU 27	October 1, 2011	Miami, Fla.	Juwan Thompson scores two TDs in the fourth quarter as Duke rallies from a
				27-17 deficit to win, 31-27; Jordan DeWalt-Ondijo sets up the game-winning
				score with a sack & caused fumble of FIU quarterback Wes Carroll
10	Duke 31, Wake Forest 23	November 25, 2017	Winston-Salem, N.C.	Trailing 20-10 with less than 10 minutes to play in the third quarter, Duke goes on a
				21-3 march in the remainder of the game to secure bowl eligibility with its sixth
				win of the season; quarterback Daniel Jones scores the go-ahead touchdown on a
				one-yard plunge with 13:53 to play in the contest.
9	Duke 29, Virginia 24	September 26, 1981	Charlottesville, Va.	Down 24-15 with 10 minutes left, Duke rallies for the win on a 25-yard TD
	-			pass from Ron Sally to Gary Frederick with 8:51 remaining and a two-yard
				TD run by Mike Grayson with just 59 seconds to play

WINS IN FINAL MINUTE (1938-present)

Date	Final Score	Location	Game-Winning Scoring Play	Time
September 26, 1952	[19] Duke 14, SMU 7	Dallas, Texas	Howard Pitt 3-yard pass from Worth Lutz	0:05
October 10, 1953	[8] Duke 20, Purdue 14	Durham, N.C.	Jerry Barger 7-yard run	0:39
October 30, 1954	[16] Duke 21, Georgia Tech 20	Durham, N.C.	Ed Post 4-yard run (Jim Nelson PAT)	0:40
November 18, 1961	Duke 6, North Carolina 3	Durham, N.C.	Bill Reynolds 39-yard field goal	0:02
November 24, 1962	Duke 16, North Carolina 14	Chapel Hill, N.C.	Bill Reynolds 20-yard field goal	0:46
October 5, 1968	Duke 30, Maryland 28	Norfolk, Va.	David Pugh 27-yard field goal	0:00
September 19, 1970	Duke 13, Maryland 12	Durham, N.C.	David Wright 45-yard field goal	0:01
October 29, 1977	Duke 25, Georgia Tech 24	Atlanta, Ga.	Tom Hall 7-yard pass from Mike Dunn (Scott Wolcott PAT)	0:13
September 26, 1981	Duke 29, Virginia 24	Charlottesville, Va.	Mike Grayson 2-yard run	0:59
October 10, 1981	Duke 14, Virginia Tech 7	Durham, N.C.	Dennis Tabron 10-yard interception return	0:56
November 12, 1983	Duke 27, N.C. State 26	Durham, N.C.	Mark Militello 7-yard pass from Ben Bennett	0:26
November 8, 1986	Duke 38, Wake Forest 36	Durham, N.C.	Doug Peterson 32-yard field goal	0:07
November 19, 1988	Duke 35, North Carolina 29	Durham, N.C.	Roger Boone 6-yard run	0:23
September 8, 1990	Duke 27, Northwestern 24	Evanston, III.	Marc Mays 9-yard pass from Dave Brown	0:38
September 16, 1995	Duke 23, Army 21	West Point, N.Y.	Tom Cochran 28-yard field goal	0:04
September 20, 1997	Duke 20, Army 17	Durham, N.C.	Sims Lenhardt 27-yard field goal	0:51
November 13, 2004	Duke 16, Clemson 13	Durham, N.C.	Matt Brooks 53-yard field goal	0:00
November 6, 2010	Duke 55, Virginia 48	Durham, N.C.	Desmond Scott 35-yard run	0:40
October 20, 2012	Duke 33, North Carolina 30	Durham, N.C.	Jamison Crowder 5-yard pass from Sean Renfree	0:13

WINS ON FINAL SNAP OF REGULATION (1938-present)

Date	Final Score	Location	Game-Winning Scoring Play
October 5, 1968	Duke 30, Maryland 28	Norfolk, Va.	David Pugh 27-yard field goal
November 13, 2004	Duke 16, Clemson 13	Durham, N.C.	Matt Brooks 53-yard field goal

FOURTH QUARTER & OT WINS (1933-present; Duke tied or trailing in the fourth period)

<u> FUUI</u>	IIII QUANIEN & UI
0 28, 1933	Kentucky A W 14-
N 25, 1933	N.C. State Robert Cox 1-yard run (-
N 3, 1934	Jack Alexander 2-yard run (- Auburn A W 13-
N 26, 1938	B.O. Cornelius 21-yard pass from Ace Parker (- Pittsburgh (3/4) H W 7-
Wil	ard Perdue blocked punt recovery in end zone (-
0 30, 1943	Georgia Tech (8/-) A W 14- Gordon Carver 37-yard pass from Billy Murphy (–
N 4, 1944	Georgia Tech (-/5) H W 19-1 Bob Smith 10-yard pass from Cliff Lewis (-
J 1, 1945	Alabama (11/-) N ¹⁶ W 29-2 George Clark 20-yard run (-
0 13, 1945	Wake Forest (13/-) A W 26-1 George Clark 58-yard run (-
S 27, 1947	N.C. State H W 7- Louis Allen 40-yard interception return (11:00
0 25, 1947	Wake Forest (15/11) A W 13-
0 14, 1950	George Clark 4-yard run (2:00 N.C. State A W 7-
N 4, 1950	John Mounie 5-yard run (11:28 Georgia Tech H W 30-2
S 29, 1951	John Mounie 2-yard run (- Pittsburgh A W 19-1
0 13, 1951	N.C. State Charlie Smith 1-yard run (13:40
S 26, 1952	Charlie Smith 2-yard run (3:25 SMU (19/-) A W 14-
	Howard Pitt 3-yard pass from Worth Lutz (0:05
0 10, 1953	Purdue (8/-) H W 20-1 Jerry Barger 7-yard run (0:39
0 30, 1954	Georgia Tech (16/-) H W 21-2 Ed Post 4-yard run (Jim Nelson PAT) (0:40
0 15, 1955	Ohio State (11/14) A W 20-1 Sonny Jurgensen 1-yard run (13:13
0 11, 1958	Baylor H W 12- George Dutrow 16-yard run (12:20
0 25, 1958	N.C. State H W 20-1 George Dutrow 2-yard run (12.40
0 31, 1959	Georgia Tech (-/9) A W 10- Art Browning 28-yard field goal (7:34
0 29, 1960	Georgia Tech (15/-) H W 6- Dean Wright 1-yard run (11:30
J 2, 1961	Arkansas (10/7) N ²⁰ W 7-
	an 9-yard pass from Don Altman (Art Browning PAT) (2:45
S 23, 1961	South Carolina A W 7-
N 18, 1961	Dave Burch 3-yard run (Bill Reynolds PAT) (2:00 North Carolina H W 6-
0 6, 1962	Bill Reynolds 39-yard field goal (0:02 Florida N ²¹ W 28-2
0 27, 1962	Mike Curtis 1-yard run (11:19 N.C. State H W 21-1
	Stan Crisson 15-yard pass from Walt Rappold (1:20
N 24, 1962	North Carolina A W 16-1 Bill Reynolds 20-yard field goal (0:46
0 5, 1963 Sta	Maryland N ² W 30-1 n Crisson 60-yard pass from Scotty Glacken (9:03
S 18, 1965	Virginia A W 21- James Devonshire 55-yard run (12:3
N 5, 1966	Navy A W 9-
0 7, 1967	Bob Matheson 21-yard field goal (13:15 Army West Point A W 10-
0 14, 1967	Ed Hicklin 9-yard pass from Larry Davis (9:54 Virginia A W 13-
0 5, 1968	Don Baglien 2-yard run (2:05 Maryland N° W 30-2
S 19, 1970	David Pugh 27-yard field goal (0:00 Maryland H W 13-1
N 14, 1970	David Wright 45-yard field goal (0:0' South Carolina A W 42-3
S 22, 1973	Art Bosetti 2-yard run (2:00 Washington H W 23-2
S 21, 1974	Randy Cobb 11-yard pass from Mark Johnson (1:37 South Carolina A W 20-1
	Larry Martinez 1-yard run (4:53

<u> </u>	1933-present;	Duke	tied	or tra
0 5, 1974	Purdue	Н	W	16-14
0 18, 1975	Tony E	Benjamin 1 H	1-yard r W	un (8:18) 25-21
	Tony Be	enjamin 19	_	un (1:38)
N 13, 1976	N.C. State	A .rt Gore 1-	W yard ru	28-14 1 (12:46)
0 8, 1977	South Carolina Earl Cook 30-yard i	A	W on retu	25-21
0 29, 1977	Georgia Tech	Α	W	25-24
Tom Hall 7-y S 23, 1978	ard pass from Mike Dunn South Carolina	(Scott Wo	olcott PA W	T) (0:13) 16-12
3 23, 1710		Rhett 26		
S 15, 1979	East Carolina Stanley (H Oriskell 6-	W vard ru	28-14 n (14-54)
S 26, 1981	Virginia	Α	W	29-24
0 10, 1981	Virginia Tech	Grayson 2 H	-yard ru W	in (0:59) 14-7
S 4, 1982	Dennis Tabron 10-yard i Tennessee	nterceptio A	on retur W	n (0:56) 25-24
3 4, 1702	Joel Blunk 13-yard rui			(10:31)
N 20, 1982	North Carolina Carl Franks 5-yard pass	H from Ren	W	23-17
N 5, 1983	Wake Forest	Α	W	31-21
N 12. 1983	N.C. State	-Grayson 1 H	yard ru W	1 (12:46) 27-26
M	lark Militello 7-yard pass			
S 8, 1984	Indiana Julius G	H Frantham	W 1-vard r	31-24 un (1:33)
N 17, 1984	N.C. State	Α	W	16-13
N 23, 1984	Ken Harpe North Carolina	<u>r 29-yard</u> A	field go W	al (1:52) 23-21
	Doug Green 5-yard pass			
N 8, 1986	Wake Forest Doug Petersor	H : 32-yard	W field go	38-36 al (0:07)
S 19, 1987	Vanderbilt	H y Monk 2	W -vard ru	35-31
0 1, 1988	Vanderbilt	A A	W	17-15
0 29, 1988	Doug Peterson Georgia Tech	1 44-yard A	field go W	al (3:45) 31-21
N 19, 1988	Doug Peterso North Carolina	n 37-yard H	field go W	al (9:12) 35-29
	Roge	r Boone 6	-yard ru	ın (0:23)
S 30, 1989	Clemson (-/7) Chris Brown 7-yard	H pass from	W n Billy R	21-17 ay (3:18)
S 8, 1990	Northwestern	Α	W	27-24
0 6, 1990	Marc Mays 9-yard pas Army West Point	A A	W W	17-16
	Cuthbert 6-yard run (R	•		
0 26, 1991 Brad	Maryland d Breedlove 27-yard pas:	A s from Dav	W ve Brow	
S 10, 1994	East Carolina	Н	W	13-10
S 15, 1994	Tom Cochra	H	W	19-13
	Farmer blocked punt re			
S 9, 1995 Joe 0	Rutgers palenick 13-yard pass from	H om Spenc	W e Fische	24-14 er (4:08)
S 16, 1995	Army West Point	Α	W	23-21
S 20, 1997	Tom Cochran Army West Point	H	W	20-17
0 10, 1998	Sims Lenhard Wake Forest	t 27-yard A	field go W	al (0:51) 19-16
	Sims Lenhard	t 32-yard	field go	al (1:48)
0 9, 1999 Reniamin V	Virginia /atson 7-yard pass from	A ⁰¹ Snencer F		24-17 (2nd OT)
0 30, 1999	Maryland Maryland	A	W	25-22
Scottie Mont S 13, 2003	gomery 14-yard pass fro Rice	m Spence H ⁰¹		ne (1:42) 27-24
	Brent Garber :	30-yard fi	eld goa	(1st OT)
N 13, 2004	Clemson Matt Brooks	H 53-yard f	W field go	16-13 al (0:00)
0 31, 2009	Virginia	Α	W	28-17
N 6, 2010	Vernon 42-yard pass fro Virginia	m Thadde H	eus Lew W	<u>is (3:45)</u> 55-48
S 17, 2011	Desmond Boston College	Scott 35	yard ru W	n (0:40) 20-19
	,	Renfree 1		

0 1, 2011	FIU		Α	W	31-27
	Jι	ıwan Thompsor	9-yar	d run	(6:52)
S 29, 2012	Wake Forest		Α	W	34-27
		Anthony Boone	4-yard	d run	(11:35)
0 20, 2012	North Carolina		Н	W	33-30
Jamis	on Crowder 5-ya	rd pass from S	ean Re	nfree	(0:13)
S 7, 2013	Memphis		Α	W	28-14
	eney 22-yard pa	ss from Brando	n Conr	nette	(9:50)
0 19, 2013	Virginia		Α	W	35-22
Braxton De	eaver 47-yard pa	ss from Brando	n Conr	ette	(11:44)
N 9, 2013	N.C. State		Н	W	38-20
	Br	andon Connett	e 5-yar	d run	(3:31)
N 30, 2013	North Carolina	(24/-)	Α	W	27-25
	Ros	s Martin 27-yaı	d field	goal	(2:22)
0 18, 2014	Virginia		Н	W	20-13
[David Reeves 3-y	ard pass from	Thomas	s Sirk	(7:23)
N 1, 2014	Pittsburgh (24/-	•)	A ^{OT}	W	51-48
		Thomas Sirk 5	-yard r	un (2	nd OT)
N 8, 2014	Syracuse (22/-)		Α	W	27-10
	Jamison Cro	wder 52-yard p	ount re	turn (12:45)
0 24, 2015	Virginia Tech (2	4/-)	\ ^{40™}	W	45-43
	Erich Schneide	er 25-yard pass	from 1	Thoma	as Sirk
	(Thomas	Sirk 2-point co	nversio	n) (4	th OT)
D 26, 2015	Indiana	N	15 OT	W	44-41
	Ross	Martin 36-yard	l field o	joal (1	st OT)
S 24, 2016	Notre Dame		Α	W	38-35
		AJ Reed 19-ya	rd field	d goal	(1:24)
S 23, 2017	North Carolina		Α	W	27-17
		Shaun Wilso	n 1-yaro	d run	(6:09)
N 25, 2017	Wake Forest		Α	W	31-23
		Daniel Jones	1-yard	run (13:53)
N 30, 2019	Miami		Н	W	27-17
		Deon Jackson	ı 2-yar	d run	(9:37)
N 26, 2022	Wake Forest		Н	W	34-31
Sahm	ir Hagans 20-yar	d pass from Ri	ley Leo	nard	(2:04)

See page 103 for neutral site key

DUKE VS. NO. 1 (AP Poll)

Final Score	Date	Location
[1] Pittsburgh 10, [18] Duke 0	November 27, 1937	Durham, N.C.
[1] Army 48, [19] Duke 13	October 27, 1945	New York, N.Y.
[1] Army 19, [13] Duke 0	October 26, 1946	New York, N.Y.
[1] LSU 50, Duke 18	November 8, 1958	Baton Rouge, La.
[1] Notre Dame 64, Duke 0	November 12, 1966	South Bend, Ind.
[1] Ohio State 34, Duke 10	October 3, 1970	Columbus, Ohio
[1] Michigan 21, Duke 9	September 17, 1977	Ann Arbor, Mich.
[1] Florida State 45, Duke 7	September 4, 1993	Durham, N.C.
[1] Florida State 70, Duke 26	September 2, 1995	Orlando, Fla.
[1] Florida State 51, Duke 23	October 2, 1999	Jacksonville, Fla.
[1] Alabama 62, Duke 13	September 18, 2010	Durham, N.C.
[1] Florida State 45, [20] Duke 7	December 7, 2013	Charlotte, N.C.

DUKE • HEISMAN TROPHY BALLOTING

Year	Player	Place	Winner, School
1936	Ace Parker	6th	Larry Kelly, Yale
1938	Dan Hill	10th	Davey O'Brien, TCU
1941	Steve Lach	9th	Bruce Smith, Minnesota
1963	Jay Wilkinson	9th	Roger Staubach, Navy

DUKE VS. REIGNING NATIONAL CHAMPIONS

Final Score	Date	Location
[3] Duke 7, [4] Pittsburgh 0	November 26, 1938	Durham, N.C.
[1] Army 48, [19] Duke 13	October 27, 1945	New York, N.Y.
[1] Army 19, [13] Duke 0	October 26, 1946	New York, N.Y.
[10] Duke 7, [11] Tennessee 0	October 4, 1952	Durham, N.C.
[11] Duke 20, [14] Ohio State 14	October 15, 1955	Columbus, Ohio
Oklahoma 48, [16] Duke 21	January 1, 1958	Miami, Fla.
[4] Southern California 35, Duke 7	September 12, 1975	Los Angeles, Calif.
[20] Clemson 49, Duke 14	October 16, 1982	Clemson, S.C.
Georgia Tech 17, Duke 6	November 2, 1991	Durham, N.C.
[9] Florida State 59, [16] Duke 20	October 29, 1994	Tallahassee, Fla.
[7] Florida State 63, Duke 14	October 14, 2000	Tallahassee, Fla.
[1] Alabama 62, Duke 13	September 18, 2010	Durham, N.C.

DUKE VS. HEISMAN TROPHY RECIPIENTS

DUKE A2' HEI2	<u>MAN IKUPHI</u>	<u>r kecipien i</u>	13
Doc Blanchard, Army (1945	recipient)		
[2] Army 27, Duke 7	October 21, 1944	New York, N.Y.	Blanchard: 13-64 rushing, 1 TD; 2-15 receiving; 4-223 KOR; 1-43 punting
[11 Army 48, [19] Duke 13	October 27, 1945	New York, N.Y.	Blanchard: 6-64 rushing, 1 TD: 1-59 receiving, 1 TD: 6-324 KOR
[1] Army 19, [13] Duke 0	October 26, 1946	New York, N.Y.	Blanchard: 17-114 rushing
Glenn Davis, Army (1946 re	ociniont)		
[2] Army 27, Duke 7	October 21, 1944	New York, N.Y.	Davis: 7-63 rushing, 1 TD; 2-33 PR
[1] Army 48, [19] Duke 13	October 27, 1945	New York, N.Y.	Davis: 7-63 rushing, 1 TD, 2-33 FK Davis: 7-63 rushing, 1 TD; 3-of-3 passing, 67 yards; 5-52 PR; 1 INT defense
[1] Army 19, [13] Duke 0	October 26, 1946	New York, N.Y.	Davis: 15-76 rushing; 2-42 receiving, 2 TDs; 1-of-3 passing, 28 yards; 2-71 punting
	·		
Howard Cassidy, Ohio State			
[11] Duke 20, [14] Ohio State 14	October 15, 1955	Columbus, Ohio	Cassidy: 11-40 rushing; 1-of-5 passing, 14 yards, 2 INTs; 38-yard PR for TD
Billy Cannon, LSU (1959 re	cipient)		
[1] LSU 50, Duke 18	November 8, 1958	Baton Rouge, La.	Cannon: 8-53 rushing, 1 TD; 2-72 receiving, 1 TD; 2 PATs; 2-72 punting
	•		, , , , , , , , , , , , , , , , , , ,
Joe Bellino, Navy (1960 red		Don't are NO	P. II'm 20 (2) and in a 4 (2) and in a rate of the same in 10(0 at it).
[13] Duke 19, [4] Navy 10	November 5, 1960	Durham, N.C.	Bellino: 20-62 rushing; 4-62 receiving; only game in 1960 without a TD
Roger Staubach, Navy (196	3 recipient)		
[2] Navy 38, Duke 25	November 16, 1963	Durham, N.C.	Staubach: 7-14 passing, 122 yards, 1 INT; 12-72 rushing, 1 TD
Navy 27, Duke 14	November 14, 1964	Annapolis, Md.	Staubach: 21-of-30 passing, 217 yards, 1 INT; 17-91 rushing, 1 TD; 1-59 punting
T B	074		
Tony Dorsett, Pittsburgh (1			- "
[2] Pittsburgh 44, Duke 31	October 2, 1976	Durham, N.C.	Dorsett: 31-129 rushing, 1 TD; 2-11 receiving
George Rogers, South Carol	lina (1980 recipient)		
Duke 25, South Carolina 21	October 8, 1977	Columbia, S.C.	Rogers: 15-68 rushing, 1 TD; 1-5 receiving
Duke 16, South Carolina 12	September 23, 1978	Durham, N.C.	Rogers: 23-150 rushing, 1 TD; 1-5 receiving; 1-0 KOR
South Carolina 35, Duke 0	September 22, 1979	Columbia, S.C.	Rogers: 28-161 rushing, 2 TD
[17] South Carolina 20, Duke 7	October 11, 1980	Columbia, S.C.	Rogers: 36-224 rushing, 1 TD; 2-6 receiving
Charlie Ward, Florida State	(1993 recinient)		
[4] Florida State 48, Duke 21	September 5, 1992	Tallahassee, Fla.	Ward: 17-of-33 passing, 269 yards, 4 TDs, 4 INTs; 9-84 rushing, 1 TD
[1] Florida State 45, Duke 7	September 4, 1993	Durham, N.C.	Ward: 22-of-31 passing, 272 yards, 2 TD; 5-41 rushing, 1 TD
	, , , , , , , , , , , , , , , , , , , ,		
Chris Weinke, Florida State		-	
[11] Florida State 62, Duke 13	September 19, 1998	Tallahassee, Fla.	Weinke: 11-of-19 passing, 241 yards, 3 TDs; 3-(-13) rushing
[1] Florida State 51, Duke 23	October 2, 1999	Jacksonville, Fla.	Weinke: 19-of-27 passing, 290 yards, 5 TDs, 1 INT; 1-(-7) rushing
[7] Florida State 63, Duke 14	October 14, 2000	Tallahassee, Fla.	Weinke: 37-of-47 passing, 536 yards, 5 TDs, 1 INT; 1-(-9) rushing
Mark Ingram, Alabama (200	09 recipient)		
[1] Alabama 62, Duke 13	September 18, 2010	Durham, N.C.	Ingram: 9-151 rushing, 2 TD
Jamaia Winatan Elasida 64	12012 resinier*		
Jameis Winston, Florida St		011-11 11 0	What was 40 of 22 and the 220 and 2.70 CHT 40 FO LT 177
[1] Florida State 45, [20] Duke 7	December 7, 2013	Charlotte, N.C.	Winston: 19-of-32 passing, 330 yards, 3 TDs, 2 INTs; 10-59 rushing, 1 TD
Johnny Manziel (2012 recip	pient)		
[20] Texas A&M 52, [22] Duke 48	December 31, 2013	Atlanta, Ga.	Manziel: 30-of-38 passing, 382 yards, 4 TDs; 11-73 rushing, 1 TD
	·		The state of the s
Lamar Jackson (2016 recip			
[7] Louisville 24, Duke 14	October 14, 2016	Louisville, Ky.	Jackson: 13-of-26 passing, 181 yards, 1 TD; 21-144 rushing, 1 TD

ALL-TIME LETTERMEN

	A • A • A	
Abbott, Ken HB	1930-31-32	Monongahela, Pa.
Abdella, Dixie DE	1968	Middletown, N.J.
Abdul-Aleem, Zaid DB Adams, Dan T	1992-93-94 1950	Chicago, III. Waycross, Ga.
Adams, David DT	1982-83-84-85	Stone Mountain, Ga.
Adams, Deon WR	2003-04-05	Greensboro, N.C.
Adams, Eric RB	2012, 14	Gulf Breeze, Fla.
Adams, Rex G Adams, Robert E	1961 1965	Oak Hill, W. Va. Atlanta, Ga.
Adams, William QB	1927	Wilson, N.C.
Addesa, Mike RB	1977-78	Old Forge, Pa.
Addo, Peace OT	2019-20-21	Silver Spring, Md. Durham, N.C.
Adkins, Emery C Adwaters, Orlando DL	1929-30-31 1993-94-95	Lithonia, Ga.
Aguanno, Giuseppe LB	2001-02-03-04	Farrell, N.Y.
Ajeigbe, Joseph RB	2014-15-16	Riverside, Calif.
Akinbiyi, Greg DE	2005-06-07-08	Miami, Fla. Baldwin, N.Y.
Alabaster, Robert G Alberto, Mike OG	1936-37-38 1997-98-99-2000	Hickory, N.C.
Albright, Robert QB	1972	Pretty Prairie, Kan.
Albright, Stuart OL	1988-89-90-91	Greensboro, N.C.
Alderfer, Steve OL	1990-91-92-93	Chalfont, Pa.
Alderman, Ralph LB Aldridge, Bryant FB	1981-82-83-84 1953-54-55	Roselle, N.J. Kinston, N.C.
Aldridge, T.	1923-24	Durham, N.C.
Alexander, Jack FB	1933-34-35	Asheville, N.C.
Alexander, Jalen S	2019-20-21 1966-67	Loganville, Ga.
Alexander, John G Alexander, Phillip LB, DE	2001-02-03-04-05	Rocky Mount, N.C. Bronx, N.Y.
Algor, Jack DT	1977-78	Spring Lake Heights, N.J.
Allen, Anthony DL	1986-87-88-89	Old Fort, N.C.
Allen, Louis T	1946-47-48-49	Greensboro, N.C.
Allen, Mark LB Allen, RaShawn RB	1988-89-90-91 2022	Trumbull, Conn. Canton, Mich.
Allie, Butch FB, C	1958-59-60	Statesville, N.C.
Alls, Terrence WR	2014	Miami Gardens, Fla.
Alswanger, Matthew K	2021	Stamford, Conn.
Altman, Don QB Ament, Bryan WR	1959-60 1998, 2000	Freeport, Pa. Berwick, Pa.
Ament, Randy LB	1997-98-99-2000	King of Prussia, Pa.
Anderson, Andy TE	1986, 88-89	Yardley, Pa.
Anderson, Chip DT	1981-82-83	Lexington, N.C.
Anderson, Grissim RB Anderson, Mark DB	2020-21 1993-94	Louisville, Tenn. College Station, Texas
Anderson, Jackson LS	2009-10-11-12	Frisco, Texas
Anderson, Preston DL	1988-89-90-91	Norwalk, Conn.
Anderson, Robert T	1949-50 1984-85-86-87	Lynn, Mass.
Andreasik, Andy LB Andrew, Troy C	1997-98-99-2000	Glen Ellyn, III. Klein, Texas
Andrews, Howard G	1932	Asheville, N.C.
Andrews, Reggie DT	1982-83-84-85	Concord, N.C.
Anthony Jr., Anthony DE	2022	Durham, N.C.
Anunike, Kenny TE, DE Aprahamian, Marcus OG	2009-10-11-12-13 2013-14	Galena, Ohio Brookfield, Wis.
Arendt, Chris DL	1980-81-82	Abbottstown, Pa.
Armstrong, Mike DE	1980-81	East Grand Rapids, Mich.
Arnold, Pat T	1943	Hattiesburg, Miss.
Arnold, Ross T Arrington, Joel HB	1965-66 1959-60-61	Atlanta, Ga. Thomasville, Ga.
Asack, Paul K	2011	Newton, Mass.
Asack, Phil FB, LB	1968-69-70	West Bridgewater, Mass.
Asack, Zack QB	2005, 07-08	Newton, Mass.
Ashby, Donald C Astley, Robert G	1965 1965	Nassawadox, Va. Miami, Fla.
Atherholt, George E	1956-57	Norwood, Pa.
Atkinson, Doug DE	1986-87-88-89	Devon, Pa.
Atkinson, Mike RB	1981-82-83-84	Princeton, N.C.
Auryansen, Todd DB Austin, Ed E	1971 1944-45-46-47-48	East Northport, N.Y. Portsmouth, Va.
Austin, Troy DT	1997-98-99-2000	Orange, N.J.
Aye-Darko, Adrian S	2005-06-07-08	Stevenson Ranch, Calif.
	B • B • B	

	B • B • B	
Bachstein, Joey TE	1996-97-98	Merritt Island, Fla.
Bacon, Paul C	1979-80	Flat Rock, N.C.
Badgett, Clarence G	1935-36-37	Mount Airy, N.C.
Bagley, Carlos LB	1992-93-94-95	Marietta, Ga.
Baglien, Don FB	1967-68-69	Newport, Ky.
Bailey, Bill E	1936-37-38-39	Lexington, N.C.
Bailey, Patrick DE, LB	2004-05-06-07	Elmendorf, Texas

Baird, Weldon DB	1973-74	Maryville, Tenn.
Baird, William HB	1962-63	Pikeville, Ky.
Baker, Bill OE	1969-70-71	Elmira, N.Y.
Baker, Zach OG	2016-17-18-19	Green Cove Springs, Fla.
Baldinger, Brian OG	1979-80-81	Massapequa Park, N.Y.
Baldwin, Robert RB	1991-92-93-94	DeLand, Fla.
Balitsaris, George HB	1943	Pittsburgh, Pa.
Ball, Tim RB, LB	2004, 06-07	Carrollton, Texas
Bamberger, Greg OT	1978-79-80-81	Phoenixville, Pa.
Banks, Adam LB	2007-08-09-10	Asheville, N.C.
Banner, Kane WR	2016	Lumberton, N.C.
Barger, Jerry QB	1951-52-53-54	Salisbury, N.C.
Barner, Glen LB	1979-80-81-82-83	Aberdeen, N.C.
Barnes III, Edwin WR	2020	Charlotte, N.C.
Barnes, Johnell WR	2013-14	Lehigh Acres, Fla.
Barnett, Bob C	1939-40-41	Albany, Ga.
Barney, Mike RB	1974-75-76-77	Haddon Heights, N.J.
Barrett, John	1921	Raleigh, N.C.
	1965	
Barrett, Drew III HB, DB		Camp Lejeune, N.C.
Barringer, Jeff DE	1982-83	Salisbury, N.C.
Barringer, Jerry G	1965-66	Concord, N.C.
Bartal, Jim E	1956-57-58	Gary, Ind.
Barton, Graham OG, OT	2020-21-22	Brentwood, Tenn.
Baskervill, Bob G	1937-38	Warrenton, N.C.
Bass, Ernest HB, E	1954-55-56	Durham, N.C.
Battier, Jeremy WR	2000	Birmingham, Mich.
Bauta, Lavdrim OL	2004-05	Brooklyn, N.Y.
Baydoun, Nader HB	1970	Dearborn, Mich.
Bayer, Luke C, OG	2001-02-03	Gainesville, Fla.
Bayless, Hugh G, K	1972-73	West Palm Beach, Fla.
Beamer, Ernest E	1941-42-43	Mount Airy, N.C.
Beasley, Fred HB	1954-55-56	Henderson, N.C.
Beasley, Robert E	1962-63	Durham, N.C.
Beath, Andy E, WB, DB	1965-66-67	Clearwater, Fla.
Beattie, John OL	1987	Costa Mesa, Calif.
Beatty, Bob C	1941	Ridley Park, Pa.
Beaver, Robert HB	1929	Spencer, N.C.
Beckett, Justin OL	1982-83-84-85	Boston, Mass.
Beilinson, Dan TE	2013, 15-16	Cary, N.C.
Bell, Alex FB	1963	Raleigh, N.C.
Bell, Floyd HB		Rocky Mount, N.C.
Bell, Sheldon WR	1957-58-59 2007-08-09	Baltimore, Md.
Belue, Walter HB, QB	1932-33	Charlotte, N.C.
Bengel, Paul C	1960-61-62	Arnold, Pa.
Benion, Bob DT, OG	2002, 04	Milton, Pa.
Benjamin, Tony FB	1973-74-75-76	Monessen, Pa.
Bennett, Ben QB	1980-81-82-83	Sunnyvale, Calif.
Bennett, C.G. E	1925, 27	Durham, N.C.
Bennett, Johndre WR	2015	Pearcy, Ark.
Bennett, Michael RB	1973	Ft. Walton Beach, Fla.
Benson, Robert E	1954-55-56	Sanford, N.C.
Berdan, Scott LB	1990-91-92	Norcross, Ga.
Bere, Tinashe LB	2015-16-17	Cincinnati, Ohio
Berger, Robert G	1951-52	Coalgood, Ky.
Bergeron, Cameron CB, N	2021-22	Albany, Ga.
Bernard, Brian DL	1986-87-88	Cocoa Beach, Fla.
Berry, Alan G	1964	Fort Thomas, Ky.
Berry, Jean G	1960-61-62	Mooresville, N.C.
Berry, Lewis T	1951	Durham, N.C.
Best, Chris OL	2002-03-04	Calgary, Alberta
Bethune, E.P. C, B	1942,46	Arlington, Va.
Bickel, Randy OT	1976-77	Durham, N.C.
Bickel, Robert HB, FB	1950-51	Reading, Pa.
Biddle, Dick LB	1967-68-69-70	Parkersburg, W. Va.
Birchfield, Jesse T, G	1952-53-54-55	Elizabethton, Tenn.
Birmingham, Mark TE	2017-18-19-20	Ashburn, Va.
Bishop, David DT	1976	St. Petersburg, Fla.
Black, Leonard E	1954	Fayetteville, N.C.
Blackwell, Greg DE	1980-81-82-83-84	Coatesville, Pa.
Blackwell, Josh CB	2018-19-20-21	Buford, Ga.
Blakeney, Issac TE, WR	2012-13-14	Monroe, N.C.
Blalock, Bill G	1951	Lexington, N.C.
Blaney, Bernie HB	1954-55-56	Newark, Del.
Blaser, Casey OT	2014-15-16	Charlotte, N.C.
Blount, Lamar HB	1943	Philadelphia, Miss.
Blunk, Joel RB	1980-81-82-83	Webster Groves, Mo.
Bobo, Jake WR	2018-19-20-21	Belmont, Mass.
Bochow, Brian OE	1969	Mt. Vernon, N.Y.
Boden, Zach RB	2015-16	Atlanta, Ga.
Bodkin, Robin OG, DT	1965-66-67	South Charleston, W. Va.
Boeckman, Will DE	2013	Columbus, Ohio
Boehme, Parker QB	2014-15-16-17	Jacksonville Beach, Fla.

Dakinaku Caarsa OD	1040 41	Windhar Da
Bokinsky, George QB Boland, Michael DB	1940-41 1989-90-91	Windber, Pa. McHenry, III.
Bolich, Marion FB	1925-26-27	Winston-Salem, N.C.
Boling, Floyd	1922	Siler City, N.C.
Boling, Jim T	1935	Siler City, N.C.
Bombard, Ken OG, OT	1967-68-69	Silver Spring, Md.
Bomgardner, Mike FB	1972-73-74	Haddon Heights, N.J.
Boniewicz, Joe 0G	2003	Dunmore, Pa.
Bonin, Carl G	1951-52	Englewood, N.J.
Boone, Anthony QB	2011-12-13-14	Weddington, N.C.
Boone, Greg RB	1979-80-81-82	Bel Air, Md.
Boone, Roger RB Borbely, Jim FB	1987-88-89 1943	Lake Braddock, Va. New Brunswick, N.J.
Borders, Breon CB	2013-14-15-16	Statesville, N.C.
Bosetti, Art FB	1970-71	Wexford, Pa.
Bosson, Dave T	1959-60	Clifton, N.J.
Bostian, Ronald G	1958-59	Salisbury, N.C.
Bostock, Roy FB	1961	Edina, Minn.
Boswell, Thomas	1922	
Bowen-Sims, Malik WR	2020-21-22	Mount Juliet, Tenn.
Bowers, Frank G	1937	Petersburg, Va.
Bowers, Fred DB	1972-73-74	Thomson, Ga.
Bowker, Jim DB	1983-84, 86	Wrightsville Beach, N.C.
Bowling, Danny OL	2006	Atlanta, Ga.
Bowser, Charles DE	1978-79-80-81	Plymouth, N.C.
Boyce, Brandon DT	2015-16	Fort Lauderdale, Fla.
Boyd, Dale HB, QB	1953, 55	Huntington, W. Va.
Boyd, Jared CB	2014	Stone Mountain, Ga.
Boyette, Re'quan RB Boylan, Scott WR	2005-06-07-08-09	Wilson, N.C. Bakersfield, Calif.
Boyle, Justin RB	2004-05-06-07	Acworth, Ga.
Bozick, Peter WR	1972	Camp Springs, Md.
Brabson, Roy OT	1983-84-85	Atlanta, Ga.
Bracey, Scott WR	2017-18-19	Richmond, Va.
Bracy, Biff HB	1963-64	Orangeburg, S.C.
Bradley, Bob LB, DE	1969	Mount Airy, N.C.
Bradshaw, Jim C	1943	Montgomery, Ala.
Brady, Tom FL	1996, 98	Omaha, Neb.
Branch, Chris WR	1998	Raleigh, N.C.
Brandner, Gabe OT	2014-15-16-17	Blythewood, S.C.
Branion, Joby DB	1981-82-83-84	Wareham, Mass.
Brannon, Donald HB, QB	1965-66-67	Graham, N.C.
Brauley, Jeff C Braxton, Brandon WR, S	1984, 86 2010-11-12	Alexandria, Ky.
Brazill, Tim OG	1977-78	Charlotte, N.C. Glen Mills, Pa.
Breedlove, Brad WR	1990-91-92-93	Homosassa, Fla.
Brewer, P.O. QB, FB	1929-30-31	Winston-Salem, N.C.
Brice, Chase QB	2020	Grayson, Ga.
Bridges, Daniel HB	1960-61-62	Hampton, Va.
Brienza, Rich TE	1972-73	Valley Stream, N.Y.
Brinkman, John TE	1979-80	Fayette City, Pa.
Bristow, Jacques S	2013	Cherry Hills Village, Colo.
Brittingham, Scott DB	1988-89-90	Salisbury, Md.
Britton, O.C. C, G, T	1933-34	Durham, N.C.
Broadie, Stanley FB, RB	1977, 79	Kenansville, N.C.
Broadnax, Cory LB	2001	Raleigh, N.C.
Brock, Tim WR	1975-76	Elmwood Park, N.J.
Brodhead, Robert QB	1956-57-58	Kittanning, Pa.
Brodner, Jake C	2016	Glen Ellyn, III.
Brooks, Dan DB	1975-76-77-78 1950-51	Denville, N.J.
Brooks, Eugene E Brooks, Greg LB	1974-75	Durham, N.C. Fairfax, Va.
Brooks, James WR	2008	Carson, Calif.
Brooks, Matt P, K	2001-02-03-04	Miami, Fla.
Brower, Bobby RB	1978-79-80	Vienna, Va.
Brown, Brittain RB	2017-18-19	Canton, Ga.
Brown, Charlie DT	1973-74	Canton, N.C.
Brown, Chris FB	1988-89-90-91	Washington, D.C.
Brown, Craig LB	1979-80	Bel Air, Md.
		Westfield, N.J.
Brown, Dave QB	1989-90-91	
	1978-79-80	Cherry Hill, N.J.
Brown, Dave QB Brown, Ed DB Brown, Elijah DT		Cherry Hill, N.J. Charlotte, N.C.
Brown, Ed DB	1978-79-80	Charlotte, N.C. Miami, Fla.
Brown, Ed DB Brown, Elijah DT Brown, James WB, HB Brown, Jeff LB	1978-79-80 2019 1949-50 1987	Charlotte, N.C. Miami, Fla. Dunwoody, Ga.
Brown, Ed DB Brown, Elijah DT Brown, James WB, HB Brown, Jeff LB Brown, Kelby LB	1978-79-80 2019 1949-50 1987 2010-11, 13, 15	Charlotte, N.C. Miami, Fla. Dunwoody, Ga. Matthews, N.C.
Brown, Ed DB Brown, Elijah DT Brown, James WB, HB Brown, Jeff LB Brown, Kelby LB Brown, Kyler LB	1978-79-80 2019 1949-50 1987 2010-11, 13, 15 2012-13-14-15	Charlotte, N.C. Miami, Fla. Dunwoody, Ga. Matthews, N.C. Matthews, N.C.
Brown, Ed DB Brown, Elijah DT Brown, James WB, HB Brown, Jeff LB Brown, Kelby LB Brown, Kyler LB Brown, Marvin WR	1978-79-80 2019 1949-50 1987 2010-11, 13, 15 2012-13-14-15 1978-79-80	Charlotte, N.C. Miami, Fla. Dunwoody, Ga. Matthews, N.C. Matthews, N.C. Hampton, Va.
Brown, Ed DB Brown, Elijah DT Brown, James WB, HB Brown, Jaff LB Brown, Kelby LB Brown, Kyler LB Brown, Marvin WR Brown, Wyatt	1978-79-80 2019 1949-50 1987 2010-11, 13, 15 2012-13-14-15 1978-79-80	Miami, Fla. Dunwoody, Ga. Matthews, N.C. Matthews, N.C. Hampton, Va. Greenville, N.C.
Brown, Ed DB Brown, Elijah DT Brown, James WB, HB Brown, Jeff LB Brown, Kelby LB Brown, Kyler LB Brown, Marvin WR Brown, Wyatt Browning, Arthur G	1978-79-80 2019 1949-50 1987 2010-11, 13, 15 2012-13-14-15 1978-79-80 1922 1958-59-60	Charlotte, N.C. Miami, Fla. Dunwoody, Ga. Matthews, N.C. Matthews, N.C. Hampton, Va. Greenville, N.C. Portsmouth, Va.
Brown, Ed DB Brown, Elijah DT Brown, James WB, HB Brown, Jeff LB Brown, Kelby LB Brown, Kyler LB Brown, Marvin WR Brown, Wyatt Browning, Arthur G Browning, Craig QB	1978-79-80 2019 1949-50 1987 2010-11, 13, 15 2012-13-14-15 1978-79-80 1922 1958-59-60 1979-80	Charlotte, N.C. Miami, Fla. Dunwoody, Ga. Matthews, N.C. Matthews, N.C. Hampton, Va. Greenville, N.C. Portsmouth, Va. Fayetteville, N.C.
Brown, Ed DB Brown, Elijah DT Brown, James WB, HB Brown, Jeff LB Brown, Kelby LB Brown, Kyler LB Brown, Marvin WR Brown, Wyatt Browning, Arthur G	1978-79-80 2019 1949-50 1987 2010-11, 13, 15 2012-13-14-15 1978-79-80 1922 1958-59-60	Charlotte, N.C. Miami, Fla. Dunwoody, Ga. Matthews, N.C. Matthews, N.C. Hampton, Va. Greenville, N.C. Portsmouth, Va.

Brugger, Johannes LB	1994, 96	New York, N.Y.
Brummitt, Fred C	1926-27-28	Oxford, N.C.
Brummitt, Ricky P	1977-78-79	Oxford, N.C.
Brunansky, Joe T	1935-36-37	Beaver Falls, Pa.
Bruneau, Bronson LS, TE	2017	Lakeville, Minn.
Brunson, Darryl DE	1981-82-83-84	St. Louis, Mo.
Bruton, Robert	1926	Candor, N.C.
Bryan, Bill T	1929-30-31	Winston-Salem, N.C.
Bryan, Billy C	1973-74-75-76	Burlington, N.C.
Bryant, Andy NG	1996	Dunwoody, Ga.
Bryant, Clyde E	1948-49	Raleigh, N.C.
Bryant, D. QB	2000-01	Detroit, Mich.
Bryant, Derek WR, DE	2003-04	Richmond, Va.
Bryant, L.G. OE	1970	Chatham, Va.
Brzezinski, Nick TE	2000-01	Livonia, Mich.
Budinger, John OG	1981	Pelham, N.Y.
Buie, Sam OB	1927-28-29	Winston-Salem, N.C.
Bulleit, Clark C	2018	Tampa, Fla.
Bullock, Aaron DB	1992-93-94	McKee City, N.J.
Bullock, Ed HB	1923-24-25	Norfolk, Va.
Bumgarner, Dwight E, T	1958-59-60	Lexington, N.C.
Bumgarner, Tim OT	1979-80-81-82	High Point, N.C.
Bunch, Curtiss DL	1993-94-95-96	Brooksville, Fla.
Buoniconti, Nick LB	1982-83-84-85	Miami, Fla.
Burch, Dave HB, FB	1958-59-60-61	Canton, N.C.
Burdette, Marvin E	1962-63-64	College Park, Ga.
Burdine, Lyle LB	1996, 98	Arlington, Texas
Burger, Tom G	1985-86-87	Maytown, Pa.
Burke, Paul OL	1983-84-85-86	Hornell, N.Y.
Burns, Gordon C	1937, 39	Asheville, N.C.
Burns, Jack C	2022	Kansas City, Kan.
Burns, Thomas E, G	1940-41-42	Winston-Salem, N.C.
Burris, David WR	1981	Cedar Falls, Iowa
Burrows, Bob G	1951-52-53	Asheboro, N.C.
Burt, Doug FL	1998	Hampton, Va.
Bush, Jack T	1943	Jacksonville, Fla.
Bush, Jack FB, E	1960	Palatka, Fla.
Bussey, Joe HB	1965	Chesapeake, Va.
Butler, Lee CB, S	2008-09-10-11-12	Anderson, S.C.
Butler, Lex CB	2012	Anderson, S.C.
Byas, Jordan S	2009-10-11-12	Lynn Haven, Fla.
Byrd, Bill B	1942	Columbia, S.C.
Byrd, Wade C	1956-57-58	Spindale, N.C.

	Α.	•
1: •	. •	

	C • C • C	
Cadigan, Tim DT	1977-78	Brockton, Mass.
Cain, Tom OT	1970-71	Pittsburgh, Pa.
Calabrese, Jay FB	1965-66-67	College Park, Md.
Calamari, Bob DB	1984-85-86-87	Lorain, Ohio
Caldwell, Jack FB	1921-22, 24-25	
Caldwell, Mark OE	1964-65	Clinton, Tenn.
Calhoun, Jalon WR	2019-20-21-22	Greenville, S.C.
Camero, Casey DT	2003-04-05-06	Tampa, Fla.
Campbell, August LB, S	2010-11	Freeport, Bahamas
Campbell, Bobby QB	1997-98-99-2000	Hicksville, N.Y.
Campbell, Colby LB	2021	Montmorenci, S.C.
Campbell, Fred T	1953-54	Swarthmore, Pa.
Camper, John DL	1986-87	Wycoff, N.J.
Campitelli, Paul C	2004-05	Chesapeake Beach, Md.
Cannon, Eugene T	1967	Asheboro, N.C.
Canty, Walt S	2009-10-11-12	Roebuck, S.C.
Cape, J.T. LB	2000, 02-03	Watkinsville, Ga.
Cappellano, John HB, DB	1968-69-70	Easton, Pa.
Cappetto, Mike QB	2010	Troy, Mich.
Carbonell, Alberto DT	1979	Coral Gables, Fla.
Cardwell, Joe T, G	1934-35-36	Montgomery, Ala.
Carey, John FB, G	1950-51-52	Ft. Wayne, Ind.
Carlo, John HB, LB	1964-65	Falls Church, Va.
Carlton, Everett FB	1943	Winston-Salem, N.C.
Carlton, Wray HB	1956-57-58	Wallace, N.C.
Carmichael, Zavier LB	2014-15-16-17	Eight Mile, Ala.
Carpenter, Don T, G	1929-30-31	Ayden, N.C.
Carpenter, Robert E	1937	Montchanin, Del.
Carr, Ron OT, DE	2020-21-22	Solon, Ohio
Carteaux, Cole LB, S	2020-21	Brentwood, Tenn.
Carter, Barney	1922-23	St. Augustine, Fla.
Carter, DeWayne DT	2020-21-22	Pickerington, Ohio
Carter, Griffin RB	2018	San Marino, Calif.
Carter, Henley OE	1966-67-68	Fort Defiance, Va.
Carter II, Michael S	2017-18-19-20	Douglasville, Ga.
Carter, Phillip S	2014-15-16	El Dorado Hills, Calif.
Carter, Seth LS	2000-01-02-03	Oklahoma City, Okla.
Carver, Gordon HB	1942-43-44-45	Durham, N.C.
Cash, Jeremy S	2013-14-15	Miami, Fla.
· · · · · · · · · · · · · · · · · · ·		

0 (0(: 10)	1070 70 00 00	a 110
Castor, Chris WR Cathey, Richard HB	1978-79-80, 82 1925-26	Cary, N.C Canton, N.C
Caudle, Lloyd HB	1951-52-53	Lewisville, N.C
Cavanaugh, Ed T	1949-50	Waterbury, Conn
Cerenord, Edgar DT Cerone, Jim OT	2015-16-17-19 1981	Miami, Fla Deer Park, N.Y
Chambers, Quay WR	2015-16	Monroe, N.C
Chambers, Rakavius OG	2017-18-19-20	Opelika, Ala
Chambers, Randy DE	1971-72	Gastonia, N.C
Chambers, Thomas G Chambers, Tom OE	1946-47, 49 1971-72	Winston-Salem, N.C East Liverpool, Ohio
Chappell, Phillip OT	1993-94-95-96	Sanford, N.C
Chappell, William	1952	Durham, N.C
Charbonnet, Daniel CB	2004 1985-86-87-88	The Woodlands, Texas
Charles, Wayne TB Chatham, Kenneth HB	1965-66	White Plains, N.Y Silver Spring, Md
Cheng, Simon CB	2006	Toronto, Ontario
Chesnutt, Edwin E	1960, 62	Charlotte, N.C
Chesson, Wes P, HB, E Chestnut, Raphael WR	1968-69-70 2005-06-07-08	Edenton, N.C Reidsville, N.C
Childress, Jack DB	1970-71, 73	Mount Airy, N.C
Christopher, Jeff DB	1973-74	Winston-Salem, N.C
Churm, Mike C	1978	Canton, N.C
Ciepcielinski, Drew DT Cittadino, Benny E	2001-02-03 1943, 46-47	Charlotte, N.C Long Branch, N.J
Clark, Dan TE	1990-91-92-93	Tampa, Fla
Clark, Darius SS	1996-97-98-99	Tampa, Fla
Clark, Ernie DE	1972-73, 75 1944-45-46-47	Southern Pines, N.C
Clark, George HB Clark, McCauley HB, E	1944-45-46-47	Wilson, N.C Loudon, Tenn
Clark, Randy QB	1960-61	Durham, N.C
Clayton, Willie OT, DT	1970-71-72	Hampton, Va
Clements, Darryl WR	1987-88-89-90	Middletown, Ohio
Clinkscale, Brent QB Clyburn, Louis OG	1980-81-82 1991-92-93-94	Greenville, S.C Camden, S.C
Cobb, Randy WR	1973-74	Garden Grove, Calif
Cochran, Tom PK	1992-93-94-95	Bethlehem, Pa
Cockey, James S Cockrell, Ross CB	2015 2010-11-12-13	Montclair, N.J Waxhaw, N.C
Cofield, Takoby OT	2011-12-13-14	Tarboro, N.C
Colantuoni, Jim OT	1979-80	Alexandria, Va
Cole, J.N. T	1929	Hamlet, N.C
Coleman, Jaylen RB Coleman, John OG	2019-20-21-22 2010-11-12	Matthews, N.C Florence, S.C
Collins, Clarence OG	1992-93-94-95	Forestville, Md
Collins, Rob QB	2014	St. Davids, Pa
Colonna, Dave TE Colyar, Jack QB	1986-87-88-89 2020	High Point, N.C Langhorne, Pa
Combs, Chris DT	1996-97-98-99	Roanoke, Va
Comer, Jeffrey WR	1976-77-78	Frederick, Md
Compitello, Joseph LB	1967-68-69	White Plains, N.Y
Condon, David T, G Cone, Matthew K	1960-61-62 2020	Parma, Ohio Louisville, Tenn
Conner, Bill HB	1953-54	Roanoke, Va
Connette, Brandon QB	2010, 12-13	Corona, Calif
Constantino, Paul C Conway, Christian S	1983-84-85-86	St. Louis, Mo Bronxville, N.Y
Cook, Earl DB	2013-14 1973-74, 76-77	Alexandria, Va
Cook, Glynn L. C	1943	Columbia, Miss
Cooper, Jason TE	1984-85-86-87	New Canaan, Conn
Copley, James E Corbett, Bob QB	1943 1974-75	Weston, W. Va Clarks Summit, Pa
Corders, Maurice DT	1972-73-74-75	Fayetteville, N.C
Cornelius, B.O. HB	1932-33-34	Winston-Salem, N.C
Corpus, Tom DE	1987-88-89	Westlake, Ohio
Cottingham, Andrew FB Courtillet, Marcel OE	1957-58 1967-68-69	Laurinburg, N.C Camp Springs, Md
Cowart, Jeffrey OL	2009	Forsyth, Ga
Coyne, Steve DB	1986-87	Newtown Square, Pa
Cox, Billy HB	1948-49-50	Mount Airy, N.C
Cox, Charles DB Cox, Daniel T	1971-72-73 1954-55-56	Mount Airy, N.C Gainesville, Fla
Cox, Robert FB	1932-33	Vernon, Texas
Craig, Ahmad DE	2020-21-22	Buford, Ga
Crain, Richard G	1960	Mount Holly, N.J
Crawford, Fred E, T Crawford, Laniel DB	1931-32-33 1974-75	Waynesville, N.C Wilkes-Barre, Pa
Crayton, Marc DL	1986-87-88	Bay Village, Ohio
Crenshaw, Keith RB	1978-79-80-81	Caroleen, N.C
Crigler, Norris QB Crisson, Stan F	1942 1961-62-63	Charlotte, N.C Cherryville, N.C
Crisson, Stan E Cromartie, Fred G	1962-63-64	Charlotte, N.C
Cronin, Kevin QB	2006	Middletown, Wis
Crowder, Jamison WR	2011-12-13-14	Monroe, N.C

Crowder, John C	1944-45	High Point, N.C.
Cruikshank, Robert FB	1958	Atlanta, Ga.
Crummie, Robert FB	1958-59	Clinton, N.C.
Crute, H. Futz	1920-21, 23	Winston-Salem, N.C.
Culp, Hank G	1924-25, 27	Spencer, N.C.
Culp, James C	1957	Washington, D.C.
Cunningham, Grant NG	1979	Seneca, S.C.
Curran, Robert DB	1985	Houston, Texas
Curran, Tim DL	1989-90-91	Baldwin, N.Y.
Curtis, Mike FB	1962-63-64	Rockville, Md.
Cuthbert, Randy RB	1989-90-91-92	Chalfont, Pa.
Cutler, Richard HB	1957	Preston, Minn.

	D • D • D	
Dallas, Craig DE	1979	Reidsville, N.C.
Dalton, James G	1961-62	Asheboro, N.C.
Dalmolin, Nicky TE	2020-21-22	Cumming, Ga.
Daniel, Keith WR	1987, 89	Hyattsville, Md.
Daniels, Matt S	2008-09-10-11	Fayetteville, Ga. Matawan, N.J.
Dapolito, Chris QB Dargan, Cedric TB		
Darnell, Leonard E	2001, 03-04-05 1938-39-40	Jacksonville, N.C.
Daugherty, John G	1930-39-40	Winston-Salem, N.C. Jeannette, Pa.
Davies, Mike DB	1969-70-71	Bay Village, Ohio
Davis, Austin C	2014-15-16-17	Mansfield, Texas
Davis, Charlie C	1942	Tampa, Fla.
Davis, Chris S	2004-05-06-07	Stone Mountain, Ga.
Davis, Fred T	1937	Newport, Vt.
Davis, Jason LB	2000-01	Gainesville, Fla.
Davis, Jasper HB, FB	1938-39-40	Wilson, N.C.
Davis, Jimmy C	1957	Durham, N.C.
Davis, Larry DB, QB	1966-67-68	Portsmouth, Va.
Davis, Lee G, T	1928-29-30	Waynesville, N.C.
Davis, Lee R. DB	1976	Alexandria, Va.
Davis, Robert C	1962-63-64	Aiken, S.C.
Davis, Tim P	1991-92	Pittsburgh, Pa.
Davis, Tom HB, FB	1941-42-43-44	Wilson, N.C.
Davis, Tony CB	2020-21-22	Gastonia, N.C.
Davis, William G	1946-47-48	Wilson, N.C.
Deane, Carl QB	1939-40	Charlottesville, Va.
Dearth, Jim OE	1967-68-69	Monroe, Wis.
Deaton, Darrell DB	1980, 82-83	Winston-Salem, N.C.
Deaver, Braxton TE	2011, 13, 15	Charlotte, N.C.
Debolt, Gene C, DE	1967-68-69	Columbus, Ohio
Decker, Todd QB	1992	Raleigh, N.C.
Decker, Tom FB	1981-82-83	Westerville, Ohio
Deckers, Evan LS	2022	Avon, Conn.
Deiter, Bill	1984	Chadds Ford, Pa.
DeLamielleure, Todd LB	1998-99-2000	Durham, N.C.
Deloatch, Sidney T	1954-55-56	Roanoke Rapids, N.C.
DeLuca, Scott LB	1990	Nutley, N.J.
Dempsey, Larry DB, HB	1966-67-68	Greensboro, N.C.
Dempsey, Luther E	1940-41	Greensboro, N.C.
Demore, Dave DE	1985-86-87	Pittsburgh, Pa.
Denne, Donald T	1957-58-59	Wierton, W. Va.
Denton, Kent QB	1964	Washington, N.C.
DeOrio, Matt RB	1994-95-96-97 1945-46-47-48	Jacksonville, Fla.
DeRogatis, Al C, T	1920-21	Newark, N.J.
Derrickson, Vernon DeSmyter, Randy K	2006	Dover, Del. Anderson, S.C.
DeStefano, Frank OT	1976-77	Webster, N.Y.
Deveaux, Elijah RB	2019	Waxhaw, N.C.
DeVine, Gene OT, TE	1974	West Bridgewater, Mass.
DeVolentine, Joe E	1939	Miami, Fla.
Devonshire, James FB, TB, E	1965-66-67	Carney's Point, N.J.
DeWalt-Ondijo, Jordan DE	2011-12-13-14	Prairie View, Texas
Dewan, Brendan LB	2002-03-04-05	Austin, Texas
Deyton, Robert G	1950	Raleigh, N.C.
Diamond, Gus G	1945	Burgettstown, Pa.
Diamont, Luca QB	2020-21	Venice, Calif.
Dickerson, Rodney DB	1986-87-88-89	Knightdale, N.C.
Dill, David	1973	Fort Scott, Kan.
Dillon, Cam LB	2022	Findlay, Ohio
Dilweg, Anthony QB, P	1985-86-87-88	Bethesda, Md.
Diminick, Mike DB	1985-86-87-88	Mount Carmel, Pa.
Dimukeje, Victor DE	2017-18-19-20	Baltimore, Md.
Dixon, John HB	1968	Nashville, Tenn.
Dixon, Rich DE	1974	Mechanicsburg, Pa.
Doby, Larry DB	1977-78	Montclair, N.J.
Dolan, John LB	1981, 83	Atlanta, Ga.
Dollar, Steve OL	1994	Garland, Texas
Dorsey, Stanley WR	1990-91-92-93	Baltimore, Md.
Douglas, Chris TB	2000-01-02-03	Sherrills Ford, N.C.
Douglas, T.J. CB	2014	Fort Myers, Fla.

Dow, Robert HB	1965-66	Short Beach, Conn.
Dowell, Bubba OG	1978	Louisville, Ky.
Dowling, Mike FB	2004-05	Baltimore, Md.
Downs, Greg WR	1986-87, 89	Dunwoody, Ga.
Doyle, Danny DE	2016-17	Bradenton, Fla.
Drescher, Eric LB	1978-79	Hershey, Pa.
Drew, John DT	2009	Midland, Ga.
Driggers, Jack K	2017-18-20	Tallahassee, Fla.
Driskell, Stanley QB	1977-78-79	Atlanta, Ga.
Drulis, Charles OE	1963-64-65	St. Louis, Mo.
Drum, Robert OL	2009	Hoover, Ala.
Drummer, Ronnie RB	2004-05-06-07	Salinas, Calif.
Drye, Carl G	1958	China Grove, N.C.
DuBose, Keith DB	1989-90-91-92	Sarasota, Fla.
Duke, Aaron C	1996-97	Thomasville, Ga.
Dufala, Greg OL, NG	1999-2000-01	Erie, Pa.
Duffy, Colin LS	2017	Newport Beach, Calif.
Dukes, Curt QB	2004-05	Stony Point, N.C.
Dukes, Curt QB Dull, John OG	2004-05 1969-70-71	Stony Point, N.C. Rutherford, N.J.
Dull, John OG	1969-70-71	Rutherford, N.J.
Dull, John OG Dunaway, Dave OE	1969-70-71 1964-65-66	Rutherford, N.J. Jacksonville, Fla.
Dull, John OG Dunaway, Dave OE Duncan, Bill E	1969-70-71 1964-65-66 1945, 47-48	Rutherford, N.J. Jacksonville, Fla. Morganton, N.C.
Dull, John OG Dunaway, Dave OE Duncan, Bill E Duncan, Jela RB	1969-70-71 1964-65-66 1945, 47-48 2012-13, 15-16	Rutherford, N.J. Jacksonville, Fla. Morganton, N.C. Charlotte, N.C.
Dull, John OG Dunaway, Dave OE Duncan, Bill E Duncan, Jela RB Dunlap, E.B. C	1969-70-71 1964-65-66 1945, 47-48 2012-13, 15-16 1932-33-34	Rutherford, N.J. Jacksonville, Fla. Morganton, N.C. Charlotte, N.C. Lawton, Okla.
Dull, John OG Dunaway, Dave OE Duncan, Bill E Duncan, Jela RB Dunlap, E.B. C Dunlap, Erik OG	1969-70-71 1964-65-66 1945, 47-48 2012-13, 15-16 1932-33-34 1996	Rutherford, N.J. Jacksonville, Fla. Morganton, N.C. Charlotte, N.C. Lawton, Okla. Garner, N.C.
Dull, John OG Dunaway, Dave OE Duncan, Bill E Duncan, Jela RB Dunlap, E.B. C Dunlap, Erik OG Dunlap, Jack G	1969-70-71 1964-65-66 1945, 47-48 2012-13, 15-16 1932-33-34 1996 1932-33-34	Rutherford, N.J. Jacksonville, Fla. Morganton, N.C. Charlotte, N.C. Lawton, Okla. Garner, N.C. Lawton, Okla.
Dull, John OG Dunaway, Dave OE Duncan, Bill E Duncan, Jela RB Dunlap, E.B. C Dunlap, Erik OG Dunlap, Jack G Dunn, Andy OL	1969-70-71 1964-65-66 1945, 47-48 2012-13, 15-16 1932-33-34 1996 1932-33-34 1989	Rutherford, N.J. Jacksonville, Fla. Morganton, N.C. Charlotte, N.C. Lawton, Okla. Garner, N.C. Lawton, Okla. Little Rock, Ark.
Dull, John OG Dunaway, Dave OE Duncan, Bill E Duncan, Jela RB Dunlap, E.B. C Dunlap, Erik OG Dunlap, Jack G Dunn, Andy OL Dunn, Mike QB	1969-70-71 1964-65-66 1945, 47-48 2012-13, 15-16 1932-33-34 1996 1932-33-34 1989 1975-76-77-78	Rutherford, N.J. Jacksonville, Fla. Morganton, N.C. Charlotte, N.C. Lawton, Okla. Garner, N.C. Lawton, Okla. Little Rock, Ark. Hampton, Va.
Dull, John OG Dunaway, Dave OE Duncan, Bill E Duncan, Jela RB Dunlap, E.B. C Dunlap, Erik OG Dunlap, Jack G Dunn, Andy OL Dunn, Mike OB Dupler, Phil FB	1969-70-71 1964-65-66 1945, 47-48 2012-13, 15-16 1932-33-34 1996 1932-33-34 1989 1975-76-77-78	Rutherford, N.J. Jacksonville, Fla. Morganton, N.C. Charlotte, N.C. Lawton, Okla. Garner, N.C. Lawton, Okla. Little Rock, Ark. Hampton, Va. Frankfort, Ind.
Dull, John OG Dunaway, Dave OE Duncan, Bill E Duncan, Jela RB Dunlap, E.B. C Dunlap, Erik OG Dunlap, Jack G Dunn, Andy OL Dunn, Mike OB Dupler, Phil FB Dupree, Terrence TE Durant, Mataeo RB Durner, Gus T	1969-70-71 1964-65-66 1945, 47-48 2012-13, 15-16 1932-33-34 1996 1932-33-34 1989 1975-76-77-78 1956-57	Rutherford, N.J. Jacksonville, Fla. Morganton, N.C. Charlotte, N.C. Lawton, Okla. Garner, N.C. Lawton, Okla. Little Rock, Ark. Hampton, Va. Frankfort, Ind. Seffner, Fla.
Dull, John OG Dunaway, Dave OE Duncan, Bill E Duncan, Jela RB Dunlap, E.B. C Dunlap, Erik OG Dunlap, Jack G Dunn, Andy OL Dunn, Mike OB Dupler, Phil FB Dupree, Terrence TE Durant, Mataeo RB	1969-70-71 1964-65-66 1945, 47-48 2012-13, 15-16 1932-33-34 1996 1932-33-34 1989 1975-76-77-78 1956-57 1996-97-98-99 2018-19-20-21	Rutherford, N.J. Jacksonville, Fla. Morganton, N.C. Charlotte, N.C. Lawton, Okla. Garner, N.C. Lawton, Okla. Little Rock, Ark. Hampton, Va. Frankfort, Ind. Seffner, Fla. McCormick, S.C.
Dull, John OG Dunaway, Dave OE Duncan, Bill E Duncan, Jela RB Dunlap, E.B. C Dunlap, Eik OG Dunlap, Jack G Dunn, Andy OL Dunn, Mike QB Dupler, Phil FB Dupree, Terrence TE Durant, Mataeo RB Durner, Gus T Dusek, David DE Dutrow, George HB	1969-70-71 1964-65-66 1945, 47-48 2012-13, 15-16 1932-33-34 1996 1932-33-34 1989 1975-76-77-78 1956-57 1996-97-98-99 2018-19-20-21 1933-34-35 1973-74-75 1956-57-58	Rutherford, N.J. Jacksonville, Fla. Morganton, N.C. Charlotte, N.C. Lawton, Okla. Garner, N.C. Lawton, Okla. Little Rock, Ark. Hampton, Va. Frankfort, Ind. Seffner, Fla. McCormick, S.C. Asheville, N.C. McLean, Va. Washington, D.C.
Dull, John OG Dunaway, Dave OE Duncan, Bill E Duncan, Jela RB Dunlap, E.B. C Dunlap, Erik OG Dunlap, Jack G Dunn, Andy OL Dunn, Mike OB Dupler, Phil FB Dupree, Terrence TE Durant, Mataeo RB Durner, Gus T Dusek, David DE	1969-70-71 1964-65-66 1945, 47-48 2012-13, 15-16 1932-33-34 1996 1932-33-34 1989 1975-76-77-78 1996-97-98-99 2018-19-20-21 1933-34-35	Rutherford, N.J. Jacksonville, Fla. Morganton, N.C. Charlotte, N.C. Lawton, Okla. Garner, N.C. Lawton, Okla. Little Rock, Ark. Hampton, Va. Frankfort, Ind. Seffner, Fla. McCormick, S.C. Asheville, N.C. McLean, Va.

-		6		6
E	•	E	•	E

	E - E - E	
Eanes, Thomas G	1925-26	Lexington, N.C.
Earngey, Willard G, E, HB	1935-36-37	Rockford, III.
Earon, Blaine E	1949-50-51	Altoona, Pa.
East, Joel DL, OL	2004-05	Cambridge, Ohio
Eaves, Willard HB, QB	1938-39	Athens, Tenn.
Eberdt, Sam FB, QB	1953-54	Arlington, Va.
Ebinger, Phil C	1980-81-82-83	Atlanta, Ga.
Econn, Chris LB	1995	
Edens, Thomas DB, OE	1967-68	Sumter, S.C.
Edwards, DeVon S, CB	2013-14-15-16	Covington, Ga.
Edwards, Evrett S	2014-15	Woodbridge, Va.
Edwards, Fred C, E	1936-37	Bloomsburg, Pa.
Edwards, George LB	1985-86-87-88-89	Siler City, N.C.
Edwards, J.B. OG, NG	1966-67-68	Portsmouth, Va.
Edwards, Jeramy S, LB	2003-04-05-06	Jackson, N.J.
Edwards, Rodrick DB	1991, 93	Houston, Texas
Edwards, Steve DT	1975-76	Fairfax, Va.
Edwards, Tee SS	1992-93-94-95	Decatur, Ga.
Egboh, Patrick DE	2007-08-09-10	Mesquite, Texas
Egbuniwe, Chike LB	1994-95-96-97	Dallas, Texas
Egge, Jeroen C	1992-93-94-95	Pearl River, La.
Eily, Derek C	1984	Roxboro, N.C.
Eily, Kedrick DL	1988-89	Roxboro, N.C.
Eisenberg, Judd C	1979, 81	Radnor, Pa.
Eisenberg, Lloyd T	1944, 47-48-49	Philadelphia, Pa.
Eldridge, Wade G	1940	Mount Airy, N.C.
Elliott, Ronnie WR	2002-03-04-05	Huntsville, Ala.
Ellis, Jamal DB	1991-92, 94	Lancaster, Texas
Ellie, Zamari DE	2020-21	Henderson, N.C.
El-Masry, John DE	1983-84, 86	Waltham, Mass.
English, Everett	1921, 23	Monroe, N.C.
Epperson, Duane TB	1997-98-99-2000	Falls Church, Va.
Erdeljac, Ben WR	1997, 99-2000-01	Oakmont, Pa.
Ershler, Arthur HB	1930-31-32	Hudson, N.Y.
Eslick, John RB	1946-47-48	Fayetteville, Tenn.
Evans, Brad OL	1970-71	Durham, N.C.
Everett, John	1923	Rockingham, N.C.
Ewell, Keith WR	1988-89-90-91	Miami, Fla.
Ezerski, Frank Jr. FB	1940	Monessen, Pa.
Ezzard, Rodney CB	2004, 07	Atlanta, Ga.

$F \bullet F \bullet F$

Fakih, Adam LB	2021	Dearborn Heights, Mich.
Falcone, Sonny DT, LB	1973-74-75	Durham, N.C.
Falls, Ronnie C	1952-53-54-55	High Point, N.C.
Faris, Jeffrey S	2011	Knoxville, Tenn.
Farmer, Ray FS	1992-93-94-95	Kernersville, N.C.

Farquhar, John TE	1990-91, 93-94	Stanford, Calif.
Farrell, Jack TE	2010, 12	Atlanta, Ga.
Fawcett, Blake G	1941-42	Alderson, W. Va.
Feamster, Brandon S	2016-17-18	Exton, Pa.
Fehling, James OT	1973-74-75	Reading, Pa.
Feinberg, Alex P	2006	Thomasville, Ga.
Felder, Kendral WR, LB	2003-04-05	Wilson, N.C.
Felty, Ralph T	1941-42	Ashland, Ky.
Ferguson, Quaven DT	2015-16	Easley, S.C.
Fesperman, W.D. T, G	1953-54-55	Winston-Salem, N.C.
Fetsko, Robert HB, E	1957-58-59	Johnstown, Pa.
Field, Herbert E, HB	1950-51-52	Martinsville, Va.
Fields Jr., Bryon CB	2013-14, 16-17	Charlotte, N.C.
Fincher, Michael WR	1987-88	Port Chester, N.Y.
Finison, Joey OG	2011-12	Greensboro, N.C.
Finley, Robert HB	1924-25	Asheville, N.C.
Finney, Cole TE	2020-21-22	Hingham, Mass.
Fischer, Charles T, E	1935-36-37	West Haven, Conn.
Fischer, Spence QB	1992-93-94-95	Atlanta, Ga.
Fisher, Lucas DE, LB	2012, 14	Monroe, N.C.
Fisher-Smith, Isaiah S	2020-21-22	Greensboro, N.C.
Fitch, Robert OG, LB	1970-71	Fairmont, W. Va.
Fitzpatrick, Michael DB, LB	1968-69	Bethesda, Md.
Flanagan, Greg WR	1983, 85-86	Sarasota, Fla.
Fleming, Robert OG	1997-98-99-2000	Panama City, Fla.
Flemming, Dominique WR	1993-94-95-96	Raleigh, N.C.
Fletcher, Frank DB	1972	Chesapeake, Va.
Flick, Andy C	1997	San Francisco, Calif.
Flowers, Richmond WR	1996, 98-99	Birmingham, Ala.
Foley, Brian OG	2021-22	Clarendon Hills, III.
Folger, Fred WB, TB	1946-47-48	Mount Airy, N.C.
Fondren, Frank III C	1965-66	Roanoke Rapids, N.C.
Forbis, Jim LB, TB	1970-71	Matthews, N.C.
Force, Teddy OT	2012	Lancaster, Pa.
Ford, Gerald TE	1993-94-95-96	Missouri City, Texas
Fordham, Ben DB, WR	1972-73-74	Columbus, Ga.
Foster, Tony WR, CB	2009-10-11-12	Burlington, N.C.
Fowler, Brendan LB	2011	Wantagh, N.Y.
Fowler, Ryan LB	2000-01-02-03	Redington Shores, Fla.
Fox, Daryl C	1969-70	Aliquippa, Pa.
Foxx, Justin DE	2010-11-12-13	Charlotte, N.C.
Foxworthy, Jay LB	1982, 84	College Park, Ga.
Foyle, Bob MG	1965-66-67	Hawthorne, N.J.
France, C.J. LB	2011-12-13-14	Columbus, Ga.
Francis, Jerry T	1964	Caroleen, N.C.
Frank, John QB	1924-25-26	Mt. Airy, N.C.
Franklin, Ja'Mion DT	2021-22 1980-81-82	Ridgely, Md.
Franks, Carl TE Frederick, Gary WR	1981-82-83-84	Garner, N.C. Goldsboro, N.C.
Frederick, Ron WR	1979-80-81	Goldsboro, N.C.
Freeman, Heath K	2001	Short Hills, N.J.
Freeman, Justin OL	2008	Ahoskie, N.C.
Freeman, Tre LB	2022	Durham, N.C.
Freeman, Willard DE	1976-77	Washington, D.C.
Freile, Guillermo K, WR	2011	Miami, Fla.
Friedlund, John FB, WB	1948-49	DeLand, Fla.
Friedman, Bert C, T	1929, 31	New York City, N.Y.
Friedman, Lennie OT	1995-96-97-98	West Milford, N.J.
Frye, Ben DT	2018-19-20-21	Dublin, Ohio
Fryer, Aaron TB	2003-04, 06	Tampa, Fla.
Fuller, Keyston WR	2017-18	Griffin, Ga.
Fuqua, Jimmy G	1962-63	Spray, N.C.
Fuqua, Mike C, TE	1979-80-81	Eden, N.C.
Fusco, Vince PK	1975-76	New Hyde Park, N.Y.
Futrell, Billy HB	1961-62-63	Lynchburg, Va.

G • G • G2017-18-19

Gagnon, Xander LB	2017-18-19	Charlotte, N.C.
Gaines, Kyle LB	1990-91	Snellville, Ga.
Gainey, Catron S	2006-07-08-09	Hephzibah, Ga.
Galaska, Jeff TE	1992-93-94	Strongsville, Ohio
Gallman II, Eric WR	2022	Charlotte, N.C.
Gallman, Leroy RB	1990-91-92-93	Westfield, N.J.
Gamble, Austin LB	2009-10-11-12	Weston, Fla.
Gantt, Bob E, BB	1941-42-43, 46	Durham, N.C.
Garber, Brent K	2000-01-02-03	Thomasville, Ga.
Garda, Bob HB	1959-60	Alexandria, Va.
Gardinier, Richard T	1947	Miami, Fla.
Gardner, James III T	1957-58-59	Portsmouth, Ohio
Gardner, Randy PK	1989-90-91-92	Jacksonville, Fla.
Gardner, Robert G	1960	Portsmouth, Ohio
Gardner, Sam HB, BB	1935-36	Charleston, W. Va.
Garner, Gilroy QB	1960-61-62	Augusta, Ga.
Garner, Jarett WR	2020-21	Harrisburg, N.C.

Garner, Mike OG	1969	Shawnee Mission, Kan.
Garrett, Reid	1921	
Garstkiewicz, Gary DB	1978-79-80	West Berlin, N.J.
Garvin, Greg FB	1971-72	Villa Park, III.
Garwood, Arthur FB Gattis, Corey WR	1974 2011-12	Villanova, Pa. Durham, N.C.
Gawdun, George DB	1976-77-78-79	Bricktown, N.J.
Gee, Chet DB	1980, 83	Columbia, Md.
Gee, Norman DT, TE	2006	Severna Park, Md.
Gehsmann, Kevin LB	2018	Greensboro, N.C.
Geis, Adam SE	1994-95-96-97	Durham, N.C.
Gelbert, Daniel E	1959-60-61	Easton, Pa.
Gelotte, John OT	2020-21-22 2002-03	Roebuck, S.C. Havelock, N.C.
George, Temo CB Gersbach, Carl G	1966	Swarthmore, Pa.
Gibbs, David DB	1970-71	Thomasville, N.C.
Gibson, James E. C	1949-50	Winston-Salem, N.C.
Gibson, James F. E	1949-50-51	Wilmington, N.C.
Gibson, Travis OG	2012	Miami, Fla.
Giffin, Jerry DE, LB	1970-71	Camp Hill, Pa.
Gilbert, Mark CB	2016-17-18-20	Fayetteville, N.C.
Giles-Harris, Joe LB	2016-17-18 1940-41	Nyack, N.Y.
Gill, Aubrey C Gill, Keith RB	1990-91-92-93	Petersburg, Va. Orlando, Fla.
Gilson, Elmer LB, DE	1972-73-74-75	New Castle, Pa.
Ginn, Carson OT	2013-14	Belmont, N.C.
Glacken, Scotty QB	1963-64-65	Bethesda, Md.
Glankler, John DT	1978	Cincinnati, Ohio
Gleason, Francis E	1952	Washington, D.C.
Glover, Bobby DB	1980	Atlanta, Ga.
Glover, Tyree LB	2009-10	Crescent City, Fla.
Goddard, Pete G Godfrey, Jim LB	1940-41 1984-85-86-87	Rocky Mount, N.C.
Godfrey, O.C. FB, HB	1928-29	Virginia Beach, Va. Spencer, N.C.
Goins, Herbert FB, G, C	1965-66-67	Charlotte, N.C.
Goldberg, Cameron OT	2005-06-07-08	Lutherville, Md.
Gombar, Greg LB, DE	1975	Clairton, Pa.
Gonet, Ned FB, LB, DE	1977-78-79	Vienna, Va.
Gordon, John C	1994-95-96-97	San Antonio, Texas
Gore, Art TB		Guire Air Force Base, N.Y.
Gourley, Alex C Gowdy, Reggie LB	2017 1986-87	Mooresville, N.C. Washington, D.C.
Grace, Chuck OG, MG, T	1967-68	Carbondale, III.
Grant, Lamar CB	1996-97-98-99	Jackson, N.J.
Grant, Truett G		High Point, N.C.
	1951-52	
Grant, Wesley G	1963	Kannapolis, N.C.
Grantham, Julius TB	1963 1983-84-85-86	Kannapolis, N.C. Belleville, III.
Grantham, Julius TB Granville, Billy LB	1963 1983-84-85-86 1993-94-95-96	Kannapolis, N.C. Belleville, III. Lawrenceville, N.J.
Grantham, Julius TB Granville, Billy LB Gray, Gavin DB	1963 1983-84-85-86 1993-94-95-96 1990-91-92-93	Kannapolis, N.C. Belleville, III. Lawrenceville, N.J. Portsmouth, R.I.
Grantham, Julius TB Granville, Billy LB Gray, Gavin DB Gray, Noah TE	1963 1983-84-85-86 1993-94-95-96 1990-91-92-93 2017-18-19-20	Kannapolis, N.C. Belleville, III. Lawrenceville, N.J. Portsmouth, R.I. Leominster, Mass.
Grantham, Julius TB Granville, Billy LB Gray, Gavin DB Gray, Noah TE Grayson, Mike TB	1963 1983-84-85-86 1993-94-95-96 1990-91-92-93 2017-18-19-20 1980-81-82-83	Kannapolis, N.C. Belleville, III. Lawrenceville, N.J. Portsmouth, R.I. Leominster, Mass. Falls Church, Va.
Grantham, Julius TB Granville, Billy LB Gray, Gavin DB Gray, Noah TE	1963 1983-84-85-86 1993-94-95-96 1990-91-92-93 2017-18-19-20	Kannapolis, N.C. Belleville, III. Lawrenceville, N.J. Portsmouth, R.I. Leominster, Mass.
Grantham, Julius TB Granville, Billy LB Gray, Gavin DB Gray, Noah TE Grayson, Mike TB Green, Alex S Green, Bruce "Willie" E	1963 1983-84-85-86 1993-94-95-96 1990-91-92-93 2017-18-19-20 1980-81-82-83 2001-02-03-04	Kannapolis, N.C. Belleville, III. Lawrenceville, N.J. Portsmouth, R.I. Leominster, Mass. Falls Church, Va. Hyattsville, Md. Greensboro, N.C.
Grantham, Julius TB Granville, Billy LB Gray, Gavin DB Gray, Noah TE Grayson, Mike TB Green, Alex S	1963 1983-84-85-86 1993-94-95-96 1990-91-92-93 2017-18-19-20 1980-81-82-83 2001-02-03-04 1925	Kannapolis, N.C. Belleville, III. Lawrenceville, N.J. Portsmouth, R.I. Leominster, Mass. Falls Church, Va. Hyattsville, Md.
Grantham, Julius TB Granville, Billy LB Gray, Gavin DB Gray, Noah TE Grayson, Mike TB Green, Alex S Green, Bruce "Willie" E Green, David OB Green, Doug WR Green, Jeffrey DE	1963 1983-84-85-86 1993-94-95-96 1990-91-92-93 2017-18-19-20 1980-81-82-83 2001-02-03-04 1925 1996-97	Kannapolis, N.C. Belleville, III. Lawrenceville, N.J. Portsmouth, R.I. Leominster, Mass. Falls Church, Va. Hyattsville, Md. Greensboro, N.C. Charlotte, N.C. Graham, N.C. Woodbury, N.J.
Grantham, Julius TB Granville, Billy LB Gray, Gavin DB Gray, Noah TE Grayson, Mike TB Green, Alex S Green, Bruce "Willie" E Green, David QB Green, Doug WR Green, Jeffrey DE Green, Ray FB, QB, T	1963 1983-84-85-86 1993-94-95-96 1990-91-92-93 2017-18-19-20 1980-81-82-83 2001-02-03-04 1925 1996-97 1983, 85-86-87 1974-75-76-77 1950-51-52	Kannapolis, N.C. Belleville, III. Lawrenceville, N.J. Portsmouth, R.I. Leominster, Mass. Falls Church, Va. Hyattsville, Md. Greensboro, N.C. Charlotte, N.C. Graham, N.C. Woodbury, N.J. Fayettevile, N.C.
Grantham, Julius TB Granville, Billy LB Gray, Gavin DB Gray, Noah TE Grayson, Mike TB Green, Alex S Green, Bruce "Willie" E Green, David OB Green, Doug WR Green, Jeffrey DE Green, Ray FB, OB, T Greene, Brian CB, S	1963 1983-84-85-86 1993-94-95-96 1990-91-92-93 2017-18-19-20 1980-81-82-83 2001-02-03-04 1925 1996-97 1983, 85-86-87 1974-75-76-77 1950-51-52 2002-03-04-05	Kannapolis, N.C. Belleville, III. Lawrenceville, N.J. Portsmouth, R.I. Leominster, Mass. Falls Church, Va. Hyattsville, Md. Greensboro, N.C. Charlotte, N.C. Graham, N.C. Woodbury, N.J. Fayettevile, N.C. Kennesaw, Ga.
Grantham, Julius TB Granville, Billy LB Gray, Gavin DB Gray, Noah TE Grayson, Mike TB Green, Alex S Green, Bruce "Willie" E Green, David QB Green, Doug WR Green, Jeffrey DE Green, Bry FB, OB, T Greene, Brian CB, S Greene, Zach CB	1963 1983-84-85-86 1993-94-95-96 1990-91-92-93 2017-18-19-20 1980-81-82-83 2001-02-03-04 1925 1996-97 1983, 85-86-87 1974-75-76-77 1950-51-52 2002-03-04-05 2009-10-11	Kannapolis, N.C. Belleville, III. Lawrenceville, N.J. Portsmouth, R.I. Leominster, Mass. Falls Church, Va. Hyattsville, Md. Greensboro, N.C. Charlotte, N.C. Graham, N.C. Woodbury, N.J. Fayettevile, N.C. Kennesaw, Ga. Raleigh, N.C.
Grantham, Julius TB Granville, Billy LB Gray, Gavin DB Gray, Noah TE Grayson, Mike TB Green, Alex S Green, Bruce "Willie" E Green, Doug WR Green, Jeffrey DE Green, Ray FB, QB, T Greene, Brian CB, S Greene, Zach CB Gregory, Art T	1963 1983-84-85-86 1993-94-95-96 1990-91-92-93 2017-18-19-20 1980-81-82-83 2001-02-03-04 1925 1996-97 1983, 85-86-87 1974-75-76-77 1950-51-52 2002-03-04-05 2009-10-11 1960-61-62	Kannapolis, N.C. Belleville, III. Lawrenceville, N.J. Portsmouth, R.I. Leominster, Mass. Falls Church, Va. Hyattsville, Md. Greensboro, N.C. Charlotte, N.C. Graham, N.C. Woodbury, N.J. Fayettevile, N.C. Kennesaw, Ga. Raleigh, N.C.
Grantham, Julius TB Granville, Billy LB Gray, Gavin DB Gray, Noah TE Grayson, Mike TB Green, Alex S Green, Bruce "Willie" E Green, David OB Green, Doug WR Green, Jeffrey DE Green, Ray FB, OB, T Greene, Brian CB, S Greene, Zach CB Gregory, Art T Grier, Britton S, LB	1963 1983-84-85-86 1993-94-95-96 1990-91-92-93 2017-18-19-20 1980-81-82-83 2001-02-03-04 1995-97 1996-97 1996-85-86-87 1974-75-76-77 1950-51-52 2002-03-04-05 2009-10-11 1960-61-62 2011-12, 14-15	Kannapolis, N.C. Belleville, III. Lawrenceville, N.J. Portsmouth, R.I. Leominster, Mass. Falls Church, Va. Hyattsville, Md. Greensboro, N.C. Charlotte, N.C. Graham, N.C. Woodbury, N.J. Fayettevile, N.C. Kennesaw, Ga. Raleigh, N.C. Aiken, S.C. Charlotte, N.C.
Grantham, Julius TB Granville, Billy LB Gray, Gavin DB Gray, Noah TE Grayson, Mike TB Green, Alex S Green, Bruce "Willie" E Green, David OB Green, Doug WR Green, Jeffrey DE Green, Ray FB, QB, T Greene, Brian CB, S Greene, Zach CB Gregory, Art T Grier, Britton S, LB Griffin, Jack LS	1963 1983-84-85-86 1993-94-95-96 1990-91-92-93 2017-18-19-20 1980-81-82-83 2001-02-03-04 1925 1996-97 1983, 85-86-87 1974-75-76-77 1950-51-52 2002-03-04-05 2009-10-11 1960-61-62	Kannapolis, N.C. Belleville, III. Lawrenceville, N.J. Portsmouth, R.I. Leominster, Mass. Falls Church, Va. Hyattsville, Md. Greensboro, N.C. Charlotte, N.C. Woodbury, N.J. Fayettevile, N.C. Kennesaw, Ga. Raleigh, N.C. Aiken, S.C. Charlotte, N.C.
Grantham, Julius TB Granville, Billy LB Gray, Gavin DB Gray, Noah TE Grayson, Mike TB Green, Alex S Green, Bruce "Willie" E Green, David OB Green, Doug WR Green, Jeffrey DE Green, Ray FB, OB, T Greene, Brian CB, S Greene, Zach CB Gregory, Art T Grier, Britton S, LB	1963 1983-84-85-86 1993-94-95-96 1990-91-92-93 2017-18-19-20 1980-81-82-83 2001-02-03-04 1925 1996-97 1983, 85-86-87 1974-75-76-77 1950-51-52 2002-03-04-05 2009-10-11 1960-61-62 2011-12, 14-15 2020, 22	Kannapolis, N.C. Belleville, III. Lawrenceville, N.J. Portsmouth, R.I. Leominster, Mass. Falls Church, Va. Hyattsville, Md. Greensboro, N.C. Charlotte, N.C. Graham, N.C. Woodbury, N.J. Fayettevile, N.C. Kennesaw, Ga. Raleigh, N.C. Aiken, S.C. Charlotte, N.C.
Grantham, Julius TB Granville, Billy LB Gray, Gavin DB Gray, Noah TE Grayson, Mike TB Green, Alex S Green, Bruce "Willie" E Green, David QB Green, Doug WR Green, Jeffrey DE Green, Brian CB, S Greene, Zach CB Gregory, Art T Grier, Britton S, LB Griffin, Jack LS Grigg, Ben Fred T Grimes, Dale C Grissom, Tyran DT	1963 1983-84-85-86 1993-94-95-96 1990-91-92-93 2017-18-19-20 1980-81-82-83 2001-02-03-04 1925 1996-97 1983, 85-86-87 1974-75-76-77 1950-51-52 2002-03-04-05 2009-10-11 1960-61-62 2011-12, 14-15 2020, 22 1923-24-25-26 1970-71-72	Kannapolis, N.C. Belleville, III. Lawrenceville, N.J. Portsmouth, R.I. Leominster, Mass. Falls Church, Va. Hyattsville, Md. Greensboro, N.C. Charlotte, N.C. Graham, N.C. Woodbury, N.J. Fayettevile, N.C. Kennesaw, Ga. Raleigh, N.C. Aiken, S.C. Charlotte, N.C. Nichols Hills, Okla. Gastonia, N.C. Aliquippa, Pa. Detroit, Mich.
Grantham, Julius TB Granville, Billy LB Gray, Gavin DB Gray, Noah TE Grayson, Mike TB Green, Alex S Green, Bruce "Willie" E Green, David OB Green, Doug WR Green, Jeffrey DE Green, Brian CB, S Greene, Srian CB, S Greene, Azar CB Gregory, Art T Grier, Britton S, LB Griffin, Jack LS Grigg, Ben Fred T Grimes, Dale C Grissom, Tyran DT Gross, John HB	1963 1983-84-85-86 1993-94-95-96 1990-91-92-93 2017-18-19-20 1980-81-82-83 2001-02-03-04 1995-97 1996-97 1996-98-85-86-87 1974-75-76-77 1950-51-52 2002-03-04-05 2009-10-11 1960-61-62 2011-12, 14-15 2020, 22 1923-24-25-26 1970-71-72 1998, 2000	Kannapolis, N.C. Belleville, III. Lawrenceville, N.J. Portsmouth, R.I. Leominster, Mass. Falls Church, Va. Hyattsville, Md. Greensboro, N.C. Charlotte, N.C. Graham, N.C. Woodbury, N.J. Fayettevile, N.C. Kennesaw, Ga. Raleigh, N.C. Aiken, S.C. Charlotte, N.C. Nichols Hills, Okla. Gastonia, N.C. Aliquippa, Pa. Detroit, Mich. North Braddock, Pa.
Grantham, Julius TB Granville, Billy LB Gray, Gavin DB Gray, Noah TE Grayson, Mike TB Green, Alex S Green, Bruce "Willie" E Green, David OB Green, Doug WR Green, Jeffrey DE Green, Brian CB, S Greene, Tack CB Gregory, Art T Grier, Britton S, LB Griffin, Jack LS Grigg, Ben Fred T Grimes, Dale C Grissom, Tyran DT Gross, John HB Grune, George QB, HB	1963 1983-84-85-86 1993-94-95-96 1990-91-92-93 2017-18-19-20 1980-81-82-83 2001-02-03-04 1925 1996-97 1983, 85-86-87 1974-75-76-77 1950-51-52 2002-03-04-05 2009-10-11 1960-61-62 2011-12, 14-15 2020, 22 1923-24-25-26 1970-71-72 1998, 2000	Kannapolis, N.C. Belleville, III. Lawrenceville, N.J. Portsmouth, R.I. Leominster, Mass. Falls Church, Va. Hyattsville, Md. Greensboro, N.C. Charlotte, N.C. Woodbury, N.J. Fayettevile, N.C. Kennesaw, Ga. Raleigh, N.C. Charlotte, N.C. Nichols Hills, Okla. Gastonia, N.C. Aliquippa, Pa. Detroit, Mich. North Braddock, Pa. White Plains, N.Y.
Grantham, Julius TB Granville, Billy LB Gray, Gavin DB Gray, Noah TE Grayson, Mike TB Green, Alex S Green, Bruce "Willie" E Green, David OB Green, Doug WR Green, Doug WR Green, Brian CB, S Greene, Ray FB, OB, T Greene, Brian CB, S Greene, Zach CB Gregory, Art T Grier, Britton S, LB Griffin, Jack LS Grigg, Ben Fred T Grims, Dale C Grissom, Tyran DT Gross, John HB Grune, George OB, HB Grupp, Robert DB, P	1963 1983-84-85-86 1993-94-95-96 1990-91-92-93 2017-18-19-20 1980-81-82-83 2001-02-03-04 1925 1996-97 1983, 85-86-87 1974-75-76-77 1950-51-52 2002-03-04-05 2009-10-11 1960-61-62 2011-12, 14-15 2020, 22 1923-24-25-26 1970-71-72 1998, 2000 1939	Kannapolis, N.C. Belleville, III. Lawrenceville, N.J. Portsmouth, R.I. Leominster, Mass. Falls Church, Va. Hyattsville, Md. Greensboro, N.C. Charlotte, N.C. Woodbury, N.J. Fayettevile, N.C. Kennesaw, Ga. Raleigh, N.C. Aiken, S.C. Charlotte, N.C. Nichols Hills, Okla. Gastonia, N.C. Aliquippa, Pa. Detroit, Mich. North Braddock, Pa. White Plains, N.Y. Langhorne, Pa.
Grantham, Julius TB Granville, Billy LB Gray, Gavin DB Gray, Noah TE Grayson, Mike TB Green, Alex S Green, Bruce "Willie" E Green, David QB Green, David QB Green, Doug WR Green, Jeffrey DE Green, Brian CB, S Greene, Zach CB Gregory, Art T Grier, Britton S, LB Griffin, Jack LS Grigg, Ben Fred T Grimes, Dale C Grissom, Tyran DT Gross, John HB Grune, George QB, HB Grupp, Robert DB, P Guidry, Andrew, C	1963 1983-84-85-86 1993-94-95-96 1990-91-92-93 2017-18-19-20 1980-81-82-83 2001-02-03-04 1925 1996-97 1983, 85-86-87 1974-75-76-77 1950-51-52 2002-03-04-05 2009-10-11 1960-61-62 2011-12, 14-15 2020, 22 1923-24-25-26 1970-71-72 1998, 2000 1939 1950-51 1973-74-75-76 2005	Kannapolis, N.C. Belleville, III. Lawrenceville, N.J. Portsmouth, R.I. Leominster, Mass. Falls Church, Va. Hyattsville, Md. Greensboro, N.C. Charlotte, N.C. Graham, N.C. Woodbury, N.J. Fayettevile, N.C. Kennesaw, Ga. Raleigh, N.C. Aiken, S.C. Charlotte, N.C. Nichols Hills, Okla. Gastonia, N.C. Aliquippa, Pa. Detroit, Mich. North Braddock, Pa. White Plains, N.Y. Langhorne, Pa. Salem, Va.
Grantham, Julius TB Granville, Billy LB Gray, Gavin DB Gray, Noah TE Grayson, Mike TB Green, Alex S Green, Bruce "Willie" E Green, David QB Green, Doug WR Green, Jeffrey DE Green, Jeffrey DE Green, Brian CB, S Greene, Zach CB Gregory, Art T Grier, Britton S, LB Grigg, Ben Fred T Grimes, Dale C Grissom, Tyran DT Gross, John HB Grune, George QB, HB Grupp, Robert DB, P Guidry, Andrew, C Gulley, Richard OT	1963 1983-84-85-86 1993-94-95-96 1990-91-92-93 2017-18-19-20 1980-81-82-83 2001-02-03-04 1925 1996-97 1983, 85-86-87 1974-75-76-77 1950-51-52 2002-03-04-05 2009-10-11 1960-61-62 2011-12, 14-15 2020, 22 1923-24-25-26 1970-71-72 1998, 2000 1939 1950-51 1973-74-75-76 2005	Kannapolis, N.C. Belleville, III. Lawrenceville, N.J. Portsmouth, R.I. Leominster, Mass. Falls Church, Va. Hyattsville, Md. Greensboro, N.C. Charlotte, N.C. Graham, N.C. Woodbury, N.J. Fayettevile, N.C. Kennesaw, Ga. Raleigh, N.C. Aiken, S.C. Charlotte, N.C. Nichols Hills, Okla. Gastonia, N.C. Aliquippa, Pa. Detroit, Mich. North Braddock, Pa. White Plains, N.Y. Langhorne, Pa. Salem, Va. Salem, Va.
Grantham, Julius TB Granville, Billy LB Gray, Gavin DB Gray, Noah TE Grayson, Mike TB Green, Alex S Green, Bruce "Willie" E Green, David QB Green, David QB Green, Doug WR Green, Jeffrey DE Green, Brian CB, S Greene, Zach CB Gregory, Art T Grier, Britton S, LB Griffin, Jack LS Grigg, Ben Fred T Grimes, Dale C Grissom, Tyran DT Gross, John HB Grune, George QB, HB Grupp, Robert DB, P Guidry, Andrew, C	1963 1983-84-85-86 1993-94-95-96 1990-91-92-93 2017-18-19-20 1980-81-82-83 2001-02-03-04 1925 1996-97 1983, 85-86-87 1974-75-76-77 1950-51-52 2002-03-04-05 2009-10-11 1960-61-62 2011-12, 14-15 2020, 22 1923-24-25-26 1970-71-72 1998, 2000 1939 1950-51 1973-74-75-76 2005	Kannapolis, N.C. Belleville, III. Lawrenceville, N.J. Portsmouth, R.I. Leominster, Mass. Falls Church, Va. Hyattsville, Md. Greensboro, N.C. Charlotte, N.C. Graham, N.C. Woodbury, N.J. Fayettevile, N.C. Kennesaw, Ga. Raleigh, N.C. Aiken, S.C. Charlotte, N.C. Nichols Hills, Okla. Gastonia, N.C. Aliquippa, Pa. Detroit, Mich. North Braddock, Pa. White Plains, N.Y. Langhorne, Pa. Salem, Va.
Grantham, Julius TB Granville, Billy LB Gray, Gavin DB Gray, Noah TE Grayson, Mike TB Green, Alex S Green, Bruce "Willie" E Green, David QB Green, Doug WR Green, Jeffrey DE Green, Brian CB, S Greene, Zach CB Greene, Zach CB Gregory, Art T Grier, Britton S, LB Griffin, Jack LS Grigg, Ben Fred T Grimes, Dale C Grissom, Tyran DT Gross, John HB Grune, George QB, HB Grupp, Robert DB, P Guildry, Andrew, C Gulley, Richard OT Gunter, Donald OG, OT	1963 1983-84-85-86 1993-94-95-96 1990-91-92-93 2017-18-19-20 1980-81-82-83 2001-02-03-04 1995-97 1996-97 1996-85-86-87 1974-75-76-77 1950-51-52 2002-03-04-05 2009-10-11 1960-61-62 2011-12, 14-15 2020, 22 1923-24-25-26 1970-71-72 1998, 2000 1939 1950-51 1973-74-75-76 2005	Kannapolis, N.C. Belleville, III. Lawrenceville, N.J. Portsmouth, R.I. Leominster, Mass. Falls Church, Va. Hyattsville, Md. Greensboro, N.C. Charlotte, N.C. Woodbury, N.J. Fayettevile, N.C. Kennesaw, Ga. Raleigh, N.C. Aiken, S.C. Charlotte, N.C. Nichols Hills, Okla. Gastonia, N.C. Aliquippa, Pa. Detroit, Mich. North Braddock, Pa. White Plains, N.Y. Langhorne, Pa. Salem, Va. Ocean, N.J. Erie, Pa.
Grantham, Julius TB Granville, Billy LB Gray, Gavin DB Gray, Noah TE Grayson, Mike TB Green, Alex S Green, Bruce "Willie" E Green, David OB Green, Doug WR Green, Jeffrey DE Green, Brian CB, S Greene, Zach CB Greene, Art T Grier, Britton S, LB Griffin, Jack LS Grigg, Ben Fred T Grimes, Dale C Grissom, Tyran DT Gross, John HB Grupe, George OB, HB Grupp, Robert DB, P Guidry, Andrew, C Gulley, Richard OT Gunter, Donald OG, OT Gutekunst, John HB, DB	1963 1983-84-85-86 1993-94-95-96 1990-91-92-93 2017-18-19-20 1980-81-82-83 2001-02-03-04 1925 1996-97 1983, 85-86-87 1974-75-76-77 1950-51-52 2002-03-04-05 2009-10-11 1960-61-62 2011-12, 14-15 2020, 22 1923-24-25-26 1970-71-72 1998, 2000 1939 1950-51 1973-74-75-76 2005 1990-91 1968 1968-64-65	Kannapolis, N.C. Belleville, III. Lawrenceville, N.J. Portsmouth, R.I. Leominster, Mass. Falls Church, Va. Hyattsville, Md. Greensboro, N.C. Charlotte, N.C. Woodbury, N.J. Fayettevile, N.C. Kennesaw, Ga. Raleigh, N.C. Aiken, S.C. Charlotte, N.C. Nichols Hills, Okla. Gastonia, N.C. Aliquippa, Pa. Detroit, Mich. North Braddock, Pa. White Plains, N.Y. Langhorne, Pa. Salem, Va. Ocean, N.J. Erie, Pa. Sellersville, Pa.

H ● H ● H 1936, 38

Haas, Kodert I	1936, 38	New York , N.Y
Hackney, Elmore QB	1935-36-37	Durham, N.C
Hagaman, Al OL	1988-89-90	Clearwater, Fla
Hagans, Sahmir WR	2021-22	Philadelphia, Pa
Hager, Dudley QB	1949-50-51	Louisville, Ky
Haggerty, Clifford HB	1943-44	Lakewood, Ohio
Hagie, William FB	1956	Elizabethton, Tenn
Haile, Rob FB	1998	North Palm Beach, Fla

Haldeman, John FB	1972-73	Devon, Pa.
Hales, Casey LS	2004-05-06-07	Newport Beach, Calif.
Hall, Aaron DE	2021	Durham, N.C.
Hall, Alfred Hall, Grant S	1920 2016	Wilmington, N.C. Suwanee, Ga.
Hall, Robbie OL	1996	Tavares, Fla.
Hall, Ryan TE	2011	Orlando, Fla.
Hall, Tom WR	1975-76-77	Fayetteville, N.C.
Ham, Charlie K	2020-21-22	Atlanta, Ga.
Hamilton, Devery OT Hamilton, Ronnie DB	2020 1998-99-2000-01	Ellicott City, Md. Oxford, N.C.
Hamilton, Scott DT, OG	1977-78-79	Western Spring, III.
Hamrick, Waite C	1930-31	Gaffney, S.C.
Hands, Joe E	1952-53	Mount Ranier, Md.
Hanenberg, Bill DB	1970-71-72	Wayne, N.J.
Hanenberg, Ted OT Hannon, Ron DB	1972-73-74 1978	Wayne, N.J. Moosic, Pa.
Harding Jr., Darrell WR	2019-20-21-22	Winter Garden, Fla.
Harding, Dave OG, C	2010-11-12-13	Orlando, Fla.
Hardison, Fred TE	1944, 46-47	Williamston, N.C.
Hardison, Joe WR	2019-20, 22	Darien, Conn.
Hardy, Jack T	1940 1981-82-83	Goldsboro, N.C. Hartville, Ohio
Harelson, Jeff DB Harmon, Zach C, OG	2015-16-17-18	Toledo, Ohio
Harper, Brandon DT, OG	2006-07, 09-10	Alpharetta, Ga.
Harper, Ken K	1982-83-84-85	West Palm Beach, Fla.
Harper, Tracy OG	1980	Thomasville, Ga.
Harrell, Evalio CB	2005-06-07	Tampa, Fla.
Harris Jr., Andre OT Harris, Christian OT	2022 2015-16-17-18	Oklahoma City, Okla. Suwanee, Ga.
Harris, Clifford RB	2005-06-07-08	Marrero, La.
Harris, Fred DB	1998-99-2000	Pine Springs, Minn.
Harris, Jacob G. QB, DB	1957-58-59	Kings Mountain, N.C.
Harris, James FB	1956-57	Scranton, Pa.
Harris, Micah LB, DE	2001-02-03	Poland, Ohio
Harris, Quentin QB Harris, Richard HB	2016-17-18-19 1962	Wilton, Conn. Charlotte, N.C.
Harris, Thomas C	1948	Charlotte, N.C.
Harris, Thomas DT	1970-71-72	Charlotte, N.C.
Harrison, James C	1956-57	Columbia, S.C.
Harry, Reece E	1944	Greensboro, N.C.
Hart, Leo QB Hart, Mike TE	1968-69-70 1998-99-2000-01	Kinston, N.C.
Hartley, Howard FB, TB	1943, 46-47	Sayville, N.Y. Ravenswood, W. Va.
Hartness, Carl E	1935	Columbia, S.C.
Hartofolis, Nick WR	1998-99-2000	Huntington, N.Y.
Harton, James W. T	1930-31	Durham, N.C.
Hasson, Newt C Hatcher	1969, 71 1922	Timonium, Md.
Hatcher, Charlie DT, NG	2008-09-10-11	Hamilton, Ohio
Hatcher, D.	1923	Hammeon, omo
Hatcher, George FB	1927-28	Winston-Salem, N.C.
Hatcher, Howell	1920-21	Mt. Airy, N.C.
Havens, Richard G, T	1960-61-62	Westminster, Md.
Hawkins, David LB Hawn, Robert HB	1991, 93-94 1961-62	Atlanta, Ga. Winston-Salem, N.C.
Hayden, Danny E	1945	Willston-Salein, N.C.
Hayes, Bob E	1928-29-30	Charlotte, N.C.
Hayes, Jason C	1987-88	Lexington, N.C.
Hayes, Jordan S	2016-17-18	Loganville, Ga.
Hayes, Robert OE Hayes, Roger OG, LB	1970 1965-66-67	Windsor, Ontario
naves, Rouel OG, LD	1900-00-01	Monroe, N.C.
		Poswell Ga
Hazelton, Curtis NG, DT	2010-11	
		Danville, Va.
Hazelton, Curtis NG, DT Heady, Gary OG Healy, Tim DT Heinsohn, Paul DT	2010-11 1971-72-73 1983-84-85 1978-79-80	Danville, Va. Indianapolis, Ind. Natick, Mass.
Hazelton, Curtis NG, DT Heady, Gary OG Healy, Tim DT Heinsohn, Paul DT Heiss, Howard	2010-11 1971-72-73 1983-84-85 1978-79-80 1948-49	Danville, Va. Indianapolis, Ind. Natick, Mass. Baltimore, Md.
Hazelton, Curtis NG, DT Heady, Gary OG Healy, Tim DT Heinsohn, Paul DT Heiss, Howard Helfet, Cooper TE	2010-11 1971-72-73 1983-84-85 1978-79-80 1948-49 2010-11	Danville, Va. Indianapolis, Ind. Natick, Mass. Baltimore, Md. Kentfield, Calif.
Hazelton, Curtis NG, DT Heady, Gary OG Healy, Tim DT Heinsohn, Paul DT Heiss, Howard Helfet, Cooper TE Helm, Daniel TE	2010-11 1971-72-73 1983-84-85 1978-79-80 1948-49 2010-11 2016-17-18	Danville, Va. Indianapolis, Ind. Natick, Mass. Baltimore, Md. Kentfield, Calif. Chatham, III.
Hazelton, Curtis NG, DT Heady, Gary OG Healy, Tim DT Heinsohn, Paul DT Heiss, Howard Helfet, Cooper TE Helm, Daniel TE Helton, David LB	2010-11 1971-72-73 1983-84-85 1978-79-80 1948-49 2010-11 2016-17-18 2011-12-13-14	Danville, Va. Indianapolis, Ind. Natick, Mass. Baltimore, Md. Kentfield, Calif. Chatham, III. Chattanooga, Tenn.
Hazelton, Curtis NG, DT Heady, Gary OG Healy, Tim DT Heinsohn, Paul DT Heiss, Howard Helfet, Cooper TE Helm, Daniel TE	2010-11 1971-72-73 1983-84-85 1978-79-80 1948-49 2010-11 2016-17-18	Danville, Va. Indianapolis, Ind. Natick, Mass. Baltimore, Md. Kentfield, Calif. Chatham, Ill. Chattanooga, Tenn. Beaver Falls, Pa.
Hazelton, Curtis NG, DT Heady, Gary OG Healy, Tim DT Heinsohn, Paul DT Heiss, Howard Helfet, Cooper TE Helm, Daniel TE Helton, David LB Hendrickson, Horace B Heninger, Mark DE Heninger, Marty LB	2010-11 1971-72-73 1983-84-85 1978-79-80 1948-49 2010-11 2016-17-18 2011-12-13-14 1932-33 1982-83 1980-81-82-83	Danville, Va. Indianapolis, Ind. Natick, Mass. Baltimore, Md. Kentfield, Calif. Chattanoga, Tenn. Beaver Falls, Pa. Martinsville, Va.
Hazelton, Curtis NG, DT Heady, Gary OG Healy, Tim DT Heinsohn, Paul DT Heiss, Howard Helfet, Cooper TE Helm, Daniel TE Helton, David LB Hendrickson, Horace B Heninger, Mark DE Heninger, Marty LB Hennemier, John C, G	2010-11 1971-72-73 1983-84-85 1978-79-80 1948-49 2010-11 2016-17-18 2011-12-13-14 1932-33 1982-83 1980-81-82-83	Danville, Va. Indianapolis, Ind. Natick, Mass. Baltimore, Md. Kentfield, Calif. Chatham, III. Chattanooga, Tenn. Beaver Falls, Pa. Martinsville, Va. Martinsville, Va. Savannah, Ga.
Hazelton, Curtis NG, DT Heady, Gary OG Healy, Tim DT Heinsohn, Paul DT Heiss, Howard Helfet, Cooper TE Helm, Daniel TE Helton, David LB Hendrickson, Horace B Heninger, Mark DE Heninger, Marty LB Hennemier, John C, G Hennessy, Thomas LS	2010-11 1971-72-73 1983-84-85 1978-79-80 1948-49 2010-11 2016-17-18 2011-12-13-14 1932-33 1982-83 1980-81-82-83 1933-34-35 2013-14-15-16	Danville, Va. Indianapolis, Ind. Natick, Mass. Baltimore, Md. Kentfield, Calif. Chatham, III. Chattanooga, Tenn. Beaver Falls, Pa. Martinsville, Va. Savannah, Ga. Bardonia, N.Y.
Hazelton, Curtis NG, DT Heady, Gary OG Healy, Tim DT Heinsohn, Paul DT Heiss, Howard Helfet, Cooper TE Helm, Daniel TE Helton, David LB Hendrickson, Horace B Heninger, Mark DE Hennemier, John C, G Hennessy, Thomas LS Hepler, Robert OE	2010-11 1971-72-73 1983-84-85 1978-79-80 1948-49 2010-11 2016-17-18 2011-12-13-14 1932-33 1982-83 1980-81-82-83 1933-34-35 2013-14-15-16	Danville, Va. Indianapolis, Ind. Natick, Mass. Baltimore, Md. Kentfield, Calif. Chatham, Ill. Chattanooga, Tenn. Beaver Falls, Pa. Martinsville, Va. Martinsville, Va. Savannah, Ga. Bardonia, N.Y. Springdale, Pa.
Hazelton, Curtis NG, DT Heady, Gary OG Healy, Tim DT Heinsohn, Paul DT Heiss, Howard Helfet, Cooper TE Helm, Daniel TE Helton, David LB Hendrickson, Horace B Heninger, Mark DE Heninger, Marty LB Hennemier, John C, G Hennessy, Thomas LS	2010-11 1971-72-73 1983-84-85 1978-79-80 1948-49 2010-11 2016-17-18 2011-12-13-14 1932-33 1982-83 1980-81-82-83 1933-34-35 2013-14-15-16	Danville, Va. Indianapolis, Ind. Natick, Mass. Baltimore, Md. Kentfield, Calif. Chatham, Ill. Chattanooga, Tenn. Beaver Falls, Pa. Martinsville, Va. Martinsville, Va. Savannah, Ga. Bardonia, N.Y. Springdale, Pa. Saluda, S.C.
Hazelton, Curtis NG, DT Heady, Gary OG Healy, Tim DT Heinsohn, Paul DT Heinsohn, Paul DT Heiss, Howard Helfet, Cooper TE Helm, Daniel TE Helton, David LB Hendrickson, Horace B Heninger, Mark DE Heninger, Marky LB Hennemier, John C, G Hennessy, Thomas LS Hepler, Robert OE Herlong, Bettis HB, WB	2010-11 1971-72-73 1983-84-85 1978-79-80 1948-49 2010-11 2016-17-18 2011-12-13-14 1932-33 1982-83 1980-81-82-83 1933-34-35 2013-14-15-16 1967-68-69	Danville, Va. Indianapolis, Ind. Natick, Mass. Baltimore, Md. Kentfield, Calif. Chatham, III. Chattanooga, Tenn. Beaver Falls, Pa. Martinsville, Va. Martinsville, Va. Savannah, Ga. Bardonia, N.Y. Springdale, Pa. Saluda, S.C. Springfield, Va.
Hazelton, Curtis NG, DT Heady, Gary OG Healy, Tim DT Heinsohn, Paul DT Heiss, Howard Helfet, Cooper TE Helm, Daniel TE Helton, David LB Hendrickson, Horace B Heninger, Mark DE Heninger, Mark DE Hennemier, John C, G Hennessy, Thomas LS Hepler, Robert OE Herlong, Bettis HB, WB Herring, Chuck WR Herring, Marvin Heyward, Shaka LB	2010-11 1971-72-73 1983-84-85 1978-79-80 1948-49 2010-11 2016-17-18 2011-12-13-14 1932-33 1982-83 1980-81-82-83 1933-34-35 2013-14-15-16 1967-68-69 1945, 47 1982-83-84-85 1925 2019-20-21-22	Danville, Va. Indianapolis, Ind. Natick, Mass. Baltimore, Md. Kentfield, Calif. Chatham, III. Chattanooga, Tenn. Beaver Falls, Pa. Martinsville, Va. Savannah, Ga. Bardonia, N.Y. Springdale, Pa. Saluda, S.C. Springfield, Va. Mount Olive, N.C. Dacula, Ga.
Hazelton, Curtis NG, DT Heady, Gary OG Healy, Tim DT Heinsohn, Paul DT Heiss, Howard Helfet, Cooper TE Helm, Daniel TE Helton, David LB Hendrickson, Horace B Heninger, Mark DE Heninger, Mark DE Hennemier, John C, G Hennessy, Thomas LS Hepler, Robert OE Herlong, Bettis HB, WB Herring, Chuck WR Herring, Marvin Heyward, Shaka LB Hicklin, Ed DB, HB	2010-11 1971-72-73 1983-84-85 1978-79-80 1948-49 2010-11 2016-17-18 2011-12-13-14 1932-33 1982-83 1980-81-82-83 1933-34-35 2013-14-15-16 1967-68-69 1945, 47 1982-83-84-85 1925 2019-20-21-22	Danville, Va. Indianapolis, Ind. Natick, Mass. Baltimore, Md. Kentfield, Calif. Chatham, III. Chattanooga, Tenn. Beaver Falls, Pa. Martinsville, Va. Martinsville, Va. Savannah, Ga. Bardonia, N.Y. Springdale, Pa. Saluda, S.C. Springfield, Va. Mount Olive, N.C. Dacula, Ga. Burlington, N.C.
Hazelton, Curtis NG, DT Heady, Gary OG Healy, Tim DT Heinsohn, Paul DT Heinsohn, Paul DT Heiss, Howard Helfet, Cooper TE Helm, Daniel TE Helton, David LB Hendrickson, Horace B Heninger, Mark DE Heninger, Mark DE Hennemier, John C, G Hennessy, Thomas LS Hepler, Robert OE Herlong, Bettis HB, WB Herring, Chuck WR Herring, Marvin Heyward, Shaka LB Hicklin, Ed DB, HB Hicks, Steve DB	2010-11 1971-72-73 1983-84-85 1978-79-80 1948-49 2010-11 2016-17-18 2011-12-13-14 1932-33 1982-83 1980-81-82-83 1933-34-35 2013-14-15-16 1967-68-69 1945, 47 1982-83-84-85 2019-20-21-22 1966-67-68	Roswell, Ga. Danville, Va. Indianapolis, Ind. Natick, Mass. Baltimore, Md. Kentfield, Calif. Chatham, III. Chattanooga, Tenn. Beaver Falls, Pa. Martinsville, Va. Savannah, Ga. Bardonia, N.Y. Springdale, Pa. Saluda, S.C. Springfield, Va. Mount Olive, N.C. Dacula, Ga. Burlington, N.C. Germanton, N.C.
Hazelton, Curtis NG, DT Heady, Gary OG Healy, Tim DT Heinsohn, Paul DT Heiss, Howard Helfet, Cooper TE Helm, Daniel TE Helton, David LB Hendrickson, Horace B Heninger, Mark DE Heninger, Mark DE Hennemier, John C, G Hennessy, Thomas LS Hepler, Robert OE Herlong, Bettis HB, WB Herring, Chuck WR Herring, Marvin Heyward, Shaka LB Hicklin, Ed DB, HB	2010-11 1971-72-73 1983-84-85 1978-79-80 1948-49 2010-11 2016-17-18 2011-12-13-14 1932-33 1982-83 1980-81-82-83 1933-34-35 2013-14-15-16 1967-68-69 1945, 47 1982-83-84-85 1925 2019-20-21-22	Danville, Va. Indianapolis, Ind. Natick, Mass. Baltimore, Md. Kentfield, Calif. Chatham, III. Chattanooga, Tenn. Beaver Falls, Pa. Martinsville, Va. Martinsville, Va. Savannah, Ga. Bardonia, N.Y. Springdale, Pa. Saluda, S.C. Springfield, Va. Mount Olive, N.C. Dacula, Ga. Burlington, N.C.

Higgins, Louis FB	1949	Nesquehoning, Pa.
Highsmith, Bobby OL	1989-90	Key West, Fla.
Hill, B.J. TB, DB	1998-99-2000-01	Detroit, Mich.
Hill, Brandon LB	2017-18-19	Orangeburg, S.C.
Hill, Dan, Jr. C Hill, Ethan FS	1936-37-38 1998	Asheville, N.C. Raleigh, N.C.
Hill, John DT	1972-73-74	Hialeah, Fla.
Hill, Johnny DB	1981-82-83-84	Winston-Salem, N.C.
Hill, Kyle OT	2008-09-10-11	Orlando, Fla.
Hill, Nick LB	2014	Nashville, Tenn.
Hines, Clarkston WR	1986-87-88-89	Chapel Hill, N.C.
Hines, Rob OL	1998	Raleigh, N.C.
Hinton, Anthony OT, DE	2020, 22	Waxhaw, N.C.
Hoch, Bill C	1957-58	Cannonsburg, Pa.
Hodges, Roland HB, TB	1945-46-47-48	Ft. Lauderdale, Fla.
Hodrick, Jeff TE	1994-95-96-97	Shamokin, Pa.
Hoffman, Jason LB	2021	Memphis, Tenn.
Holben, Carl T Holler, Dave DT	1950-51-52 1983	Zeilienople, Pa. Blythewood, S.C.
Holley, Frank DE	1977	Virginia Beach, Va.
Holley, Kenan CB	1995-96-97-98	The Woodlands, Texas
Holley, Quentin CB	1999	The Woodlands, Texas
Holliday, Blair WR	2011, 14-15	Sherman Oaks, Calif.
Holliday, Octavius DB	1993	Longwood, Fla.
Hollingsworth, Harry HB	1926-27-28	Newton, N.C.
Hollingsworth, Jay RB	2008-09-10-11	Sanford, N.C.
Holloway, Stephen E	1964	Elkin, N.C.
Holman, Casey OT	2019-20-21	Snellville, Ga.
Holmberg, Gunnar QB	2020-21	Wake Forest, N.C.
Holmes, Chris LB	2014	Fredericksburg, Va.
Holmquist, William K	2017	Dix Hills, N.Y.
Holoman, Andrew LB	2009	Ashburn, Va.
Holsey, Bernard DL	1992-93-94-95 2006-07-08-09	Cave Spring, Ga.
Holt, Jarrod OL Homa, Kenneth OG, C	1968	Clearwater, Fla. Morrisville, Pa.
Honeycutt, Robert HB	1956, 58-59	Durham, N.C.
Hood, Christian LB	2020	Missouri City, Texas
Hood, Charlie G, T	1942-43	Greensboro, N.C.
Hooks, Rodney DB	1989-90	Lithonia, Ga.
Hoots, Ronnie DB	1972-73-74	Winston-Salem, N.C.
Hoover, Al B	1942	Toledo, Ohio
Hoover, Chris LB	2013-14	Maumee, Ohio
Hopson II, James S	2020	Leesburg, Ga.
Hord, Robert E	1957	Charlotte, N.C.
Hord, Roy Jr., T, E, G	1954, 56-57	Charlotte, N.C.
Hornbuckle, Tre DE	2016-17-18-19 1972-73	Murray, Ky. Pleasanton, Calif.
Horning, Jim LB Horton, Trevor WR	2020	Hendersonville, Tenn.
Hoskins, Craig DB, RB	1977-78-79	Heath, Ohio
Howell John FB, LB	1985, 87-88-89	Burlington, N.J.
Hoyle, Todd DB	1989-90-91	Waynesville, N.C.
Hubbard, Jackson H, P	2018-19-20-21-22	Dallas, Texas
Hubbard III, Marvin RB	2018-20	Tyrone, Ga.
Huckabee, William E	1921, 23	Albemarle, N.C.
Hudgins, Herbert HB, E	1935-36-37	Norfolk, Va.
Hudzick, Myles CB, S, RB	2017-18-19	Reston, Va.
Huffman, Brett TE	2007-08-09-10	Massillon, Ohio
Huffman, Weddie E	1942	Thomasville, N.C.
Hughes, Leon G	1930	Fountain Inn, S.C.
Hughes, Roger C, LB Hughes, Thomas BB, WB	1964-65	Summit, N.J.
Hull, Ken QB	1947-48-49 1988	Sumter, S.C. Swarthmore, Pa.
Humphreys, Ben LB	2015-16-17-18	Newport Beach, Calif.
Huneycutt, Jerry HB	1964	Winston-Salem, N.C.
Hunter, Roy C	1926-27-28	Charlotte, N.C.
Hurm, Dave E	1955-56-57	Newark, Del.
Hurst, Dave T	1952	Middlesboro, Ky.
Hyatt, Don E	1929-30-31	Waynesville, N.C.
Hysong, James E	1967	Hendersonville, N.C.
	• •	

1 • 1 • 1

ijjas, Jeilley K	2011	Cledi Walei, Fid.
Ingram, Steven DT	2011-12-13	Southaven, Miss.
Intihar, John DB	1987	Shaker Heights, Ohio
Irwin, Conor C	2011-12	Knoxville, Tenn.
Irwin, Frank T	1943-44	Raleigh, N.C.

J•J•J

Jack, Bernie E	1953	Leechburg, Pa.
Jackson, Allen DT	2014-15-16	Ellicott City, Md.
Jackson, Deon RB	2017-18-19-20	Atlanta, Ga.
Jackson, Derrick DB	1989-90-91-92	Long Valley, N.J.
Jackson, Ernie DB, TB	1969-70-71	Hopkins, S.C.

Jackson, Javon CB, S	2018-19	Tyrone, Ga.
Jackson, Robert OT	1973-74	Charlotte, N.C.
Jackson, Tony S, RB	2007-08	Rochester, N.Y.
James, Carl G	1949-50-51	Raleigh, N.C.
James, David FB	1985	Virginia Beach, Va.
James, Norman E	1931-32	Hickory, N.C.
Jamieson, Robert QB	1963-64	Greensboro, N.C.
Jamison, Carol G	1957-58	Roanoke, Va.
Jankowski, Jan HB, FB	1927-28	Milwaukee, Wis.
Jenkins, Jason DB	1998	Durham, N.C.
Jenkins, Paul DB	1979-80	Mamaroneck, N.Y.
Jenkins, Ryan LB	1996-97-98	Atlanta, Ga
Jensen, Jon WR	1992-93-94	Denver, Colo
Johnson, Allen G	1937-38-39	Lexington, N.C.
Johnson, Brandon S, N	2021-22	Newton, N.C.
Johnson, Da'Quan S	2020-21	Flomation, Ala
Johnson, Dezmond DE	2011-12-13-14	Nashville, Tenn.
Johnson, Eric RB	1979	Sea Cliff, N.J
Johnson, Guy OT	1968-69	Danville, Va.
Johnson, Harvey	1923	Chattanooga, Tenn
Johnson, John FB	1964	War, W. Va
Johnson, Lance WR	2001-02-03	Hickory, N.C.
Johnson, LeDouglas RB	1995	Pensacola, Fla
Johnson, Leonard S, CB	2018-19-20-21	Hayden, Ala
Johnson, Levar LB	1998-99-2000	
Johnson, Mark QB, DB	1972-73-74	Martinez, Ga. Oxon Hill, Md.
Johnson, Robert G	1962-63	Hopewell, Va
	2000-01-02	
Johnson, Shawn DE		Fairport, N.Y.
Johnston Johnston, Jim C	1922	Winston Colom N.C.
	1933-34-35	Winston-Salem, N.C.
Johnston, John HB	1934, 36	Statesboro, Ga.
Johnston, John HB	1970-71	Lewistown, Pa.
Johnstone, Brick DB	1980-81-82-83	Webster Groves, Mo.
Johnstone, Paul LB	1969, 71	Coral Gables, Fla.
Joiner, Darius S	2022	Roanoke, Ala
Jones, Braxton	1920	W-Id N.C
Jones, Cedric WR	1978-79-80-81	Weldon, N.C.
Jones, Clarke E	1944	Richmond, Va.
Jones, Daniel QB	2016-17-18	Charlotte, N.C.
Jones, Ed B	1942	Glenshaw, Pa
Jones, Eric FS	1996-97-98-99	Belle Mead, N.J.
Jones, Kevin P	2007-08-09-10	Austin, Texas
Jones, Marcus WR, QB, LB	2005-06-07-08	Ringgold, Ga
Jones, Marion E	1942	Mount Airy, N.C.
Jones, Randy TB	1987-88-89-90	Winston-Salem, N.C.
Jones, Scott DE	2019	Newport News, Va.
Jones, Steve RB	1970-71-72	Sanford, N.C.
Jones, Vernon G	1926-27-28	Weaverville, N.C.
Jones, Walter WR	1988-89-90-91	Roanoke Rapids, N.C.
Jones, William T	1963-64-65	Richmond, Va.
Jordan, Drew DE	2017-18-19-20	Suwanee, Ga
Joseph, George MG, C, DE	1966-67-68	Allentown, Pa.
Junkin, Mike LB	1983-84-85-86	Belvidere, III.
Jurgensen, Sonny DB, QB	1954-55-56	Wilmington, N.C.
Jurius, Frank OT	1979-80-81-82	Chelmsford, Mass
	.,,,,,,,,,,,,,,,,,,,,,,,,,,,,,,,,,,,,,,	511011110101 aj 111000

K • K • K

Kapatoes, Jeff QB	1994	Milford, Mass.
Kaplanis, Mike P	2005	Raleigh, N.C.
Karl, Lawrence T, G	1945-46-47-48-49	Ford City, Pa.
Karlin, Daniel QB	2020	Providence, R.I.
Karmazin, John E, T	1946, 48	Irwin, Pa.
Karmazin, Mike T	1939-40-41	Irwin, Pa.
Kasarda, Jason FS	1997	Chapel Hill, N.C.
Katrenick, Chris QB	2018-19-20	Algonquin, III.
Keller, Albert HB	1932	Norfolk, Va.
Kelly, Arlington HB	1934	Waycross, Ga.
Kelly, Austin WR	2007-08-09-10	Mableton, Ga.
Kelly, Douglas E	1925-26-27	Wilmington, N.C.
Kelly, Kevin C	1977-78-79	Charlottesville, Va.
Kendall, Malcomb G	1961	Front Royal, Va.
Kennard, J.C. HB	1944	Ashland, Ky.
Kerns, John T	1944	Geneva, Ohio
Kersey, John T	1956-57-58	Bluefield, W. Va.
Ketchel, Terry OG	1975-76	Ft. Walton Beach, Fla.
Keyser, James III G	1957	Lynchburg, Va.
Keziah, William C, E	1950-51-52	Burlington, N.C.
Khayat, Bill TE	1992-93-94-95	York, Pa.
Kiefer, John LB	1969	Virginia Beach, Va.
Killian, Frank HB	1939-40	Beaver Falls, Pa.
Kimbrough, John-Paul CB, TB	2002, 04	Hendersonville, Va.
Kimmitt, William LB	2005	Arlington, Va.
King, Alex P	2010-11	Winston-Salem, N.C.
King, Bill LB	1976-77-78	Rockville, Md.

King, Brandon FB, TE	2006-07, 09-10	Doylestown, Pa.
King, Lewis LB	1973-74-75	Havelock, N.C.
Kirkland, James DE	1992-93-94-95	Atlanta, Ga.
Kistler, Henry E	1928-29	Charlotte, N.C.
Kistler, Jack FB	1951-52-53	Ardmore, Pa.
Kitchen, Justin LB, DE	2002-03-04-05	Charlotte, N.C.
Kite, Jake S	2014-15-16	Roanoke, Va.
Kittleson, Ben WR	2002-03	Buckner, Ky.
Kley, Doug DL	1988-89	Cincinnati, Ohio
Kline, Will K		
	2016-17 1954-55-56	Montclair, N.J. Oakhurst, N.J.
Klinger, Charlie G		
Kneib, Jan C	1959	Goldsboro, N.C.
Knight, Kendral LB	1997-98-99-2000	Wilson, N.C.
Knop, Warren NG	1977	Yardley, Pa.
Knotts, Don G	1949-50	Albemarle, N.C.
Knotts, Doug C, T	1953-54-55	Albemarle, N.C.
Knotts, Ernie G	1943-44-45-46	Albemarle, N.C.
Knotts, James G	1947-48-49	Albemarle, N.C.
Knotts, Tom DB	1975-76-77	Albemarle, N.C.
Knox, Dennis OG	1977-78	Tampa, Fla.
Kocourek, Jerry E	1953-54-55	Berwyn, III.
Koffenberger, Ed E	1945	Wilmington, Del.
Konicek, Milt T	1954-55-56	Cicero, III.
Koppenhaver, Davis TE	2014, 16-17-18	Valencia, Calif.
Kornberg, Lewis LB	1982-83-84	Durham, N.C.
Kornberger, Ed WR	1975	Cherry Hill, N.J.
Korona, Sterling OG	2014-15-16-17	San Antonio, Texas
Kotchin, Roderick T	1959-60	West View, Pa.
Kovach, Jim LB	1995-96-97	Pompano Beach, Fla.
Kraeling, Robert OT	2017-18-19-20	Bishop, Ga.
Kraft, Richard FB, LB	1963-64-65	South Bend, Ind.
Kredich, Nick HB	1955-56	Elmwood Park, III.
Kreider, Josh FS	1999-2000-01	Massillon, Ohio
Krenzel, Brian SS	1996-97	Sterling Heights, Mich.
Krieg, Tyler OG	2004-05	Tualatin, Ore.
Krill, Nate LB, DE	1997-98-99-2000-01	McLean, Va.
Krisza, John QB	1944-45	McKees Rocks, Pa.
Kromah, Abraham LB	2007-08-09-10	Staten Island, N.Y.
Krueger, John P	1993-94-95-96	Hackensack, N.J.
Kruzelyak, Jack C	1961	Coraopolis, Pa.
Kurunwune, Patrick RB	2009-10-11-12	Austin, Texas
Kushner, Keith K	1990	Fayetteville, N.C.
Kyei-Donkor, Nate RB	2020-21	Orlando, Fla.
nyer polikol, nate ND	2020-21	Original, Fig.

•	П

Lacaruba, Chris C	1952	Phillipsburg, N.J.
Lach, Steve HB	1939-40-41	Altoona, Pa.
Lackey, Chris SE	1979	Lawsonville, N.C.
Lagerstedt, Edward	1922-23-24	Brockton, Mass.
Lake, Charles FB	1928	
Landon, Mark FB, DE	1972-73-74	Kensington, Md.
Landrum, Senterrio WR	2001-02-03-04	Sweet Water, Ala.
Laney, Nick QB, HB	1931-32-33	Charlotte, N.C.
Lange, Jack G	1939	Massillon, Ohio
Langston, W. Dortch Jr., QB	1958	Goldsboro, N.C.
Larbie, Michael DT	2020-21-22	Monroe, N.C.
LaRue, Jim WB, HB	1944-45	Clinton, Okla.
Lasky, Robert OT, DT	1965-66-67	Cheverly, Md.
Laster, Terrence DB	1985-86-87	Jacksonville, Fla.
Lattimore, Bert E	1956-57-58	Bostic, N.C.
Lawrence, James T	1950-51-52	Macon, Ga.
Lea, William HB	1950, 52	Lynchburg, Va.
Leach, Carson G	1950-51-52	Haw River, N.C.
Leach, Richard	1920-21	Washington, N.C.
Leandro, Rob OL	2000	Raeford, N.C.
Lebby, Robert A. DB	1970-71-72	Chagrin Falls, Ohio
Lederman, Mitchell OL	2007-08-09-10	Brodhead, Wis.
Lee, Derrick CB	2000-01	Northport, Ala.
Lee, John David HB	1957-58-59	Freeport, Pa.
Lee, Trevon WR	2017-18	Plantation, Fla.
Leggett, Mark HB	1960-61-62	Asheboro, N.C.
Leitheiser, Bill G	1944-45	Clearwater, Fla.
Leitten, Patrick OL, TE	2020-21	Brentwood, Tenn.
Lemon, Glenn HB	1930	
Lenhardt, Sims K	1996-97-98-99	Charleston, S.C.
Lenhart, Tyler QB	2022	Gambrills, Md.
Lennon, Scott OL	1993	Houston, Texas
LeNoir, Larry LB	1979-80-81	New Castle, Del.
Lenoir, Rob DT	1981-82-83	Columbia, S.C.
Lenox, Walter G	1937	Ridgefield Park, N.J.
Leonard, Riley QB	2021-22	Fairhope, Ala.
Lerps, Dave QB	1952-53	Tuckahoe, N.Y.
Lewis, Cliff HB	1944	Cleveland, Ohio
Lewis, Daryl OG	2000-01-02-03	Tuscaloosa, Ala.

Lewis, Derrick WR	1978	Lancaster, S.C.
Lewis, J.D. FB	1992-93-94	Palm City, Fla.
Lewis, Jeremiah CB	2019-20-21	Plano, Texas
Lewis, Kevin LB	1996-97-98-99	Orlando, Fla.
Lewis, Thaddeus QB	2006-07-08-09	Opa-Locka, Fla.
Ley, Jerome DT	1980-81, 83	Wexford, Pa.
Liana, Frank E	1934-35-36	Brooklyn, N.Y.
Liferidge, Tory TE	1996-97-98	Moncks Corner, S.C.
Ligos, Kurt LB	1989-90-91	Long Valley, N.J.
Lilly, Frank DT, MG	1968	Washington, D.C.
Lindquist, David OT	1983-84-85	Oak Brook, III.
Lipscomb, James G	1940-41	Hinton, W. Va.
Lipscomb, Woodrow G	1935-36-37	Hinton, W. Va.
Lisle, Evan OT	2017	Centerville, Ohio
Litaker, Herb G, T	1961, 63-64	Charleston, W. Va.
Little, Chris LB	1993, 95	Decatur, Ga.
Lloyd, Johnathan CB, WR	2015-16-17-18	Graham, N.C.
Loebner, Ben OL	2008	West Lima, Ore.
Logan, James T, G	1950-51, 53	Asheville, N.C.
Lomax, John T	1960-61-62	Abbeville, S.C.
London, Charles RB	1994-95-96	Dunwoody, Ga.
Lonergan, Jeff OL, NG	2000-01	Alexandria, Va.
Long, Dominique CB	2021	Westerville, Ohio
Long, Jimmy WR	1982	Oklahoma City, Okla.
Long, Johnny C	1955-56	Shelby, N.C.
Long, Leo FB, QB	1941-42-43, 46	East Orange, N.J.
Lonon, Daniel T	1962-63-64	Hickory, N.C.
Looper, Byrd FB	1951-52-53	Gastonia, N.C.
Loudenback, Aaron OG	1983	Lincoln, Neb.
Love, Reggie WR	2000-01-02-03	Charlotte, N.C.
Lowe, Codey LB	2004-05-06	Houston, Texas
Lowman, David TB	1991-92-93-94	Bonaire, Ga.
Lucas, Andrew HB	1965	Richmond, Va.
Lucas, Bill LB	1983-84-85-86	Yorktown, Va.
Lucas, Terrell DE	2016-17-18	Hollywood, Fla.
Luckes, Alex T	1942	Wilkes-Barre, Pa.
Luetgert, Bailey DB	1993-94	Naples, Fla.
Luongo, Tom OG	1976-77-78	Hershey, Pa.
Luper, Buddy HB, TB	1942-43, 46	Rocky Mount, N.C.
Lutz, Worth QB, FB	1951-52-53-54	Durham, N.C.
Lyle, Berton E	1947	Tupelo, Miss.
Lyles, Cosmos WR	1995	San Francisco, Calif.
Lynch, David C	1999	Barnesville, Pa.
Lynch, Donald T	1963-64-65	Fairfield, Conn.
Lynch, Shawn OG, C	1998-99-2000-01	West Palm Beach, Fla.
Lyon, Edwin R, G	1958-59	Laurinburg, N.C.
Lyons, Pat E	1948	Norfolk, Va.
Lyons, William RB	1974	Winchester, Va.
Lytle, Chance OG	2022	San Antonio, Texas
Lytic, chance ou	LULL	Jan Antonio, 16xas

M • M • M

Macfarlan, Drew DL	1990, 92	Ridgewood, N.J.
Mackey, Trent LB	2008	Carencro, La.
Madden, James DT	1970	Charlotte, N.C.
Maggio, Nick K, P	2007-08-09-10	Leawood, Kan.
Maher, Bob TE	1984-85	Highland Falls, N.Y.
Mailloux, Colin C	1991-92-93	Bradenton, Fla.
Malechek, Dave PK	1973	West Point, Va.
Maloney, Tom T	1938	Clendenin, W. Va.
Mancini, Tony DT	1980	Oceanside, N.Y.
Mann, Michael DE	2014-15	Castle Rock, Colo.
Mann, Mike DB	1976-77	Dunn, N.C.
Mann, Quay S, RB	2014-15-16	Rocky Mount, N.C.
Mann, Steve S	2020-21	Farmington Hills, Mich.
Mannelly, Patrick OG	1993-94-95, 97	Marietta, Ga.
Manuel, Mark TE	1972-73-74	Robbinsville, N.C.
Mapes, Matt K	1998	Williamsport, Pa.
Marcelin, Marvin WR	2006-07-08	Hollywood, Fla.
Marino, Bill DT	1977, 79	Runnemede, N.J.
Marion, James E	1938	Mount Airy, N.C.
Markas, Johnny G	1960-61-62	Morganton, N.C.
Marks, Duane LB	1990-91-92-93	Missouri City, Texas
Marshall, Jabari WR	2006-07-08	Atlanta, Ga.
Marshall, Laymarr RB	1994-95-96-97	Winston-Salem, N.C.
Marshall, Lindsay LB	1988	Atlanta, Ga.
Marshall, Sam DT	2012, 14	Fredericksburg, Va
Marshall, Ted T, G	1945-46-47-48	Camden, S.C.
Martin, David DE	2002-03-04	Plano, Texas
Martin, F.A. FB, DT	1978-79-80-81	Mount Airy, N.C.
Martin, Ross K	2012-13-14-15	Solon, Ohio
Martinez, Larry TB	1973-74-75	New York, N.Y.
Marwede, Jake TE	2018-19-20-21	Lake Forest, III.
Mashore, Derrick LB, DE	1976-77-78	Cornwells Heights, Pa.
Mason, Garrett OG	2004, 06-07	McAllen, Texas

Matura, Albert E Maurides, Zach OG Augnirdes, Marion, Ohio McAfee, Wesley HB 1937-38-39 Ironton, Ohio McAfee, Wesley HB 1938-39-40 Ironton, Ohio McCaffer, Max WR 2012-13-14-15 Castle Rock, Colo, Ohio McCaffer, Max WR 2012-13-14-15 Castle Rock, Colo, Ohio McCarlin, Marty OL 1993-94-95 Columbus, Ga. McCarlln, Vorbin S Carlder, J. Y. T 1962-63-64 Rumson, N.J. McCarthy, J.Y. T 1962-63-64 Rumson, N.J. McConnell, Grego DL 1989-90-91 McCormack, Brian LB 1995-96, 98-99 McCormick, Deonto CB, WR McCorker, Ohion LB 1976-77-78 McConly, Alvin FB McDonald, John LB 1976-77-78 Fayettelle, N.C. McDonald, John DE 1986-87-88-89 McDonald, John B McDonough, Rob T 1939-04-41 McDonough, Rob T 1939-09-09 McMorry, Holf FB 1995-70-77 McGaughey, Robert T 1956 McHantan, Nick HB 1957-77-77 Bahama, N.C. McKee, William DB 1976-77 Bahama, N.C. McKeithan, Nick HB 1995-96-99 McWelling DB 1997-90-91 McWelling DB 1998-90-91 McMelling DB 1998-90-91 McMeller, June DB 1998-90-91 McMeller, June DB 1998-90-91 McMeller, June DB Mender, June DB Me	Mason, Lowell QB Matheson, Bob HB, LB, E	1930-31-32 1964-65-66	Charlotte, N.C. Boone, N.C.
Mausi, Dorian LB 2020-21-22 Detroit, Mich. May, Rink DB 1995-76 Springfield, Mo. May, Kirk DB 1975-76 Springfield, Mo. Mays, Marc WR 1989-90-91 East Point, Ga. McAfee, George OB, HB 1937-38-39 Ironton, Ohio McAninch, Richard HB, OB 1933-39-40 Ironton, Ohio McCaffrey, Max WR 2012-13-14-15 Castle Rock, Colo. McCall, Marty OL 1993-94-95 Columbus, Ga. McCarlty, Corbin S 2013-14-15-16 Norco, Calif. McCallum, Frederick T 1966-61 Savannah, Ga. McCorlum, Frederick T 1960-61 Savannah, Ga. McCormick, Deonto CB, WR 2002, 04-05-06 Adel, Ga. McCormick, Deonto CB, WR 2002, 04-05-06 Adel, Ga. McCornick, John LB 1976-77-78 Fayetteville, NC. McDonald, John DE 1988-89-90-91 Southport, NC. McDonald, John DE 1988-89-90-91 Southport, NC. McDonald, John DE 1968-87-88-89 Wagram, N.J. McDonald, John DE 1986-87-88-89	Matuza, Albert E		Morrisville, Pa.
May, Brian OG 1990-91 Erie, Pa. May, Kirk DB 1975-76 Springfield, Mo. Mays, Marc WR 1989-0-91 East Point, Ga. McAfee, George QB, HB 1937-38-39 Ironton, Ohio McAfee, Wesley HB 1938-39-40 Ironton, Ohio McAfee, Wesley HB 1938-39-40 Ironton, Ohio McAfee, Wesley HB 1938-39-43 Marion, Ohio McCaffrey, Max WR 2012-13-14-15 Castle Rock, Colo, McCain, Bill C 1943 Mariana, Ark. McCail, Marty OL 1993-94-95 Columbus, Ga. McCarthy, JX T 1962-63-64 Rumson, N.J. McCarthy, LX T 1962-63-64 Rumson, N.J. McCarthy, LX T 1962-63-64 Rumson, N.J. McCarthy, LX T 1962-63-64 Rumson, N.J. McCarthy, Corbin S 2013-14-15-16 Norco, Calif, McCornell, Greg DL 1989-90-91 Waynesville, N.C. McCornell, Frederick T 1960-61 Savannah, Sar. McConnell, Greg DL 1989-90-91 Waynesville, N.C. McCornack, Brian LB 1995-96, 98-99 Shalimar, Fla. McCornick, Deonto CB, WR 2002, 04-05-06 Adel, Ga. McCracken, Outnot DB 1988-89-90-91 Southport, N.C. McCorlly, Alvin FB 1945 Ventnor City, N.J. McDonald, John LB 1976-77-78 Fayetteville, N.C. McDonald, John LB 1976-77-78 Fayetteville, N.C. McDonald, John DE 1986-87-88-89 Wagram, N.C. McDonald, Trey P 2001-02-03-04 West Orange, N.J. McDonald, John DE 1986-87-88-89 Wagram, N.C. McDonald, John DE 1986-87-88-89 Wagram, N.C. McBonald, Trey P 2001-02-03-04 West Orange, N.J. McDonald, John DE 1976-77-18 Snellville, Ga. McBonald, Trey P 2001-02-03-04 West Orange, N.J. McDonald, John DE 1976-77-78 Enderthey N.C. McGaughey, Robert T 1956 Kittanning, Pa. McGaughey, Robert T 1959-90-01 Atlanta, Roberton, N.C. McGaughey, Robert T 1959-90-01 Atlanta, Roberton, N.C. McGaughey,	Maurides, Zach OG	2004, 06-07	Glenview, III.
May, Kirk NB 1975-76 Springfield, Mo Mays, Marc WR 1989-90-91 East Point, Ga. McAfee, George OB, HB 1937-38-39 Ironton, Ohio McAfee, Wesley HB 1933-34-35 Marion, Ohio McCaffrey, Max WR 2012-13-14-15 Castle Rock, Colo. McCall, Marty OL 1993-94-95 Columbus, Ga. McCall, Marty OL 1993-94-95 Columbus, Ga. McCarly, Corbin S 2013-14-15-16 Norco, Calif. McCarthy, Corbin S 2013-14-15-16 Norco, Calif. McCarly, Sam HB 1934-35 Camden, S.C. McConll, Sam HB 1934-35 Camden, S.C. McConnack, Brian LB 1995-96, 98-99 Shalimar, Fla. McCornack, Brian LB 1995-96, 98-99 Shalimar, Fla. McCornack, Deonto CB, WR 2002, 04-05-06 Adel, Ga. McCracken, Quinton DB 1988-90-91 Waynesville, N.C. McDonald, John LB 1976-77-78 Fayetteville, N.C. McDonald, John LB 1976-77-78 Fayetteville, N.C. McDonald, Trey P 2001-02-03-04 Ak			Detroit, Mich.
Mays, Marc WR 1989-90-91 East Point, Ga. McAfee, George OB, HB 1937-38-39 Ironton, Ohio McAfee, Wesley HB 1938-39-40 Ironton, Ohio McCaffrey, Max WR 2012-13-14-15 Castle Rock, Colo. McCail, Marty OL 1993-94-95 Columbus, Ga. McCarll, Marty OL 1993-94-95 Columbus, Ga. McCarll, Sam HB 1934-35 Camden, Sc. McCollim, Frederick T 1960-61 Savannah, Ga. McCommik, Deonto CB, WR 1989-99-91 Waynesville, N.C. McCormack, Brian LB 1995-96, 98-99 Shalimar, Fla. McCormick, Deonto CB, WR 2002, 04-05-06 Ade, Ga. McCarlly, Alvin FB 1945 Ventror City, N.J. McDonald, John LB 1976-77-78 Fayetteville, N.C. McDonald, John LB 1976-77-78 Fayetteville, N.C. McDonald, John DE 198-89-90-91 West Orange, N.J. McDonugl, R.J. FB 1939-04-01 West Orange, N.J. McDonugl, R.J. FB 1976-77-78 Fayetteville, N.C. McDonugl, R.J. FB 1976-77-78			
McAfee, George OB, HB 1373-38-39 Ironton, Ohio McAfee, Wesley HB 1938-39-40 Ironton, Ohio McAfree, Wesley HB 1938-34-35 Marion, Ohio McCaffrey, Max WR 2012-13-14-15 Castle Rock, Colo. McCartry, Lorbin S 2013-14-15-16 Norco, Calif. McCarthy, LJV. T 196-63-64 Rumson, N.J. McCarthy, LJV. T 196-63-64 Rumson, N.J. McComlel, Gregg DL 1989-90-91 Waynesville, N.C. McComlel, Gregg DL 1989-90-91 Waynesville, N.C. McCornack, Brian LB 1995-96, 98-99 Shalimar, Fia. McCorrack, Brian LB 1995-96, 98-99 Shalimar, Fia. McCornick, Deonto CB, WR 2002, 04-05-06 Adel, 6a. McCornick, Deonto CB, WR 2001-16 Longwood, Fia. McDonald, John LB 1976-77-78 Fayetteville, N.C. McDonald, John DE 1986-87-88-89 Wagnam, N.C. McDonald, John DE 1986-87-88-89 Wagnam, N.C. McDonald, John DE 198-67-77-78 West Orange, N.J. McDonald, John DE 198-68			
McAfee, Wesley HB 1938-39-40 Ironton, Ohio McAninch, Richard HB, OB 1933-34-35 Marion, Ohio McCalin, Richard HB, OB 1933-34-35 Marion, Ohio McCalin, Rank WR 2012-13-14-15 Caste Rock, Colo. McCalin, Marty OL 1993-94-95 Columbus, Ga. McCarthy, Crobin S 2013-14-15-16 Norco, Calif. McCarthy, J.V. T 1962-63-64 Rumson, N.J. McColluln, Frederick T 1960-61 Sawanah, Ga. McColluln, Frederick T 1960-61 Sawanah, Ga. McCornack, Brian LB 1995-96, 98-99 Shalimar, Fla. McCornack, Bronto CB, WR 2002, 04-05-06 Adel, Ga. McCornack, Domoto CB, WR 2002, 04-05-06 Adel, Ga. McCollal, John LB 1976-77-78 Fayetteville, N.C. McDonald, John LB 1976-77-78 Fayetteville, N.C. McDonald, John DE 198-88-89-90-91 Southport, N.C. McDonald, John DE 198-8-78-88-89 Wagram, N.D. McDonald, John DE 198-6-81-88-89 Wagram, N.D. McDougal, R.J. FB 19			
McAninch, Richard HB, 0B 1933-34-35 Marion, Ohio McCaffrey, Max WR 2012-13-14-15 Castle Rock, Colo. McCarl, Bill C 1943 Marianna, Ark. McCall, Marty OL 1993-94-95 Columbus, Ga. McCarthy, JX. T 1962-63-64 Rumson, N.J. McCarthy, JX. T 1962-63-64 Rumson, N.J. McCarlin, M.J. T 1962-63-64 Rumson, N.J. McCommil, Gererick T 1960-61 Savannah, Ga. McCommil, Gergo DL 1889-90-91 Waynesville, N.C. McCornick, Deonto CB, WR 2002, 04-05-06 Adel, Ga. McCoully, Alvin FB 1945 Ventnor City, N.J. McCounid, John LB 1976-77-78 Fayetteville, N.C. McDonald, John DE 1986-87-88-89 Wagram, N.C. McDonald, John DE 193-40-41 West Orange, N.J. McDound, Rob T 193-40-41 Wes			
McCafrey, Max WR 2012-13-14-15 Castle Rock, Colo. McCalin, Bill C 1943 Marianna, Ark. McCarthy, OL 1993-94-95 Columbus, Ga. McCarthy, Corbin S 2013-14-15-16 Norco, Calif. McCaskill, Sam HB 1934-35 Camden, S.C. McCollum, Frederick T 1960-61 Savannah, Ga. McConlell, Gregg DL 1989-90-91 Waynesville, N.C. McCormick, Faira LB 1995-96, 98-99 Shalimar, Fla. McCormick, Deonto CB, WR 2002, 04-05-06 Adel, Ga. McCornick, Deonto CB, WR 2002, 04-05-06 Adel, Ga. McDonald, Dominic LB 2015-16 Longwood, Fla. McDonald, Dominic LB 2015-16 Longwood, Fla. McDonald, John LB 1976-77-78 Fayetteville, N.C. McDonald, John DE 1986-87-88-89 Wagram, N.C. McDonald, Trey P 2001-02-03-04 Oak Ridge, Fenn. McDoungul, Bob T 1939-40-41 West Orange, N.J. McDoungul, Bob T 1934 Ocanto, Wis McDungul, Hal FB 1965-76-77 Waynesbor			
McCail, Marty OL 1993-94-95 Columbus, Ga. McCarthy, Corbin S 2013-141-516 Norco, Calif. McCarthy, Lorbin S 2013-141-516 Norco, Calif. McCarthy, Lorbin S McCarthy, J.Y. T 1962-63-64 Rumson, N.J. McCollum, Frederick T 1960-61 Savamah, Ga. McCollum, Frederick T 1960-61 Savamah, Ga. McConnell, Gregg DL 1989-90-91 Maynesville, N.C. McCornack, Brain LB 1995-96, 98-99 Shalimar, Fia. McCornick, Denoto CB, WR 2002, 04-05-06 McCarcken, Quinton DB 1988-89-90-91 Southport, N.C. McCondald, John LB 1976-77-78 Fayetteville, N.C. McDonald, John LB 1976-77-78 Fayetteville, N.C. McDonald, John DE 1986-87-88-89 Wagram, N.C. McDonald, John DE 1986-87-88-89 Magram, N.C. McCornick, Devenur Carlo, N.C. McGaughey, Robert T 1956			
McCarly, Corbin S 2013-14-15-16 Norco, Calif. McCarthy, LV. T 1962-63-64 Rumson, N.J. McCaskill, Sam HB 1934-35 Camden, S.C. McCollin, Frederick T 1960-61 Savannah, Ga. McConnell, Gregg DL 1989-90-91 Waynesville, N.C. McCornick, Deonto CB, WR 2002, 04-05-06 Adel, Ga. McCorrick, Deonto CB, WR 2002, 04-05-06 Adel, Ga. McCllly, Alvin FB 1945 Ventnor City, N.J. McDonald, John LB 1976-77-78 Eyetteville, N.C. McDonald, John DE 1986-87-88-89 Wagram, N.C. McDonald, John DE 1986-87-88-89 Wagram, N.C. McDonald, Trey P 2001-02-03-04 Oak Ridge, Tenn. McDonald, Trey P 2001-02-03-04 Oak Ridge, Tenn. McDongla, R.J. FB 1943 Ocanto, Wis. McDuffe, Jeremy CB 2015-16-17-18 Snellville, Ga. McDuffe, Jeremy CB 2015-16-17-18 Snellville, Ga. McGaughey, Robert T 1956 Kittanning, Pa. McGaughey, Robert T 1956 Kittan			
McCarthy, J.V. T 1962-63-64 Rumson, N.J. McCaskill, Sam HB 1934-35 Camden, S.C. McCollum, Frederick T 1960-61 Savannah, Ga. McCornack, Brian LB 1995-96, 98-99 Shalimar, Fla. McCormick, Deonto CB, WR 2002, 04-05-06 Adel, Ga. McCormick, Deonto CB, WR 2002, 04-05-06 Adel, Ga. McCracken, Ouinton DB 1988-89-90-91 Southport, N.C. McDonald, John LB 2015-16 Longwood, Fla. McDonald, John LB 1976-77-778 Fayetteville, N.C. McDonald, John DE 1986-87-88-89 Wagram, N.C. McDonald, John DE 1986-87-88-89 Wagram, N.C. McDonald, John DE 1986-87-88-89 Wagram, N.C. McDonough, Bob T 1939-40-41 West Orange, N.J. McDonough, Bob T 1939-40-41 West Orange, N.J. McDony, Russell HB 1965-70-71 Waynesboro, Va. McDungh, R.J. FB 1943 Ocanto, Wis. McDow, Russell HB 1955-56-57 Burgettstown, P.a. McEadyen, Ryan TE 2008 Mendham, N.J. McGaughey, Robert T 1956 Kittanning, P.a. McGaughey, Robert T 1956 Kittanning, P.a. McGaughey, Robert T 1956 Kittanning, P.a. McGee, Carl LB 1975-77-78 Cincinnati, Ohio McGee, Mike G 1957-58-59 Elizabeth City, N.C. McGranahan, Fred 1920 Durham, N.C. McGranahan, Fred 1920 Durham, N.C. McGranahan, Fred 1920 Durham, N.C. McGranahan, Fred 1920 Jacksonville, N.C. McInturff, Rich K, WR 1973 Stanton, Calif McIntyre, Maurice OG 2019-20-21-22 Jacksonville, N.C. McKeithan, Nick HB 1952-53-54 Lumberton, N.C. McKinney, Scott K 1978-79-80-81 Callege Park, Ga McKinney, Scott K 1978-79-80-81 Callege Park, Ga McKaibha, John C, G 1963-64-65 Charleston, W.A. McNalin, John C, G 1963-64-65 Charleston, W.A. McNalin, Trevon DT 2016-17-18-19 Suwanee, Ga McKewilliam DB 1959-69-97 Cooper City, Fla. McGwain, Trevon DT 2016-17-18-19 Suwanee, Ga McRowill, John C, G 1963-64-65 Charleston, W.A. Miller, Juh Wwin LB 1953-69-97 Cooper City, Fla. Miller, John Parker 1920 Wanchese, N.C. Miller, John Parker 1920 Wanchese, N.C. Miller, John Parker 1920 Wanchese, N.C. Miller, William DB 1975-76 Boundiried, N.J. Miller, John Co 1988-89-89 Burlington, N.C. Miller, William DB 1975-76 Darwille, M. Miller, John OG, OT 1998-99-200-01 Bassett, W. Miller, John OG		1993-94-95	Columbus, Ga.
McCollum, Frederick T 1960-61 Savannah, Ga. McCollum, Frederick T 1960-61 Savannah, Ga. McCormack, Brian LB 1995-96, 98-99 Shalimar, Fla. McCorrick, Denoto CB, WR 2002, 04-05-06 Adel, Ga. McCracken, Quinton DB 1988-89-90-91 Southport, N.C. McCoully, Alvin FB 1945 Ventnor City, N.J. McDonald, Dominic LB 2015-16 Longwood, Fla. McDonald, John DE 1986-87-88-89 Wagram, N.C. McDonald, John DE 1986-87-88-89 Wagram, N.C. McDonough, Bob T 1939-40-41 West Orange, N.J. McDougl, R.J. FB 1943 Ocanto, Wis. McDougl, R.J. FB 1943 Ocanto, Wis. McDuffle, Jeremy CB 2015-16-17-18 Snellville, Ga. McElhaney, Hal FB 1955-56-57 Burgettstown, Pa. McEde, Garl B 1975-76-77-78 Cincinnati, Ohio McGee, Carl LB 1975-76-77-78 Cincinnati, Ohio McGee, Jerry QB, FB 1959-60 Elizabeth City, N.C. McGee, Garl B 1975-88-59 Eliz	McCarthy, Corbin S	2013-14-15-16	Norco, Calif.
McCollum, Frederick T 1960-61 Savannah, Ga. McConnell, Gregg DL 1989-90-91 Waynesville, N.C. McCormack, Frain LB 1995-96, 98-99 Shalimar, Fla. McCorracken, Quinton DB 1988-89-90-91 Southport, N.C. McCully, Alvin FB 1945 Ventnor City, N.J. McDonald, John LB 2015-16 Longwoof, Fla. McDonald, John LB 1976-77-78 Fayetteville, N.C. McDonald, John DE 1986-87-88-89 Wagram, N.C. McDonald, John DE 1986-87-88-89 Wagram, N.C. McDough, Ryan TE 2001-02-03-00 Qak Ridge, Tenn. McDough, Ryan TE 1943 Qcanto, Wis. McDough, Ryan TE 2008 Mename, N.J. McElhaney, Hal FB 1955-56-57 Burgettstown, Pa. McGee, Carl LB 1975-76-77-78 Cincinnati, Ohio McGee, Mike G 1957-58-59 Elizabeth City, N.C. McGee, Mike G 1957-58-59 Elizabeth City, N.C. McGee, Mike G 1925 Greensboro, N.C. McIntosh, Brooke G 1925 Greensboro, N.C. </td <td></td> <td></td> <td>Rumson, N.J.</td>			Rumson, N.J.
McConnell, Gregg DL 1989-90-91 Waynesville, N.C. McCormack, Brian LB 1995-96, 98-99 Shalimar, Fla. McCormick, Denoto CB, WR 2002, 04-05-06 Adel, Ga. McCormick, Denoto CB, WR 2002, 04-05-06 Adel, Ga. McColly, Alvin FB 1945 Ventnor City, N.J. McDonald, Dominic LB 2015-16 Longwood, Fla. McDonald, John DE 1986-87-88-89 Wagram, N.C. McDonald, John DE 1986-87-88-89 Wagram, N.C. McDonough, Bob T 1939-40-41 West Orange, N.J. McDonough, Bob T 1939-40-41 West Orange, N.J. McDow, Russell HB 1969-70-71 Waynesboro, Va McDuffle, Jeremy CB 2015-16-17-18 Sneliville, Ga. McBuffle, Jeremy CB 2015-16-17-18 Sneliville, Ga. McGaughey, Ryan TE 2008 Mendham, N.J. McGaughey, Robert T 1956 Kittanning, Pa. McGaughey, Robert T 1956 Kittanning, Pa. McGee, Carl LB 1975-76-77-78 Cincinnati, Ohio McGee, Mike G 1957-58-59 <			Camden, S.C.
McCormick, Benian LB 1995-96, 98-99 Shalimar, Fla. McCormick, Deonto CB, WR 2002, 04-05-06 Adel, Ga. McCracken, Ouinton DB 1988-89-9-91 Southport, N.C. McCully, Alvin FB 1945 Ventnor City, N.J. McDonald, John LB 1976-77-78 Fayetteville, N.C. McDonald, John DE 1986-87-88-89 Wagram, N.C. McDonould, John DE 1986-87-88-89 Wagram, N.C. McDonould, Bob T 1939-40-41 West Orange, N.J. McDonald, Trey P 2001-02-03-04 Oak Ridge, Tenn. McDonoulgh, Bob T 1939-40-41 West Orange, N.J. McDonyal, R.J. FB 1943 Ocanto, Wis. McDonyal, R.J. FB 1943 Snellville, Ga. McDonyal, R.J. FB 1955-56-57 Burgettstown, Pa. McElhaney, Hal FB 1955-56-57 Burgettstown, Pa. McElhaney, Hal FB 1955-56-57 Burgettstown, Pa. McGeay, Parry OB, FB 1959-60 Elizabeth City, N.C. McGee, Jerry OB, FB 1959-60 Elizabeth City, N.C. McGee, Mike G 1957-58-59 Elizabeth City, N.C. McGranahan, Fred 1920 Durham, N.C. McIntosh, Brooke G 1925 Greensboro, N.C. McInturff, Rich K, WR 1973 Stanton, Calif, McKee, William DB 1968-69 Charleston, S.C. McKeethan, Nick HB 1952-53-54 Lumberton, N.C. McKeithan, Nick HB 1952-53-54 Lumberton, N.C. McKeithan, Nick HB 1952-53-54 Lumberton, N.C. McKeithan, Nick HB 1952-53-54 Lumberton, N.C. McNair, Roy 1920 Kinston, N.C. McNair, Roy 1932-33 Wynnewood, Pa. Melier, John Of 1998-99-2000-01 Bassett, W. Miller, Joh			
McCornick, Deonto CB, WR 2002, 04-05-06 Adel, Ga. McCracken, Ouinton DB 1988-89-90-91 Southport, N.C. McCoully, Alvin FB 1945 Ventnor City, N.J. McDonald, Dominic LB 2015-16 Longwoof, Fia. McDonald, John LB 1976-77-78 Fayetteville, N.C. McDonald, John LB 1976-77-78 Fayetteville, N.C. McDonald, John DE 1986-87-88-89 Wagram, N.C. McDonald, John DE 1986-87-88-89 Wagram, N.C. McDougal, R.J. FB 1943 Ocanto, Wis. McEdyen, Ryan TE 2008 Mendam, N.J. McGaughey, Robert T 1956 Kittanning, Pa. McGaughey, Robert T 1956 Kittanning, Pa. McGee, Jerry OB, FB 1959-60 Elizabeth City, N.C. McGranahan, Fred 1920 Durham, N.C. McInturff, Rich K, WR 1973 Stanton, Calif.			
McCracken, Quinton DB 1988-89-90-91 Southport, N.C. McCully, Alvin FB 1945 Ventnor City, N.J. McDonald, Dominic LB 2015-16 Longwood, Fla. McDonald, John LB 1976-77-78 Fayetteville, N.C. McDonald, John DE 1986-87-88-89 Wargam, N.C. McDonugl, Bob T 1939-40-41 West Orange, N.J. McDonugl, R.J. FB 1943 Ocanto, Wis. McDougl, R.J. FB 1943 Ocanto, Wis. McDow, Russell HB 1969-70-71 Waynesboro, Va. McDuffle, Jeremy CB 2015-16-17-18 Snellville, Ga. McGuapley, Russell HB 1955-66-57 Burgettstown, Ra. McGaupley, Robert T 1956 Kittanning, Pa. McGaupley, Robert T 1956 Kittanning, Pa. McGee, Carl LB 1975-76-77-78 Cincinnati, Ohio McGee, Mike G 1957-58-59 Elizabeth City, N.C. McGranahan, Fred 1920 Durham, N.C. McIntyre, Maurice O 2019-20-21-22 Jacksonville, N.C. McIntyre, Maurice O 2019-20-21-22 Jacksonvil			
McCully, Alvin FB 1945 Ventnor City, N.J. McDonald, Dominic LB 2015-16 Longwod, Fla. McDonald, John DE 1986-87-88-89 Wagram, N.C. McDonald, John DE 1986-87-88-89 Wagram, N.C. McDonald, Trey P 2001-02-03-04 Oak Ridge, Tenn. McDonough, Bob T 1939-40-41 West Orange, N.J. McDondy, Russell HB 1969-70-71 Waynesboro, Va. McDuffle, Jeremy CB 2015-16-17-18 Snellville, Ga. McDuffle, Jeremy CB 2015-16-17-18 Snellville, Ga. McElhaney, Hal FB 1955-56-57 Burgettstown, Pa. McGee, Jery B, FB 1956 Kittanning, Pa. McGee, Jerry B, FB 1956-60 Lizabeth City, N.C. McGee, Jike G 1957-58-59 Elizabeth City, N.C. McGee, Mike G 1957-58-59 Elizabeth City, N.C. McIntosh, Brooke G 1925 Greensboro, N.C. McIntosh, Brooke G 1925 Greensboro, N.C. McIntosh, Brooke G 1925 Greensboro, N.C. McIntosh, Brooke G 193-3 Stanton, C			Southport N.C.
McDonald, Dominic LB 2015-16 Longwood, Fla. McDonald, John LB 1976-77-78 Fayetteville, N.C. McDonald, John DE 1986-87-88-89 Wagram, N.C. McDonald, Trey P 2001-02-03-04 Oak Ridge, Tenn. McDougal, R.J. FB 1943 Ocanto, Wis. McDougal, R.J. FB 1943 Ocanto, Wis. McDougal, R.J. FB 1943 Ocanto, Wis. McDugfle, Jeremy CB 2015-16-17-18 Snellville, Ga. McEladyen, Ryan TE 2008 Mendam, N.J. McGaughey, Robert T 1956 Kittanning, Pa. McGee, Carl LB 1975-76-77-78 Clincinnati, Ohio McGee, Mike G 1957-58-59 Elizabeth City, N.C. McGee, Mike G 1957-58-59 Elizabeth City, N.C. McIntury, Maurice Of 2019-20-21-22 Jacksonville, N.C. McIntury, Maurice Of 2019-20-21-22 Jacksonville, N.C. McIntury, Mary 1979-80-81 Atlanta, Ga. McKeithan, Nick HB 1952-53-54 Lumberton, N.C. McKeithan, Nick HB 1952-53-54 Lumberton, N.C.<			
McDonald, John LB 1976-77-78 Fayetteville, N.C. McDonald, John DE 1986-87-88-89 Wagram, N.C. McDonald, Trey P 2001-02-03-04 Oak Ridge, Tenn. McDonugh, Bob T 1939-40-41 West Orange, N.J. McDow, Russell HB 1969-70-71 Waynesboro, Va. McDuff, Jeremy CB 2015-16-17-18 Snellville, Ga. McElhaney, Hal FB 1955-56-57 Burgettstown, Pa. McEdel, Agran TE 2008 Mendham, N.J. McGaughey, Robert T 1956 Kittanning, Pa. McGee, Carl LB 1975-76-77-78 Cincinnati, Ohio McGee, Jerry OB, FB 1959-60 Elizabeth City, N.C. McGee, Mike G 1957-58-59 Elizabeth City, N.C. McIntosh, Brooke G 1925 Greensboro, N.C. McIntosh, Brooke G 1925 Greensboro, N.C. McIntosh, Brooke G 1925 Greensboro, N.C. McIntosh, Wairing, Ruiring McKee, William DB 1968-69 Charleston, S.C. McKeithan, Nick HB 1952-53-54 Lumberton, N.C. McKeithan, Nick HB <			
McDonald, John DE 1986-87-88-89 Wagram, N.C. McDonough, Rob T 2001-02-03-04 Oak Ridge, Tenn. McDonough, Bob T 1939-40-41 West Orange, N.J. McDow, Russell HB 1969-70-71 Waynesboro, Va. McDuffle, Jeremy CB 2015-16-17-18 Snellville, Ga. McElhaney, Hal FB 1955-56-57 Burgettstown, Pa. McEdaguphey, Robert T 1956 Kittanning, Pa. McGee, Carl LB 1975-76-77-78 Cincinnati, Ohio McGee, Jerry OB, FB 1959-60 Elizabeth City, N.C. McGee, Jerry OB, FB 1959-60 Elizabeth City, N.C. McGranahan, Fred 1920 Durham, N.C. McIntorkf, Rich K, WR 1973 Stanton, Calif. McIntorkf, Rich K, WR 1973 Stanton, Calif. McIntork, Raurice OG 2019-20-21-22 Jacksonville, N.C. McKee, William DB 1968-69 Charleston, S.C. McKee, William DB 1968-69 Charleston, S.C. McKeithan, Nick HB 1952-53-54 Lumberton, N.C. McKeithan, Dick HB 1963-64-65			Favetteville, N.C.
McDonald, Trey P 2001-02-03-04 Oak Ridge, Tenn. McDougal, R.J. FB 1939-40-41 West Orange, N.J. McDougal, R.J. FB 1943 Ocanto, Wis. McDougal, R.J. FB 1943 Ocanto, Wis. McDow, Russell HB 1969-70-71 Waynesboro, Va. McDuffie, Jeremy CB 2015-16-17-18 Snellville, Ga. McElhaney, Hal FB 1955-56-57 Burgettstown, Pa. McGaughey, Robert T 1956 Kittanning, Pa. McGee, Carl LB 1975-76-77-78 Cincinnati, Ohio McGee, Mike G 1957-78-90 Elizabeth City, N.C. McGee, Mike G 1957-78-91 Elizabeth City, N.C. McGee, Mike G 1957-78-99 Elizabeth City, N.C. McInturff, Rich K, WR 1973 Stanton, Calif. McInturff, Rich K, WR 1973 Stanton, Calif. McIver, James DT 1979-80-81 Atlanta, Ga. McKeithan, Nich HB 1952-53-54 Lumberton, N.C. McKininey, Scott K 1978-79-80-81 College Park, Ga. McLaurin, Willie LB 194-97 Landover, Md.<			Wagram, N.C.
McDonough, Rob T 1939-40-41 West Orange, N.J. McDougal, R.J. FB 1943 Ocanto, Wis. McDougal, R.J. FB 1957-70-71 Waynesboro, Va. Browling, Color, P.S. McGougher, Ryan TE 2008 Mendham, N.J. McGaughey, Robert T 1956 Kittanning, Pa. Burgettstown, Pa. Burgettstown, Pa. McGaughey, Robert T 1957-67-77-78 Cincinnation, Dim. Dr. Dr. Dr. Pa. Burgettstown, Pa. McKee, William DB 1958-69 Elizabeth City, N.C. McKee, William DB 1958-69-69 Charleston, S.C. McKee, William DB 1968-69 Charleston, S.C. McKee, William DB 1968-69 Charleston, S.C. McKee, William DB 1968-69 Charleston, S.C. McKee, William DB			Oak Ridge, Tenn.
McDougal, R.J. FB 1943 Ocanto, Wis. McDow, Russell HB 1969-70-71 Waynesboro, Va. McDuffie, Jeremy CB 2015-16-17-18 Snellville, Ga. McElhaney, Hal FB 1955-56-57 Burgettstown, Pa. McFadyen, Ryan TE 2008 Mendham, N.J. McGey, Ryan TE 2008 Mendham, N.J. McGee, Carl LB 1975-76-77-78 Cincinnati, Ohio McGee, Jerry OB, FB 1959-60 Elizabeth City, N.C. McGee, Jerry OB, FB 1959-60 Elizabeth City, N.C. McGee, Jerry OB, FB 1959-60 Elizabeth City, N.C. McIntosh, Brooke G 1925 Greensboro, N.C. McIntosh, McIntosh, McIntosh, McMille, McMille, M.C. McKelita, McMille, McMille, M.C. </td <td></td> <td></td> <td>West Orange, N.J.</td>			West Orange, N.J.
McDow, Russell HB 1969-70-71 Waynesboro, Va. McDuffle, Jeremy CB 2015-16-17-18 Snellville, Ga. McElhaney, Hal FB 1955-56-57 Burgettstown, Pa. Burgettstown, Pa. Burgettstown, Pa. Burgettstown, Pa. Burgettstown, Pa. Burgettstown, Pa. Burgety, Robert T 1956 Kittanning, Pa. McGea, Carl LB 1975-76-77-78 Cincinnati, Ohio Kittanning, Pa. McGee, Carl LB 1975-76-77-78 Cincinnati, Ohio Kittanning, Pa. McGee, Mike G 1957-58-59 Elizabeth City, N.C. Gerensboro, N.C. Gerensboro, N.C. McGranahan, Fred 1920 Durham, N.C. Greensboro, N.C. Greensboro, N.C. McInturff, Rich K, WR 1973 Stanton, Calif. McInturff, Rich K, WR 1974-8-88 Charleston, S.C. McInturff, Rich K, WR 1978-8-88 Charleston, S.C. McInturff, Rich K, WR 1			Ocanto, Wis.
McEilhaney, Hal FB 1955-56-57 Burgettstown, Pa. McGaughey, Ryan TE 2008 Mendham, N.J. McGaughey, Robert T 1956 Kittanning, Pa. McGee, Carl LB 1975-76-77-78 Cincinnati, Ohio McGee, Mike G 1957-58-59 Elizabeth City, N.C. McGer, Mike G 1920 Durham, N.C. McIntorsh, Brooke G 1925 Greensboro, N.C. McIntyre, Maurice OG 2019-20-21-22 Jacksonville, N.C. McIntyre, Maurice OG 2019-20-21-22 Jacksonville, N.C. McKee, William DB 1968-69 Charleston, S.C. McKeiney, Scott K 1978-79-80-81 College Park, G. McKinney, Scott K 1978-79-80-81 College Park, G. McMahon, Jim DE 1976-77 Bahama, N.C. McNairy, Roy 1920 Kinston, N.C. McNairy, Roy 1920 Kinston, N.C. McNairy, Ted OL 1984, 86-87-88 Charlotte, N.C. McNevill, II, Franklin OG 2017 Advance, N.C. McRow, W.D. HB 1953 Goldsboro, N.C.		1969-70-71	Waynesboro, Va.
McFadyen, Ryan TE 2008 Mendham, N.J. McGeap, Robert T 1956 Kittanning, Pa. McGee, Carl LB 1975-76-77-78 Cincinnati, Ohio McGee, Jerry OB, FB 1959-60 Elizabeth City, N.C. McGee, Mike G 1957-58-59 Elizabeth City, N.C. McGranahan, Fred 1920 Durham, N.C. McIntosh, Brooke G 1925 Greensboro, N.C. McIntosh, Brooke G 1925 Greensboro, N.C. McIntosh, Brooke G 1925 Stanton, Calif. McIntosh, Brooke G 1925 Greensboro, N.C. McIntosh, Brooke G 1925 Greensboro, N.C. McIntosh, Brooke G 1925 Stanton, Calif. McIntosh, Brooke G 1925 Greensboro, N.C. McKerthan, Nick HB 1952-53-54 Lumberton, R.C. McKinney, Scott K 1978-79-80-81 College Park, Ga. McKlan,			Snellville, Ga.
McGaughey, Robert T 1956 Kittanning, Pa. McGee, Carl LB 1975-76-77-78 Cincinnati, Ohio McGee, Mike G 1957-86-9 Elizabeth City, N.C. McGer, Mike G 1957-88-59 Elizabeth City, N.C. McGranahan, Fred 1920 Durham, N.C. McIntryf, Rich K, WR 1973 Stanton, Calif. McIntryf, Rich K, WR 1973 Stanton, Calif. McIver, James DT 1978-80-81 Atlanta, Ga. McKee, William DB 1968-69 Charleston, S.C. McKeithan, Nick HB 1952-53-54 Lumberton, N.C. McKinney, Scott K 1978-79-80-81 College Park, Ga. McLaurin, Willie LB 1994, 97 Landover, Md. McNabho, Jim DE 1976-77 Bahama, N.C. McNabho, John C, G 1963-64-65 Charleston, W.Va. McNairy, Ted OL 1984, 86-87-88 Charlotte, N.C. McNevill, Kevin LB 1985-86-87 Rocky River, Ohio McNutly, Kevin LB 1985-86-87 Rocky River, Ohio McNevain, Trevon DT 2016-17-18-19 Suwanee, Ga.			Burgettstown, Pa.
McGee, Carl LB 1975-76-77-78 Cincinnati, Ohio McGee, Jerry OB, FB 1959-60 Elizabeth City, N.C. McGee, Mike G 1957-58-59 Elizabeth City, N.C. McGranahan, Fred 1920 Durham, N.C. McIntosh, Brooke G 1925 Greensboro, N.C. McInturff, Rich K, WR 1973 Stanton, Calif. McIntyre, Maurice OG 2019-20-21-22 Jacksonville, N.C. McKey, James DT 1979-80-81 Atlanta, Ga. McKee, William DB 1968-69 Charleston, S.C. McKeithan, Nick HB 1952-53-54 Lumberton, N.C. McKinney, Scott K 1978-79-80-81 College Park, Ga. McKinney, Scott K 1978-79-80-81 College Park, Ga. McNairy, Boy 1920 Kinston, N.C. McNairy, Roy 1920 Kinston, N.C. McNairy, Roy 1920 Kinston, N.C. McNairy, Ted OL 1984, 86-87-88 Charlotte, N.C. McNulty, Kevin LB 1985-86-87 Rocky River, Ohio McNulty, Kevin LB 1985-86-87 Rocky River, Ohio			Mendham, N.J.
McGee, Jerry OB, FB 1959-60 Elizabeth City, N.C. McGee, Mike G 1957-58-59 Elizabeth City, N.C. McGranahan, Fred 1920 Durham, N.C. McIntosh, Brooke G 1925 Greensboro, N.C. McInturff, Rich K, WR 1973 Stanton, Calif. McIntyre, Maurice OG 2019-20-21-22 Jacksonville, N.C. McKee, William DB 1968-69 Charleston, S.C. McKee, William DB 1952-53-54 Lumberton, N.C. McKeithan, Nick HB 1952-53-54 Lumberton, N.C. McKinney, Scott K 1978-79-80-81 College Park, Ga. McKinney, Scott K 1978-79-80-81 College Park, Ga. McNairy, Boy 1920 Kinston, N.C. McNairy, Roy 1920 Kinston, N.C. McNairy, Roy 1920 Kinston, N.C. McNairy, Ted OL 1984, 86-87-88 Charlotte, N.C. McNoulty, Kevin LB 1985-86-87 Rocky River, Ohio McNoulty, Kevin LB 1995-3 Goldsborn, N.C. McRoy, W.D. HB 1953 Goldsborn, N.C.			
McGee, Mike G 1957-58-59 Elizabeth City, N.C. McGranahan, Fred 1920 Durham, N.C. McIntosh, Brooke G 1925 Greensboro, N.C. McInturff, Rich K, WR 1973 Stanton, Calif. McIntyre, Maurice OG 2019-20-21-22 Jacksonville, N.C. McKee, William DB 1968-69 Charleston, S.C. McKeeithan, Nick HB 1952-53-54 Lumberton, N.C. McKinney, Scott K 1978-79-80-81 College Park, Ga. McKinney, Scott K 1978-79-80-81 College Park, Ga. McLaurin, Willie LB 1994, 97 Landover, Md. McMahon, Jim DE 1976-77 Bahama, N.C. McNairy, Roy 1920 Kinston, N.C. McNairy, Roy 1920 Kinston, N.C. McNairy, Ted OL 1984, 86-87-88 Charlotte, N.C. McNewil, II., Franklin OG 2017 Advance, N.C. McNulty, Kevin LB 1985-86-87 Rocky River, Ohio McDuen, LeVance LB 1994-95 Dunn, N.C. McRoy, W.D. HB 1953 Goldsboro, N.C. <			Cincinnati, Ohio
McGranahan, Fred 1920 Durham, N.C. McIntosh, Brooke G 1925 Greensboro, N.C. McInturff, Rich K, WR 1973 Stanton, Calif. McIntyre, Maurice OG 2019-20-21-22 Jacksonville, N.C. McIntyre, Maurice OG 2019-20-21-22 Jacksonville, N.C. McVery, James DT 1979-80-81 Atlanta, Ga. McKeithan, Nick HB 1952-53-54 Lumberton, N.C. McKinney, Scott K 1978-79-80-81 College Park, Ga. McLaurin, Willie LB 1994, 97 Landover, Md. McLaurin, Willie LB 1994, 97 Landover, Md. McMahon, Jim DE 1976-77 Bahama, N.C. McNairy, Roy 1920 Kinston, N.C. McNairy, Roy 1920 Kinston, N.C. McNairy, Ted OL 1984, 86-87-88 Charlotte, N.C. McNell III, Franklin OG 2017 Advance, N.C. McNell, Kevin LB 1985-86-87 Rocky River, Ohio McCwain, Tevon DT 2016-17-81-9 Subance, Ga. McSwain, Tevon DT 2016-17-81-9 Subance, Ga.			Elizabeth City, N.C.
McIntosh, Brooke G 1925 Greensboro, N.C. McInturff, Rich K, WR 1973 Stanton, Calif. McIntyre, Maurice OG 2019-20-21-22 Jacksonville, N.C. McIntyre, Maurice OG 2019-20-21-22 Jacksonville, N.C. McKee, William DB 1978-980-81 Atlanta, Ga. McKeer, William DB 1952-53-54 Lumberton, N.C. McKinney, Scott K 1978-79-80-81 College Park, Ga. McKalon, Jim DE 1976-77 Bahama, N.C. McNabin, Jim DE 1976-77 Bahama, N.C. McNabir, Roy 1920 Kinston, N.C. McNairy, Roy 1920 Kinston, N.C. McNairy, Roy 1920 Kinston, N.C. McNeill III, Franklin OG 2017 Advance, N.C. McNeill III, Franklin OG 2017 Advance, N.C. McNeill III, Franklin OG 2017 Advance, N.C. McNey, W.D. HB 1953 Goldsboro, N.C. McRoy, W.D. HB 1953 Goldsboro, N.C. McRoy, W.D. HB 1953 Goldsboro, N.C. Means, AI G, T			
McInturff, Rich K, WR 1973 Stanton, Calif. McIntyre, Maurice OG 2019-20-21-22 Jacksonville, N.C. McIver, James DT 1979-80-81 Atlanta, Ga. McKee, William DB 1968-69 Charleston, S.C. McKeithan, Nick HB 1952-53-54 Lumberton, N.C. McKinney, Scott K 1978-79-80-81 College Park, Ga. McNabin, Nick HB 1994, 97 Landover, Md. McNabon, Jim DE 1976-77 Bahama, N.C. McNabin, John C, G 1963-64-65 Charleston, W.Va. McNairy, Roy 1920 Kinston, N.C. McNairy, Ted OL 1984, 86-87-88 Charlotte, N.C. McNeill III, Franklin OG 2017 Advance, N.C. McNutty, Kevin LB 1985-86-87 Rocky River, Ohio McOueen, LeVance LB 1994-95 Dunn, N.C. McRowain, Trevon DT 2016-17-18-19 Suwanee, Ga. McSwain, Trevon DT 2016-17-18-19 Suwanee, Ga. Means, AI G, T 1932-33 Wynnewood, Pa. Melita, Chad OG 1994-95-96-97 Cooper City, Fla.			
McIntyre, Maurice 0G 2019-20-21-22 Jacksonville, N.C. McIver, James DT 1979-80-81 Atlanta, G.C. McKee, William DB 1968-69 Charleston, S.C. McKeithan, Nick HB 1952-53-54 Lumberton, N.C. McKinney, Scott K 1978-79-80-81 College Park, Ga. McLaurin, Willie LB 1994, 97 Landover, Md. McNahon, Jim DE 1976-77 Bahama, N.C. McNairy, Roy 1920 Kinston, N.C. McNairy, Roy 1920 Kinston, N.C. McNairy, Ted OL 1984, 86-87-88 Charlotte, N.C. McNeill III, Franklin OG 2017 Advance, N.C. McNulty, Kevin LB 1985-86-87 Rocky River, Ohio McNulty, Kevin LB 1985-86-87 Rocky River, Ohio McNowain, Trevon DT 2016-17-18-19 Suwanee, Ga. McSwain, Trevon DT 2016-17-18-19 Suwanee, Ga. Meadows, Ed T 1952-53 Oxford, N.C. Means, Al G, T 1932-33 Wynnewood, Pa. Melita, Chad OG 1994-95-6-97 Cooper City, Fla. <tr< td=""><td></td><td></td><td></td></tr<>			
McIver, James DT 1979-80-81 Atlanta, Ga. McKee, William DB 1968-69 Charleston, S.C. McKeithan, Nick HB 1952-53-54 Lumberton, N.C. McKinney, Scott K 1978-79-80-81 College Park, Ga. McLaurin, Willie LB 1994, 97 Landover, Md. McMahon, Jim DE 1976-77 Bahama, N.C. McNairy, Roy 1920 Kinston, N.C. McNairy, Ted OL 1984, 86-87-88 Charlotte, N.C. McNairy, Ted OL 1984, 86-87-88 Charlotte, N.C. McNeill III, Franklin OG 2017 Advance, N.C. McNoulty, Kevin LB 1985-86-87 Rocky River, Ohio McNoulty, Kevin LB 1995-3 Goldsboro, N.C. McRoy, W.D. HB 1953 Goldsboro, N.C. McSwain, Trevon DT 2016-17-18-19 Sussane, So. McSwain, Trevon DT 2016-17-18-19 Sussane, So.			
McKee, William DB 1968-69 Charleston, S.C. McKeithan, Nick HB 1952-53-54 Lumberton, N.C. McKinney, Scott K 1978-79-80-81 College Park, Ga. McLaurin, Willie LB 1994, 97 Landover, Md. McMahon, Jim DE 1976-77 Bahama, N.C. McNairy, Roy 1920 Kinston, N.C. McNairy, Roy 1920 Kinston, N.C. McNeill III, Franklin OG 2017 Advance, N.C. McNeill III, Franklin OG 2017 Advance, N.C. McNeill III, Franklin OG 2017 Advance, N.C. McNairy, Ted OL 1984, 86-87-88 Charlotte, N.C. McNairy, Tevon DT 2016-17-18-19 Dunn, N.C. McSwain, Trevon DT 2016-17-18-19 Suwanee, Ga. McSwain, Trevon DT 2016-17-18-19 Suwanee, Ga. Meler, Dave LB 1973-74-75 Pottstown, Pa. Melita, Chad OG 1994-95-96-97 Copper City, Fla. Mellita, Chad OG 1994-95-96-97 Copper City, Fla. Mellink, P.J. LB 1992-93 Westport, Conn.			
McKeithan, Nick HB 1952-53-54 Lumberton, N.C. McKinney, Scott K 1978-79-80-81 College Park, Ga. McKairin, Willie LB 1994, 97 Landover, Md. McMahon, Jim DE 1976-77 Bahama, N.C. McNairy, Roy 1920 Kinston, N.C. McNairy, Roy 1920 Kinston, N.C. McNairy, Ted OL 1984, 86-87-88 Charlotte, N.C. McNeill III, Franklin OG 2017 Advance, N.C. McNeill III, Franklin OG 2017 Advance, N.C. McNeill III, Franklin OG 2017 Advance, N.C. McNell III, Franklin OG 2017 Advance, N.C. McNell III, Franklin OG 2017 Advance, N.C. McNulty, Kevin LB 1985-86-87 Rocky River, Ohio McNulty, Kevin LB 1985-86-87 Rocky River, Ohio McNulty, Kevin LB 1985-86-87 Rocky River, Ohio McRough, Levance LB 1994-95 Dunn, N.C. McRough, Levance LB 1995-33 Oxford, N.C. Mears, AI G, T 1932-33 Wynnewood, Pa. <td< td=""><td></td><td></td><td></td></td<>			
McKinney, Scott K 1978-79-80-81 College Park, Ga. McLaurin, Willie LB 1994, 97 Landover, Md. McMahon, Jim DE 1976-77 Bahama, N.C. McNabb, John C, G 1963-64-65 Charleston, W.Va. McNairy, Roy 1920 Kinston, N.C. McNairy, Ted OL 1984, 86-87-88 Charlotte, N.C. McNeill III, Franklin OG 2017 Advance, N.C. McNulty, Kevin LB 1985-86-87 Rocky River, Ohio McQueen, LeVance LB 1994-95 Dunn, N.C. McRow, W.D. HB 1953 Goldsboro, N.C. McSwain, Trevon DT 2016-17-18-19 Suwanee, Ga. McSwain, Trevon DT 2016-17-18-19 Suwanee, Ga. Means, AI G, T 1932-33 Wynnewood, Pa. Melita, Chad OG 1994-95-96-97 Cooper City, Fla. Mellita, Chad OG 1994-95-96-97 Cooper City, Fla. Mellencamp, Hud WR 2015 Bloomington, Ind. Merrill, Jon OT 1992-93 Westport, Conn. Merrill, Jon OT 1992-94-95 Brevard, N.C.			Lumberton, N.C.
McMahon, Jim DE 1976-77 Bahama, N.C. McNabb, John C, G 1963-64-65 Charleston, WYa. McNairy, Roy 1920 Kinston, N.C. McNairy, Ted OL 1984, 86-87-88 Charlotte, N.C. McNeill III, Franklin OG 2017 Advance, N.C. McNulty, Kevin LB 1985-86-87 Rocky River, Ohio McRoy, W.D. HB 1953 Goldsboro, N.C. McRoy, W.D. HB 1953 Goldsboro, N.C. McSwain, Trevon DT 2016-17-18-19 Suwanee, Ga. Meadows, Ed T 1952-53 Oxford, N.C. Means, Al G, T 1932-33 Wynnewood, Pa. Melier, Chad OG 1994-95-96-97 Cooper City, Fia. Melier, Chad OG 1994-95-96-97 Cooper City, Fia. Mellencamp, Hud WR 2015 Bloomington, Ind. Mellencamp, Hud WR 2015 Bloomington, Ind. Merrill, Jon OT 1992-93 Westport, Conn. Meyers, Greg G 1974-75-76 Naugatuck, Conn. Metts, Carey OL 1986-87-88-89 Burlington, N.C. Milca, Al	McKinney, Scott K	1978-79-80-81	College Park, Ga.
McNabb, John C, G 1963-64-65 Charleston, W.Va. McNairy, Roy 1920 Kinston, N.C. McNairy, Ted OL 1984, 86-87-88 Charlotte, N.C. McNeill III, Franklin OG 2017 Advance, N.C. McNulty, Kevin LB 1985-86-87 Rocky River, Ohio McQueen, LeVance LB 1994-95 Dunn, N.C. McRoy, W.D. HB 1953 Goldsborro, N.C. McSwain, Trevon DT 2016-17-18-19 Suwanee, Ga. Meadows, Ed T 1952-53 Oxford, N.C. Means, Al G, T 1932-33 Wynnewood, Pa. Meira, Chad OG 1994-95-96-97 Cooper City, Fla. Mellita, Chad OG 1994-95-96-97 Cooper City, Fla. Mellita, Chad OG 1994-95-96-97 Cooper City, Fla. Melnik, P.J. LB 1992-93 Westport, Conn. Melnik, P.J. LB 1992-93 Westport, Conn. Merrill, Jon OT 1992, 94-95 Brevard, N.C. Merrill, Jon OT 1992, 94-95 Brevard, N.C. Metts, Carey OL 1986-87-88-89 Burlington, N.C.			Landover, Md.
McNairy, Roy 1920 Kinston, N.C. McNairy, Ted OL 1984, 86-87-88 Charlotte, N.C. McNeill III, Franklin OG 2017 Advance, N.C. McNutty, Kevin LB 1985-86-87 Rocky River, Ohio McOueen, LeVance LB 1994-95 Dunn, N.C. McRoy, W.D. HB 1953 Goldsboro, N.C. McRows, W.D. HB 1953 Goldsboro, N.C. McSwain, Trevon DT 2016-17-18-19 Suwanee, Ga. Meadows, Ed T 1952-53 Oxford, N.C. Means, Al G, T 1932-33 Wynnewood, Pa. Meier, Dave LB 1973-74-75 Pottstown, Pa. Melita, Chad OG 1994-95-96-97 Cooper City, Fla. Mellencamp, Hud WR 2015 Bloomington, Ind. Mellencamp, Hud WR 2015 Bloomington, Ind. Merrill, Jon OT 1992-93 Westport, Conn. Merrill, Jon OT 1992-93 Westport, Conn. Merrill, Jon OT 1992-94-95 Brevard, N.C. Metril, John Parker 1920 Scranton, Pa. Mildett, John Parker			
McNairy, Ted OL 1984, 86-87-88 Charlotte, N.C. McNeil III, Franklin OG 2017 Advance, N.C. McNutly, Kevin LB 1985-86-87 Rocky River, Ohio McOueen, LeVance LB 1994-95 Dunn, N.C. McRoy, W.D. HB 1953 Goldsboro, N.C. McRowain, Trevon DT 2016-17-18-19 Suwanee, Ga. Meadows, Ed T 1952-53 Oxford, N.C. Means, AI G, T 1932-33 Wynnewood, Pa. Meier, Dave LB 1973-74-75 Pottstown, Pa. Mellta, Chad OG 1994-95-96-97 Cooper City, Fla. Mellencamp, Hud WR 2015 Bloomington, Ind. Mellencamp, Hud WR 2015 Bloomington, Ind. Mencio, Greg OG 1974-75-76 Naugatuck, Conn. Merrill, Jon OT 1992, 94-95 Brevard, N.C. Merrill, Jon OT 1992, 94-95 Brevard, N.C. Meyers, Greg K 2007 Scranton, Pa. Meyers, Greg K 2007 Scranton, Pa. Millelle, John Parker 1920 Wanchese, N.C. Millele, Arthur G <td></td> <td></td> <td>Charleston, W.Va.</td>			Charleston, W.Va.
McNeil III, Franklin OG 2017 Advance, N.C. McNutty, Kevin LB 1985-86-87 Rocky River, Ohio McOueen, LeVance LB 1994-95 Dunn, N.C. McRoy, W.D. HB 1953 Goldsboro, N.C. McRoy, W.D. HB 1953 Goldsboro, N.C. McSwain, Trevon DT 2016-17-18-19 Suwanee, Ga. Means, AI G, T 1932-33 Wynnewood, Pa. Meier, Dave LB 1973-74-75 Pottstown, Pa. Melita, Chad OG 1994-95-96-97 Cooper City, Fla. Mellencamp, Hud WR 2015 Bloomington, Ind. Melenik, P.J. LB 1992-93 Westport, Conn. Merrill, Jon OT 1992-94-95 Brevard, N.C. Merrill, Jon OT 1992, 94-95 Brevard, N.C. Meyers, Greg K 2007 Scranton, Pa. Meyers, Greg K 2007 Scranton, Pa. Mildelle, John Parker 1920 Wanchese, N.C. Miller, Arthur G 1941 Bloomfield, N.J. Miller, Jaylen OT 2018-19 Jacksonville, Fla. Miller, John OG, OT			Kinston, N.C.
McNulty, Kevin LB 1985-86-87 Rocky River, Ohio McOueen, LeVance LB 1994-95 Dunn, N.C. McRoy, W.D. HB 1953 Goldsboro, N.C. McRoy, W.D. HB 1953 Goldsboro, N.C. McSwain, Trevon DT 2016-17-18-19 Suwanee, Ga. Meadows, Ed T 1952-53 Oxford, N.C. Means, AI G, T 1932-33 Wynnewood, Pa. Meler, Dave LB 1973-74-75 Pottstown, Pa. Melita, Chad OG 1994-95-96-97 Cooper City, Fia. Mellencamp, Hud WR 2015 Bloomington, Ind. Mellencamp, Hud WR 2015 Bloomington, Ind. Mellencio, Greg OG 1974-75-76 Naugatuck, Conn. Merrill, Jon OT 1992, 94-95 Brevard, N.C. Metts, Carey OL 1986-87-88-89 Burlington, N.C. Metts, Carey OL 1986-87-88-89 Burlington, N.C. Metty, Greg K 2007 Scranton, Pa. Midlert, John Parker 1920 Wanchese, N.C. Midlert, John Parker 1920 Wanchese, N.C. Miller, Arthur			
McOueen, LeVance LB 1994-95 Dunn, N.C. McRoy, W.D. HB 1953 Goldsboro, N.C. McSwain, Trevon DT 2016-17-18-19 Suwanee, G. McSwain, Trevon DT 2016-17-18-19 Suwanee, G. Meadows, Ed T 1952-53 Oxford, N.C. Means, AI G, T 1932-33 Wynnewood, Pa. Meiler, Dave LB 1973-74-75 Pottstown, Pa. Mellencamp, Hud WR 2015 Bloomington, Ind. Mellencamp, Hud WR 2015 Bloomington, Ind. Mencio, Greg OG 1974-75-76 Naugatuck, Conn. Merrill, Jon OT 1992, 94-95 Brevard, N.C. Metts, Carey OL 1986-87-88-89 Burlington, N.C. Meyers, Greg K 2007 Scranton, Pa. Midichael, Eddie OG 1971-72-73 Charlotte, N.C. Midigett, John Parker 1920 Wanchese, N.C. Milliell, Mark WR 1981-82-83 St. Louis, Mo. Miller, Jaylen OT 2018-19 Jacksonville, Fla. Miller, Jaylen OT 2018-19 Jacksonville, Fla. Miller, M			
McRoy, W.D. HB 1953 Goldsboro, N.C. McSwain, Trevon DT 2016-17-18-19 Suwanee, Ga. Meadows, Ed T 1952-53 Oxford, N.C. Means, AI G, T 1932-33 Wynnewood, Pa. Meier, Dave LB 1973-74-75 Pottstown, Pa. Melida, Chad OG 1994-95-96-97 Cooper City, Fla. Mellenamp, Hud WR 2015 Bloomington, Ind. Melnik, P.J. LB 1992-93 Westport, Conn. Mencio, Greg OG 1974-75-76 Naugatuck, Conn. Merrill, Jon OT 1992, 94-95 Brevard, N.C. Metts, Carey OL 1986-87-88-89 Burlington, N.C. Meyers, Greg K 2007 Scranton, Pa. Michael, Eddie OG 1971-72-73 Charlotte, N.C. Militer, John Parker 1920 Wanchese, N.C. Militello, Mark WR 1981-82-83 St. Louis, Mo. Miller, Arthur G 1941 Bloomfield, N.J. Miller, Jaylen OT 2018-19 Jacksonville, Fla. Miller, Jum HB 1943 Mount Airy, N.C. Miller, Kurt LB <td></td> <td></td> <td>NUCKY KIVEI, UIIIU</td>			NUCKY KIVEI, UIIIU
McSwain, Trevon DT 2016-17-18-19 Suwanee, Ga. Meadows, Ed T 1952-53 Oxford, N.C. Means, AI G, T 1932-33 Wynnewood, Pa. Meier, Dave LB 1973-74-75 Pottstown, Pa. Melita, Chad OG 1994-95-96-97 Cooper City, Fla. Mellencamp, Hud WR 2015 Bloomington, Ind. Melnik, P.J. LB 1992-93 Westport, Conn. Mencio, Greg OG 1974-75-76 Naugatuck, Conn. Merrill, Jon OT 1992, 94-95 Brevard, N.C. Metts, Carey OL 1986-87-88-89 Burlington, N.C. Meyers, Greg K 2007 Scranton, Pa. Middegett, John Parker 1920 Wanchese, N.C. Miller, Arthur G 1941 Bloomfield, N.J. Miller, Arthur G 1941 Bloomfield, N.J. Miller, John OG, OT 1998-99-2000-01 Bassett, Va. Miller, John OG, OT 1998-99-2000-01 Bassett, Va. Miller, Mark NG 1980-81-82-83 Statesvile, N.C. Miller, Tom T, G 1951 Anapolis, N.C. Mil			Goldshoro N.C.
Meadows, Ed T 1952-53 Oxford, N.C. Means, AI G, T 1932-33 Wynnewood, Pa. Meier, Dave LB 1973-74-75 Pottstown, Pa. Melita, Chad OG 1994-95-96-97 Cooper City, Fla. Mellida, Chad OG 1994-95-96-97 Cooper City, Fla. Mellink, P.J. LB 1992-93 Westport, Conn. Mencio, Greg OG 1974-75-76 Naugatuck, Conn. Merrill, Jon OT 1992, 94-95 Breward, N.C. Mettls, Carey OL 1986-87-88-89 Burlington, N.C. Meyers, Greg K 2007 Scranton, Pa. Michael, Eddie OG 1971-72-73 Charlotte, N.C. Midgett, John Parker 1920 Wanchese, N.C. Miller, Arthur G 1941 Bloomfield, N.J. Miller, Arthur G 1941 Bloomfield, N.J. Miller, Jaylen OT 2018-19 Jacksonville, Fla. Miller, John OG, OT 1998-99-2000-01 Bassett, Va. Miller, Wurt LB 2000, 02 West Seneca, N.Y. Miller, Wart LB 2000, 02 West Seneca, N.Y. <th< td=""><td></td><td></td><td>Suwanee Ga</td></th<>			Suwanee Ga
Means, AI G, T 1932-33 Wynnewood, Pa. Meier, Dave LB 1973-74-75 Pottstown, Pa. Melita, Chad OG 1994-95-96-97 Cooper City, Fla. Melita, Chad OG 1994-95-96-97 Bloomington, Ind. Mellencamp, Hud WR 2015 Bloomington, Ind. Melnik, P.J. LB 1992-93 Westport, Conn. Mencio, Greg OG 1974-75-76 Naugatuck, Conn. Merrill, Jon OT 1992, 94-95 Brevard, N.C. Metts, Carey OL 1986-87-88-89 Burlington, N.C. Meyers, Greg K 2007 Scranton, Pa. Mider, John Parker 1920 Wanchese, N.C. Midled, John Parker 1920 Wanchese, N.C. Miller, Arthur G 1941 Bloomfield, N.J. Miller, Arthur G 1941 Bloomfield, N.J. Miller, Jaylen OT 2018-19 Jacksonville, Fla. Miller, John OG, OT 1998-99-2000-01 Bassett, Va. Miller, Kurt LB 2000, 02 West Seneca, N.Y. Miller, Miller, Mark OG 1980-81-82-83 Statesvile, N.C.			
Meier, Dave LB 1973-74-75 Pottstown, Pa. Melita, Chad 0G 1994-95-96-97 Cooper City, Fla. Mellencamp, Hud WR 2015 Bloomington, Ind. Melnik, P.J. LB 1992-93 Westport, Conn. Mencio, Greg 0G 1974-75-76 Naugatuck, Conn. Merrill, Jon 0T 1992, 94-95 Brevard, N.C. Metts, Carey 0L 1986-87-88-89 Burlington, N.C. Meyers, Greg K 2007 Scranton, Pa. Michael, Eddie 0G 1971-72-73 Charlotte, N.C. Midigett, John Parker 1920 Wanchese, N.C. Militello, Mark WR 1981-82-83 St. Louis, Mo. Miller, Arthur G 1941 Bloomfield, N.J. Miller, Jaylen OT 2018-19 Jacksonville, Fla. Miller, Jaylen OG, OT 1998-99-2000-01 Bassett, Va. Miller, Jun DG, OT 1998-99-2000-01 Bassett, Va. Miller, Kurt LB 2000, 02 West Seneca, N.Y. Miller, Miller, Mark OG 1980-81-82-83 Statesvile, N.C. Miller, Tom T, G 1951 Annapolis, Md. </td <td></td> <td></td> <td></td>			
Melita, Chad OG 1994-95-96-97 Cooper City, Fla. Mellencamp, Hud WR 2015 Bloomington, Ind. Melnik, P.J. LB 1992-93 Westport, Conn. Mencio, Greg OG 1974-75-76 Naugatuck, Conn. Merrill, Jon OT 1992, 94-95 Brevard, N.C. Metts, Carey OL 1986-87-88-89 Burlington, N.C. Metyers, Greg K 2007 Scranton, Pa. Michael, Eddie OG 1971-72-73 Charlotte, N.C. Midgett, John Parker 1920 Wanchese, N.C. Millierl, Arthur G 1941 Bloomfield, N.J. Miller, Arthur G 1941 Bloomfield, N.J. Miller, John OG, OT 1998-99-2000-01 Bassett, Va. Miller, John OG, OT 1998-99-2000-01 Bassett, Va. Miller, Kurt LB 2000, 02 West Seneca, N.Y. Miller, Mark OG 1980-81-82-83 Statesvile, N.C. Miller, Tom T, G 1951 Annapolis, Md. Miller, William DB 1975-76 Fairfax, Va. Miller, William DB 1975-76 Fairfax, Va.			
Mellencamp, Hud WR 2015 Bloomington, Ind. Melnik, P.J. LB 1992-93 Westport, Conn. Mencio, Greg OG 1974-75-76 Naugatuck, Conn. Merrill, Jon OT 1992, 94-95 Brevard, N.C. Metts, Carey OL 1986-87-88-89 Burlington, N.C. Meyers, Greg K 2007 Scranton, Pa. Michael, Eddie OG 1971-72-73 Charlotte, N.C. Midgett, John Parker 1920 Wanchese, N.C. Milltello, Mark WR 1981-82-83 St. Louis, Mo. Miller, Arthur G 1941 Bloomfield, N.J. Miller, Jalin HB 1943 Mount Airry, N.C. Miller, John OG, OT 1998-99-2000-01 Bassett, Va. Miller, Kurt LB 2000, 02 West Seneca, N.Y. Miller, Mark OG 1980-81-82-83 Statesvile, N.C. Miller, Tom T, G 1951 Annapolis, Md. Miller, William DB 1975-76 Fairfax, Va. Miller, William DB 1975-76 Fairfax, Va. Miller, William DB 1975-758 Danville, Va. Miller			
Melnik, P.J. LB 1992-93 Westport, Conn. Mencio, Greg OG 1974-75-76 Naugatuck, Conn. Merrill, Jon OT 1992, 94-95 Brevard, N.C. Metts, Carey OL 1986-87-88-89 Burlington, N.C. Meyers, Greg K 2007 Scranton, Pa. Michael, Eddie OG 1971-72-73 Charlotte, N.C. Midgett, John Parker 1920 Wanchese, N.C. Milltello, Mark WR 1981-82-83 St. Louis, Mo. Miller, Arthur G 1941 Bloomfield, N.J. Miller, Jaylen OT 2018-19 Jacksonville, Fla. Miller, John OG, OT 1998-99-2000-01 Bassett, Va. Miller, Kurt LB 2000, 02 West Seneca, N.Y. Miller, Kurt LB 2000, 02 West Seneca, N.Y. Miller, Tom T, G 1951 Annapolis, Md. Miller, William DB 1975-76 Fairfax, Va. Millien, Tilliam DB 1975-76 Fairfax, Va. Millien, Tom T, G 1982-83-84-85 Norman, Okla. Millien, Fryor OB 1956-57-58 Danville, Va. <td< td=""><td></td><td></td><td></td></td<>			
Merrill, Jon OT 1992, 94-95 Brevard, N.C. Metts, Carey OL 1986-87-88-89 Burlington, N.C. Meyers, Greg K 2007 Scranton, Pa. Michael, Eddie OG 1971-72-73 Charlotte, N.C. Midgett, John Parker 1920 Wanchese, N.C. Millier, John Parker 1920 Wanchese, N.C. Millier, Jaylen OT 1981-82-83 St. Louis, Mo. Miller, Jaylen OT 2018-19 Jacksonville, Fla. Miller, Jaylen OT 2018-19 Jacksonville, Fla. Miller, John OG, OT 1998-99-2000-01 Bassett, Va. Miller, Kurt LB 2000, 02 West Seneca, N.Y. Miller, Kurt LB 2000, 02 West Seneca, N.Y. Miller, Tom T, G 1951 Annapolis, Md. Miller, William DB 1975-76 Fairfax, Va. Millien, Det OL 1982-83-84-85 Norman, Okla. Millier, Pryor QB 1956-57-58 Danville, Nz. Mills, Bruce DE 1969-70-71 Thomasville, N.C. Mills, Jim P 1998 Loudonville, Nz. <td< td=""><td></td><td></td><td>Westport, Conn.</td></td<>			Westport, Conn.
Merrill, Jon OT 1992, 94-95 Brevard, N.C. Metts, Carey OL 1986-87-88-89 Burlington, N.C. Meyers, Greg K 2007 Scranton, Pa. Michael, Eddie OG 1971-72-73 Charlotte, N.C. Midgett, John Parker 1920 Wanchese, N.C. Millier, John Parker 1920 Wanchese, N.C. Millier, Jaylen OT 1981-82-83 St. Louis, Mo. Miller, Jaylen OT 2018-19 Jacksonville, Fla. Miller, Jaylen OT 2018-19 Jacksonville, Fla. Miller, John OG, OT 1998-99-2000-01 Bassett, Va. Miller, Kurt LB 2000, 02 West Seneca, N.Y. Miller, Kurt LB 2000, 02 West Seneca, N.Y. Miller, Tom T, G 1951 Annapolis, Md. Miller, William DB 1975-76 Fairfax, Va. Millien, Det OL 1982-83-84-85 Norman, Okla. Millier, Pryor QB 1956-57-58 Danville, Nz. Mills, Bruce DE 1969-70-71 Thomasville, N.C. Mills, Jim P 1998 Loudonville, Nz. <td< td=""><td></td><td></td><td>Naugatuck, Conn.</td></td<>			Naugatuck, Conn.
Metts, Carey OL 1986-87-88-89 Burlington, N.C. Meyers, Greg K 2007 Scranton, Pa. Michael, Eddie OG 1971-72-73 Charlotte, N.C. Midgett, John Parker 1920 Wanchese, N.C. Militello, Mark WR 1981-82-83 St. Louis, Mo. Miller, Arthur G 1941 Bloomfield, N.J. Miller, Jaylen OT 2018-19 Jacksonville, Fla. Miller, Jim HB 1943 Mount Airy, N.C. Miller, John OG, OT 1998-99-2000-01 Bassett, Va. Miller, Kurt LB 2000, 02 West Seneca, N.Y. Miller, Mark OG 1980-81-82-83 Statesvile, N.C. Miller, Tom T, G 1951 Annapolis, Md. Miller, William DB 1975-76 Fairfax, Va. Millor, Ted OL 1982-83-84-85 Norman, Okla. Millier, Pryor OB 1956-57-58 Danville, Va. Mills, Jun P 1998 Loudonville, N.C. Miller, Jim P 1998 Loudonville, N.C. Miller, Jim P 1943, 46 Waynesville, N.C. Miller, Jim P<	Merrill, Jon OT	1992, 94-95	Brevard, N.C.
Michael, Eddie OG 1971-72-73 Charlotte, N.C. Midgett, John Parker 1920 Wanchese, N.C. Millitello, Mark WR 1981-82-83 St. Louis, Mo. Miller, Arthur G 1941 Bloomfield, N.J. Miller, Jaylen OT 2018-19 Jacksonville, Fla. Miller, Jim HB 1943 Mount Airy, N.C. Miller, John OG, OT 1998-99-2000-01 Bassett, Va. Miller, Kurt LB 2000, 02 West Seneca, N.Y. Miller, Tom T, G 1951 Annapolis, Md. Miller, Tom T, G 1951 Annapolis, Md. Miller, William DB 1975-76 Fairfax, Va. Millin, Ted OL 1982-83-84-85 Norman, Okla. Miller, Pryor OB 1956-57-58 Danville, Va. Mills, Jim P 1998 Loudonville, N.C. Miller, Bill G 1943, 46 Waynesville, N.C. Milner, Stleve DB 1973-74 Canton, N.C. Mitchell, Christian OT 2001-02-03-04 Amherst, N.Y.	Metts, Carey OL	1986-87-88-89	Burlington, N.C.
Midgett, John Parker 1920 Wanchese, N.C. Militello, Mark WR 1981-82-83 St. Louis, Mo. Miller, Arthur G 1941 Bloomfield, N.J. Miller, Jaylen OT 2018-19 Jacksonville, Fla. Miller, Jim HB 1943 Mount Airy, N.C. Miller, John OG, OT 1998-99-2000-01 Bassett, Va. Miller, Kurt LB 2000, 02 West Seneca, N.Y. Miller, Tom T, G 1951 Annapolis, Md. Miller, William DB 1975-76 Fairfax, Va. Million, Ted OL 1982-83-84-85 Norman, Okla. Milliner, Pryor QB 1956-57-58 Danville, Va. Mills, Bruce DE 1969-70-71 Thomasville, N.C. Millier, Bill G 1943, 46 Waynesville, N.C. Milner, Sill G 1943, 46 Waynesville, N.C. Milner, Steve DB 1973-74 Canton, N.C. Mitchell, Christian OT 2001-02-03-04 Amherst, N.Y.		2007	Scranton, Pa.
Militello, Mark WR 1981-82-83 St. Louis, Mo. Miller, Arthur G 1941 Bloomfield, N.J. Miller, Jaylen OT 2018-19 Jacksonville, Fla. Miller, Jaylen OT 2018-19 Jacksonville, Fla. Miller, John OG, OT 1998-99-2000-01 Bassett, Va. Miller, Kurt LB 2000, 02 West Seneca, N.Y. Miller, Mark OG 1980-81-82-83 Statesvile, N.C. Miller, Tom T, G 1951 Annapolis, Md. Miller, William DB 1975-76 Fairfax, Va. Million, Ted OL 1982-83-84-85 Norman, Okla. Milliner, Pryor QB 1956-57-58 Danville, Va. Mills, Bruce DE 1969-70-71 Thomasville, N.C. Mills, Jim P 1998 Loudonville, NY. Milner, Bill G 1943, 46 Waynesville, N.C. Milner, Steve DB 1973-74 Canton, N.C. Mitchell, Christian OT 2001-02-03-04 Amherst, N.Y.			Charlotte, N.C.
Miller, Arthur G 1941 Bloomfield, N.J. Miller, Jaylen OT 2018-19 Jacksonville, Fla. Miller, Jim HB 1943 Mount Airy, N.C. Miller, John OG, OT 1998-99-2000-01 Bassett, Va. Miller, Kurt LB 2000, 02 West Seneca, N.Y. Miller, Mark OG 1980-81-82-83 Statesvile, N.C. Miller, Tom T, G 1951 Annapolis, Md. Miller, William DB 1975-76 Fairfax, Va. Million, Ted OL 1982-83-84-85 Norman, Okla. Millner, Pryor OB 1956-57-58 Danville, Va. Mills, Jim P 1998 Loudonville, N.C. Mills, Jim P 1998 Loudonville, N.C. Milner, Bill G 1943, 46 Waynesville, N.C. Milner, Steve DB 1973-74 Canton, N.C. Mitchell, Christian OT 2001-02-03-04 Amherst, N.Y.			
Miller, Jaylen OT 2018-19 Jacksonville, Fla. Miller, Jim HB 1943 Mount Airy, N.C. Miller, John OG, OT 1998-99-2000-01 Bassett, Va. Miller, Kurt LB 2000, 02 West Seneca, N.Y. Miller, Mark OG 1980-81-82-83 Statesvile, N.C. Miller, Tom T, G 1951 Annapolis, Md. Miller, William DB 1975-76 Fairfax, Va. Million, Ted OL 1982-83-84-85 Norman, Okla. Millner, Pryor OB 1956-57-58 Danville, Va. Mills, Jim P 1998 Loudonville, N.C. Mills, Jim P 1998 Loudonville, N.C. Milner, Bill G 1943, 46 Waynesville, N.C. Milner, Steve DB 1973-74 Canton, N.C. Mitchell, Christian OT 2001-02-03-04 Amherst, N.Y.			
Miller, Jim HB 1943 Mount Airy, N.C. Miller, John 0G, 0T 1998-99-2000-01 Bassett, N.C. Miller, Kurt LB 2000, 02 West Seneca, N.Y. Miller, Mark 0G 1980-81-82-83 Statesvile, N.C. Miller, Tom T, G 1951 Annapolis, Md. Miller, William DB 1975-76 Fairfax, Va. Millon, Ted OL 1982-83-84-85 Norman, Okla. Millner, Pryor 0B 1956-57-58 Danville, Va. Mills, Jim P 1998 Loudonville, N.C. Mills, Jim P 1998 Loudonville, N.C. Milner, Bill G 1943, 46 Waynesville, N.C. Milner, Steve DB 1973-74 Canton, N.C. Mitchell, Christian OT 2001-02-03-04 Amherst, N.Y.			
Miller, John 06, 0T 1998-99-2000-01 Bassett, Va. Miller, Kurt LB 2000, 02 West Seneca, N.Y. Miller, Rurt LB 2000, 02 West Seneca, N.Y. Miller, Rark 0G 1980-81-82-83 Statesvile, N.G. Miller, Tom T, G 1951 Annapolis, M.G. Miller, William DB 1975-76 Fairfax, Va. Million, Ted OL 1982-83-84-85 Norman, Okla. Mills, Bruce DE 1965-57-58 Danville, Va. Mills, Bruce DE 1969-70-71 Thomasville, N.C. Milner, Bill G 1943, 46 Waynesville, N.C. Milner, Steve DB 1973-74 Canton, N.C. Mitchell, Christian OT 2001-02-03-04 Amherst, N.Y.		2018-19	
Miller, Kurt LB 2000, 02 West Seneca, N.Y. Miller, Mark 06 1980-81-82-83 Statesvile, N.C. Miller, Tom T, G 1951 Annapolis, Md. Miller, William DB 1975-76 Fairfax, Va. Million, Ted OL 1982-83-84-85 Norman, Okla. Mills, Pryor 0B 1956-57-58 Danville, Va. Mills, Bruce DE 1969-70-71 Thomasville, N.C. Mills, Jim P 1998 Loudonville, N.C. Milner, Bill G 1943, 46 Waynesville, N.C. Minner, Steve DB 1973-74 Canton, N.C. Mitchell, Christian OT 2001-02-03-04 Amherst, N.Y.		** **	Mount Airy, N.C.
Miller, Mark 0G 1980-81-82-83 Statesvile, N.C. Miller, Tom T, G 1951 Annapolis, Md. Miller, William DB 1975-76 Fairfax, Va. Million, Ted OL 1982-83-84-85 Norman, Okla. Milliner, Pryor 0B 1956-57-58 Danville, N.C. Mills, Bruce DE 1969-70-71 Thomasville, N.C. Mills, Jim P 1998 Loudonville, N.Y. Milner, Bill G 1943, 46 Waynesville, N.C. Milner, Steve DB 1973-74 Canton, N.C. Mitchell, Christian OT 2001-02-03-04 Amherst, N.Y.	Miller, Jim HB		DaII W
Miller, Tom T, G 1951 Annapolis, Md. Millier, William DB 1975-76 Fairfax, Va. Million, Ted OL 1982-83-84-85 Norman, Okla. Millner, Pryor OB 1956-57-58 Danville, Va. Mills, Bruce DE 1969-70-71 Thomasville, N.C. Mills, Jim P 1998 Loudonville, N.Y. Milner, Bill G 1943, 46 Waynesville, N.C. Milner, Steve DB 1973-74 Canton, N.C. Mitchell, Christian OT 2001-02-03-04 Amherst, N.Y.	Miller, Jim HB Miller, John OG, OT	1998-99-2000-01	
Miller, William DB 1975-76 Fairfax, Va. Million, Ted OL 1982-83-84-85 Norman, Okla. Millner, Pryor OB 1956-57-58 Danville, Va. Mills, Bruce DE 1969-70-71 Thomasville, N.C. Mills, Jim P 1998 Loudonville, N.Y. Milner, Bill G 1943, 46 Waynesville, N.C. Milner, Steve DB 1973-74 Canton, N.C. Mitchell, Christian OT 2001-02-03-04 Amherst, N.Y.	Miller, Jim HB Miller, John OG, OT Miller, Kurt LB	1998-99-2000-01 2000, 02	West Seneca, N.Y.
Million, Ted OL 1982-83-84-85 Norman, Okla. Millner, Pryor OB 1956-57-58 Danville, Va. Mills, Bruce DE 1969-70-71 Thomasville, N.C. Mills, Jim P 1998 Loudonville, N.Y. Milner, Bill G 1943, 46 Waynesville, N.C. Milner, Steve DB 1973-74 Canton, N.C. Mitchell, Christian OT 2001-02-03-04 Amherst, N.Y.	Miller, Jim HB Miller, John OG, OT Miller, Kurt LB Miller, Mark OG	1998-99-2000-01 2000, 02 1980-81-82-83	West Seneca, N.Y. Statesvile, N.C.
Millner, Pryor QB 1956-57-58 Danville, Va. Mills, Bruce DE 1969-70-71 Thomasville, N.C. Miller, Jim P 1998 Loudonville, N.Y. Milner, Bill G 1943, 46 Waynesville, N.C. Milner, Steve DB 1973-74 Canton, N.C. Mitchell, Christian OT 2001-02-03-04 Amherst, N.Y.	Miller, Jim HB Miller, John OG, OT Miller, Kurt LB Miller, Mark OG Miller, Tom T, G	1998-99-2000-01 2000, 02 1980-81-82-83 1951	West Seneca, N.Y. Statesvile, N.C. Annapolis, Md.
Mills, Bruce DE 1969-70-71 Thomasville, N.C. Mills, Jim P 1998 Loudonville, N.Y. Milner, Bill G 1943, 46 Waynesville, N.C. Milner, Steve DB 1973-74 Canton, N.C. Mitchell, Christian OT 2001-02-03-04 Amherst, N.Y.	Miller, Jim HB Miller, John OG, OT Miller, Kurt LB Miller, Mark OG Miller, Tom T, G Miller, William DB	1998-99-2000-01 2000, 02 1980-81-82-83 1951 1975-76	West Seneca, N.Y. Statesvile, N.C. Annapolis, Md. Fairfax, Va.
Mills, Jim P 1998 Loudonville, N.Y. Milner, Bill G 1943, 46 Waynesville, N.C. Milner, Steve DB 1973-74 Canton, N.C. Mitchell, Christian OT 2001-02-03-04 Amherst, N.Y.	Miller, Jim HB Miller, John OG, OT Miller, Kurt LB Miller, Mark OG Miller, Tom T, G Miller, William DB Million, Ted OL	1998-99-2000-01 2000, 02 1980-81-82-83 1951 1975-76 1982-83-84-85	West Seneca, N.Y. Statesvile, N.C. Annapolis, Md. Fairfax, Va. Norman, Okla.
Milner, Bill G 1943, 46 Waynesville, N.C. Milner, Steve DB 1973-74 Canton, N.C. Mitchell, Christian OT 2001-02-03-04 Amherst, N.Y.	Miller, Jim HB Miller, John OG, OT Miller, Kurt LB Miller, Mark OG Miller, Tom T, G Miller, William DB Million, Ted OL Miller, Pryor QB	1998-99-2000-01 2000, 02 1980-81-82-83 1951 1975-76 1982-83-84-85 1956-57-58	West Seneca, N.Y. Statesvile, N.C. Annapolis, Md. Fairfax, Va. Norman, Okla. Danville, Va.
Milner, Steve DB 1973-74 Canton, N.C. Mitchell, Christian OT 2001-02-03-04 Amherst, N.Y.	Miller, Jim HB Miller, John OG, OT Miller, Kurt LB Miller, Kurt LB Miller, Tom T, G Miller, William DB Million, Ted OL Millner, Pryor OB Mills, Bruce DE	1998-99-2000-01 2000, 02 1980-81-82-83 1951 1975-76 1982-83-84-85 1956-57-58 1969-70-71	Bassett, Va. West Seneca, N.Y. Statesvile, N.C. Annapolis, Md. Fairfax, Va. Norman, Okla. Danville, Va. Thomasville, N.C.
Mitchell, Christian OT 2001-02-03-04 Amherst, N.Y.	Miller, Jim HB Miller, John OG, OT Miller, Kurt LB Miller, Kurt LB Miller, Tom T, G Miller, William DB Million, Ted OL Millner, Pryor QB Mills, Bruce DE Mills, Jim P	1998-99-2000-01 2000, 02 1980-81-82-83 1951 1975-76 1982-83-84-85 1956-57-58 1969-70-71 1998	West Seneca, N.Y. Statesvile, N.C. Annapolis, Md. Fairfax, Va. Norman, Okla. Danville, Va. Thomasville, N.Y. Loudonville, N.Y.
	Miller, Jim HB Miller, John OG, OT Miller, Kurt LB Miller, Tom T, G Miller, Tom T, G Miller, William DB Million, Ted OL Millner, Pryor QB Mills, Bruce DE Mills, Jim P Milner, Bill G	1998-99-2000-01 2000, 02 1980-81-82-83 1951 1975-76 1982-83-84-85 1956-57-58 1969-70-71 1998 1943, 46	West Seneca, N.Y. Statesvile, N.C. Annapolis, Md. Fairfax, Va. Norman, Okla. Danville, Va. Thomasville, N.C. Loudonville, N.Y.
	Miller, Jim HB Miller, John OG, OT Miller, Kurt LB Miller, Kurt LB Miller, Tom T, G Miller, William DB Million, Ted OL Millner, Pryor QB Mills, Jim P Millner, Bill G Millner, Steve DB	1998-99-2000-01 2000, 02 1980-81-82-83 1951 1975-76 1982-83-84-85 1956-57-58 1969-70-71 1998 1943, 46 1973-74	West Seneca, N.Y. Statesvile, N.C. Annapolis, Md. Fairfax, Va. Norman, Okla. Danville, Va. Thomasville, N.C. Loudonville, N.Y. Waynesville, N.C. Canton, N.C.

Mona, Nick OG	1972	Camp Springs, Md.
Monday, Will P	2012-13-14-15	Flowery Branch, Ga.
Monk, Stanley TB	1984-85-86-87	Jacksonville, N.C.
Monk, Jacob OT, OG, C	2019-20-21-22	Clayton, N.C.
Montgomery, John BB	1946-47-48	Miami, Fla.
Montgomery, Nakeie RB	2021	Dallas, Texas
Montgomery, Scottie WR	1996-97-98-99	Cherryville, N.C.
Moon, Tracy E	1952-53-54	Durham, N.C.
Mooney, Dan C	2003-04	Bay Village, Ohio
Moore, Brandon OT	1989-90-91-92	Ardmore, Pa.
Moore, Brian OG, C	2009-10-11-12	Coral Gables, Fla.
Moore, Christopher DE, OT	2005-06	Burnsville, Minn.
Moore, Jaquez RB	2021-22	Live Oak, Fla.
Moore, Jordan QB, WR	2021-22	Sykesville, Md.
Moore, Kyle WR	1998-99-2000-01	Detroit, Mich.
Moore, L. Dailey	1921, 23	Durham, N.C.
Moore, Pete DB	1983, 85	Burlington, N.C.
Moore, Terry RB	2022	Washington, N.C.
Moorman, Claude "Tee" E	1958-59-60	Miami, Fla.
Moorman, Claude III "Tee" O		Concord, N.C.
Moorman, Tommy C	1985-86-87	Concord, N.C.
Moravchik, Jim OT	2002-03-04-05	Sun Prairie, Wis.
Morgan, Arthur OT	1968	Newport News, Va.
Morgan, Bryan OT, C	2007-08-09-10	Hoover, Ala.
Morgan, Eddie S	2007	McKinney, Texas
Morgan, Ralph E	1941-42	Durham, N.C.
Morgenstern, Jacob LB	2018-19	Lagrange, N.Y.
Morris, Marty C	1977	Anderson, Ind.
Morris, Robert C	1967-68-69	Anderson, Ind.
Morris, Sonny E, DB	1964-65	Geneva, Ala.
Morton, Brian P	1997-98-99-2000	Winter Haven, Fla.
Morton, Ray SS	1995-96	Central Islip, N.Y.
Moseley, Mark DB	1982-83-84-85	Springfield, III.
Moss, Pete T	1925	opinignosa, ini
Mote, Kelley E	1943, 45-46	Hapeville, Ga.
Mounie, John FB	1948-49-50	Portsmouth, Va.
Mowry, Earle OE	1969	Waynesboro, Va.
Moyer, Alonzo FS	1995-96-97-98	Homewood, III.
Mozingo, Gerald HB	1952	La Grange, N.C.
Muelenaer, Andre T	1939	Rosedale, N.Y.
Mugala, Twazanga DE	2017-18	Charlotte, N.C.
Mullen, James HB	1930-31	Dothan, Ala.
Mulligan, Buddy WB	1946-47	Greensboro, N.C.
Mullins, Harold T	1946	Keaton, Ky.
Munday, Chuck WR, P	1972-73	Salisbury, N.C.
Muñiz, Zach CB	2014-15, 17	Chesterfield, Mo.
Murdock, Lance LB	1969-70-71	Lower Burrell, Pa.
Murphy, Bill HB	1943	Siloam Springs, Ark.
Murphy, Mike C	1965-66-67	Louisville, Ky.
Murray, Bill HB	1928-29-30	Rocky Mount, N.C.
Murray, William QB	1954-55	Woodmere, N.Y.
Muschamp, Mike QB	1985-86	Gainesville, Fla.
Musselman, James DE, OG	1968-69	Albany, Texas
Musselwhite, Marvin T	1959	Clinton, N.C.
Myers, Jim G	1943	Madison, W. Va.
mycra, ann o	1743	madisuii, W. Vd.
	NANAN	

Nania, John G	1939-40	Middletown, N.Y.
Nanni, Bob T	1942	Pittston, Pa.
Nash, Anthony WR	2013-14-15-16	West Chester, Pa.
Neal, Damani S	2018-19	Sterling, Va.
Neal, Tom	1920-21-22	Laurinburg, N.C.
Needham, Jon OT	2009-10-11	Melrose, Mass.
Neighborgall, Roger QB	1973-74	Vienna, Va.
Nelson, Anthony DE	2022	Tampa, Fla.
Nelson, Jim G	1953-54-55	Winston-Salem, N.C.
Nelson, Robert QB	2020	Los Gatos, Calif.
Newell, John	1923	Macon, N.C.
Newman, Glenn LB	1966-67-68	Clinton, N.C.
Newman, Ed OG	1970-71-72	Woodbury, N.Y.
Newman, Paul FB	1982	Scottsdale, Ariz.
Newsome, Clarence OE, DE	1971	Ahoskie, N.C.
Nichols, Eli DE, NG	2004-05-06	Crawfordville, Fla.
Nicholson, Joel WR	1994-95	Oklahoma City, Okla.
Nicosia, Anthony OG	1974	Nutley, N.J.
Niemcow, Wally OG	1997-98-99	Orlando, Fla.
Nitowski, Chip OL	1987-88-89-90	Brackenridge, Pa.
Nixon, Bud DB	1982, 84	Wilmington, N.C.
Norman, Dwayne S	2012-13-14-15	Jacksonville, Fla.
Norkus, Chris LB	1995-96-97-98	Raleigh, N.C.
Novak, Zack FB	2001-02-03	Wyoming, Ohio
Nyembwe, Axel DT	2017-18	Bethesda, Md.

	0 • 0 • 0	
Oben, R.J. DE	2020-21-22	Montclair, N.J.
Obremskey, Bill DB	1981-82-83	Lebanon, Ind.
Odom, Sonny HB	1964-65	Greensboro, N.C.
O'Donald, D'Juan FS	2000	Detroit, Mich.
O'Donnell, Steve QB	1982	Madison, N.J.
Oenbring, Robert T	1946	New Albany, Ind.
Oghobaase, Vince DT	2006-07-08-09	Houston, Texas
Oglesby, Wesley DE	2007-08-09-10	Arlington, Texas
Okonya, Chidi DE	2016	Riverdale, Ga.
Okpokowuruk, Ayanga DE	2006-07-08-09	Charlotte, N.C.
Olson, Reed TE	1975	Edina, Minn.
O'Mara, Robert FB	1936-37-38	Ashland, Ky.
Oostdyk, Dale QB	1976-77	Clifton, N.J.
Opalenick, Joe WR	1994-95-96-97	Orwidsburg, Pa.
Oppan, Caleb DE	2020-21	Kennesaw, Ga.
Orvald, Todd QB	1965-66	Wyncote, Pa.
O'Shaughnessy, Ryan OL	1995	Metairie, La.
Ott, Lloyd QB	1943	Linesville, Pa.
Owens, Craig DL	1984-85-86	Erie, Pa.
Owens, Reco WR	1995-96, 98	Piscataway, N.J.
Oxendine, Robert OT	1980-81-82	Arlington, Va.

$P \bullet P \bullet P$

	7 • Y • Y	
Paddock, Brad OL	1986	Plantation, Fla.
Padgett, Douglas E	1956-57-58	Spindale, N.C.
Padgett, Vernon OT, E, DT	1966, 68	Silver Spring, Md.
Page, George OT	1975-76	Fayetteville, N.C.
Page, Kirk DL	1989	Bay Shore, N.Y.
Palladino, Fred FB	1945	Verona, N.J.
Palmer, Johnny C	1952-53-54	Lynchburg, Va.
Palmer, Walter QB	1943	Easton, Pa.
Pancol Eli WR	2019-20-21-22	Pendleton, Ind.
Paris, Brad OL	1994	Amarillo, Texas
Parker, Ace QB, HB	1934-35-36	Portsmouth, Va.
Parker, Austin P	2016, 17, 18, 19	Mount Pleasant, N.C.
Parker, Danny TE	2007-08-09-11	Rockville, Md.
Parker, Melvin DE	1971-72	Brooklyn, N.Y.
Parker, Ralph WR	1984, 87	Pittsburgh, Pa.
Parker, Rodger G, T	1965-66-67	Hialeah, Fla.
Parmelly, Kade OG	2021	Abilene, Texas
Parnell, Don WR	1988	Knoxville, Tenn.
Paroli, Anthony OT	1976	Wilson, N.C.
Parrish, Robert DE	1970-71-72	Jacksonville Beach, Fla.
Pascal, Bob HB	1953-54-55	Bloomfield, N.J.
Pastore, Jamin WR, RB	2003-04	Lisbon, Ohio
Patrick, Lucas OG, OT	2012-13-14-15	Brentwood, Tenn.
Patrick, Ben TE	2003-04-05	Savannah, Ga.
Patten, Jeff DE	1985-86-87-88	Morehead City, N.C.
Patten, Joel TE, OT	1977-78-79	Fairfax, Va.
Patterson, Bentley DE	1980	Arlington Heights, III.
Patterson, Garett CB	2010-11-12-13	Richmond, Va.
Patterson, John OT	1976-77	Allentown, Pa.
Patterson, Kevin OL	1989	Carmel, Ind.
Peacock, Mike FB	1984-85-86	Clifton Park, N.J.
Pearkes, George TE	2011	Nelson, B.C., Canada
Pearson, A.B. E	1950-51	Raleigh, N.C.
Pearson, Travis DE	1990-91-92-93	Plano, Texas
Peebles, Aeneas DT	2020-21-22	Raleigh, N.C.
Peck, Michael LB	1970-71-72	Edinboro, Pa.
Peeler, Melvin E	1927-28-29	Wilmington, N.C.
Pelino, Todd K	2022	Cornelius, N.C.
Pellom, Gary OT	1973-74-75	Fayetteville, N.C.
Pelosky, Jay OG	1978-79-80	Shrewsbury, Mass.
Penn, Addison C	2020-21	Southlake, Texas
Penn, Derek LB	1975-76-77-78	Youngstown, Ohio
Pennington, J. G.	1920, 22	Spencer, N.C.
Percy, Walt OL	1987, 89	Edison, N.J.
Perdue, Willard G, HB, E	1937-38-39	Thomasville, N.C.
Perez, Calib OT	2020-21	Pearland, Texas
Perini, Ed G, B	1944-45, 47	New Village, N.J.
Perkinson, Carl C	1946-47-48-49	Asheville, N.C.
Perkinson, Seth G	1950	Asheville, N.C.
Pernecky, Brendan TE	2020	Los Angles, Calif.
Perrott, Will OG	2014	Phoenix, Ariz.
Perry, John HB	1943	Raleigh, N.C.
Peters, Connor TE	2014	Hamilton, Ohio
Peterson, Doug K	1986-87-88	Sarasota, Fla.
Petroff, Pete OL	1989-90-91	California, Pa.
Phelan, Dan OG, OE	1969-70-71	Buffalo, N.Y.
Phillips, Jeff WR, CB	2000-01	Southfield, Mich.
Philyaw-Johnson, Damond WR	2018-19-20	Pensacola, Fla.
Phipps, Roy T	1932	Durham, N.C.

Phipps, William DE	1966	Orlando, Fla.
Piasecky, Alex E	1939-40-41	Jeanette, Pa.
Pickens, Joe QB	1993-94	Brooklyn, Ohio
Pickens, Marshall C	1924-25	Albemarle, N.C.
Pickett, Joshua CB	2021-22	Demorest, Ga.
Pickett, Justin OT	2022	Carmel, Ind.
Pieczynski, Eddie OE	1972	Pittston, Pa.
Pierce, Devin FB	1997-98-99-2000	Boca Raton, Fla.
Pierre, Nicodem RB	2015-16-17-18	Miami, Fla.
Pina, J.J. RB	1990	Marion, Mass.
Pitt, Howard E	1951-52-53	Hertford, N.C.
Platt, Andreas S	2005	Greensboro, N.C.
Politan, Joe OT	1971-72	Houston, Pa.
Pollock, Brandon CB	1993-94-95-96	Irmo, S.C.
Poole, Jake G, T	1941-42, 45	Charlotte, N.C.
Poor, John WR	1983	Urbana, III.
Porreca, Nick T, G	1932-33-34	Gardner, Mass.
Port, Chris OL	1986-87-88-89	Wanaque, N.J.
Porter, Charles W. C	1923, 25	Asheville, N.C.
Porter, Charles LB, DE	1998-99-2000-01	Columbia, Md.
Post, Ed HB	1954-55	Stanhope, N.J.
Potts, Charles E	1960-61-62	Washington, N.C.
Powell, Calen TE	2001-02-03-04	Bellevue, Wash.
Powell, Maurice DB	1993	Hickory, N.C.
Powell, Shaquille RB	2012-13-14-15	Las Vegas, Nev.
Power, Thomas G, T	1934-35-36	Rosemont, Pa.
Powers, Tom TB, HB	1949-50	Cumberland, Md.
Preston, Pat T	1943	Thomasville, N.C.
Price, Marquies DE	2015-16	Fort Valley, Ga.
Price, Zac OT	1979-80-81	Roanoke, Va.
Pridemore, Matt CB, WR	2007, 09-10	Gainesville, Ga.
Prince, Steve QB	1989-90-91-92	Roscoe, III.
Pritchard, Greg DT	1977-78-79	Ivyland, Pa.
Prosak, Barry C	1972-73	Lorain, Ohio
Prothro, Tommy QB	1939-40-41	Memphis, Tenn.
Pruitt, Robert TB	1975	Berwick, Pa.
Pugh, David K	1968-69-70	Lynchburg, Va.
Purdy, Geoff DE	1987	Bay Village, Ohio

Q • Q • Q Quansah, Koby LB 2016-17-18-19 Manchester, Conn.

$R \bullet R \bullet R$

Rader, Matt QB	1996	Yardley, Pa.
Radloff, Ryan DE	2006-07	Hilton Head Island, S.C.
Raether, Harold E	1944	Toledo, Ohio
Rahming, T.J. WR	2015-16-17-18	Powder Springs, Ga.
Rainer, Mark FB	1943	Bellamy, Ala.
Ramsay, Mike DT	2014-15-16-17	Smyrna, Ga.
Ramsey, Barry G, FB	1961-62	Marion, N.C.
Rappold, Walter QB	1960-61-62	Beckley, W. Va.
Rasheed, Dawud FB	1995-96-97-98	Birmingham, Ala.
Rawley, Curt DT	1969-70	Wellesley, Mass.
Ray, Billy QB	1989-90	Atlanta, Ga.
Rayner, Keilin DT	2014-15	Leland, N.C.
Recinella, Bill T, G	1955-56-57	Steubenville, Ohio
Redding, Clyde T	1941	Portsmouth, Ohio
Redding, Dick LB	1974	Blacksburg, Va.
Redmon, Tijan RB	1991-92-93-94-95	West Palm Beach, Fla.
Reed, AJ K	2016, 18, 19	Prattville, Ala.
Reed, Rick TE	1982-83-84-85	Virginia Beach, Va.
Reese, John T	1946-47-48-49	Berwyn, Md.
Reese, Michael DE	2020-21-22	Nashville, Tenn.
Reeves, David TE	2012-13-14-15	Greensboro, Ala.
Reider, Richard HB, E	1965-66	La Porte, Ind.
Reilly, Jim LB	1975-76-77	Cincinnati, Ohio
Reitzel, Baxter P. QB	1924-25	Siler City, N.C.
Reks, Eriks DE	2009-10	Wrentham, Mass.
Renfree, Sean QB	2009-10-11-12	Scottsdale, Ariz.
Renneker, Michael T	1965-66-67	Columbus, Ohio
Respress, Clifford DT	2005-06-07-08	Barnesville, Ga.
Rey, Vincent LB	2006-07-08-09	Far Rockaway, N.Y.
Reynolds, William HB	1960-61-62	Charleston, W. Va.
Rhett, Greg RB	1977-78-79	Charlotte, N.C.
Rhoads, Tom DB	1988-89-90-91	Hilton Head, S.C.
Ribar, Frank T, G	1937-38-39	Alliquippa, Pa.
Ricca, John DE	1971-72-73	Bethesda, Md.
Rice, Chad LB, DE	2001-02	Asheville, N.C.
Rice, Tahj DT	2018-19	Louisville, Ky.
Rider, Garrett S	2012-13	Raleigh, N.C.
Riley, Eron WR	2005-06-07-08	Savannah, Ga.
Ringfield, Jeremy WR, DE	2007-08-09	Lovejoy, Ga.
Riordan, Bob OG	1977-78-79	La Grange, III.

Rising, Chris LB	1987-88-89	La Canada, Calif.
Rising, Matt S	2006	Los Angeles, Calif.
Ritz, Jason LB	1993-94-95	Drums, Pa.
Rivers, Chander CB	2022	Beaumont, Texas
Robb, Spencer C	1939	Athens, Tenn.
Roberson, Paul HB	1929	Robersonville, N.C.
	2000-01-02	
Roberts, Anthony FS		Henrico, N.C.
Robertson, Jontavis WR	2020-21-22	Gray, Ga.
Robertson, William WR	2020	Montgomery, Ala.
Robinson, Charles LB	2005-06-07-08	Sarasota, Fla.
Robinson, Cody OG	2013-14-15	McMinnville, Tenn.
Robinson, Roger FB	1938-39	Concord, Mass.
Robinson, Tielor FB	2006, 08	Greenwich, Conn.
Rochelle, Dave FB	1929	Waverly, Tenn.
Rodio, Lee LS	2019	Durham, N.C.
Rogers, Lee FB	1975-76	New York, N.Y.
Rogers, Spencer P	2013	Los Altos, Calif.
Rogers, Thomas E	1931-32-33	Hinton, W. Va.
Rojas, Fred OG	1969-70	Miami, Fla.
Rojas, Kevin LB	2010-11	Raleigh, N.C.
Roland, Andy TE	2002-03-04-05	West Lawn, Pa.
Roland, Fred OT	2005-06-07-08	Hephzibah, Ga.
Romine, Spencer QB	1997-98-99-2000	Cullman, Ala.
Rorie, Christian DT	2020-21-22	Raleigh, N.C.
Rose, Danny DE	1968	Florence, S.C.
Rose, John	1921	Franklinton, N.C.
Rose, Martin G	1953-54-55	Lawrence, N.Y.
Rose, Russ G	1943	Dallas, Texas
Rosenberg, David WR	1997	Lake Forest, III.
Rosene, Reno OG	2017	Westlake Village, Calif.
Roser, Vince LB	1973-74	Thomasville, N.C.
Rosky, Marcus E	1928-29-30	Chicago, III.
Rosoff, Cary LB	1974-75-76	Hicksville, N.Y.
Ross, Akil LB	1999-2000-01	Washington, D.C.
Ross, Colin LS	2020	Scarborough, Maine
Rossell, Hank DT	1974-75-76	Collingswood, N.J.
Rossiter, Harry E, HB	1932-33	Abington, Pa.
Roush, Luke SS	1997-98-99	Richmond, Va.
Rowe, Joe LB	1978-79-80	Alexandria, Va.
Royal, Ted C	1958-59	Clinton, N.C.
Rucker, Kinney DL	2007-08-09	Durham, N.C.
Rucker, Qwe FB	1992	
		Athens, Ga.
Rudy, Oliver HB	1955-56	Petersburg, Va.
Ruff, Malcolm FB, LB	2002-03-04-05	Baltimore, Md.
Ruffa, Anthony T	1938-39-40	Washington, Pa.
Rumsey, Matt C	2004-05-06-07	Dunwoody, Ga.
Rumph II, Chris DE	2018-19-20	Gainesville, Fla.
Rushton, Eddie HB	1955-56-57	Roanoke, Va.
Russ, Taft G	1929	Laurinburg, N.C.
Russell, Mason TE	2020-21-22	Windermere, Fla.
Russell, Scott TE	1981-82-83-84	Winston-Salem, N.C.
Rute, Robert HB	1941-42-43	Easton, Pa.
Rutherford, Don OG	1973	Bricktown, N.J.
Ruzic, Chris DE	1995-96-97	Colleyville, Texas
Rwabukamba, Chris CB	2007-08-09-10	Windsor, Ontario, Canada
Ryan, Frank HB, TB	1965-66-67	Garden City, Pa.
Ryan, Mike OG	1979	Hyannis, Mass.
Ryan, Steve OL	1984-85-86-87	Berwyn, Pa.
Rymiszewski, John LB, FB	1986-87-88	Alexandria, Va.

C	•	C	•	C	

Sacrinty, Otis HB	1943	Reidsville, N.C.
Saleeby, Boheeg T	1933	Salisbury, N.C.
Sallee, Brian DT	2005	Cobb, Calif.
Sally, Randy DB	1986-87-88-89	St. Louis, Mo.
Sally, Ron QB	1981, 84	St. Louis, Mo.
Sampson, Erwin DB	1988-89-90-91	Montclair, N.J.
Sandefur, Glenn TE	1973-74-75-76-77	Cincinnati, Ohio
Sanders, Eric FB	1984-85-86-87	Quincy, Fla.
Sanders, Mario DE, LB	2014	Lyman, S.C.
Sandusky, Mike OG	1975-76-77	Annapolis, Md.
Santanna, Brad SS, LB	1999-2000	Harrisburg, Pa.
Santos, Julian OG	2016-17-18-19	East Lake, Fla.
Sarmiento, Sydney DT	2010-11-12-13	Florence, S.C.
Satyshur, Dennis OE, OB	1969-70-71	Erie, Pa.
Sawyer, Ottis	1921	Gum Neck, N.C.
Saxton II, Alnozo CB	2014-15-16-17	Columbus, Ohio
Scales, Allen DB	1981-82, 84-85	Brentwood, Mo.
Scanlan, Eric NG	1995-96-97-98	Los Angeles, Calif.
Schafer, Pete TB	1967	Ramsey, N.J.
Scharrer, Jim LB, DE	2001-02-03	Erie, Pa.
Scheidt, Eric OG	1992-93-94-95	Howell, N.J.
Schirmann, Rob OG	2005-06-07-08	Cincinnati, Ohio
Schmidt, Kevin C	1997-98-99	Delaware, Ohio

C ('' D O DT	1070.74	
Schmit, Dave C, DT Schneck, Tyrel OG	1973-74 1973-74-75	Auburn, Pa. Woodbury, N.Y.
Schneider, Erich TE	2012, 14-15-16	Jacksonville Beach, Fla.
Schneider, Mike QB	2003-04-05	Sharon, Pa.
Schnellenberger, Stuart TE	1979-80	Opa-locka, Fla.
Schock, Carl T, G Schoenhoft, Andy DE, NG	1931-32-33 1976-77-78	New Rochelle, N.Y. Cincinnati, Ohio
Schoettmer, Mark L	1980	Cincinnati, Ohio
Schoettmer, Steve C	1974-75	Cincinnati, Ohio
Schoonover, Dick OT	1978	Burlington, N.C.
Schreiber, Daniel WR	1984	Pittsburgh, Pa.
Schroeder, Sean QB Schunke, P.J. OG	2011 1990-91-92-93	Laguna Niguel, Calif. Franklin Lakes, N.J.
Sciulli, Joe DT	1969	Lorain, Ohio
Scott, Darryl WR	2001-02-03	Voorhees, N.J.
Scott, Desmond RB, WR	2009-10-11-12	Durham, N.C.
Scott, James E Scott, Preston WR	1962-63-64 2011	Bryn Mawr, Pa. Rochester, N.Y.
Scott, W.	1925	Rochester, N.I.
Scoville, Warren DT	1991-92	Griffin, Ga.
Scudieri, Philip G	1956-57	Cicero, III.
Searl, Rich DB, TB, QB	1969-70-71 1950-51	North Plainfield, N.J.
Self, Joe FB, QB Sellars, Earle HB	1925	Greensboro, N.C.
Sensibaugh, Rodney DB	1973-74-75-76	Lockland, Ohio
Serravezza, William OE, DE	1965-66	Bronx, N.Y.
Settles, Tawambi FS	1994-95-96-97	Chattanooga, Tenn.
Shabazz, Taariq DE Shackford, James HB	2017 1965	Kennesaw, Ga. Oklahoma City, Okla.
Shaheen, Peter FB	2006	Rumson, N.J.
Shanahan, Kyle WR	1998	Englewood, Colo.
Shannon, Chris LS	2008, 10	Andover, Mass.
Shannon, Don LB	1973	Petersburg, Va.
Shannon, Ryan WR Sharkey, Ed C, T	2000 1944-45	Agoura Hills, Calif. Arcadia, Fla.
Sharpe, Khary WR	2001-02-03	Voorhees, N.J.
Shasby, Mike QB, DB	1964-65-66	Youngstown, Ohio
Shaw, Aaron TE	1989-90-91	Orlando, Fla.
Sheehan, Dan WR	1995	Jupiter, Fla.
Shelton II, Rocky LB Shepherd, Gannon OT	2019-20, 22 1996-97-98-99	Fort Lauderdale, Fla. Norcross, Ga.
Sherrill, Zander T, G	1949-50	Greensboro, N.C.
Sherrod, Brad LB	1990-91-92-93	Monroe, N.C.
Shinn, Robert DE	1968-69-70	Annandale, Va.
Shipp, Fred Shoonmaker, Fred WB	1923 1949	New Bern, N.C. Lander, Wyo.
Short, Charles E	1930	Charlotte, N.C.
Shute, Raymond	1923	Monroe, N.C.
Siegfried, Winston FB	1940-41	Richmond, Va.
Sime, Scott FB Simons, Macon G	1981-82-83-84 1924-25	Key Biscayne, Fla. Statesville, N.C.
Simmons, Perry OT	2010-11-12-13	Raleigh, N.C.
Simpson, Jimmy C	1920-21-22-23	Winston-Salem, N.C.
Simpson, William E, G	1963-64	Dublin, Va.
Singer, Phil DB	1968	Ft. Lauderdale, Fla.
Singleton, Deondre S Singleton, Dylan S	2013-14-15-16 2016-17-18-19	Dacula, Ga. Dacula, Ga.
Sink, Fred T, G	1942, 44	Lexington, N.C.
Sink, Joe E	1930-31	Lexington, N.C.
Sink, Nick DE, DT, TE	2011-12-13	Kernersville, N.C.
Sirk, Thomas QB Sitter, Jim LB	2014-15 1995-96	Glen St. Mary, Fla. Denver, Colo.
Skapek, Tim K	2019	Dallas, Texas
Skidmore, Alex OG	2016	Virginia Beach, Va.
Skipworth, George TB	1947, 49	Columbus, Ga.
Skura, Matt OG, C	2012-13-14-15	Columbus, Ohio
Slade, Troy WR Slayden, Steve QB	1973-74-75 1984-85-86-87	Burlington, N.C. Atlanta, Ga.
Small, Glenn TE	1977-78	Charlotte, N.C.
Small, Jamyon LB	1999-2000-01-02	Pontiac, Mich.
Smathers, Pat OG	1975	Canton, N.C.
Smith, Adam QB Smith, Bill DL	2001-02-03 1980-81-82-83	Orinda, Calif. Lawrenceville, Ga.
Smith, B.J. FB	2004-05	Lawrenceville, Ga.
Smith, Bob QB	1944-45	Merchantsville, N.J.
Smith, Bubba LB	1992-93-94	Fayetteville, N.C.
Smith, Charles HB	1950-51-52	Wilmington, N.C.
Smith, Dennis WR Smith, Fultz	2020 1921-22-23	Gaffney, S.C.
Smith, Gary III DT	2020-21	Shelbyville, Tenn.
Smith, Geoff DL, OT	1990-91, 93-94	Medford Lakes, N.J.
Smith, Gordon T	1945	Chattanooga, Tenn.
Smith, Harwood FB, HB Smith, Herman E	1935-36-37 1942-43	Petersburg, Va. Greensboro, N.C.
omitin, normali L	1772 43	Orecliabolo, N.C.

Smith, James E, B	1940-41-42	Hamilton, Ohio
Smith, James "Red" HB	1951-52-53	Winston-Salem, N.C.
Smith, Jared LB	1997	Roswell, Ga.
Smith, Liam C	2019	Little Silver, N.J.
Smith, Lyman DT Smith, Matt TE	1976-77 2020, 22	Glen Head, N.Y. Needham, Mass.
Smith, Nathan E	1946	Greensboro, N.C.
Smith, Ryan WR	2013-14-15-16	Las Vegas, Nev.
Smith, Ryan LB, DE	2020-21-22	Acworth, Ga.
Smith, Terrell S	2000-01-02-03	Wingate, N.C.
Smith, Tracy FB	1984-85-86 1952-53	Dallastown, Pa. Raleigh, N.C.
Smith, Walter G Smith, William G	1945	Augusta, Ga.
Smith, Wyatt CB	1988-89-90-91	Greensboro, N.C.
Smith, Wyatt LB	2016	Fort Myers, Fla.
Smith, Zach LB	2004-05	Suwanee, Ga.
Smithwick, Austin OT	1996-97-98-99	Washington, N.C.
Snead, Josh RB Snow, David RB	2010, 12-13-14 1980-81	Smithfield, N.C. Wilmington, Del.
Snowberger, Donald C	1954	New Brighton, Pa.
Snyder, Bruce OG	1972-73-74	Catasaugua, Pa.
Snyderwine, Will K	2009-10-11	Potomac, Md.
Sommers, Richard QB, HB	1950-51-52	Kingsport, Tenn.
Sommers, Richard N. DB	1975-76-77-78	Lexington, N.C.
Sorrell, Sonny E Souchak, Michael E	1953-54-55 1949-50	High Point, N.C. Berwick, Pa.
Sovereign, Mackenzie QB	2014	Traverse City, Mich.
Sowell, Taylor S	2012	Spartanburg, S.C.
Spada, Bob E	1958-59-60	Vineland, N.J.
Spangler, Bob BB, QB	1936-37-38	Newport News, Va.
Speacht, Gene G	1942	Altoona, Pa.
Spears, Hal QB Spears, Lee FB	1973-74-75 1944	Ironton, Ohio Lexington, N.C.
Spells, Darrell LB	1989-90-91-92	Richwood, Texas
Spoganetz, John QB	1972	Carteret, N.J.
Sprague, Chris P	2004-05	Irvine, Calif.
Spurrier, Gavin QB	2020, 22	Bowling Green, Ky.
Spurrier, Steve WR	1992-93	Gainesville, Fla.
Stallings, Riley E Stallmeyer, Mike DT	1954 1992-93-94-95	Durham, N.C. Cincinnati, Ohio
Stallmeyer, Ryan LB	1996-97-98-99	Cincinnati, Ohio
Stanford, Kenneth CB	2001-02-03-04	Detroit, Mich.
Stanley, Buddy G	1955-56	Asheboro, N.C.
Staudinger, Ken OT	1977-78	Elmwood Park, N.J.
Stavins, Chuck T Stefanow, Nick TE	1964-65 2004-05-06-07	Niagara Falls, N.Y. Wheeling, W. Va.
Steinbaugh, Mike NG	1996-97-98-99	Pittsburgh, Pa.
Stephanz, Paul RB, FB	1944, 47-48-49	Jacksonville, Fla.
Stephens, Hal HB	1937	Morristown, Tenn.
Stephenson, Craig LB	1973-74	Wilmington, Del
Stevens, Sayyid LB	2020-21-22	Midway, Ga.
Stevenson, Harold E Stevenson, Quan DB	1940 2013	Elizabethton, Tenn. High Point, N.C.
Stewart, Aaron DB	1980-81-82	Greensboro, N.C.
Stewart, Rodney E	1963-64-65	Burlington, N.C.
Stillman, Winslow LB	1972	Virginia Beach, Va.
Stinson, Jaylen S	2020-21-22	Opelika, Ala,
Stirt, Danny P	2016	Gainesville, Fla. Winston-Salem, N.C.
Stoltz, Jerry QB Stone, Tanner OT	1962-63 2014-15-16	Dallas, Texas
Stoneback, Keith LB	1972-73-74	Lansdale, Pa.
Stopper, Mike RB	1979	Reading, Pa.
Storer, Moffat HB	1940-41-42	Wheeling, W. Va.
Stough, Glen T	1942	Irwin, Pa.
Strains, Theodore FB	1946	Tallahassee, Fla.
Strojny, Drew OT Stroud, Greg DB	2000-01-02-03 1978-79	Wrentham, Mass. Mesa, Ariz.
Stubbs, Kris CB, WR	2007-08	Boynton Beach, Fla.
Stubbs, Pete LB	1982-83-84-85	Capitol Heights, Md.
Suglia, Mike OG	1976	Little Falls, N.J.
Surgan, Joe K	2005-06-07-08	Weston, Fla.
Sutton, Bert FB	1945	Brownsville, Pa.
Swalchick, George QB Swiger, Frank HB	1945, 47-48 1940	Glover, Pa. Martins Ferry, Ohio
Swofford, James T	1957-58-59	North Wilkesboro, N.C.
Swomley, Michael E	1965	Baltimore, Md.

T • T • T

	1 • 1 • 1	
Tabron, Dennis DB	1978-79-80-81	Bunn, N.C.
Talley, John CB	2003-04-05-06	Duncan, S.C.
Talliaferro, Richard E	1935-36	Columbia, S.C.
Talton, Wade T	1941	Smithfield, N.C.
Tangelo, Derrick DT	2017-18-19-20	Gaithersburg, Md.
Tapps, Brandon LB	2004-05-06	Garland, Texas

1986-87-88-89

Glen Arm, Md.

Volk, Eric DB

Tarrall, Elmer E, B	1933-34	Norfolk, Va.
Tate, Cedric WR	1995	Avon Park, Fla.
Tauiliili, Michael LB	2005-06-07-08	Houston, Texas
Taylor, Chris WR	2015-16-17-18	Miramar, Fla.
Taylor, Fred G	1929-30	New York City, N.Y.
Taylor, John LS	2018-19-20-21	Snellville, Ga.
Taylor, Wesley G	1921-22-23	Norwood, N.C.
Taylor, Will C	2019-20-21	Snellville, Ga.
Teander, Terron DB	1980-81-82	Cary, N.C.
Telge, Mark HB, DB	1965-66, 68	Manchester, N.H.
Tepe, Louis C	1951-52	Englewood, N.J.
Terry, Dewayne DB	1984-85-86-87	Jacksonville, Fla.
Thielemann, David LB	1978-79	Pittsburgh, Pa.
Thomas, Corey WR	1994-95-96-97	Wilson, N.C.
Thomas, Desi CB	1995-96-97	Lake Worth, Fla.
Thomas, Sean DB	1990-91-92-93	Westerville, Ohio
Thomas, Tommy RB	1977-78-79-80	Winston-Salem, N.C.
Thomas, William C	1964	Fairfax, Va.
Thompson, Corey WR	2004	Atlanta, Ga.
Thompson, John E	1955-56-57	Dunn, N.C.
Thompson, Juwan RB, LB	2010-11-12-13	Fairburn, Ga.
Thompson, Kevin QB	1996-97-98-99	Thomasville, Ga.
Thompson, Mark S	2002-03	Moorestown, N.J.
Thompson, Nate S	2019-20-21	Sanford, N.C.
Thompson, Orrin DT	2001-02-03	Charlotte, N.C.
Thompson, Paul T	1941	Reidsville, N.C.
Thompson, William TB	1970-71-72	Jacksonville, Fla.
Thomson, Zach OG	2020-21	Greenwood Village, Colo.
Thorne, Robert G	1927-28-29	Littleton, N.C.
Thorne, Sam	1930	Littleton, N.C.
Thornton, Damian LB	2007-08-09-10	Lenoir, N.C.
Thornton, Paul LB	2008	Katy, Texas
Till, Harrison LS	2004	Wayne, N.J.
Tillery, Glenn WR	1980	Fayetteville, N.C.
Tilley, Emmett LB	1979-80-81-82	Durham, N.C.
Tinnell, John FB	1959-60-61	Highland Springs, Va.
Tipton, Eric FB, HB	1936-37-38	Petersburg, Va.
Tipton, Greg LB	2008	Goldsboro, N.C.
Todd, Stuart OG	1970-71-72	Chatham, Va.
Tolish, John WR, P	1981-82-83-84	Brentwood, Mo.
Tomanchek, James DT	1970, 71	Charlotte, N.C.
Tomlinson, Laken OG	2011-12-13-14	Chicago, III.
Topping, Tom T	1955-56-57	Roanoke Rapids, N.C.
Torain, Ken CB	2020-21	Tampa, Fla.
Torrance, Ralph G	1952-53-54	Macon, Ga.
Torrey, Tom OG	1971	Republic, Pa.
Transou, Tripp WR	1981	Greensboro, N.C.
Trapani, Bert E	1943	Savannah, Ga.
Travelstead, Malcolm T	1965-66-67	Baltimore, Md.
Treston, Chris LB	1989-90-91	West Chester, Pa.
Trezvant, Josh WR, S	2009-10-11	Morrilton, Ark.
Trice, David QB, DB	1968-69	Charlottesville, Va.
Trice, Raymond TE	1981-82-83	Atlanta, Ga.
Troxell, Harry G	1941-42	Northumberland, Pa.
Troy, Ballard E	1923, 25	Durham, N.C.
Tulacro, Brett OT	1986-87-88-89	Darien, Conn.
Turner, J. Denis DT	1973-74	Philadelphia, Pa.
Turner, Terry LB	1983	North Miami, Fla.
Tuttle, Lee FB	1925	Lenoir, N.C.
Tuttle, Robert	1926	Newton, N.C.
Tyson, Jimmy LB	1979-80-81	Wingate, N.C.
	II a II a II	

	U • U • U	
Uible, David QB	1962-63	Shaker Heights, Ohio
Umbel, Dan C	1996-97-98-99	Miami, Fla.
Unser, Albert DB, OG	1968	Chesapeake, Va.
Unser, Dave E	1959-60-61	Norfolk, Va.
Upshaw, Larry WR	1973-74-75	Coffeyville, Kan.
Urso, Mike DB	1988-89-90	West Orange, N.J.
Ussery, Thomas DE	1970, 72	Ridgeway, Va.
Utt, Garrett TE	2010	Atlanta, Ga.

	$V \bullet V \bullet V$	
Vain-Callahan, Eammon RB	2015	Severna Park, Md.
Vann, Art, III DB, HB	1965-66-67	Durham, N.C.
VanNorman, John DT	1970	Durham, N.C.
Van Lynn, Carson OT	2021	Columbus, Ohio
Varner, Donovan WR	2008-09-10-11	Miami, Fla.
Verille, Michael TB	1997-98	Orlando, Fla.
Vernon, Conner WR	2009-10-11-12	Miami, Fla.
Verona, Mike RB	1989-90	Murrysville, Pa.
Viau, Louis FB	1948-49	New Orleans, La.
Virgin, Edward T	1965	Ft. Lauderdale, Fla.

Vowels, Robert LB	1986-87-88-89	Atlanta, Ga.
Totaloj Robert 15	.,,,	nitalita y out
	W • W • W	
Waddell, Noah DT	2019	Medina, Ohio
Wade, Alex FB	2000-01-02-03	Newtown, Pa.
Wafle, David DT	1990-91-92-93	Fredericksburg, Va.
Walker, Chuck T Walker, Khilan S	1961-62-63 2020	Allison Park, Pa. Nesbit, Miss.
Wall, Fletcher C	1943, 46-47	Lexington, N.C.
Wallace, Damon OL	1993-94	Hampton, Va.
Wallace, Jamal DE, DT	2011-12-13-14	Virginia Beach, Va.
Walston, Drew QB	1982-83-84-85	College Park, Ga.
Walter, Brian DT Wareham, Collin K	1982-83-84-85 2017-18	Deerfield, III. McLean, Va.
Ward, Harry E. LB	1982-83-84-85	Norwood, Mass.
Ward, Thurman "Jule" HB	1933-34-35	Galax, Va.
Warren, L. "Nick" E	1927-28-29	Durham, N.C.
Warrick, Demetrius DT, OT	2002-03-04-05	Wilmington, Del.
Wartman, William HB Waters, Jordan RB	1940-41 2020-21-22	Charlotte, N.C. Fairmont, N.C.
Waters, Marquis S	2017-18-19-20	Delray Beach, Fla.
Watkins, Brandon WR	2013	Durham, N.C.
Watkins, Tyree WR	2010-11	Camden, N.J.
Watson, Benjamin TE	1999	Rock Hill, S.C.
Watts, John LB Weatherby, Carlton T	2012 1926-27	Gastonia, N.C. Faison, N.C.
Weaver, Charles QB	1925-26-27	Winston-Salem, N.C.
Weaver, Joe OG	1977-78	Ettrick, Va.
Weidman, Robert, Jr. FB	1962	Richmond, Va.
Wellman, Harrison WR	2022	College Station, Texas
Wellner, Kyle S	2016	Mill Neck, N.Y. Jacksonville, Fla.
Wells, Sidney CB Welsh, Dan LB	1992-93-94-95 1980-81	Andover, Mass.
Wentz, Earle E	1932-33-34	Schoolfield, Va.
Wenzel, Bob LB, DE	1969-70	Toledo, Ohio
Werner, Albert G	1930-31-32	Durham, N.C.
West, Ed E	1933-34-35	Weaverville, N.C.
Westfall, Lake DE Whitaker, Nathan P	1979 1990	Fredericksburg, Va. Gainesville, Fla.
White, Cliff WR	1988	Elizabeth, N.J.
White, DeAndre LB	2002-03-04-05	Suffolk, Va.
White, John WR	1983-84	Irving, Texas
White, T.C. TB	1993	Elizabeth City, N.C.
White, Wes OT Whitener, Paul FB	1997-98-99-2000 1934	Gilbert, W. Va. Hickory, N.C.
Whitley, Elbert E	1952	Albemarle, N.C.
Whyte, Les T	1944	Princeton, N.J.
Widener, Paul E	1960-61-62	Westminster, Md.
Wiesley, Bruce E, DE	1964-65-66	Darien, Conn.
Wigal, Mark WR Wiggins, Chris DL	2002-03-04 1994	Morgantown, W. Va. La Grange, N.C.
Wild, Glenn TB, QB	1949-50-51	Pittsburgh, Pa.
Wiley, Steve TE	1978	Medford Lakes, N.J.
Wilkerson, Nick NG	2000	Franklin, Ga.
Wilkinson, Jay HB, QB Wilkinson, Scott NG	1961-62-63	Norman, Okla.
Wilks, Letavious TB	1982-83-84 1996-97-98-99	Leavenworth, Kan. Crestview, Fla.
Williams, Alex LB	2003-04-05-06	Dublin, Ga.
Williams, Alfred LB	2005-06-07	College Park, Ga.
Williams, Antone CB, S	2018-19	Atlanta, Ga.
Williams, Benjamin FB	1947	Oxford, N.C.
Williams, Deion LB, DE Williams, Fonda DB	2012-13-14-15 1985-86-87, 89	Long Beach, Calif. Canton, Ohio
Williams, G.H. T	1943	West Memphis, Ark.
Williams, Glenn CB	2005-06-07-08	Baltimore, Md.
Williams, Johnny WR, CB	2008-09-10-11	St. Stephens, Ala.
Williams, Kenneth C	1960-61-62	Lexington, N.C.
Williams, Mason CB Williams, Matt OT	2018 1991-92-93-94	Pasadena, Calif. Birmingham, Ala.
Williamson, Chuck RB	1973-74-75-76	Willingboro, N.J.
Willoughby, Jack K	2014	Princeton, N.J.
Wilson, Gary HB, FB	1960-61	Alliance, Ohio
Wilson, J. Page FB	1965-66	Durham, N.C.
Wilson, Jack HB Wilson, James T	1959-60-61	Raleigh, N.C. Gainesville, Fla.
Wilson, Kevin DT	1967 2003-04	Riverdale, Ga.
Wilson, Marc WR	1994-95-96	Barrington, III.
Wilson, Porter P	2020-21-22	Akron, Ohio
Wilson, Rusty OG	2000-01-02-03	Britton, Mich.
Wilson, Shaun RB Winslow, W. Ronald C	2014-15-16-17 1963	Charlotte, N.C. Asheboro, N.C.
Winstead, Harold DB	1980-81-82, 84	Portsmouth, Va.
Winters, Gil DE	1991-92-93	Willingboro, N.J.

Winterson, Alex T 1938-39-40 Hempstead, N.Y. Wise, Jack WR 2012, 14 Rumson, N.J. Wispelwey, Chris QB 2001-02-03 Pompton Plains, N.J. Withrow, William HB 1959 Charleston, W. Va. Witzel, Fred QB 1943 Maplewood, N.J. Wohlabaugh, Jack QG, C 2018-19-20-21 Akron, Ohio Wolctzer, Ryan RB 2019 Purchase, N.Y. Wolf, A.J. DT 2013-14-15-16 Greenwiich, Conn. Wolf, E. Garland G 1943-44 Greensboro, N.C. Wolf, B.J. DT 2013-14-15-16 Greenwich, Conn. Wolf, E. Garland G 1943-44 Greensboro, N.C. Woof, Ryan WR 2005-06-07-08 Buford, Ga. Wood, Ryan WR 2005-06-07-08 Buford, Ga. Wood, G. J. Warick S 2020-21 Florence, Ala. Woods, J'Marick S 2020-21 Florence, Ala. Woods, J'Marick S 2020-21 Florence, Ala. Woodall, Al OB 1966-67 Erwin, N.C. Woodard, C.J. S 2002-03-04-05 Henderson, N.C.	Winters, Gus	1923	
Wispelwey, Chris QB 2001-02-03 Pompton Plains, N.J. Withrow, William HB 1959 Charleston, W. Va. Witzel, Fred QB 1943 Maplewood, N.J. Wohlabaugh, Jack QG, C 2018-19-20-21 Akron, Ohio Wolcott, Scott K 1977 Greenville, N.C. Wolfzer, Ryan RB 2019 Purchase, N.Y. Wolf, A.J. DT 2013-14-15-16 Greenwich, Conn. Wolfe, Aim BB 1943-44 Greensboro, N.C. Woof, Ryan WR 2005-06-07-08 Buford, Ga. Wood, Ryan WR 2005-06-07-08 Brockton, Mass. Woods, Howard DB 1983-84-85 Detroit, Mich. Woods, J'Marick S 2020-21 Florence, Ala. Woodard, C.J. S 2002-03-04-05 Henderson, N.C. Woodard, C.J. S 2002-03-04-05 Henderson, N.C. Woodruff, Jonathan LB, DE 2011-12-13-14 Waldorf, Md. Worley, Jay OL 1986-87-88 Smyrna, Ga. Worthington, Jim LB 1985-86-87-88 Pierson, Fla. Wray, Carlos DT 2012-13-14-15 Shelby, N.C.	Winterson, Alex T	1938-39-40	Hempstead, N.Y.
Withrow, William HB 1959 Charleston, W. Va. Witzel, Fred QB 1943 Maplewood, N.J. Wohlabaugh, Jack QG, C 2018-19-20-21 Akron, Ohio Wolcty, Scott K 1977 Greenville, N.C. Wolitzer, Ryan RB 2019 Purchase, N.Y. Wolf, A.J. DT 2013-14-15-16 Greenwich, Conn. Wolfe, Garland G 1943-44 Greensboro, N.C. Woffe, Jim FB 1942-43 Greensboro, N.C. Wood, Ryan WR 2005-06-07-08 Buford, Ga. Wood, Ryan WR 2005-06-07-08 Buford, Ga. Woods, Howard DB 1983-84-85 Detroit, Mich. Woods, J'Marick S 2020-21 Florence, Ala. Woodard, C.J. S 2002-03-04-05 Henderson, N.C. Woodard, C.J. S 2002-03-04-05 Henderson, N.C. Woorley, Jay OL 1986-87-88 Smyrna, Ga. Worthington, Jim LB 1985-86-87-88 Pierson, Fla. Wray, Carlos DT 201-13-14-15 Shelby, N.C. Wright, Aaron TE 2020 Glen Allen, Va. Wright,	Wise, Jack WR	2012, 14	Rumson, N.J.
Witzel, Fred OB 1943 Maplewood, N.J. Wohlabaugh, Jack OG, C 2018-19-20-21 Akron, Ohio Wolcott, Scott K 1977 Greenville, N.C. Wolitzer, Ryan RB 2019 Purchase, N.Y. Wolf, A.J. DT 2013-14-15-16 Greenwich, Conn. Wolf, Garland G 1943-44 Greensboro, N.C. Wood, Ryan WR 2005-06-07-08 Buford, Ga. Wood, Tony OT 1974-75 Brockton, Mass. Woods, Howard DB 1983-84-85 Detroit, Mich. Woods, J'Marick S 2020-21 Florence, Ala. Woodard, C.J. S 2002-03-04-05 Henderson, N.C. Woodard, C.J. S 2002-03-04-05 Henderson, N.C. Woorting, Janathan LB, DE 2011-12-13-14 Waldorf, Md. Wortey, Jay OL 1986-87-88 Smyrna, Ga. Worthington, Jim LB 1985-86-87-88 Pierson, Fla. Wirght, Aaron TE 2020 Glen Allen, Va. Wright, David PK 1970-71 St. Louis, Mo. Wright, Leon CB 2004-05-06-07 Duncan, S.C.	Wispelwey, Chris QB	2001-02-03	Pompton Plains, N.J.
Wohlabaugh, Jack OG, C 2018-19-20-21 Akron, Ohio Wolcott, Scott K 1977 Greenville, N.C. Wolf, A.J. DT 2013-14-15-16 Greenwich, Conn. Wolf, A.J. DT 2013-14-15-16 Greensboro, N.C. Wolf, Garland G 1943-44 Greensboro, N.C. Wood, Ryan WR 2005-06-07-08 Buford, Ga. Wood, Tony OT 1974-75 Brockton, Mass. Woods, Howard DB 1983-84-85 Detroit, Mich. Woods, J'Marick S 2020-21 Florence, Ala. Woodalr, Al QB 1966-67 Erwin, N.C. Woodard, C.J. S 2002-03-04-05 Henderson, N.C. Woodruff, Jonathan LB, DE 2011-12-13-14 Waldorf, Md. Worley, Jay OL 1986-87-88 Pierson, Fla. Worthington, Jim LB 1985-86-87-88 Pierson, Fla. Wray, Carlos DT 2012-13-14-15 Shelby, N.C. Wright, Aaron TE 2020 Glen Allen, Va. Wright, Dean HB 1959-60-61 Coral Gables, Fla. Wright, Leon CB 2006-07-08-09 St. Petersburg, Fla.	Withrow, William HB	1959	Charleston, W. Va.
Wolcott, Scott K 1977 Greenville, N.C. Wolfzer, Ryan RB 2019 Purchase, N.Y. Wolf, A.J. DT 2013-14-15-16 Greenwich, Conn. Wolfe, Garland G 1943-44 Greensboro, N.C. Wood, Ryan WR 2005-06-07-08 Buford, Ga. Wood, Ryan WR 2005-06-07-08 Buford, Ga. Woods, Howard DB 1983-84-85 Detroit, Mich. Woods, Howard DB 1983-84-85 Detroit, Mich. Woodall, Al QB 1966-67 Erwin, N.C. Woodard, C.J. S 2020-21 Florence, Ala. Wooduff, Jonathan LB, DE 2011-12-13-14 Waldorf, Md. Worley, Jay OL 1986-87-88 Smyrna, Ga. Worthington, Jim LB 1985-86-87-88 Pierson, Fla. Wray, Carlos DT 2012-13-14-15 Shelby, N.C. Wright, Aaron TE 2020 Glen Allen, Va. Wright, Dean HB 1959-60-61 Coral Gables, Fla. Wright, Leon CB 2004-05-06-07 Duncan, S.C. Wright, Leon CB 2006-07-08-09 St. Petersburg, Flaa.	Witzel, Fred QB	1943	Maplewood, N.J.
Wolitzer, Ryan RB 2019 Purchase, N.Y. Wolf, A.J. DT 2013-14-15-16 Greenwich, Conn. Wolfe, Garland G 1943-44 Greensboro, N.C. Wood, Ryan WR 2005-06-07-08 Buford, Ga. Wood, Ryan WR 2005-06-07-08 Buford, Ga. Wood, Ryan WR 1974-75 Brockton, Mass. Woods, Howard DB 1983-84-85 Detroit, Mich. Woodall, Al QB 1966-67 Erwin, N.C. Woodard, C.J. S 2020-21 Florence, Ala. Woodard, C.J. S 2002-03-04-05 Henderson, N.C. Woodruff, Jonathan LB, DE 2011-12-13-14 Waldorf, Md. Worley, Jay OL 1986-87-88 Smyrna, Ga. Worthington, Jim LB 1985-86-87-88 Pierson, Fla. Wray, Carlos DT 2012-13-14-15 Shelby, N.C. Wright, Aaron TE 2020 Glen Allen, Va. Wright, Dean HB 1959-60-61 Coral Gables, Fla. Wright, Leon CB 2004-05-06-07 Duncan, S.C. Wright, Leon CB 2006-07-08-09 St. Petersburg, Fla. <	Wohlabaugh, Jack OG, C	2018-19-20-21	Akron, Ohio
Wolf, A.J. DT 2013-14-15-16 Greenwich, Conn. Wolfe, Garland G 1943-44 Greensboro, N.C. Wolfe, Jim FB 1942-43 Greensboro, N.C. Wood, Ryan WR 2005-06-07-08 Buford, Ga. Wood, Tony OT 1974-75 Brockton, Mass. Woods, Howard DB 1983-84-85 Detroit, Mich. Woodall, Al OB 1966-67 Erwin, N.C. Woodard, C.J. S 2020-23-04-05 Henderson, N.C. Woodruff, Jonathan LB, DE 2011-12-13-14 Waldorf, Md. Worley, Jay OL 1986-87-88 Smyrna, Ga. Worthington, Jim LB 1985-86-87-88 Pierson, Fla. Wray, Carlos DT 2012-13-14-15 Shelby, N.C. Wright, Aaron TE 2020 Glen Allen, Va. Wright, David PK 1970-71 St. Louis, Mo. Wright, Leon CB 2004-05-06-07 Duncan, S.C. Wright, Leon CB 2006-07-08-09 St. Petersburg, Fla. Wright, Ray RB, WR 1991-92-93-94 Hurst, Texas Wright, Leon CG, T 1959-60 Midland, Pa.	Wolcott, Scott K	1977	Greenville, N.C.
Wolfe, Garland G 1943-44 Greensboro, N.C. Wolfe, Jim FB 1942-43 Greensboro, N.C. Wood, Ryan WR 2005-06-07-08 Buford, Ga. Wood, Tony OT 1974-75 Brockton, Mass. Woods, Howard DB 1983-84-85 Detroit, Mich. Woods, J'Marick S 2020-21 Florence, Ala. Woodard, C.J. S 2002-03-04-05 Henderson, N.C. Woodruff, Jonathan LB, DE 2011-12-13-14 Waldorf, Md. Worley, Jay OL 1986-87-88 Smyrna, Ga. Worthington, Jim LB 1985-86-87-88 Pierson, Fla. Wray, Carlos DT 2012-13-14-15 Shelby, N.C. Wright, Aaron TE 2020 Glen Allen, Va. Wright, David PK 1970-71 St. Louis, Mo. Wright, Jowar WR 2004-05-06-07 Duncan, S.C. Wright, Leon CB 2006-07-08-09 St. Petersburg, Fla. Wright, Ray RB, WR 1991-92-93-94 Hurst, Texas Wroten, Elijah C 2020, 22 Oreland, Pa. Wuchina, Joe G, T 1959-60 Midland, Pa.	Wolitzer, Ryan RB	2019	Purchase, N.Y.
Wolfe, Jim FB 1942-43 Greensboro, N.C. Wood, Ryan WR 2005-06-07-08 Buford, Ga. Wood, Tony OT 1974-75 Brockton, Mass. Woods, Howard DB 1983-84-85 Detroit, Mich. Woods, J'Marick S 2020-21 Florence, Ala. Woodard, C.J. S 2002-03-04-05 Henderson, N.C. Woodruff, Jonathan LB, DE 2011-12-13-14 Waldorf, Md. Worley, Jay OL 1986-87-88 Smyrna, Ga. Worthington, Jim LB 1985-86-87-88 Pierson, Fla. Wortington, Jim LB 1985-86-87-88 Pierson, Fla. Wright, Aaron TE 2020 Glen Allen, Va. Wright, David PK 1970-71 St. Louis, Mo. Wright, Jomar WR 2004-05-06-07 Duncan, S.C. Wright, Leon CB 2006-07-08-09 St. Petersburg, Flaa. Wright, Ray RB, WR 1991-92-93-94 Hurst, Teas Wright, Ray RB, WR 1991-92-93-94 Hurst, Teas Wright, Ben LS 2017-18-19 Davidson, N.C.	Wolf, A.J. DT	2013-14-15-16	Greenwich, Conn.
Wood, Ryan WR 2005-06-07-08 Buford, Ga. Wood, Tony OT 1974-75 Brockton, Mass. Woods, Howard DB 1983-84-85 Detroit, Mich. Woods, J'Marick S 2020-21 Florence, Ala. Woodall, Al QB 1966-67 Erwin, N.C. Woodard, C.J. S 2002-03-04-05 Henderson, N.C. Woodruff, Jonathan LB, DE 2011-12-13-14 Waldorf, Md. Worley, Jay OL 1986-87-88 Smyrna, Ga. Worthington, Jim LB 1985-86-87-88 Pierson, Fla. Wray, Carlos DT 2012-13-14-15 Shelby, N.C. Wright, Aaron TE 2020 Glen Allen, Va. Wright, Dean HB 1959-60-61 Coral Gables, Fla. Wright, Leon CB 2004-05-06-07 Duncan, S.C. Wright, Leon CB 2006-07-08-09 St. Petersburg, Fla. Wright, Ray RB, WR 1991-92-93-94 Hurst, Teas Wroten, Elijah C 2020, 22 Oreland, Pa. Wuchina, Joe G, T 1959-60 Midland, Pa. Wyatt, Ben LS 2017-18-19 Davidson, N.C.	Wolfe, Garland G	1943-44	Greensboro, N.C.
Wood, Tony OT 1974-75 Brockton, Mass. Woods, Howard DB 1983-84-85 Detroit, Mich. Woods, J Warick S 2020-21 Florence, Ala. Woodall, Al QB 1966-67 Erwin, N.C. Woodard, C.J. S 2002-03-04-05 Henderson, N.C. Woodruff, Jonathan LB, DE 2011-12-13-14 Waldorf, Md. Worley, Jay OL 1986-87-88 Smyrna, Ga. Worthington, Jim LB 1985-86-87-88 Pierson, Fla. Wray, Carlos DT 2012-13-14-15 Shelby, N.C. Wright, Aaron TE 2020 Glen Allen, Va. Wright, Dean HB 1959-60-61 Coral Gables, Fla. Wright, Jomar WR 2004-05-06-07 Duncan, S.C. Wright, Leon CB 2006-07-08-09 St. Petersburg, Fla. Wright, Leon CB 2006-07-08-09 St. Petersburg, Fla. Wright, Ray RB, WR 1991-92-93-94 Hurst, Texas Wroten, Elijah C 2020, 22 Oreland, Pa. Wuchina, Joe G, T 1959-60 Midland, Pa. Wyatt, Ben LS 2017-18-19 Davidson, N.C. <td>Wolfe, Jim FB</td> <td>1942-43</td> <td>Greensboro, N.C.</td>	Wolfe, Jim FB	1942-43	Greensboro, N.C.
Woods, Howard DB 1983-84-85 Detroit, Mich. Woods, J'Marick S 2020-21 Florence, Ala. Woodarl, C.J. S 2002-03-04-05 Henderson, N.C. Woodruff, Jonathan LB, DE 2011-12-13-14 Waldorf, Md. Worley, Jay OL 1986-87-88 Smyrna, Ga. Worthington, Jim LB 1985-86-87-88 Pierson, Fla. Wray, Carlos DT 2012-13-14-15 Shelby, N.C. Wright, Aaron TE 2020 Glen Allen, Va. Wright, David PK 1970-71 St. Louis, Mo. Wright, Jomar WR 2004-05-06-07 Duncan, S.C. Wright, Leon CB 2006-07-08-09 St. Petersburg, Fla. Wright, Leon CB 2006-07-08-09 St. Petersburg, Fla. Wright, Ray RB, WR 1991-92-93-94 Hurst, Texas Wroten, Elijah C 2020, 22 Oreland, Pa. Wuchina, Joe G, T 1959-60 Midland, Pa. Wyatt, Ben LS 2017-18-19 Davidson, N.C.	Wood, Ryan WR	2005-06-07-08	Buford, Ga.
Woods, J'Marick S 2020-21 Florence, Ala. Woodall, Al OB 1966-67 Erwin, N.C. Woodard, C.J. S 2002-03-04-05 Henderson, N.C. Woodruff, Jonathan LB, DE 2011-12-13-14 Waldorf, Md. Worley, Jay OL 1986-87-88 Smyrna, Ga. Worthington, Jim LB 1985-86-87-88 Pierson, Fla. Wray, Carlos DT 2012-13-14-15 Shelby, N.C. Wright, Aaron TE 2020 Glen Allen, Va. Wright, David PK 1970-71 St. Louis, Mo. Wright, David PK 1959-60-61 Coral Gables, Fla. Wright, Jomar WR 2004-05-06-07 Duncan, S.C. Wright, Leon CB 2006-07-08-09 St. Petersburg, Fla. Wright, Ray RB, WR 1991-92-93-94 Hurst, Texas Wroten, Elijah C 2020, 22 Oreland, Pa. Wuchina, Joe G, T 1959-60 Midland, Pa. Wyatt, Ben LS 2017-18-19 Davidson, N.C.	Wood, Tony OT	1974-75	Brockton, Mass.
Woodall, Al QB 1966-67 Erwin, N.C. Woodard, C.J. S 2002-03-04-05 Henderson, N.C. Woodruff, Jonathan LB, DE 2011-12-13-14 Waldorf, Md. Worley, Jay QL 1986-87-88 Smyrna, Ga. Worthington, Jim LB 1985-86-87-88 Pierson, Fla. Wray, Carlos DT 2012-13-14-15 Shelby, N.C. Wright, Aaron TE 2020 Glen Allen, Va. Wright, David PK 1970-71 St. Louis, Mo. Wright, Jomar WR 2004-05-06-01 Coral Gables, Fla. Wright, Jomar WR 2004-05-06-07 Duncan, S.C. Wright, Leon CB 2006-07-08-09 St. Petersburg, Fla. Wright, Ray RB, WR 1991-92-93-94 Hurst, Texas Wroten, Elijah C 2020, 22 Oreland, Pa. Wuchina, Joe G, T 1959-60 Midland, Pa. Wyatt, Ben LS 2017-18-19 Davidson, N.C.	Woods, Howard DB	1983-84-85	Detroit, Mich.
Woodard, C.J. S 2002-03-04-05 Henderson, N.C. Woodruff, Jonathan LB, DE 2011-12-13-14 Waldorf, Md. Worley, Jay OL 1986-87-88 Smyrna, Ga. Worthington, Jim LB 1985-86-87-88 Pierson, Fla. Wray, Carlos DT 2012-13-14-15 Shelby, N.C. Wright, Aaron TE 2020 Glen Allen, Va. Wright, David PK 1970-71 St. Louis, Mo. Wright, Jomar WR 2004-05-06-07 Duncan, S.C. Wright, Leon CB 2006-07-08-09 St. Petersburg, Fla. Wright, Ray RB, WR 1991-92-93-94 Hurst, Texas Wroten, Elijah C 2020, 22 Oreland, Pa. Wuchina, Joe G, T 1959-60 Midland, Pa. Wyatt, Ben LS 2017-18-19 Davidson, N.C.	Woods, J'Marick S	2020-21	Florence, Ala.
Woodruff, Jonathan LB, DE 2011-12-13-14 Waldorf, Md. Worley, Jay OL 1986-87-88 Smyrna, Ga. Worthington, Jim LB 1985-86-87-88 Pierson, Fla. Wray, Carlos DT 2012-13-14-15 Shelby, N.C. Wright, Aaron TE 2020 Glen Allen, Va. Wright, Dean HB 1959-60-61 Coral Gables, Fla. Wright, Jomar WR 2004-05-06-07 Duncan, S.C. Wright, Leon CB 2006-07-08-09 St. Petersburg, Fla. Wright, Ray RB, WR 1991-92-93-94 Hurst, Teas Wroten, Elijah C 2020, 22 Oreland, Pa. Wuchina, Joe G, T 1959-60 Midland, Pa. Wyatt, Ben LS 2017-18-19 Davidson, N.C.	Woodall, Al QB	1966-67	Erwin, N.C.
Worley, Jay OL 1986-87-88 Smyrna, Ga. Worthington, Jim LB 1985-86-87-88 Pierson, Fla. Wray, Carlos DT 2012-13-14-15 Shelby, N.C. Wright, Aaron TE 2020 Glen Allen, Va. Wright, David PK 1970-71 St. Louis, Mo. Wright, Dean HB 1959-60-61 Coral Gables, Fla. Wright, Jomar WR 2004-05-06-07 Duncan, S.C. Wright, Leon CB 2006-07-08-09 St. Petersburg, Fla. Wright, Ray RB, WR 1991-92-93-94 Hurst, Texas Wroten, Elijah C 2020, 22 Oreland, Pa. Wuchina, Joe G, T 1959-60 Midland, Pa. Wyatt, Ben LS 2017-18-19 Davidson, N.C.	Woodard, C.J. S	2002-03-04-05	Henderson, N.C.
Worthington, Jim LB 1985-86-87-88 Pierson, Fla. Wray, Carlos DT 2012-13-14-15 Shelby, N.C. Wright, Aaron TE 2020 Glen Allen, Va. Wright, David PK 1970-71 St. Louis, Mo. Wright, Dean HB 1959-60-61 Coral Gables, Fla. Wright, Jomar WR 2004-05-06-07 Duncan, S.C. Wright, Leon CB 2006-07-08-09 St. Petersburg, Fla. Wright, Ray RB, WR 1991-92-93-94 Hurst, Texas Wroten, Elijah C 2020, 22 Oreland, Pa. Wuchina, Joe G, T 1959-60 Midland, Pa. Wyatt, Ben LS 2017-18-19 Davidson, N.C.	Woodruff, Jonathan LB, DE	2011-12-13-14	Waldorf, Md.
Wray, Carlos DT 2012-13-14-15 Shelby, N.C. Wright, Aaron TE 2020 Glen Allen, Va. Wright, David PK 1970-71 St. Louis, Mo. Wright, Dean HB 1959-60-61 Coral Gables, Fla. Wright, Jomar WR 2004-05-06-07 Duncan, S.C. Wright, Leon CB 2006-07-08-09 St. Petersburg, Fla. Wright, Ray RB, WR 1991-92-93-94 Hurst, Texas Wroten, Elijah C 2020, 22 Oreland, Pa. Wuchina, Joe G, T 1959-60 Midland, Pa. Wyatt, Ben LS 2017-18-19 Davidson, N.C.	Worley, Jay OL	1986-87-88	Smyrna, Ga.
Wright, Aaron TE 2020 Glen Allen, Va. Wright, David PK 1970-71 St. Louis, Mo. Wright, Dean HB 1959-60-61 Coral Gables, Fla. Wright, Jomar WR 2004-05-06-07 Duncan, S.C. Wright, Leon CB 2006-07-08-09 St. Petersburg, Fla. Wright, Ray RB, WR 1991-92-93-94 Hurst, Texas Wroten, Elijah C 2020, 22 Oreland, Pa. Wuchina, Joe G, T 1959-60 Midland, Pa. Wyatt, Ben LS 2017-18-19 Davidson, N.C.	Worthington, Jim LB	1985-86-87-88	Pierson, Fla.
Wright, David PK 1970-71 St. Louis, Mo. Wright, Dean HB 1959-60-61 Coral Gables, Fla. Wright, Jomar WR 2004-05-06-07 Duncan, S.C. Wright, Leon CB 2006-07-08-09 St. Petersburg, Fla. Wright, Ray RB, WR 1991-92-93-94 Hurst, Texas Wroten, Elijah C 2020, 22 Oreland, Pa. Wuchina, Joe G, T 1959-60 Midland, Pa. Wyatt, Ben LS 2017-18-19 Davidson, N.C.	Wray, Carlos DT	2012-13-14-15	Shelby, N.C.
Wright, Dean HB 1959-60-61 Coral Gables, Fla. Wright, Jomar WR 2004-05-06-07 Duncan, S.C. Wright, Leon CB 2006-07-08-09 St. Petersburg, Fla. Wright, Ray RB, WR 1991-92-93-94 Hurst, Texas Wroten, Elijah C 2020, 22 Oreland, Pa. Wuchina, Joe G, T 1959-60 Midland, Pa. Wyatt, Ben LS 2017-18-19 Davidson, N.C.	Wright, Aaron TE	2020	Glen Allen, Va.
Wright, Jomar WR 2004-05-06-07 Duncan, S.C. Wright, Leon CB 2006-07-08-09 St. Petersburg, Fla. Wright, Ray RB, WR 1991-92-93-94 Hurst, Texas Wroten, Elijah C 2020, 22 Oreland, Pa. Wuchina, Joe G, T 1959-60 Midland, Pa. Wyatt, Ben LS 2017-18-19 Davidson, N.C.	Wright, David PK	1970-71	St. Louis, Mo.
Wright, Leon CB 2006-07-08-09 St. Petersburg, Fla. Wright, Ray RB, WR 1991-92-93-94 Hurst, Texas Wroten, Elijah C 2020, 22 Oreland, Pa. Wuchina, Joe G, T 1959-60 Midland, Pa. Wyatt, Ben LS 2017-18-19 Davidson, N.C.	Wright, Dean HB	1959-60-61	Coral Gables, Fla.
Wright, Ray RB, WR 1991-92-93-94 Hurst, Texas Wroten, Elijah C 2020, 22 Oreland, Pa. Wuchina, Joe G, T 1959-60 Midland, Pa. Wyatt, Ben LS 2017-18-19 Davidson, N.C.	Wright, Jomar WR	2004-05-06-07	Duncan, S.C.
Wroten, Elijah C 2020, 22 Oreland, Pa. Wuchina, Joe G, T 1959-60 Midland, Pa. Wyatt, Ben LS 2017-18-19 Davidson, N.C.	Wright, Leon CB	2006-07-08-09	St. Petersburg, Fla.
Wuchina, Joe G, T 1959-60 Midland, Pa. Wyatt, Ben LS 2017-18-19 Davidson, N.C.	Wright, Ray RB, WR	1991-92-93-94	Hurst, Texas
Wyatt, Ben LS 2017-18-19 Davidson, N.C.	Wroten, Elijah C	2020, 22	Oreland, Pa.
	Wuchina, Joe G, T	1959-60	Midland, Pa.
Wyatt, Robert HB 1961-62 Durham, N.C.	Wyatt, Ben LS	2017-18-19	Davidson, N.C.
injustification in the state of	Wyatt, Robert HB	1961-62	Durham, N.C.
Wyrick, Harvey 1926	Wyrick, Harvey	1926	

	$Y \bullet Y \bullet Y$	
Yates, Earl G, T	1963-64-65	Hamlet, N.C.
Yellott, Dan NG	1978-79-80-81	Smithsburg, Md.
Yorke, Fred G, T	1936-37-38	War, W. Va.
Youmans, Corren P. E	1949-50	Miami, Fla.
Youmans, Murray DL	1982-83, 85-86	Whitsett, N.C.
Youmans, Scott DL	1989-90-91, 93	Gibsonville, N.C.
Young, Aaron WR	2016-17-18-19	Murrieta, Calif.
Young, Chancellor WR	2004	Woodinville, Wash.
Young, Datrone CB	2022	Delray Beach, Fla.
Young, James T	1947-48-49-50	Massillon, Ohio
Young IV, Lummie S	2018-19-20-21	Anderson, S.C.
Young-Wiseman, Anthony S	2010-11-12-13	Bethesda, Md.

	Z • Z • Z	
Ziegler, Bill TE	1977	Pompton Plains, N.J.
Zielinski, Matt LB, NG	2000-01-02-03	East Amherst, N.Y.
Zirkle, Fred E, DT	1965, 67-68	Blacksburg, Va.
Zuanich, John LB	1992-93-94-95	La Jolla, Calif.
Zuker, Fred DT	1966	Chattanooga, Tenn.
Zuberer, Bud TE	1987-88-89	Wayne, N.J.
Zwirko, Bob DB, TB	1969-70-71	Holyoke, Mass.

ALL-TIME CAPTAINS

ALL		<u>UAF</u>
1888	W.A.	Johnston
1889		J. Durham
1890		L. Durham
1891		m Daniels
1892		N. Flowers
1893	Alphonso	Avery, Jr.
1894		to Durham
1920		ton Jones
1921		ard Leach
	KICI	
1922		Tom Neal
1923		y Simpson
1924		e-by-game
1925		Fred Grigg
1926	James	Thompson
1927		C. Bennett
1928		oy Hunter
1929		nry Kistler
	пе	
1930		Lee Davis
1931		dd Brewer
1932		vell Mason
1933	Ci	arl Schock
1934	Ja	ck Dunlap
1935	James	Johnston
1936		ce Parker
1937		Lipscomb
	WOOULOW	Dan Hill
1938	_	
		ric Tipton
1939		n Johnson
1940	Alex	Winterson
1941	Вс	b Barnett
1942		Jim Smith
1943		e-by-game
1944		on Carver
1945		nie Knotts
1940		
		elley Mote
1946		Bill Milner
1947	Ben	Cittadino
1948	Al	DeRogatis
1949	L	ouis Allen
1950		Billy Cox
1951	lam	es Gibson
1952		Louis Tepe
1953		oward Pitt
1954		rry Barger
1955		Birchfield
1956	В	uddy Bass
1957	Hal I	McElhaney
	^A To	m Topping
1958		or Millner
1750		ge Dutrow
1959	M	ike McGee
1737		
		Oon Denne
1960		Browning
		Butch Allie
1961	Ja	ack Wilson
	^D	ave Unser
1962	John	ny Markas
		lt Rappold
		bby Wyatt
10/2		ick Walker
1963		
		Wilkinson
1964		Dan Lonon
		McCarthy
1965	John	Gutekunst
	^Ch	uck Drulis
		n McNabb
1966		Matheson
1700		ke Shasby
107	IVII	
1967		Bob Foyle
		ke Murphy
1968		B. Edwards
1969	J	im Dearth
_		

AINS	
1970	Dick Biddle
1971	Leo Hart Lanny Murdock
1211	Dennis Satyshur
1072	Rich Searl
1972	Dale Grimes Bill Hanenberg
	Steve Jones
1973	Mark Johnson John Ricca
	Keith Stoneback
1974	Mike Bomgardner Keith Stoneback
1975	Ernie Clark
	Dave Meier
1976	Hal Spears Tony Benjamin
.,,,	Billy Bryan
1977	Bob Grupp Frank DeStefano
1711	Jeff Green
1978	Mike Dunn
	Carl McGee Dan Brooks
1979	Craig Hoskins
1980	Bob Riordan Ed Brown
	Dennis Tabron
1981	Greg Bamberger Cedric Jones
	Dennis Tabron
1000	Dan Yellott
1982	Robert Oxendine Emmett Tilley
1983	Phil Ebinger
1984	Johnny Hill ^c Scott Russell
	^c Ron Sally
1985 1986	Pete Stubbs Paul Constantino
1900	Mike Junkin
1987	Jason Cooper
	Dave Demore Dewayne Terry
1988	Wayne Charles
	Anthony Dilweg Jeff Patten
1989	John Howell
1990	Carey Metts Randy Jones
1770	Chip Nitowski
	Erwin Sampson
1991	Mike Urso Pete Petroff
	Erwin Sampson
1992	Randy Cuthbert Darrell Spells
1993	Steve Alderfer
	Robert Baldwin Brad Sherrod
	Scott Youmans
1994	Zaid Abdul-Aleem
	Robert Baldwin Matt Williams
1995	Spence Fischer
1996	Jon Merrill Gerald Ford
.,,,,	Billy Granville
1997	John Krueger Chike Egbuniwe
	Jeff Hodrick

1998	Lennie Friedman Dawud Rasheed
	Eric Scanlan
1999	Chris Combs
	Eric Jones Scottie Montgomery
	Austin Smithwick
2000	Troy Andrew
	Troy Austin
	Todd DeLamielleure
2001	Spencer Romine Ben Erdeljac
2001	Ronnie Hamilton
	Mike Hart
	Nate Krill
2002	Ryan Fowler
	Jamyon Small Drew Strojny
2003	Ryan Fowler
2000	Terrell Smith
	Drew Strojny
	Alex Wade
2004	Giuseppe Aguanno
	Phillip Alexander Chris Dapolito
	Kenneth Stanford
2005	Phillip Alexander
	Brendan Dewan
	Ronnie Elliott
2006	Casey Camero Eli Nichols
	John Talley
2007	Patrick Bailey
	Chris Davis
	Matt Rumsey
2008	Jomar Wright
2000	Greg Akinbiyi Re'guan Boyette
	Cameron Goldberg
	Vincent Rey
	Eron Riley
	Tielor Robinson Michael Tauiliili
	Glenn Williams
2009	^Re'quan Boyette
	Thaddeus Lewis
	AVanga Oknakawaruk
	^Ayanga Okpokowuruk Vincent Rev
	^Leon Wright
2010	Abraham Kromah
	Bryan Morgan
2011	Chris Rwabukamba
2011	Matt Daniels Charlie Hatcher
	Kyle Hill
	Sean Renfree
2012	Walt Canty
	Ross Cockrell
	Sean Renfree Conner Vernon
2013	Anthony Boone
2015	Ross Cockrell
	Justin Foxx
	Dave Harding
2014	Juwan Thompson
2014	Kelby Brown Anthony Boone
	Jeremy Cash
	Jamison Crowder
	Laken Tomlinson

Laken Tomlinson

2015	Jeremy Cash
	Matt Skura
2016	Jela Duncan
	DeVon Edwards
	Thomas Sirk
	A.J. Wolf
2017	Austin Davis
	Bryon Fields Jr.
	Daniel Jones
	Mike Ramsay
2018	Joe Giles-Harris
	Ben Humphreys
	Daniel Jones
	Johnathan Lloyd
2019	Zach Baker
	Edgar Cerenord
	Quentin Harris
	Tre Hornbukle
	Koby Quansah
	Dylan Singleton
2020	Michael Carter II
	Noah Gray
	Deon Jackson
	Chris Rumph II
	Jack Wohlabaugh
2021	Jake Bobo
	DeWayne Carter
	Gunnar Holmberg
	Leonard Johnson
2022	DeWayne Carter
	Shaka Heyward
	Jacob Monk

^AAlternate captain ^CCo-captain ^HHonorary captain

Two-Time Team Captain Keith Stoneback (1973-74)

Dennis Tabron (1980-81)
Erwin Sampson (1990-91)
Robert Baldwin (1993-94)
Ryan Fowler (2002-03)
Drew Strojny (2002-03)
Phillip Alexander (2004-05)
Re'quan Boyette (2008-09)
Vincent Rey (2008-09)
Sean Renfree (2011-12)
Ross Cockrell (2012-13)
Anthony Boone (2013-14)
Jeremy Cash (2014-15)
Daniel Jones (2017-18)

DeWayne Carter (2021-22-23)

Jacob Monk (2022-23)

Kemp, Dick

ALL-TIME COACHING LEDGER

Coach	Years	Seasons	Record	Pct.
Dr. John Crowell	1888-89	2	4-1-0	.800
No Coach	1890-94	5	7-6-0	.539
Floyd J. Egan	1920	1	4-0-1	.900
James Baldwin	1921	1	6-1-2	.778
Herman Steiner	1922	1	7-2-1	.750
S.M. Alexander	1923	1	5-4-0	.556
Howard Jones	1924	1	4-5-0	.444
Pat Herron	1925	1	4-5-0	.444
James DeHart	1926-30	5	24-23-2	.510
Wallace Wade	1931-41; 1946-50	16	110-36-7	.742
Eddie Cameron	1942-45	4	25-11-1	.689
Bill Murray	1951-65	15	93-51-9	.637
Tom Harp	1966-70	5	22-28-1	.441
Mike McGee	1971-78	8	37-47-4	.443
Shirley "Red" Wilson	1979-82	4	16-27-1	.375
Steve Sloan	1983-86	4	13-31-0	.295
Steve Spurrier	1987-89	3	20-13-1	.603
Barry Wilson	1990-93	4	13-30-1	.307

Coach	Years	Seasons	Record	Pct.
Fred Goldsmith	1994-98	5	17-39-0	.304
Carl Franks	1999-03	4+	7-45-0	.135
Ted Roof	2003-07	4+	6-45-0	.118
David Cutcliffe	2008-21	14	77-97-0	.443
Mike Elko	2022-pres.	1	9-4	.692
	110 seasons	_	530-551-31	.491

1977-79

AII-TIME ASSISTANT COACHES

Aldridge, Miles	1983-84
Albert, Ben	2016-21
Allison, Rodney	1984-86
Anderson, Gary	1979
Anderson, Scott	1990-93
Aristide, Ishmael	2022-23
Austin, Edward	1949
Azzinaro, Jerry	2004-06
Beckish, Larry	1995-97
Bell, Richard	1983-87
Benedict, Kirk	2018-21
Bennett, Ben	1999-2000
Bohl, Craig	1994
Bossons, Bob	1957,71-74
Bower, Harland	2022-23
Bowden, Tommy	1983-86
Boyette, Re'quan	2013-21
Bridge, Jim	2016-19
Broadway, Rod	1981-94
Brown, Marvin	1987-92
Brown, Mickey	1979-82
Brown, Scott	1996-2007
Brush, Bob	1975-76
Burden, Zohn	2022-23
Caldwell, Herschel	1930-71
Cameron, Eddie	1930-41, 46-50
Chatham, Fred	1989-2005
Cleary, Walt	1971
Clyburn, Louis	2001-03
Coachys, Rich	1987
Collins, Jim	1985-89, 2008-15
Como, Rich	1983-85
Cox, Robert	1943-70
Creehan, Dennis	2001-02
Crisson, Stan	1966-70
Crook, Monty	1983-84
Cropp, John	1983
Cushing, Adam	2022-23
D'Alessandris, Joe	1997-2001
DeForest, Joe	1994-2000
DeLamielleure, Joe	1996-2000
Dougherty, Patrick	2022-23
Edwards, George	1996

Emory, Ed	1977
Faircloth, Bill	1976-77
Falcone, Carmen	1946-72
Faris, Jeff	2014-21
Forte, Mo	1976-77
Franks, Carl	1987-89
Frey, Greg	2020-21
Galbraith, Marty	2004
Geis, Buddy	1993
Gibbs, Alex	1969-70
Gillespie, J.S.	1973
Goethie, Lanier	2018-20
Gonzales, Jimmy	1994-95
Guerrieri, Matt	2015-21
Gutekunst, John	1967-78, 2007
Guy, John	1978-80
Haglan, Dennis	1976-77
Hagler, Ellis	1930-56
Hall, Jack	1965-68
Hammerschmidt, Dan	1988-93
Hampton, Chris	2020
Harris, Bishop	1973-75
Hart, Leo	1975-76
Harvey, Bill	1961-65
Haupt, Dale	1977
Heimerdinger, Mike	1994
Helton, Clay	1996
Hemphill, Lyle	2022-23
Hendrickson, Horace	1949-50
Hennemier, John	1946-48
Hetrick, Jacque	1966-70
Hickman, William	1950
Hill, Aubrey	1999-2003
Hill, George	1966-70
Hobby, Marion	2008-10
Hopkins, Dick	1981-82
Hunter, Harold	1966-70
Johns, Kevin	2022-23
Johnson, Rick	1988
Johnson, Marcus	2016-17
Jones, Derek	2008-19
Karmazin, Mike	1948-50
Kelly, David	2004-05

Kerr, Larry	2006-07
Knotts, Doug	1958-65
Knotts, Tom	2004
Knowles, Jim	2010-17
Koenning, Jr., Les	1998
Kupec, Dick	1973-74
Landon, Mark	1978-80
Latina, John	2012-15
Lewis, Cliff	1995
Limbaugh, Tommy	1983-86
London, Charles	2006
Long, Jeff	1986
Lubick, Matt	2010-12
Luke, Matt	2008-11
MacIntyre, Mike	2008-09
Matheson, Bob	1981-82
Matous, Ken	1994-98
McCrone, Ron	1983-84
McElhaney, Hal	1964-65
Magee, Calvin	2021
McGee, Jerry	1971-75
McGee, Mike	1964-65
McGeorge, Rich	1981-82, 87-89, 2002-03
McGrath, Sam	2021
McInerney, Jeff	1994-95
McNabb, John	1972-73
McWhorter, Mac	1990
Middleton, Ron	2008-12
Million, Ted	1991-93
Montgomery, Scot	tie 2006-09, 13-15
Moon, Lee	1973-75
O'Boyle, Thomas	1951-58
O'Brien, Bill	2005-06
Pancoast, Brad	1974-75
Parker, Ace	1947-65
Parker, Gerad	2018
Pearman, Danny	2007
Petri, Rick	2012-14
Phillips, Oliver	1979-82
Pierson, Marty	1951-65, 71
Potter, Harvey	1943-45
Pry, Jim	2001-03

Robinson, Joe	1971-72
Roof, Ted	1990-93, 2002-03
Roper, Kurt	2008-13
Roper, Zac	2008-21
Sanders, Bob	1985-89
Sanders, Carl	1979-80
Sanders, E.T.	1930
Santucci, Tyler	2023
Satyshur, Dennis	1974-75
Senter, Brad	1982
Sherrod, Brad	1997-2007
Simpson, Jess	2022-23
Slaughter, Roger	1981-82
Smith, Robb	2022
Snyder, Ron	1970
Spencer, Glenn	2004-07
Spurrier, Steve	1980-82
Stanley, Dennis	1939-45
Story, Sam	1977-82
Strahm, Dale	1990-93
Strollo, John	2005-07
Taylor, Trooper	2019-23
Thomas, Mark	1985-86
Thompson, Larry	1971-72, 77-80
Tilson, W.E.	1928-30
Timer, Sam	1966-69
Towers, Dick	1974-76
rott, Bob	1996-2001
Jrick, Max	1971-73
/aas, Peter	2007
/oyles, Carl	1931-38
Valker, Chuck	1976
Vard, T.R. Jule	1936-37
Villiams, Greg	1995
Villiamson, Eddie	1978-82
Vilson, Barry	1987-89
Vilson, Eddie	1972-73, 90-93
Vilson, Red	1977
ranowsky, Don	2003-05
oshida, Cliff	1978-80
ounglin, Ted	1959-63
Zernhelt, John	1994-95

HONORS & AWARDS

All-Am	porica	
1932	Fred Crawford, T	AP², UPI²
1933	Fred Crawford, T	AP¹, NEA¹, CL¹
1934	Jack Dunlap, G	LIB ³
1934	Earle Wentz, E	LIB ²
1935	Ace Parker, HB	NEA ² , AP ³ , UPI ³ , LIB ³
1936	Joe Brunansky, T	WIL ³
1936	Ace Parker, HB	AP¹, UPI¹, HRT¹, WC¹, NEA²
1937 1937	Joe Brunansky, T Elmore Hackney, QB	NEA ²
1938	Dan Hill, C	NEA ¹ , LIB ¹ , HRT ¹ , WC ¹ , AP ² , UPI ²
1938	Eric Tipton, FB	UPI¹,NEA³
1939	George McAfee, HB	AP ² , NEA ² , UPI ²
1939	Frank Ribar, T	HRT ² , AP ³
1940	Tony Ruffa, T	AP ² , LIB ² , WIL ² , UPI ³
1941	Mike Karmazin, T	LIFE ² , AP ³ , NEA ^{HM}
1941	Steve Lach, HB	CL ¹ , NEA ¹ , LIB ¹ , AP ² , UPI ² , LIFE ²
1941 1941	Bob Barnett, C Bob Gantt, E	WIL ³ , AP ^{HM} AP ^{HM}
1941	Tom Davis, HB	AP ^{HM}
1941	Pete Goddard, G	AP ^{HM}
1941	Alex Piasecky, E	AP ^{HM}
1942	Bob Gantt, E	FN¹
1943	Bob Gantt, E	UPI¹, INS², APHM, SNHM
1943	Bill Milner, G	NYS ¹ , AP ^{HM} , SN ^{HM} , UPI ^{HM}
1943	Pat Preston, T	AP1, INS1, UPIHM
1943 1943	Tom Davis, HB Buddy Luper, HB	AP ^{HM} , UPI ^{HM} AP ^{HM} , UPI ^{HM}
1943	Benny Cittadino, E	APHM, UPIHM
1943	Jim Myers, G	AP ^{HM} , UPI ^{HM}
1944	Tom Davis, HB	AP³, UPI ^{HM}
1944	Garland Wolfe, G	UPI™
1944	Ernie Knotts, G	AP ^{HM} , UPI ^{HM}
1944	John Kerns, T	AP ^{HM} , UPI ^{HM} AP ^{HM}
1944 1944	Frank Irwin, T Gordon Carver, HB	AP ^{HM}
1945	George Clark, HB	FC ³ , AP ^{HM}
1945	Ernie Knotts, G	FC2, FW3, APHM
1945	Kelley Mote, E	AP ^{HM}
1946	Bill Milner, G	AP1, SN1, FC2, FW2
1947 1948	Fred Folger, WB Al DeRogatis, T	UPI ^{HM} TRIB¹
1949	Louis Allen, T	AP ³
1949	Billy Cox, HB	AP ^{HM}
1950	Billy Cox, HB	CL ¹
1950	Blaine Earon, E	AP ¹
1951	Red Smith, HB	CL ¹
1952 1953	Ed Meadows, T Bob Burrows, G	AP ³ , UPI ^{HM}
1953	Ed Meadows, T	FW¹, FBD¹, WIL¹, UPI²
1953	Red Smith, HB	WIL ^{HM} , UPI ^{HM}
1953	Johnny Palmer, C	UPI™
1955	Bob Pascal, HB	WIL ¹
1956 1956	Hal McElhaney, FB Sidney Deloatch, T	AP ^{HM} UPI ^{HM} , AP ^{HM}
1956	Sonny Jurgensen, DB	AP ^{HM}
1956	Buddy Bass, E	AP ^{HM} , UPI ^{HM}
1957		L ¹ , INS ² , NYN ² , UPI ² , AP ^{HM} , NEA ^{HM}
1957		W ¹ , AP ³ , NEA ³ , WIL ^{HM} , FC ^{HM} , UPI ^{HM}
1957	Hal McElhaney, FB	AP ^{HM} , FC ^{HM} , UPI ^{HM} , WIL ^{HM}
1957	Wray Carlton, HB	AP ^{HM} , NEA ^{HM} , UPI ^{HM}
1957	George Dutrow, HB Dave Hurm, E	WIL ^{HM}
1957 1958	Wray Carlton, HB	UPI ^{HM}
1958	Mike McGee, G	UPI ^{HM}
1959		FW ¹ , TIME ¹ , NEA ² , WIL ² , SN ³ , UPI ³
1960	Dwight Bumgarner, E	AP ³
1960	Tee Moorman, E	FW ¹ , FN ¹ , FC ² , NEA ² , UPI ²
1961	Art Gregory, T	FW ¹ , WIL ² , FW ³
1962 1962	Jean Berry, G Art Gregory, T	AP ² , WIL ^{HM} , UPI ^{HM} , NEA ^{HM}
1962	Mike Curtis, FB	AP+MIL , OFF , NEA
1962	Billy Futrell, HB	NEA ^{HM}
1962	Johnny Markas, G	WILHM
1963	Jay Wilkinson, HB	FW1, FC1, UPI1, AP2, WIL2, NEA3
1963	Stan Crisson, E	AP ^{HM} , NEA ^{HM} , UPI ^{HM} , WIL ^{HM}

1963	Scotty Glacken, QB	APHM
1964	Mike Curtis, FB	NEA ³
1964 1964	Dan Lonon, T	AP ^{HM} AP ^{HM}
1965	J.V. McCarthy, T Jay Calabrese, FB	AP ^{HM}
1965	Chuck Drulis, E	APHM
1965	Bill Jones, T	APHM
1965	Bob Matheson, LB	APHM
1965	John McNabb, G	APHM
1965 1966	Chuck Stavins, T Bob Matheson	AP ^{HM} LBAP ¹ , SN ¹ , TIME ¹ , FBD ² , HLM ²
1966	Dave Dunaway, E	APHM
1967	Andy Beath, E	APHM
1967	Bob Foyle, G	APHM
1967	Mike Murphy, C	AP
1968	Dick Biddle, LB	AP ^{HN} AP ^{HN}
1968 1968	Henley Carter, WR Leo Hart, QB	AP ^{HM}
1969	Leo Hart, QB	AP ^{HM}
1970	Dick Biddle, LB	AP ³
1970	Leo Hart, QB	APHM
1970	Wes Chesson, WR	APHN
1970	Rich Searl, DB	APHM
1970	Bruce Mills, DE	APHM
1971 1971	Ernie Jackson, DB Ed Newman, OG	KDK¹, FW¹, GRID¹, AP² FN², AP™
1971	Rich Searl, DB	AP ^{HM}
1972	Steve Jones, RB	AP ³
1972	Dale Grimes, C	APHM
1972	Bill Hanenberg, DB	AP
1972	Ed Newman, OG	AP ^{HM}
1973 1973	Ernie Clark, DE John Ricca, DT	AP ^{HN} AP ^{HN}
1973	Keith Stoneback, LB	AP ^{HM}
1974	Keith Stoneback, LB	FN ³
1975	Billy Bryan, C	APHM
1975	Dave Meier, LB	AP
1975	Gary Pellom, OT	APHM
1976 1976	Billy Bryan, C Bob Grupp, DB	FW¹, WC¹, AP², UPIʰʰ APʰʰ
1976	Tom Hall, WR	AP ^{HM}
1976	Carl McGee, LB	APHM
1977	Mike Dunn, QB	APHM
1977	John Patterson, OT	AP
1980	John Brinkman, TE	A PHM
1980 1981	Dennis Tabron, DB Cedric Jones, WR	AP ^{HM}
1981	Charles Bowser, DE	AP ^{HM}
1982	Chris Castor, WR	AP ² , FN ³ , UPI ^{HM}
1982	Philip Ebinger, C	APHN
1982	Robert Oxendine, OT	FN ² , AP ³
1983	Ben Bennett, QB	AP ³
1983 1985	Phil Ebinger, C Mike Junkin, LB	FN ³ , AP ^{HM} AP ^{HM}
1986	Mike Junkin, LB	AP ² , SN ²
1988	Clarkston Hines, WR	FW ¹ , AP ² , FN ²
1989	Clarkston Hines, WR	AP ¹ , FW ¹ , FC ¹ , UPI ¹ , WC
1989	Chris Port, OT	FW ¹ , AP ² , UPI ²
1994	Robert Baldwin, RB	AP ³ , UPI ^{HM}
1994	Ray Farmer, FS	AP³, UPI ^{HM}
1994 1994	Matt Williams, OT Bill Khayat, TE	UPI ² FN ^{HM}
1999	Chris Combs, DT	APHM
1999	Sims Lenhardt, K	FN ^{HM}
2000	Brian Morton, P	FW ¹ , SN ¹ , AP ²
2001	Mike Hart, TE	APHM
2008	Michael Tauiliili, LB	WC ² , AP ³
2009	Vince Oghobaase, DT	SN ³
2010 2011	Will Snyderwine, K Matt Daniels, S	AFCA ¹ , WC ² WC ² , R ³ , Y ³
2012	Ross Cockrell, CB	SI ^{HM}
2012	Ross Martin, K	SI ^{HN}
2013	Jeremy Cash, S	USAT
2013	Jamison Crowder, PR	FW ² , PS ² , SI ²
2013	DeVon Edwards, KR	WC ² , AS ³ , PS ³ , SI ^{HN}
2014	Jeremy Cash, S	FW ² , WC ² , PS ²

2014	Jamison Crowder, AP	LIN ²
2014	DeVon Edwards, KR	SI ^{HM}
2014	Ross Martin, K	SI ^{HM}
2014	Will Monday, P	SI ^{HM}
2014	Laken Tomlinson, OG	AP1, WC1, USAT2, AS2, SN2, LIN3,
		PS ³ , SI ^{HM}
2015	Jeremy Cash, S	AFCA1, AP1, AS1, CBS1, ESPN1, FW1,
	·	PS ¹ , SI ¹ , SN ¹ , USAT ¹ , WC ¹
2015	DeVon Edwards, KR	SI ^{HM}
2015	Ross Martin, K	SI ^{HM}
2015	Matt Skura, C	USAT ² , PS ⁴ , SI ^{HM}
2017	Mark Gilbert, CB	AS ⁴
2017	Joe Giles-Harris, LB	WC ² , CBS ² , PS ³ , CFN ^{HM}
2019	Noah Gray, TE	WC ²
2019	Damond Philyaw-Johr	nson, KR PS ⁴
2019	Chris Rumph II, DE	SI ² , PFF ¹
2022	Graham Barton, OT	PS ^{HM}
2022	DeWayne Carter, DT	CFNW ³
2022	Andre Harris Jr., OT	CFNW ^{HM}

AFCA – American Football Coaches Association
AP – Associated Press
AS – Athlon Sports
CBS – CBS Sports

CFN - College Football News

CFNW — College Football Network CL — Collier's ESPN — ESPN

FC - Football Coaches FBD - Football Digest FN - Football News

FW - Football Writers

GRID – Gridiron Magazine HLM – Helms HRT – Hearst Newspapers

INS - International News Service

KDK – Kodak LIB – Liberty LIFE – Life Magazine

LIN – Lindy's Sports

NEA – Newspaper Enterprise America NYN – New York News

NYS – New York Sun PFF – Pro Football Focus PS – Phil Steele

R - Rivals.com

SI – Sports Illustrated

SN – Sporting News TRIB – Chicago Tribune

UPI - United Press International

USAT – USA Today

WC – Walter Camp Foundation WIL – Williamson

Y - Yahoo! Sports

¹First Team ²Second Team ³Third Team ⁴Fourth Team ^{+™}Honorable Mention

Freshman All-America

LIG2IIIIIaii	All-Alliel Ica	
1973	Tony Benjamin, RB	FN¹
1975	Carl McGee, LB	FN¹
1975	Mike Dunn, QB	FN ²
1986	Chris Port, OT	FN¹
2000	Ryan Fowler, LB	SN ²
2001	Jim Scharrer, LB	SN ⁴
2003	Ben Patrick, TE	SN ²
2004	Chris Davis, KR	SN ²
2005	Michael Tauiliili, LB	SN ¹
2005	Zack Asack, QB	SN ^{HM}
2006	Vince Oghobaase, DT	SN ^{HM}
2006	Thaddeus Lewis, QB	SN ^{HM}
2007	Kevin Jones, P	SN ^{HM}
2008	Kyle Hill, OG	SN ¹
2009	Conner Vernon, WR	SN ¹
2010	Kelby Brown, LB	CFN ^{HM} , PS⁴
2010	Ross Cockrell, CB	CFN ^{HM} , PS³
2010	Dave Harding, OG	PS ³
2010	Sydney Sarmiento, DT	PS ³
2010	Perry Simmons, OT	CFN ^{HM}
2011	Laken Tomlinson, OG	SN ¹
2012	Jela Duncan, RB	CFN ^{HM}
2012	Ross Martin, K	SN1, PS1, CBS1, CFNHM
2012	Will Monday, P	PS ¹ , CFN ^{HM}
2013	DeVon Edwards, KR	PS ¹ , SN ¹ , AS ²
2014	Shaun Wilson, RB	CFN ^{HM}
2015	Tinashe Bere, LB	CI ^{HM} , CFN ^{HM}
2015	T.J. Rahming, WR	CI ^{HM} , CFN ^{HM}
2016	Joe Giles-Harris, LB	AS1, USAT1, CI1
2016	Daniel Jones, QB	CI ^{HM}
2017	Victor Dimukje, DE	ESPN ¹
2018	Chris Rumph II, DE	USAT ¹
2019	Jalon Calhoun, WR	PFF™
2019	Eli Pancol, WR	PFF™
2020	Graham Barton, C	ATH ²
2020	Porter Wilson, K	ATH ²
2022	Chandler Rivers, CB	CFN™
		BS Sports; CFN — College Football News;
CI - Campus In	siders; ESPN – ESPN; FN – Football	News; PFF - Pro Football Focus; PS - Phil

Steele: SN - Sporting News: USAT - USA Today Sports

Southern Conference Coach of the Year

1949	Wallace Wade
1952	Bill Murray

ACC Coach of the Year

1954	Bill Murray
1960	Bill Murray
1962	Bill Murray
1988	Steve Spurrier
1989	Steve Spurrier
1994	Fred Goldsmith
2012	David Cutcliffe
2013	David Cutcliffe
2022	Mike Elko

Region 1 Coach of the Year David CutcIffe1 2014

¹American Football Coaches Association

National Coach of the Year

	oodon or the roun
1994	Fred Goldsmith ¹
2013	David Cutclffe ^{1,2,3,4,5}

¹Bobby Dodd Foundation ²Walter Camp Foundation ³Maxwell Football Club ⁴Sporting News ⁵American Football Coaches Association

National Football Foundation William V. Campbell Trophy

Recognizing an individual as the absolute best in the country for his academic success, football performance and exemplary community leadership. 2014 David Helton

Outland Trophy

Honoring the outstanding interior lineman in the nation, the Outland Trophy was first presented in 1946 by the Football Writers Association of America. 1959 Mike McGee

Bowl Game MVP

1961 Cotton Dwight Bumgarner 2015 New Era Pinstripe

Thomas Sirk Shaun Wilson 2017 Quick Lane **Daniel Jones** 2018 Walk-On's Independence **Daniel Jones** 2022 Military Riley Leonard

ACC Player of the Year		
1954	Jerry Barger	
1959	Mike McGee	
1963	Jay Wilkinson	
1971	Ernie Jackson	
1972	Steve Jones	
1982	Chris Castor	
1983	Ben Bennett	
1988	Anthony Dilweg	
1989	Clarkston Hines	
1994	Robert Baldwin	

ACC Off. Player of the Year Robert Baldwin

ACC Def. Player of the Year 2015 Jeremy Cash

ACC Rookie of the Year Ben Bennett Silver Anniversary

C	Billy Bryan
DB	Ernie Jackson
LB	Bob Matheson
DL	Mike McGee
DL	Ed Meadows
E	Tee Moorman

50th Anniversary All-ACC Team

All-ACC Team

WR	Clarkston Hines
LB	Bob Matheson
DL	Mike McGee

Jacobs Blocking Trophy

Southern Conference and ACC top blocker as voted on by the coaches.

1941	Tommy Prothro
1944	Tom Davis
1951	Jack Kistler
1952	Louis Tepe
1956	Hal McElhaney
1957	Hal McElhaney
1960	Dwight Bumgarner
1961	Art Gregory
1962	Art Gregory
1963	Chuck Walker
1965	John McNabb
1975	Billy Bryan
1976	Billy Bryan
1989	Chris Port

Jim Tatum Award

Presented annually to the top senior football student-athlete in the ACC

iootbaii stauciit	attilete ili tile Acc.
1979	Scott Hamilton
1989	Doug Kley
2003	Chris Douglas
2005	Brendan Dewan
2012	Sean Renfree
2013	Perry Simmons
2014	David Helton
2015	Jeremy Cash

Brian Piccolo Award

Presented annually to the most courageous player in the ACC, in memory of the late Brian Piccolo.

972	Mark Johnson
976	Jeff Green
981	Aaron Stewart
990	Marc Mays
992 I	Randy Cuthbert
993	Scott Youmans

ACC Legends

Honored annually at the ACC Football Championship game

championship yanic	-
2005	Leo Hart
2006	Art Gregory
2007	Clarkston Hines
2008	Tee Moorman
2009	Bob Pascal
2010	Jay Wilkinson
2011	Ben Bennett
2012	Mike McGee
2013	Wes Chesson
2014	Chris Castor
2015	Chris Douglas
2016	_
2017	Bob Harris
2018	Steve Spurrier

2019	Chris Port
2021	Anthony Dilweg
2022	DeVon Edwards

Pop Warner National College Football Award

Sean Renfree

Orange Bowl-FWAA **Courage Award**

2014 Laken Tomlinson

Silver Anniversary All-America Team

1935	E.B. Dunlap	
1941	Bob Barnett	
1961	Tee Moorman	
1964	Jay Wilkinson	

AFCA Good Works Team

AI OA OOOU	morns realin
1994	Zaid Abdul-Aleem
2008	Re'quan Boyette
2010	Bryan Morgan
2012	Sean Renfree
2013	Dave Harding
2014	Laken Tomlinson
2015	Kelby Brown
2016	DeVon Edwards
2017	Gabe Brandner
2018	Johnathan Lloyd
2019	Koby Quansah
2020	Rakavius Chambers
2022	DeWayne Carter

Freddie Solomon **Community Spirit Award**

2018 Johnathan Lloyd

Academic All-America

Academic An-America			
1959	Butch Allie		
	Ed Lyon		
1960	Butch Allie		
1965	Bill Jones ²		
1965	Mike Shasby [™]		
1966	Roger Hayes ¹		
1966	Mike Shasby [™]		
1967	Bob Lasky ¹		
1969	John Cappellano [™]		
1969	Jim Dearth [™]		
1969	Curt Rawley [™]		
1969	Dave Trice [™]		
1970	Curt Rawley ¹		
1986	Mike Diminick ¹		
1987	Mike Diminick ¹		
1988	Mike Diminick ¹		
1989	Doug Kley ¹		
1993	Travis Pearson ¹		
2002	Shawn Johnson ²		
2005	Eli Nichols ²		
2006	Eli Nichols ²		
2012	Perry Simmons ²		
2013	Perry Simmons ¹		
2014	David Helton ¹		
2015	A.J. Wolf ¹		
	DeVon Edwards ²		
	Ross Martin ²		
2016	A.J. Wolf ¹		
2021	Jackson Hubbard ¹		
2022	Darius Joiner ²		

First Team 2Second Team 3Third Team [™]Honorable Mention

National Football Foundation Scholar-Athlete Award

1983	Bill Obremskey
1988	Mike Diminick
2012	Sean Renfree
2013	Perry Simmons
2014	David Helton
2016	DeVon Edwards

National Football Foundation University Scholar-Athlete

	Scholar Athlete
1996	Charles London
1997	Jeff Hodrick
1998	Lennie Friedman
1999	Sims Lenhardt
2000	Spencer Romine
2001	Ben Erdeljac
2002	Jaymon Small
2003	Chris Douglas
2004	Giuseppe Aguanno
2005	Brendan Dewan
2006	Eli Nichols
2007	Patrick Bailey
2008	Ryan Wood
2009	Brett Huffman
	Vincent Rey
2010	Bryan Morgan
2011	Matt Daniels
2012	Sean Renfree
2013	Perry Simmons
2014	David Helton
2015	Ross Martin
2016	DeVon Edwards
	A.J. Wolf
2017	Gabe Brandner
2018	Ben Humphreys
2019	Quentin Harris
2020	Michael Carter II
2021	Ben Frye
2022	Darius Joiner
	·

National Football Foundation

Hampshi	re Society
2011	Matt Daniels
	Cooper Helfet
	Will Snyderwine
	Johnny Williams
2012	Lee Butler
	Conor Irwin
	Brian Moore
	Sean Renfree
2013	Kenny Anunike
	Brandon Braxton
	Ross Cockrell
	Dave Harding
	Garett Patterson
	Perry Simmons
	Juwan Thompson
2014	David Helton
2015	Kelby Brown
	Kyler Brown
	Ross Martin
	Max McCaffrey
	David Reeves
2016	Cody Robinson
2016	DeVon Edwards
	Thomas Hennessy
	Corbin McCarthy Dominic McDonald
	Tanner Stone
	A.J. Wolf
2017	Gabe Brandner
2011	Austin Davis
	Brvon Fields Jr.
	Evan Lisle
	Alonzo Saxton II
	Thomas Sirk
2018	Daniel Helm
2010	Ben Humphreys
	Daniel Jones
	Davis Koppenhaver
	Chris Taylor
	Collin Wareham
2019	Quentin Harris
	Tre Hornbuckle

Koby Quansah Julian Santos

DUKE FO	OIBALL	
2020	Michael Carter II Rakavius Chambers Noah Gray	1968
	Devery Hamilton	1969
2021	Jake Bobo Casey Holman	1970
	John Taylor	1970
2022	Jack Burns	
	DeWayne Carter Evans Deckers	
	Cam Dillon	1971
	Ja'Mion Franklin Darius Joiner	
	Anthony Nelson	
All-ACC		1972
1953	Howard Pitt ¹	
	Ed Meadows ¹	
	Bob Burrows ¹ Red Smith ¹	1973
1954	Ralph Torrance ¹	
	Jerry Barger¹ Bob Pascal¹	1974
	Fred Campbell ¹	1217
1955	Sonny Sorrell ¹ Jesse Birchfield ¹	
	Bob Pascal ¹	1975
1956	Buddy Bass ¹	
	Sidney Deloatch ¹ Sonny Jurgensen ¹	
	Roy Hord ²	
	Charlie Klinger ² Hal McElhaney ²	1976
1957	Tom Topping ¹	1710
	Roy Hord ¹	
	Wray Carlton¹ Hal McElhaney²	
	Bill Thompson ²	1977
1958	Mike McGee ¹ Wray Carlton ¹	1980
1959	Mike McGee ¹	1981
	Joel Arrington ¹ Dwight Bumgarner ²	
	Jim Gardner ²	1982
1960	Tee Moorman ¹	
	Dwight Bumgarner ¹ Art Browning ¹	
	Mark Leggett ¹	
1961	Don Altman ² Art Gregory ¹	1983
1701	Jean Berry ¹	
	Mark Leggett ²	
1962	Walt Rappold ² Art Gregory ¹	1985
	Jean Berry ¹	1986
	Mike Curtis¹ Paul Bengel²	1987 1988
	Mark Leggett ²	.,,,,
1963	Pete Widener ² Stan Crisson ¹	
1703	Chuck Walker ¹	
	Jay Wilkinson ¹	
1964	Scotty Glacken ² Dan Lonon ¹	1989
	Mike Curtis ¹	
	Fred Cromartie ¹ Chuck Drulis ²	
	Scotty Glacken ²	
1045	J.V. McCarthy ²	
1965	Chuck Drulis ¹ Bill Jones ¹	
	Chuck Stavins ¹	400
	John McNabb¹ Jay Calabrese¹	1990
	Bob Matheson ¹	1991
	DOD Matricson	
1966	Dave Dunaway ¹	
1966		1992
1966	Dave Dunaway¹ Bob Matheson¹	1992

1968	Dick Biddle ¹ Leo Hart ¹
10.00	Henley Carter ¹
1969	Leo Hart¹ Rich Searl¹
1970	Leo Hart¹ Dick Biddle¹
	Rich Searl
	Bruce Mills ¹
1971	Wes Chesson ¹ Ernie Jackson ¹
	Ed Newman ¹
	Rich Searl ¹ Bill Hanenberg ¹
1972	Steve Jones
	Ed Newman¹ Bill Hanenberg¹
	Melvin Parker ¹
1973	Dale Grimes ¹ Keith Stoneback ¹
	John Ricca ¹
1974	Ernie Clark ¹ Keith Stoneback ¹
1211	Denis Turner ¹
	Jeff Christopher ¹ Troy Slade ¹
1975	Billy Bryan ¹
	Gary Pellom ¹ Dave Dusek ¹
	Dave Meier ¹
	Bob Grupp¹ Troy Slade¹
1976	Billy Bryan ¹
	Tom Hall ¹ Vince Fusco ¹
	Carl McGee ¹
1977	Bob Grupp ¹ John Patterson ¹
1980	John Brinkman ¹
1981	Dennis Tabron ¹ Cedric Jones ¹
1701	Charles Bowser ¹
1982	Dennis Tabron ¹ Chris Castor ¹
1702	Ben Bennett ¹
	Philip Ebinger ¹ Robert Oxendine ¹
	Emmett Tilley
1983	Mark Militello ¹ Mike Grayson ¹
	Philip Ebinger ¹
	Ben Bennett ¹ Scott Russell ¹
1985	Mike Junkin ¹
1986 1987	Mike Junkin ¹ Clarkston Hines ¹
1988	Clarkston Hines
	Chris Port ¹ Anthony Dilweg ¹
	Dave Colonna ¹
	Ted McNairy ² Roger Boone ²
	John Howell ²
1989	Clarkston Hines ¹ Chris Port ¹
	Carey Metts ¹
	Randy Cuthbert ¹ Dave Colonna ²
	Erwin Sampson ²
	George Edwards [™] John McDonald [™]
4000	Chip Nitowski [™]
1990	Marc Mays ² Randy Cuthbert ²
1991	Pete Petroff ²
1992	Randy Cuthbert ² Tim Davis ²
1993	Brad Sherrod ²
	Ray Farmer ³ John Krueger ³

John Krueger³

100.4	Dahauk Baldudul
1994	Robert Baldwin ¹ Ray Farmer ¹
	Matt Williams ¹
	John Zuanich
	Jeroen Egge ²
	Bill Khayat² Billy Granville²
1995	Ray Farmer ¹
	Jeff Hodrick ²
	Bill Khayat²
	Tom Cochran [™] Joroen Eage [™]
	Spence Fischer ^{HM}
	James Kirkland ^{HM}
	John Krueger™
	Jon Merrill™
1996	Corey Thomas [™] John Krueger²
1997	Sims Lenhardt ¹
	Chris Melita ²
	Chris Combs ²
	Scottie Montgomery ²
1998	Chris Combs ¹ Sims Lenhardt ²
1999	Chris Combs ¹
	Sims Lenhardt ²
	Brian Morton ²
2000	Brian Morton¹ Mike Hart²
2001	Mike Hart
2001	Chris Douglas ^{HM}
	Ronnie Hamilton [™]
2002	Shawn Johnson ¹
	Alex Wade² Ryan Fowler™
	Matt Zielinski ^{HM}
2003	Chris Douglas ¹
	Matt Zielinski¹
	Ryan Fowler ²
2004	Terrell Smith ² John Talley ²
2005	John Talley
2006	John Talley
2007	Eron Riley ²
2008	Michael Tauiliili ¹ Thaddeus Lewis ²
	Eron Rilev ²
	Vince Oghobaase ^{HM}
2009	Donovan Varner ¹
	Thaddeus Lewis ²
	Vincent Rey ² Will Snyderwine ²
	Vince Oghobaase [™]
	Leon Wright [™]
2010	Will Snyderwine ²
	Conner Vernon ² Cooper Helfet ^{HM}
	Abraham Kromah [™]
2011	Matt Daniels ¹
	Alex King ²
	Conner Vernon ² Cooper Helfet ^{HM}
2012 - ACSM	
	Ross Cockrell ¹
	Will Monday ¹
	Conner Vernon ²
	Walt Canty² Kenny Anunike™
	Jamison Crowder [™]
	Dave Harding [™]
	Ross Martin ^{HM}
2012 – COACI	Perry Simmons [™]
TOIL CONCI	Ross Cockrell ¹
	Will Monday ¹
	Conner Vernon ¹
	Walt Canty² Kenny Anunike™
	Jamison Crowder ^{HM}
	Ross Martin ^{HM}

dwin¹	2013 - ACSMA
rmer ¹	Kelby Brown ¹
iams¹	Jeremy Cash ¹
anich¹	Ross Cockrell ¹
Egge²	Jamison Crowder ^{1 WR; 2 RS}
ayat²	Kenny Anunike ²
ıville²	Will Monday ²
rmer ¹	Laken Tomlinson ²
drick ²	Braxton Deaver ³
ayat² ran™	DeVon Edwards ^{3 RS} Perry Simmons ³
gge ^{HM}	Ross Martin ^{HM}
her™	2013 – COACHES
and™	Jamison Crowder ^{1 WR; 1 RS}
ger™	Laken Tomlinson ¹
rrill ^{HM}	Kenny Anunike ²
nas ^{HM}	Kelby Brown ²
eger ²	Jeremy Cash ²
nardt¹	Ross Cockrell ²
elita²	Braxton Deaver ³
mbs² nery²	Will Monday ³ Perry Simmons ³
ombs ¹	2014 – ACSMA
ardt²	Jamison Crowder ^{1 WR; 1 RS}
ombs ¹	David Helton ¹
ardt ²	Laken Tomlinson ¹
rton ²	Jeremy Cash ²
orton ¹	Takoby Cofield ³
<u>Hart²</u>	DeVon Edwards ^{3 RS; HM S}
Hart ¹	Matt Skura ³
Jlas ^{HM}	Ross Martin ³
ton ^{HM}	Will Monday ^{HM}
nson¹ Vade²	2014 – COACHES Jamison Crowder ^{1 WR; 1 RS}
vaue vler ^{HM}	Laken Tomlinson
iski ^{HM}	Jeremy Cash ²
ıglas¹	David Helton ²
inski¹	Ross Martin ³
wler ²	Will Monday ³
mith ²	Anthony Boone ^{HM}
alley ²	Matt Skura [™]
alley ¹	2015 – ACSMA
alley ¹	Jeremy Cash ¹
Riley² uiliili¹	DeVon Edwards ^{1 RS; HM S} Matt Skura ¹
ewis ²	Ross Martin ³
Riley ²	Will Monday ³
ase ^{HM}	Dwayne Norman ³
rner ¹	Casey Blaser™
ewis ²	Lucas Patrick ^{HM}
Rey ²	2015 – COACHES
wine ²	Jeremy Cash ¹
ase ^{HM}	Matt Skura ¹
ght ^{HM} wine ²	DeVon Edwards ^{2 RS; HM S}
rnon ²	Ross Martin² Dwayne Norman²
lfet ^{HM}	Will Monday ³
nah [™]	Lucas Patrick ^{HM}
niels1	2016 – ACSMA
King ²	Breon Borders ³
rnon²	Ben Humphreys ³
lfet™	Joe Giles-Harris [™]
	2016 - COACHES
krell¹	Breon Borders ³
nday ¹	Ben Humphreys ³
rnon²	Joe Giles-Harris™ 2017 Mark Gilbert¹
anty² nike™	Joe Giles-Harris
der ^{HM}	Austin Davis ³
ling ^{HM}	Jeremy McDuffie ³
rtin ^{HM}	Mike Ramsay ³
ons ^{HM}	T.J. Rahming ^{ĤM}
	Shaun Wilson ^{HM}
krell¹	2018 Joe Giles-Harris ¹
nday¹	Deon Jackson ²
rnon¹	Daniel Helm ³
anty ²	T.J. Rahming ³
ike™ der™	Ben Humphreys™ Dylan Singleton™
1 (P.)	naidi 2000etuu

2019	Victor Dimukeje ²
	Noah Gray ²
	Damond Philyaw-Johnson ²
	Koby Quansah ³
	Chris Rumph II ³
	Austin Parker™
	AJ Reed [™]
	Jack Wohlabaugh™
2020	Chris Rumph II ²
	Michael Carter II ³
	Victor Dimukeje [™]
2021	Mataeo Durant ¹
	Jake Bobo ³
	DeWayne Carter ³
	Shaka Heyward ³
	Jacob Monk [™]
	Jaylen Stinson [™]
	Jack Wohlabaugh [™]
2022	Graham Barton ¹
	DeWayne Carter ²
	Jalon Calhoun ^{3 WR; 3 RS; HM AP}
	Darius Joiner ³
	Shaka Heyward™
	Brandon Johnson™
	Riley Leonard [™]
	Jacob Monk [™]
	Porter Wilson [™]

¹First Team ²Second Team ³Third Team ¹MHOnorable Mention

NOTE: From 2012-16, the ACC recognized two allconference teams voted on by the league's media (ACSMA) & head coaches; Beginning in 2017, the ACC recognized one all-conference team voted on by a panel of head coaches & media

Freshman All-ACC

LIGSIIIIIqii	AII-ACC
2001	Micah Harris ¹
	Trey McDonald ¹
	Jim Scharrer ¹
	Kenneth Stanford ¹
2002	Ronnie Elliott ¹
	Brian Greene ¹
2003	Ben Patrick ¹
	John Talley ¹
2004	Chris Davis ¹
2005	Cameron Goldberg ¹
	Michael Tauiliili ¹
2006	Jarrod Holt ¹
	Vince Oghobaase ¹
2007	Nick Maggio ¹
	Bryan Morgan¹
	Wesley Oglesby ¹
2009	Brian Moore ¹
	Desmond Scott ¹
	Conner Vernon ¹
2016	Zach Baker ²
	Mark Gilbert ²
	Joe Giles-Harris ¹
	Daniel Jones ²
	Aaron Young ²

¹First Team ²Second Team

NOTE: Sporting News (2001-07 & 2009);
Athlon Sports (2016)

Academic All-ACC

Dylan Singleton™

To be eligible for the Academic All-ACC Team, a player must have earned a 3.00 grade point average for the fall semester or have maintained a 3.00 cumulative average during his academic career.

1954	Fred Beasley
1956	Nick Kredich
1957	John Thompson

1959	John Tinnell	1990	Bobby Highsmith	2005	Patrick Bailey		Will Monday		Evan Lisle
	Edwin Lyon, Jr. Butch Allie		Travis Pearson		Lavdrim Bauta Brendan Dewan		Dwayne Norman Sean Renfree		Johnathan Lloyd Koby Quansah
1960	Dwight Bumgarner	1991	Billy Ray Preston Anderson		Mike Dowling		Sydney Sarmiento		Alonzo Saxton II
1700	Butch Allie	1221	Chris Brown		Tyler Krieg		Perry Simmons		Chris Taylor
1961	Fred McCollum		Stanley Dorsey		Eli Nichols		Josh Snead	2018	Brittain Brown
	John Tinnell		Brandon Moore		Andy Roland		Laken Tomlinson		Michael Carter II
1962	Dick Havens		Travis Pearson		Matt Rumsey		Juwan Thompson		Rakavius Chambers
1963	Billy Futrell		Erwin Sampson	2006	Patrick Bailey	2013	Conner Vernon		Joe Giles-Harris
1965	Mike Curtis Bill Jones	1992	Wyatt Smith Randy Cuthbert		Alex Feinberg Zach Maurides	2013	Brandon Braxton Kelby Brown		Quentin Harris Daniel Helm
1703	Mike Shasby	1772	Tim Davis		Eli Nichols		Kyler Brown		Ben Humphreys
1966	Roger Hayes		Brandon Moore		Matt Rumsey		Ross Cockrell		Daniel Jones
1967	Andy Beath		Travis Pearson		Nick Stefanow		Jamison Crowder		Davis Koppenhaver
	Bob Lasky	1993	Zaid Abdul-Aleem	2007	Patrick Bailey		DeVon Edwards		Johnathan Lloyd
1968	Dave Trice		David Lowman		Ronnie Drummer		Bryon Fields Jr.		Chris Taylor
1969	Jim Dearth John Cappellano		Travis Pearson Brad Sherrod		Thaddeus Lewis Wesley Oglesby		Dave Harding David Helton	2019	Marquis Waters Zach Baker
	Curt Rawley		David Wafle		Matt Rumsey		Dezmond Johnson	LUID	Scott Bracey
	Dave Trice	1994	Zaid Abdul-Aleem	2008	Adrian Aye-Darko		Ross Martin		Michael Carter II
1970	Curt Rawley		Robert Baldwin		Cameron Goldberg		Max McCaffrey		Rakavius Chambers
1972	Bob Parrish		Jeroen Egge	2000	Kevin Jones		Will Monday		Noah Gray
1973	Ben Fordham		Ray Farmer	2009	Adam Banks Lee Butler		Garett Patterson		Quentin Harris
1974	Ben Fordham Ben Fordham		Spence Fischer Bill Khayat		Matt Daniels		Shaquille Powell David Reeves		Casey Holman Tre Hornbuckle
1717	David Schmit		Matt Williams		Kyle Hill		Sydney Sarmiento		AJ Reed
	Dave Dusek	1995	Laymarr Marshall		Kevin Jones		Perry Simmons		Marquis Waters
	Mark Landon		Tawambi Settles		Mitchell Lederman		Laken Tomlinson		Aaron Young
1975	Dave Dusek		Mike Stallmeyer		Brian Moore		Juwan Thompson	2020	Jake Bobo
	Greg Mencio	1996	Chike Egbuniwe		Vincent Rey	2014	Deion Williams		Michael Carter II
	Ed Kornberger Bob Corbett		Jeff Hodrick John Krueger		Chris Rwabukamba Will Snyderwine	2014	Jamal Bruce Jeremy Cash		Rakavius Chambers Victor Dimukeje
1976	Greg Mencio		Chad Melita		Johnny Williams		DeVon Edwards		Ben Frye
	Dan Brooks		Marc Wilson	2010	Kelby Brown		Bryon Fields Jr.		Noah Gray
	Steve Edwards	1997	Darius Clark		Lee Butler		David Helton		Charlie Ham
	Kirk May		Sims Lenhardt		Ross Cockrell		Ross Martin		Devery Hamilton
1977	Kevin Kelly	1998	Chad Melita		Matt Daniels		Will Monday		Casey Holman
	Lyman Smith Scott Wolcott	1990	Chris Combs Todd DeLamielleure		Dave Harding Cooper Helfet		Shaquille Powell David Reeves		Marquis Waters Porter Wilson
1978	Bob Riordan		Richmond Flowers		Kyle Hill		Thomas Sirk	2021	Graham Barton
	Scott Hamilton		Lennie Friedman		Brian Moore		Josh Snead		Josh Blackwell
1979	Craig Hoskins		B.J. Hill		Sean Renfree		Laken Tomlinson		Jake Bobo
	Kevin Kelly		Sims Lenhardt		Chris Rwabukamba	2015	Shaun Wilson		DeWayne Carter
1980	Scott Hamilton Gary Garstkiewicz	1999	Ryan Stallmeyer Chris Combs		Perry Simmons Will Snyderwine	2015	Tinashe Bere Gabe Brandner		Ben Frye Casey Holman
1981	Robert Oxendine	1777	Terrence Dupree		Donovan Varner		Zavier Carmichael		Jackson Hubbard
	Ron Frederick		Ben Erdeljac	2011	Brandon Braxton		DeVon Edwards		Dorian Mausi
	Brick Johnstone		Sims Lenhardt		Kelby Brown		Ben Humphreys		Porter Wilson
1000	Bill Obremskey		Gannon Shepherd		Jordon Byas		Ross Martin	2022	Vincent Anthony Jr.
1982	Carl Franks Bill Obremskey		Ryan Stallmeyer Letavious Wilks		Lee Butler Ross Cockrell		Max McCaffrey Will Monday		Graham Barton Jack Burns
1983	Mark Militello	2000	Duane Epperson		John Coleman		Shaquille Powell		DeWayne Carter
1700	Brick Johnstone	2000	Ben Erdeljac		Matt Daniels		Alonzo Saxton II		Jaylen Coleman
	Bill Obremskey		Mike Hart		Braxton Deaver		Thomas Sirk		Nicky Dalmolin
1984	Chuck Herring	2001	Chris Douglas		C.J. France		Tanner Stone		Evan Deckers
	Lewis Kornberg		Ben Erdeljac		Dave Harding	2017	A.J. Wolf		Cam Dillon
	Bud Nixon Scott Wilkinson		Mike Hart Shawn Johnson		Charlie Hatcher Cooper Helfet	2016	Gabe Brandner Austin Davis		Cole Finney Ja'Mion Franklin
1985	Justin Beckett		Jim Scharrer		David Helton		DeVon Edwards		Sahmir Hagans
	Roy Brabson	2002	Chris Douglas		Dezmond Johnson		Bryon Fields Jr.		Charlie Ham
	Dave Lindquist	-	Ryan Fowler		Sean Renfree		Joe Giles-Harris		Darrell Harding Jr.
	Mark Moseley		Shawn Johnson		Perry Simmons		Daniel Jones		Joe Hardison
1007	Mike Diminick		Calen Powell		Will Snyderwine		Johnathan Lloyd		Jackson Hubbard
1986 1987	Brad Paddock		Drew Strojny		Laken Tomlinson		Corbin McCarthy		Darius Joiner
1701	Andy Andreasik Mike Diminick		Alex Wade Matt Zielinski		Juwan Thompson Donovan Varner		Anthony Nash Alonzo Saxton II		Riley Leonard Chance Lytle
	Steve Slayden	2003	Giuseppe Aguanno	2012	Kenny Anunike		Erich Schneider		Jordan Moore
1988	Stuart Albright		Phillip Alexander		Brandon Braxton		Tanner Stone		Terry Moore
	Jeff Brown		Chris Douglas		Kyler Brown		Chris Taylor		Anthony Nelson
	Mike Diminick		Christian Mitchell		Lee Butler	2017	A.J. Wolf		Eli Pancol
	Ken Hull		Kenneth Stanford		Ross Cockrell	2017	Gabe Brandner		Joshua Pickett
	Doug Kley Lindsay Marshall	2004	Drew Strojny Giuseppe Aguanno		Tony Foster C.J. France		Austin Davis Bryon Fields Jr.		Justin Pickett Porter Wilson
	Kevin Patterson	2007	Brendan Dewan		Dave Harding		Daniel Helm	-	1 01101 1113011
1989	Roger Boone		Christian Mitchell		David Helton		Tre Hornbuckle		
	Tom Corpus		Eli Nichols		Dezmond Johnson		Ben Humphreys		
	Rodney Dickerson		Andy Roland		Ross Martin		Daniel Jones		
	Doug Kley		Malcolm Ruff Mike Schneider		Brian Moore		Davis Koppenhaver		
	Billy Ray		Kenneth Stanford						
134			nemieth Stamoru						

ACC	Player of the We	ek				Stanley Broadie	R	Navy	11-106 rushing & 1 TD
1968	Dick Biddle	DL	at South Carolina	31 tackles (school record)		Ned Gonet	Rco	at South Carolina	19-110 rushing
	Leo Hart	OB	at South Carolina	16-25, 214 yards & 1 TD		John Patterson	0L	at South Carolina	Duke 5.2 yards per play
	Ken Bombard	0L	Georgia Tech	Duke 594 total yards		Tom Hall	0L	at Georgia Tech	8-89 receiving & 1 TD
	Dick Biddle	DL	Wake Forest	7 tackles & 2 PBUs		Bill King	DB	at Wake Forest	7 tackles, 1.0 TFL
	Mike Fitzpatrick	DB	Wake Forest	Duke held WF to 3 points		Mike Dunn	OB	N.C. State	344 total yards
1969	Leo Hart	OB	at Wake Forest	21-28, 262 yards & 1 TD	1978	Stanley Driskell	OB	Georgia Tech	6-15, 153 yards & 1 TD
	Ken Bombard	0L	at N.C. State	Duke 407 total yards		Tom Luongo	0L	South Carolina	Duke 201 rushing yards
	Leo Hart	0B	Clemson	17-27, 212 yards		Kevin Kelly	0L	Virginia	Duke 5.2 yards per play
	Rich Searl	DB	Clemson	2 tackles, 1 INT, 3 PBUs		Bobby Brower	R	at North Carolina	22-124 rushing
	Wes Chesson	0L	North Carolina	53-yard TD on "Shoestring play"	1979	Paul Heinsohn	DL	East Carolina	8 tackles
1970	Steve Jones	0B	vs. Florida	13-104 rushing & 1 TD		Ron Frederick	0L	at Richmond	5-97 receiving
	Wes Chesson	0L	Virginia	8-106 receiving		Brent Clinkscale	R	at North Carolina	6-10, 64 yards & 1 TD
	Bob Fitch	0L	at Ohio State		1980		R	at Indiana	10-26, 163 yards & 1 TD
	¹ Dick Biddle	DL	at West Virginia	Duke held No. 11 WVU to 273 yards		Ben Bennett	0B	at Clemson	21-31, 257 yards & 1 TD
	Steve Jones	OB	at West Virginia	22-98 rushing & 2 TDs		Dennis Tabron	DB	at Clemson	3 INTs + 1 87-yard return for TD
	Rich Searl	DB	at N.C. State	1 INT; Duke held NCS to 167 yards		Mike Grayson	R	Georgia Tech	24-105 rushing & 1 TD
	Leo Hart	0B	at Clemson	26-36, 287 yards & 1 TD	40.04	Ben Bennett	OB	Wake Forest	38-62, 469 yards
	Wes Chesson	0L	Georgia Tech	8-142 receiving	1981	Ron Sally	OB	at Virginia	18-36, 336 yards & 2 TDs
	Leo Hart	<u> </u>	Wake Forest	17-27, 216 yards		Robert Oxendine	0L	East Carolina	Duke 465 total yards
1971	Ernie Jackson	DB	vs. Florida	1 INT		Joby Branion	R	Virginia Tech	3 tackles, 2 INTs
	Steve Jones	OB	vs. Florida	40-204 rushing		Emmett Tilley	DL	Virginia Tech	18 tackles, 5.0 TFL
	Ernie Jackson	DB	South Carolina	2 TDs (INT [30] & PR [74] returns)		Cedric Jones	0L	at Maryland	6-183 receiving & 2 TDs
	Bill Hanenberg	DB	at Virginia	2 INTs; Duke held UVA to 271 yards		Phillip Ebinger Mike Grayson	OL OB	at Georgia Tech at Wake Forest	Duke 341 total yards
	Ed Newman	0L	at Virginia	RB Steve Jones: 23-140 & 2 TDs		Robert Oxendine	OL	at Wake Forest	24-106 rushing Duke 542 total yards
	Ernie Jackson Bob Parrish	DB	at Stanford	54-yard INT return for TD		Dan Yellott	DL	N.C. State	Duke held NCS to 211 total yards
	Dale Grimes	DL OL	at Stanford N.C. State	5 tackles, 1 FR, 1 PBU	1982		DB	at Tennessee	11 tackles, 1.0 TFL, 1 INT
	Ernie Jackson	OB	at Navy	Duke 41 points & 366 total yards 17-83 rushing & 1 TD	1702	Robert Oxendine	0L	at Tennessee	Duke 503 total yards
	Mike Davies	DB	West Virginia	3 INTs; Duke held WVU to 320 yards		Chris Castor	0L	at South Carolina	2 TD receptions
1972	Ernie Clark	R	at Washington	9 tackles, 1 FR, 1 PBUs		Ben Bennett	OB	Virginia	21-30, 291 yards & 3 TDs
1712	Ed Newman	DL	Stanford	Duke held No. 19 STAN to 168 yards		Nick Buoniconti	R	at Georgia Tech	16 tackles, 1.0 TFL
	Bill Haneberg	DB	Virginia	4 tackles, 1 INT, 3-17 PR, 1-20 KOR		Chris Castor	0L	Wake Forest	11-283 receiving & 3 TDs
	Steve Jones	OB	Virginia	28-188 rushing & 3 TDs		² Ben Bennett	0B	North Carolina	25-34, 273 yards & 1 TD
	Winslow Stillman	DB	at Clemson	Duke held CLEM to 214 total yards		Mark Militello	0L	North Carolina	11-136 receiving
	Mark Johnson	OB	Maryland	19-114 rush & 1 TD + 1 TD pass		Pete Stubbs	R	North Carolina	11 tackles, 2.0 TFL
	Dale Grimes	0L	vs. Navy	Duke 280 rushing yards	1983	Mark Militello	0L	Clemson	13-132 receiving & 1 TD
	Mark Johnson	R	Georgia Tech	9-15, 156 yards + 2 rushing TDs		Mark Militello	0L	Georgia Tech	13-140 receiving
	Bob Parrish	DL	Georgia Tech	Duke held GT to 260 total yards		Mike Grayson	OB ^{co}	at Wake Forest	39-152 rushing & 2 TDs
	Buster Cox	DB	Wake Forest	7 tackles, 1.5 TFL		Ben Bennett	0B	N.C. State	32-48, 442 yards & 3 TDs
	Bill Hanenberg	DB	at North Carolina	Duke held UNC to 194 total yards		Ben Bennett	0B	at North Carolina	27-35, 323 yards & 2 TDs
1973	Don Shannon	DL	at Tennessee	7 tackles, 0.5 TFL, 3 FRs		Mike Junkin	R	at North Carolina	10 tackles
	Rich Brienza	0L	Washington	Duke 227 rushing yards	1984	Julius Grantham	0B	Indiana	31-141 rushing & 1 TD
	Troy Slade	R	Washington	5-78 PR, 3-79 KOR		Steve Slayden	R	Wake Forest	13-25, 108 yards
	Tony Benjamin	R	Clemson	16-144 rushing		Chuck Herring	0L	at N.C. State	6-85 receiving
	Keith Stoneback	DL	N.C. State	23 tackles		Steve Slayden	R	North Carolina	27-42, 291 yards & 1 TD
	Tony Benjamin	R	at Georgia Tech	32-181 rushing	1985	Paul Constantino	0L	Northwestern	Duke 402 total yards
	Tony Benjamin	R	at Wake Forest	41-186 rushing & 1 TD		Roy Brabson	0L	Ohio	Duke final 27 points for 34-13 win
	John Ricca	DL	North Carolina	4 tackles, 1.0 TFL		Mike Junkin	LB	N.C. State	11 tackles, 1.0 TFL, 1 PBU
4074	Troy Slade	R	North Carolina	1-12 receiving; 3-134 KOR; 1-28 PR	1006	Fonda Williams	DB	N.C. State	6 tackles, 1 FR, 4 PBUs
1974	Bob Corbett	R	at N.C. State	14-22, 196 yards & 1 TD	1986	T.J. Edwards	R	Ohio Virginia	4 tackles 14 tackles
	Jeff Christopher	DB	at South Carolina	2 INTs		Mike Junkin	DL OL	Virginia Maryland	
	Larry Martinez	OB	at South Carolina	36-199 rushing & 3 TDs		Doug Green Paul Constantino	0L	Maryland Wake Forest	7-110 receiving & 2 TDs Duke 273 rushing yards
	Jeff Christopher Ronnie Hoots	DB DB	Virginia Purdue	5 tackles, 1 FR, 1 PBU 3 tackles		Chris Port	R	at N.C. State	Sake Ero rashing yards
	Bruce Snyder	0L	Army West Point	Duke 477 total yards	1987	Dave Demore	DL	Colgate	7 tackles, 3.0 TFL, 2.0 sacks
	Craig Stephensen	DL	Army West Point	16 tackles	51	Dewayne Terry	DB	Northwestern	8 tackles, 2 INTs, 2 PBUs
	Bob Grupp	R	Georgia Tech	9-402 punt, 2 tackles, 1.0 TFL, 1 PBU		Clarkston Hines	0L	at Maryland	8-154 receiving
	Keith Stoneback	DL	Georgia Tech	14 tackles, 3.0 TFL		Steve Slayden	OB	Georgia Tech	31-50, 396 yards & 6 TDs
	Art Gore	R	Wake Forest	22-107 rushing & 2 TDs		Steve Ryan	0L	Georgia Tech	Duke 559 total yards
1975	Billy Bryan	0L	Virginia	Duke 398 total yards		Clarkston Hines	0L	N.C. State	11-192 receiving & 3 TDs
	Carl McGee	R	Virginia	6 tackles, 1.0 TFL		Andy Andreasik	DL	at North Carolina	6 tackles, 3.0 TFL, 2.0 sacks, 1 INT, 1 CF
	Carl McGee	DB	•	68-yard INT return for TD		Clarkston Hines	0L	at North Carolina	5-122 receiving & 2 TDs
	Mike Dunn	R	Clemson	6-10, 114 yards; 15-79 rushing & 1 TD	1988	Anthony Dilweg	OB	at Northwestern	29-40, 353 yards & 2 TDs
	Gary Pellom	0L	Clemson	Duke 456 total yards (299 rush)		Anthony Dilweg	OB	at Tennessee	21-32, 311 yards & 3 TDs
	Billy Bryan	0L	at Wake Forest	Duke 540 total yards		Clarkston Hines	0L	at Tennessee	8-145 receiving & 3 TDs
	Billy Bryan	0L	N.C. State	Duke 386 rushing yards		Walter Jones	R	The Citadel	7-137 receiving & 1 TD
1976	Jim Reilly	DL	at Tennessee	18 tackles		Ted McNairy	0L	The Citadel	Duke 607 total yards
	Carl McGee	DL	at Virginia	10 tackles		Chris Port	0L	Virginia	Duke 469 total yards, 11-19 3rd downs
	Billy Bryan	0L	at Miami	Duke 178 rushing yards		Roger Boone	OB	at Vanderbilt	15-94 receiving
	Vince Fusco	OB	at Clemson	6 FGs (27, 22, 22, 25, 36 & 57)		Carey Metts	0L	at Vanderbilt	Duke 419 total yards
	Mike Dunn	0B	Georgia Tech	7-13, 57 yards; 19-168 rushing & 2 TDs		John Howell	DL	at Georgia Tech	9 tackles
	Mike Dunn	OB	at North Carolina	7-13, 109 yards; 17-130 rushing & 4 TDs + 1 PAT		Roger Boone	OB	at N.C. State	17-131 rushing & 1 TD + 9-69 receiving & 1 TD
1977	Ned Gonet	R	at Michigan	5-25 rushing + 3-20 receiving		Roger Boone	OB	North Carolina	23-157 rushing & 2 TDs + 11-138 receiving
	Bill King	DL	at Virginia	9 tackles					

1989	George Edwards	DL	Clemson	11 tackles		⁴ Michael Tauiliili	DL	Virginia	16 tackles, 1 INT, 1 CF, 1 FR
	Clarkston Hines	RC	Clemson	6-96 receiving & 1 TD		Michael Tauiliili	DL	North Carolina	20 tackles
	Chris Port	0L	Clemson	Duke 419 total yards	2009	Leon Wright	DB	at Army West Point	4 tackles, 2 INT returns for TDs
	Clarkston Hines	RC	Army West Point	8-150 receiving & 3 TDs		⁵Thaddeus Lewis	0B	at N.C. State	40-50, 459 yards & 5 TDs + 1 rush TD
	Billy Ray	0B	at Maryland	18-29, 270 yards & 3 TDs		Vincent Rey	DL	Maryland	8 tackles
	Randy Cuthbert	0B	Georgia Tech	32-234 rushing & 3 TDs		Thaddeus Lewis	0B	at Virginia	24-40, 343 yards & 1 TD
	Dave Brown	OB	at Wake Forest	24-36, 444 yards & 4 TDs		Will Snyderwine	SP	at Virginia	5 FGs (44, 28, 34, 25 & 43)
	Clarkston Hines	RC	at Wake Forest	6-251 receiving & 3 TDs	2010	Conner Vernon	R	at Virginia	7-103 receiving & 1 TD
	Chris Port	0L	at Wake Forest	Duke 52 points & 609 total yards	2010	Cooper Helfet	0L	at Navy	7-69 receiving
	Randy Cuthbert Clarkston Hines	OB RC	N.C. State N.C. State	37-151 rushing Becomes NCAA leader TD rec.		Will Snyderwine Cooper Helfet	SP OL	at Navy	2 FGs (30 & 40) & 4 PATs
	Clarkston Hines	RC	at North Carolina	8-162 receiving & 3 TDs	2011	Sean Renfree	OB	Virginia at FIU	7-122 receiving 28-43, 335 yards & 2 TDs
1990	Scott Youmans	DL	at South Carolina	10 tackles, 5.0 TFL, 3.0 sacks	2011	Laken Tomlinson	OL	at FIU	Duke 335 pass yards & 2 rush TDs in 4th qtr
1770	Darrell Spells	DL	at Northwestern	20 tackles	2012	Conner Vernon	RC	at FIU	10-180 receiving & 1 TD
	Erwin Sampson	DB		22 tackles, 2.0 TFL, 1 INT, 1 FR	LUIL	Ross Cockrell	DB	N.C. Central	6 tackles, INT return for TD
	Stanley Dorsey	R	Western Carolina	4-87 receiving & 2 TDs		Jordan Byas	DB	at Wake Forest	11 tackles
	Randy Jones	SP	Wake Forest	97-yard KOR for TD		Walt Canty	DB	Virginia	14 tackles, 3.0 TFL
1991	Dave Brown	OB	at South Carolina	32-50, 323 yards & 2 TDs		Sean Renfree	0B	North Carolina	23-36, 276 yards & 1 TD
	Dave Brown	OB	Rutgers	18-26, 298 yards & 4 TDs		Jela Duncan	R	North Carolina	22-74 rushing & 1 TD
	Walter Jones	0L	Rutgers	5-159 receiving & 3 TDs		Perry Simmons	0L	North Carolina	Duke 510 total yards
1992	Spence Fischer	R	East Carolina	20-29, 222 yards & 3 TDs		Sean Renfree	0B	Miami	36-59, 432 yards & 4 TDs
	Sean Thomas	DB	East Carolina	3 tackles + 84-yard INT return for TD		Jamison Crowder	RC	Miami	8-203 receiving & 2 TDs
1993	Brad Breedlove	SP	Army West Point	43-yard PR for TD + 5-72 receiving	2013	Jamison Crowder	SP	N.C. Central	76-yard PR for TD
	Spence Fischer	0B	at Wake Forest	24-39, 275 yards & 2 TDs		Jamison Crowder	SP	Pittsburgh	82-yard PR for TD
	Tee Edwards	DB	at Wake Forest	12 tackles, 1 INT		Jeremy Cash	DB	Troy	14 tackles, 1 INT
1994	³ Robert Baldwin	0B	Maryland	33-238 rushing & 4 TDs		Jamison Crowder	RC	Troy	7-149 receiving & 1 TD
	Matt Williams	0L	Maryland	Duke 531 total yards		Anthony Boone	0B	Navy	31-38, 295 yards & 3 TDs
	Billy Granville	DB	East Carolina	13 tackles, 1 INT		Perry Simmons	0L	Navy	Duke 435 total yards
	Adam Geis	SP	Army West Point	5-69 PR + 1-18 KOR + 2 TD rec.		Kelby Brown	LB	at Virginia Tech	14 tackles, 1.0 TFL, 1 INT
	Robert Baldwin	OB R	at Georgia Tech	41-162 rushing & 3 TDs		Ross Martin	SP	at Virginia Tech	2 FGs (51 & 53)
	Chad Melita Ray Farmer	r DB	at Georgia Tech Clemson	Duke 393 total yards 7 tackles, 1.0 TFL, 1 blkd. punt TD		Kenny Anunike Kelby Brown	DL LB ^{co}	N.C. State N.C. State	11 tackles, 1.0 TFL 10 tackles, 2.0 TFL, 1.0 sack, 1 CF
	Bill Khayat	0L	Clemson	10-119 receiving & 1 TD		DeVon Edwards	R	N.C. State	3 TDs (2 INTs & 1 KOR)
	Jeroen Egge	0L	at Wake Forest	Duke 504 total yards		Kelby Brown	LB	Miami	17 tackles, 1.0 TFL, 1 CF, 1 QBH
	John Krueger	SP	at Florida State	10-466 punting (46.6)		Deondre Singleton	DB	Miami	10 tackles, 1 INT, 2 PBUs
	Ray Farmer	DB	Virginia	11 tackles		Jamison Crowder	RC	at Wake Forest	10-121 receiving & 2 TDs
1995	John Krueger	SP	vs. Florida State	9-402 punting (44.6)		Anthony Boone	0B	at North Carolina	23-34, 274 yards & 2 TDs
	Ray Farmer	DB	at Army West Point		2014	⁶ Shaun Wilson	R	Kansas	12-245 rushing & 3 TDs
	Alonzo Moyer	R	Wake Forest	3 tackles + 40-yard INT return for TD		Takoby Cofield	0L	Tulane	Duke 47 points & 437 total yards
1996	Letavious Wilks	R	Maryland	19-137 rushing & 2 TDs		Jeremy Cash	DB	at Miami	10 tackles, 1.0 TFL, 2 CFs, 1 PBU
1997	Sims Lenhardt	SP	Army West Point	GW 21-yard FG (:51; 4th)		Jeremy Cash	DB	at Georgia Tech	7 tackles, 1 INT, 1 FR, 1 PBU
	Spencer Romine	R	Army West Point	12-20, 159 yards & 1 TD (1st start)		Matt Skura	0L	Virginia	Duke 30-155 rushing
	Scottie Montgomery	SP	Florida State	5-146 KOR		Jamison Crowder	RC	at Pittsburgh	9-165 receiving & 2 TDs
1000	Corey Thomas	OB_	Georgia Tech	16-276 receiving & 4 TDs		DeVon Edwards	SP	at Pittsburgh	99-yard KOR for TD
1998	B.J. Hill Lennie Friedman	R OL	Western Carolina at Northwestern	23-121 rushing Duke 44 points & 575 total yards	2015	Jamison Crowder Johnell Barnes	SP RC	at Syracuse at Tulane	52-yard PR for TD 11-109 receiving & 1 TD
	Sims Lenhardt	SP	at Wake Forest	GW 32-yard FG (1:48; 4th)	2015	⁷ Jeremy Cash	DB	Georgia Tech	12 tackles, 3.0 TFL, 1.0 sack, 2 CFs, 4 QBHs
	Kenan Holley	DB	Clemson	12 tackles, 2 INTs		DeVon Edwards	SP	Georgia Tech	100-yard KOR for TD
	Sims Lenhardt	SP	at Vanderbilt	4 FGs (25, 54, 53 & 45)		A.J. Wolf	DL	Georgia Tech	8 tackles
1999	Scottie Montgomery	OB	at Virginia	8-172 receiving; 1-1, 9 yards & 1 TD		Ross Martin	SP	Boston College	3 FGs (36, 38 & 53)
	Spencer Romine	OB	at Maryland	27-42, 404 yards & 3 TDs		8Thomas Sirk	0B	at Virginia Tech	19-39, 270 yards & 4 TDs; 18-109 rush & 1 PAT
	Scottie Montgomery	SP	Wake Forest	99-yard KOR for TD		DeVon Edwards	SP	at Virginia	94-yard KOR for TD
2000	Brian Morton	SP	Virginia	7-338 punting (48.3) with 4 I20	2016	⁹ Daniel Jones	R	at Notre Dame	24-32, 290 yards & 2 TDs
	Ronnie Hamilton	SP	at Florida State	84-yard PR for TD		Shaun Wilson	SP	at Notre Dame	96-yard KOR for TD
2001	Ryan Fowler	DB	at Georgia Tech	17 tackles & 1 INT		Deondre Singleton	DB	Army West Point	5 tackles, 1 INT, 1 FR
								at Cassais Task	22-36, 305 yards & 2 TDs
	Mike Hart	0L	Vanderbilt	4-86 receiving & 1 TD		Daniel Jones	R	at Georgia Tech	LL 30, 303 yaras & L 103
	Mike Hart	0L	N.C. State	10-165 receiving & 2 TDs		Ben Humpheys	LB	Virginia Tech	16 tackles, 1.5 TFL
2002	Mike Hart Brent Garber	OL SP	N.C. State East Carolina	10-165 receiving & 2 TDs 3 FGs (28, 56 & 41)		Ben Humpheys ¹⁰ Daniel Jones	LB R	Virginia Tech North Carolina	16 tackles, 1.5 TFL 22-34, 240 yards & 1 TD + 2 rush TDs
2002	Mike Hart Brent Garber Drew Strojny	OL SP OL	N.C. State East Carolina East Carolina	10-165 receiving & 2 TDs 3 FGs (28, 56 & 41) Duke 36:29 TOP, 0 TOs		Ben Humpheys ¹ºDaniel Jones Joe Giles-Harris	LB R LB ^{co}	Virginia Tech North Carolina North Carolina	16 tackles, 1.5 TFL 22-34, 240 yards & 1 TD + 2 rush TDs 16 tackles, 1.0 TFL
2002	Mike Hart Brent Garber Drew Strojny Brendan Dewan	OL SP OL R	N.C. State East Carolina East Carolina East Carolina	10-165 receiving & 2 TDs 3 FGs (28, 56 & 41) Duke 36:29 TOP, 0 TOs 12 tackles, 3.0 TFL, 1 INT, 1 FR	2047	Ben Humpheys ¹⁰ Daniel Jones Joe Giles-Harris Daniel Jones	LB R LB ^{co} R	Virginia Tech North Carolina North Carolina at Miami	16 tackles, 1.5 TFL 22-34, 240 yards & 1 TD + 2 rush TDs 16 tackles, 1.0 TFL 34-50, 316 yards & 3 TDs
	Mike Hart Brent Garber Drew Strojny Brendan Dewan Terrell Smith	OL SP OL R DB	N.C. State East Carolina East Carolina East Carolina at Navy	10-165 receiving & 2 TDs 3 FGs (28, 56 & 41) Duke 36:29 TOP, 0 TOs 12 tackles, 3.0 TFL, 1 INT, 1 FR 8 tackles, 1 FR	2017	Ben Humpheys **Daniel Jones Joe Giles-Harris Daniel Jones Evan Lisle	LB R LB ^{co} R	Virginia Tech North Carolina North Carolina at Miami Northwestern	16 tackles, 1.5 TFL 22-34, 240 yards & 1 TD + 2 rush TDs 16 tackles, 1.0 TFL 34-50, 316 yards & 3 TDs Duke 41 points & 538 total yards
	Mike Hart Brent Garber Drew Strojny Brendan Dewan Terrell Smith Mike Schneider	OL SP OL R DB	N.C. State East Carolina East Carolina East Carolina at Navy Rice	10-165 receiving & 2 TDs 3 FGs (28, 56 & 41) Duke 36:29 TOP, 0 TOs 12 tackles, 3.0 TFL, 1 INT, 1 FR 8 tackles, 1 FR 16-31, 188 yards & 2 TDs	2017	Ben Humpheys Daniel Jones Joe Giles-Harris Daniel Jones Evan Lisle Mike Ramsay	LB R LB ^{co} R OL DL	Virginia Tech North Carolina North Carolina at Miami Northwestern Baylor	16 tackles, 1.5 TFL 22-34, 240 yards & 1 TD + 2 rush TDs 16 tackles, 1.0 TFL 34-50, 316 yards & 3 TDs Duke 41 points & 538 total yards 5 tackles, 2.5 TFL, 1.0 sack, 2 QBH
	Mike Hart Brent Garber Drew Strojny Brendan Dewan Terrell Smith Mike Schneider Terrell Smith	OL SP OL R DB R	N.C. State East Carolina East Carolina East Carolina at Navy Rice Rice	10-165 receiving & 2 TDs 3 FGs (28, 56 & 41) Duke 36:29 TOP, 0 TOs 12 tackles, 3.0 TFL, 1 INT, 1 FR 8 tackles, 1 FR 16-31, 188 yards & 2 TDs 16 tackles, 1 FR	2017	Ben Humpheys Daniel Jones Joe Giles-Harris Daniel Jones Evan Lisle Mike Ramsay Bryon Fields Jr.	LB R LB ^{co} R OL DL DB	Virginia Tech North Carolina North Carolina at Miami Northwestern Baylor at North Carolina	16 tackles, 1.5 TFL 22-34, 240 yards & 1 TD + 2 rush TDs 16 tackles, 1.0 TFL 34-50, 316 yards & 3 TDs Duke 41 points & 538 total yards 5 tackles, 2.5 TFL, 1.0 sack, 2 QBH 4 tackles, INT return for TD
	Mike Hart Brent Garber Drew Strojny Brendan Dewan Terrell Smith Mike Schneider Terrell Smith Matt Zielinski	OL SP OL R DB R DB	N.C. State East Carolina East Carolina East Carolina at Navy Rice Rice at Tennessee	10-165 receiving & 2 TDs 3 FGs (28, 56 & 41) Duke 36:29 TOP, 0 TOs 12 tackles, 3.0 TFL, 1 INT, 1 FR 8 tackles, 1 FR 16-31, 188 yards & 2 TDs 16 tackles, 1 FR 7 tackles, 3.0 TFL, 2.0 sacks		Ben Humpheys Daniel Jones Joe Giles-Harris Daniel Jones Evan Lisle Mike Ramsay Bryon Fields Jr. Joe Giles-Harris	LB R LB ^{co} R OL DL DB LB	Virginia Tech North Carolina North Carolina at Miami Northwestern Baylor at North Carolina at Virginia	16 tackles, 1.5 TFL 22-34, 240 yards & 1 TD + 2 rush TDs 16 tackles, 1.0 TFL 34-50, 316 yards & 3 TDs Duke 41 points & 538 total yards 5 tackles, 2.5 TFL, 1.0 sack, 2 QBH 4 tackles, INT return for TD 15 tackles, 3.5 TFL, 1.0 sack, 1 CF, 1 PBU
	Mike Hart Brent Garber Drew Strojny Brendan Dewan Terrell Smith Mike Schneider Terrell Smith Matt Zielinski Chris Douglas	OL SP OL R DB R DB DL OB	N.C. State East Carolina East Carolina at Navy Rice Rice at Tennessee Georgia Tech	10-165 receiving & 2 TDs 3 FGs (28, 56 & 41) Duke 36:29 TOP, 0 TOs 12 tackles, 3.0 TFL, 1 INT, 1 FR 8 tackles, 1 FR 16-31, 188 yards & 2 TDs 16 tackles, 1 FR 7 tackles, 3.0 TFL, 2.0 sacks 30-218 rushing & 2 TDs	2017	Ben Humpheys Daniel Jones Joe Giles-Harris Daniel Jones Evan Lisle Mike Ramsay Bryon Fields Jr. Joe Giles-Harris Ben Humphreys	LB R LB ^{CO} R OL DL DB LB	Virginia Tech North Carolina North Carolina at Miami Northwestern Baylor at North Carolina at Virginia Northwestern	16 tackles, 1.5 TFL 22-34, 240 yards & 1 TD + 2 rush TDs 16 tackles, 1.0 TFL 34-50, 316 yards & 3 TDs Duke 41 points & 538 total yards 5 tackles, 2.5 TFL, 1.0 sack, 2 QBH 4 tackles, INT return for TD 15 tackles, 3.5 TFL, 1.0 sack, 1 CF, 1 PBU 15 tackles; Duke allowed 7 points
	Mike Hart Brent Garber Drew Strojny Brendan Dewan Terrell Smith Mike Schneider Terrell Smith Matt Zielinski Chris Douglas Rusty Wilson	OL SP OL R DB R DB DL OB	N.C. State East Carolina East Carolina at Navy Rice Rice at Tennessee Georgia Tech Georgia Tech	10-165 receiving & 2 TDs 3 FGs (28, 56 & 41) Duke 36:29 TOP, 0 TOs 12 tackles, 3.0 TFL, 1 INT, 1 FR 8 tackles, 1 FR 16-31, 188 yards & 2 TDs 16 tackles, 1 FR 7 tackles, 3.0 TFL, 2.0 sacks 30-218 rushing & 2 TDs Duke 41 points & 394 total yards		Ben Humpheys Daniel Jones Joe Giles-Harris Daniel Jones Evan Lisle Mike Ramsay Bryon Fields Jr. Joe Giles-Harris Ben Humphreys Daniel Jones	LB R LB ^{CO} R OL DL DB LB LB QB	Virginia Tech North Carolina North Carolina at Miami Northwestern Baylor at North Carolina at Virginia Northwestern Northwestern	16 tackles, 1.5 TFL 22-34, 240 yards & 1 TD + 2 rush TDs 16 tackles, 1.0 TFL 34-50, 316 yards & 3 TDs Duke 41 points & 538 total yards 5 tackles, 2.5 TFL, 1.0 sack, 2 QBH 4 tackles, INT return for TD 15 tackles, 3.5 TFL, 1.0 sack, 1 CF, 1 PBU 15 tackles; Duke allowed 7 points 16-22, 192 yards & 3 TDs
	Mike Hart Brent Garber Drew Strojny Brendan Dewan Terrell Smith Mike Schneider Terrell Smith Matt Zielinski Chris Douglas Rusty Wilson Mike Schneider	OL SP OL R DB DB DL OB OL R	N.C. State East Carolina East Carolina at Navy Rice Rice at Tennessee Georgia Tech Georgia Tech at North Carolina	10-165 receiving & 2 TDs 3 FGs (28, 56 & 41) Duke 36:29 TOP, 0 TOs 12 tackles, 3.0 TFL, 1 INT, 1 FR 8 tackles, 1 FR 16-31, 188 yards & 2 TDs 16 tackles, 1 FR 7 tackles, 3.0 TFL, 2.0 sacks 30-218 rushing & 2 TDs Duke 41 points & 394 total yards 5-10, 90 yards		Ben Humpheys Daniel Jones Joe Giles-Harris Daniel Jones Evan Lisle Mike Ramsay Bryon Fields Jr. Joe Giles-Harris Ben Humphreys Daniel Jones Dylan Singleton	LB R LB ^{co} R OL DL DB LB LB QB DB	Virginia Tech North Carolina North Carolina at Miami Northwestern Baylor at North Carolina at Virginia Northwestern Northwestern Baylor	16 tackles, 1.5 TFL 22-34, 240 yards & 1 TD + 2 rush TDs 16 tackles, 1.0 TFL 34-50, 316 yards & 3 TDs Duke 41 points & 538 total yards 5 tackles, 2.5 TFL, 1.0 sack, 2 QBH 4 tackles, INT return for TD 15 tackles, 3.5 TFL, 1.0 sack, 1 CF, 1 PBU 15 tackles; Duke allowed 7 points 16-22, 192 yards & 3 TDs 7 tackles, 1 FR, 1 CF, 1 PBU
2003	Mike Hart Brent Garber Drew Strojny Brendan Dewan Terrell Smith Mike Schneider Terrell Smith Matt Zielinski Chris Douglas Rusty Wilson Mike Schneider Brendan Dewan	OL SP OL R DB DB DL OB OL R DB	N.C. State East Carolina East Carolina at Navy Rice Rice at Tennessee Georgia Tech Georgia Tech at North Carolina at North Carolina	10-165 receiving & 2 TDs 3 FGs (28, 56 & 41) Duke 36:29 TOP, 0 TOs 12 tackles, 3.0 TFL, 1 INT, 1 FR 8 tackles, 1 FR 16-31, 188 yards & 2 TDs 16 tackles, 1 FR 7 tackles, 3.0 TFL, 2.0 sacks 30-218 rushing & 2 TDs Duke 41 points & 394 total yards 5-10, 90 yards 6 tackles, 1 INT		Ben Humpheys Daniel Jones Joe Giles-Harris Daniel Jones Evan Lisle Mike Ramsay Bryon Fields Jr. Joe Giles-Harris Ben Humphreys Daniel Jones Dylan Singleton Jack Wohlabaugh	LB R LB ^{co} R OL DL DB LB DB DB OL	Virginia Tech North Carolina North Carolina at Miami Northwestern Baylor at North Carolina at Virginia Northwestern Northwestern Baylor Baylor Baylor	16 tackles, 1.5 TFL 22-34, 240 yards & 1 TD + 2 rush TDs 16 tackles, 1.0 TFL 34-50, 316 yards & 3 TDs Duke 41 points & 538 total yards 5 tackles, 2.5 TFL, 1.0 sack, 2 QBH 4 tackles, INT return for TD 15 tackles, 3.5 TFL, 1.0 sack, 1 CF, 1 PBU 15 tackles; Duke allowed 7 points 16-22, 192 yards & 3 TDs 7 tackles, 1 FR, 1 CF, 1 PBU 4 knockdown blocks; Duke 40 points
2003	Mike Hart Brent Garber Drew Strojny Brendan Dewan Terrell Smith Mike Schneider Terrell Smith Matt Zielinski Chris Douglas Rusty Wilson Mike Schneider Brendan Dewan Brendan Dewan	OL SP OL R DB DL OB OL R DB	N.C. State East Carolina East Carolina at Navy Rice Rice at Tennessee Georgia Tech Georgia Tech at North Carolina at North Carolina Clemson	10-165 receiving & 2 TDS 3 FGs (28, 56 & 41) Duke 36:29 TOP, 0 TOS 12 tackles, 3.0 TFL, 1 INT, 1 FR 8 tackles, 1 FR 16-31, 188 yards & 2 TDS 16 tackles, 1 FR 7 tackles, 3.0 TFL, 2.0 sacks 30-218 rushing & 2 TDs Duke 41 points & 394 total yards 5-10, 90 yards 6 tackles, 1 INT 10 tackles, 0.5 TFL		Ben Humpheys Daniel Jones Joe Giles-Harris Daniel Jones Evan Lisle Mike Ramsay Bryon Fields Jr. Joe Giles-Harris Ben Humphreys Daniel Jones Dylan Singleton Jack Wohlabaugh Joe Giles Harris	LB R LB ^{CO} R OL DL DB LB LB QB DB OL LB	Virginia Tech North Carolina North Carolina at Miami Northwestern Baylor at North Carolina at Virginia Northwestern Northwestern Baylor Baylor Georgia Tech	16 tackles, 1.5 TFL 22-34, 240 yards & 1 TD + 2 rush TDs 16 tackles, 1.0 TFL 34-50, 316 yards & 3 TDs Duke 41 points & 538 total yards 5 tackles, 2.5 TFL, 1.0 sack, 2 QBH 4 tackles, 1NT return for TD 15 tackles, 3.5 TFL, 1.0 sack, 1CF, 1 PBU 15 tackles; Duke allowed 7 points 16-22, 192 yards & 3 TDs 7 tackles, 1 FR, 1 CF, 1 PBU 4 knockdown blocks; Duke 40 points 15 tackles
2003	Mike Hart Brent Garber Drew Strojny Brendan Dewan Terrell Smith Mike Schneider Terrell Smith Matt Zielinski Chris Douglas Rusty Wilson Mike Schneider Brendan Dewan Brendan Dewan Matt Brooks	OL SP OL R DB DB DL OB OL R DB	N.C. State East Carolina East Carolina at Navy Rice Rice at Tennessee Georgia Tech Georgia Tech at North Carolina at North Carolina	10-165 receiving & 2 TDS 3 FGs (28, 56 & 41) Duke 36:29 TOP, 0 TOS 12 tackles, 3.0 TFL, 1 INT, 1 FR 8 tackles, 1 FR 16-31, 188 yards & 2 TDS 16 tackles, 1 FR 7 tackles, 3.0 TFL, 2.0 sacks 30-218 rushing & 2 TDS Duke 41 points & 394 total yards 5-10, 90 yards 6 tackles, 1 INT 10 tackles, 0.5 TFL 3 FGS (27, 21 & 53 [GW w/:00/4th])		Ben Humpheys Daniel Jones Joe Giles-Harris Daniel Jones Evan Lisle Mike Ramsay Bryon Fields Jr. Joe Giles-Harris Ben Humphreys Daniel Jones Dylan Singleton Jack Wohlabaugh Joe Giles Harris T.J. Rahming	LB R LB ^{CO} R OL DL DB LB LB OL LB WR	Virginia Tech North Carolina North Carolina at Miami Northwestern Baylor at North Carolina at Virginia Northwestern Northwestern Northwestern Baylor Baylor Georgia Tech Georgia Tech	16 tackles, 1.5 TFL 22-34, 240 yards & 1 TD + 2 rush TDs 16 tackles, 1.0 TFL 34-50, 316 yards & 3 TDs Duke 41 points & 538 total yards 5 tackles, 2.5 TFL, 1.0 sack, 2 OBH 4 tackles, INT return for TD 15 tackles, 3.5 TFL, 1.0 sack, 1 CF, 1 PBU 15 tackles; Duke allowed 7 points 16-22, 192 yards & 3 TDs 7 tackles, 1 FR, 1 CF, 1 PBU 4 knockdown blocks; Duke 40 points 15 tackles 4-91 receiving & 1 TD; 200th career catch
2003	Mike Hart Brent Garber Drew Strojny Brendan Dewan Terrell Smith Mike Schneider Terrell Smith Matt Zielinski Chris Douglas Rusty Wilson Mike Schneider Brendan Dewan Brendan Dewan Matt Brooks	OL SP OL R DB DL OB OL R DB DB SP	N.C. State East Carolina East Carolina at Navy Rice Rice at Tennessee Georgia Tech Georgia Tech at North Carolina at North Carolina Clemson Clemson	10-165 receiving & 2 TDS 3 FGs (28, 56 & 41) Duke 36:29 TOP, 0 TOS 12 tackles, 3.0 TFL, 1 INT, 1 FR 8 tackles, 1 FR 16-31, 188 yards & 2 TDS 16 tackles, 1 FR 7 tackles, 3.0 TFL, 2.0 sacks 30-218 rushing & 2 TDs Duke 41 points & 394 total yards 5-10, 90 yards 6 tackles, 1 INT 10 tackles, 0.5 TFL		Ben Humpheys Daniel Jones Joe Giles-Harris Daniel Jones Evan Lisle Mike Ramsay Bryon Fields Jr. Joe Giles-Harris Ben Humphreys Daniel Jones Dylan Singleton Jack Wohlabaugh Joe Giles Harris	LB R LB ^{CO} R OL DL DB LB LB QB DB OL LB	Virginia Tech North Carolina North Carolina at Miami Northwestern Baylor at North Carolina at Virginia Northwestern Northwestern Baylor Baylor Georgia Tech	16 tackles, 1.5 TFL 22-34, 240 yards & 1 TD + 2 rush TDs 16 tackles, 1.0 TFL 34-50, 316 yards & 3 TDs Duke 41 points & 538 total yards 5 tackles, 2.5 TFL, 1.0 sack, 2 QBH 4 tackles, 1NT return for TD 15 tackles, 3.5 TFL, 1.0 sack, 1CF, 1 PBU 15 tackles; Duke allowed 7 points 16-22, 192 yards & 3 TDs 7 tackles, 1 FR, 1 CF, 1 PBU 4 knockdown blocks; Duke 40 points 15 tackles
2003	Mike Hart Brent Garber Drew Strojny Brendan Dewan Terrell Smith Mike Schneider Terrell Smith Matt Zielinski Chris Douglas Rusty Wilson Mike Schneider Brendan Dewan Brendan Dewan Matt Brooks Vincent Rey Eron Riley	OL SP OL R DB R DB OL OB OL R DB DB SP	N.C. State East Carolina East Carolina East Carolina at Navy Rice Rice at Tennessee Georgia Tech Georgia Tech at North Carolina at North Carolina Clemson Clemson at Northwestern	10-165 receiving & 2 TDS 3 FGs (28, 56 & 41) Duke 36:29 TOP, 0 TOS 12 tackles, 3.0 TFL, 1 INT, 1 FR 8 tackles, 1 FR 16-31, 188 yards & 2 TDs 16 tackles, 1 FR 7 tackles, 3.0 TFL, 2.0 sacks 30-218 rushing & 2 TDs Duke 41 points & 394 total yards 5-10, 90 yards 6 tackles, 1 INT 10 tackles, 0.5 TFL 3 FGs (27, 21 & 53 [GW w/:00/4th]) 11 tackles, 2.0 TFL, 4 PBUs		Ben Humpheys Daniel Jones Joe Giles-Harris Daniel Jones Evan Lisle Mike Ramsay Bryon Fields Jr. Joe Giles-Harris Ben Humphreys Daniel Jones Dylan Singleton Jack Wohlabaugh Joe Giles Harris T.J. Rahming Chris Rumph II	LB R LB ^{CO} R OL DL DB LB LB UB	Virginia Tech North Carolina North Carolina at Miami Northwestern Baylor at North Carolina at Virginia Northwestern Northwestern Baylor Baylor Georgia Tech Georgia Tech Georgia Tech Pittsburgh	16 tackles, 1.5 TFL 22-34, 240 yards & 1 TD + 2 rush TDs 16 tackles, 1.0 TFL 34-50, 316 yards & 3 TDs Duke 41 points & 538 total yards 5 tackles, 2.5 TFL, 1.0 sack, 2 OBH 4 tackles, 1NT return for TD 15 tackles, 3.5 TFL, 1.0 sack, 1 CF, 1 PBU 15 tackles; Duke allowed 7 points 16-22, 192 yards & 3 TDs 7 tackles, 1 FR, 1 CF, 1 PBU 4 knockdown blocks; Duke 40 points 15 tackles 4-91 receiving & 1 TD; 200th career catch 7 tackles, 4.0 TFL, 1.0 sack, 1 FR
2003	Mike Hart Brent Garber Drew Strojny Brendan Dewan Terrell Smith Mike Schneider Terrell Smith Matt Zielinski Chris Douglas Rusty Wilson Mike Schneider Brendan Dewan Brendan Dewan Matt Brooks Vincent Rey Eron Riley	OL SP OL R DB R DB OL OB OL R DB DB DB DB SP DB OB	N.C. State East Carolina East Carolina East Carolina at Navy Rice Rice Rice at Tennessee Georgia Tech Georgia Tech at North Carolina at North Carolina Clemson Clemson at Northwestern at Navy	10-165 receiving & 2 TDS 3 FGs (28, 56 & 41) Duke 36:29 TOP, 0 TOS 12 tackles, 3.0 TFL, 1 INT, 1 FR 8 tackles, 1 FR 16-31, 188 yards & 2 TDs 16 tackles, 1 FR 7 tackles, 3.0 TFL, 2.0 sacks 30-218 rushing & 2 TDs Duke 41 points & 394 total yards 5-10, 90 yards 6 tackles, 1 INT 10 tackles, 0.5 TFL 3 FGs (27, 21 & 53 [GW w/:00/4th]) 11 tackles, 2.0 TFL, 4 PBUs 6-235 receiving & 4 TDs		Ben Humpheys Daniel Jones Joe Giles-Harris Daniel Jones Evan Lisle Mike Ramsay Bryon Fields Jr. Joe Giles-Harris Ben Humphreys Daniel Jones Dylan Singleton Jack Wohlabaugh Joe Giles Harris T.J. Rahming Chris Rumph II	LB R LB ^{CO} R OL DL DB LB LB UB	Virginia Tech North Carolina North Carolina at Miami Northwestern Baylor at North Carolina at Virginia Northwestern Northwestern Baylor Baylor Georgia Tech Georgia Tech Georgia Tech Pittsburgh	16 tackles, 1.5 TFL 22-34, 240 yards & 1 TD + 2 rush TDs 16 tackles, 1.0 TFL 34-50, 316 yards & 3 TDs Duke 41 points & 538 total yards 5 tackles, 2.5 TFL, 1.0 sack, 2 OBH 4 tackles, INT return for TD 15 tackles, 3.5 TFL, 1.0 sack, 1 CF, 1 PBU 15 tackles; Duke allowed 7 points 16-22, 192 yards & 3 TDs 7 tackles, 1 FR, 1 CF, 1 PBU 4 knockdown blocks; Duke 40 points 15 tackles 4-91 receiving & 1 TD; 200th career catch 7 tackles, 4.0 TFL, 1.0 sack, 1 FR 3rd ACC player w/ 400+ AP yards
2003	Mike Hart Brent Garber Drew Strojny Brendan Dewan Terrell Smith Mike Schneider Terrell Smith Matt Zielinski Chris Douglas Rusty Wilson Mike Schneider Brendan Dewan Brendan Dewan Matt Brooks Vincent Rey Eron Riley Johnny Williams	SP OL R DB DB OL R DB DB BB SP DB OB R	N.C. State East Carolina East Carolina East Carolina at Navy Rice Rice at Tennessee Georgia Tech Georgia Tech at North Carolina at North Carolina Clemson Clemson at Northwestern at Navy Northwestern	10-165 receiving & 2 TDS 3 FGs (28, 56 & 41) Duke 36:29 TOP, 0 TOS 12 tackles, 3.0 TFL, 1 INT, 1 FR 8 tackles, 1 FR 16-31, 188 yards & 2 TDs 16 tackles, 1 FR 7 tackles, 3.0 TFL, 2.0 sacks 30-218 rushing & 2 TDs Duke 41 points & 394 total yards 5-10, 90 yards 6 tackles, 1 INT 10 tackles, 0.5 TFL 3 FGs (27, 21 & 53 [GW w/:00/4th]) 11 tackles, 2.0 TFL, 4 PBUs 6-235 receiving & 4 TDs 11-135 receiving		Ben Humpheys Daniel Jones Joe Giles-Harris Daniel Jones Evan Lisle Mike Ramsay Bryon Fields Jr. Joe Giles-Harris Ben Humphreys Daniel Jones Dylan Singleton Jack Wohlabaugh Joe Giles Harris T.J. Rahming Chris Rumph II Deon Jackson	LB R LB ^{CO} R OL DB LB LB UB OL LB WR R R RB	Virginia Tech North Carolina North Carolina at Miami Northwestern Baylor at North Carolina at Virginia Northwestern Northwestern Baylor Georgia Tech Georgia Tech Georgia Tech Jo-162 rushing	16 tackles, 1.5 TFL 22-34, 240 yards & 1 TD + 2 rush TDs 16 tackles, 1.0 TFL 34-50, 316 yards & 3 TDs Duke 41 points & 538 total yards 5 tackles, 2.5 TFL, 1.0 sack, 2 OBH 4 tackles, INT return for TD 15 tackles, 3.5 TFL, 1.0 sack, 1 CF, 1 PBU 15 tackles; Duke allowed 7 points 16-22, 192 yards & 3 TDs 7 tackles, 1 FR, 1 CF, 1 PBU 4 knockdown blocks; Duke 40 points 15 tackles 4-91 receiving & 1 TD; 200th career catch 7 tackles, 4.0 TFL, 1.0 sack, 1 FR 3rd ACC player w/ 400+ AP yards 3-89 receiving & 1 TD + 6-152 KOR

	Kohy Ouancah	ID Vie	ainia To	ch	12 tackles O.E.s	oke 1 DDII 1 ED		Chandler Bivers	R Mia	ami	2 DPHs and 6 tackl	05
2019	,		ginia Te ginia Te		13 tackles, 0.5 sa Duke 5 points & 4			Chandler Rivers Todd Pelino		anni ami	2 PBUs and 6 tackl 1 FG (28) & 6 PATs	es
	Victor Dimukeje		orgia Te		6 tackles, 3.0 sag			Jordan Moore		tsburgh). 4 rec of 20+ vd
			racuse	CII	2 FGs (31 & 51)	JNS, I CI, E GDII		Darius Joiner		ke Fore		
	Damond Philyaw-Johnson	,	ke Fore	st	NCAA record 2 KC	Rs for TDs		14Riley Leonard		ke Fore	•	
	Chris Rumph II		ami		8 tackles, 3.5 sag			itiley Leonard	45 114		27 11/07/ 14/45 4 1/15	5, 1155 01 20
2020			ston Co	lleae	6 tackles, 3.5 sac		_	¹ Associated Press National L	ineman of	the We	ek	
	Charlie Ham		racuse		3 FGs (36, 45 & 2			² Sports Illustrated National				
	Isaiah Fisher-Smith		arlotte		1 blocked punt, 1			³ Sporting News National Pla				
			orgia Te	ch	6-264 punting (44.0)	•	20	4Walter Camp Foundation Na			Plaver of the Week	
			ami		7-312 punting (44			5Walter Camp Foundation Na				
2021	Mataeo Durant	RB Ch	arlotte		Broke Duke singl			⁶ Athlon Sports National Free	shman of t	he Weel	k	
					record; 29-255 r			[™] Walter Camp Foundation &				
					2-37 receiving; 29	2 all-purpose yo	ls.				Great 8" Performer of the We	ek
	¹¹ Porter Wilson	SP No	rth Card	olina A				9Manning Star of the Week	& O'Brien A	ward "	Great 8" Performer of the We	ek
	¹² Charlie Ham	SP No	rthwest	ern	12 pts.; 3-4 FGs, in	cluding 150 yard	er	¹⁰ Manning Star of the Week				
	DeWayne Carter	DL No	rthwest	ern	2 FF, 1 PBU, 1 QB h	urry and 3 tackl	es	"Ray's 8 Punter of the Weel	k by the Ra	ıy Guy <i>A</i>	Award	
			rthwest	ern	1 FF, 1 INT and 7 t	ackles		12'Star of the Week' by the Pale	m Beach Sp	orts Cor	nmission Lou Groza Collegiate Pl	lacekicker Awar
	¹¹ Porter Wilson	SP Vir	ginia		5-234 punting (46.8)) with 150+ and 3 I	20	¹³ Paycom Jim Thorpe Award			ek	
	Jaylen Stinson		tsburgh	1	7 KOR for 195 yds		_	¹⁴ Manning Award Quarterba	ck of the W	leek		
2022	¹³ Jaylen Stinson		rthwest	ern	1 FF, 1 PBU and 11							
	Jacob Monk		ginia		Duke 38 points, 26 first	downs & 377 total ya	rds					
	^{4, 13} Brandon Johnson	DB Mi	ami		2 TFL, 2 sacks, 1 CF, 1	INT for TD & 9 tackl	les					
۸۲۲	Player of the Week	,		Dof	ensive Lineman Sel	actions Sasse	\n	Steve Slayden	1984-87	3	Defensive Lineman Selec	etions Caroo
				1.	Dick Biddle	1968	ווע 2	Roger Boone	1987-89	3	Keith Stoneback	
	all Selections, Seas		-	1.	Michael Tauiliili	2008	2	Dave Brown	1989-91	3	Mike Junkin	1972-74 1984-87
	Clarkston Hines	1989	5	_	Michael Idullilli	2000		Ray Farmer	1992-95	3	Michael Tauiliili	2005-08
	Ernie Jackson	1971	4	Lin	hacker Calcation	. Caaaan		Sims Lenhardt	1996-99	3	Victor Dimukeje	2003-06
	Jamison Crowder	2013	4		ebacker Selections		1	Scottie Montgomery	1996-99	3	victor billiukeje	2011-20
	Daniel Jones	2016	4	1.	Kelby Brown	2013	3	Brendan Dewan	2002-05	3	Linebacker Coloctions	Caraar
	Tony Benjamin	1973	3					Thaddeus Lewis	2006-09	3	Linebacker Selections,	
	Billy Bryan	1975	3		ensive Back Selec			Vincent Rey	2006-09	3	1. Kelby Brown	2010-15
	Ben Bennett	1980	3	1	Ernie Jackson	1971	3	Sean Renfree	2009-12	3	Joe Giles-Harris	2016-18
	Clarkston Hines	1987 1988	3	2.	Bill Hanenberg	1972	2	Kelby Brown	2010-15	3		_
							_					nns Career
	Roger Boone				Jeff Christopher	1974	2	•			Defensive Back Selecti	
	Kelby Brown	2013	3		Ray Farmer	1994	2	Joe Giles-Harris	2015-18	3	1. Jeremy Cash	
	Kelby Brown	2013	3					•			Jeremy Cash Ernie Jackson	2013-15 1969-71
Offei	Kelby Brown nsive Lineman Selec	2013 tions, Se	3 ason	_	Ray Farmer Jeremy Cash	1994 2014	2	Joe Giles-Harris Porter Wilson	2015-18 2019-23	3	Jeremy Cash Ernie Jackson Bill Hanenberg	2013-15 1969-71 1970-72
Offei	Kelby Brown nsive Lineman Selec Billy Bryan	2013 tions, Se 1975	3 ason 3	•	Ray Farmer Jeremy Cash cialist Selections,	1994 2014 Season	2 2	Joe Giles-Harris Porter Wilson Offensive Lineman Sele	2015-18 2019-23 ctions, Ca	3 3 areer	1. Jeremy Cash 2. Ernie Jackson Bill Hanenberg Ray Farmer	2013-15 1969-71 1970-72
Offei 1.	Kelby Brown nsive Lineman Selec Billy Bryan Clarkston Hines	2013 tions, Se 1975 1987	3 ason 3 3	Spe 1.	Ray Farmer Jeremy Cash cialist Selections, Sims Lenhardt	1994 2014 • Season 1998	2 2 2	Joe Giles-Harris Porter Wilson Offensive Lineman Sele 1. Billy Bryan	2015-18 2019-23 ctions, Ca 1973-76	3 3 areer 4	Jeremy Cash Ernie Jackson Bill Hanenberg Ray Farmer Rich Searl	2013-15 1969-71 1970-72 1992-95 1969-71
Offei 1.	Kelby Brown nsive Lineman Select Billy Bryan Clarkston Hines Wes Chesson	2013 tions, Se 1975 1987 1970	3 ason 3 3 2	•	Ray Farmer Jeremy Cash cialist Selections, Sims Lenhardt Jamison Crowder	1994 2014 , Season 1998 2013	2 2 2 2	Joe Giles-Harris Porter Wilson Offensive Lineman Sele 1. Billy Bryan Clarkston Hines	2015-18 2019-23 ctions, Ca 1973-76 1986-89	3 3 areer 4 4	Jeremy Cash Ernie Jackson Bill Hanenberg Ray Farmer Rich Searl Jeff Christopher	2013-15 1969-71 1970-72 1992-95 1969-71 1973-74
Offer 1.	Kelby Brown nsive Lineman Select Billy Bryan Clarkston Hines Wes Chesson Robert Oxendine	2013 tions, Se 1975 1987 1970 1981	3 2 3 3 2 2	•	Ray Farmer Jeremy Cash cialist Selections, Sims Lenhardt	1994 2014 • Season 1998	2 2 2	Joe Giles-Harris Porter Wilson Offensive Lineman Sele 1. Billy Bryan Clarkston Hines 3. Wes Chesson	2015-18 2019-23 ctions, Ca 1973-76 1986-89 1968-70	3 3 areer 4 4 4 3	1. Jeremy Cash 2. Ernie Jackson Bill Hanenberg Ray Farmer 5. Rich Searl Jeff Christopher Terrell Smith	2013-15 1969-71 1970-72 1992-95 1969-71 1973-74 2000-03
Offer 1.	Kelby Brown nsive Lineman Select Billy Bryan Clarkston Hines Wes Chesson Robert Oxendine Chris Castor	2013 tions, Se 1975 1987 1970 1981 1982	3 3 3 2 2 2	1.	Ray Farmer Jeremy Cash cialist Selections, Sims Lenhardt Jamison Crowder DeVon Edwards	1994 2014 • Season 1998 2013 2015	2 2 2 2	Joe Giles-Harris Porter Wilson Offensive Lineman Sele 1. Billy Bryan Clarkston Hines 3. Wes Chesson Robert Oxendine	2015-18 2019-23 ctions, Ca 1973-76 1986-89 1968-70 1979-82	3 3 areer 4 4 4 3 3	Jeremy Cash Ernie Jackson Bill Hanenberg Ray Farmer Rich Searl Jeff Christopher Terrell Smith Brendan Dewan	2013-15 1969-71 1970-72 1992-95 1969-71 1973-74 2000-03 2002-05
Offer 1.	Kelby Brown nsive Lineman Select Billy Bryan Clarkston Hines Wes Chesson Robert Oxendine Chris Castor Mark Militello	2013 tions, Se 1975 1987 1970 1981 1982 1983	3 3 3 2 2 2 2 2	1.	Ray Farmer Jeremy Cash cialist Selections, Sims Lenhardt Jamison Crowder DeVon Edwards kie Selections, Se	1994 2014 • Season 1998 2013 2015	2 2 2 2 2	Joe Giles-Harris Porter Wilson Offensive Lineman Sele 1. Billy Bryan Clarkston Hines 3. Wes Chesson Robert Oxendine Mark Militello	2015-18 2019-23 ctions, Ca 1973-76 1986-89 1968-70 1979-82 1981-83	3 3 areer 4 4 4 3 3 3	1. Jeremy Cash 2. Ernie Jackson Bill Hanenberg Ray Farmer 5. Rich Searl Jeff Christopher Terrell Smith Brendan Dewan Vincent Rey	2013-15 1969-71 1970-72 1992-95 1969-71 1973-74 2000-03 2002-05 2006-09
Offer 1. 3.	Kelby Brown nsive Lineman Select Billy Bryan Clarkston Hines Wes Chesson Robert Oxendine Chris Castor Mark Militello Chris Port	2013 tions, Se 1975 1987 1970 1981 1982 1983 1989	3 3 3 2 2 2 2 2 2	1. Roo	Ray Farmer Jeremy Cash cialist Selections, Sims Lenhardt Jamison Crowder DeVon Edwards kie Selections, Se Daniel Jones	1994 2014 Season 1998 2013 2015 Pason 2016	2 2 2 2 4	Joe Giles-Harris Porter Wilson Offensive Lineman Sele 1. Billy Bryan Clarkston Hines 3. Wes Chesson Robert Oxendine Mark Militello Chris Port	2015-18 2019-23 ctions, Ca 1973-76 1986-89 1968-70 1979-82 1981-83 1986-89	3 3 areer 4 4 3 3 3 3	Jeremy Cash Ernie Jackson Bill Hanenberg Ray Farmer Rich Searl Jeff Christopher Terrell Smith Brendan Dewan	2013-15 1969-71 1970-72 1992-95 1969-71 1973-74 2000-03 2002-05
Offei 1.	Kelby Brown nsive Lineman Select Billy Bryan Clarkston Hines Wes Chesson Robert Oxendine Chris Castor Mark Militello Chris Port Mike Hart	2013 tions, Se 1975 1987 1970 1981 1982 1983 1989 2001	3 3 3 2 2 2 2 2 2 2	1. Roo	Ray Farmer Jeremy Cash cialist Selections, Sims Lenhardt Jamison Crowder DeVon Edwards kie Selections, Se Daniel Jones Tony Benjamin	1994 2014 Season 1998 2013 2015 eason 2016 1973	2 2 2 2 4 3	Joe Giles-Harris Porter Wilson Offensive Lineman Sele 1. Billy Bryan Clarkston Hines 3. Wes Chesson Robert Oxendine Mark Militello Chris Port 7. Ken Bombard	2015-18 2019-23 ctions, Ca 1973-76 1986-89 1968-70 1979-82 1981-83 1986-89 1967-69	3 3 areer 4 4 3 3 3 3 3 2	Jeremy Cash Ernie Jackson Bill Hanenberg Ray Farmer Rich Searl Jeff Christopher Terrell Smith Brendan Dewan Vincent Rey Deondre Singleton	2013-15 1969-71 1970-72 1992-95 1969-71 1973-74 2000-03 2002-05 2006-09 2013-16
Offei 1.	Kelby Brown nsive Lineman Select Billy Bryan Clarkston Hines Wes Chesson Robert Oxendine Chris Castor Mark Militello Chris Port	2013 tions, Se 1975 1987 1970 1981 1982 1983 1989	3 3 3 2 2 2 2 2 2	1. Roo	Ray Farmer Jeremy Cash cialist Selections, Sims Lenhardt Jamison Crowder DeVon Edwards kie Selections, Se Daniel Jones Tony Benjamin Troy Slade	1994 2014 Season 1998 2013 2015 eason 2016 1973 1973	2 2 2 2 2 2 4 3 2	Joe Giles-Harris Porter Wilson Offensive Lineman Sele 1. Billy Bryan Clarkston Hines 3. Wes Chesson Robert Oxendine Mark Militello Chris Port 7. Ken Bombard Dale Grimes	2015-18 2019-23 ctions, Ca 1973-76 1986-89 1968-70 1979-82 1981-83 1986-89 1967-69 1970-72	3 3 areer 4 4 3 3 3 3 2 2	1. Jeremy Cash 2. Ernie Jackson Bill Hanenberg Ray Farmer 5. Rich Searl Jeff Christopher Terrell Smith Brendan Dewan Vincent Rey Deondre Singleton Specialist Selections, (2013-15 1969-71 1970-72 1992-95 1969-71 1973-74 2000-03 2002-05 2006-09 2013-16
Offei 1. 3.	Kelby Brown nsive Lineman Select Billy Bryan Clarkston Hines Wes Chesson Robert Oxendine Chris Castor Mark Militello Chris Port Mike Hart Cooper Helfet	2013 tions, Se 1975 1987 1970 1981 1982 1983 1989 2001 2010	3 3 3 2 2 2 2 2 2 2 2	1. Roo	Ray Farmer Jeremy Cash cialist Selections, Sims Lenhardt Jamison Crowder DeVon Edwards kie Selections, Se Daniel Jones Tony Benjamin Troy Slade Ned Gonet	1994 2014 Season 1998 2013 2015 eason 2016 1973 1973 1977	2 2 2 2 2 2 2 2 2 2 2	Joe Giles-Harris Porter Wilson Offensive Lineman Sele 1. Billy Bryan Clarkston Hines 3. Wes Chesson Robert Oxendine Mark Militello Chris Port 7. Ken Bombard Dale Grimes Chris Castor	2015-18 2019-23 ctions, Ca 1973-76 1986-89 1968-70 1979-82 1981-83 1986-89 1967-69 1970-72	3 3 3 areer 4 4 3 3 3 3 3 2 2 2	Jeremy Cash Ernie Jackson Bill Hanenberg Ray Farmer Rich Searl Jeff Christopher Terrell Smith Brendan Dewan Vincent Rey Deondre Singleton Specialist Selections, (2013-15 1969-71 1970-72 1992-95 1969-71 1973-74 2000-03 2002-05 2006-09 2013-16 2areer 1996-99
Offer 1.	Kelby Brown nsive Lineman Select Billy Bryan Clarkston Hines Wes Chesson Robert Oxendine Chris Castor Mark Militello Chris Port Mike Hart Cooper Helfet	2013 tions, Se 1975 1987 1970 1981 1982 1983 1989 2001 2010	3 3 3 2 2 2 2 2 2 2 2 2 2	1. Roo	Ray Farmer Jeremy Cash cialist Selections, Sims Lenhardt Jamison Crowder DeVon Edwards kie Selections, Se Daniel Jones Tony Benjamin Troy Slade Ned Gonet Steve Slayden	1994 2014 Season 1998 2013 2015 eason 2016 1973 1973 1977 1984	2 2 2 2 2 2 2 2 2 2 2 2	Joe Giles-Harris Porter Wilson Offensive Lineman Sele 1. Billy Bryan Clarkston Hines 3. Wes Chesson Robert Oxendine Mark Militello Chris Port 7. Ken Bombard Dale Grimes Chris Castor Paul Constantino	2015-18 2019-23 ctions, Ca 1973-76 1986-89 1968-70 1979-82 1981-83 1986-89 1967-69 1970-72 1978-82 1983-86	3 3 3 3 4 4 4 3 3 3 3 3 2 2 2 2	Jeremy Cash Ernie Jackson Bill Hanenberg Ray Farmer Rich Searl Jeff Christopher Terrell Smith Brendan Dewan Vincent Rey Deondre Singleton Specialist Selections, (1) Sims Lenhardt Jamison Crowder	2013-15 1969-71 1970-72 1992-95 1969-71 1973-74 2000-03 2002-05 2006-09 2013-16 2areer 1996-99 2011-14
Offer 1.	Kelby Brown nsive Lineman Select Billy Bryan Clarkston Hines Wes Chesson Robert Oxendine Chris Castor Mark Militello Chris Port Mike Hart Cooper Helfet nsive Back Selectio Roger Boone	2013 tions, Se 1975 1987 1970 1981 1982 1983 1989 2001 2010 ons, Seas	3 3 3 2 2 2 2 2 2 2 2 2 2 3	1. Roo	Ray Farmer Jeremy Cash cialist Selections, Sims Lenhardt Jamison Crowder DeVon Edwards kie Selections, Se Daniel Jones Tony Benjamin Troy Slade Ned Gonet	1994 2014 Season 1998 2013 2015 eason 2016 1973 1973 1977	2 2 2 2 2 2 2 2 2 2 2	Joe Giles-Harris Porter Wilson Offensive Lineman Sele 1. Billy Bryan Clarkston Hines 3. Wes Chesson Robert Oxendine Mark Militello Chris Port 7. Ken Bombard Dale Grimes Chris Castor Paul Constantino Mike Hart	2015-18 2019-23 ctions, Ca 1973-76 1986-89 1968-70 1979-82 1981-83 1986-89 1967-69 1970-72 1978-82 1983-86 1998-01	3 3 3 1 1 1 4 4 3 3 3 3 2 2 2 2 2 2	Jeremy Cash Ernie Jackson Bill Hanenberg Ray Farmer Rich Searl Jeff Christopher Terrell Smith Brendan Dewan Vincent Rey Deondre Singleton Specialist Selections, (1) Sims Lenhardt Jamison Crowder DeVon Edwards	2013-15 1969-71 1970-72 1992-95 1969-71 1973-74 2000-03 2002-05 2006-09 2013-16 Career 1996-99 2011-14 2013-16
Offer 1. 3. Offer 1. 2.	Kelby Brown nsive Lineman Select Billy Bryan Clarkston Hines Wes Chesson Robert Oxendine Chris Castor Mark Militello Chris Port Mike Hart Cooper Helfet nsive Back Selectio Roger Boone Leo Hart	2013 tions, Se 1975 1987 1970 1981 1982 1983 1989 2001 2010 ons, Seas 1988 1969	3 ason 3 2 2 2 2 2 2 2 2 3 5on 3 2	1. Root 1. 2. 3.	Ray Farmer Jeremy Cash cialist Selections, Sims Lenhardt Jamison Crowder DeVon Edwards kie Selections, Se Daniel Jones Tony Benjamin Troy Slade Ned Gonet Steve Slayden Mike Schneider	1994 2014 Season 1998 2013 2015 eason 2016 1973 1973 1977 1984 2003	2 2 2 2 2 2 2 2 2 2 2 2	Joe Giles-Harris Porter Wilson Offensive Lineman Sele 1. Billy Bryan Clarkston Hines 3. Wes Chesson Robert Oxendine Mark Militello Chris Port 7. Ken Bombard Dale Grimes Chris Castor Paul Constantino Mike Hart Cooper Helfet	2015-18 2019-23 ctions, Ca 1973-76 1986-89 1968-70 1979-82 1981-83 1986-89 1967-69 1970-72 1978-82 1983-86 1998-01 2010-11	3 3 3 3 4 4 3 3 3 3 2 2 2 2 2 2 2	Jeremy Cash Ernie Jackson Bill Hanenberg Ray Farmer Rich Searl Jeff Christopher Terrell Smith Brendan Dewan Vincent Rey Deondre Singleton Specialist Selections, (1) Sims Lenhardt Jamison Crowder DeVon Edwards Porter Wilson	2013-15 1969-71 1970-72 1992-95 1969-71 1973-74 2000-03 2002-05 2006-09 2013-16 Career 1996-99 2011-14 2013-16
Offer 1. 2.	Kelby Brown nsive Lineman Select Billy Bryan Clarkston Hines Wes Chesson Robert Oxendine Chris Castor Mark Militello Chris Port Mike Hart Cooper Helfet nsive Back Selectio Roger Boone Leo Hart Leo Hart	2013 tions, Se 1975 1987 1970 1981 1982 1983 1989 2001 2010 ons, Seas 1988 1969 1970	3 ason 3 2 2 2 2 2 2 2 3 5 5 7 2 2 2 2 2 2 2 2 2 2 2 2 2 2 2 2 2	1. Root 1. 2. 3.	Ray Farmer Jeremy Cash cialist Selections, Sims Lenhardt Jamison Crowder DeVon Edwards kie Selections, Se Daniel Jones Tony Benjamin Troy Slade Ned Gonet Steve Slayden Mike Schneider	1994 2014 Season 1998 2013 2015 eason 2016 1973 1977 1984 2003	2 2 2 2 2 2 2 2 2 2 2 2	Joe Giles-Harris Porter Wilson Offensive Lineman Sele 1. Billy Bryan Clarkston Hines 3. Wes Chesson Robert Oxendine Mark Militello Chris Port 7. Ken Bombard Dale Grimes Chris Castor Paul Constantino Mike Hart	2015-18 2019-23 ctions, Ca 1973-76 1986-89 1968-70 1979-82 1981-83 1986-89 1967-69 1970-72 1978-82 1983-86 1998-01	3 3 3 1 1 1 4 4 3 3 3 3 2 2 2 2 2 2	Jeremy Cash Ernie Jackson Bill Hanenberg Ray Farmer Rich Searl Jeff Christopher Terrell Smith Brendan Dewan Vincent Rey Deondre Singleton Specialist Selections, (1) Sims Lenhardt Jamison Crowder DeVon Edwards Porter Wilson 4. John Krueger	2013-15 1969-71 1970-72 1992-95 1969-71 1973-74 2000-03 2002-05 2006-09 2013-16 2019-99 2011-14 2013-16 2019-23 1993-96
Offer 1	Kelby Brown nsive Lineman Select Billy Bryan Clarkston Hines Wes Chesson Robert Oxendine Chris Castor Mark Militello Chris Port Mike Hart Cooper Helfet nsive Back Selectio Roger Boone Leo Hart Leo Hart Steve Jones	2013 tions, Se 1975 1987 1970 1981 1982 1983 1989 2001 2010 ons, Seas 1988 1969 1970 1970	3 ason 3 2 2 2 2 2 2 2 2 2 2 2 2 2 2 2 2 2 2	1. Root 1. 2. 3. Ove 1.	Ray Farmer Jeremy Cash cialist Selections, Sims Lenhardt Jamison Crowder DeVon Edwards kie Selections, Se Daniel Jones Tony Benjamin Troy Slade Ned Gonet Steve Slayden Mike Schneider crall Selections, Ca	1994 2014 Season 1998 2013 2015 eason 2016 1973 1977 1984 2003 areer 1986-89	2 2 2 2 2 2 2 2 2 2 2 2 2 2 2 2 2 2 2	Joe Giles-Harris Porter Wilson Offensive Lineman Sele 1. Billy Bryan Clarkston Hines 3. Wes Chesson Robert Oxendine Mark Militello Chris Port 7. Ken Bombard Dale Grimes Chris Castor Paul Constantino Mike Hart Cooper Helfet Perry Simmons	2015-18 2019-23 1973-76 1986-89 1968-70 1979-82 1981-83 1986-89 1967-69 1970-72 1978-82 1983-86 1998-01 2010-13	3 3 3 4 4 4 3 3 3 3 2 2 2 2 2 2 2 2	Jeremy Cash Ernie Jackson Bill Hanenberg Ray Farmer Rich Searl Jeff Christopher Terrell Smith Brendan Dewan Vincent Rey Deondre Singleton Specialist Selections, (1) Sims Lenhardt Jamison Crowder DeVon Edwards Porter Wilson John Krueger Scottie Montgomery	2013-15 1969-71 1970-72 1992-95 1969-71 1973-74 2000-03 2002-05 2006-09 2013-16 2013-16 2019-23 1993-96 1996-99
Offer 1	Kelby Brown nsive Lineman Select Billy Bryan Clarkston Hines Wes Chesson Robert Oxendine Chris Castor Mark Militello Chris Port Mike Hart Cooper Helfet nsive Back Selectio Roger Boone Leo Hart Leo Hart Steve Jones Mike Dunn	2013 tions, Se 1975 1987 1970 1981 1982 1983 1989 2001 2010 ons, Seas 1988 1969 1970 1970	3 3 3 2 2 2 2 2 2 2 2 2 2 2 2 2 2 2 2 2	1. Root 1. 2. 3.	Ray Farmer Jeremy Cash cialist Selections, Sims Lenhardt Jamison Crowder DeVon Edwards kie Selections, Se Daniel Jones Tony Benjamin Troy Slade Ned Gonet Steve Slayden Mike Schneider erall Selections, Ca Clarkston Hines Ben Bennett	1994 2014 Season 1998 2013 2015 Pason 2016 1973 1977 1984 2003 Pareer 1986-89 1980-83	2 2 2 2 2 2 2 2 9 7	Joe Giles-Harris Porter Wilson Offensive Lineman Sele 1. Billy Bryan Clarkston Hines 3. Wes Chesson Robert Oxendine Mark Militello Chris Port 7. Ken Bombard Dale Grimes Chris Castor Paul Constantino Mike Hart Cooper Helfet Perry Simmons Offensive Back Selecti	2015-18 2019-23 1973-76 1986-89 1968-70 1979-82 1981-83 1986-89 1967-69 1970-72 1978-82 1983-86 1998-01 2010-11 2010-13	3 3 3 3 3 3 3 2 2 2 2 2 2 2 2	Jeremy Cash Ernie Jackson Bill Hanenberg Ray Farmer Rich Searl Jeff Christopher Terrell Smith Brendan Dewan Vincent Rey Deondre Singleton Specialist Selections, (1) Sims Lenhardt Jamison Crowder DeVon Edwards Porter Wilson John Krueger Scottie Montgomery Will Snyderwine	2013-15 1969-71 1970-72 1992-95 1969-71 1973-74 2000-03 2002-05 2006-09 2013-16 2013-16 2019-23 1993-96 1996-99 2009-11
Offer 1. 3. Offer 1. 2.	Kelby Brown nsive Lineman Select Billy Bryan Clarkston Hines Wes Chesson Robert Oxendine Chris Castor Mark Militello Chris Port Mike Hart Cooper Helfet nsive Back Selectio Roger Boone Leo Hart Leo Hart Steve Jones Mike Dunn Ben Bennett	2013 tions, Se 1975 1987 1970 1981 1982 1983 1989 2001 2010 ons, Seas 1988 1969 1970 1970 1976 1980	3 3 3 2 2 2 2 2 2 2 2 2 2 2 2 2 2 2 2 2	1. Root 1. 2. 3. Ove 1.	Ray Farmer Jeremy Cash cialist Selections, Sims Lenhardt Jamison Crowder DeVon Edwards kie Selections, Se Daniel Jones Tony Benjamin Troy Slade Ned Gonet Steve Slayden Mike Schneider erall Selections, Ca Clarkston Hines Ben Bennett Jamison Crowder	1994 2014 Season 1998 2013 2015 eason 2016 1973 1977 1984 2003 areer 1986-89	2 2 2 2 2 2 2 2 2 9 7 7 7	Joe Giles-Harris Porter Wilson Offensive Lineman Sele 1. Billy Bryan Clarkston Hines 3. Wes Chesson Robert Oxendine Mark Militello Chris Port 7. Ken Bombard Dale Grimes Chris Castor Paul Constantino Mike Hart Cooper Helfet Perry Simmons Offensive Back Selecti 1. Ben Bennett	2015-18 2019-23 1973-76 1986-89 1968-70 1979-82 1981-83 1986-89 1970-72 1978-82 1983-86 1998-01 2010-11 2010-13	3 3 3 3 3 3 3 2 2 2 2 2 2 2 2 2	1. Jeremy Cash 2. Ernie Jackson Bill Hanenberg Ray Farmer 5. Rich Searl Jeff Christopher Terrell Smith Brendan Dewan Vincent Rey Deondre Singleton Specialist Selections, (1) 1. Sims Lenhardt Jamison Crowder DeVon Edwards Porter Wilson 4. John Krueger Scottie Montgomery Will Snyderwine Ross Martin	2013-15 1969-71 1970-72 1992-95 1969-71 1973-74 2000-03 2002-05 2006-09 2013-16 2013-16 2019-23 1993-96 1996-99 2009-11 2012-15
Offer 1. 3. Offer 1. 2.	Kelby Brown nsive Lineman Select Billy Bryan Clarkston Hines Wes Chesson Robert Oxendine Chris Castor Mark Militello Chris Port Mike Hart Cooper Helfet nsive Back Selectio Roger Boone Leo Hart Leo Hart Steve Jones Mike Dunn Ben Bennett Ben Bennett	2013 tions, Se 1975 1987 1970 1981 1982 1983 1989 2001 2010 ons, Seas 1988 1969 1970 1970 1976 1980 1982	3 3 3 2 2 2 2 2 2 2 2 2 2 2 2 2 2 2 2 2	1. Root 1. 2. 3. Ove 1.	Ray Farmer Jeremy Cash cialist Selections, Sims Lenhardt Jamison Crowder DeVon Edwards kie Selections, Se Daniel Jones Tony Benjamin Troy Slade Ned Gonet Steve Slayden Mike Schneider crall Selections, Ca Clarkston Hines Ben Bennett Jamison Crowder Daniel Jones	1994 2014 Season 1998 2013 2015 Pason 2016 1973 1977 1984 2003 Pareer 1986-89 1980-83 2011-14 2016-18	2 2 2 2 2 2 2 2 2 2 2 7 7 7 6	Joe Giles-Harris Porter Wilson Offensive Lineman Sele 1. Billy Bryan Clarkston Hines 3. Wes Chesson Robert Oxendine Mark Militello Chris Port 7. Ken Bombard Dale Grimes Chris Castor Paul Constantino Mike Hart Cooper Helfet Perry Simmons Offensive Back Selecti 1. Ben Bennett 2. Leo Hart	2015-18 2019-23 1973-76 1986-89 1968-70 1979-82 1981-83 1986-89 1970-76 1978-82 1983-86 1998-01 2010-11 2010-13 ons, Care 1980-83	3 3 3 3 3 3 3 2 2 2 2 2 2 2 2 2 2	Jeremy Cash Ernie Jackson Bill Hanenberg Ray Farmer Rich Searl Jeff Christopher Terrell Smith Brendan Dewan Vincent Rey Deondre Singleton Specialist Selections, (1) Sims Lenhardt Jamison Crowder DeVon Edwards Porter Wilson John Krueger Scottie Montgomery Will Snyderwine	2013-15 1969-71 1970-72 1992-95 1969-71 1973-74 2000-03 2002-05 2006-09 2013-16 2013-16 2019-23 1993-96 1996-99 2009-11
Offer 1. 3. Offer 1. 2.	Kelby Brown nsive Lineman Select Billy Bryan Clarkston Hines Wes Chesson Robert Oxendine Chris Castor Mark Militello Chris Port Mike Hart Cooper Helfet nsive Back Selectio Roger Boone Leo Hart Steve Jones Mike Dunn Ben Bennett Ben Bennett Ben Bennett	2013 tions, Se 1975 1987 1970 1981 1982 1983 1989 2001 2010 ons, Seas 1969 1970 1976 1980 1982 1983	3 3 3 2 2 2 2 2 2 2 2 2 2 2 2 2 2 2 2 2	1. Roo 1. 2. 3. Ove 1. 2. 4. 5.	Ray Farmer Jeremy Cash cialist Selections, Sims Lenhardt Jamison Crowder DeVon Edwards kie Selections, Se Daniel Jones Tony Benjamin Troy Slade Ned Gonet Steve Slayden Mike Schneider crall Selections, Ca Clarkston Hines Ben Bennett Jamison Crowder Daniel Jones Leo Hart	1994 2014 Season 1998 2013 2015 Pason 2016 1973 1977 1984 2003 Pareer 1986-89 1980-83 2011-14 2016-18 1968-70	2 2 2 2 2 4 3 2 2 2 2 2 9 7 7 6 6 5 5	Joe Giles-Harris Porter Wilson Offensive Lineman Sele 1. Billy Bryan Clarkston Hines 3. Wes Chesson Robert Oxendine Mark Militello Chris Port 7. Ken Bombard Dale Grimes Chris Castor Paul Constantino Mike Hart Cooper Helfet Perry Simmons Offensive Back Selecti 1. Ben Bennett 2. Leo Hart 3. Steve Jones	2015-18 2019-23 1973-76 1986-89 1968-70 1979-82 1981-83 1986-89 1970-76 1978-82 1983-86 1998-01 2010-13 2010-13 1980-83 1986-80 1998-70	3 3 3 3 3 3 3 3 2 2 2 2 2 2 2 2 2 2 2 2	1. Jeremy Cash 2. Ernie Jackson Bill Hanenberg Ray Farmer 5. Rich Searl Jeff Christopher Terrell Smith Brendan Dewan Vincent Rey Deondre Singleton Specialist Selections, (1) 1. Sims Lenhardt Jamison Crowder DeVon Edwards Porter Wilson 4. John Krueger Scottie Montgomery Will Snyderwine Ross Martin	2013-15 1969-71 1970-72 1992-95 1969-71 1973-74 2000-03 2002-05 2006-09 2013-16 2013-16 2019-23 1993-96 1996-99 2009-11 2012-15
Offer 1. 3. Offer 1. 2.	Kelby Brown nsive Lineman Select Billy Bryan Clarkston Hines Wes Chesson Robert Oxendine Chris Castor Mark Militello Chris Port Mike Hart Cooper Helfet nsive Back Selectio Roger Boone Leo Hart Leo Hart Steve Jones Mike Dunn Ben Bennett Ben Bennett Ben Bennett Ben Bennett Anthony Dilweg	2013 tions, Se 1975 1987 1970 1981 1982 1983 1989 2001 2010 ons, Seas 1988 1969 1970 1976 1980 1982 1983 1988	3 3 3 2 2 2 2 2 2 2 2 2 2 2 2 2 2 2 2 2	1. Rooo 1. 2. 3. Ove 1. 2. 4.	Ray Farmer Jeremy Cash cialist Selections, Sims Lenhardt Jamison Crowder DeVon Edwards kie Selections, Se Daniel Jones Tony Benjamin Troy Slade Ned Gonet Steve Slayden Mike Schneider erall Selections, Ca Clarkston Hines Ben Bennett Jamison Crowder Daniel Jones Leo Hart Ernie Jackson	1994 2014 Season 1998 2013 2015 Pason 2016 1973 1977 1984 2003 Pareer 1986-89 1980-83 2011-14 2016-18 1968-70 1969-71	2 2 2 2 2 2 9 7 7 6 5 5 4	Joe Giles-Harris Porter Wilson Offensive Lineman Sele 1. Billy Bryan Clarkston Hines 3. Wes Chesson Robert Oxendine Mark Militello Chris Port 7. Ken Bombard Dale Grimes Chris Castor Paul Constantino Mike Hart Cooper Helfet Perry Simmons Offensive Back Selecti 1. Ben Bennett 2. Leo Hart 3. Steve Jones 4. Mike Dunn	2015-18 2019-23 1973-76 1986-89 1968-70 1979-82 1981-83 1986-89 1970-72 1978-82 1983-86 2010-11 2010-13 2010-13 2010-13 1980-83 1968-70 1970-72	3 3 3 3 3 3 3 3 2 2 2 2 2 2 2 2 2 2 2 2	1. Jeremy Cash 2. Ernie Jackson Bill Hanenberg Ray Farmer 5. Rich Searl Jeff Christopher Terrell Smith Brendan Dewan Vincent Rey Deondre Singleton Specialist Selections, (1) 1. Sims Lenhardt Jamison Crowder DeVon Edwards Porter Wilson 4. John Krueger Scottie Montgomery Will Snyderwine Ross Martin	2013-15 1969-71 1970-72 1992-95 1969-71 1973-74 2000-03 2002-05 2006-09 2013-16 2013-16 2019-23 1993-96 1996-99 2009-11 2012-15
Offer 1. 3. Offer 1. 2.	Kelby Brown nsive Lineman Select Billy Bryan Clarkston Hines Wes Chesson Robert Oxendine Chris Castor Mark Militello Chris Port Mike Hart Cooper Helfet nsive Back Selectio Roger Boone Leo Hart Leo Hart Steve Jones Mike Dunn Ben Bennett Ben Bennett Ben Bennett Anthony Dilweg Randy Cuthbert	2013 tions, Se 1975 1987 1970 1981 1982 1983 1989 2001 2010 ons, Seas 1988 1969 1970 1970 1976 1980 1982 1983 1988 1989	3 3 3 2 2 2 2 2 2 2 2 2 2 2 2 2 2 2 2 2	1. Roo 1. 2. 3. Ove 1. 2. 4. 5.	Ray Farmer Jeremy Cash cialist Selections, Sims Lenhardt Jamison Crowder DeVon Edwards kie Selections, Se Daniel Jones Tony Benjamin Troy Slade Ned Gonet Steve Slayden Mike Schneider crall Selections, Ca Clarkston Hines Ben Bennett Jamison Crowder Daniel Jones Leo Hart Ernie Jackson Steve Jones	1994 2014 Season 1998 2013 2015 Pason 2016 1973 1973 1977 1984 2003 Pareer 1986-89 1980-83 2011-14 2016-18 1968-70 1969-71 1970-72	2 2 2 2 2 4 3 2 2 2 2 2 9 7 7 7 6 5 5 4 4	Joe Giles-Harris Porter Wilson Offensive Lineman Sele 1. Billy Bryan Clarkston Hines 3. Wes Chesson Robert Oxendine Mark Militello Chris Port 7. Ken Bombard Dale Grimes Chris Castor Paul Constantino Mike Hart Cooper Helfet Perry Simmons Offensive Back Selecti 1. Ben Bennett 2. Leo Hart 3. Steve Jones 4. Mike Dunn Roger Boone	2015-18 2019-23 1973-76 1986-89 1968-70 1979-82 1981-83 1986-89 1970-72 1978-82 1983-86 2010-11 2010-13 2010-13 2010-13 1980-83 1980-83 1996-70 1970-72	3 3 3 3 3 3 3 3 2 2 2 2 2 2 2 2 2 2 2 2	1. Jeremy Cash 2. Ernie Jackson Bill Hanenberg Ray Farmer 5. Rich Searl Jeff Christopher Terrell Smith Brendan Dewan Vincent Rey Deondre Singleton Specialist Selections, (1) 1. Sims Lenhardt Jamison Crowder DeVon Edwards Porter Wilson 4. John Krueger Scottie Montgomery Will Snyderwine Ross Martin	2013-15 1969-71 1970-72 1992-95 1969-71 1973-74 2000-03 2002-05 2006-09 2013-16 2013-16 2019-23 1993-96 1996-99 2009-11 2012-15
Offer 1. 3. Offer 1. 2.	Kelby Brown nsive Lineman Select Billy Bryan Clarkston Hines Wes Chesson Robert Oxendine Chris Castor Mark Militello Chris Port Mike Hart Cooper Helfet nsive Back Selectio Roger Boone Leo Hart Leo Hart Steve Jones Mike Dunn Ben Bennett Ben Bennett Ben Bennett Ben Bennett Anthony Dilweg Randy Cuthbert Dave Brown	2013 tions, Se 1975 1987 1970 1981 1982 1983 1989 2001 2010 ons, Seas 1988 1969 1970 1976 1980 1982 1983 1988 1989	3 3 3 2 2 2 2 2 2 2 2 2 2 2 2 2 2 2 2 2	1. Roo 1. 2. 3. Ove 1. 2. 4. 5.	Ray Farmer Jeremy Cash cialist Selections, Sims Lenhardt Jamison Crowder DeVon Edwards kie Selections, Se Daniel Jones Tony Benjamin Troy Slade Ned Gonet Steve Slayden Mike Schneider crall Selections, Ca Clarkston Hines Ben Bennett Jamison Crowder Daniel Jones Leo Hart Ernie Jackson Steve Jones Billy Bryan	1994 2014 Season 1998 2013 2015 Pason 2016 1973 1973 1977 1984 2003 Pareer 1986-89 1980-83 2011-14 2016-18 1968-70 1969-71 1970-72 1973-76	2 2 2 2 2 4 3 2 2 2 2 2 2 9 7 7 7 6 5 5 4 4 4 4	Joe Giles-Harris Porter Wilson Offensive Lineman Sele 1. Billy Bryan Clarkston Hines 3. Wes Chesson Robert Oxendine Mark Militello Chris Port 7. Ken Bombard Dale Grimes Chris Castor Paul Constantino Mike Hart Cooper Helfet Perry Simmons Offensive Back Selecti 1. Ben Bennett 2. Leo Hart 3. Steve Jones 4. Mike Dunn Roger Boone Dave Brown	2015-18 2019-23 1973-76 1986-89 1968-70 1979-82 1981-83 1986-89 1970-72 1978-82 1998-80 12010-11 2010-13 2010-13 2010-72 1980-83 1996-70 1970-72 1975-78 1997-78 1998-91	3 3 3 3 3 3 3 2 2 2 2 2 2 2 2 2 2 2 2 2	1. Jeremy Cash 2. Ernie Jackson Bill Hanenberg Ray Farmer 5. Rich Searl Jeff Christopher Terrell Smith Brendan Dewan Vincent Rey Deondre Singleton Specialist Selections, (1) 1. Sims Lenhardt Jamison Crowder DeVon Edwards Porter Wilson 4. John Krueger Scottie Montgomery Will Snyderwine Ross Martin	2013-15 1969-71 1970-72 1992-95 1969-71 1973-74 2000-03 2002-05 2006-09 2013-16 2013-16 2019-23 1993-96 1996-99 2009-11 2012-15
Offer 1. 3. Offer 1. 2.	Kelby Brown nsive Lineman Select Billy Bryan Clarkston Hines Wes Chesson Robert Oxendine Chris Castor Mark Militello Chris Port Mike Hart Cooper Helfet nsive Back Selectio Roger Boone Leo Hart Leo Hart Steve Jones Mike Dunn Ben Bennett Ben Bennett Ben Bennett Ben Bennett Anthony Dilweg Randy Cuthbert Dave Brown Robert Baldwin	2013 tions, Se 1975 1987 1970 1981 1982 1983 1989 2001 2010 ons, Seas 1988 1969 1970 1976 1980 1982 1983 1988 1989 1991	3 3 3 2 2 2 2 2 2 2 2 2 2 2 2 2 2 2 2 2	1. Roo 1. 2. 3. Ove 1. 2. 4. 5.	Ray Farmer Jeremy Cash cialist Selections, Sims Lenhardt Jamison Crowder DeVon Edwards kie Selections, Se Daniel Jones Tony Benjamin Troy Slade Ned Gonet Steve Slayden Mike Schneider clarkston Hines Ben Bennett Jamison Crowder Daniel Jones Leo Hart Ernie Jackson Steve Jones Billy Bryan Mike Dunn	1994 2014 Season 1998 2013 2015 Pason 2016 1973 1973 1977 1984 2003 Pareer 1986-89 1980-83 2011-14 2016-18 1968-70 1969-71 1970-72 1973-76 1975-78	2 2 2 2 4 3 2 2 2 2 2 9 7 7 7 6 5 5 4 4 4 4 4 4	Joe Giles-Harris Porter Wilson Offensive Lineman Sele 1. Billy Bryan Clarkston Hines 3. Wes Chesson Robert Oxendine Mark Militello Chris Port 7. Ken Bombard Dale Grimes Chris Castor Paul Constantino Mike Hart Cooper Helfet Perry Simmons Offensive Back Selecti 1. Ben Bennett 2. Leo Hart 3. Steve Jones 4. Mike Dunn Roger Boone Dave Brown Thaddeus Lewis	2015-18 2019-23 1973-76 1986-89 1968-70 1979-82 1981-83 1986-89 1970-72 1978-82 1998-81 2010-13 2010-13 2010-13 1980-83 1968-70 1970-72 1975-78 1987-89 1989-91 2006-09	3 3 3 3 3 3 3 2 2 2 2 2 2 2 2 2 2 2 2 2	1. Jeremy Cash 2. Ernie Jackson Bill Hanenberg Ray Farmer 5. Rich Searl Jeff Christopher Terrell Smith Brendan Dewan Vincent Rey Deondre Singleton Specialist Selections, (1) 1. Sims Lenhardt Jamison Crowder DeVon Edwards Porter Wilson 4. John Krueger Scottie Montgomery Will Snyderwine Ross Martin	2013-15 1969-71 1970-72 1992-95 1969-71 1973-74 2000-03 2002-05 2006-09 2013-16 2013-16 2019-23 1993-96 1996-99 2009-11 2012-15
Offer 1. 3. Offer 1. 2.	Kelby Brown nsive Lineman Select Billy Bryan Clarkston Hines Wes Chesson Robert Oxendine Chris Castor Mark Militello Chris Port Mike Hart Cooper Helfet nsive Back Selectio Roger Boone Leo Hart Leo Hart Steve Jones Mike Dunn Ben Bennett Ben Bennett Ben Bennett Ben Bennett Ben Bennett Anthony Dilweg Randy Cuthbert Dave Brown Robert Baldwin Thaddeus Lewis	2013 tions, Se 1975 1987 1970 1981 1982 1983 1989 2001 2010 ons, Seas 1969 1970 1970 1976 1980 1988 1989 1991 1994 2009	3 3 2 2 2 2 2 2 2 2 2 2 2 2 2 2 2 2 2 2	1. Roo 1. 2. 3. Ove 1. 2. 4. 5.	Ray Farmer Jeremy Cash cialist Selections, Sims Lenhardt Jamison Crowder DeVon Edwards kie Selections, Se Daniel Jones Tony Benjamin Troy Slade Ned Gonet Steve Slayden Mike Schneider rall Selections, Ca Clarkston Hines Ben Bennett Jamison Crowder Daniel Jones Leo Hart Ernie Jackson Steve Jones Billy Bryan Mike Dunn Chris Port	1994 2014 Season 1998 2013 2015 Pason 2016 1973 1973 1977 1984 2003 Pareer 1986-89 1980-83 2011-14 2016-18 1968-70 1969-71 1970-72 1973-76 1975-78 1986-89	2 2 2 2 4 3 2 2 2 2 2 9 7 7 7 6 6 5 4 4 4 4 4 4 4 4 4	Joe Giles-Harris Porter Wilson Offensive Lineman Sele 1. Billy Bryan Clarkston Hines 3. Wes Chesson Robert Oxendine Mark Militello Chris Port 7. Ken Bombard Dale Grimes Chris Castor Paul Constantino Mike Hart Cooper Helfet Perry Simmons Offensive Back Selecti 1. Ben Bennett 2. Leo Hart 3. Steve Jones 4. Mike Dunn Roger Boone Dave Brown Thaddeus Lewis Sean Renfree	2015-18 2019-23 1973-76 1986-89 1968-70 1979-82 1981-83 1986-89 1970-72 1978-82 1998-01 2010-13 2010-13 2010-13 2010-72 1980-83 1968-70 1970-72 1975-78 1987-89 1989-91 2006-09 2009-12	3 3 3 3 3 3 3 2 2 2 2 2 2 2 2 2 2 2 2 3	1. Jeremy Cash 2. Ernie Jackson Bill Hanenberg Ray Farmer 5. Rich Searl Jeff Christopher Terrell Smith Brendan Dewan Vincent Rey Deondre Singleton Specialist Selections, (1) 1. Sims Lenhardt Jamison Crowder DeVon Edwards Porter Wilson 4. John Krueger Scottie Montgomery Will Snyderwine Ross Martin	2013-15 1969-71 1970-72 1992-95 1969-71 1973-74 2000-03 2002-05 2006-09 2013-16 2013-16 2019-23 1993-96 1996-99 2009-11 2012-15
Offer 1. 3. Offer 1. 2.	Kelby Brown Insive Lineman Select Billy Bryan Clarkston Hines Wes Chesson Robert Oxendine Chris Castor Mark Militello Chris Port Mike Hart Cooper Helfet Insive Back Selectio Roger Boone Leo Hart Leo Hart Steve Jones Mike Dunn Ben Bennett Ben Bennett Ben Bennett Ben Bennett Ben Bennett Anthony Dilweg Randy Cuthbert Dave Brown Robert Baldwin Thaddeus Lewis Sean Renfree	2013 tions, Se 1975 1987 1970 1981 1982 1983 1989 2001 2010 ons, Seas 1988 1969 1970 1976 1980 1982 1983 1988 1989 1991 1994 2009 2012	3 3 2 2 2 2 2 2 2 2 2 2 2 2 2 2 2 2 2 2	1. Roo 1. 2. 3. Ove 1. 2. 4. 5.	Ray Farmer Jeremy Cash cialist Selections, Sims Lenhardt Jamison Crowder DeVon Edwards kie Selections, Se Daniel Jones Tony Benjamin Troy Slade Ned Gonet Steve Slayden Mike Schneider clarkston Hines Ben Bennett Jamison Crowder Daniel Jones Leo Hart Ernie Jackson Steve Jones Billy Bryan Mike Dunn Chris Port Jeremy Cash	1994 2014 Season 1998 2013 2015 Passon 2016 1973 1977 1984 2003 Pareer 1986-89 1980-83 2011-14 2016-18 1968-70 1969-71 1970-72 1973-76 1975-78 1986-89 2013-15	2 2 2 2 4 3 2 2 2 2 2 9 7 7 7 6 5 5 4 4 4 4 4 4 4 4 4 4 4 4 4 4 4 4 4	Joe Giles-Harris Porter Wilson Offensive Lineman Sele 1. Billy Bryan Clarkston Hines 3. Wes Chesson Robert Oxendine Mark Militello Chris Port 7. Ken Bombard Dale Grimes Chris Castor Paul Constantino Mike Hart Cooper Helfet Perry Simmons Offensive Back Selecti 1. Ben Bennett 2. Leo Hart 3. Steve Jones 4. Mike Dunn Roger Boone Dave Brown Thaddeus Lewis Sean Renfree 9. Mike Grayson	2015-18 2019-23 1973-76 1986-89 1968-70 1979-82 1981-83 1986-89 1967-69 1970-72 1978-82 1983-86 1998-01 2010-13 2010-13 2010-13 1968-70 1970-72 1975-78 1987-89 1989-91 2006-09 2009-12	3 3 3 3 3 3 3 2 2 2 2 2 2 2 2 2 2 2 2 2	1. Jeremy Cash 2. Ernie Jackson Bill Hanenberg Ray Farmer 5. Rich Searl Jeff Christopher Terrell Smith Brendan Dewan Vincent Rey Deondre Singleton Specialist Selections, (1) 1. Sims Lenhardt Jamison Crowder DeVon Edwards Porter Wilson 4. John Krueger Scottie Montgomery Will Snyderwine Ross Martin	2013-15 1969-71 1970-72 1992-95 1969-71 1973-74 2000-03 2002-05 2006-09 2013-16 2013-16 2019-23 1993-96 1996-99 2009-11 2012-15
Offer 1. 3. Offer 1. 2.	Kelby Brown nsive Lineman Select Billy Bryan Clarkston Hines Wes Chesson Robert Oxendine Chris Castor Mark Militello Chris Port Mike Hart Cooper Helfet nsive Back Selectio Roger Boone Leo Hart Leo Hart Steve Jones Mike Dunn Ben Bennett Ben Bennett Ben Bennett Ben Bennett Ben Bennett Anthony Dilweg Randy Cuthbert Dave Brown Robert Baldwin Thaddeus Lewis	2013 tions, Se 1975 1987 1970 1981 1982 1983 1989 2001 2010 ons, Seas 1969 1970 1970 1976 1980 1988 1989 1991 1994 2009	3 3 2 2 2 2 2 2 2 2 2 2 2 2 2 2 2 2 2 2	1. Root 1. 2. 3. Ove 1. 2. 4. 5. 6.	Ray Farmer Jeremy Cash cialist Selections, Sims Lenhardt Jamison Crowder DeVon Edwards kie Selections, Se Daniel Jones Tony Benjamin Troy Slade Ned Gonet Steve Slayden Mike Schneider clarkston Hines Ben Bennett Jamison Crowder Daniel Jones Leo Hart Ernie Jackson Steve Jones Billy Bryan Mike Dunn Chris Port Jeremy Cash DeVon Edwards	1994 2014 Season 1998 2013 2015 Passon 2016 1973 1977 1984 2003 Pareer 1986-89 1980-83 2011-14 2016-18 1968-70 1969-71 1970-72 1973-76 1975-78 1986-89 2013-15 2013-16	2 2 2 2 4 3 2 2 2 2 2 9 7 7 6 5 4 4 4 4 4 4 4 4 4 4 4 4 4 4 4 4 4 4	Joe Giles-Harris Porter Wilson Offensive Lineman Sele 1. Billy Bryan Clarkston Hines 3. Wes Chesson Robert Oxendine Mark Militello Chris Port 7. Ken Bombard Dale Grimes Chris Castor Paul Constantino Mike Hart Cooper Helfet Perry Simmons Offensive Back Selecti 1. Ben Bennett 2. Leo Hart 3. Steve Jones 4. Mike Dunn Roger Boone Dave Brown Thaddeus Lewis Sean Renfree 9. Mike Grayson Anthony Dilweg	2015-18 2019-23 1973-76 1986-89 1968-70 1979-82 1981-83 1986-89 1967-69 1970-72 1978-82 1983-86 1998-01 2010-13 2010-13 2010-13 1980-83 1968-70 1970-72 1975-78 1987-89 1989-91 2006-09 2009-12 1980-83 1980-83	3 3 3 3 3 3 3 2 2 2 2 2 2 2 2 2 2 2 2 2	1. Jeremy Cash 2. Ernie Jackson Bill Hanenberg Ray Farmer 5. Rich Searl Jeff Christopher Terrell Smith Brendan Dewan Vincent Rey Deondre Singleton Specialist Selections, (1) 1. Sims Lenhardt Jamison Crowder DeVon Edwards Porter Wilson 4. John Krueger Scottie Montgomery Will Snyderwine Ross Martin	2013-15 1969-71 1970-72 1992-95 1969-71 1973-74 2000-03 2002-05 2006-09 2013-16 2013-16 2019-23 1993-96 1996-99 2009-11 2012-15
Offer 1. 3. Offer 1. 2.	Kelby Brown Insive Lineman Select Billy Bryan Clarkston Hines Wes Chesson Robert Oxendine Chris Castor Mark Militello Chris Port Mike Hart Cooper Helfet Insive Back Selectio Roger Boone Leo Hart Leo Hart Steve Jones Mike Dunn Ben Bennett Ben Bennett Ben Bennett Ben Bennett Ben Bennett Anthony Dilweg Randy Cuthbert Dave Brown Robert Baldwin Thaddeus Lewis Sean Renfree Anthony Boone	2013 tions, Se 1975 1987 1970 1981 1982 1983 1989 2001 2010 ons, Seas 1969 1970 1970 1976 1980 1988 1989 1991 1994 2009 2012 2013	3 3 2 2 2 2 2 2 2 2 2 2 2 2 2 2 2 2 2 2	1. Roo 1. 2. 3. Ove 1. 2. 4. 5.	Ray Farmer Jeremy Cash cialist Selections, Sims Lenhardt Jamison Crowder DeVon Edwards kie Selections, Se Daniel Jones Tony Benjamin Troy Slade Ned Gonet Steve Slayden Mike Schneider clarkston Hines Ben Bennett Jamison Crowder Daniel Jones Leo Hart Ernie Jackson Steve Jones Billy Bryan Mike Dunn Chris Port Jeremy Cash DeVon Edwards Dick Biddle	1994 2014 Season 1998 2013 2015 Passon 2016 1973 1977 1984 2003 Pareer 1986-89 1980-83 2011-14 2016-18 1968-70 1969-71 1970-72 1973-76 1975-78 1986-89 2013-15 2013-16 1967-70	2 2 2 2 4 3 2 2 2 2 2 9 7 7 6 5 5 4 4 4 4 4 4 4 4 3 3	Joe Giles-Harris Porter Wilson Offensive Lineman Sele 1. Billy Bryan Clarkston Hines 3. Wes Chesson Robert Oxendine Mark Militello Chris Port 7. Ken Bombard Dale Grimes Chris Castor Paul Constantino Mike Hart Cooper Helfet Perry Simmons Offensive Back Selecti 1. Ben Bennett 2. Leo Hart 3. Steve Jones 4. Mike Dunn Roger Boone Dave Brown Thaddeus Lewis Sean Renfree 9. Mike Grayson Anthony Dilweg Randy Cuthbert	2015-18 2019-23 1973-76 1986-89 1968-70 1979-82 1981-83 1986-89 1967-69 1970-72 1978-82 1983-86 1998-01 2010-13 2010-13 2010-13 1986-83 1968-70 1970-72 1975-78 1987-89 1989-91 2006-09 2009-12 1980-83 1985-88 1985-88	3 3 3 3 3 3 3 2 2 2 2 2 2 2 2 2 2 2 2 2	1. Jeremy Cash 2. Ernie Jackson Bill Hanenberg Ray Farmer 5. Rich Searl Jeff Christopher Terrell Smith Brendan Dewan Vincent Rey Deondre Singleton Specialist Selections, (1) 1. Sims Lenhardt Jamison Crowder DeVon Edwards Porter Wilson 4. John Krueger Scottie Montgomery Will Snyderwine Ross Martin	2013-15 1969-71 1970-72 1992-95 1969-71 1973-74 2000-03 2002-05 2006-09 2013-16 2013-16 2019-23 1993-96 1996-99 2009-11 2012-15
Offer 1. 3. Offer 1. 2.	Kelby Brown Insive Lineman Select Billy Bryan Clarkston Hines Wes Chesson Robert Oxendine Chris Castor Mark Militello Chris Port Mike Hart Cooper Helfet Insive Back Selectio Roger Boone Leo Hart Leo Hart Steve Jones Mike Dunn Ben Bennett Ben Bennett Ben Bennett Ben Bennett Ben Bennett Ben Bennett Dave Brown Robert Baldwin Thaddeus Lewis Sean Renfree Anthony Boone	2013 tions, Se 1975 1987 1970 1981 1982 1983 1989 2001 2010 ons, Seas 1969 1970 1976 1980 1982 1983 1988 1989 1991 1994 2009 2012 2013	3 3 3 2 2 2 2 2 2 2 2 2 2 2 2 2 2 2 2 2	1. Root 1. 2. 3. Ove 1. 2. 4. 5. 6.	Ray Farmer Jeremy Cash cialist Selections, Sims Lenhardt Jamison Crowder DeVon Edwards kie Selections, Se Daniel Jones Tony Benjamin Troy Slade Ned Gonet Steve Slayden Mike Schneider erall Selections, Ca Clarkston Hines Ben Bennett Jamison Crowder Daniel Jones Leo Hart Ernie Jackson Steve Jones Billy Bryan Mike Dunn Chris Port Jeremy Cash DeVon Edwards Dick Biddle Wes Chesson	1994 2014 Season 1998 2013 2015 Pason 2016 1973 1977 1984 2003 Pareer 1986-89 1980-83 2011-14 2016-18 1968-70 1969-71 1973-76 1975-78 1986-89 2013-15 2013-16 1967-70 1968-70	2 2 2 2 2 4 3 2 2 2 2 2 9 7 7 7 6 5 4 4 4 4 4 4 4 4 4 4 4 4 3 3 3	Joe Giles-Harris Porter Wilson Offensive Lineman Sele 1. Billy Bryan Clarkston Hines 3. Wes Chesson Robert Oxendine Mark Militello Chris Port 7. Ken Bombard Dale Grimes Chris Castor Paul Constantino Mike Hart Cooper Helfet Perry Simmons Offensive Back Selecti 1. Ben Bennett 2. Leo Hart 3. Steve Jones 4. Mike Dunn Roger Boone Dave Brown Thaddeus Lewis Sean Renfree 9. Mike Grayson Anthony Dilweg	2015-18 2019-23 1973-76 1986-89 1968-70 1979-82 1981-83 1986-89 1967-69 1970-72 1978-82 1983-86 1998-01 2010-13 2010-13 2010-13 1980-83 1968-70 1970-72 1975-78 1987-89 1989-91 2006-09 2009-12 1980-83 1980-83	3 3 3 3 3 3 3 2 2 2 2 2 2 2 2 2 2 2 2 2	1. Jeremy Cash 2. Ernie Jackson Bill Hanenberg Ray Farmer 5. Rich Searl Jeff Christopher Terrell Smith Brendan Dewan Vincent Rey Deondre Singleton Specialist Selections, (1) 1. Sims Lenhardt Jamison Crowder DeVon Edwards Porter Wilson 4. John Krueger Scottie Montgomery Will Snyderwine Ross Martin	2013-15 1969-71 1970-72 1992-95 1969-71 1973-74 2000-03 2002-05 2006-09 2013-16 2013-16 2019-23 1993-96 1996-99 2009-11 2012-15
Offer 1. 3. Offer 1. 2.	Kelby Brown Insive Lineman Select Billy Bryan Clarkston Hines Wes Chesson Robert Oxendine Chris Castor Mark Militello Chris Port Mike Hart Cooper Helfet Insive Back Selectio Roger Boone Leo Hart Leo Hart Steve Jones Mike Dunn Ben Bennett Ben Be	2013 tions, Se 1975 1987 1970 1981 1982 1983 1989 2001 2010 ons, Sea: 1988 1969 1970 1976 1980 1982 1983 1988 1989 1991 1994 2009 2012 2013	3 3 3 2 2 2 2 2 2 2 2 2 2 2 2 2 2 2 2 2	1. Root 1. 2. 3. Ove 1. 2. 4. 5. 6.	Ray Farmer Jeremy Cash cialist Selections, Sims Lenhardt Jamison Crowder DeVon Edwards kie Selections, Se Daniel Jones Tony Benjamin Troy Slade Ned Gonet Steve Slayden Mike Schneider erall Selections, Ca Clarkston Hines Ben Bennett Jamison Crowder Daniel Jones Leo Hart Ernie Jackson Steve Jones Billy Bryan Mike Dunn Chris Port Jeremy Cash DeVon Edwards Dick Biddle Wes Chesson Bill Hanenberg	1994 2014 Season 1998 2013 2015 Passon 2016 1973 1977 1984 2003 Pareer 1986-89 1980-83 2011-14 2016-18 1968-70 1969-71 1970-72 1973-76 1975-78 1986-89 2013-15 2013-16 1967-70 1968-70 1968-70 1968-70 1970-72	2 2 2 2 4 3 2 2 2 2 9 7 7 6 5 4 4 4 4 4 4 4 4 4 4 4 4 3 3 3 3	Joe Giles-Harris Porter Wilson Offensive Lineman Sele 1. Billy Bryan Clarkston Hines 3. Wes Chesson Robert Oxendine Mark Militello Chris Port 7. Ken Bombard Dale Grimes Chris Castor Paul Constantino Mike Hart Cooper Helfet Perry Simmons Offensive Back Selecti 1. Ben Bennett 2. Leo Hart 3. Steve Jones 4. Mike Dunn Roger Boone Dave Brown Thaddeus Lewis Sean Renfree 9. Mike Grayson Anthony Dilweg Randy Cuthbert Robert Baldwin	2015-18 2019-23 1973-76 1986-89 1968-70 1979-82 1981-83 1986-89 1970-72 1978-82 1983-86 1998-01 2010-11 2010-13 2010-13 2010-19 1970-72 1975-78 1987-89 1989-91 2006-09 2009-12 1980-83 1985-88 1989-92	3 3 3 3 3 3 3 2 2 2 2 2 2 2 2 2 2 2 2 2	1. Jeremy Cash 2. Ernie Jackson Bill Hanenberg Ray Farmer 5. Rich Searl Jeff Christopher Terrell Smith Brendan Dewan Vincent Rey Deondre Singleton Specialist Selections, (1) 1. Sims Lenhardt Jamison Crowder DeVon Edwards Porter Wilson 4. John Krueger Scottie Montgomery Will Snyderwine Ross Martin	2013-15 1969-71 1970-72 1992-95 1969-71 1973-74 2000-03 2002-05 2006-09 2013-16 2013-16 2019-23 1993-96 1996-99 2009-11 2012-15
Offer 1. 3. Offer 1. 2.	Kelby Brown Insive Lineman Select Billy Bryan Clarkston Hines Wes Chesson Robert Oxendine Chris Castor Mark Militello Chris Port Mike Hart Cooper Helfet Insive Back Selectio Roger Boone Leo Hart Leo Hart Steve Jones Mike Dunn Ben Bennett Ben Bennett Ben Bennett Ben Bennett Ben Bennett Ben Bennett Dave Brown Robert Baldwin Thaddeus Lewis Sean Renfree Anthony Boone	2013 tions, Se 1975 1987 1970 1981 1982 1983 1989 2001 2010 ons, Seas 1969 1970 1976 1980 1982 1983 1988 1989 1991 1994 2009 2012 2013	3 3 3 2 2 2 2 2 2 2 2 2 2 2 2 2 2 2 2 2	1. Root 1. 2. 3. Ove 1. 2. 4. 5. 6.	Ray Farmer Jeremy Cash cialist Selections, Sims Lenhardt Jamison Crowder DeVon Edwards kie Selections, Se Daniel Jones Tony Benjamin Troy Slade Ned Gonet Steve Slayden Mike Schneider erall Selections, Ca Clarkston Hines Ben Bennett Jamison Crowder Daniel Jones Leo Hart Ernie Jackson Steve Jones Billy Bryan Mike Dunn Chris Port Jeremy Cash DeVon Edwards Dick Biddle Wes Chesson Bill Hanenberg Tony Benjamin	1994 2014 Season 1998 2013 2015 Pason 2016 1973 1977 1984 2003 Pareer 1986-89 1980-83 2011-14 2016-18 1968-70 1969-71 1970-72 1973-76 1975-78 1986-89 2013-15 2013-16 1967-70 1968-70 1968-70 1970-72 1973-76	2 2 2 2 4 3 2 2 2 2 9 7 7 6 5 4 4 4 4 4 4 4 4 4 3 3 3 3 3 3	Joe Giles-Harris Porter Wilson Offensive Lineman Sele 1. Billy Bryan Clarkston Hines 3. Wes Chesson Robert Oxendine Mark Militello Chris Port 7. Ken Bombard Dale Grimes Chris Castor Paul Constantino Mike Hart Cooper Helfet Perry Simmons Offensive Back Selecti 1. Ben Bennett 2. Leo Hart 3. Steve Jones 4. Mike Dunn Roger Boone Dave Brown Thaddeus Lewis Sean Renfree 9. Mike Grayson Anthony Dilweg Randy Cuthbert Robert Baldwin Quarterback Selections	2015-18 2019-23 1973-76 1986-89 1968-70 1979-82 1981-83 1986-89 1970-72 1978-82 1983-86 1998-01 2010-11 2010-13 2010-13 2010-19 1970-72 1975-78 1987-89 1989-91 2006-09 2009-12 1980-83 1985-88 1989-92 1991-94	3 3 3 3 3 3 3 2 2 2 2 2 2 2 2 2 2 2 2 2	1. Jeremy Cash 2. Ernie Jackson Bill Hanenberg Ray Farmer 5. Rich Searl Jeff Christopher Terrell Smith Brendan Dewan Vincent Rey Deondre Singleton Specialist Selections, (1) 1. Sims Lenhardt Jamison Crowder DeVon Edwards Porter Wilson 4. John Krueger Scottie Montgomery Will Snyderwine Ross Martin	2013-15 1969-71 1970-72 1992-95 1969-71 1973-74 2000-03 2002-05 2006-09 2013-16 2013-16 2019-23 1993-96 1996-99 2009-11 2012-15
Offer 1. 3	Kelby Brown nsive Lineman Select Billy Bryan Clarkston Hines Wes Chesson Robert Oxendine Chris Castor Mark Militello Chris Port Mike Hart Cooper Helfet nsive Back Selectio Roger Boone Leo Hart Leo Hart Steve Jones Mike Dunn Ben Bennett Ben Bennett Ben Bennett Ben Bennett Ben Bennett Ben Bennett Anthony Dilweg Randy Cuthbert Dave Brown Robert Baldwin Thaddeus Lewis Sean Renfree Anthony Boone siver Selections, Se Clarkston Hines Jamison Crowder	2013 tions, Se 1975 1987 1970 1981 1982 1983 1989 2001 2010 ons, Seas 1988 1969 1970 1976 1980 1982 1983 1988 1989 1991 1994 2009 2012 2013 ason 1989 2013	3 3 3 2 2 2 2 2 2 2 2 2 2 2 2 2 2 2 2 2	1. Root 1. 2. 3. Ove 1. 2. 4. 5. 6.	Ray Farmer Jeremy Cash cialist Selections, Sims Lenhardt Jamison Crowder DeVon Edwards kie Selections, Se Daniel Jones Tony Benjamin Troy Slade Ned Gonet Steve Slayden Mike Schneider crall Selections, Ca Clarkston Hines Ben Bennett Jamison Crowder Daniel Jones Leo Hart Ernie Jackson Steve Jones Billy Bryan Mike Dunn Chris Port Jeremy Cash DeVon Edwards Dick Biddle Wes Chesson Bill Hanenberg Tony Benjamin Carl McGee	1994 2014 Season 1998 2013 2015 Pason 2016 1973 1973 1977 1984 2003 Pareer 1986-89 1980-83 2011-14 2016-18 1968-70 1969-71 1970-72 1973-76 1975-78 1986-89 2013-15 2013-16 1967-70 1968-70 1968-70 1970-72 1973-76 1975-78	2 2 2 2 4 3 2 2 2 2 9 7 7 6 5 4 4 4 4 4 4 4 4 4 3 3 3 3 3 3 3 3 3	Joe Giles-Harris Porter Wilson Offensive Lineman Sele 1. Billy Bryan Clarkston Hines 3. Wes Chesson Robert Oxendine Mark Militello Chris Port 7. Ken Bombard Dale Grimes Chris Castor Paul Constantino Mike Hart Cooper Helfet Perry Simmons Offensive Back Selecti 1. Ben Bennett 2. Leo Hart 3. Steve Jones 4. Mike Dunn Roger Boone Dave Brown Thaddeus Lewis Sean Renfree 9. Mike Grayson Anthony Dilweg Randy Cuthbert Robert Baldwin	2015-18 2019-23 1973-76 1986-89 1968-70 1979-82 1981-83 1986-89 1970-72 1978-82 1983-86 1998-01 2010-11 2010-13 2010-13 2010-19 1970-72 1975-78 1987-89 1989-91 2006-09 2009-12 1980-83 1985-88 1989-92	3 3 3 3 3 3 3 2 2 2 2 2 2 2 2 2 2 2 2 2	1. Jeremy Cash 2. Ernie Jackson Bill Hanenberg Ray Farmer 5. Rich Searl Jeff Christopher Terrell Smith Brendan Dewan Vincent Rey Deondre Singleton Specialist Selections, (1) 1. Sims Lenhardt Jamison Crowder DeVon Edwards Porter Wilson 4. John Krueger Scottie Montgomery Will Snyderwine Ross Martin	2013-15 1969-71 1970-72 1992-95 1969-71 1973-74 2000-03 2002-05 2006-09 2013-16 2013-16 2019-23 1993-96 1996-99 2009-11 2012-15
Offer 1. 3. Offer 1. 2.	Kelby Brown nsive Lineman Select Billy Bryan Clarkston Hines Wes Chesson Robert Oxendine Chris Castor Mark Militello Chris Port Mike Hart Cooper Helfet nsive Back Selection Roger Boone Leo Hart Leo Hart Steve Jones Mike Dunn Ben Bennett Ben Bennett Ben Bennett Ben Bennett Ben Bennett Ben Bennett Anthony Dilweg Randy Cuthbert Dave Brown Robert Baldwin Thaddeus Lewis Sean Renfree Anthony Boone siver Selections, Se Clarkston Hines Jamison Crowder **terback Selections	2013 tions, Se 1975 1987 1970 1981 1982 1983 1989 2001 2010 ons, Seas 1988 1969 1970 1976 1980 1982 1983 1988 1989 1991 1994 2009 2012 2013 ason 1989 2013	3 3 3 2 2 2 2 2 2 2 2 2 2 2 2 2 2 2 2 2	1. Root 1. 2. 3. Ove 1. 2. 4. 5. 6.	Ray Farmer Jeremy Cash cialist Selections, Sims Lenhardt Jamison Crowder DeVon Edwards kie Selections, Se Daniel Jones Tony Benjamin Troy Slade Ned Gonet Steve Slayden Mike Schneider crall Selections, Ca Clarkston Hines Ben Bennett Jamison Crowder Daniel Jones Leo Hart Ernie Jackson Steve Jones Billy Bryan Mike Dunn Chris Port Jeremy Cash DeVon Edwards Dick Biddle Wes Chesson Bill Hanenberg Tony Benjamin Carl McGee Robert Oxendine	1994 2014 Season 1998 2013 2015 Pason 2016 1973 1977 1984 2003 Pareer 1986-89 1980-83 2011-14 2016-18 1968-70 1969-71 1970-72 1973-76 1975-78 1986-89 2013-15 2013-16 1967-70 1968-70 1968-70 1970-72 1973-76 1975-78 1970-72 1973-76	2 2 2 2 4 3 2 2 2 2 9 7 7 6 5 4 4 4 4 4 4 4 4 4 3 3 3 3 3 3 3 3 3 3	Joe Giles-Harris Porter Wilson Offensive Lineman Sele 1. Billy Bryan Clarkston Hines 3. Wes Chesson Robert Oxendine Mark Militello Chris Port 7. Ken Bombard Dale Grimes Chris Castor Paul Constantino Mike Hart Cooper Helfet Perry Simmons Offensive Back Selecti 1. Ben Bennett 2. Leo Hart 3. Steve Jones 4. Mike Dunn Roger Boone Dave Brown Thaddeus Lewis Sean Renfree 9. Mike Grayson Anthony Dilweg Randy Cuthbert Robert Baldwin Quarterback Selection: 1. Daniel Jones	2015-18 2019-23 1973-76 1986-89 1968-70 1979-82 1981-83 1986-89 1970-72 1978-82 1983-86 1998-01 2010-11 2010-13 2010-13 1980-83 1968-70 1970-72 1975-78 1987-89 1989-91 2006-09 2009-12 1980-83 1985-88 1989-92 1991-94	3 3 3 3 3 3 3 2 2 2 2 2 2 2 2 2 2 2 2 2	1. Jeremy Cash 2. Ernie Jackson Bill Hanenberg Ray Farmer 5. Rich Searl Jeff Christopher Terrell Smith Brendan Dewan Vincent Rey Deondre Singleton Specialist Selections, (1) 1. Sims Lenhardt Jamison Crowder DeVon Edwards Porter Wilson 4. John Krueger Scottie Montgomery Will Snyderwine Ross Martin	2013-15 1969-71 1970-72 1992-95 1969-71 1973-74 2000-03 2002-05 2006-09 2013-16 2013-16 2019-23 1993-96 1996-99 2009-11 2012-15
Offer 1. 3. Offer 1. 2.	Kelby Brown nsive Lineman Select Billy Bryan Clarkston Hines Wes Chesson Robert Oxendine Chris Castor Mark Militello Chris Port Mike Hart Cooper Helfet nsive Back Selectio Roger Boone Leo Hart Leo Hart Steve Jones Mike Dunn Ben Bennett Ben Bennett Ben Bennett Ben Bennett Ben Bennett Ben Bennett Anthony Dilweg Randy Cuthbert Dave Brown Robert Baldwin Thaddeus Lewis Sean Renfree Anthony Boone siver Selections, Se Clarkston Hines Jamison Crowder	2013 tions, Se 1975 1987 1970 1981 1982 1983 1989 2001 2010 ons, Seas 1988 1969 1970 1976 1980 1982 1983 1988 1989 1991 1994 2009 2012 2013 ason 1989 2013	3 3 3 2 2 2 2 2 2 2 2 2 2 2 2 2 2 2 2 2	1. Root 1. 2. 3. Ove 1. 2. 4. 5. 6.	Ray Farmer Jeremy Cash cialist Selections, Sims Lenhardt Jamison Crowder DeVon Edwards kie Selections, Se Daniel Jones Tony Benjamin Troy Slade Ned Gonet Steve Slayden Mike Schneider erall Selections, Ca Clarkston Hines Ben Bennett Jamison Crowder Daniel Jones Leo Hart Ernie Jackson Steve Jones Billy Bryan Mike Dunn Chris Port Jeremy Cash DeVon Edwards Dick Biddle Wes Chesson Bill Hanenberg Tony Benjamin Carl McGee Robert Oxendine Mike Grayson	1994 2014 Season 1998 2013 2015 Pason 2016 1973 1977 1984 2003 Pareer 1986-89 1980-83 2011-14 2016-18 1968-70 1969-71 1970-72 1973-76 1975-78 1986-89 2013-15 2013-16 1967-70 1968-70 1967-70 1968-70 1970-72 1973-76 1975-78 1970-72 1973-76 1975-78 1970-72 1973-76 1975-78 1970-72 1973-76 1975-78 1970-72	2 2 2 2 4 3 2 2 2 2 9 7 7 6 5 4 4 4 4 4 4 4 4 3 3 3 3 3 3 3 3 3 3 3	Joe Giles-Harris Porter Wilson Offensive Lineman Sele 1. Billy Bryan Clarkston Hines 3. Wes Chesson Robert Oxendine Mark Militello Chris Port 7. Ken Bombard Dale Grimes Chris Castor Paul Constantino Mike Hart Cooper Helfet Perry Simmons Offensive Back Selecti 1. Ben Bennett 2. Leo Hart 3. Steve Jones 4. Mike Dunn Roger Boone Dave Brown Thaddeus Lewis Sean Renfree 9. Mike Grayson Anthony Dilweg Randy Cuthbert Robert Baldwin Quarterback Selections 1. Daniel Jones	2015-18 2019-23 1973-76 1986-89 1968-70 1979-82 1981-83 1986-89 1970-72 1978-82 1983-86 1998-01 2010-11 2010-13 0ns, Care 1980-83 1968-70 1970-72 1975-78 1987-89 1989-91 2006-09 2009-12 1980-83 1985-88 1985-88 1985-92 1991-94 s, Career 2016-18	3 3 3 3 3 3 3 2 2 2 2 2 2 2 2 2 2 2 2 2	1. Jeremy Cash 2. Ernie Jackson Bill Hanenberg Ray Farmer 5. Rich Searl Jeff Christopher Terrell Smith Brendan Dewan Vincent Rey Deondre Singleton Specialist Selections, (1) 1. Sims Lenhardt Jamison Crowder DeVon Edwards Porter Wilson 4. John Krueger Scottie Montgomery Will Snyderwine Ross Martin	2013-15 1969-71 1970-72 1992-95 1969-71 1973-74 2000-03 2002-05 2006-09 2013-16 2013-16 2019-23 1993-96 1996-99 2009-11 2012-15
Offer 1. 3. Offer 1. 2.	Kelby Brown nsive Lineman Select Billy Bryan Clarkston Hines Wes Chesson Robert Oxendine Chris Castor Mark Militello Chris Port Mike Hart Cooper Helfet nsive Back Selection Roger Boone Leo Hart Leo Hart Steve Jones Mike Dunn Ben Bennett Ben Bennett Ben Bennett Ben Bennett Ben Bennett Ben Bennett Anthony Dilweg Randy Cuthbert Dave Brown Robert Baldwin Thaddeus Lewis Sean Renfree Anthony Boone siver Selections, Se Clarkston Hines Jamison Crowder tterback Selections	2013 tions, Se 1975 1987 1970 1981 1982 1983 1989 2001 2010 ons, Seas 1988 1969 1970 1976 1980 1982 1983 1988 1989 1991 1994 2009 2012 2013 ason 1989 2013	3 3 3 2 2 2 2 2 2 2 2 2 2 2 2 2 2 2 2 2	1. Root 1. 2. 3. Ove 1. 2. 4. 5. 6.	Ray Farmer Jeremy Cash cialist Selections, Sims Lenhardt Jamison Crowder DeVon Edwards kie Selections, Se Daniel Jones Tony Benjamin Troy Slade Ned Gonet Steve Slayden Mike Schneider crall Selections, Ca Clarkston Hines Ben Bennett Jamison Crowder Daniel Jones Leo Hart Ernie Jackson Steve Jones Billy Bryan Mike Dunn Chris Port Jeremy Cash DeVon Edwards Dick Biddle Wes Chesson Bill Hanenberg Tony Benjamin Carl McGee Robert Oxendine	1994 2014 Season 1998 2013 2015 Pason 2016 1973 1977 1984 2003 Pareer 1986-89 1980-83 2011-14 2016-18 1968-70 1969-71 1970-72 1973-76 1975-78 1986-89 2013-15 2013-16 1967-70 1968-70 1968-70 1970-72 1973-76 1975-78 1970-72 1973-76	2 2 2 2 4 3 2 2 2 2 9 7 7 6 5 4 4 4 4 4 4 4 4 4 3 3 3 3 3 3 3 3 3 3	Joe Giles-Harris Porter Wilson Offensive Lineman Sele 1. Billy Bryan Clarkston Hines 3. Wes Chesson Robert Oxendine Mark Militello Chris Port 7. Ken Bombard Dale Grimes Chris Castor Paul Constantino Mike Hart Cooper Helfet Perry Simmons Offensive Back Selecti 1. Ben Bennett 2. Leo Hart 3. Steve Jones 4. Mike Dunn Roger Boone Dave Brown Thaddeus Lewis Sean Renfree 9. Mike Grayson Anthony Dilweg Randy Cuthbert Robert Baldwin Quarterback Selection: 1. Daniel Jones	2015-18 2019-23 1973-76 1986-89 1968-70 1979-82 1981-83 1986-89 1970-72 1978-82 1983-86 1998-01 2010-11 2010-13 2010-13 1980-83 1968-70 1970-72 1975-78 1987-89 1989-91 2006-09 2009-12 1980-83 1985-88 1989-92 1991-94	3 3 3 3 3 3 3 2 2 2 2 2 2 2 2 2 2 2 2 2	1. Jeremy Cash 2. Ernie Jackson Bill Hanenberg Ray Farmer 5. Rich Searl Jeff Christopher Terrell Smith Brendan Dewan Vincent Rey Deondre Singleton Specialist Selections, (1) 1. Sims Lenhardt Jamison Crowder DeVon Edwards Porter Wilson 4. John Krueger Scottie Montgomery Will Snyderwine Ross Martin	2013-15 1969-71 1970-72 1992-95 1969-71 1973-74 2000-03 2002-05 2006-09 2013-16 2013-16 2019-23 1993-96 1996-99 2009-11 2012-15

Carmen Falcone Team MVP Award

Named for the longtime Blue Devil assistant football coach, the Carmen Falcone Award is given annually to Duke's Most Valuable Player. Falcone served on the Duke football coaching staff from 1946-72, and helped the Blue Devils to seven ACC championships, Orange Bowl berths in 1955 and 1958, and a Cotton Bowl appearance in 1961.

Bowl appearance in 1961 1933	
	Fred Crawford
1934	Earle Wentz
1935	John Hennemier
1936	Ace Parker
1937	Elmore Hackney
1938	Eric Tiptor
1939	George McAfee
1940	Jasper Davis
1941	Pete Goddard
1942	Tom Burns
1944	Tom Davis
1945	Gordon Carvei
1946	George Clark
1947	Fred Folger
1948	Bill Davis
1949	Louis Aller
1950	Billy Cox
1951	Bob Bicke
1952	Louis Tepe
1953	Bob Burrows
1954	Jerry Bargei
1955	Bob Pasca
1956	Sidney Deloatch
1957	Tom Topping
	George Dutrow
1958	
1959	Mike McGee
1960	Tee Moormar
1961	Dean Wright
1962	Jean Berry
1963	Jay Wilkinsor
	Mike Curtis
1964	
1965	John McNabb
1966	Bob Mathesor
1967	Bob Foyle
1968	Henley Carter
1969	Leo Hari
	Leo Hari
1970	Leo Hart
1971	Ernie Jacksor
1972	Steve Jones
1973	Keith Stoneback
1974	Keith Stoneback
1975	
1713	Dave Meiei
1076	Dave Meier
1976	Billy Bryar
1977	Billy Bryar Mike Dunr
1977 1978	Billy Bryar Mike Dunr Carl McGee
1977	Billy Bryar Mike Dunr
1977 1978 1979	Billy Bryar Mike Dunr Carl McGee Craig Hoskins
1977 1978 1979 1980	Billy Bryar Mike Dunr Carl McGee Craig Hoskins John Brinkmar
1977 1978 1979 1980 1981	Billy Bryar Mike Dunr Carl McGee Craig Hoskins John Brinkmar Cedric Jones
1977 1978 1979 1980 1981 1982	Billy Bryar Mike Dunr Carl McGee Craig Hoskins John Brinkmar Cedric Jones Chris Castol
1977 1978 1979 1980 1981 1982 1983	Billy Bryar Mike Dunr Carl McGee Craig Hoskins John Brinkmar Cedric Jones Chris Castol Mike Graysor
1977 1978 1979 1980 1981 1982 1983 1984	Billy Bryar Mike Dunr Carl McGee Craig Hoskins John Brinkmar Cedric Jones Chris Castol Mike Graysor Johnny Hil
1977 1978 1979 1980 1981 1982 1983	Billy Bryar Mike Dunr Carl McGee Craig Hoskins John Brinkmar Cedric Jones Chris Castol Mike Graysor Johnny Hil
1977 1978 1979 1980 1981 1982 1983 1984 1985	Billy Bryar Mike Dunr Carl McGee Craig Hoskins John Brinkmar Cedric Jones Chris Castor Mike Graysor Johnny Hil Harry Ward
1977 1978 1979 1980 1981 1982 1983 1984 1985 1986	Billy Bryar Mike Dunr Carl McGee Craig Hoskins John Brinkmar Cedric Jones Chris Caston Mike Graysor Johnny Hil Harry Ward Mike Junkir
1977 1978 1979 1980 1981 1982 1983 1984 1985 1986	Billy Bryar Mike Dunr Carl McGee Craig Hoskins John Brinkmar Cedric Jones Chris Cashos Mike Graysor Johnny Hil Harry Warc Mike Junkir
1977 1978 1979 1980 1981 1982 1983 1984 1985 1986 1987	Billy Bryar Mike Dunr Carl McGee Craig Hoskins John Brinkmar Cedric Jones Chris Castool Mike Graysor Johnny Hil Harry Warc Mike Junkir Steve Slayder
1977 1978 1979 1980 1981 1982 1983 1984 1985 1986	Billy Bryar Mike Dunr Carl McGee Craig Hoskins John Brinkmar Cedric Jones Chris Castool Mike Graysor Johnny Hil Harry Warc Mike Junkir Steve Slayder Anthony Dilwec Clarkston Hines
1977 1978 1979 1980 1981 1982 1983 1984 1985 1986 1987	Billy Bryar Mike Dunr Carl McGee Craig Hoskins John Brinkmar Cedric Jones Chris Castool Mike Graysor Johnny Hil Harry Warc Mike Junkir Steve Slayder
1977 1978 1979 1980 1981 1982 1983 1984 1985 1986 1987 1988	Billy Bryar Mike Dunr Carl McGee Craig Hoskins John Brinkmar Cedric Jones Chris Castor Mike Graysor Johnny Hil Harry Warc Mike Junkir Steve Slayder Anthony Dilwec Clarkston Hines Erwin Sampsor
1977 1978 1979 1980 1981 1982 1983 1984 1985 1986 1987 1988 1989	Billy Bryar Mike Dunr Carl McGee Craig Hoskins John Brinkmar Cedric Jones Chris Castor Mike Graysor Johnny Hil Harry Warc Mike Junkir Steve Slayder Anthony Dilwee Clarkston Hines Erwin Sampsor
1977 1978 1979 1980 1981 1982 1983 1984 1985 1986 1987 1988 1989	Billy Bryar Mike Dunr Carl McGee Craig Hoskins John Brinkmar Cedric Jones Chris Castor Mike Graysor Johnny Hil Harry Warc Mike Junkir Steve Slaydwer Anthony Dilwer Clarkston Hines Erwin Sampsor Dave Browr Randy Cuthberi
1977 1978 1979 1980 1981 1982 1983 1984 1985 1986 1987 1988 1989 1990	Billy Bryar Mike Dunr Carl McGee Craig Hoskins John Brinkmar Cedric Jones Chris Caston Mike Graysor Johnny Hil Harry Warc Mike Junkir Steve Slayder Anthony Dilwee Clarkston Hines Erwin Sampsor Dave Browr Randy Cuthberl
1977 1978 1979 1980 1981 1982 1983 1984 1985 1986 1987 1988 1989 1990 1991	Billy Bryar Mike Dunr Carl McGee Craig Hoskins John Brinkmar Cedric Jones Chris Caston Mike Graysor Johnny Hil Harry Warc Mike Junkir Steve Slayder Anthony Dilwec Clarkston Hinser Erwin Sampsor Dave Browr Randy Cuthber' Scott Berdar Matt Williams
1977 1978 1979 1980 1981 1982 1983 1984 1985 1986 1987 1988 1989 1990 1991 1992	Billy Bryar Mike Dunr Carl McGee Craig Hoskins John Brinkmar Cedric Jones Chris Caston Mike Graysor Johnny Hil Harry Warc Mike Junkir Steve Slayder Anthony Dilwec Clarkston Hines Erwin Sampsor Dave Browr Randy Cuthber' Scott Berdar Matt Williams Robert Baldwir
1977 1978 1979 1980 1981 1982 1983 1984 1985 1986 1987 1988 1989 1990 1991	Billy Bryar Mike Dunr Carl McGee Craig Hoskins John Brinkmar Cedric Jones Chris Caston Mike Graysor Johnny Hil Harry Warc Mike Junkir Steve Slayder Anthony Dilwec Clarkston Hinser Erwin Sampsor Dave Browr Randy Cuthber' Scott Berdar Matt Williams
1977 1978 1979 1980 1981 1982 1983 1984 1985 1986 1987 1988 1989 1990 1991 1992	Billy Bryar Mike Dunr Carl McGee Craig Hoskins John Brinkmar Cedric Jones Chris Caston Mike Graysor Johnny Hil Harry Warc Mike Junkir Steve Slayder Anthony Dilwec Clarkston Hines Erwin Sampsor Dave Browr Randy Cuthber' Scott Berdar Matt Williams Robert Baldwir
1977 1978 1979 1980 1981 1982 1983 1984 1985 1986 1987 1988 1989 1990 1991 1992	Billy Bryar Mike Dunr Carl McGee Craig Hoskins John Brinkmar Cedric Jones Chris Castor Mike Graysor Johnny Hil Harry Warc Mike Junkir Steve Slayder Anthony Dilwec Clarkston Hines Erwin Sampsor Dave Browr Randy Cuthber! Scott Berdar Matt Williams Robert Baldwir Ray Farmer Billy Granville
1977 1978 1979 1980 1981 1982 1983 1984 1985 1986 1987 1988 1990 1991 1992	Billy Bryar Mike Dunr Carl McGee Craig Hoskins John Brinkmar Cedric Jones Chris Castor Mike Graysor Johnny Hil Harry Warc Mike Junkir Steve Slayder Anthony Dilwec Clarkston Hines Erwin Sampsor Dave Browr Randy Cuthbert Scott Berdar Matt Williams Robert Baldwin Ray Farmer Billy Granville Chike Egbuniwe
1977 1978 1979 1980 1981 1982 1983 1984 1985 1986 1987 1988 1990 1991 1992 1993 1994 1995 1996 1997 1998	Billy Bryar Mike Dunr Carl McGee Craig Hoskins John Brinkmar Cedric Jones Chris Castor Mike Graysor Johnny Hil Harry Warc Mike Junkir Steve Slayder Anthony Dilwec Clarkston Hines Erwin Sampsor Dave Browr Randy Cuthber's Scott Berdar Matt Williams Robert Baldwir Ray Farmer Billy Granville Chike Egbuniwe ottie Montgomery
1977 1978 1979 1980 1981 1982 1983 1984 1985 1986 1987 1988 1990 1991 1992 1993 1994 1995 1996 1997 1998 Sco 1999 Sco	Billy Bryar Mike Dunr Carl McGee Craig Hoskins John Brinkmar Cedric Jones Chris Castor Mike Graysor Johnny Hil Harry Warc Mike Junkir Steve Slayder Anthony Dilwec Clarkston Hines Erwin Sampsor Dave Browr Randy Cuthber's Scott Berdar Matt Williams Robert Baldwir Ray Farmer Billy Granville Chike Egbuniwe ottie Montgomery
1977 1978 1979 1980 1981 1982 1983 1984 1985 1986 1987 1988 1990 1991 1992 1993 1994 1995 1996 1997 1998 Scc 1999 Scc 2000	Billy Bryar Mike Dunr Carl McGee Craig Hoskins John Brinkmar Cedric Jones Chris Castor Mike Graysor Johnny Hil Harry Warc Mike Junkin Steve Slayder Anthony Dilwec Clarkston Hines Erwin Sampsor Dave Browr Randy Cuthberi Scott Berdar Matt Williams Robert Baldwir Ray Farmer Billy Granville Chike Egbuniwe ottie Montgomery Ottie Montgomery Mike Hart
1977 1978 1979 1980 1981 1982 1983 1984 1985 1986 1987 1988 1990 1991 1992 1993 1994 1995 1996 1997 1998 Sco 1999 Sco	Billy Bryar Mike Dunr Carl McGee Craig Hoskins John Brinkmar Cedric Jones Chris Castor Mike Graysor Johnny Hil Harry Warc Mike Junkir Steve Slayder Anthony Dilwec Clarkston Hines Erwin Sampsor Dave Browr Randy Cuthber's Scott Berdar Matt Williams Robert Baldwir Ray Farmer Billy Granville Chike Egbuniwe ottie Montgomery
1977 1978 1979 1980 1981 1982 1983 1984 1985 1986 1987 1988 1990 1991 1992 1993 1994 1995 1996 1997 1998 Scc 1999 Scc 2000	Billy Bryar Mike Dunr Carl McGee Craig Hoskins John Brinkmar Cedric Jones Chris Castor Mike Graysor Johnny Hil Harry Warc Mike Junkin Steve Slayder Anthony Dilwec Clarkston Hines Erwin Sampsor Dave Browr Randy Cuthberi Scott Berdar Matt Williams Robert Baldwir Ray Farmer Billy Granville Chike Egbuniwe ottie Montgomery Ottie Montgomery Mike Hart

2003	Chris Douglas
	Ryan Fowler
	Terrell Smith
2004	Giuseppe Aguanno
2005	John Talley
2006	John Talley
2007	Eron Riley
2008	Michael Tauiliili
2009	Thaddeus Lewis
2010	Sean Renfree
2011	Matt Daniels
2012	Sean Renfree
2013	Jamison Crowder
2014	Anthony Boone
2015	Jeremy Cash
2016	Daniel Jones
2017	Joe Giles-Harris
2018	Daniel Jones
2019	Dylan Singleton
2020	Mataeo Durant
2021	Mataeo Durant
2022	Riley Leonard

Micah Harris Trinity Teammate Award

Renamed for one of Duke's most passionate players, the Micah Harris Trinity Teammate Award is presented to the member of the program who displays the highest teammate qualities such as inspiration, unselfishness and commitment to the team. Harris was a three-year letterman from 2001-

03 before being tragically killed in an automobile accident in June of 2004.		
1960	Jerry McGee	
1961	Dave Burch	
1962	John Markas	
1963	Chuck Walker	
1964		
1965	Danny Lonon John Gutekunst	
1966	Mike Shasby	
1967 1968	Mike Murphy	
	Fred Zirkle	
1969	Bob Hepler	
1970	Dick Biddle	
1971	Bob Fitch	
1972	Bill Hanenberg	
1973	Don Shannon	
1974	Mike Bomgardner	
1975	Billy Bryan	
1976	George Page	
1977	Frank DeStefano	
1978	Mike Dunn	
1979	Ned Gonet	
1980	Gary Garstkiewicz	
1981	Brian Baldinger	
1982	Tim Bumgarner	
1983	Mike Grayson	
1984	Scott Russell	
1985	Nick Buoniconti	
1986	Greg Flanagan	
1987	Jim Godfrey	
1988	John Rymiszewski	
1989	Dave Colonna	
1990	Marc Mays	
1991	Erwin Sampson	
1992	Scott Youmans	
1993	Scott Youmans	
1994	Jeff Kapatoes & J.D. Lewis	
1995	Tijan Redmon	
1996	Charles London	
1997	Jeff Hodrick	
1998	Tom Brady	
1999	Chris Combs	
2000	Bobby Campbell	
2001	Mike Hart & Charles Porter	
2002	Ryan Fowler & Terrell Smith	
2003	Drew Ciepcielinski	
2004	Chris Dapolito, Brian Greene,	
Ser	nterrio Landrum & David Martin	
2005	Phillip Alexander, Tim Ball,	
_		

Brendan Dewan & Ronnie Elliott

2006	Casey Camero &
	Deonto McCormick
2007	Clifford Harris & Matt Rumsey
2008	Ryan Wood
2009	Ayanga Okpokowuruk
2010	Chris Rwabukmba
2011	Jeffrey Faris
2012	Jamison Crowder
2013	Brandon Connette
2014	Dezmond Johnson
2015	Jamie Cockey
2016	Kane Banner
2017	Quay Chambers
2018	Chris Taylor
2019	Tre Hornbuckle
2020	Gavin Spurrier
2021	Trevor Horton
2022	Jordan Moore

Ace Parker Award

The Ace Parker Award is presented annually to an individual who overcomes adversity to contribute. Parker was a two-time All-America pick in 1935 and 1936, and, following his successful NFL career, which included a league MVP honor in 1940, was inducted into the Pro Football Hall of Fame in 1972. Parker later served as an assistant coach at Duke from 1947-65.

ודילו וווטווו	05.
1991	Mike McConnell
1992	Robert Baldwin
1993	Dan Clark
1994	Jeroen Egge,
Mik	e Stallmeyer & Billy Granville
1995	Chad Melita
1996	Darius Clark
1997	Eric Scanlon
1998	Lyle Burdine
1999	Austin Smithwick
2000	Fred Harris
2001	B.J. Hill & Drew Strojny
2002	Jamyon Small
2003	Chris Dapolito & Temo George
2004	Kenneth Stanford
2005	Eli Nichols & Andy Roland
2006	Jeramy Edwards & Eli Nichols
2007	Justin Boyle & Ryan Radloff
2008	Vince Oghobaase
2009	Kinney Rucker
2010	Bryan Morgan
2011	Dave Harding
2012	Jordon Byas
2013	Dave Harding
2014	Marcus Aprahamian,
	Chris Hoover & Jack Wise
2015	Kelby Brown
2016	Bryon Fields Jr.
2017	Daniel Jones
2018	Johnathan Lloyd
2019	Will Taylor
2020	DeWayne Carter
2021	Jack Wohlabaugh
2022	Ja'Mion Franklin

Mike Suglia Award

The Mike Suglia Award is presented annually to the sophomore member of the Duke football program who best exemplifies the qualities of the late Mike Suglia.Mike Suglia was an offensive lineman at Duke in 1976-77 who died suddenly during the spring of his sophomore year. In giving this award to a current sophomore, the Duke football program recalls the effort and dedication that Mike brought to everything he did and recognizes that those

qualities live on in each year's recipient.		
1977	Kevin Kelly	
1978	Eddie Brown	
1979	Cedric Jones	
1980	Carl Franks	
1981	Bill Obremsky	
1982	Scott Wilkinson	
1983	Chuck Herring	
1984	Bill Lucas	
1985	Andy Andreasik	
1986	Mike Diminick	

1987	Roger Boone
1988	Erwin Sampson
1989	Randy Cuthbert
1990	Keith DuBose
1991	Colin Mailloux
1992	Jaroen Egge
1993	Carlos Bagley
1994	John Krueger
1995	Laymarr Marshall
1996	Lennie Friedman
1997	Spencer Romine
1998	Todd DeLamielleure
1999	B.J. Hill
2000	Alex Wade
2001	Ryan Fowler
2002	Giuseppe Aguanno
2003	Bob Benion & Mike Dowling
2004	Alex Feinberg
2005	Zach Smith
2006	Peter Shaheen &
	Ayanga Okpokowuruk
2007	Mitchell Lederman
2008	Eriks Reks
2009	Jeffrey Faris
2010	Perry Simmons
2011	Kelby Brown
2012	Marcus Aprahamian
2013	A.J. Wolf
2014	Alex Skidmore
2015	Zavier Carmichael
2016	Clark Bulleit
2017	Alex Gourley
2018	Will Taylor
2019	Jake Bobo
2020	Trevor Horton
2021	Graham Barton
2022	Joshua Pickett

K.D. Kennedy

2001

2002

Iron Devil Award

The K.D. Kennedy Iron Devil Award is presented annually to the Duke player who is on the field for the most snaps. (2001-21)

The K.D. Kennedy Iron Devil Award is presented annually to a player who demonstrates the most heart, durability, and toughness throughout the year. (2022-pres.)

Ronnie Hamilton

Rusty Wilson

2003	Luke Bayer,
	Ryan Fowler & Drew Strojny
2004	John Talley
2005	Chris Davis
2006	John Talley
2007	Chris Davis
2008	Michael Tauiliili
2009	Catron Gainey
2010	Kyle Hill
2011	Perry Simmons
2012	Laken Tomlinson
2013	Jeremy Cash
2014	DeVon Edwards
2015	Breon Borders
2016	Casey Blaser
2017	Evan Lisle
2018	Robert Kraeling
2019	Michael Carter II
2020	Casey Holman
2021	Shaka Heyward
2022	Jack Burns

Sonny Falcone **Iron Duke Award**

The Sonny Falcone Iron Duke Award is presented annually to one offensive player, one defensive player and at least one player in the developmental program for their year-round commitment to strength training and conditioning. These players best exemplify the strength staff's expectations with their daily effort, commitment, pride, tough-ness and discipline. (2011-21)

The Sonny Falcone Iron Duke Award is presented annually to the developmental player who had the best fall in the weight room (2022-pres.)

	weight room (2022-pres.)
2011	Ross Cockrell (0)
	Braxton Deaver (D)
	Cody Robinson (DEV)
2012	Laken Tomlinson (0)
	C.J. France (D)
	Thomas Sirk (DEV)
2013	Shaquille Powell (0)
	Carlos Wray (D)
	Chris Holmes (DEV)
	Sterling Korona (DEV)
2014	Matt Skura (0)
	Jeremy Cash (D)
	Tinashe Bere (DEV)
2015	Tanner Stone (0)
	Johnathan Lloyd (D)
	Keyston Fuller (DEV)
2016	Zach Harmon (0)
	Johnathan Lloyd (0)
	Bryon Fields Jr. (D)
	Elijah Deveaux (DEV)
	Jaylen Miller (DEV)
2017	Daniel Helm (0)
	Tre Hornbuckle (D)
	Koby Quansah (D)
	Leonard Johnson (DEV)
	Patrick Leitten (DEV)
2018	Zach Baker (0)
	Tre Hornbuckle (D)
	Jarett Garner (DEV)
2019	Jack Wohlabaugh (0)
	Tre Hornbuckle (D)
	Koby Quansah (D)
	Caleb Oppan (DEV)
2020	Graham Barton (0)
	Shaka Heyward (D)
	James Hopson II (DEV)
2021	Jack Wohlabaugh (0)
	Ben Frye (D)
	Justin Pickett (DEV)
2022	Jeremiah Hasley

Frances Cutcliffe Spirit of Perseverance Award

Named for the mother of former Duke head coach David Cutcliffe, the Frances Cutcliffe Spirit of Perseverance Award is presented annually to the player who best displays the toughness and perseverance to overcome challenges and continue to strive for victory.

2011	Dave Harding
2012	Kenny Anunike
2013	Justin Foxx
2014	Shaquille Powell
2015	Cody Robinson
2016	Jela Duncan
2017	Bryon Fields Jr.
2018	Davis Koppenhaver
2019	Zach Baker
2020	Will Taylor
2021	Josh Blackwell

Cutcliffe Family Award Named for former Duke head coach David Cutcliffe, the Cutcliffe Family Award is presented annually to the overall most improved player in the program. 2022 Brandon Johnson

All-Southern Conference			
1933	Fred Crawford		
	Tom Rogers Horace Hendrickson		
	Robert Cox		
1934	Earle Wentz Gus Durner		
	Jack Dunlap		
	Ace Parker		
1935	B.O. Cornelius Ace Parker		
	Gus Durner		
1936	James Johnston Joe Brunansky		
	Joe Cardwell		
	Dan Hill, Jr. Elmore Hackney		
	Ace Parker		
1937	Joe Brunansky Herbert Hudgins		
	Woodrow Lipscomb		
1020	Elmore Hackney		
1938	Willard Perdue Fred Yorke		
	Dan Hill, Jr.		
	Eric Tipton Robert O'Mara		
	George McAfee		
	Frank Ribar Allen Johnson		
1939	George McAfee		
	Frank Ribar		
1940	Allen Johnson Tony Ruffa		
	Alex Winterson		
	Bob Barnett Steve Lach		
	Jasper Davis		
1941	Bob Gantt Mike Karmazin		
	Bob Barnett		
1942	Steve Lach Bob Gantt		
1742	Tom Burns		
1943	Tom Davis Benny Cittadino		
1743	Tom Davis		
	Bill Milner		
	Jim Myers Pat Preston		
10.4.4	Buddy Luper		
1944 1945	Tom Davis Ernest Knotts		
	George Clark		
	Kelley Mote Ed Sharkey		
1946	Bill Milner		
	Kelley Mote Al DeRogatis		
1947	Fred Folger		
1948	Louis Allen Louis Allen		
1949	Louis Allen		
1950	Billy Cox Billy Cox		
	Blaine Earon		
1951	Jim Gibson Tank Lawrence		
	Bob Bickel		
1952	Ed Meadows		
	Worth Lutz Bob Burrows		
	Howard Pitt		
	Truett Grant Louis Tepe		
	John Carey		
	Dick Sommers Carl Bonin		
	Call Duilli		

ALL-STAR GAME PARTICIPATION

ALL-	<u>JIAR</u>	UAN
Blue-Gray	Classic	
1939	E	Bill Bailey
		ank Ribar
1940		Jap Davis
		Vinterson
1946		Bill Milner
1948	Ke	lley Mote Bill Davis
1740	Er	ed Folger
1950		Billy Cox
1952	Carl Holben	
	Cars	on Leach
1953	Llo	yd Caudle
1958		Brodhead
		ın Kersey
		g Padgett
1962		Widener
10/2		k Leggett
1963		ck Walker n McNabb
1965 1968		red Zirkle
1700		ey Carter
1970	Di	ck Biddle
		appellano
1972		el Parker
1973	Ric	h Brienza
	J	ohn Ricca
1974	_	John Hill
		e Snyder
1975		roy Slade
1976		Benjamin
1710		ob Grupp
1978		like Dunn
1981		is Tabron
1983		Bennett
	Ph	il Ebinger
1987		e Slayden
	Dewa	yne Terry
1990		Billy Ray
1992		Cuthbert
1993 1995		vid Wafle
1995		y Farmer on Merrill
1997		Egbuniwe
1771		Mannelly
		bi Settles
1999		e Dupree
	Scottie Moi	

Hula	Bowl
1957	Roy Hord
1958	Wray Carlton
1959	Mike McGee
1960	Tee Moorman
1961	Jack Wilson
1963	Jay Wilkinson
1970	Dick Biddle
1971	Ernie Jackson
1972	Steve Jones
1977	Lyman Smith
1981	Dennis Tabron
1983	Ben Bennett
1988	Anthony Dilweg
1989	Chris Port
	Carey Metts
1994	Robert Baldwin
1997	Corey Thomas
1999	Scottie Montgomery
2000	Troy Andrew
2019	Austin Parker
2022	Evan Deckers
2022	Darius Joiner

Senior	Bowl
10.40	

1949	Louis Allen
	Paul Stephanz
1952	Jim Lawrence
1953	Ed Meadows
1954	Jerry Barger
1957	Tom Topping
1965	Chuck Drulis
1967	Andy Beath
1970	Wes Chesson
	Leo Hart
1981	Cedric Jones
1985	Ken Harper
1986	Julius Grantham
	Mike Junkin
1988	Anthony Dilweg
1989	Clarkston Hines
	Chris Port
1990	Billy Ray
1993	Randy Cuthbert
1998	Lennie Friedman
1999	Chris Combs
2012	Conner Vernon
2014	Jamison Crowder
	Laken Tomlinson
2015	*Jeremy Cash
	Ross Martin
2018	^Daniel Jones
2020	Noah Gray
East-West	Shrine Game
1937	Elmore Hackney

1937	Elmore Hackney
	Ace Parker
1939	George McAfee
	Willard Perdue
1940	Tony Ruffa
1943	Ernest Beamer
1948	Al DeRogatis
1955	Bob Pascal
	Sonny Sorrell
1958	Wray Carlton
1959	Mike McGee
1961	Jack Wilson
1963	Jay Wilkinson
1967	Mike Murphy
1970	Wes Chesson
	Leo Hart
1972	Steve Jones
	Ed Newman
1975	Dave Meier
1976	Billy Bryan
1977	Mike Sandusky
	Lyman Smith
1978	Carl McGee
1982	Chris Castor
1983	Phil Ebinger
1986	Mike Junkin
1989	Dave Colonna
1994	Robert Baldwin
1995	Ray Farmer
1997	Tawambi Settles
2003	Ryan Fowler
	Drew Strojny
2005	^Alex Green
2008	Michael Tauiliili
2011	Matt Daniels
2012	*Sean Renfree
2013	Ross Cockrell
2014	Anthony Boone
2015	Will Monday
2018	Daniel Helm
2022	Shaka Heyward

Japan Bowl	
1981	Dennis Tabron
1983	Ben Bennett
	Phil Ebinger

1703	Dell Dellilett
	Phil Ebinger
	Mark Militello
1988	Anthony Dilweg
1989	Clarkston Hines
	Dave Colonna

North-South Game

1949	Louis Allen
1950	Bill Duncan
	Ceep Youmans
1952	James Lawrence
	Ray Green
	Truett Grant
	Byrd Looper
1953	Ed Meadows
1956	Sonny Jurgensen
	Buddy Bass
	Sid Deloatch
1958	Jim Bartal
	George Dutrow
1959	Jim Gardner
1961	Dean Wright
1962	Walter Rappold
	Ken Williams
1963	Stan Crisson
1964	James McCarthy
	Dan Lonon
1965	Chuck Drulis
	Don Lynch
1966	Dave Dunaway
	Bob Matheson
1967	Jay Calabrese
	Andy Beath
	Bob Foyle
1969	Bob Morris
1970	Phil Asack
1972	Dale Grimes

All-Star Classic

1999	Terrence Dupree
	Kevin Lewis

Las Vegas Classic

2003	Matt Zielinski
------	----------------

The Villages Classic

2005	0rrin	Thompsor

Texas vs. The Nation Classic 2009 Thaddeus Lewis

NFLPA Bowl

2014	Takoby Cofield
2015	Max McCaffrey
2016	Breon Borders
2019	Trevon McSwain
	Koby Quansah
2020	Michael Carter II
	Deon Jackson
2021	Josh Blackwell
	Mataeo Durant
	Leonard Johnson
	Jack Wohlabaugh

Medal of Honor Bowl

Tropic Bowl+	
2015	Dwayne Norman
	Lucas Patrick
2019	Tre Hornbuckle
	Edgar Cerenord
2020	*Devery Hamilton
2021	Kade Parmelly

Eric Gallman II

Datrone Young

2022

2022

[^]Selected as the game's MVP *Unable to participate due to injury +Renamed the Spiral Tropical Bowl

ALL-AMERICA SELECTIONS

Louis Allen

#73 • T • GREENSBORO, N.C. 1949 • THIRD TEAM

A third team choice in 1949 by the Associated Press after captaining the Blue Devils to a 6-3 campaign ... joined Ace Parker and Tom Davis as the only Duke players to garner All-Southern Conference honors in three consecutive seasons.

Robert Baldwin

#47 • RB • DELAND, FLA. 1994 • THIRD TEAM

Third team All-America pick by the Associated Press as a senior in 1994 ... also earned ACC Player of the Year honors after rushing for 1,187 yards and 12 TDs as Duke went 8-4 and played in the Hall of Fame Bowl ... kicked off the season by rushing for a school singlegame record 238 yards and four TDs against Maryland.

See page 197-203 for career rushing statistics

Bob Barnett

#16 • C • ALBANY, GA. 1941 • THIRD TEAM

Third team pick by Williamson in 1941 ... served as Duke's captain in 1941 as the Wallace Wade-led Blue Devils rolled to a 9-1 record and the Southern Conference title ... after compiling a perfect 9-0 regular season record, Duke hosted the Rose Bowl in Durham, losing by a 20-16 count to Oregon State ... spearheaded a Duke offense that finished second only to Texas in scoring (32.7 ppg) and a defense that posted five shutouts and allowed just 6.1 points per game.

Graham Barton

#62 • OT • BRENTWOOD, TENN. 2022 • HONORABLE MENTION

Honorable mention All-America choice by *Phil Steele Publications* in 2022 ... helped Duke to a 9-4 overall record, a 5-3 mark in ACC play and a 30-13 victory over UCF in the Military Bowl during junior campaign ... at the conclusion of the season, held a *Pro Football Focus* grade of 88.2, which ranked fifth nationally among offensive tackles and was the only Power 5 tackle to earn 85.0 grades as both a pass blocker and a run blocker ... 2022 first team All-ACC pick.

Buddy Bass

#83 • E • DURHAM, N.C. 1956 • HONORABLE MENTION

Honorable mention choice in 1956 by both the Associated Press and United Press International ... also a first team All-ACC pick after catching nine passes for 136 yards and 1TD, punting 14 times for a 31.7 average and booting nine PATs in 12 attempts.

Andy Beath

#10 • E • CLEARWATER, FLA.
1967 • HONORABLE MENTION

Honorable mention choice in 1967 by the Associated Press after matching the school single-season record for interceptions with six ... represented Duke at both the Senior Bowl and North-South Game and was drafted in the seventh round by the Green Bay Packers.

Ben Bennett

#14 • QB • SUNNYVALE, CALIF. 1983 • THIRD TEAM

Remains one of just two players in ACC history to receive league Rookie and Player of the Year honors (N.C. State's Philip Rivers) ... a third team All-America pick by the Associated Press in 1983, finished his Duke career as the NCAA's all-time leading passer and continues to rank fourth on the ACC's career passing chart with 9,614 yards ... graduated as Duke's all-time leader in pass attempts, completions, yards and touchdowns, with those marks surpassed by Thaddeus Lewis in 2009 ... a sixth round draft choice of the Atlanta Falcons, and later went on to a Hall of Fame career in the Arena Football League.

See page 185-196 for career passing statistics

Jean Berry

#60 • G • MOORESVILLE, N.C. 1962 • FIRST TEAM

First team All-America choice by the Football Writers Association of America in 1962 ... helped Duke to a three-year overall record of 23-8 along with three ACC championships and an appearance in the 1961 Cotton Bowl ... two-time first team All-ACC pick as the Blue Devils went 16-2 in league play during his career.

Dick Biddle

#64 • LB • PARKERSBURG, W. VA. 1968 • HONORABLE MENTION 1970 • THIRD TEAM

Two-time All-America pick with honorable mention honors from the Associated Press in 1968 and third team accolades from the same outlet two years later ... two-time first team All-ACC pick ... went on to play in the Hula Bowl and Blue-Gray Classic following his senior season ... retired in 2013 as the head coach at Colgate after becoming the winningest coach in Patriot League history (137-73) and guiding the Red Raiders to an NCAA I-AA national runner-up finish in 2003.

Charles Bowser

#9 • DE • PLYMOUTH, N.C. 1981 • HONORABLE MENTION

Honorable mention choice in 1981 by the Associated Press after registering a school single-season record 17.5 quarterback sacks ... also earned first team All-ACC honors and graduated as Duke's career leader in sacks (22.0).

John Brinkman

#85 • TE • FAYETTE CITY, PA. 1980 • HONORABLE MENTION

Honorable mention choice in 1980 by the Associated Press after catching 32 passes for 337 yards and two touchdowns ... also received first team All-ACC and Duke MVP honors.

Joe Brunansky

#49 • T • BEAVER FALLS, PA.
1936 • THIRD TEAM
1937 • SECOND TEAM

Received third team mention from Williamson in 1936 and second team honors from Newspaper Enterprise America in 1937 ... a mainstay on the Blue Devil line in the mid-1930s ... guided Duke to a three-year ledger of 24-5-2 including a pair of Southern Conference championships ... helped open holes for some of Duke's finest offensive backs including Ace Parker, Elmore Hackney, George McAfee and Eric Tipton ... two-time All-Southern Conference selection ... fourth round pick of the Cardinals in the 1938 NFL Draft.

Billy Bryan

#71 • C • BURLINGTON, N.C. 1976 • FIRST TEAM

First team All-America honoree from the Football Writers Association of America and Walter Camp Foundation following his senior season in 1976 ... two-time first team All-ACC honoree ... named to the Silver Anniversary All-ACC Team ... two-time winner of the Jacobs Blocking Trophy ... played 13 seasons in the NFL with the Denver Broncos, appearing in four Super Bowls.

Dwight Bumgarner

#84 • E • LEXINGTON, N.C. 1960 • THIRD TEAM

Third team All-America honoree by the Associated Press in 1960 as Duke went 8-3, won the ACC title and defeated Arkansas, 7-6, in the Cotton Bowl ... honored with the Jacobs Blocking Trophy as the ACC's top blocker .. also an Academic All-ACC selection in 1960 ... drafted in the ninth round by the Washington Redskins.

Bob Burrows

#66 • G • ASHEBORO, N.C. 1953 • THIRD TEAM

Guided Duke to the ACC title and a 7-2-1 overall record, earning third team All-America honors from the Associated Press ... played alongside All-America tackle Ed Meadows as Duke finished the year ranked 18th nationally.

Jay Calabrese

#30 • FB • COLLEGE PARK, MD. 1965 • HONORABLE MENTION

Honorable mention choice as a sophomore in 1965 by the Associated Press after leading Duke in both rushing (154-658 & 9 TDs) and scoring (54 points) ... also earned first team All-ACC accolades.

See page 199 for career rushing statistics

Wray Carlton

#27 • HB • WALLACE, N.C. 1957 • HONORABLE MENTION 1958 • HONORABLE MENTION

Two-time honorable mention All-America choice in 1957 and 1958 ... in 1957, selected by Associated Press, United Press International and Newspaper Enterprise America after rushing for 833 yards and eight touchdowns while catching eight passes for 174 yards and two more scores ... in 1958, chosen by the United Press International after leading Duke in rushing (164-636 & 6 TDS), receiving (17-189 & 2 TDS), kickoff returns (13-332) and scoring (56 points) ... also a two-time first team All-ACC pick and finished third in the balloting for ACC Player of the Year in 1958.

See page 197-203 for career rushing statistics

DeWayne Carter

#90 • DT • PICKERINGTON, OHIO 2022 • THIRD TEAM

Third team All-America choice by College Football Network in 2022 after compiling 36 tackles, a team-best 11.0 TFL, 5.5 sacks, four PBUs, three caused fumbles, three fumble recoveries and five 0B pressures to help Duke to a 9-4 ledger ... in 2022, finished tied for first in the ACC and tied for third nationally in fumble recoveries, while forced fumbles were tied for fourth in the league and tied for 13th nationally ... two-time All-ACC pick (3rd team in 2021 & 2nd team in 2022) ... first three-time team captain in program history.

See page 227-230 for career defensive statistics

Henley Carter

#89 • WR • FORT DEFIANCE, VA. 1968 • HONORABLE MENTION

Honorable mention choice in 1968 by the Associated Press after leading the ACC and ranking seventh nationally in receiving with 65 catches for 892 yards and two TDs.

See page 204-214 for career receiving statistics

Gordon Carver

#15 • HB • DURHAM, N.C. 1944 • HONORABLE MENTION

Honorable mention choice in 1944 by the Associated Press after captaining Duke to six wins and a victory over Alabama in the Sugar Bowl ... led Duke in receiving with 13 catches for 252 yards as well as defensive interceptions with three.

Jeremy Cash

#16 • S • MIAMI, FLA.
2013 • SECOND TEAM
2014 • SECOND TEAM
2015 • FIRST TEAM (UNANIMOUS)

Three-time All-America pick including unanimous first team honoree as a senior in 2015 after carding 101 tackles, 18.0 tackles for loss, 2.5 sacks, three caused fumbles, four PBUs and eight QB pressures ... also in 2015, earned ACC Defensive Player of the Year honors and was a finalist for both the Nagurski (National Defensive Player of the Year) and Thorne (National Defensive Back of the Year) Awards ... second team All-America choice by both the Walter Camp Foundation and Football Writers Association of America in 2014 after posting 111 tackles, 10.5 tackles for loss, 5.5 sacks and two INTs ... second team All-America honoree from USA Today in 2013 after carding 121 tackles, 9.5 tackles for loss and four INTs while helping Duke to a 10-4 record, the ACC Coastal Division championship, berth in the Chick-fil-A Bowl and a final national ranking of No. 23 by the Associated Press ... three-time All-ACC choice (1st team in 2013 & 2015 and 2nd team in 2014) in 39 games (38 starts) at Duke, registered 333 total tackles, 38.0 tackles for loss, 8.0 sacks, six INTs. nine caused fumbles, three fumble recoveries and 15 QB pressures ... represented Duke in the Reese's Senior Bowl on January 30, 2016, in Mobile, Ala., and participated in the NFL Combine February 23-29, 2016, in Indianapolis, Ind. ... signed free agent contract with the NFL's Carolina Panthers in May, 2016.

See page 227-230 for career defensive statistics

Chris Castor

#86 • WR • CARY, N.C. 1982 • SECOND TEAM

Earned the ACC's Player of the Year award and a second team All-America citation from the Associated Press in 1982 after catching 46 passes for 952 yards and 13 TDs ... established school single-season record for average yards per reception (20.70) — a mark that stood until 2007 (Eron Riley; 20.75) ... also named Duke's team MVP ... fifth round selection of the Seattle Seahawks in the 1983 NFL Draft.

See page 204-214 for career receiving statistics

Wes Chesson

#41 • E • EDENTON, N.C. 1970 • HONORABLE MENTION

Honorable mention choice in 1970 by the Associated Press after setting ACC single-season records for both receptions (74) and receiving yards (1,080) ... ACC single-season yardage record stood until 1987 (Duke's Clarkston Hines; 1,093) while single-season receptions record stood until 1992 (Maryland's Marcus Badgett; 75) ... graduated as Duke's career leader in receptions (164), receiving yards (2,399) and 100-yard receiving games (9) ... seventh round pick of the Atlanta Falcons in the 1971 NFL Draft ... inducted into the Duke Athletics Hall of Fame in 2013.

Benny Cittadino

#48 • E • LONG BRANCH, N.J. 1943 • HONORABLE MENTION

Honorable mention choice in 1943 by both the Associated Press and United Press International ... also a first team All-Southern Conference pick as the Blue Devils captured the league championship.

Ernie Clark

#87 • DE • SOUTHERN PINES, N.C. 1973 • HONORABLE MENTION

Associated Press honorable mention choice as a junior in 1973 after posting 12.0 quarterback sacks, four caused fumbles and three fumble recoveries ... also a first team All-ACC pick.

George Clark

#28 • HB • WILSON, N.C. 1945 • THIRD TEAM

Earned third team All-America recognition from the Football Coaches in 1945 after rushing for 530 yards ... three-time all-conference selection ... helped the Blue Devils to Southern Conference crowns in 1943, 1944 and 1945, and scored two rushing TDs in Duke's 29-26 victory over Alabama in the 1945 Sugar Bowl ... set Duke records for longest punt return (95 yards versus Wake Forest in 1944) and punt return average in a season (19.7 in 1944) ... second round choice of the Pittsburgh Steelers in the 1946 NFL Draft.

See page 197-203 for career rushing statistics

Ross Cockrell

#6 • CB • WAXHAW, N.C. 2012 • HONORABLE MENTION

Honorable mention choice by *Sports Illustrated* as a junior in 2012 after recording 71 tackles, 4.0 tackles for loss, five INTs and 13 PBUs ... two-year team captain ... two-time first team All-ACC choice in 2012 and 2013 ... four-time Academic All-ACC pick ... finished 49-game career with 233 tackles, 7.0 tackles for loss, 2.0 quarterback sacks, 12 INTs, two caused fumbles and 42 PBUs ... selected in the fourth round (109th overall pick) of the 2014 NFL Draft by the Buffalo Bills.

Year	UT	AT	TT	INT	PBU	CF	FR
2010	37	23	60	3	7	0	0
2011	35	21	56	1	9	0	0
2012	47	24	71	5	13	1	0
2013	35	11	46	3	13	1	0
Total	154	79	233	12	42	2	0

Chris Combs

#93 • DT • ROANOKE, VA.
1999 • HONORABLE MENTION

Earned honorable mention All-America citation in 1999 from the Associated Press after leading Duke in both tackles for loss (15.0) and 0B pressures (10) ... added 57 total tackles and 2.0 sacks en route to a third straight All-ACC nod (1st team in 1998-99; 2nd team in 1997) ... finished career as Duke's all-time leader in tackles for loss (57.5) ... selected in the sixth round by the Pittsburgh Steelers in the 2000 NFL Draft.

Year	UT	AT	TT	QBS	TFL	INT	PBU
1996	26	27	53	8.0	11.0	0	1
1997	56	18	74	6.0	17.0	0	3
1998	30	17	47	4.0	14.5	0	0
1999	42	15	57	2.0	15.0	0	0
Total	154	77	231	20.0	57.5	0	4

Billy Cox

#17 • HB • MT. AIRY, N.C. 1949 • HONORABLE MENTION 1950 • FIRST TEAM

Honorable mention All-America pick by the Associated Press in 1949 ... first team All-America choice by Collier's in 1950 after captaining Duke to a 7-3 record by throwing for a then-school record 1,428 yards and picking up 567 yards on the ground ... two-time All-Southern Conference pick ... rallied the Blue Devils

from a 21-0 halftime deficit against Georgia Tech to win, 30-21, on November 4, 1950 ... against the Yellow Jackets, hit on 12-of-22 passes for 133 yards while rushing for an additional 144 yards.

See page 185-196 for career passing statistics See page 197-203 for career rushing statistics

Fred Crawford

T • WAYNESVILLE, N.C. 1932 • SECOND TEAM 1933 • FIRST TEAM (CONSENSUS)

Duke's first All-America selection ... became the first athlete from the state of North Carolina to be named to a football All-America squad, earning second team nonors (Associated Press & United Press International) in 1932 and a consensus first team citation (Associated Press, Newspaper Enterprise America & Collier's) a year later ... led the Blue Devils to a 10-2 win over Tennessee en route to a 9-1 season record and the Southern Conference championship in 1933 ... three seasons at Duke (1931-32-33) were head coach Wallace Wade's first three years and Duke compiled an overall record of 21-7-2 over that stretch ... enshrined in the College Football Hall of Fame.

Stan Crisson

#86 • E • CHERRYVILLE, N.C. 1963 • HONORABLE MENTION

Honorable mention choice in 1963 by the Associated Press, United Press International, Newspaper Enterprise America and Williamson after matching ACC single-season records for receptions (46) and TD receptions (7) ... finished the season with 559 receiving yards and equaled the ACC single-game standard for TD catches with three against Clemson ... also a first team All-ACC pick ... finished career as Duke's all-time leader in receptions (98), receiving yards (1,107) and TD receptions (10).

See page 204-214 for career receiving statistics

Jamison Crowder

#3 • PR • MONROE, N.C. 2013 • SECOND TEAM 2014 • SECOND TEAM

Second team All-America honoree in 2013 as a punt returner from the Football Writers Association of America, Phil Steele and Sports Illustrated after finishing second in the ACC and sixth nationally in punt return average (16.04) with two returns for touchdowns ... also caught an ACC single-season record 108 passes for 1,360 yards and eight TDs during the 2013 season as Duke went 10-4, captured the ACC Coastal Division championship and appeared in the Chick-fil-A Bowl ... all-purpose second team All-America choice by Lindy's in 2014 after compiling 1,359 all-purpose yards while Duke went 9-4 and appeared in the Hyundai Sun Bowl ... caught 85 passes for 1,044 yards and six TDs while returning 22 punts for 280 yards and two additional scores fourth round choice of the Washington Redskins in the 2015 NFL Draft.

Crowder's Punt Return Statistics

Year	PR	Yards	Avg.	TD
2011	13	122	9.39	0
2012	5	66	13.20	0
2013	25	401	16.04	2
2014	22	280	12.73	2
Total	45	940	12 27	- 4

See page 204-214 for career receiving statistics

Mike Curtis

#33 • FB • ROCKVILLE, MD. 1964 • THIRD TEAM

Third team All-America pick by Newspaper Enterprise America as a fullback in 1964 after leading the Blue Devils in rushing with 497 yards ... also a standout linebacker ... first round pick of the Baltimore Colts in the 1965 NFL Draft ... earned All-Pro accolades in 1968 and 1969 while playing in a pair of Super Bowls (III and V) ... professional career spanned 14 seasons with Baltimore, Seattle and Washington.

Tom Davis

#30 • HB • WILSON, N.C. 1944 • THIRD TEAM

Third team All-America honoree by the Associated Press in 1944 ... finished outstanding career as the school's second all-time leading rusher behind Ace Parker ... led Duke to three league crowns and to the 1942 Rose and 1945 Sugar bowls.

See page 197-203 for career rushing statistics

Matt Daniels

#40 • S • FAYETTEVILLE, GA. 2011 • SECOND TEAM

Second team All-America selection by the Walter Camp Foundation in 2011 after ranking third in the ACC in tackles per game (10.50) ... also earned first team All-ACC honors from the Atlantic Coast Sports Media Association while finishing third in the balloting for ACC Defensive Player of the Year ... represented Duke in the annual East-West Shrine Game on January 18, 2012, in Tampa, Fla ... signed free agent contract with the NFL's St. Louis Rams in May, 2012.

See page 227-230 for career defensive statistics

Sidney Deloatch

#74 • T • ROANOKE RAPIDS, N.C. 1956 • HONORABLE MENTION

Honorable mention choice in 1956 by both the Associated Press and United Press International after helping Duke to a 5-41 record including a 4-1 league ledger ... also a first team All-ACC pick as the Blue Devil defense allowed just 10.0 points per game.

Al DeRogatis

#68 • T • NEWARK, N.J. 1948 • FIRST TEAM

Served as team captain and garnered first team All-America honors from *The Chicago Tribune* in 1948 ... enshrined in the College Football Hall of Fame ... played for the NFL's New York Giants and twice was named All-Pro

Chuck Drulis

#85 • E • ST. LOUIS, MO. 1965 • HONORABLE MENTION

Named honorable mention All-America in 1965 by the Associated Press after leading the Blue Devils in receiving with 39 catches for 390 yards and two Tbs ... also earned first team All-ACC honors and served as an alternate team captain ... after participating in both the North-South Game and Senior Bowl, was a 10th round pick of the St. Louis Cardinals in the 1966 NEI Deaft

Year	Rec.	Yards	Avg.	TD
1963	17	232	13.65	0
1964	20	193	9.65	4
1965	39	390	10.00	2
Total	76	815	10.72	6

Dave Dunaway

#86 • E • JACKSONVILLE, FLA. 1966 • HONORABLE MENTION

An honorable mention All-America pick in 1966 after registering 43 pass receptions for 614 yards and three TDS ... also punted 65 times for a 36.0 yards per kick average ... played in the North-South Game and was chosen in the second round of the 1967 NFL Draft by the Green Bay Packers.

See page 204-214 for career receiving statistics

Jack Dunlap

G • LAWTON, OKLA. 1934 • THIRD TEAM

Received third team All-America honors from Liberty after captaining the 1934 Blue Devils to a 7-2 overall record ... played tackle on Duke's 1933 Southern Conference championship team before moving to guard for the 1934 campaign ... also received all-conference and all-state accolades.

Mike Dunn

#8 • QB • HAMPTON, VA. 1977 • HONORABLE MENTION

Honorable mention All-America pick at QB in 1977 by the Associated Press after completing 102-of-191 (.534) passes for 1,239 yards with seven TDs and nine INTs while rushing 161 times for 576 yards and seven TDs ... also rushed for three PATs for 48 total points and earned Duke MVP accolades.

See page 185-196 for career passing statistics See page 197-203 for career rushing statistics

George Dutrow

#47 • HB • WASHINGTON, D.C. 1957 • HONORABLE MENTION

Garnered honorable mention accolades in 1957 from Williamson after rushing for 625 yards and three TDs and catching a team-high 10 passes for 100 yards and two TDs ... also punted 46 times for a 36.2 yards per boot average and posted four interceptions on defense as Duke went 6-3-2 and appeared in the Orange Bowl.

See page 197-203 for career rushing statistics

Blaine Earon

#83 • E • ALTOONA, PA. 1950 • FIRST TEAM

Earned first team All-America accolades in 1950 from the Associated Press after leading Duke to a 7-3 record in head coach Wallace Wade's final season ... starred on defense as Duke allowed its opponents to average just 10.8 points per game.

<u>Phil Ebinger</u>

#53 • C • ATLANTA, GA. 1983 • THIRD TEAM

Third team All-America choice by Football News in 1983 serving as Duke's team captain ... helped protect ACC Player of the Year Ben Bennett, who threw for 3,086 yards and 17 TDs while leading the league in total offense ... twice earned first team All-ACC and Associated Press honorable mention All-America honors in both 1982 and 1983.

DeVon Edwards

#27 • KR • COVINGTON, GA. 2013 • SECOND TEAM 2014 • HONORABLE MENTION 2015 • HONORABI F MENTION

Three-time All-America choice as a return specialist .. second team All-America pick by the Walter Camp Foundation in 2013 after ranking third nationally in kickoff return average (30.21) as Duke posted a 10-4 ledger, won the ACC Coastal Division championship and appeared in the Chick-fil-A Bowl ... honorable mention All-America honoree from Sports Illustrated in both 2014 and 2015 ... in 2014, ranked 20th nationally in kickoff return average (25.69) ... in 2015, led the ACC and ranked fifth nationally in kickoff return average (29.17) while establishing Duke single-season record with three kickoff returns for TDs ... three-time All-ACC and three-time Academic All-ACC pick ... also a second team CoSIDA Academic All-America choice in 2015.

Edwards' Kickoff Return Statistics

Year	Att.	Yards	Avg.	TD
2013	19	574	30.21	2
2014	29	745	25.69	1
2015	24	700	29.17	3
2016	2	41	20.50	0
Total	74	2 060	27 84	6

Edwards' Defensive Statistics

Year	UT	AT	П	INT	PBU
2013	37	27	64	3	6
2014	77	56	133	1	9
2015	50	51	101	1	6
2016	18	11	29	0	1
Total	182	145	327	5	22

Ray Farmer

#22 • FS • KERNERSVILLE, N.C. 1994 • THIRD TEAM

Third team All-America choice by the Associated Press in 1994 after helping Duke to an 8-4 ledger ... two-time All-ACC pick ... finished his career with 261 tackles and as the NCAA single-season (5/1993) and career record holder for blocked kicks with 11 ... enjoyed a three-year pro career after being selected in the fourth round of the NFL Draft by the Philadelphia Eagles.

Farmer's Defensive Statistics

Year	UT	AT	TT	INT	PBU
1992	0	0	0	0	0
1993	37	31	68	3	4
1994	53	29	82	2	7
1995	72	39	111	2	6
Total	162	99	261	7	17

Fred Folger

WB • MOUNT AIRY, N.C. 1947 • HONORABLE MENTION

Honorable mention All-America selection in 1947 by United Press International after rushing for 304 yards, passing for 383 yards, returning 33 punts for 296 yards, punting 68 times for a 42.84 average and registering a team-high five INTs on defense ... also garnered first team All-Southern Conference honors ... graduated as Duke's career leader in punting average (41.89) and defensive INTs (13) ... selected in the 20th round of the 1948 NFL Draft by the Pittsburgh Steelers.

Folger's Rushing Statistics

Year	Att.	Yards	Avg.	TD
1946	5	-28	-5.60	0
1947	93	304	3.27	1
1948	81	232	2.86	2
Total	179	508	2.83	3

Folger's Passing Statistics

Year	Cmp	Att	INT	Pct.	Yards	TD
1946	0	0	0	-	0	0
1947	28	65	9	.431	383	_
1948	27	70	4	.386	457	2
Total	55	135	13	407	840	2

Folger's Punting Statistics

Year	Att.	Yards	Avg.	Lg
1946	18	762	42.33	-
1947	68	2,913	42.84	_
1948	49	1,980	40.41	-
Total	135	5,655	41.89	-

Bob Foyle

#62 • MG • HAWTHORNE, N.J. 1967 • HONORABLE MENTION

Tabled honorable mention All-America in 1967 by the Associated Press after spearheading a Duke defense that allowed 259.60 total yards per game and held nine of 10 opponents to 21 or fewer points ... also earned Duke MVP honors and first team All-ACC accolades for the second straight season.

Billy Futrell

#25 • HB • LYNCHBURG, VA. 1962 • HONORABLE MENTION

Received honorable mention All-America honors in 1962 from Newspaper Enterprise America ... rushed for 387 yards and six TDs on 60 carries ... also earned Academic All-ACC accolades.

Futrell's Rushing Statistics

Year	Att.	Yards	Avg.	TD
1961	11	49	4.45	0
1962	60	387	6.45	6
1963	54	220	4.07	1
Total	125	656	5.25	7

Bob Gantt

#45 • E • DURHAM. N.C. 1942 • FIRST TEAM 1943 • FIRST TFAM

Duke's first two-time first team All-America, earning accolades from Football News in 1942 and United Press International in 1943 ... paced Duke in scoring in 1943 with 47 points after booting a school single-season record 41 PATs ... two-time first team All-Southern Conference honoree ... also lettered in basketball and track & field at Duke.

Mark Gilbert

#28 • CB • FAYETTEVILLE, N.C. 2017 • FOURTH TEAM

Fourth team All-America pick by Athlon Sports in 2017 after posting 35 tackles, 3.0 TFL, six INTs and 15 PBUs while helping Duke to a 7-6 record and win over Northern Illinois in the Quick Lane Bowl ... in the ACC, ranked first in total passes defended (21), second in INTs and second in PBUs and was the leading vote-getter among CBs in the all-league halloting.

Joe Giles-Harris

#44 • I B • NYACK, N.Y. 2017 • SECOND TEAM

Second team All-America choice by the Walter Camp Football Foundation and CBS Sports in 2017 after compiling 125 tackles, 16.0 TFL, 4.5 sacks, one INT, four PBUs, one caused fumble and nine QB pressures to help Duke to a 7-6 ledger ... in 2017, led all ACC LBs in TFL and became the first player in Duke history to register 125+ tackles and 16.0+ TFL in a single campaign ... three-time All-ACC pick (HM in 2016 & 1st team in 2017 & 2018).

See page 227-230 for career defensive statistics

Scotty Glacken

#17 • QB • BETHESDA, MD. 1963 • HONORABLE MENTION

An Associated Press honorable mention All-America pick in 1963 after ranking third nationally in TD passes with 12, matching the ACC single-season record ... for the year, completed 101-of-201 (.502) pass attempts for 1,265 yards with 12 TDs and eight INTs while rushing for 85 additional yards and three TDs ... matched the ACC single-game record for TD passes with four against Clemson ... two-time second team All-ACC pick ... also played baseball at Duke, earning team MVP honors in 1964 ... chosen in the seventh round of the 1966 AFL Draft by the Denver Broncos.

See page 185-196 for career passing statistics

Pete Goddard
#64 • G • ROCKY MOUNT, N.C. 1941 • HONORABLE MENTION

An honorable mention All-America choice by the Associated Press from Duke's 1941 squad that went 9-1. captured the Southern Conference title and hosted Oregon State in the Rose Bowl ... helped the Blue Devils rank second nationally in scoring by averaging 34.56 points per contest.

Noah Grav

#87 • TE • LEOMINSTER, MASS. 2019 • SECOND TEAM

Second team All-America pick by the Walter Camp Football Foundation in 2019 after finishing with 51 receptions for 392 yards (7.69) and three TDs ... the 51 catches were a team-best, led all ACC tight ends and ranked second among Power 5 TEs ... the 51 receptions were also the second-most in Duke single-season history ... the 392 receiving yards ranked 14th on Duke's single-season chart.

Art Gregory

#77 • T • AIKEN, S.C. 1961 • THIRD TEAM 1962 • SECOND TEAM

Third team Associated Press All-America pick in 1961 and second team choice a year later by the same outlet ... also won the Jacobs Blocking Trophy in each of those seasons while earning first team All-ACC honors ... played on three ACC championship teams in 1960-61-62 ... helped the Blue Devils to a three-year ledger of 23-8 including a 7-6 win over Arkansas in the 1961 Cotton Bowl.

Dale Grimes

#54 • C • ALIQUIPPA, PA. 1972 • HONORABLE MENTION

Named honorable mention All-America by the Associated Press in 1972 ... helped open holes for Steve Jones, who rushed for 1,271 yards and six TDs to earn ACC Player of the Year honors ... also a first team All-ACC selection and represented Duke in the North-South Game.

Bob Grupp

#12 • DB • LANGHORNE, PA 1976 • HONORABLE MENTION

Earned honorable mention All-America honors from the Associated Press as a defensive back after captaining Duke to a 5-5-1 ledger ... recorded 39 tackles, one INT and five PBUs ... also handled Duke's punting chores and averaged 39.87 vards per kick on 45 boots ... two-time first team All-ACC pick in the secondary ... selected in the seventh round of the 1977 NFL Draft by the New York Jets and went on to earn first team NFL All-Pro and Pro Bowl honors as a punter with the Kansas City Chiefs in 1979.

Elmore Hackney

#66 • QB • DURHAM, N.C. 1937 • SECOND TEAM

Second team All-America pick by Newspaper Enterprise America in 1937 after guiding Duke to a 7-2-1 ledger ... led the Blue Devils in scoring with nine TDs and 10 PATs . had a 14-carry, 123-yard performance to guide Duke to a 19-6 win over Tennessee during the 1935 campaign . over three-year career, rushed for 1,359 yards while helping the Blue Devils to a 24-5-1 record with Southern Conference championships in 1935 and 1936

See page 197-203 for career rushing statistics

Tom Hall

#6 • WR • FAYETTEVILLE, N.C. 1976 • HONORABLE MENTION

Secured honorable mention All-America honors from the Associated Press in 1976 after leading Duke in receiving with 44 catches for 594 yards and one TD ... led the ACC in both recentions per game (4.00) and receiving yards per game (54.00) while earning first team all-league accolades ... a year later, capped one of the greatest comebacks in Duke history by catching a seven-yard TD pass from QB Mike Dunn with 13 seconds left in the game as the Blue Devils rallied from a 24-9 fourth quarter deficit for a 25-24 victory against Georgia Tech.

See page 204-214 for career receiving statistics

Bill Hanenberg

#30 • DB • WAYNE, N.J. 1972 • HONORABLE MENTION

Named honorable mention All-America by the Associated Press in 1972 ... served as a team captain and helped Duke hold 10 of 11 opponents to 16 or fewer points ... posted three INTs on the season and twice earned ACC Defensive Back of the Week honors following games against Virginia and North Carolina ... also a two-time first team All-ACC choice.

Andre Harris Jr.

#55 • OT • OKLAHOMA CITY, OKLA. 2022 • HONORABLE MENTION

Honorable mention All-America choice by College Football Network in 2022 ... helped Duke to a 9-4 overall record, a 5-3 mark in ACC play and a 30-13 victory over UCF in the Military Bowl during lone season in Durham ... blocked for a Duke attack to register 31 rushing touchdowns, which set a program record for a single season ... helped anchored an offensive line unit that ranked first in the ACC in sacks allowed (17) and tackles for loss allowed (51).

Leo Hart

#10 • QB • KINSTON, N.C. 1968 • HONORABLE MENTION 1969 • HONORABI F MENTION 1970 • HONORARI F MENTION

Three-time honorable mention All-America choice by the Associated Press in 1968-69-70 ... also a three-time first team All-ACC selection ... graduated as Duke's career leader in pass completions (468), pass attempts (872), pass completion percentage (.554) and passing yards (6,116) ... finished career ranking fifth in NCAA history in both completions and total offensive yards ... became the first QB in ACC history to earn first team all-league honors three times, lead the conference in passing yardage three years and pace the league in total offense three seasons ... selected in the third round of the 1971 NFL Draft by the Atlanta Falcons inducted into the Duke Athletics Hall of Fame in 1988 and the North Carolina Sports Hall of Fame in 2008.

See page 185-196 for career passing statistics

Mike Hart

#81 • TF • SAYVILLE, N.Y. 2001 • HONORABLE MENTION

An Associated Press honorable mention All-America pick in 2001 after catching 30 passes for 476 yards and four TDs ... two-time All-ACC and two-time Academic All-ACC choice ... finished career with 86 catches for 1,370 yards and six TDs.

See page 204-214 for career receiving statistics

Dan Hill

#35 • C • ASHEVILLE, N.C. 1938 • FIRST TEAM

Three-year starter and first team All-America pick by Newspaper Enterprise America, Liberty, Walter Camp Foundation & Hearst Newspapers in 1938 after Duke went 9-1 and fell to Southern California in the Rose Bowl ... finished 10th in the balloting for the Heisman Trophy ... served as co-captain of the Iron Dukes defensive unit that recorded nine shutouts during the regular season ... led Duke to a three-year record of 25-4-1 ... enshrined in the College Football Hall of Fame.

Clarkston Hines

#12 • WR • CHAPEL HILL, N.C. 1988 • FIRST TEAM 1989 • FIRST TEAM (CONSENSUS)

One of three two-time first team All-America selections in school history ... established school, ACC and NCAA records during his career with the Blue Devils ... consensus first team All-America pick following his senior season in 1989 ... also received first team honors in 1988 from the Football Writers Association of America graduated as Duke's career leader in receptions (189). receiving yards (3,318), touchdown receptions (38) and 100-yard receiving games (17) ... in 1989, named the ACC Player of the Year after catching 61 passes for 1,149 yards and 17 TDs as Duke captured a share of the league title ... remains the only player in ACC history to register three 1,000-yard receiving campaigns ... named the recipient of the McKevlin Award as the top athlete in the ACC in 1989 ... College Football Hall of Fame inductee in 2010 and North Carolina Sports Hall of Fame in 2023.

See page 204-214 for career receiving statistics

Roy Hord

#60 • T • CHARLOTTE, N.C. 1957 • FIRST TEAM

Named first team All-America by Williamson following the 1957 season ... guided Duke to a three-year record of 19-9-4 with two berths in the Orange Bowl in 1954 and 1957 ... played six seasons in the NFL with Los Angeles, Philadelphia and the New York Jets.

Dave Hurm

#82 • E • NEWARK, DEL. 1957 • HONORABLE MENTION

Received honorable mention All-America citation from United Press International in 1957 ... caught five passes for 44 yards and one TD while recording one INT on defense ... helped Duke to a 6-3-2 overall ledger and final national ranking of No. 16 by the Associated Press.

Frank Irwin

1944 • HONORABLE MENTION

Received honorable mention All-America honors from the Associated Press in 1944 after Duke went 6-4, won the Southern Conference championship and defeated Alabama, 29-26, in the Sugar Bowl ... aided a Blue Devil defense that allowed 200.67 total vards and 9.30 points per game.

Ernie Jackson

#13 • DB • HOPKINS, S.C.
1971 • FIRST TEAM (CONSENSUS)

One of six Duke players to earn consensus first team All-America honors ... starred at Duke from 1969-71 ... as a senior in 1971, returned two interceptions for touchdowns ... also named the ACC Player of the Year in 1971, becoming the league's first defensive player to win the honor ... first player in ACC history to earn league player of the week honors on both offense and defense ... named to the Silver Anniversary All-ACC Team ... seventh round pick of the Saints in the 1972 NFL Draft, and went on to play nine professional seasons with New Orleans. Atlanta and Detroit.

Bill Jones #79 • T • RICHMOND, VA. 1965 • HONORABLE MENTION

Farned honorable mention All-America accolades from the Associated Press in 1965 ... helped the Blue Devil offense average 346.40 total yards per game, the program's highest total since 1941 ... also received first team All-ACC, Academic All-ACC and second team Academic All-America honors.

Cedric Jones

#26 • WR • WFI DON, N.C. 1981 • SECOND TEAM

After averaging nearly 20 yards per catch and scoring 10 TDs, tabbed to the All-America second unit by the Associated Press in 1981 ... finished career with 99 catches for 1,732 yards and 21 TDs ... a third round draft choice of New England in the 1982 NFL Draft ... played nine seasons with the Patriots and made an appearance in Super Bowl XX.

See page 204-214 for career receiving statistics

Steve Jones

#46 • RB • SANFORD, N.C. 1972 • THIRD TEAM

Received third team All-America honors from the Associated Press following senior season in 1972 ... held the school's career rushing mark for over 30 years before Chris Douglas surpassed his total of 2,951 vards during the 2004 season ... rushed for a Duke single-season record 1,236 yards in 1972 ... gained over 850 yards in both 1970 and 1971 ... scored 20 career TDs on the ground ... picked in the fifth round by the Rams in 1973

and played six seasons in the National Football League. See page 197-203 for career rushing statistics

Mike Junkin

#48 • LB • BELVIDERE, ILL. 1985 • HONORABLE MENTION 1986 • SECOND TEAM

Honorable mention All-America pick by the Associated Press as a junior in 1985 after posting 162 tackles including 12.0 tackles for loss ... a year later, received second team All-America honors from both the Associated Press and Sporting News after setting a school single-season mark with 188 total stops ... had 100 or more tackles in three straight seasons ... ranks atop Duke's all-time tackles chart with 513 career hits ... first round pick of the Cleveland Browns in the

See page 227-230 for career defensive statistics

Sonny Jurgensen #18 • DB • WILMINGTON, N.C.

1956 • HONORABLE MENTION

An honorable mention All-America pick by the Associated Press as a defensive back in 1956 ... registered one INT as the Blue Devils held eight of 10 opponents to seven points or less ... also played QB and threw for 371 yards and two TDs ... selected in the fourth round of the 1957 NFL Draft by the Philadelphia Eagles ... enjoyed an 18-season NFL career with the Eagles and Washington Redskins, throwing for 32,224 yards and 255 TDs and was a five-time Pro Bowl selection ... retired as the NFL's all-time leader in passing yardage ... member of the North Carolina Sports Hall of Fame (1971), Duke Athletics Hall of Fame (1979) and Pro Football Hall of Fame (1983).

See page 147 for NFL biographical sketch

Mike Karmazin

#42 • T • IRWIN, PA. 1941 • SECOND TEAM

Second team All-America choice by Life Magazine in 1941 after helping the Blue Devils to a 9-1 mark guided the Blue Devils to a three-year record of 24-4 from 1939-41.

John Kerns

#49 • T • GENEVA, OHIO 1944 • HONORABLE MENTION

In his only season as a letterman, received an honorable mention All-America nod from both the Associated Press and United Press International in 1944 after Duke went 6-4 with a victory over Alabama in the Sugar Bowl.

Bill Khayat

#37 • TE • YORK, PA.
1994 • HONORABLE MENTION

Picked up honorable mention All-America recognition from Football News in 1994 after catching 49 passes for 562 yards and two TDs ... capped the season off with a 11-catch, 109-yard performance against Wisconsin in the Hall of Fame Bowl ... also earned second team All-ACC and Academic All-ACC honors.

See page 204-214 for career receiving statistics

Ernie Knotts

#47 • G • ALBEMARLE, N.C. 1944 • HONORABLE MENTION 1945 • SECOND TEAM

Honorable mention All-America choice in 1944 by both the Associated Press and United Press International ... second team All-America pick by the Football Coaches in 1945 as Duke went 6-2 and cantured the Southern Conference championship for the third straight year ... served as team captain and also received All-Southern Conference honors ... held the nickname "Bear" .. inducted into the Duke Athletics Hall of Fame in 1993.

Steve Lach

#37 • HB • ALTOONA, PA. 1941 • FIRST TEAM

Garnered first team All-America recognition from Newspaper Enterprise America, Liberty and Collier's in 1941 ... in 1941, punted for a school single-season record 45.89 average and rushed for 532 yards and 10 TDs while helping Duke to a 9-1 record and Rose Bowl berth ... finished ninth in the balloting for the Heisman Trophy ... first round pick of the Cardinals in the 1942 NFL Draft ... enshrined in the College Football Hall of Fame.

Lach's Rushing Statistics

Year	Att.	Yaras	Avg.	עו
1939	0	0	-	0
1940	46	315	6.85	5
1941	63	532	8.44	10
Total	109	847	7.77	15

Lach's Punting Statistics

Year	Att.	Yards	Avg.	Lg
1939	14	545	38.93	-
1940	43	1,662	38.65	60
1941	28	1,285	45.89	64
Total	85	3.492	41.08	64

Sims Lenhardt

#12 • K • CHARLESTON, S.C. 1999 • HONORABLE MENTION

An honorable mention All-America selection by Football News in 1999 ... led Duke in scoring with 59 points by making 14-of-18 field goal attempts and all 17 PAT attempts ... three-time All-ACC selection ... three-time Academic All-ACC choice ... graduated as Duke's alltime leader in total points (240) and field goals (55).

See page 220-221 for career kicking statistics

Dan Lonon

#76 • T • HICKORY, N.C. 1964 • HONORABLE MENTION

Picked up honorable mention All-America citation from the Associated Press in 1964 after captaining Duke to a second place finish in the ACC ... guided a defense that allowed just 13.50 points per game and surrendered more than 21 points just once during the season ... also a first team All-ACC choice.

Buddy Luper #20 • HB • ROCKY MOUNT, N.C. 1943 • HONORABLE MENTION

Honorable mention All-America choice in 1943 by both the Associated Press and United Press International after leading Duke in rushing yards (520), passing yards (351), total offensive yards (871), punt return yards (221) and all-purpose yards (811) ... also a first team All-Southern Conference pick after helping the Blue Devils to a 9-1 record and league championship.

Johnny Markas #61 • G • MORGANTON, N.C.

1962 • HONORABLE MENTION

Team captain and honorable mention All-America selection in 1962 by Williamson as Duke went 8-2 and won the ACC championship ... helped the Blue Devils allow just 43 total points while posting a perfect 6-0 ledger in conference play.

Ross Martin

#35 • K • SOLON, OHIO 2012 • HONORABLE MENTION 2014 • HONORABLE MENTION 2015 • HONORABLE MENTION

Three-time honorable mention All-America pick by Sports Illustrated in 2012, 2014 and 2015 ... topped the 100-point plateau in all three seasons with 106 in 2012, 107 in 2014 and 120 in 2015 ... four-time All-ACC and Academic All-ACC selection ... finished career as Duke's all-time leader in total points (430), field goals (78) and PATs (196) ... represented Duke in the Reese's Senior Bowl on January 30, 2016, in Mobile, Ala. ... signed free agent contract with the NFL's New York Jets in May, 2016.

See page 220-221 for career kicking statistics

Bob Matheson

#53 • LB • BOONE, N.C. 1965 • HONORABLE MENTION 1966 • FIRST TEAM

Honorable mention All-America pick by the Associated Press in 1965 and a first team All-America honoree by Sporting News, Associated Press and Time Magazine in 1966 ... team captain and Duke's MVP in 1966 ... two-time first team All-ACC pick ... named to both the Silver Anniversary and 50th Anniversary All-ACC teams ... first round selection of the Dolphins in the 1967 NFL Draft ... played 14 professional seasons ... a member of two Super Bowl championship teams with Miami including the 1972 squad that remains the only team in NFL history to go undefeated through the regular season and win the Super Bowl.

George McAfee

#22 • HB • IRONTON, OHIO 1939 • SECOND TEAM

Led Duke in rushing, receiving, scoring, kickoff returns, punt returns, interceptions and punting en route to earning second team All-America honors from Associated Press. United Press International and News Enterprise America in 1939 as the Blue Devils went 8-1 ... as a senior, had 23 runs of 20 or more vards and punted 40 times for a 38.2 average ... guided Duke to a three-year ledger of 24-4-1 ... enshrined in the College Football Hall of Fame in 1961 ... enjoyed an outstanding professional career with the Chicago Bears and earned induction into the Pro Football Hall of Fame 1966.

See page 147 for NFL biographical sketch

McAfaa's Bushing Statistics

menice 3	nusining s			
Year	Att.	Yards	Avg.	TD
1937	48	287	5.98	3
1938	17	22	1.29	0
1939	96	596	6.21	7
Total	161	905	5.62	10

J.V. McCarthy

#66 • T • RUMSON, N.J. 1964 • HONORABLE MENTION

Tabbed honorable mention All-America by the Associated Press in 1964... helped protect All-ACC OB Scotty Glacken, who led the league in pass completions and TD passes, and open holes for All-ACC RB Mike Curtis, who rushed for 497 vards and four TDs.

Carl McGee

#3 • LB • CINCINNATI, OHIO 1976 • HONORABLE MENTION

Secured honorable mention All-America accolades from the Associated Press in 1976 ... carded 130 total tackles along with 5.0 tackles for loss, two caused fumbles and one INT ... also received first team All-ACC honors

See page 227-230 for career defensive statistics

Mike McGee

#68 • G • ELIZABETH CITY, N.C. 1958 • HONORABLE MENTION 1959 • FIRST TEAM

Honorable mention All-America selection by *United Press International* in 1958 and a first team All-America pick by *Time Magazine* and *Football Writers Association* in 1959 ... also captured ACC Player of the Year honors and the Outland Trophy as the top interior lineman in the nation in 1959 ... two-time first team All-ACC choice ... named to both the Silver Anniversary and 50th Anniversary All-ACC squads ... enshrined in the College Football Hall of Fame ... second round draft pick of the NFL's St. Louis Cardinals in 1960 ... served as Duke's head coach from 1971-78.

Hal McElhaney

#35 • FB • BURGETTSTOWN, PA. 1957 • HONORABLE MENTION

Named honorable mention All-America by four outlets — Associated Press, Football Coaches, United Press International & Williamson — in 1957 ... team captain while rushing for 227 yards and two TDs and earning the ACC's Jacobs Blocking Trophy for the second consecutive year ... two-time ACC wrestling champion in the 191-pound division ... selected in the eighth round of the 1957 NFL Draft by the Philadelphia Eagles ... inducted into the Duke Athletics Hall of Fame in 1995.

McElhaney's Rushing Statistics

Year	Att.	Yards	Avg.	TD
1955	50	185	3.70	3
1956	90	449	4.99	1
1957	55	227	4.13	2
Total	195	861	4.42	6

John McNabb

#60 • G • CHARLESTON, W. VA. 1965 • HONORABLE MENTION

Named honorable mention All-America in 1965 by the Associated Press after winning the ACC's Jacobs Blocking Trophy ... also a first team All-ACC pick in 1965 while serving as an alternate captain.

Ed Meadows

#70 • T • OXFORD, N.C.
1952 • FIRST TEAM
1953 • FIRST TEAM

Became Duke's second two-time first team All-America honoree in 1952 and 1953 ... first team pick by Collier's in 1952 after helping Duke to an 8-2 overall record as the Blue Devils won the Southern Conference title ... first team choice by Football Writers Association, Football Digest and Williamson in 1953 after guiding the Blue Devils to a 7-2-1 overall record and the first ACC championship ... also named to the Silver Anniversary All-ACC Team ... represented Duke in the Senior Bowl in 1954 ... third-round pick of the Colts and played six seasons in the NFL ... enshrined into the Duke Athletics Hall of Fame in 2016.

Dave Meier

#62 • LB • POTTSTOWN, PA. 1975 • HONORABLE MENTION

Honorable mention All-America pick by the Associated Press in 1975 after leading Duke with 150 total tackles and adding three INTs... posted a season-high 16 tackles against both Georgia Tech and Southern California ... also served as team captain and earned first team All-ACC honors.

See page 227-230 for career defensive statistics

Bruce Mills

#89 • DE • THOMASVILLE, N.C. 1970 • HONORABLE MENTION

An honorable mention All-America choice by the Associated Press in 1970 after registering 97 tackles and three caused fumbles ... also a first team All-ACC selection.

Bill Milner

#67 • G • WAYNESVILLE, N.C. 1943 • FIRST TEAM 1946 • SECOND TEAM

Named first team All-America by the New York Sun after guiding Duke to an 8-1 ledger in 1943 ... helped Duke outscore its opponents by a 335-34 count in 1943 ... second team All-America pick by Football Writers Association and Football Coaches Association in 1946 after captaining the Duke team.

Will Monday

#41 • P • FLOWERY BRANCH, GA. 2014 • HONORABLE MENTION

Picked up honorable mention All-America recognition from Sports Illustrated in 2014 after ranking third in the ACC and 27th nationally in punting average (42.68) ... four-time All-ACC and Academic All-ACC pick ... finished career as Duke's all-time leader in punting average (42.64) ... represented Duke in the East-West Shrine Game and participated in the NFL Combine February 23-29, 2016, in Indianapolis, Ind. ... signed free agent contract with the NFL's Pittsburgh Steelers in May, 2016.

See page 226 for career punting statistics

Tee Moorman

#85 • E • MIAMI, FLA. 1960 • FIRST TEAM

First team All-America selection in 1960 by the Football Writers Association of America and Football News after catching a then school-record 54 passes for 476 yards and three TDs ... in 1960, helped Duke to an 8-3 record, the ACC championship and a 7-6 win over Arkansas in the Cotton Bowl ... caught the game-tying touchdown pass from Don Altman late in the fourth quarter in the bowl victory over the Razorbacks ... named to the Silver Anniversary All-ACC Team ... earned an NCAA Silver Anniversary Award in 1986.

Moorman's Receiving Statistics

Year	Rec.	Yards	Avg.	TD	
1958	11	142	12.91	1	
1959	6	91	15.17	1	
1960	54	476	8.82	3	
Total	71	709	9 99	5	

Brian Morton

#17 • P • WINTER HAVEN, FLA. 2000 • FIRST TEAM

First team All-America selection by the Football Writers Association of America and Sporting News as a senior in 2000 after averaging 45.2 yards per punt ... average led the ACC and ranked second nationally and continues to stand second on Duke's single-season chart ... also received first team All-ACC accolades in 2000 ... closed his career with an ACC-record 12,000 career punting yards.

See page 220-221 for career kicking statistics

Kelly Mote #32 • E • HAPEVILLE, GA.

#32 • E • HAPEVILLE, GA. 1945 • HONORABLE MENTION

Garnered honorable mention All-America honors from the Associated Press in 1945 as Duke went 6-2 and captured the Southern Conference crown ... also earned first team all-league honors and served as Duke's game captain for the final three weeks in victories over Georgia Tech, N.C. State and North Carolina.

Mike Murphy

#53 • C • LOUISVILLE, KY.
1967 • HONORABLE MENTION

Secured honorable mention All-America honors by the Associated Press in 1967 after serving as team captain ... also earned first team All-ACC honors and represented Duke at the East-West Shrine Game.

Jim Mvers

#41 • G • MADISON, W. VA. 1943 • HONORABLE MENTION

An honorable mention All-America pick by both the Associated Press and United Press International in 1943 ... helped the Blue Devils to an 8-1 ledger and Southern Conference title as Duke outscored its opponents by a 335-34 margin on the year.

Ed Newman

#74 • OG • WOODBURY, N.Y. 1971 • SECOND TEAM 1972 • HONORABLE MENTION

Second team All-America choice by Football News in 1971 before garnering honorable mention accolades from the Associated Press a season later ... was a key element in the Duke offense during his tenure as quarterback Leo Hart, receiver Wes Chesson and back Steve Jones set school records ... two-time All-ACC selection ... two-time ACC wrestling champion (1970-71) in the heavyweight division ... chosen in the sixth round of the 1973 NFL Draft by Miami, and helped the Dolphins to three Super Bowl berths ... four-time NFL All-Pro pick in 1981-82-83-84 ... inducted into the Duke Athletics Hall of Fame in 1987.

Vince Oghobaase

#3 • DT • HOUSTON, TEXAS 2009 • THIRD TEAM

Third team All-America selection in 2009 by *Sporting News* after posting 37 tackles, 7.5 tackles for loss and 2.5 quarterback sacks ... two-time honorable mention All-ACC choice ... named team captain as a senior ... played in 44 career games and totaled 165 tackles, 36.5 tackles for loss and 14.0 quarterback sacks.

Oghobaase's Defensive Statistics

Total	71	0.4	165	26 E-122	14 0-02	0
2009	18	19	37	7.5-33	2.5-15	0
2008	23	28	51	9.0-38	6.0-33	0
2007	20	29	49	12.0-42	4.5-29	0
2006	10	18	28	8.0-19	1.0-6	0
year	UI	ΑI	- 11	IFL	GR2	INI

Robert Oxendine

#63 • OT • ARLINGTON, VA. 1982 • SECOND TEAM

Received second team All-America accolades from Football News in 1982 after co-captaining the Blue Devils to a 6-5 ledger and third place finish in the ACC ... provided protection for quarterback Ben Bennett, who established school single-season records for passing vards (3.033) and TDs (20).

Johnny Palmer #53 • C • LYNCHBURG, VA.

#53 • C • LYNCHBURG, VA. 1953 • HONORABLE MENTION

An honorable mention All-America pick by *United Press International* in 1953 after helping Duke to a 7-2-1 ledger and ACC championship ... helped the Blue Devil defense surrender an average of 8.10 points per game with six opponents scoring seven points or less.

Ace Parker

#34 • HB • PORTSMOUTH, VA. 1935 • SECOND TEAM 1936 • FIRST TEAM (CONSENSUS)

Two-time All-America pick ... earned second team All-America honors from Newspaper Enterprise America in 1935 and first team accolades from Associated Press, United Press International, Walter Camp Foundation and Hearst Newspapers a year later ... guided Duke to a three-year record of 24-5 from 1934-36, serving as team captain in final season as the Blue Devils went 9-1 ... finished sixth in the balloting for the Heisman Trophy ... enshrined in the College Football Hall of Fame ... second round pick of the NFL's Brooklyn Dodgers in 1937 ... earned the league's Most Valuable Player award in 1940 and inducted into the Pro Football Hall of Fame in 1972 ... played Major League Baseball for the Philadelphia Athletics.

See page 147 for NFL biographical sketch See page 197-203 for career rushing statistics

Bob Pascal

#20 • HB • BLOOMFIELD, N.J. 1955 • FIRST TEAM

Received first team All-America honors from Williamson in 1955 ... became Duke's first two-time first team All-ACC performer ... helped Duke to a 22-6-3 three-year ledger including the 1954 ACC crown and a 34-7 win over Nebraska in the Orange Bowl ... in the win over Nebraska, rushed nine times for 91 yards and scored the first touchdown of the game with a seven-yard dash ... paced the Blue Devils in rushing in both 1954 and 1955 and was Duke's MVP in 1955. ... in a 14-0 win over Wake Forest on November 19, 1955, rushed 20 times for a career-high 157 yards ... finished career with 1,523 rushing yards and 19 TDs ... third round selection of the Baltimore Colts in the 1956 NFL Draft.

See page 197-203 for career rushing statistics

John Patterson

#74 • OT • ALLENTOWN, PA.
1977 • HONORABLE MENTION

An honorable mention All-America selection by the Associated Press in 1977 as Duke's Ione All-ACC selection.

Gary Pellom

#63 • OT • FAYETTEVILLE, N.C. 1975 • HONORABLE MENTION

Named honorable mention All-America by the Associated Press in 1975 ... helped the Duke offense compile 4,074 yards of total offense, reaching the 4,000-yard barrier for just the third time in school history (1968 & 1970).

Damond Philyaw-Johnson

#85 • KR • PENSACOLA, FLA. 2019 • FOURTH TEAM

Fourth team All-America choice by *Phil Steele Publications* in 2019 after registered 549 yards on 17 returns (32.29) with two TDs ... matched NCAA single-game record with two KORs for TDs against Wake Forest in 2019 ... the two KORs for scores in a single game marked the second time in ACC history a player achieved the feat ... the 251 KOR yards versus the Demon Deacons marked the highest single-game total in school history, while the 98-yarder in that contest tied with Shaun Wilson at the time for the 10th longest return in program history.

Alex Piasecky

#57 • E • JEANETTE, PA. 1941 • HONORABLE MENTION

Garnered honorable mention All-America honors from the Associated Press after helping the 1941 squad to a 9-1 record and berth in the Rose Bowl ... part of a defensive unit that allowed 41 total points through nine regular season games and an offense that ranked second nationally in scoring (34.56).

Chris Port

#73 • OT • WANAQUE, N.J. 1989 • FIRST TEAM

First team All-America choice by the Football Writers Association of America in 1989 after helping the Blue Devils to an 8-4 record and appearance in the All American Bowl ... key component to a Blue Devil offense that averaged 31.4 points per game and included All-America receiver Clarkston Hines ... two-time first team All-ACC pick ... named the recipient of the Jacobs Blocking Trophy in 1989 as the top blocker in the ACC .. spent six seasons with the New Orleans Saints after being selected in the 12th round of the 1990 NFL Draft.

Pat Preston

#50 • T • THOMASVILLE, N.C. 1943 • FIRST TEAM

Received first team All-America honors from Associated Press and International News Service in 1943 after helping the Blue Devils outscore their opponents by a 335-34 margin on the season ... led Duke to an 8-1 mark and the Southern Conference championship ... lone defeat of the campaign came to No. 4 Navy, 14-13.

Frank Ribar

#50 • T • ALLIQUIPPA, PA. 1939 • SECOND TEAM

Second team All-America choice by Hearst Newspapers in 1939 ... helped Duke to a three-year ledger of 24-4-1 from 1937-39 including Southern Conference titles in both 1938 and 1939 ... member of the 1938 Duke squad that rolled through the regular season unbeaten, untied and unscored upon and then played against Southern California in the Rose Bowl.

John Ricca

#76 • DT • BETHESDA, MD. 1973 • HONORABLE MENTION

Tabled honorable mention All-America in 1973 by the Associated Press ... helped Duke rank first in the ACC in pass defense and second in both rush and total defense ... also a first team All-ACC pick.

Tony Ruffa

#52 • T • WASHINGTON, PA. 1940 • SECOND TEAM

Named second team All-America by Associated Press. Williamson and Liberty following the 1940 campaign after helping Duke to a 7-2 record ... guided Duke to a three-year 24-4 ledger ... member of Duke's 1938 squad that went 9-1 and played in the Rose Bowl.

Chris Rumph II

#96 • DE • GAINESVILLE, FLA. 2019 • FIRST & SECOND TEAM

First and second team All-America pick by Pro Football Focus and Sports Illustrated, respectively, in 2019 after amassing 47 tackles, 13.5 TFL, 6.5 sacks, three PBUs, 11 QB pressures and one forced fumble ... the 13.5 season TFL mark ranked sixth in the ACC ... posted a season-best 4.0 TFL in a victory at Middle Tennessee, which tied him with six others, including himself, for seventh all-time on Duke's single-game chart ... recorded a season-high eight tackles, including 3.5 sacks as Duke topped Miami in its regular season finale ... the final sack total in the game marked the second highest in Duke history ... the 6.5 season sacks tied with Phillip Alexander (2003) for ninth all-time on Duke's single-season charts.

See page 227-230 for career defensive statistics

Rich Searl

#12 • DB • NORTH PLAINFIELD, N.J. 1970 • HONORABLE MENTION 1971 • HONORABI F MENTION

Two-time honorable mention All-America selection by the Associated Press in 1970 and 1971 ... in 1970, posted 173 tackles and ranked second in the ACC with seven INTs ... in 1971, tied for the team lead with five INTs ... three-time first team All-ACC choice ... graduated as Duke's all-time leader in INTs (16) and record stood until 2006 (John Talley; 18).

Matt Skura

#62 • C • COLUMBUS, OHIO 2015 • SECOND TEAM

Second team All-America choice by USA Today in 2015 after helping Duke to an 8-5 ledger and 44-41 overtime win over Indiana in the New Fra Pinstrine Rowl served as team captain and earned first team All-ACC honors ... tied for second in the balloting for the ACC's Jacobs Blocking Trophy ... represented Duke at the NFL Combine February 23-29, 2016, in Indianapolis, Ind. ... signed free agent contract with the NFL's Baltimore Ravens in May, 2016.

Red Smith

#49 • HB • WINSTON-SALEM, N.C.

1951 • FIRST TEAM

Named first team All-America by Collier's in 1951 after leading the Southern Conference in punting (40.66) . in addition to his punting, rushed 99 times for 442 yards while scoring five TDs ... played on Duke's 1952 baseball team that advanced to the College World Series ... on the diamond. Smith helped the Blue Devils to a 31-7 mark in 1952 by batting .413 with six home runs and 36 RBI.

Smith's Punting Statistics

Year	Att.	Yards	Avg.	Lg
1951	47	1,911	40.66	-
1952	22	711	32.32	-
1953	1	27	27.00	-
Total	70	2,649	37.84	-

See page 197-203 for career rushing statistics

Will Snyderwine

#96 • K • POTOMAC, MD. 2010 • FIRST TEAM

First team All-America selection by the American Football Coaches Association in 2010 ... made 21-of-24 (.875) field goals and all 32 of his PAT attempts for 95 total points ... set then school single-season records for field goals, consecutive field goals made (18) and field goal percentage while posting the second-highest point total behind Clarkston Hines' 104-point campaign in 1989 ... ranked first in the ACC and sixth nationally in field goals per game (1.75).

See page 220-221 for career kicking statistics

Chuck Stavins

#77 • T • NIAGARA FALLS, N.Y. 1965 • HONORABLE MENTION

An honorable mention All-America pick in 1965 by the Associated Press as Duke went 6-4 ... aided a defensive unit that allowed 15.70 points per game and held six opponents to 15 points or less.

Keith Stoneback

#45 • LB • LANSDALE, PA. 1973 • HONORABLE MENTION 1974 • THIRD TEAM

Honorable mention All-America pick by the Associated Press in 1973 after leading the ACC in tackles with 173 third team All-America honoree by Football News following senior season in 1974 after posting 134 total tackles while helping Duke to six victories ... two-year team captain ... two-time first team All-ACC honoree ... finished career with eight games with 16+ tackles including a career-high 23 stops against N.C. State in 1973.

See page 227-230 for career defensive statistics

Dennis Tabron

#25 • DB • BUNN, N.C. 1980 • HONORABLE MENTION

Received honorable mention All-America citation from the Associated Press in 1980 after leading the ACC in INTs per game (0.45) ... on the year, posted five INTs and four PBUs ... against Clemson, matched ACC single-game record with three INTs and set Duke single-game standard for INT return yards with 128 ... finished career with nine INTs.

Michael Tauiliili

#34 • LB • HOUSTON, TEXAS 2008 • SECOND TEAM

Second team All-America honoree by the Walter Camp Foundation in 2008 ... led the ACC and ranked third nationally in tackles per game (11.67) ... closed the season with 140 tackles, 13.0 tackles for loss and four interceptions to earn first team All-ACC honors and finish third in the balloting for ACC Defensive Player of the Year ... also served as team captain and received Duke's MVP award ... logged 434 career stops with 46.0 tackles for loss ... earned Defensive MVP honors in the 84th annual East-West Shrine Game on January 17, 2009.

See page 227-230 for career defensive statistics

Eric Tipton

#20 • FB • PETERSBURG, VA. 1938 • FIRST TEAM

Named first team All-America by the United Press International following the 1938 season ... helped the Blue Devils to a perfect 9-0 regular season record by rushing for 577 yards while completing 22-of-51 passes for 269 yards and two TDs ... served as co-captain with Dan Hill on the 1938 club that fell. 7-3, in the Rose Bowl to Southern California ... enshrined in the College Football Hall of Fame ... chosen in the 15th round of the 1939 NFL Draft by the Washington Redskins

See page 197-203 for career rushing statistics

Laken Tomlinson

#77 • OG • CHICAGO, ILL. 2014 • FIRST TEAM

Consensus All-America choice in 2014 after guiding Duke to a 9-4 record and berth in the Hyundai Sun Bowl ... received first team honors from Walter Camp Foundation, Associated Press and second team accolades from USA Today, Athlon and Sporting News ... helped the Blue Devils become the first offense in school history to average 180+ rushing yards and 210+ passing yards per game ... as a senior, served as team captain, earned a snot on the AFCA Good Works Team and was the recipient of the FWAA/Orange Bowl Courage Award ... also a two-time first team All-ACC pick and represented Duke at both the Senior Bowl and 2015 NFL Combine ... first round pick by the Detroit Lions in the 2015 NFL Draft, going 28th overall ... the highest Duke player drafted since Mike Junkin went fifth overall to the Cleveland Browns in 1987, and just the sixth Duke player to be selected in the first round of the draft.

Tom Topping

#76 • T • ROANOKE RAPIDS, N.C. 1957 • FIRST TEAM

First team All-America choice by Football Writers Association in 1957 ... also received All-ACC and Team MVP accolades ... a mainstay along the Blue Devil line from 1955-57 ... led Duke to a three-year record of 18-9-4 ... helped the Blue Devils capture the ACC championship in 1955 and play in the 1958 Orange Bowl.

Earle Wentz

#47 • E • SCHOOLFIELD, VA. 1934 • SECOND TEAM

Second team All-America choice by Liberty in 1934 as Duke went 7-2 ... also tabbed Duke's Team MVP in 1934 . two-time All-Southern Conference pick ... guided the Blue Devils to a three-year overall ledger of 23-6.

Jay Wilkinson

#15 • HB • NORMAN, OKLA. 1963 • FIRST TEAM

Earned first team All-America pick by Football Coaches Association, Football Writers Association and United Press International and ACC Player of the Year honoree in 1963 after setting a school single-season record with 12 TDs ... finished ninth in the balloting for the Heisman Trophy ... helped Duke to a three-year record of 20-9-1 and two ACC titles in 1961 and 1962 ... continues to hold Blue Devil records for punt return yards in a game (160) and punt returns for touchdowns in a season (2) . played in the East-West Shrine Game and the Hula Bowl ... ninth round selection of the Chicago Bears in

Wilkinson's Rushing Statistics

the 1964 NFL Draft.

Year	Att.	Yards	Avg.	TD
1961	0	0	-	0
1962	54	279	5.17	0
1963	117	631	5.39	6
Total	171	910	5.32	6

Wilkinson's Receiving Statistics

Year	Att.	Yards	Avg.	TD
1961	12	210	17.50	2
1962	6	65	10.83	1
1963	14	256	18.29	5
Total	32	531	16.59	8

Wilkinson's Punt Return Statistics

Year	No.	Yards	Avg.	TD
1961	22	328	14.91	2
1962	28	259	9.25	0
1963	15	174	11.60	1
Total	65	761	11.71	3

Wilkinson's Kickoff Return Statistics

Year	No.	Yards	Avg.	TD
1961	4	72	18.00	0
1962	10	219	21.90	0
1963	9	260	28.89	0
Total	23	551	23 96	0

Matt Williams

#78 • OT • BIRMINGHAM, ALA. 1994 • SECOND TEAM

One of three All-America selections on Duke's 1994 squad ... a second team honoree by United Press International following the Blue Devils' 8-4 season that included seven straight wins and a trip to the Hall of Fame Bowl in Tampa, Fla. ... served as team captain and garnered All-ACC accolades in 1994.

Garland Wolfe

#47 • G • GREENSBORO, N.C. 1944 • HONORABLE MENTION

Secured honorable mention All-America accolades from United Press International in 1944 after Duke went 6-4 and defeated Alabama, 29-26, in the Sugar Bowl.

COLLEGE FOOTBALL HALL OF FAME

Fred Crawford

1973

T • WAYNESVILLE, N.C.

Inducted in 1973 ... lettered three seasons (1931-32-33) as Duke went 21-7-2 during his tenure ... two-time All-America pick in 1932 (2nd team) and 1933 (1st team) ... Duke's first All-America selection ... became the first athlete from the state of North Carolina to be named to a football All-America squad ... led the Blue Devils to a 9-1 season record and the Southern Conference championship in 1933 ... team captain and All-Southern Conference selection in 1933 ... enshrined in both the Duke Sports (1976) and North Carolina Sports (1964) Halls of Fame.

Al DeRogatis

1986

Inducted in 1986 ... lettered four seasons (1945-46-47-48) ... member of Duke's 1945 squad that captured the Southern Conference title and finished the year ranked 13th in the final Associated Press national poll ... All-Southern Conference pick in 1946 ... team captain and first team All-America honoree in 1948 ... second round choice of the NFL's New York Giants in 1949 and twice was named All-Pro ... earned induction into the Duke Sports Hall of Fame in 1985.

Dan Hill

1962

#35 • C • ASHEVILLE, N.C.

Inducted in 1962 ... lettered three seasons (1936-37-38) ... helped Duke to a three-year record of 25-4-1 with three top-20 finishes in the final Associated Press national poll (11th in 1936, 20th in 1937 & 3rd in 1938) ... member of two Southern Conference championship squads in 1936 and 1938 ... first team All-America pick in 1938 ... served as co-captain of the 1938 Iron Dukes unit that recorded nine shutouts during the regular season and finished the year 9-1 following a 7-3 loss to Southern California in the Rose Bowl ... also enshrined in both the Duke Sports (1975) and North Carolina Sports (1972) Halls of Fame.

Clarkston Hines

2010

#12 • WR • CHAPEL HILL, N.C.

Inducted in 2010 ... lettered four seasons (1986-87-88-89) ... two-time first team All-America selection in 1988 and 1989 ... three-time All-ACC pick ... consensus first team All-America pick following his senior season in 1989 ... in 1989, named the ACC Player of the Year after catching 61 passes for 1,149 yards and 17 TDs as Duke captured a share of the league title and played in the All American Bowl ... had 68 grabs for 1,067 yards and 10 TDs as a junior and 57 catches for 1,093 yards and 11 TDs during sophomore campaign ... at the time of induction, was Duke's career leader in receptions (189), receiving yards (3,318), touchdown receptions (38) and 100-yard receiving games (17) ... the only player in ACC history to register three 1,000-yard receiving campaigns ... held league record for TD receptions ... recipient of the McKevlin Award as the top athlete in the ACC in 1989 ... inducted into the Duke Sports Hall of Fame in 1999 and the North Carolina Sports Hall of Fame in 2023.

See page 204-214 for career receiving statistics

Howard Jones

1951

COACH • EXCELLO, OHIO

Inducted in 1951 ... served as Duke's head coach in 1924 and compiled a record of 4-5 (.444) in one season with the Blue Devils ... also served as the head coach at Syracuse (1908), Yale (1909 & 1913), Ohio State (1910), Iowa (1916-23) and Southern California (1925-40) ... compiled an overall head coaching record of 194-64-21 (.733) and won five national crowns with Yale (1909) and Southern California (1928, 1931, 1932 & 1939) ... played football at Yale and was a member of three national championship teams (1905, 1906 & 1907).

Steve Lach

1980

#37 • HB • ALTOONA, PA.

Inducted in 1980 ... lettered three seasons (1939-40-41) ... helped Duke to a three-year record of 24-4 and two Southern Conference crowns (1939 & 1941) ... garnered first team All-America recognition in 1941 ... punted for a school single-season record 45.9 average and rushed for 532 yards and 10 TDs in 1941 while helping Duke to a 9-1 record and Rose Bowl berth ... two-time All-Southern Conference choice ... first round pick of the Cardinals in the 1942 NFL Draft ... inducted into the Duke Sports Hall of Fame in 1980.

Lach's Rushing Statistics

Year	Att.	Yards	Avg.	TD
1939	0	0	_	0
1940	46	315	6.85	5
1941	63	532	8.44	10
Total	109	847	7.77	15

George McAfee

1961

#22 • HB • IRONTON, OHIO

Inducted in 1961 ... lettered three seasons (1937-38-39) ... helped Duke to a three-year record of 24-4-1 ... member of two Southern Conference championship squads in 1938 & 1939 ... in 1939, led Duke in rushing, receiving, scoring, kickoff returns, punt returns, interceptions and punting en route to earning second team All-America honors as the Blue Devils went 8-1 ... first round pick of the Chicago Bears in 1940 ... had jersey #5 retired by the Bears ... enshrined in the Pro Football Hall of Fame (1966) ... inducted into the Duke Sports (1975) and North Carolina Sports (1967) Halls of Fame.

McAfee's Rushing Statistics

Year	Att.	Yards	Avg.	TD
1937	48	287	5.98	3
1938	17	22	1.29	0
1939	96	596	6.21	7
Total	161	905	5.62	10

Mike McGee

1990

#68 • G • ELIZABETH CITY, N.C.

Inducted in 1990 ... lettered three seasons (1957-58-59) ... member of Duke's 1957 club that played in the Orange Bowl and finished the year ranked 16th nationally ... first team All-America pick in 1959 ... captured the Outland Trophy in 1959 as the top interior lineman in the nation ... 1959 ACC Player of the Year ... two-time first team All-ACC choice ... named to both the Silver Anniversary and 50th Anniversary All-ACC squads ... second round draft pick of the NFL's St. Louis Cardinals in 1960 ... served as Duke's head coach from 1971-78 ... enshrined in the Duke Sports (1983) and North Carolina Sports (1991) Halls of Fame.

1974

Inducted in 1974 ... served as Duke's head coach from 1951-65 and compiled a record of 93-51-9 (.637) in 15 seasons ... a 1931 Duke graduate and three-year football letterman (1928-29-30) ... guided Duke to one Southern Conference title (1952) and six ACC crowns (1953, 1954, 1955, 1960, 1961 & 1962) ... ACC Coach of the Year pick in 1954, 1960 & 1962 ... led Duke to appearances in the Orange Bowl (1954 & 1957) and Cotton Bowl (1960) ... head football coach at Delaware from 1940-50, compiling a record of 49-16-2 (.739) ... inducted into the Duke Sports Hall of Fame in 1976.

Ace Parker

1955

#34 • HB • PORTSMOUTH, VA.

Inducted in 1955 ... lettered three seasons (1934-35-36) ... guided Duke to a three-year record of 24-5 ... two-time All-America choice (1935 & 1936) ... Duke's team captain and MVP in 1936 ... played on two Southern Conference championship teams (1935) & 1936) ... second round pick of the NFL's Brooklyn Dodgers in 1937 ... MVP of the NFL in 1940 ... inducted into the Pro Football Hall of Fame in 1972 ... served as an assistant football coach at Duke from 1947-65 ... enshrined in the Duke Sports (1975) and North Carolina Sports (1963) Halls of Fame.

See page 147 for NFL biographical sketch See page 197-203 for career rushing statistics

Steve Spurrier COACH • MIAMI BEACH, FLA.

2017

Inducted in 2017 ... served as Duke's head coach from 1987-89 and compiled a record of 20-13-1 (.603) in three seasons ... ACC Coach of the Year selection in both 1988 and 1989 ... guided Duke to the ACC Championship and All American Bowl appearance in 1989 ... the Heisman Trophy recipient in 1966 as a quarterback at Florida ... went on to serve as the head coach at his alma mater (1990-2001) and South Carolina (2005-15) ... finished with an overall collegiate coaching ledger of 228-89-2 with seven conference championships, 21 bowl game berths and the 1996 national crown ... also a member of the College Football Hall of Fame as a player.

Eric Tipton

1965

#20 • FB • PETERSBURG, VA.

Inducted in 1965 ... lettered three seasons (1936-37-38) ... helped Duke to a three-year mark of 25-4-1 ... co-captain and first team All-America pick in 1938 ... All-Southern Conference selection in 1938 ... chosen by the Washington Redskins in the 15th round in the 1939 NFL Draft ... inducted into the Duke Sports Hall of Fame in 1976.

See page 197-203 for career rushing statistics

Wallace Wade

1955

COACH . TRENTON, TENN.

Inducted in 1955 ... head coach at Duke from 1931-41 and 1946-50 ... compiled an overall record of 110-36-7 (.742) in 16 seasons ... guided Duke to six Southern Conference crowns in 1933, 1935, 1936, 1938, 1939 and 1941 ... coached Duke to Rose Bowl berths in 1938 and 1941 ... head coach at Alabama from 1923-30, posting a 61-13-3 (.812) record with three national titles (1925, 1926 & 1930) ... played college football at Brown (1914-16) ... served as the commissioner of the Southern Conference from 1951-60 ... Duke's football stadium was renamed Wallace Wade Stadium in 1967 ... bronze statue of Wade was erected outside Alabama's Bryant-Denny Stadium in 2006 ... inducted into the Duke Sports Hall of Fame in 1975.

PRO FOOTBALL HALL OF FAME

Sonny Jurgensen

1983

QB • WILMINGTON, N.C.
PHILADELPHIA EAGLES
WASHINGTON REDSKINS

Inducted in 1983 ... fourth round draft choice of the Philadelphia Eagles in 1957 (43rd pick overall) ... played 18 seasons with the Eagles (1957-63) and Washingon Redskins (1964-74) ... played in 218 total games (83 with Philadelphia & 135 with Washington) ... served as backup to Bobby Thompson (1957) and Norm van Brocklin (1958-60) in Philadelphia before taking starting role in 1961 ... traded on April 1, 1964, from Philadelphia to Washington in exchange for QB Norm Snead and CB Claude Crabb ... won five (1961, 1962, 1966, 1967 & 1969) NFL individual passing titles ... led the NFL in passing touchowns twice (1961 & 1967) ... led the NFL in pass completions four times (1961, 1966, 1967 & 1969), pass attempts three times (1966, 1967 & 1969) and passer rating once (1967) ... shares the NFL record for longest pass completion, hooking up with Gerry Allen for a 99-yard pass versus Chicago on September 15, 1968 ... surpassed 3,000 yards in five seasons, 300 yards in 25 games and 400 yards in five games ... five-time Pro Bowl pick (1961, 1964, 1966, 1967 & 1969)... helped Philadelphia to the 1960 NFL championship ... was a member of four playoff teams with the Redskins ... rushed for 493 career yards with 15 TDs ... professional career included 18 fourth quarter comebacks and 14 gamewinning drives ... retired as the NFL's all-time leading passer ... named to the NFL's All-Decade team for the 1960s ... tabbed to the Eagles Honor Roll in 1987 ... member of the Redskins Ring of Fame ... inducted into the North Carolina Sports Hall of Fame in 1971 ... inducted into the Duke Sports Hall of Fame in 1979 ... on June 13, 2002, was selected as one of the 70 Greatest Redskins as the organization celebrated its 70th anniversary ... inducted into the Orange Bowl Hall of Honor in 2004 ... born August 23, 1934 ... had professional No. 9 jersey retired by Washington on January 8, 2023 in a ceremony at FedEx Field.

Jurgensen's Passing Statistics Philadelphia Eagles: 1957-63 Washington Redskins: 1964-74

Year	Comp	Att	INT	Pct.	Yards	TD
1957	33	70	8	.471	470	5
1958	12	22	1	.545	259	0
1959	3	5	0	.600	27	1
1960	24	44	1	.545	486	5
1961	235	416	24	.565	3,723	32
1962	196	366	26	.536	3,261	22
1963	99	184	13	.538	1,413	11
1964	207	385	13	.538	2,934	24
1965	190	356	16	.534	2,367	15
1966	254	436	19	.583	3,209	28
1967	288	508	16	.567	3,747	31
1968	167	292	11	.572	1,980	17
1969	274	442	15	.620	3,102	22
1970	202	337	10	.599	2,354	23
1971	16	28	2	.571	170	0
1972	39	59	4	.661	633	2
1973	87	145	5	.600	904	6
1974	107	167	5	.641	1,185	11
Total	2 433	4 262	189	571	32 224	255

George McAfee

1966

HB • IRONTON, OHIO CHICAGO BEARS

Inducted in 1966 ... first round draft choice of the Philadelphia Eagles in 1940 (2nd pick overall) ... played with the Chicago Bears (1940-41; 1945-50) ... in eight seasons, recorded 234 points, 5,713 combined net yards and 25 interceptions ... scored 39 touchdowns in 75 career games ... in 1941, led the league in both rushing yards per attempt average (7.3) and total touchdowns (12), scoring via rush (6), reception (3), punt return (1), kickoff return (1) and interception return (1) ... led the NFL in punt returns (30) and punt return yards (417) in 1948 ... holds career record for punt return average at 12.78 ... career-long rush of 70 yards came in 1941 ... named All-NFL in 1941 ... had his jersey number (#5) retired by the Bears ... named to the NFL's 1940s All-Decade Team as voted on by the Pro Football Hall of Fame Selection Committee members ... helped Chicago to NFL Western Division titles in 1940, 1941 and 1946 and to NFL championships in 1940 and 1946 ... returned an interception 35 yards for a touchdown in Chicago's 73-0 win over Washington in the 1940 NFL Championship Game ... from 1942-45, served in the Navy during World War II ... inducted into the College Football Hall of Fame in 1961 ... inducted into the North Carolina Sports Hall of Fame in 1967 ... inducted into the Duke Sports Hall of Fame in 1975 ... born March 13, 1918 ... died March 4, 2009.

McAfee's Rushing Statistics Chicago Bears: 1940-41; 1945-50

Year	Att.	Yards	Avg.	Lg	TD
1940	47	253	5.38	-	2
1941	65	474	7.29	70	6
1945	16	139	8.69	38	3
1946	14	53	3.79	14	0
1947	63	209	3.32	39	3
1948	92	392	4.26	23	5
1949	42	161	3.83	23	3
1950	2	4	2.00	4	0
Total	341	1,685	4.94	70	22

McAfee's Receiving Statistics Chicago Bears: 1940-41; 1945-50

Year	Rec.	Yards	Avg.	Lg	TD
1940	7	117	16.71	_	0
1941	7	144	20.57	39	3
1945	3	85	28.33	65	1
1946	10	137	13.70	25	3
1947	32	492	15.38	53	1
1948	17	227	13.35	50	2
1949	9	157	17.44	52	1
1950	0	0	-	0	0
Total	85	1,359	15.99	65	11

McAfee's Punt Return Statistics Chicago Bears: 1940-41: 1945-50

omeago Bears. 1740 41, 1745 50								
Year	PR	Yards	Avg.	Lg	TD			
1940	0	0	_	0	0			
1941	5	158	31.60	74	1			
1945	1	8	8.00	8	0			
1946	1	24	24.00	24	0			
1947	18	261	14.50	35	0			
1948	30	417	13.90	60	1_			
1949	24	279	11.63	33	0			
1950	33	284	8.61	33	0			
Total	112	1,431	12.78	74	2			

Ace Parker

1972

HB • PORTSMOUTH, VA. BROOKLYN DODGERS BOSTON YANKS

Inducted in 1972 ... second round draft choice of the Brooklyn Dodgers in 1937 (13th pick overall) ... played with the Dodgers (1937-41) and Boston Yanks (1945) ... led the NFL in passing yardage in 1938 ... named the NFL's Most Valuable Player in 1940 after passing for 817 yards and 10 touchdowns, rushing for 306 yards and leading the league in PATs (19) as Brooklyn compiled an 8-3 record ... earned All-NFL honors in 1937, 1938, 1939 & 1940 ... defensively, registered seven career interceptions for 151 yards and two touchdowns ... played for the New York Yankees of the AAFC in 1946, completing 62-of-115 passes for 763 yards and eight touchdowns ... also played Major League Baseball with the Philadelphia Athletics from 1937-38 ... with the Athletics, played shortstop, second base, third base and outfield and batted .179 (37-of-207) with five doubles, one triple, two home runs and 25 RBI in 94 career games ... became the third player in Major League Baseball history to hit a home run in his first major league plate appearance, doing so as a pinch hitter in the ninth inning off of Wes Ferrell on April 30, 1937, in a 15-5 loss to the Boston Red Sox ... missed the 1942-44 seasons while serving in the armed services during World War II ... inducted into the College Football Hall of Fame in 1955 ... inducted into the North Carolina Sports Hall of Fame in 1963 ... inducted into the Duke Sports Hall of Fame in 1975 ... born May 17, 1912 ... died November 6, 2013.

Parker's Rushing Statistics Brooklyn Dodgers: 1937-41 Boston Yanks: 1945

		-			
Year	Att.	Yards	Avg.	Lg	TD
1937	34	28	0.82	-	1
1938	93	253	2.72	-	2
1939	104	271	2.61	-	5
1940	89	306	3.44	_	2
1941	85	301	3.54	60	0
1945	18	-49	-2.72	7	0
Total	423	1.110	2.62	60	10

Parker's Passing Statistics Brooklyn Dodgers: 1937-41 Boston Yanks: 1945

Year	Comp	Att	INT	Pct.	Yards	TD
1937	28	61	7	.459	514	1
1938	63	148	7	.426	865	5
1939	72	157	13	.459	977	4
1940	49	111	7	.441	817	10
1941	51	102	8	.500	639	2
1945	10	24	5	.417	123	0
Total	273	603	47	.453	3,935	22

Parker's Major League Baseball Statistics Philadelphia Athletics: 1937-38

Year	Ğ	AB	R	Н	2B	3B	HR	RBI	SB	AVG	
1937	38	94	8	11	0	1	2	13	0	.117	
1938	56	113	12	26	5	0	0	12	1	.230	
Total	94	207	20	37	5	1	2	25	1	.179	

NFL DRAFT PICKS

Year	Rd	Pick	Player, Team, Position
1936	6	9 (54)	Gus Durner, Giants, T
1937	2	3 (13)	Ace Parker, Dodgers, QB/HB
1938	6	5 (45)	Joe Brunansky, Cardinals, T
1939	<u>12</u> 8	8 (108) 5 (65)	Elmore Hackney, Giants, QB Dan Hill, Dodgers, C
1737	12	8 (108)	Robert O'Mara, Redskins, FB
	15	8 (138)	Eric Tipton, Redskins, HB/FB
1940	1	2 (2)	George McAfee, Eagles, QB/HB
	4	4 (29)	Bill Bailey, Dodgers, E
	12 16	8 (108) 8 (148)	Allen Johnson, Redskins, G Bolo Perdue, Redskins, G/HB/E
	18	6 (166)	Frank Ribar, Lions, T/G
1941	9	5 (75)	Jasper Davis, Lions, HB/FB
	16	2 (142)	Wes McAfee, Steelers, HB
10.42	19	9 (179)	Alex Winterson, Bears, T
1942	1 7	4 (4) 8 (58)	Steve Lach, Cardinals, HB Tommy Prothro, Giants, QB
	9	6 (76)	Frank Swiger, Redskins, HB
	13	8 (118)	Bob Barnett, Giants, C
1943	9	3 (73)	Moffatt Storer, Cardinals, HB
1944	3	9 (25)	Bob Gantt, Steelers, E/BB
	10	5 (92)	Ernie Beamer, Giants, E Bill Milner, Bears, G
	15 17	8 (150) 7 (171)	Tom Davis, Redskins, HB/FB
	23	6 (236)	John Perry, Packers, HB
	24	1 (242)	Bob Nanni, Cardinals, T
1945	13	1 (121)	Buddy Luper, Cardinals, HB/TB
	15	2 (144)	Gordon Carver, Cardinals, HB
	17 27	3 (167) 3 (277)	Ben Cittadino, Cardinals, E Glen Stough, Steelers, T
	28	1 (286)	Garland Williams, Cardinals, T
	29	6 (302)	Frank Irwin, Redskins, T
1946	2	3 (13)	George Clark, Steelers, HB
	4	4 (29)	Ernie Knotts, Bears, G
	12 16	5 (105) 7 (147)	Al Bush, Giants, T Kelly Mote, Lions, E
	18	1 (161)	Frank Irwin, Cardinals, T
	21	10 (200)	Cliff Lewis, Rams, HB
	23	3 (213)	Bill Leitheiser, Steelers, G
	24	2 (222)	Mike Karmazin, Yanks, T
	29 30	5 (275) 1 (281)	Steve Lucas, Giants Jim LaRue, Cardinals, WB/HB
1947	14	2 (117)	Leo Long, Yanks, FB/QB
	15	6 (131)	Buddy Mulligan, Cardinals, WB
	25	3 (228)	Hal Mullins, Redskins, T
1948	20	9 (184)	Fred Folger, Steelers, WB/TB
1949	<u>28</u> 2	8 (263) 3 (14)	Fred Hardison, Bears, TE Al DeRogatis, Giants, C/T
1747	10	1 (92)	Bill Davis, Lions, G
	20	6 (197)	Lloyd Eisenberg, Rams, T
	21	7 (208)	Tommy Hughes, Redskins, BB/WB
	21	8 (209)	Jim Duncan, Bears, E
1950 1951	<u>5</u> 8	7 (60) 1 (87)	Louis Allen, Steelers, T Billy Cox, Redskins, HB
1731	24	3 (282)	Tom Powers, Redskins, TB/HB
1952	19	9 (226)	Blaine Earon, Lions, E
	23	10 (275)	Bob Bickel, Giants, HB/FB
1953	12	4 (137)	Jim Lawrence, Bears, T
	12	7 (140)	Carson Leach, 49ers, G
	17 18	12 (205) 5 (210)	Ray Green, Lions, FB/QB/T Carl Holben, Steelers, T
	22	10 (263)	Byrd Looper, Browns, FB
	24	12 (289)	Truett Grant, Lions, G
	30	5 (354)	Lou Tepe, Steelers, C
1954	3	5 (30)	Ed Meadows, Bears, T
	12	1 (134)	Howard Pitt, Cardinals, E
	21 22	12 (253) 11 (264)	Jack Kistler, Lions, FB Lloyd Caudle, Browns, HB
	24	12 (289)	Bob Burrows, Lions, G
1955	14	8 (165)	Nick McKeithan, 49ers, HB
	18	1 (206)	Fred Campbell, Cardinals, T
	23	10 (275)	Jerry Barger, Bears, QB

Year	Rd	Pick	Player, Team, Position
1956	3	8 (33)	Bob Pascal, Colts, HB
	14	1 (158)	Ronnie Falls, Lions, C
	23	7 (272)	Jesse Birchfield, Packers, T/G
	29	8 (345)	Jim Nelson, Giants, G
1957	4	6 (43)	Sonny Jurgensen, Eagles, DB/QB
	8	1 (86)	Hal McElhaney, Eagles, FB
	8	3 (88)	Roy Hord, Rams, FB
	20	7 (236)	Sid DeLoatch, 49ers, T
	23 26	9 (274) 2 (303)	Milt Konicek, Cardinals, T Buddy Bass, Packers, HB/E
	26	7 (308)	Tom Topping, 49ers, T
1958	3	9 (34)	Buzz Guy, Browns, G
1750	6	3 (64)	John Kersey, Eagles, T
	8	11 (96)	Bert Lattimore, Browns, E
	12	11 (144)	Bob Brodhead, Browns, QB
	17	8 (201)	Jack Harrison, Giants, C
	18	4 (209)	Phil Dupler, Bears, FB
	22	7 (260)	Bill Thompson, Steelers, C
	29	9 (346)	Doug Padgett, Colts, E
1959	3	2 (26)	Wray Carlton, Eagles, HB
	16	9 (189)	Ted Royal, Rams, C
	23	10 (274)	Jim Gardner, Browns, T
	29	5 (341)	Dave Sime, Lions, WR
1960	2	2 (14)	Mike McGee, Cardinals, G
	9	4 (100)	Dwight Bumgarner, Redskins, E/T
	13	7 (151)	Bob Spada, Bears, E
1961	9	3 (115)	Joel Arrington, Redskins, HB
	13	13 (181)	Jack Wilson, Browns, HB
	18	8 (246)	Art Browning, Cardinals, G
1962	9	9 (121)	Walt Rappold, Colts, QB
1963	12	3 (157)	Chuck Walker, Cardinals, T
1964	9	14 (126)	Jay Wilkinson, Bears, HB/QB
1965	1	14 (14)	Mike Curtis, Colts, FB
	10	12 (138)	Chuck Drulis, Cardinals, E
	13	6 (174)	Biff Bracy, Redskins, HB
	17	11 (235)	Sonny Odom, Lions, HB
1966	6	14 (94)	Earl Yates, Redskins, G/T
10.7	16	15 (245)	Rod Stewart, Colts, E
1967	1	18 (18)	Bob Matheson, Browns, HB/LB/E
1968	<u>2</u> 7	15 (41)	Dave Dunaway, Packers, E
1970	11	26 (191) 14 (274)	Andy Beath, Packers, E/WB/DB Robert Morris, Oilers, C
1971	3	7 (59)	Leo Hart, Falcons, QB
.,,,	5	15 (119)	Phil Asack, Chargers, K
	7	7 (163)	Wes Chesson, Falcons, P/HB/E
1972	7	8 (164)	Ernie Jackson, Saints, DB/TB
1973	5	11 (115)	Steve Jones, Rams, RB
.,	6	26 (156)	Ed Newman, Dolphins, OG
	13	13 (325)	Robert Parrish, Jets, DE
	15	7 (371)	Melvin Parker, Cardinals, DE
1974	12	5 (291)	John Ricca, Jets, DE
1975	8	19 (201)	John Hill, Bills, DT
1977	4	17 (101)	Billy Bryan, Broncos, T
	6	3 (142)	Tony Benjamin, Seahawks, FB
	7	4 (171)	Bob Grupp, Jets, DB/P
1978	3	8 (64)	Lyman Smith, Dolphins, DT
1979	9	14 (234)	Carl McGee, Browns, LB
1982	3	1 (56)	Cedric Jones, Patriots, WR
	4	25 (108)	Charles Bowser, Dolphins, DE
	5	23 (134)	Dennis Tabron, Bears, DB
1983	5	11 (123)	Chris Castor, Seahawks, WR
1984	6	8 (148)	Ben Bennett, Falcons, QB
1987	1_	5 (5)	Mike Junkin, Browns, LB
1988	12	23 (328)	Steve Slayden, Browns, QB
1989	3	18 (74)	Anthony Dilweg, Packers, QB/P
1990	9	18 (238)	Clarkston Hines, Bills, WR
1003	12	16 (320)	Chris Port, Saints, OL
1992	*1	1 (1)	Dave Brown, Giants, QB
1996	4	26 (121)	Ray Farmer, Eagles, FS
	6	36 (203)	Spence Fischer, Steelers, QB
1000	7	14 (223)	Jon Merrill, Vikings, OT
1998	6	36 (189)	Patrick Mannelly, Bears, OG

Year	Rd	Pick	Player, Team, Position
1999	2	30 (61)	Lennie Friedman, Broncos, C/T
2000	6	7 (173)	Chris Combs, Steelers, DT
2004	6	1 (166)	Shawn Johnson, Raiders, DE
	7	2 (203)	Drew Strojny, Giants, OT
2007	7	5 (215)	Ben Patrick, Cardinals, TE
2013	7	43 (249)	Sean Renfree, Falcons, QB
2014	4	9 (109)	Ross Cockrell, Bills, CB
2015	1	28 (28)	Laken Tomlinson, Lions, OG
	4	6 (105)	Jamison Crowder, Redskins, WR
2019	1	6 (6)	Daniel Jones, Giants, QB
2020	4	13 (118)	Chris Rumph II, Chargers, DE
	5	10 (154)	Michael Carter II, Jets, DB
	5	18 (162)	Noah Gray, Chiefs, TE
	6	26 (210)	Victor Dimukeje, Cardinals, DE

^{*}Dave Brown was selected with the No. 1 overall pick by the New York Giants in the 1992 Supplemental Draft

AFL DRAFT PICKS

Year	Rd	Pick	Player, Team
1960	-	_	Jim Gardner, Boston
	-	_	Dwight Bumgarner, Buffalo
	-	-	Mike McGee, Houston
	-	_	Bob Spada, Boston
1961	4	-	Tee Moorman, Dallas
1962	26	-	Walt Rappold, Dallas
	32	-	Joel Arrington, Dallas
	33	-	Jack Wilson, Dallas
1965	3	_	Mike Curtis, Kassas City
1966	7	-	Scotty Glacken, Denver
1969	2	-	Al Woodall, New York
	17	_	Fred Zirke, New York

USFL DRAFT PICKS

Year	Rd	Pick	Player, Team
1983	5	5 (53)	Chris Castor, Tampa Bay
	11	5 (125)	Tim Bumgarner, Birmingham
	11	12 (132)	Robert Oxendine, Tampa Bay
	13	12 (156)	Greg Boone, Tampa Bay
	23	12 (276)	Carl Franks, Tampa Bay
1984	_	_	Ben Bennett, Jacksonville

CFL DRAFT PICKS

Year	Rd	Pick	Player, Team
2005	1	4 (4)	Chris Best, Saskatchewan
2010	4	4 (27)	Chris Rwabukamba, Hamilton

ALL-TIME NFL ROSTER

<u> </u>	
Louis Allen, T	Pittsburgh (1950-51
Troy Andrew, C	Miami (2001-02
	San Diego (2004
Kenny Anunike, DE	Denver (2014-15 Brooklyn (1940-41
Bill Bailey, E	Brooklyn (1940-41
Patrick Bailey, LB	Pittsburgh (2008-09
	Tennessee (2010-14
Sam Bailey, E	Boston (1946
Brian Baldinger, G	Dallas (1982-87
•	Indianapolis (1988-91
	Philadelphia (1992-94
Tony Benjamin, RB	Seattle (1977-79 Cincinnati (1987
Ben Bennett, QB	Cincinnati (1987
•	Dallas (1987
	Dallas (1987 Chicago (1988
Leonard Black, E	Washington (1958
Josh Blackwell, CB	^Philadelphia (2022
	^Philadelphia (2022 Chicago (2022-23
^Issac Blakeney, WR	Washington (2015
Greg Boone, RB	Tampa Bay (1987
Breon Borders, CB	^0akland (2017
2.00 20	Buffalo (2017
	Buffalo (2017 ^Houston (2018
	Jacksonville (2018-19
	Washington (2019
	Tennessee (2020-21
	Arizona (2021
	Chicago (2022
	Atlanta (2023
Charles Bowser, LB	Miami (1982-85
Bob Brodhead, QB	Buffalo (1960
Dave Brown, QB N	Dulidio (1700 20 York Giante (1002-07
אסאב טוטאוו, עם או	ew York Giants (1992-97 Arizona (1998-2001
Billy Bryan, C	Nanyar /1077-90
Joe Cardwell, T	Denver (1977-89 Pittsburgh (1937-38
Wray Carlton, RB	Buffalo (1960-67
	New York Jets (2021-23
Michael Carter II, DB Jeremy Cash, LB	Carolina (2016-17
Jerenny Cash, LD	
	*New York Jets (2017
	New York Giants (2017
	Cleveland (2017
Chris Caster WD	*Arizona (2018-19 Seattle (1983-85
Chris Castor, WR	3edille (1903-03
Wes Chesson, WR	Atlanta (1971-73
Danissa Clauda I D	Philadelphia (1973-74
Darius Clark, LB	Denver (2000-02
Ross Cockrell, CB	Buffalo (2014-15
	Pittsburgh (2015-16
	New York Giants (2017
	Carolina (2018-19
Takabu Cafiald Ol	Tampa Bay (2020-21
Takoby Cofield, OL	^Washington (2015 *Oakland (2016
Chric Combs DT	Dittchurgh (2000-02
Chris Combs, DT	Pittsburgh (2000-02 Jacksonville (2003
Billy Cox, B Wa	ashington (1951-52, 1955
Fred Crawford, T	Chicago (1935
Jamison Crowder, WR	Washington (2015-18
Janiison Crowder, wit	New York Jets (2019-21
	Buffalo Bills (2022
	New York Giants (2023
Mike Curtis, LB	Baltimore (1965-75
mine oureis, LD	Seattle (1976
	Washington (1977-78
Randy Cuthbert, RB	Pittsburgh (1993-94
Matt Daniels, S	St. Louis (2012-14
acc banners, s	Jacksonville (2014
	^San Diego (2015
^Austin Davis, C	Green Bay (2018
Al DeRogatis, T No	ew York Giants (1949-52
^Jordan DeWalt-Ondij	o, LB Houston (2015
Anthony Dilweg, QB	Green Bay (1989-90
Victor Dimukeje, OLB	Arizona (2021-23
*Chris Douglas, RB	New York Giants (2004
Dave Dunaway, WR	Atlanta (1968
Sare Sunamay, MIN	Green Bay (1968
	New York Giants (1969
*Terrence Dupree, TE	New York Giants (1969 San Francisco (2000
^Mataeo Durant, RB	Pittsburgh (2022
Blaine Earon, E	Detroit (1952-53
Chike Egbuniwe, LB	Dallas (1997-99
OHING EQUUILING, LD	
	Danvar (1005-04
Jamal Ellis, CB	Denver (1995-96
Jamal Ellis, CB Ray Farmer, LB	Dallas (1997-99 Denver (1995-96 Philadelphia (1996-98
Jamal Ellis, CB	Philadelphia (1996-98 Pittsburgh (1996
Jamal Ellis, CB Ray Farmer, LB John Farquhar, TE	Philadelphia (1996-98 Pittsburgh (1996 New Orleans (1997-99
Jamal Ellis, CB Ray Farmer, LB	Philadelphia (1996-98 Pittsburgh (1996 New Orleans (1997-99 Dallas (2004-06
Jamal Ellis, CB Ray Farmer, LB John Farquhar, TE Ryan Fowler, LB	Philadelphia (1996-98 Pittsburgh (1996 New Orleans (1997-99 Dallas (2004-06 Tennessee (2007-09
Jamal Ellis, CB Ray Farmer, LB John Farquhar, TE Ryan Fowler, LB	Philadelphia (1996-98 Pittsburgh (1996 New Orleans (1997-99 Dallas (2004-06

TEK	
Lennie Friedman, OG	Denver (1999-2002)
,	Washington (2003-04)
	Chicago (2005)
^Mark Gilbert, CB	Cleveland (2006-08) Pittsburgh (2021)
mark onderty ob	Detroit (2021)
Joe Giles-Harris, LB	Jacksonville (2019-20)
Cootty Clackon OB	Buffalo (2021-22)
Scotty Glacken, QB Billy Granville, LB	Denver (1966-67) Cincinnati (1997-2000)
Diny Granvine, 25	Houston (2002)
Noah Gray, TE	Kansas City (2021-23)
Bob Grupp, P Melwood Guy, T	Kansas City (1979-82) New York Giants (1959)
Meiwood Guy, I	Dallas (1960)
	Houston (1961)
D	Denver (1962)
Devery Hamilton, OT	^Las Vegas (2021) w York Giants (2022-23)
Leo Hart, QB	Atlanta (1971)
	Buffalo (1972-73)
Howard Hartley, B	Washington (1948)
Cooper Helfet, TE	Pittsburgh (1949-52) Seattle (2012-15)
ocoper memer, 12	^0akland (2016)
	Angeles Chargers (2019)
	San Francisco (2019-20) Las Vegas (2021)
Thomas Hennessy, LS	New York Jets (2017-23)
Clarkston Hines, WR	Buffalo (1990)
Bernard Holsey, DE N	lew York Giants (1996-99)
	Indianapolis (2000) Washington (2003)
	St. Louis (2004)
Roy Hord, G	Los Angeles (1960-62)
	Philadelphia (1962)
Deon Jackson, RB	New York Jets (1963) Indianapolis (2021-23)
Ernie Jackson, DB	New Orleans (1972-77)
	Atlanta (1978)
Dobort Lackson C	Detroit (1979)
Robert Jackson, G Cedric Jones, WR	Cleveland (1975-85) New England (1982-90)
Daniel Jones, QB Ne	w York Giants (2019-23)
Steve Jones, RB	Buffalo (1973-74)
Mike Junkin, LB	St. Louis (1974-78) Cleveland (1987-88)
MIKE JUIKIII, LD	Kansas City (1989)
Sonny Jurgensen, QB	Philadelphia (1957-63)
Mike Karmazin T N	Washington (1964-74)
Mike Karmazin, T N ^Bill Khayat, TE	ew York Yankees (1946) Kansas City (1996)
	Carolina (1997)
Steve Lach, B C	Chicago Cardinals (1942)
Cliff Lewis, QB	Pittsburgh (1946-47) Cleveland (1950-51)
Kevin Lewis, LB New	York Giants (2000-05)
Thaddeus Lewis, QB	St. Louis (2010)
	Cleveland (2011-12; 15)
	Detroit (2013) Buffalo (2013-14)
	Houston (2014)
	Philadelphia (2015)
Johnathan Lloyd, WR	*San Francisco (2016) L.A. Rams (2019)
Shawn Lynch, C	Kansas City (2002)
, ,	Miami (2003-04)
	Minnesota (2005) Arizona (2005-06)
Patrick Mannelly, LS	Chicago (1998-13)
Ben Mayes, DL	Houston (1969)
George McAfee, B	Chicago (1940-41; 45-50)
Wes McAfee, B Max McCaffrey, WR	Philadelphia (1941) Green Bay (2017)
max medalifey, mix	Jacksonville (2017)
=	San Francisco (2017-19)
Robert McDonough, G	Philadelphia (1942-46)
Carl McGee, LB	Cleveland (1979) San Diego (1980-81)
Mike McGee, G	St. Louis (1960-62)
Trevon McSwain, DT	^Chicago Bears (2020)
Bob Matheson, LB	Cleveland (1967-70) Miami (1971-79)
Ed Meadows, E	Chicago (1954; 56-57)
•	Pittsburgh (1955)
	Philadelphia (1958)
John Miller	Washington (1959) Houston (2002)

Ted Million, C	Minnesota (1987)
Bill Milner, G	Chicago (1947-49)
No.	ew York Giants (1950)
	lew England (1993-95)
Scottie Montgomery, WF	
Velly Make F New	Oakland (2003)
	York Giants (1950-52)
Ed Newman, G	Miami (1973-84)
^Vince Oghobaase, DT ^Ayanga Okpokowuruk, DI	Washington (2010) New York Giants (2010-11)
Ben Patrick, TE	Arizona (2007-10)
Lucas Patrick, OG	Green Bay (2016-21)
Lucas ratrick, 00	Chicago (2022-23)
Joel Patten, T	Cleveland (1980-82)
	Indianapolis (1987-88)
	San Diego (1989-90)
Los /	Angeles Raiders (1991)
Ace Parker, B Brool	klyn Dodgers (1937-41)
	Boston Yanks (1945)
	ew York Giants (1944)
Alex Piasecky, E	Philadelphia (1942)
	Washington (1943-45)
	lew Orleans (1990-95)
Calen Powell, TE	Seattle (2005)
T I Debesies WD	New Orleans (2007)
T.J. Rahming, WR	Washington (2019)
Soan Donfron AD	Miami (2020) Atlanta (2013-15)
Sean Renfree, QB Vincent Rey, LB	Cincinnati (2010-18)
Frank Ribar, G	Washington (1943)
Eron Riley, WR	Baltimore (2009-10)
Lion Kiley, WK	Carolina (2010)
	Denver (2011)
N	ew York Jets (2011-12)
Chris Rumph II, OLB Los	Angeles Chargers (2021-23)
	Jacksonville (1998-99)
	ew York Giants (2000)
	Atlanta (2003)
Ed Sharkey, G	Cleveland (1952)
	Philadelphia (1954-55)
Gannon Shepherd, OT J	lacksonville (2000-01)
	Atlanta (2002)
Frank Cinkavita C	Houston (2003)
Frank Sinkovitz, C	Pittsburgh (1947-52)
Matt Skura, C	Baltimore (2016-20) lew York Giants (2021)
	Angeles Rams (2022)
Steve Slayden, QB	Cleveland (1988)
Lyman Smith, T	Miami (1978)
-,a •	Minnesota (1979)
Glen Stough, T	Pittsburgh (1945)
^Drew Strojny, OT	Philadelphia (2004)
* **	Tampa Bay (2005)
	St. Louis (2006)
^Michael Tauiliili, LB	Indianapolis (2009)
Lou Tepe, C	Pittsburgh (1953-55)
Corey Thomas, WR	Detroit (1998-99)
	Miami (2000)
Iuwan Thomasan DD	Kansas City (2001)
Juwan Thompson, RB	Denver (2014-17)
Orrin Thompson, OL	Miami (2005-06) Green Bay (2007-08)
Na	ew York Giants (2009)
Emmett Tilley, LB	Miami (1983)
Laken Tomlinson	Detroit (2015-16)
	an Francisco (2017-21)
Ne	w York Jets (2022-23)
J. Denis Turner, G New	York Giants (1977-84)
	Washington (1984)
^Conner Vernon, WR	Cleveland (2014)
Chuck Walker, DT	St. Louis (1964-72)
	Atlanta (1972-75) Tampa Bay (2018-19)
Shaun Wilson, RB	Tampa Bay (2018-19)
	Tennessee (2019)
Al Woodall, QB No	ew York Jets (1969-74)
*Carlos Wray	San Diego (2016)
*Matt Zielinski, DT	Baltimore (2004-05)
*Injured recesses rest	only
*Injured reserve roster ^Practice squad roster of	ully
r ractice squau roster (лпу

SUPER BOWL

Kenny Anunike, Denver Broncos
Super Bowl L (50)
Patrick Bailey, Pittsburgh Steelers
Super Bowl XLIII (43)
Charles Bowser, Miami Dolphins
Super Bowl XVII (17) & Super Bowl XIX (19)
Billy Bryan, Denver Broncos
Super Bowl XII (12), Super Bowl XXI (21),
Super Bowl XXII (22) & Super Bowl XXIV (24)
Ross Cockrell, Tampa Bay Buccaneers
Super Bowl LV (55)
Mike Curtis, Baltimore Colts
Super Bowl III (3) & Super Bowl V (5)
Noah Gray, Kansas City Chiefs
Super Bowl LVII (57)
Cooper Helfet, Seattle Seahawks
Super Bowl XLVIII (48) & Super Bowl XLIX (49)
Daniel Helm, San Francisco 49ers
Super Bowl LIV (54)
Cedric Jones, New England Patriots
Super Bowl XX (20)
Sonny Jurgensen, Washington Redskins
Super Bowl VII (7)
Kevin Lewis, New York Giants
Super Bowl XXXV (35)
Patrick Mannelly, Chicago Bears
, , , , , , , , , , , , , , , , , , ,
Super Bowl XLI (41) Bob Matheson, Miami Dolphins
Super Bowl VI (6), Super Bowl VII (7) &
Super Bowl VIII (8)
Ed Newman, Miami Dolphins
Super Bowl VIII (8), Super Bowl XVII (17) &
Super Bowl XIX (19)
Ben Patrick, Arizona Cardinals
Super Bowl XLIII (43)
Juwan Thompson, Denver Broncos
Super Bowl L (50)
Laken Tomlinson, San Francisco 49ers
Super Bowl LIV (54)

NFL ALL-PRO

Mike Curtis	1968¹ (Baltimore Colts)
	1969¹ (Baltimore Colts)
Al DeRogatis	1951¹ (New York Giants)
	1952 ² (New York Giants)
Bob Grupp	1979¹ (Kansas City Chiefs)
Sonny Jurgensen	1961¹ (Philadelphia Eagles)
	1964 ² (Washington Redskins)
	1967 ² (Washington Redskins)
	1969¹ (Washington Redskins)
George McAfee	1940² (Chicago Bears)
	1941¹ (Chicago Bears)
	1948¹ (Chicago Bears)
Ed Newman	1981² (Miami Dolphins)
	1982¹ (Miami Dolphins)
	1983² (Miami Dolphins)
	1984¹ (Miami Dolphins)
Ace Parker	1937² (Brooklyn Dodgers)
	1938¹ (Brooklyn Dodgers)
	1939¹ (Brooklyn Dodgers)
	1940¹ (Brooklyn Dodgers)

NFL PRO BOWL

Mike Curtis	1968, 1970, 1971 & 1974
Al DeRogatis	1950 & 1951
Bob Grupp	1979
Sonny Jurgensen	1961, 1964, 1966, 1967 & 1969
George McAfee	1941
Ed Newman	1981, 1982, 1983 & 1984
Laken Tomlinson	2021

RETIRED JERSEY

George McAfee #5 (Chicago Bears)

NFL MVP

Ace Parker 1940 (Brooklyn Dodgers)

DUKE QUARTERBACKS (1951-present; superscript denotes games started)

Bob Albright Pretty Prairie, I					
1972					
Opponent	C-A	Yds	TD	Int	
Alabama ¹	8-13	103	2	1	
Washington ²	6-16	70	0	1	
Stanford ³	4-13	18	1	1	
Virginia⁴	0-0	0	0	0	
N.C. State	6-17	125	0	1	
Clemson ⁵	0-1	0	0	0	
Maryland	- DNP -				
Navy	- DNP -				
Georgia Tech	- DNP -				
Wake Forest	– DNP –				
North Carolina	0-1 0 0 1				

Year	G/GS	Cmp	Att	Pct.	Yards	TD	Int
1972	7/5	24	61	.393	316	3	5
Total	7/5	24	61	.393	316	3	5

- Born November 3, 1951
- Jersey #3
- Lettered one season (1972)
- Career rushing: 45-(-4) (-0.09 avg.)

Don Altman				Freeport, Pa.		
1959 Opponent	C-A	Yds	TD	Int		
South Carolina	1-1	58	1	0		
Ohio State	2-2	16	0	0		
Rice	1-2	7	0	1		
Pittsburgh	4-7	32	0	0		
Army ¹	1-3	7	0	0		
N.C. State ²	3-4	26	0	0		
Georgia Tech	0-1	0	0	0		
Clemson ³	0-0	0	0	0		
Wake Forest	2-3	15	0	0		
North Carolina	5-7	53	0	1		

1960

Opponent	C-A	Yds	TD	Int
South Carolina ⁴	14-19	150	1	0
Maryland ⁵	1-4	9	0	0
Michigan ⁶	11-18	86	0	2
N.C. State ⁷	0-3	0	0	0
Clemson ⁸	7-9	43	0	0
Georgia Tech ⁹	9-10	71	0	1
Navy ¹⁰	7-9	51	0	0
Wake Forest ¹¹	6-8	54	1	0
North Carolina ¹²	5-8	25	0	0
UCLA ¹³	8-16	63	0	3

Year	G/GS	Cmp	Att	Pct.	Yards	TD	Int
1959	10/3	19	30	.633	214	1	2
1960	10/10	68	104	.654	552	2	6
Total	20/13	87	134	.649	766	3	8

- Born March 14, 1939
- Jersey #14
- Lettered two seasons (1959-60)
- Academically ineligible in 1958
- First collegiate pass covered 58 yards to Tee Moorman for TD against South Carolina on September 19, 1959
- First career start came against Army on October 17, 1959; completed 1-of-3 (.333) passes for 7 yards in a 21-6 home loss
- Started all 10 games in 1960, leading Duke to a 7-3 regular season record, the ACC championship and berth in the Cotton Bowl
- Enjoyed a four-game stretch in weeks 5-8 in 1960 by completing 29of-36 (.806) passes for 219 yards in four straight wins over Clemson, Georgia Tech, Navy & Wake Forest
- In Duke's 7-6 win over Arkansas in the Cotton Bowl on January 1, 1961, completed 12-of-15 (.800) passes for 83 yards including game-winning 9-yard TD strike to Tee Moorman with 2:45 remaining in the game
- Led the ACC in pass completion percentage (.654) in 1960
- 2nd team All-ACC, 1960
- Career rushing: 19-(-73) (-3.84 avg.)
- Career kickoff return: 1-14 (14.00 avg.)
- Career punt return: 3-32 (10.67 avg.)
- Career defense: 4 INTs

- Lettered two seasons (1960-61) as a right-handed pitcher on the
- In 1960, went 8-2 with an 0.82 ERA, hurling 87.2 innings and allowing 74 hits and 8 earned runs with 58 strikeouts and 29 walks
- In 1961, compiled a record of 6-3 with a 2.44 ERA, surrendering 74 hits and 22 earned runs with 47 strikeouts and 19 walks in 81.0 innings
- Helped Duke to a 16-11 mark in 1961 including a berth in the College
 World Series
- Two-time All-ACC pick in baseball (1st team in 1960; 2nd team in 1961)
- Forewent final year of eligibility by signing professional baseball contract in the spring of 1961

Zack Asack	Asack Westwood, Mass					
2005						
Opponent	C-A	Yds	TD	Int		
East Carolina		- DNP -				
Virginia Tech		- DNP -				
VMI	4-4	38	1	0		
Virginia	7-13	87	1	2		
Navy ¹	12-16	111	0	1		
Miami ²	4-15	8	0	0		
Georgia Tech ³	9-28	90	1	2		
Florida State ⁴	9-18	52	0	0		
Wake Forest	9-17	97	1	1		
Clemson ⁵	26-43	328	1	1		
North Carolina ⁶	10-26	155	0	1		

2007

2001							
Opponent	C-A	Yds	TD	Int			
Connecticut	1-1	6	0	0			
Virginia	1-5	8	0	0			
Northwestern		– DNP –					
Navy		– DNP –					
Miami	- DNP -						
Wake Forest		– DNP –					
Virginia Tech	1-4	3	0	0			
Florida State		– DNP –					
Clemson	2-3	10	0	0			
Georgia Tech	- DNP -						
Notre Dame	2-5	17	0	0			
North Carolina	3-4	-4	0	0			

2008

Opponent	C-A	Yds	TD	Int
James Madison	1-3	5	0	0
Northwestern	5-5	38	0	0
Navy	0-1	0	0	0
Virginia	1-1	14	0	0
Georgia Tech	0-1	0	0	0
Miami	3-5	22	0	0
Vanderbilt	0-0	0	0	0
Wake Forest	1-1	2	1	0
N.C. State	0-0	0	0	0
Clemson	10-22	61	1	2
Virginia Tech ⁷	2-9	20	0	4
North Carolina		- DNP -		

Year	G/GS	Cmp	Att	Pct.	Yards	TD	Int
2005	9/6	90	180	.500	966	5	8
2006	- No	t a memb	er of the	progra	m –		
2007	6/0	10	22	.455	40	0	0
2008	11/1	23	48	.479	162	2	6
Total	26/7	123	250	.492	1.168	7	14

- Born March 2, 1987
- Jersey #13
- Lettered three seasons (2005-07-08)
- First career start came on October 1, 2005, against Navy; completed 12-of-16 (.750) passes for 111 yards and rushed 17 times for 56 yards; became the first true freshman to start at 0B for Duke since Steve Slayden in 1984 in a 28-21 home loss
- Departed 2006 spring practice as the starter, but was dismissed from school on July 18, 2006, due to an academic violation
- Spent the 2006 season working as an assistant ball boy for the NFL's New England Patriots
- Returned to the program and served as the No. 2 QB behind Thaddeus Lewis in 2007-08
- Came off the bench to replace an injured Lewis (leg) at Clemson on November 15, 2008; completed 10-of-22 (.455) passes for 61 yards

with one TD and two INTs in a 31-7 road loss

- Started the next week at Virginia Tech on November 22; completed 2-of-9 (.222) passes for 20 yards with four INTs in a 14-3 road loss
- Moved to defensive back in the spring of 2009, but was dismissed from the program following an academic violation on May 29, 2009
- HM Freshman All-America, 2005 (Sporting News)
- Career rushing: 144-290 (2.01 avg.; 4 TDs)
- Career punting: 1-29 (29.00 avg.)
- Father, Phil, lettered three years as a RB & LB at Duke (1968-69-70)
- Brother, Paul, lettered one year as a K at Duke (2011)

Bill Bailey			Raleig	h, N.C.
1956				
Opponent	C-A	Yds	TD	Int
South Carolina		- DNP -		
Virginia	2-2	13	0	0
Tennessee		- DNP -		
SMU		- DNP -		
Pittsburgh		- DNP -		
N.C. State		- DNP -		
Georgia Tech		- DNP -		
Navy		- DNP -		
Wake Forest		- DNP -		
North Carolina		- DNP -		

Year	G/GS	Cmp	Att	Pct.	Yards	TD	Int
1956	1/0	2	2	1.000	13	0	0
Total	1/0	2	2	1.000	13	0	0

- Born December 8, 1934
- Jersev #15
- Played on the freshman team in 1954
- Did not see game action in 1955
- Played in one game in 1956, completing 2-of-2 passes for 13 yards
- in Duke's 40-7 win over Virginia on September 29, 1956
- Career rushing: 1-(-5) (-5.0 avg.)
- Career punting: 1-36 (36.00 avg.)

Jerry Barger Salisbury, N.					
1951					
Opponent	C-A	Yds	TD	Int	
South Carolina ¹	9-12	146	1	0	
Pittsburgh ²	0-5	0	0	1	
Tennessee ³	3-7	21	0	2	
N.C. State⁴	1-2	18	0	1	
Virginia Tech⁵	5-12	47	0	2	
Virginia ⁶	3-8	44	0	1	
Georgia Tech ⁷	3-4	24	0	0	
Wake Forest ⁸	2-6	22	0	2	
William & Mary9	4-6	42	0	0	
North Carolina ¹⁰	1-2	2	0	1	

1952

Opponent Washington & Lee	C-A	Yds – DNP –	TD	Int		
SMU		- DNP -				
Tennessee	– DNP –					
South Carolina	0-1	0	0	0		
N.C. State	4-7	50	1	0		
Virginia	0-0	0	0	0		
Georgia Tech	1-2	4	0	1		
Navy	0-1	0	0	0		
Wake Forest	0-0	0	0	0		
North Carolina	0-1	0	0	0		

1953

Opponent	C-A	Yds	TD	Int
South Carolina	0-0	0	0	0
Wake Forest	0-0	0	0	0
Tennessee ¹¹	2-5	47	1	1
Purdue ¹²	3-3	124	1	0
Army ¹³	1-3	8	0	0
N.C. State	1-3	10	0	1
Virginia ¹⁴	2-8	48	1	0
Navy ¹⁵	3-5	29	0	1
Georgia Tech ¹⁶	2-6	25	0	2
North Carolina ¹⁷	2-4	62	1	0
105/				

1954 C-A Yds TD Int Opponent Pennsylvania¹⁸ 0-3 0 Tennessee¹⁹ 3-10 40 Purdue²⁰ 3-4 39 0 1-3 -9 Army²¹ N.C. State²² 4-8 92 Georgia Tech²³ 5-7 63 0 Navy²⁴ 3-10 35 0 Wake Forest²⁵ 5-9 84 South Carolina²⁶ 4-8 114 North Carolina²⁷ 63

Year	G/GS	Cmp	Att	Pct.	Yards	TD	Int
1951	1010	31	64	.484	366	1	10
1952	7/0	5	12	.417	54	1	1
1953	10/7	16	37	.432	353	4	5
1954	10/10	32	68	.471	521	3	9
Total	37/27	84	181	464	1 294	9	25

- Born January 24, 1932
- Jersey #36
- Lettered four seasons (1951-52-53-54)
- First career start came against South Carolina in the seasonopener on September 22, 1951; Southern Conference Rookie of the Week after completing 9-of-12 (.750) passes for 146 yards and one TD in a 34-6 road win
- Missed first three games of the 1952 season due to injury
- In Duke's 20-14 win over Purdue on October 10, 1953, completed 3-of-3 (1.000) pass attempts for 124 yards and one TD and scored the game-winning TD on a 7-yard rush with 39 seconds remaining in the fourth quarter
- On October 30, 1954, against Georgia Tech, completed 5-of-7 (.714) passes for 63 yards and one TD as Duke rallied from a 20-0 deficit late in the third period for a 21-20 home win; directed game-winning drive that resulted in a 4-yard TD run by Ed Post with 40 seconds left in the fourth period
- In final regular season game -- a 47-12 win over North Carolina on November 27, 1954 -- completed 4-of-6 (.667) passes for 63 yards, recorded three INTs on defense, returned one punt for 8 yards, returned one kickoff for 13 yards and successfully booted one PAT In Duke's 34-7 win over Nebraska in the Orange Bowl on January 1, 1955, completed 7-of-9 (.778) passes for 82 yards and two TDs while rushing five times for 13 yards
- Career rushing: 290-519 (1.79 avg.; 10 TDs)
- Career receiving: 1-5 (5.0 avg.)
- Career kickoff return: 13-288 (22.15 avg.)
- Career punt return: 24-250 (10.42 avg.)
- Career punting: 54-1,790 (33.15 avg.)
- Career defense: 13 INTs
- ACC Player of the Year, 1954
- 1st team All-ACC, 1954
- Duke MVP, 1954
- Selected in the 23rd round (275th overall pick) of the 1955 NFL Draft by the Chicago Bears
- Served as an assistant football coach at Kansas State, Southern Illinois, East Carolina and Duke
- Inducted into the Duke Athletics Hall of Fame in 1996
- Inducted into the North Carolina High School Athletic Association Hall of Fame in 1999
- Inducted into the National High School Hall of Fame in 2008
- Inducted into the National Interscholastic Administrators Association Hall of Fame in 2009
- Inducted into the North Carolina Sports Hall of Fame in 2015

		New Y	ork, N.Y.
C-A	Yds	TD	Int
	- DNP -		
	- DNP -		
5-6	43	0	0
	- DNP -		
	C-A 5-6	- DNP DNP - 5-6 43 - DNP -	C-A Yds TD - DNP DNP - 5-6 43 0 - DNP -

Year	G/GS	Cmp	Att	Pct.	Yards	TD	Int
2022	1/0	5	6	.833	43	0	0
Total	1/0	5	6	.833	43	0	0

- Born May 14,2004
- Jersey #10 (2022) & #3 (2023)
- No. 2 QB behind Riley Leonard in 2022
- Collegiate debut came on Septeber 17, 2022 against North Carolina A&T; completed five-of-six (.833) passes for 43 yards while rushing three times for minus-16 yards in a 49-20 home win
- Career rushing: 3-(-16) (-5.3 avg.)

Ben Bennett Sunnyvale, C					
1980					
Opponent	C-A	Yds	TD	Int	
East Carolina ¹	11-23	128	1	1	
Auburn ²	8-19	85	0	3	
Virginia ³	11-23	134	1	3	
Indiana	10-26	163	1	2	
South Carolina ⁴	16-26	112	1	1	
Clemson ⁵	21-31	257	1	1	
Maryland ⁶	11-24	146	1	1	
Georgia Tech ⁷	14-24	181	1	2	
Wake Forest ⁸	38-62	469	0	4	
N.C. State ⁹	17-34	236	2	3	
North Carolina ¹⁰	17-38	139	2	4	

1981

Opponent	C-A	Yds	TD	Int	
Ohio State ¹¹	18-37	234	2	2	
South Carolina	0-0	0	0	0	
Virginia		– DNP –			
East Carolina	– DNP –				
Virginia Tech	9-16	113	1	1	
Clemson ¹²	17-25	243	1	1	
Maryland ¹³	31-46	397	2	0	
Georgia Tech ¹⁴	8-17	104	0	1	
Wake Forest ¹⁵	8-20	68	1	1	
N.C. State ¹⁶	6-10	84	0	1	
North Carolina ¹⁷	13-31	202	0	1	

1982

1702				
Opponent	C-A	Yds	TD	Int
Tennessee	19-29	288	1	0
South Carolina ¹⁸	15-24	177	2	0
Virginia ¹⁹	21-30	291	3	0
Navy ²⁰	32-50	363	3	3
Virginia Tech ²¹	20-29	290	2	0
Clemson ²²	20-34	217	1	2
Maryland ²³	25-46	228	1	3
Georgia Tech ²⁴	11-20	186	3	1
Wake Forest ²⁵	21-37	407	2	1
N.C. State ²⁶	27-41	313	1	2
North Carolina ²⁷	25-34	273	1	0

Opponent	C-A	Yds	TD	Int
Virginia ²⁸	25-40	253	3	0
Indiana ²⁹	27-40	290	1	0
South Carolina ³⁰	31-47	326	1	1
Miami ³¹	27-47	162	1	2
Virginia Tech ³²	25-51	234	1	1
Clemson ³³	34-53	367	4	2
Maryland ³⁴	23-43	245	0	1
Georgia Tech ³⁵	27-33	255	0	1
Wake Forest ³⁶	22-32	189	1	2
N.C. State ³⁷	32-48	442	3	1
North Carolina ³⁸	27-35	323	2	1

Year	G/GS	Cmp	Att	Pct.	Yards	TD	Int
1980	11/10	174	330	.527	2,050	11	25
1981	9/7	110	202	.545	1,445	7	8
1982	11/10	236	374	.631	3,033	20	12
1983	11/11	300	469	.640	3,086	17	12
Total	42/38	820	1,375	.596	9,614	55	57

- Born May 5, 1962
- Jersey #14
- Lettered four seasons (1980-81-82-83)
- First career start came as a true freshman on September 6, 1980; completed 11-of-23 (.478) passes for 128 yards with one TD and one INT in a 35-10 home season-opening loss to East Carolina
- After starting the first three weeks of the year, came off the bench against Indiana on October 4, 1980; ACC Rookie of the Week after completing 10-of-26 (.385) passes for 163 yards with one TD and two INTs in a 31-21 road loss to the Hoosiers
- ACC Offensive Back of the Week after completing 21-of-31 (.677) passes for 257 yards with one TD and one INT in a 34-17 road win over Clemson on October 18, 1980
- ACC Offensive Back of the Week after setting NCAA single-game freshman records for pass completions (38), pass attempts (62) and passing yards (469) in a 27-24 home loss to Wake Forest on November 8, 1980

- The 38 pass completions stood as the Duke single-game record until Thaddeus Lewis completed 40 passes against N.C. State on October 10, 2009
- The 62 pass attempts continue to stand as the Duke single-game record, and the standard was matched by Steve Slayden against N.C.
 State on November 14, 1987
- The 469 passing yards stood as the Duke single-game record until Anthony Dilweg threw for 475 yards against Wake Forest on November 5, 1988
- Suffered shoulder injury in 1981 season-opener versus Ohio State and did not play quarterback until week five against Virginia Tech (punted against South Carolina in week two and sat out games versus Virginia and Fast Carolina)
- On September 4, 1982, against Tennessee, set school record for longest pass completion with 88-yard throw to Chris Castor; record stood until Dave Brown's 97-yard pass to Clarkston Hines against Wake Forest on November 4, 1989
- ACC Offensive Back of the Week after completing 21-of-30 (.700) passes for 291 yards with three TDs in a 51-17 home win over Virginia on September 25, 1982
- On October 2, 1982, against Navy, set school records for passing yards in a quarter (262 in 4th) and half (323 in 2nd), and pass completions in a quarter (20 in 4th) and half (25 in 2nd); yardage record for quarter continues to stand while record for half stood until David Green threw for 335 yards in the second half against Georgia Tech on November 15, 1997; completions records continue to stand
 Broke Leo Hart's school career passing record (6,116) on November 13, 1982, against N.C. State and held the standard until Thaddeus Lewis topped the mark on November 21, 2009, against Maimi
- ACC Offensive Back of the Week and Sports Illustrated National Player of the Week after completing 25-of-34 (.735) passes for 273 yards and the game-winning 5-yard touchdown pass to Carl Franks at the 12:06 mark of the 4th period in a 23-17 home win over North Carolina on November 20, 1982
- In 1982, became the first QB in ACC history to throw for 3,000+ yards in a single season
- Led the ACC in pass efficiency in 1982 (142.5)
- Led the ACC in total offense in 1982 (262.3 ypg)
- Broke Leo Hart's school career total offense record (6,267) on September 3, 1983, against Virginia and held the standard until Spence Fischer eclipsed the mark on November 18, 1995, against North Carolina
- ACC Offensive Back of the Week pick after completing 32-of-48 (.667) passes for 442 yards with three TDs and one INT in a 27-26 home win over N.C. State on November 12, 1983
- ACC Offensive Back of the Week pick after completing 27-of-35 (.771) passes for 323 yards with two TDs and one INT in a 34-27 road loss to North Carolina on November 19, 1983; broke BYU OB Jim McMahon's NCAA career passing record (9,536) and held the standard until Boston College's Doug Flutie surpassed the mark on November 10, 1984, against Army West Point; Flutie finished his career with 10,579 career passing yards
- Led the ACC in total offense in 1983 (268.2 ypg)
- Finalist, Davey O'Brien Award, 1983
- · ACC Rookie of the Year, 1980
- First team All-ACC, 1982
- ACC Player of the Year, 1982 (Associated Press)
- First team All-ACC, 1983
- ACC Player of the Year, 1983 (Associated Press & Atlantic Coast Sports Media Association)
- Third team All-America, 1983 (Associated Press)
- Career rushing: 207-(-553) (-2.67 avg.; 1 TD)
- Career receiving: 2-13 (6.50 avg.; 1 TD)
- Career punting: 4-171 (42.75 avg.)
- Finished career holding NCAA all-time records for pass completions (820), pass attempts (1,375) and passing yards (9,614)
- Held ACC career record for passing yards (9,614) until Florida State's Chris Weinke surpassed the mark on November 18, 2000, against Florida: Weinke finished his career with 9,839 passing yards
- Held ACC career record for total offensive yards (9,061) until Georgia Tech's Shawn Jones surpassed the mark on November 28,
- 1992, against Georgia; Jones finished his career with 9,296 total yards
 Held ACC career record for touchdown passes (55) until Florida
 State's Danny Kanell surpassed the mark on November 18, 1995,
- against Maryland; Kanell finished his career with 57 touchdown passes
 Represented Duke in the Blue-Gray Football Classic (December 25, 1983, in Montgomery, Ala.), Hula Bowl (January 7, 1984, in Honolulu, Hawaii) and Japan Bowl (January 15, 1984, in Tokyo, Japan)
- In the Blue-Gray Football Classic, helped the Gray squad to a 17-13 victory by throwing a 23-yard touchdown pass to Buford McGhee of Ole Miss with one minute remaining in the fourth period
- Chosen by the USFL's Jacksonville Bulls in the 1984 Territorial Draft (January 4, 1984)
- Sixth round pick of the Atlanta Falcons in the 1984 NFL Draft (May

- 1. 1984) and waived during preseason camp
- Played in two games during the 1984 season with the Bulls; completed 7-of-13 (.538) passes for 113 yards and one TD before being released on February 7, 1985
- Signed by the Atlanta Falcons on February 26, 1985, and waived during training camp
- Signed by the Houston Oilers on May 13, 1986, and waived in training camp on August 25, 1986
- Signed by the Dallas Cowboys as a strike replacement player on October 3, 1987, and released on October 6, 1987
- Claimed on waivers by the Cincinnati Bengals on October 7, 1987
- Lone appearance for the Bengals came on October 18, 1987, against Cleveland; completed 2-of-6 (.333) passes for 25 yards with one INT while rushing twice for 17 yards in a 34-0 home loss
- Released from the Bengals on October 19, 1987
- Joined the Chicago Bruisers of the Arena Football League (AFL) for the 1988 season; completed 172-of-323 (.533) passes for 2,304 yards with 49 TDs and 13 INTs and was named first team All-Arena and the AFI's MVP
- Signed with the Chicago Bears on November 29, 1988, and was active for two games, but did not play, serving as an "emergency" QB behind third string-turned-starter Jim Harbaugh following injuries to starter Jim McMahon (knee) and backup Mike Tomczak (shoulder)
- Played for the Bruisers in 1989 before the organization suspended operations, leading the league in passing by completing 69-of-127 (.543) passes for 892 yards and 15 TDs in five games
- Signed with the AFL's Dallas Texans and earned second team All-Arena honors in 1990 after throwing for 1,149 yards and 24 TDs while leading team to the championship game
- First round selection in 1991 of the Sacramento Surge of the World League of American Football (WLAF) and completed 9-of-26 (.346) passes for 60 yards with two INTs
- Played five seasons (1991-95) with the AFL's Orlando Predators and earned first team All-Arena accolades in both 1993 and 1994
- Finished playing career with single seasons with the San Jose SaberCats (1996) and Portland Forest Dragons (1997)
- Inducted into the AFL Hall of Fame on May 24, 2000, in Des Moines, Iowa
- Career AFL totals included 14,015 passing yards and 267 passing TDs
- Spent the 1998 season as offensive coordinator of the AFL's Milwaukee Mustangs
- Hired as an assistant coach at Duke on December 28, 1998
- Served two seasons (1999-00) as an assistant coach (QBs) at Duke under head coach and former teammate Carl Franks before departing in January, 2001, to become assistant head coach and offensive coordinator of the AFL's Florida Bobcats for one season (2001)
- Served as a volunteer assistant coach with the areanfootball2's Greensboro Prowlers in 2000
- Served as the head coach of af2's Florida Firecats for three seasons (2002-04), leading the team to the af2 championship in 2004
- Served three seasons as the head coach of the Manchester Wolves in 2005-07 (56-33 record)
- On October 22, 2007, named the head coach of the Austin Wranglers (af2), and led team to a 6-5 ledger in 2008 before the organization ceased operations in September, 2008
- Inducted into the Duke Athletics Hall of Fame on September 9, 2011
- Represented Duke as an ACC Football Legend on December 3, 2011, at the ACC Championship Game in Charlotte, N.C.

Parker Boehme	Jacksonville Beach, Fla			
2014				
Opponent	C-A	Yds	TD	Int
Elon	1-2	5	0	0
Troy		- DNP -		
Kansas	0-0	0	0	0
Tulane		- DNP -		
Miami		- DNP -		
Georgia Tech		- DNP -		
Virginia		- DNP -		
Pittsburgh		- DNP -		
Syracuse		- DNP -		
Virginia Tech		- DNP -		
North Carolina		- DNP -		
Wake Forest	0-0	0	0	0
Arizona State		- DNP -		
2015				

2015

Opponent	C-A	Yds	TD	Int	
Tulane	2-4	35	0	0	
N.C. Central	4-4	52	0	0	
Northwestern		- DNP -			
Georgia Tech		- DNP -			
Boston College		- DNP -			
Army West Point	3-3	46	0	0	
Virginia Tech	0-1	0	0	0	
Miami	- DNP -				
North Carolina	2-3	15	1	0	
Pittsburgh ¹	23-42	248	0	1	
Virginia	8-19	178	1	0	
Wake Forest	1-1	5	0	0	
Indiana	0-1	0	0	0	

2016

Opponent	C-A	Yds	TD	Int	
N.C. Central	6-8	38	1	0	
Wake Forest		– DNP –			
Northwestern	0-0	0	0	0	
Notre Dame		– DNP –			
Virginia	– DNP –				
Army West Point	1-1	3	1	0	
Louisville	0-0	0	0	0	
Georgia Tech	0-0	0	0	0	
Virginia Tech	- DNP -				
North Carolina	- DNP -				
Pittsburgh		– DNP –			
Miami		– DNP –			

2017

Opponent	C-A	Yds	TD	Int
N.C. Central	1-2	6	0	0
Northwestern	0-0	0	0	0
Baylor	0-0	0	0	0
North Carolina	0-0	0	0	0
Miami	0-0	0	0	0
Virginia	0-0	0	0	0
Florida State	0-0	0	0	0
Pittsburgh	0-0	0	0	0
Virginia Tech	0-0	0	0	0
Army West Point	0-0	0	0	0
Georgia Tech	0-0	0	0	0
Wake Forest	0-0	0	0	0
Northern Illinois	0-0	0	0	0

Year	G/GS	Cmp	Att	Pct.	Yards	TD	Int
2014	3/0	1	2	.500	5	0	0
2015	10/1	43	78	.551	579	2	1
2016	5/0	7	9	.778	41	2	0
2017	13/0	1	2	.500	6	0	0
Total	31/1	52	91	.571	631	4	1

[•] Born October 5, 1994

- Jersey #12
- Lettered four seasons (2014-15-16-17)
- Enrolled at Duke in January, 2013
- Redshirted in 2013
- No. 3 QB behind Anthony Boone & Thomas Sirk in 2014
- Collegiate debut came on August 30, 2014, against Elon; completed 1-of-2 (.500) passes for 5 yards in a 52-13 home win
- No. 2 QB behind Thomas Sirk in 2015
- First career start came on November 14, 2015, against Pittsburgh; completed 23-of-42 (.548) passes for 248 yards with one INT while rushing 11 times for 80 yards and one TD in a 31-13 home loss
- Replaced injured starter Thomas Sirk (knee) in OT against Indiana in the New Era Pinstripe Bowl on December 27, 2015; threw an incomplete pass on lone snap prior to Ross Martin's game-winning 36-yard FG in the 44-41 victory
- No. 2 QB behind Daniel Jones in 2016
- No. 3 QB behind Daniel Jones & Quentin Harris in 2017
- Served as the holder on placement kicks in 2017
- Career rushing: 62-274 (4.42 avg.; 6 TD)
- Career punting: 2-100 (50.00 avg.)

Anthony Boone	W	eddingto	on, N.C	
2011				
Opponent	C-A	Yds	TD	Int
Richmond	0-0	0	0	0
Stanford	7-9	70	0	0
Boston College	2-2	16	0	0
Tulane	3-5	55	0	0
FIU		– DNP –		
Florida State		– DNP –		
Wake Forest	1-2	11	0	0
Virginia Tech	2-5	22	0	0
Miami	3-7	13	0	0
Virginia	0-1	0	0	0
Georgia Tech	0-2	0	0	0
North Carolina	12-20	111	1	1

2012

Opponent	C-A	Yds	TD	Int
FIU	1-2	3	0	0
Stanford	13-21	147	0	1
N.C. Central	1-2	6	1	0
Memphis	0-0	0	0	0
Wake Forest	8-11	54	0	0
Virginia ¹	18-31	212	4	0
Virginia Tech	5-9	72	0	1
North Carolina	0-0	0	0	0
Florida State	3-15	37	0	0
Clemson	0-4	0	0	0
Georgia Tech		– DNP –		
Miami	0-0	0	0	0
Cincinnati	0-0	0	0	0

2013

Opponent	C-A	Yds	TD	Int
N.C. Central ²	16-20	176	0	0
Memphis ³	11-16	99	0	1
Georgia Tech		- DNP -		
Pittsburgh		- DNP -		
Troy		- DNP -		
Navy ⁴	31-38	295	3	0
Virginia⁵	21-39	245	2	1
Virginia Tech ⁶	7-25	107	0	4
N.C. State ⁷	13-21	139	0	3
Miami ⁸	11-15	104	0	0
Wake Forest ⁹	24-29	256	3	0
North Carolina ¹⁰	23-34	274	2	0
Florida State ¹¹	20-40	138	0	2
Texas A&M ¹²	29-45	427	3	2

Opponent	C-A	Yds	TD	Int
Elon ¹³	22-33	247	4	0
Troy ¹⁴	27-41	268	1	0
Kansas ¹⁵	19-32	180	2	0
Tulane ¹⁶	15-27	181	0	1
Miami ¹⁷	22-51	179	0	2
Georgia Tech ¹⁸	16-26	131	1	0
Virginia ¹⁹	22-37	176	1	0
Pittsburgh ²⁰	23-31	266	3	0
Syracuse ²¹	15-33	161	2	1
Virginia Tech ²²	18-40	181	0	2
North Carolina ²³	22-40	262	2	1
Wake Forest ²⁴	19-31	275	1	0
Arizona State ²⁵	15-31	193	2	1

Year	G/GS	Cmp	Att	Pct.	Yards	TD	Int
2011	10/0	30	53	.566	298	1	1
2012	12/1	49	95	.516	531	5	2
2013	11/11	206	322	.640	2,260	13	13
2014	13/13	255	453	.563	2,700	19	8
Total	46/25	540	923	.585	5,789	38	24

- Born October 29, 1991
- Jersey #7
- Lettered four seasons (2011-12-13-14)
- Redshirted in 2010
- No. 2 QB behind Sean Renfree in 2011 after Brandon Connette (shoulder) suffered season-ending injury in week two
- Played a season-high 32 snaps after replacing injured starter Sean Renfree (hand) against North Carolina on November 26, 2011; completed 12-of-20 (.600) passes for 111 yards with one TD and one

INT in a 37-21 road loss

- No. 2 OB behind Sean Renfree in 2012
- Replaced injured starter Sean Renfree (arm) late in the third quarter against Wake Forest on September 29, 2012; completed 8-of-11 (.727) passes for 54 yards while rushing three times for 10 yards including game-winning 4-yard touchdown with 11:35 remaining in the fourth quarter in a 34-27 road win
- First career start came on October 6, 2012; completed 18-of-31 (.581) passes for 212 yards with four TDs in a 42-17 home win over Virginia; matched school record for TD passes by a QB in first career start (4), equaling the standard set by Dave Brown on November 4, 1989, in a 52-35 road win over Wake Forest
- Replaced injured starter Sean Renfree (head) in second quarter against Florida State on October 27, 2012; completed 3-of-15 (.200) passes for 37 yards in a 48-7 road loss
- Replaced injured starter Sean Renfree (chest) in fourth quarter against Cincinnati in Belk Bowl on December 27, 2012; did not attempt a pass in 48-34 loss
- No. 1 QB entering the 2013 season
- On September 7, 2013, suffered fractured collarbone in second quarter at Memphis; missed the next three games vs. Georgia Tech, Pittsburgh & Troy
- Returned to the starting lineup against Navy on October 12, 2013; informed of starting assignment just 30 minutes prior to kickoff when projected starter Brandon Connette (ankle) was declared out; earned ACC Offensive Back of the Week honors after completing 31of-38 (.816) passes for 295 yards and three TDs in a 35-7 home win
- Manning Award Star of the Week pick after completing 24-of-29 (.828) pass attempts for 256 yards with three TDs in a 28-21 road win over Wake Forest on November 23, 2013
- ACC Offensive Back of the Week choice after completing 23-of-34 (.677) pass attempts for 274 yards with two TDs in a 27-25 road win over North Carolina on November 30, 2013; engineered game-winning 11-play, 66-yard drive for a 27-yard field goal by Ross Martin with 2:22 remaining in the fourth period
- On December 31, 2013, against Texas A&M in the 46th annual Chickfil-A Bowl in Atlanta, Ga., set school bowl records for pass completions (29), attempts (45), passing yards (427), passing TDs (3) and total offensive yards (454) in a 52-48 loss; passing yardage total versus the Aggies fell one yard short of the Chick-fil-A Bowl record of 428 set by Chuck Hartlieb of lowa in 1988
- In 2013, posted three of the top 10 single-game pass completion percentage performances in school history: .828 (24-29) vs. Wake Forest [3rd]; .816 (31-38) vs. Navy [7th] & .800 (16-20) vs. N.C. Central [19th]
 In 2013, ranked among the ACC leaders in completions per game (3rd; 18.73), pass completion percentage (3rd; .640), passing yards per game (6th; 205.5), total offensive yards per game (6th; 224.9), points responsible per game (8th; 10.00) and pass efficiency (8th; 128.2); nationally, ranked 30th in pass completion percentage, 40th in completions per game, 58th in passing yards per game, 60th in total offensive yards per game, 68th in passing yardage, 71st in pass efficiency rating, 74th in points responsible per game and 79th in passing TDs
- In 2013, paired with Brandon Connette (14) to become the first Duke QB tandem to rush for 5+ TDs apiece in a single season
- No. 1 QB entering the 2014 season and started all 13 games
- On September 27, 2014, against Miami, set school record for most pass attempts in a quarter (26; 4th) in a 22-10 road loss
- On October 18, 2014, against Virginia, engineered game-winning 9-play, 65-yard drive for 3-yard TD pass from Thomas Sirk to David Reeves with 7:23 remaining in the fourth period in a 20-13 home win
- On November 1, 2014, against Pittsburgh, directed game-winning 4-play, 25-yard drive in second OT period for 5-yard TD run by Thomas Sirk in a 51-48 road win; in the first OT period, put Duke ahead with a 12-yard TD run
- In 2014, directed a Duke offense that became the first in school history to average 180+ rushing yards and 210+ passing yards per game
- In 2014, ranked among the ACC leaders in passing yards per game (4th; 207.7), total offensive yards per game (4th; 236.5) and pass efficiency rating (9th; 116.67); nationally, ranked 49th in total passing yards, 50th in total offensive yards, 53rd in passing TDs and 62nd in passing yards per game
- In 2014, paired with Thomas Sirk (8) to become the second Duke QB tandem to rush for 5+ TDs apiece in a single season
- Set school record for consecutive starts resulting in wins with 14
- Set school record for most starts resulting in wins with 19
- Counselor, Manning Passing Academy, 2013 and 2014
- Duke captain, 2013 and 2014
- Duke MVP, 2014
- Honorable mention All-ACC, 2014
- Career rushing: 230-800 (3.48 avg.; 16 TD)
- Career receiving: 1-21 (21.0 avg.)
- Represented Duke in the East-West Shrine Game on January 17, 2015, in St. Petersburg, Fla.; completed four-of-eight (.500) pass attempts

for 49 yards while rushing twice for eight yards

- Represented Duke at the NFL Combine on February 17-23, 2015, in Indianapolis, Ind.
- Signed a free agent contract with the NFL's Detroit Lions on May 2, 2015
- Waived by the Detroit Lions on June 12, 2015
- Signed a free agent contract with the CFL's Montreal Alouettes on July 28, 2015
- In 2015, played in nine games as the Montreal Alouettes went 6-12 and finished fourth in the CFL's East Division; completed 18-of-31 (.581) passes for 198 yards with two TDs & two INTs while rushing four times for seven yards and one TD
- Waived by the Montreal Alouettes on May 4, 2016
- On May 22, 2016, suffered career-ending injuries during an automobile accident in Weddington, N.C.

		Gray	son, Ga.
C-A	Yds	TD	Int
20-37	259	0	0
23-42	217	0	2
16-36	246	2	4
23-40	279	1	1
22-38	270	2	1
24-40	190	1	3
8-14	106	1	0
11-23	155	0	1
19-40	273	2	1
20-25	94	0	0
7-17	81	1	2
	20-37 23-42 16-36 23-40 22-38 24-40 8-14 11-23 19-40 20-25	20-37 259 23-42 217 16-36 246 23-40 279 22-38 270 24-40 190 8-14 106 11-23 155 19-40 273 20-25 94	C-A Yds TD 20-37 259 0 23-42 217 0 16-36 246 2 23-40 279 1 22-38 270 2 24-40 190 1 8-14 106 1 11-23 155 0 19-40 273 2 20-25 94 0

Year	G/GS	Cmp	Att	Pct.	Yards	TD	Int
2020	11/11	193	352	.548	2,170	10	15
Total	11/11	193	352	.548	2,170	10	15

- Born January 27, 1998
- Jersey #8
- Lettered one season (2020)
- Member of the football program at Clemson from 2017-19
- Redshirted in 2017
- In 2018-19, played in 25 games, completing 82-of-136 (.603) passes for 1,023 yards with nine TDs and four INTs while rushing 30 times for 187 yards (6.23) and one TD
- Helped Clemson to an overall record of 41-3 and a 23-1 ACC regular season ledger with three ACC Atlantic Division titles, three ACC Championships, three College Football Playoff appearances and the 2018 National Championship
- First career start came on September 12, 2020, against Notre Dame; completed 20-of-37 (.541) passes for 259 yards while rushing 10 times for 20 yards and one TD in a 27-13 road loss
- In 2020, ranked among the ACC leaders in pass attempts (2nd; 352), pass completions (8th; 193), passing yards per game (11th; 197.3) and TD passes (12th; 10)
- Career rushing: 91-93 (1.02 avg.; 1 TD)
- Transferred to Appalachian State and in two seasons (2021-22) with the Mountaineers, played in 26 games while completing 461-of-739 (.624) passes for 6,258 yards with 54 TDs and 17 INTs
- Helped Appalachian State to a 16-10 record, twice led the Sun Belt Conference in TD passes, twice earned third team All-Sun Belt Conference honors, set the school single-season record for passing yards (3,337 in 2021) and served as a team captain in 2022
- Finished collegiate career with 9,451 passing yards and 73 TDs in 62 total games

Dale Boyd	Huntington, W. V			
1955				
Opponent	C-A	Yds	TD	Int
N.C. State	0-2	0	0	0
Tennessee	0-0	0	0	0
William & Mary	0-2	0	0	0
Ohio State	0-0	0	0	0
Pittsburgh	0-0	0	0	0
Georgia Tech ¹	2-5	22	0	0
Navy	0-0	0	0	0
South Carolina	0-2	0	0	0
Wake Forest	0-3	0	0	0
North Carolina	0-0	0	0	0

Year	G/GS	Cmp	Att	Pct.	Yards	TD	Int
1953	10/0	Ó	0	.000	0	0	0
1954	0/0	0	0	.000	0	0	0
1955	10/1	2	14	.143	22	0	0
Total	20/1	2	14	.143	22	0	0

- Born January 27, 1934
- Jersey #40
- Lettered two seasons (1953-55)
- Played primarily as a halfback in 1953, rushing 16 times for 56 yards while catching one pass for three yards; also had one INT on defense and kicked three-of-six (.500) PATs
- Missed the 1954 season with knee injury
- No. 2 QB behind Sonny Jurgensen in 1955
- Lone career start came in place of the injured Jurgensen (ankle) on October 19, 1955, against No. 12 Georgia Tech; completed 2-of-5 (.400) passes for 22 yards while rushing 10 times for 10 yards in a 27-0 road loss; also punted 11 times for 381 yards
- Led the 1955 defense with six INTs
- Career rushing: 46-97 (2.11 avg.; 1 TD)
- Career receiving: 1-3 (3.00 avg.)
- Career kickoff return: 3-65 (21.67 avg.)
- Career punt return: 11-52 (4.73 avg.)
- Career punting: 11-381 (34.64 avg.)
- Career defense: 7 INTs
- Career kicking: 3-6 PATs

Bob Brodhead 1956			Kittannii	ng, Pa.
Opponent	C-A	Yds	TD	Int
South Carolina	0-0	0	0	0
Virginia	4-8	64	1	1
Tennessee ¹	3-6	25	0	0
SMU ²	0-2	0	0	0
Pittsburgh ³	1-5	-9	0	0
N.C. State ⁴	1-3	31	0	0
Georgia Tech	2-4	23	0	2
Navy	0-1	0	0	0
Wake Forest	0-2	0	0	1
North Carolina	0-0	0	0	0

1957				
Opponent	C-A	Yds	TD	Int
South Carolina⁵	0-3	0	0	0
Virginia ⁶	4-9	25	1	0
Maryland ⁷	1-4	33	0	1
Rice ⁸	3-4	23	0	0
Wake Forest ⁹	3-3	29	1	0
N.C. State ¹⁰	3-4	102	0	1
Georgia Tech ¹¹	4-6	43	0	1
Navy ¹²	3-10	30	0	0
Clemson ¹³	3-7	45	1	1
North Carolina ¹⁴	2-6	24	0	2

1958

Opponent	C-A	Yds	TD	Int
South Carolina ¹⁵	5-9	52	0	0
Virginia ¹⁶	8-14	89	0	1
Illinois	1-4	21	0	0
Baylor ¹⁷	5-7	53	0	0
Notre Dame ¹⁸	3-11	21	1	2
N.C. State ¹⁹	5-12	57	0	0
Georgia Tech ²⁰	9-25	134	0	3
LSU ²¹	11-18	163	1	0
Wake Forest ²²	3-5	28	1	2
North Carolina ²³	3-6	33	0	1

Year	G/GS	Cmp	Att	Pct.	Yards	TD	Int
1956	10/4	11	31	.355	134	1	4
1957	10/10	26	56	.464	354	3	6
1958	10/9	53	111	.477	651	3	9
Total	30/23	90	198	.455	1,139	7	19

- Born December 20, 1936
- Jersey #17
- Lettered three seasons (1956-57-58)
- Played on the freshman team in 1954
- Sat out 1955 season (appendectomy)
- \bullet No. 2 QB behind Sonny Jurgensen in 1956
- First career start came on October 6, 1956, against Tennessee in place of the injured Jurgensen (knee); completed 3-of-6 (.500) passes for 25 yards in a 33-20 home loss
- Started the next three games before Jurgensen returned
- Started nine games in 1957, helping Duke to a 6-3-2 record
- In Duke's 48-21 loss to Oklahoma in the Orange Bowl on January 1, 1958, completed 4-of-6 (.667) passes for 53 yards with one INT while rushing five times for minus-11 yards
- Started all 10 games in 1958
- Career rushing: 181-356 (1.97 avg.; 5 TDs)
- Career kickoff return: 6-119 (19.83 avg.)
- Career punt return: 6-48 (8.00 avg.)
- Career defense: 10 INTs
- Played in the Blue-Gray All-Star game
- Selected in the 12th round of the 1958 NFL Draft by the Cleveland Browns, but went on active duty in the armed services
- After his military discharge, played with the Saskatchewan Roughriders of the CFL in 1959. In 1960, signed with the AFL's Buffalo Bills
- Played minor league football with the Canton Bulldogs and Cleveland Bulldogs of the United Football League and with the Philadelphia Bulldogs of the Continental Football League
- Helped Philadelphia to the Continental Football League championship in 1966
- Worked for the Cleveland Browns (Business Mgr.), Houston Oilers (GM) and Miami Dolphins (CFO)
- Served as the athletic director at LSU from 1982-87
- In 1987, authored Sacked! The Dark Side of Sports at Louisiana State University
- Served as the athletic director at Southeastern Louisiana University

Dave Brown Westfield, N.J. 1989 Opponent C-A Yds TD Int South Carolina 1-4 0 0 – DNP -Northwestern Tennessee 4-7 38 n Virginia 15-20 135 - DNP -Clemson - DNP -Army Maryland - DNP Georgia Tech - DNP -Wake Forest 24-36 444 N.C. State² 27-42 374 North Carolina 33-54 479

1990

Opponent	C-A	Yds	TD	Int
South Carolina		- DNP -		
Northwestern	23-33	278	2	0
Virginia ⁴	18-40	151	0	2
Clemson ⁵	15-30	146	0	2
Army ⁶	6-16	61	0	1
Western Carolina	13-17	182	2	1
Maryland	6-9	58	0	0
Georgia Tech	8-20	71	1	0
Wake Forest	4-6	50	1	0
N.C. State	11-27	110	0	5
North Carolina ⁷	25-47	337	2	1

1991

.,,,				
Opponent	C-A	Yds	TD	Int
South Carolina ⁸	32-50	323	2	0
Rutgers ⁹	18-26	298	4	0
Colgate ¹⁰	18-40	238	3	1
Virginia ¹¹	20-40	175	0	3
Vanderbilt ¹²	14-30	189	1	0
Maryland ¹³	30-42	334	1	2
Georgia Tech ¹⁴	21-46	215	0	3
Wake Forest ¹⁵	15-32	154	1	3
N.C. State ¹⁶	25-41	315	3	0
North Carolina ¹⁷	15-42	168	2	1
Clemson ¹⁸	23-48	385	3	2

Year	G/GS	Cmp	Att	Pct.	Yards	TD	Int
1989	6/3	104	163	.638	1,479	14	6
1990	10/4	129	245	.529	1,444	8	12
1991	11/11	231	437	.526	2,794	20	15
Total	27/18	464	845	.549	5.717	42	33

- Born February 20, 1970
- Jersey #7
- Lettered three seasons (1989-90-91)
- Redshirted in 1988
- First extended playing time came against Virginia on September 23, 1989; completed 15-of-20 (.750) passes for 135 yards with three TDs and one INT in 49-28 road loss
- First career start came on November 4, 1989, against Wake Forest in place of injured Billy Ray (shoulder); ACC Offensive Back of the Week after completing 24-of-36 (.667) passes for 444 yards and four TDs including a school record 97-yard pass to Clarkston Hines in 52-35 road win
- Started the final three games of the 1989 regular season, hitting on 84-of-132 (.636) passes for 1,297 yards and 11 TDs
- Set Duke records for most passing yards in two consecutive games (853 vs. N.C. State [374] & North Carolina [479]) and three consecutive games (1,297 vs. Wake Forest [444], N.C. State [374] & North Carolina [479])
- Set Duke records for most touchdown passes in two consecutive games (8 vs. Wake Forest [4] & N.C. State [4]) and three consecutive games (11 vs. Wake Forest [4], N.C. State [4] & North Carolina [3])
- Led the ACC and ranked second nationally behind BYU's Ty Detmer (175.6) in pass efficiency in 1989 with a league single-season record rating of 161.0, a mark that would stand until 1999 when Georgia Tech's Joe Hamilton posted a rating of 175.0
- In Duke's 49-21 loss to Texas Tech in the All American Bowl on December 23, 1989, in Birmingham, Ala., came off the bench to complete 17-of-30 (.567) passes for 268 yards with three TDs and one INT while rushing four times for 10 yards
- On September 8, 1990, completed seven-of-11 (.636) passes for 90 yards on Duke's final drive including game-winning nine-yard scoring toss to Marc Mays with 38 seconds left in the fourth period to lead the Blue Devils to a 27-24 win at Northwestern

- Started the next three games as Ray recovered from neck and toe injuries, but then played a reserve role until the season finale, a 24-22 loss to North Carolina on November 17, 1990
- Started all 11 games in 1991 and became just the third Duke QB to throw 20+ TDs in a single season
- ACC Offensive Back of the Week after completing 32-of-50 (.640) passes for 323 yards with two TDs in a 24-24 road tie against South Carolina on September 7, 1991
- ACC Offensive Back of the Week after completing 18-of-26 (.692) passes for 298 yards with four TDs in a 42-22 home win over Rutgers on September 14, 1991
- In 1991, led the ACC in passing yards (2,794), total offensive yards (2,851), total offensive yards per game (259.2) and touchdown responsibility (25)
- Career rushing: 147-53 (0.36 avg.; 7 TDs)
- Career punting: 14-479 (34.21 avg.)
- On May 1, 1992, announced decision to forgo final year of college eligibility and enter NFL Supplemental Draft
- Decision to leave school reportedly cost both Duke and Florida State \$90,000 each when, on May 20, 1992, Seminole athletic director Bob Goin told the media, "ESPN was ready to carry the (Duke-Florida State contest on September 5, 1992) game. When that kid left, they dropped us."
- On June 9, 1992, selected with the first pick of the NFL Supplemental Draft by the New York Giants and on August 12, 1992, signed four-year, \$4.6 million contract that included a \$1.6 million signing bonus
- Played in five games over first two seasons, all in reserve fashion
- First career action came on Thanksgiving Day, November 26, 1992, against eventual Super Bowl champion Dallas; completed two-of-six passes for six yards in a 30-3 road loss
- In second career appearance, suffered a broken thumb in a 19-0 loss to the Phoenix Cardinals
- In 1993, rotated with Kent Graham as the backup behind starter Phil Simms
- After two preseason games, named New York Giants starting QB on August 10, 1994, beating out Kent Graham after starter Phil Simms had been released the previous June
- First NFL start came on September 4, 1994, against Philadelphia; completed 10-of-20 (.500) passes for 171 yards with one TD and one INT in a 28-23 home win
- Started 15 games in 1994, leading New York to a 9-6 record (did not play vs. Arizona on November 13, 1994)
- After missing the Arizona game, returned to the starting lineup against Houston on November 21, 1994, but was knocked out of the contest with a concussion in the second quarter; came back the following week to throw two TD passes and run for a third in New York's 21-19 win over Washington on November 27, 1994
- Started all 16 games in 1995 while setting personal single-season bests with 254 completions in 456 attempts for 2,814 yards and a 73.1 passer rating
- On November 3, 1996, forced to leave game against Arizona in first quarter with bruised back and back spasms; returned the following week against Carolina on November 10 to throw TD passes on first two possessions, but threw two INTs in the fourth period in a 27-17 loss
- After starting 44 consecutive games, missed contest vs. Arizona on October 12, 1997, after aggravating a right pectoral muscle injury against Dallas the previous week (October 5); the 44-game starting streak was the third-longest among active players behind Green Bay's Brett Favre (84) and Cincinnati's Jeff Blake (47)
- Signed with Arizona as an unrestricted free agent on April 29, 1998, and played in 16 games with seven starts over four seasons
- Personal single-game bests include: 50 pass attempts vs. Green Bay (September 17, 1995); 28 pass completions vs. Baltimore (September 14, 1997); .833 (10-12) completion percentage vs. Washington (December 10, 1995); 299 passing yards vs. Seattle (November 5, 1995); 2 TD passes multiple times

Career NFL Passing Statistics

> New York Giants (1992-97)

> Arizona Cardinals (1998-01)

Alizona caramais (1770 01)									
Year	G/GS	Cmp	Att	Pct.	Yards	TD	Int		
1992	2/0	4	7	.571	21	0	0		
1993	1/0	0	0	.000	0	0	0		
1994	15/15	201	350	.574	2,536	12	16		
1995	16/16	254	456	.557	2,814	11	10		
1996	16/16	214	398	.538	2,412	12	20		
1997	7/6	93	180	.517	1,023	5	3		
1998	1/0	2	5	.400	31	0	0		
1999	8/5	84	169	.497	944	2	6		
2000	6/2	40	69	.580	467	2	3		
2001	1/0	0	0	.000	0	0	0		
Total	73/60	892	1 634	546	10 248	44	58		

Craig Browning 1979	Fayetteville, N.C.						
Opponent	C-A	Yds	TD	Int			
East Carolina ¹	3-6	25	0	0			
South Carolina	4-9	41	0	1			
Virginia	6-16	87	1	2			
Army		- DNP -					
Richmond	7-9	54	2	0			
Clemson	1-3	5	0	1			
Maryland		- DNP -					
Georgia Tech	1-4	5	0	0			
Wake Forest	3-8	100	1	2			
N.C. State	1-1	16	0	0			
North Carolina	0-1	0	0	0			

Year	G/GS	Cmp	Att	Pct.	Yards	TD	Int
1979	9/1	26	57	.456	333	4	6
Total	9/1	26	57	.456	333	4	6

- Born April 8, 1959
- Jersey #12
- Lettered two seasons (1979-80)
- Played on the JV team in 1977, completing 24-of-58 (.414) passes for 329 yards and four TDs while rushing for 175 yards and four TDs
- Did not see game action in 1978 due to kidney injury
- Lone career start came in the season-opener on September 15, 1979, against East Carolina; completed 3-of-6 (.500) passes for 25 yards in the 28-14 home win over the Pirates
- Replaced in the lineup by Stanley Driskell, who started the final 10 games of the year
- On November 10, 1979, against No. 20 Wake Forest, came off the bench to complete an 80-yard pass to Cedric Jones in a 17-14 road loss; pass completion ranks tied for sixth-longest in school history
- Career rushing: 61-113 (1.85 avg.)
- Father, Art, lettered three seasons (1958-59-60) in football at Duke and kicked the game-winning PAT in the Blue Devils' 7-6 Cotton Bowl victory over Arkansas on January 1, 1961

D. Bryant	Detroit	, Mich.		
2000				
Opponent	C-A	Yds	TD	Int
East Carolina	2-9	21	0	1_
Northwestern	2-6	20	0	0
Virginia	0-0	0	0	0
Vanderbilt	5-15	65	1	1
Clemson ¹	16-35	168	0	1
Florida State ²	15-37	152	0	1
Georgia Tech ³	20-38	184	1	1
Maryland ⁴	21-34	233	0	2
Wake Forest ⁵	22-35	277	0	1
N.C. State ⁶	23-36	310	3	1
North Carolina ⁷	3-13	18	0	1

2001

Opponent	C-A	Yds	TD	Int
Florida State ⁸	9-26	167	1	0
Rice ⁹	15-25	189	1	1
Northwestern ¹⁰	17-32	171	1	3
Virginia ¹¹	17-34	191	0	0
Georgia Tech ¹²	11-29	201	0	0
Wake Forest ¹³	21-36	251	1	3
Maryland ¹⁴	12-29	160	1	3
Vanderbilt ¹⁵	19-36	295	2	4
N.C. State ¹⁶	31-53	400	2	1
North Carolina ¹⁷	12-28	146	0	0
Clemson ¹⁸	23-56	283	2	2

Year	G/GS	Cmp	Att	Pct.	Yards	TD	Int
2000	11/7	129	258	.500	1,448	5	10
2001	11/11	187	384	.487	2,454	11	17
Total	22/18	316	642	.492	3,902	16	27

- Born October 22, 1980
- Jersey #6
- Lettered two seasons (2000-01)
- Redshirted in 1998
- Walk-on member of the 1998-99 Duke men's basketball team; played in 13 games (0.6 ppg) as the Blue Devils went 37-2, won the ACC regular season and tournament titles and reached the NCAA national championship game
- Was not a member of the football program in 1999, but returned

in the spring of 2000

- First career start came on September 30, 2000, against No. 7 Clemson; completed 16-of-35 (.457) passes for 168 yards with one INT in a 52-22 home loss
- Set school record for consecutive pass completions (16) against N.C. State on November 11, 2000, in a 35-31 road loss
- On September 1, 2001, against Florida State, completed a 78-yard TD pass to Chris Douglas in a 55-13 home loss; pass completion ranks as the eighth-longest in Duke history
- On November 3, 2001, against N.C. State, completed 31-of-53 (.585) passes for 400 yards with two TDs and one INT in a 55-31 home loss; passing yardage ranks as the 14th-highest single-game total in Duke history
- On December 1, 2001, against Clemson, set school records for pass attempts in a quarter (24 in the first) and in a half (41 in the first) in a 59-31 road loss
- Started 18 straight games over 2000-01
- Was the only QB on the 2002 roster with collegiate playing experience, but was declared academically ineligible on July 12, 2002
- Career rushing: 162-(-81) (-0.50 avg.; 4 TDs)
- Career receiving: 2-29 (14.50 avg.; 1 TD)
- Transferred to Iowa Wesleyan in 2002 and played in one game before being ruled ineligible by the NAIA due to rule that forces student-athletes to sit out one full year before competition
- Played in one game for Iowa Wesleyan, throwing for 313 yards and five TDs against Peru State
- Three-year veteran (2005-06-07) of arenafootball2, playing with the Albany Conquest (2005), Manchester Wolves (2006) and South Georgia Wildcats (2007)
- In 2005, finished third in arenafootball2 (af2) in total offensive yards (4,414) and fourth in passing yards (4,230)
- In 2006, threw 59 TD passes before suffering season-ending injury in week 13
- In 2007, set af2 single-season record for passing yards (4,680) while becoming just the third OB in af2 history to throw for 100+TDs in a season (league-high 102)
- Playing for the Kansas City Brigade, named to the 2008 Arena Football League All-Rookie team after completing 215-of-336 (.640) passes for 2,340 yards with 40 TDs and 10 INTs while rushing for an additional 149 yards and 12 TDs

Mark Caldwell	Clinton	, Tenn.		
1963				
Opponent	C-A	Yds	TD	Int
South Carolina		- DNP -		
Virginia		- DNP -		
Maryland		- DNP -		
California	0-0	0	0	0
Clemson	0-0	0	0	0
N.C. State	0-0	0	0	0
Georgia Tech	0-0	0	0	0
Wake Forest	0-0	0	0	0
Navy		- DNP -		
North Carolina		– DNP –		

Year	G/GS	Cmp	Att	Pct.	Yards	TD	Int
1963	5/0	0	0	.000	0	0	0
1964	10/0	0	0	.000	0	0	0
1965	10/0	0	0	.000	0	0	0
Total	25/0	0	0	.000	0	0	0

- Jersey #19
- Lettered two seasons (1964-65)
- Reserve QB in 1963
- Moved to tight end for 1964 & 1965 seasons
- Career receiving: 5-66 (13.20 avg.)

Bobby Campbell						
C-A	Yds	TD	Int			
13-26	189	0	1			
4-9	80	0	0			
	- DNP -					
	- DNP -					
10-20	93	0	1			
4-5	36	0	0			
9-21	78	0	1			
15-35	196	2	2			
10-25	99	0	1			
20-34	154	0	3			
0-1	0	0	1			
	13-26 4-9 10-20 4-5 9-21 15-35 10-25 20-34	13-26 189 4-9 80 - DNP - - DNP - 10-20 93 4-5 36 9-21 78 15-35 196 10-25 99 20-34 154	13-26 189 0 4-9 80 0 - DNP - - DNP - 10-20 93 0 4-5 36 0 9-21 78 0 15-35 196 2 10-25 99 0 20-34 154 0			

C-A Yds TD Int Opponent Western Carolina 0-2 0 0 Northwestern 0-0 0 0 0 Florida State 15 0 4-7 Virginia 69 0 Georgia Tech 8-15 55 0 19-34 181 Wake Forest N.C. State 17-28 188 0 Clemson⁷ 13-23 155 0 Vanderbilt8 21-42 316 0 Maryland9 12-37 178

6-14

42

0

1999

North Carolina¹⁰

1777						
Opponent	C-A	Yds	TD	Int		
East Carolina	4-9	46	0	0		
Northwestern ¹¹	2-14	12	0	0		
Vanderbilt	15-31	251	1	2		
Florida State ¹²	11-29	136	0	2		
Virginia	- DNP -					
Georgia Tech		- DNP -				
N.C. State		- DNP -				
Maryland		- DNP -				
Clemson	2-7	51	0	2		
Wake Forest	3-6	30	0	0		
North Carolina		- DNP -				

2000				
Opponent	C-A	Yds	TD	Int
East Carolina		- DNP -		
Northwestern	3-8	12	0	2
Virginia		- DNP -		
Vanderbilt	4-7	37	0	0
Clemson		- DNP -		
Florida State	0-0	0	0	0
Georgia Tech	2-5	26	0	1
Maryland	0-0	0	0	0
Wake Forest	0-0	0	0	0
N.C. State	0-0	0	0	0
North Carolina	0-0	0	0	0

	0/00	_					
Year	G/GS	Cmp	Att	Pct.	Yards	TD	Int
1997	9/6	85	176	.483	925	2	10
1998	11/4	101	206	.490	1,199	6	8
1999	6/2	37	96	.385	526	1	6
2000	8/0	9	20	.450	75	0	3
Total	34/12	232	498	.466	2.725	9	27

- Born February 3, 1978
- Jersey #15
- Lettered four seasons (1997-98-99-2000)
- Redshirted in 1996
- First career start came in season-opener on September 6, 1997, against N.C. State; completed 13-of-26 (.500) passes for 189 yards with one INT in a 45-14 home loss
- In second career start, at Northwestern on September 13, 1997, suffered knee injury and missed next two games
- On October 10, 1998, came off the bench to replace Spencer Romine (ineffective); completed 19-of-34 (.559) passes for 181 yards with one TD and one INT in come-from-behind 19-16 road win against Wake Forest
- On October 31, 1998, at Vanderbilt; completed 21-of-42 (.500) passes for career-high 316 yards and two TDs in 36-33 road 20T loss
- On November 14, 1998, against Maryland, set school single-game record with seven INTs in 42-25 home loss
- Career rushing: 104-97 (0.93 avg.; 6 TDs)
- Career punting: 2-66 (33.00 avg.)

Randy Clark			Durhai	m, N.C.
1959				
Opponent	C-A	Yds	TD	Int
South Carolina		- DNP -		
Ohio State	0-0	0	0	0
Rice	0-0	0	0	0
Pittsburgh		- DNP -		
Army		- DNP -		
N.C. State		- DNP -		
Georgia Tech	0-0	0	0	0
Clemson		- DNP -		
Wake Forest		- DNP -		
North Carolina	0-0	0	0	0
1960				

1960				
Opponent	C-A	Yds	TD	Int
South Carolina	0-0	0	0	0
Maryland	0-0	0	0	0
Michigan	0-0	0	0	0
N.C. State	0-0	0	0	0
Clemson	0-0	0	0	0
Georgia Tech	0-0	0	0	0
Navy	0-0	0	0	0
Wake Forest	0-0	0	0	0
North Carolina	0-0	0	0	0
UCLA	0-0	0	0	0

1961

Opponent	C-A	Yds	TD	Int
South Carolina	0-0	0	0	0
Virginia	0-0	0	0	0
Wake Forest	0-0	0	0	0
Georgia Tech	0-0	0	0	0
Clemson	0-0	0	0	0
N.C. State	0-0	0	0	0
Michigan	0-0	0	0	0
Navy	0-0	0	0	0
North Carolina	0-0	0	0	0
Notre Dame	0-0	0	0	0

Year	G/GS	Cmp	Att	Pct.	Yards	TD	Int
1959	4/0	0	0	.000	0	0	0
1960	10/0	0	0	.000	0	0	0
1961	10/0	0	0	.000	0	0	0
Total	24/0	0	0	.000	0	0	0

- Born January 4, 1936
- Jersey #10
- Lettered two seasons (1961-62)
- Reserve QB who did not attempt a pass Duke's starting punter in 1961 & 1962
- Career rushing: 2-(-5) (-2.5 avg.)
- Career punting: 97-3,530 (36.39 avg.)

Brent Clinkscale Greenville,					
C-A	Yds	TD	Int		
	- DNP -				
	- DNP -				
	- DNP -				
	- DNP -				
	- DNP -				
0-2	0	0	0		
7-15	73	0	1		
1-2	6	0	0		
- DNP -					
0-3	0	0	1		
6-10	64	1	1		
	0-2 7-15 1-2	- DNP DNP DNP DNP DNP DNP DNP DNP DNP - 0-2 0 7-15 73 1-2 6 - DNP - 0-3 0	C-A Yds TD - DNP DNP DNP DNP DNP DNP DNP - 0-2 0 0 7-15 73 0 1-2 6 0 - DNP - 0-3 0 0		

1980

Opponent	C-A	Yds	TD	Int		
East Carolina	2-5	35	0	0		
Auburn	7-9	128	2	0		
Virginia	8-15	55	0	1		
Indiana ¹	3-10	9	0	0		
South Carolina	4-7	45	0	0		
Clemson	0-0	0	0	0		
Maryland	0-1	0	0	1		
Georgia Tech		- DNP -				
Wake Forest	- DNP -					
N.C. State	5-7	48	0	0		
North Carolina	– DNP –					

1981

0	C-A	Yds	TD	1-4
Opponent	U-A	tas	TD	Int
Ohio State		– DNP –		
South Carolina		- DNP -		
Virginia		- DNP -		
East Carolina		- DNP -		
Virginia Tech		- DNP -		
Clemson		- DNP -		
Maryland		- DNP -		
Georgia Tech		- DNP -		
Wake Forest		- DNP -		
N.C. State		- DNP -		
North Carolina		- DNP -		

1982

.,				
Opponent	C-A	Yds	TD	Int
Tennessee		- DNP -		
South Carolina		- DNP -		
Virginia	2-2	48	0	0
Navy		- DNP -		
Virginia Tech		- DNP -		
Clemson	7-10	77	0	1
Maryland	5-8	57	0	1
Georgia Tech		- DNP -		
Wake Forest		- DNP -		
N.C. State		- DNP -		
North Carolina	1-1	10	0	0

Year	G/GS	Cmp	Att	Pct.	Yards	TD	Int
1979	5/0	14	32	.438	143	1	3
1980	8/1	29	54	.537	320	2	2
1981	0/0	0	0	.000	0	0	0
1982	4/0	15	21	.714	192	0	2
Total	17/1	58	107	.542	655	3	7

- Born March 7, 1961
- Jersey #11
- Lettered three seasons (1980-81-82)
- ACC Rookie of the Week after completing 6-of-10 (.600) passes for $64\,yards$ with one TD and one INT against North Carolina on November 24, 1979, in a 37-16 home loss
- Came off the bench at No. 19 Auburn on September 20, 1980, to complete 7-of-9 (.778) passes for 128 yards and two TDs in a 35-28 loss
- Lone career start came on October 4, 1980, against Indiana; completed 3-of-10 (.300) passes for nine yards in a 31-21 road loss
- Moved to defensive back in the spring of 1981, but returned to QB in the fall
- Did not see game action in 1981, but was awarded varsity letter
- Career rushing: 28-(-48) (-1.71 avg.)
- Career receiving: 1-21 (21.00 avg.; 1 TD)

Brandon Connette	Corona, Calif.			
Opponent	C-A	Yds	TD	Int
Elon	0-0	0	0	0
Wake Forest	0-0	0	0	0
Alabama	2-4	12	0	0
Army	0-0	0	0	0
Maryland	0-0	0	0	0
Miami ¹	4-6	30	0	0
Virginia Tech	0-4	0	0	1
Navy	0-0	0	0	0
Virginia	1-1	40	0	0
Boston College	2-5	22	0	0
Georgia Tech	0-1	0	0	1
North Carolina	1-1	21	0	0

2011

LVII				
Opponent	C-A	Yds	TD	Int
Richmond	0-0	0	0	0
Stanford	1-2	35	0	0
Boston College		- DNP -		
Tulane		- DNP -		
FIU		- DNP -		
Florida State		- DNP -		
Wake Forest		- DNP -		
Virginia Tech		- DNP -		
Miami		- DNP -		
Virginia		- DNP -		
Georgia Tech		- DNP -		
North Carolina		- DNP -		

2012

2012				
Opponent	C-A	Yds	TD	Int
FIU	1-2	8	1	0
Stanford	1-2	11	0	0
N.C. Central	0-0	0	0	0
Memphis	0-2	0	0	0
Wake Forest	0-1	0	0	0
Virginia	1-1	0	0	0
Virginia Tech	0-0	0	0	0
North Carolina		– DNP –		
Florida State	0-0	0	0	0
Clemson	1-1	17	1	0
Georgia Tech	0-0	0	0	0
Miami	0-3	0	0	0
Cincinnati	1-1	2	1	0

Opponent	C-A	Yds	TD	Int
N.C. Central	5-8	55	2	1
Memphis	14-21	198	2	0
Georgia Tech ²	15-28	122	0	0
Pittsburgh ³	21-32	323	4	4
Troy ⁴	20-28	324	3	1
Navy		- DNP -		
Virginia	1-1	47	1	0
Virginia Tech	0-0	0	0	0
N.C. State	7-13	59	0	0
Miami	5-9	81	1	0
Wake Forest	1-3	1	0	0
North Carolina	0-1	0	0	0
Florida State	1-1	2	0	0
Texas A&M	0-0	0	0	0

Year	G/GS	Cmp	Att	Pct.	Yards	TD	Int
2010	12/1	10	22	.455	125	0	2
2011	2/0	1	2	.500	35	0	0
2012	12/0	5	13	.385	38	3	0
2013	13/3	90	145	.621	1,212	13	6
Total	39/4	106	182	.582	1.410	16	8

- Born July 21, 1991
- Jersey #18
- Lettered three seasons (2010-12-13)
- Served as top reserve behind Sean Renfree in 2010, seeing action in all 12 games (145 snaps) primarily on short yardage and red zone situations; finished second on the team in rushing with 321 yards on 78 attempts
- First career start came on October 16, 2010, against Miami; completed 4-of-6 (.667) passes for 30 yards while rushing 11 times for minus-2 yards and one TD in a 28-13 home loss
- \bullet Set school single-season record for rushing TDs by a freshman with eight in 2010
- Set school single-game record for points by a freshman with 14 against Virginia on November 6, 2010, in a 55-48 home win; scored rushing TDs covering 2 and 20 yards while adding a rushing PAT; held the record until Ross Martin (15 points on 4 FGs & 3 PATs) eclipsed the standard on October 20, 2012, in a 33-30 home win over North Carolina
- No. 2 QB behind Sean Renfree in 2011 before suffering season-ending shoulder injury in week two vs. Stanford
- Granted a medical hardship waiver for the 2011 season by the ACC in January, 2012
- No. 3 QB behind Sean Renfree & Anthony Boone in 2012
- In 2012, became first Duke player since 2001 (D. Bryant & Ben Erdeljac) to rush for a TD, catch a TD pass & throw a TD pass in same season
- Suffered shoulder injury in week seven vs. Virginia Tech and missed the following week's game vs. North Carolina
- Entered 2013 spring practice as the No. 3 QB behind Anthony Boone & Thomas Sirk, but elevated to No. 2 following injury (Achilles tendon) to Sirk
- Replaced injured starter Anthony Boone (collarbone) in second quarter vs. Memphis on September 7, 2013; completed 14-of-21 (.667) passes for 198 yards and 2 TDs in 28-14 road win; engineers game-winning, 7-play, 75-yard scoring drive in the fourth quarter for a 22-yard TD pass to WB less of Blakenou with 0-50 remaining in the game
- 22-yard TD pass to WR Issac Blakeney with 9:50 remaining in the game
 On September 21, 2013, against Pittsburgh, became first Duke
 player, and the third in ACC history (Woodrow Dantzler & Tajh Boyk
 both of Clemson), to throw for 300+ yards and rush for 100+ yards
 in a single game in a 58-55 home loss to the Panthers; completed
 21-of-32 (.656) passes for 323 yards and four TDs while rushing 15
 times for 101 yards and two TDs to match school single-game record
 for total TD responsibility (6); also matched Duke single-game record
 for most TD passes for 50+ yards (2) with scoring strikes to Jamison
 Crowder (62 yards) and Brandon Braxton (75)
- Suffered ankle injury in practice on October 10 and missed game vs. Navy on October 12
- On October 19, 2013, against Virginia, threw game-winning 47-yard TD pass to TE Braxton Deaver with 11:44 remaining in the fourth period in a 35-22 road win
- On November 9, 2013, against N.C. State, scored game-winning 5-yard TD with 3:31 remaining in the fourth quarter in a 38-20 home win
- Became Duke's all-time leader in rushing TDs (31) on November 16, 2013, with a 4-TD performance against Miami, eclipsing the 68-year old standard of 28 set by Tom Davis from 1941-44
- With rushing TD versus Texas A&M on December 31, 2013, in the Chick-fil-A Bowl, set school single-season record for TD responsibility (27), breaking the previous standard of 26 set by Anthony Dilweg in 1988 while matching the school single-season record for rushing TDs (14), equaling the standard set by Winston Siegfried in 1941
- Holds school single-season record for game-winning, fourth quarter TD responsibility (3 in 2013)
- Shares school single-season record for rushing TDs (14 in 2013)
- Holds school career record for rushing TDs (31)
- Holds school record for total TD responsibility in 2 consecutive games (11; vs. Pitt [2 rushing & 4 passing] & Troy [2-3], 2013)
- Shares school record for total TD responsibility in 3 consecutive games (12; vs. Georgia Tech (1 rushing & 0 passing), Pitt [2-4] & Troy [2-3], 2013)
- Became third QB in ACC history to rush for 30+ TDs in a career, joining the Georgia Tech tandem of Tevin Washington and Joshua Nesbitt
- Led Duke in rushing TDs in 2010, 2012 & 2013
- 2013 Recipient of the Micah Harris Trinity Teammate Award, presented annually to the member of the Duke program who displays the traits of a true teammate: character, unselfishness, compassion and pride
- Career rushing: 228-735 (3.22 avg.; 31 TDs)
- Career receiving: 12-90 (7.50 avg.; 1 TD)
- On April 25, 2014, announced decision to transfer and play final season of eligibility at Fresno State University
- In 2014, played in 13 games as Fresno State went 6-8 and appeared in the Hawaii Bowl; completed 29-of-54 (.537) passes for 299 yards with 2 TDs and 3 INTs; rushed 38 times for 155 yards (4.08) and 2 TDs
- Played for the Dresden Monarchs of the German Football League

in 2016

- Played for the Helsinki Roosters of the Northern European Football League in 2017 and 2018, capturing the NEFL championship both years
 On May 22, 2017, helped the Roosters claim the title with a 21-15 OT win over the Carlstad Crusaders by completing 18-of-39 (.461) passes for 219 yards while rushing for three TDs, including the game-winning, 3-yard score in OT
- Finished two seasons with the Roosters owning more than 5,500 passing yards, 78 passing TD, 570 rushing yards and 11 ground scores
 Played for the New Yorker Lions of the German Football League

Bob Corbett	Clarks Summit, F						
1974							
Opponent	C-A	Yds	TD	Int			
N.C. State	14-22	196	1	1			
South Carolina ¹	1-2	15	0	0			
Virginia	- DNP -						
Purdue		– DNP –					
Army		– DNP –					
Clemson		– DNP –					
Florida		– DNP –					
Georgia Tech		– DNP –					
Wake Forest	4-12	75	0	1			
Maryland	13-25	236	1	2			
North Carolina		– DNP –					

1975

.,				
Opponent	C-A	Yds	TD	Int
Southern California	8-14	107	0	0
South Carolina ²	2-7	24	0	0
Virginia ³	9-14	156	1	1
Pittsburgh ⁴	15-28	191	0	1
Army	1-1	6	0	0
Clemson ⁵	3-5	43	0	0
Florida ⁶	11-15	179	1	1
Georgia Tech ⁷	11-20	106	0	2
Wake Forest	7-8	84	0	0
N.C. State	1-2	5	0	1
North Carolina	13-17	162	0	0

Year	G/GS	Cmp	Att	Pct.	Yards	TD	Int
1974	4/1	32	61	.525	522	2	4
1975	11/6	81	131	.618	1,063	2	6
Total	15/7	113	192	.589	1,585	4	10

- Born November 10, 1954
- Jersey #10
- Lettered two seasons (1974-75)
- Played two seasons on the JV team (1972-73)
- In first career action, came off the bench in the season-opener against No. 16 N.C. State on September 14, 1974, to complete 14-of-22 (.636) passes for 196 yards with one TD and one INT in a 35-21 road loss; named ACC Rookie of the Week
- First career start came on September 21, 1974, against South Carolina; suffered broken wrist after completing 1-of-2 (.500) passes for 15 yards; did not play again until November 9 versus Wake Forest
- Academic All-ACC, 1975Career rushing: 82-32 (0.39 avg.)

Chris Dapolito			Matawa	ın, N.J.
2002				
Opponent	C-A	Yds	TD	Int
East Carolina	5-9	34	0	0
Louisville	3-13	13	0	0
Northwestern	0-1	0	0	1
Florida State	5-14	115	2	1
Navy	3-5	20	1	0
Virginia	0-1	0	0	1
Wake Forest	5-15	46	0	0
N.C. State		– DNP –		
Maryland	5-8	67	1	1
Clemson		– DNP –		
Georgia Tech		- DNP -		
North Carolina	0-1	0	0	0

2003

2003				
Opponent	C-A	Yds	TD	Int
Virginia		- DNP -		
Western Carolina		- DNP -		
Rice		- DNP -		
Northwestern		- DNP -		
Florida State	1-4	13	0	1
Maryland		- DNP -		
Wake Forest		- DNP -		
N.C. State	7-13	57	1	0
Tennessee	7-13	76	0	0
Georgia Tech	5-6	62	1	0
Clemson	5-11	54	0	1
North Carolina ¹	5-7	81	0	0

Opponent	C-A	Yds	TD	Int
Navy	5-7	31	0	0
Connecticut ²	12-21	129	1	1
Virginia Tech	2-8	7	0	1
Maryland	0-0	0	0	0
The Citadel	0-0	0	0	0
Georgia Tech	0-0	0	0	0
Virginia		– DNP –		
Wake Forest		- DNP -		
Florida State	1-1	5	0	0
Clemson	0-0	0	0	0
North Carolina	0-1	0	0	0

Year	G/GS	Cmp	Att	Pct.	Yards	TD	Int
2002	9/0	26	67	.388	295	4	4
2003	6/1	30	54	.556	343	2	2
2004	9/1	20	38	.526	172	1	2
Total	24/2	76	159	.478	810	7	8

- Born December 15, 1981
- Jersey #9
- Lettered three seasons (2002-03-04)
- Member of the football program at Rutgers University in 2000
- Redshirted in 2000
- Transferred to Duke and sat out the 2001 season per NCAA regulations
- Beneficiary of Duke's coaching change midway through the 2003 season; played in just one game through the first seven weeks of the year under head coach Carl Franks, who was dismissed on October 19; under interim head coach Ted Roof, played in each of the final five contests, completing 29-of-48 (.604) passes for 230 yards and two TDs
- First career start came on November 22, 2003, against North Carolina; completed 5-of-7 (.714) passes for 81 yards while rushing eight times for 42 yards in a 30-22 road win
- Career rushing: 91-187 (2.05 avg.; 2 TDs)
- Duke captain, 2004
- Served two years as a player-coach for the Les Argonautes and Turku Trojan in the European Football League
- Served two years (2008-09) as assistant head coach and offensive coordinator at Pace University
- Served as interim head coach at Pace following head coach Mike lezzi's resignation on November 18, 2009
- Promoted to head coach at Pace on January 8, 2010
- Dismissed from head coach duties on November 22, 2013

Larry Davis	Portsmouth, Va.					
1966						
Opponent	C-A	Yds	TD	Int		
West Virginia		- DNP -				
Pittsburgh		- DNP -				
Virginia		- DNP -				
Maryland		- DNP -				
Clemson		- DNP -				
N.C. State		- DNP -				
Georgia Tech	9-17	94	0	2		
Navy ¹	3-7	64	0	1		
Notre Dame ²	10-16	75	0	3		
North Carolina ³	6-7	135	1	0		

Opponent	C-A	Yds	TD	Int
Wake Forest	1-9	36	0	0
Michigan	0-0	0	0	0
South Carolina	0-0	0	0	0
Army	5-7	47	1	1
Virginia	1-3	26	0	1
Clemson	1-1	12	0	0
N.C. State	0-1	0	0	1
Georgia Tech	0-0	0	0	0
Navy	2-4	35	1	0
North Carolina	4-7	39	1	0

Year	G/GS	Cmp	Att	Pct.	Yards	TD	Int
1966	4/3	28	47	.596	368	1	6
1967	10/0	14	32	.438	195	3	3
1968	10/0	0	0	.000	0	0	0
Total	24/3	42	79	.532	563	4	9

- Born April 12, 1946
- Jersey #15
- Lettered three seasons (1966-67-68)
- Played for the freshman team in 1964, throwing for 160 yards and two TDs
- Did not see game action in 1965
- First career start came on November 5, 1966, against Navy; completed 3-of-7 (.429) passes for 64 yards while rushing 27 times for 103 yards in a 9-7 road win
- Led Duke to a fourth quarter win over Army on October 7, 1967;
 completed 5-of-7 (.714) passes for 47 yards with one TD and one
 INT; tossed game-winning 9-yard TD pass to Ed Hicklin with 9:54
 remaining in the fourth period
- Moved to defensive back for final season (1968)
- Career rushing: 130-350 (2.69 avg.; 3 TDs)
- Career receiving: 1-32 (32.00 avg.)
- Career kickoff return: 1-5 (5.00 avg.)
- Career punt return: 2-36 (18.00 avg.)
- Brother, Ronnie, earned one varsity letter as an outfielder (1961; 2nd team All-ACC) on the Duke baseball team and played five seasons (1962-66-67-68-69) in the major leagues with Houston Colt 45s, Houston Astros, St. Louis Cardinals and Pittsburgh Pirates

		Raleig	h, N.C.
C-A	Yds	TD	Int
	- DNP -		
0-0	0	0	0
	- DNP -		
	– DNP –		
		- DNP -	C-A Yds TD - DNP - - DNP -

1991

1771				
Opponent	C-A	Yds	TD	Int
South Carolina		- DNP -		
Rutgers		- DNP -		
Colgate	0-0	0	0	0
Virginia		- DNP -		
Vanderbilt		- DNP -		
Maryland		- DNP -		
Georgia Tech		- DNP -		
Wake Forest		- DNP -		
N.C. State		- DNP -		
North Carolina		- DNP -		
Clemson		- DNP -		

1992

Opponent	C-A	Yds	TD	Int		
Florida State	6-13	75	0	0		
Vanderbilt		- DNP -				
Rice	0-1	0	0	0		
Virginia	- DNP -					
East Carolina	0-0	0	0	0		
Clemson		- DNP -				
Maryland		- DNP -				
Georgia Tech		- DNP -				
Wake Forest		- DNP -				
N.C. State		- DNP -				
North Carolina		- DNP -				
North Carolina		– DNA –				

Year	G/GS	Cmp	Att	Pct.	Yards	TD	Int
1990	1/0	0	0	.000	0	0	0
1991	1/0	0	0	.000	0	0	0
1992	3/0	6	14	.429	75	0	0
Total	5/0	6	14	.429	75	0	0

- Born October 15, 1970
- Jersey #16
- Lettered one season (1992)
- Redshirted in 1989
- Career rushing: 1-(-4) (-4.0 avg.)
- Brother, Tom, lettered in both baseball (1981-82-83-84; two-time All-ACC catcher; 41st round pick of the Cleveland Indians in 1984 MLB Draft) and football (1981-82-83; fullback) at Duke

Kent Denton		W	ashingto	n, D.C.
1963				
Opponent	C-A	Yds	TD	Int
South Carolina		- DNP -		
Virginia		- DNP -		
Maryland		- DNP -		
California		- DNP -		
Clemson		- DNP -		
N.C. State		- DNP -		
Georgia Tech	0-0	0	0	0
Wake Forest	0-0	0	0	0
Navy	0-0	0	0	0
North Carolina	0-0	0	0	0

1964

C-A	Yds	TD	Int		
	- DNP -				
3-6	24	0	0		
0-0	0	0	0		
0-1	0	0	0		
	- DNP -				
	- DNP -				
	– DNP –				
1-1	8	0	0		
– DNP –					
2-2	17	0	0		
	3-6 0-0 0-1	- DNP - 3-6 24 0-0 0 0-1 0 - DNP DNP DNP - 1-1 8 - DNP -	- DNP - 3-6 24 0 0-0 0 0 0-1 0 0 - DNP DNP DNP - 1-1 8 0 - DNP -		

Year	G/GS	Cmp	Att	Pct.	Yards	TD	Int
1963	4/0	0	0	.000	0	0	0
1964	5/0	6	10	.600	49	0	0
Total	9/0	6	10	.600	49	0	0

- Born January 24, 1943
- Jersey #10
- Lettered one season (1964)
- Career rushing: 7-16 (2.29 avg.)

Luca Diamont

Venice, Calif.

2020				
Opponent	C-A	Yds	TD	Int
Notre Dame		– DNP –		
Boston College		– DNP –		
Virginia		– DNP –		
Virginia Tech		– DNP –		
Syracuse		– DNP –		
N.C. State		– DNP –		
Charlotte		– DNP –		
North Carolina		– DNP –		
Georgia Tech		– DNP –		
Miami		– DNP –		
Florida State	5-8	38	0	1

Opponent	C-A	Yds	TD	Int
Charlotte		- DNP -		
N.C. A&T	1-1	17	0	0
Northwestern		- DNP -		
Kansas		- DNP -		
North Carolina		- DNP -		
Georgia Tech		- DNP -		
Virginia		- DNP -		
Wake Forest		- DNP -		
Pittsburgh	1-2	4	0	0
Virginia Tech		- DNP -		
Louisville		- DNP -		
Miami		- DNP -		

Year	G/GS	Cmp	Att	Pct.	Yards	TD	Int
2020	1/0	5	8	.625	38	0	1
2021	2/0	2	3	.667	21	0	0
Total	3/0	7	11	.636	59	0	1

- Born December 10, 2000
- Jersey #2
- Lettered two seasons (2020-21)
- Collegiate debut came on December 12, 2000, against Florida State; completed five-of-eight (.625) passes for 38 yards with one INT and rushed 12 times for 60 yards (5.00) in a 56-35 road loss
- Career rushing: 16-108 (6.75 avg.)
- Transitioned to WR in Spring, 2022

Anthony Dilweg Bethesda, Mo						
1985						
Opponent	C-A	Yds	TD	Int		
Northwestern	1-1	-5	0	0		
West Virginia	0-0	0	0	0		
Ohio ¹	9-15	108	0	1		
Virginia	0-0	0	0	0		
South Carolina	0-0	0	0	0		
Clemson	0-0	0	0	0		
Maryland	3-7	35	0	0		
Georgia Tech	0-0	0	0	0		
Wake Forest	1-2	23	0	1		
N.C. State	0-0	0	0	0		
North Carolina	0-0	0	0	0		

1986

Opponent	C-A	Yds	TD	Int
Northwestern	0-0	0	0	0
Georgia	1-1	2	0	0
Ohio	0-1	0	0	0
Virginia	0-0	0	0	0
Vanderbilt	0-0	0	0	0
Clemson	4-7	40	0	0
Maryland	0-0	0	0	0
Georgia Tech	1-3	23	0	0
Wake Forest	0-0	0	0	0
N.C. State	0-0	0	0	0
North Carolina	0-0	0	0	0

1987

Opponent	C-A	Yds	TD	Int
Colgate	8-18	134	2	1
Northwestern	0-0	0	0	0
Vanderbilt	0-0	0	0	0
Virginia	3-4	19	0	0
Rutgers	0-0	0	0	0
Clemson ²	23-50	305	0	3
Maryland	0-0	0	0	0
Georgia Tech	0-0	0	0	0
Wake Forest	1-1	49	1	0
N.C. State	0-0	0	0	0
North Carolina	0-0	0	0	0

1988

Opponent	C-A	Yds	TD	Int
Northwestern ³	29-40	353	2	0
Tennessee ⁴	21-32	311	3	1
The Citadel⁵	19-31	410	3	1
Virginia ⁶	24-47	391	3	1
Vanderbilt ⁷	31-53	349	1	1
Clemson ⁸	18-41	209	1	2
Maryland ⁹	34-57	379	3	2
Georgia Tech ¹⁰	19-29	228	1	2
Wake Forest ¹¹	30-49	475	2	3
N.C. State ¹²	33-56	357	2	2
North Carolina ¹³	29-49	362	3	3

Year	G/GS	Cmp	Att	Pct.	Yards	TD	Int
1985	11/1	14	25	.560	161	0	2
1986	11/0	6	12	.500	65	0	0
1987	11/1	35	73	.479	507	3	4
1988	11/11	287	484	.593	3,824	24	18
Total	44/13	342	504	576	4 557	27	24

- Born March 28, 1965
- Jerseys #18 (1985) & #8 (1986-87-88)
- Lettered four seasons (1985-86-87-88)
- Redshirted in 1984 with knee injury
- First career start came on September 21, 1985, against Ohio in place of injured Steve Slayden (shoulder); completed 9-of-15 (.600) passes for 108 yards with one INT before being replaced by No. 3 0B Mike Muschamp, who rallied Duke from a 13-7 deficit to a 34-13 home win Second career start came on October 17, 1987, against No. 7 Clemson in place of Slayden (11 INTs through first 5, agmes); completed 23-
- in place of Slayden (11 INTs through first 5 games); completed 23of-50 (.460) passes for 305 yards with three INTs in 17-10 road loss
- Started all 11 games as a senior in 1988 and produced the top singleseason OB performance in Duke history
- In 1988, established then ACC single-season records for passing yards (3,824), total offensive yards (3,713), pass attempts (484), touchdown passes (24) and touchdown responsibility (26)
- ACC Offensive Player of the Week after completing 29-of-40 (.725) passes for 353 yards with two TDs against Northwestern on September 3, 1988, in a 31-21 road win
- ACC Offensive Player of the Week after completing 21-of-32 (.656) passes for 311 yards with three TDs and one INT against Tennessee on September 10, 1988, in a 31-26 road win
- Led the ACC in both pass efficiency (134.6) and total offense (337.5 ypg) in 1988 while ranking second nationally in both passing yards and total offense and fourth in TD passes
- Finalist, Davey O'Brien Award, 1988
- ACC Player of the Year, 1988
- 1st team All-ACC. 1988
- Duke captain, 1988
- Duke MVP. 1988
- . Holds school career record for pass efficiency rating (128.94)
- Duke's starting punter for four seasons (1985-86-87-88)
- Career rushing: 77-(-174) (-2.26 avg.; 2 TDs)
- Career receiving: 1-12 (12.00 avg.)
- Career punting: 199-7,889 (39.64 avg.)
- Named the Offensive MVP of the Hula Bowl in Honolulu, Hawaii, on January 7, 1989, after completing 12-of-17 (.706) passes for 145 yards and three TDs while leading the East squad to a 21-10 victory; Florida State CB Deion Sanders was named the Defensive MVP
- Played in the Japan Bowl in Tokyo, Japan, on January 16, 1989
- Third round choice (74th overall pick) of the Green Bay Packers in the 1989 NFL Draft (April 23, 1989)
- In 1989, served as the backup quarterback behind Pro Bowl selection Don Majkowski
- Active for all 16 games in 1989; saw action against Detroit on November 12, 1989, and completed his only pass attempt for seven yards
- Elevated to Green Bay's No. 1 QB in 1990 preseason when Majkowski missed 45 days due to contract holdout
- Started Green Bay's season-opener on September 9, 1990, completing 20-of-32 (.625) passes for 248 yards and three TDs in a 36-24 win over the Los Angeles Rams; named the NFC Offensive Player of the Week
- Lost starting job when Majkowski signed one-year contract worth \$1.5 million
- On November 18, 1990, came off the bench for an injured Majkowski (shoulder) to lead Green Bay to a 24-21 win over Phoenix; completed 11-of-21 (.524) passes for 134 yards including the game-winning one-yard scoring strike to Ed West with 16 seconds left in the game
- Released by Green Bay following the 1990 season
- Did not play in 1991 while recovering from knee surgery
- As part of the NFI's player enhancement project, spent the 1992 season with the Montreal Machine of the World League of American Football (WLAF)
- Suffered injury in Montreal's season-opening game against San Antonio and eventually placed on the injured reserved list
- Represented Duke as an ACC Football Legend on December 4, 2021, at the ACC Championship Game in Charlotte, N.C.
- Member of the Duke Athletics Hall of Fame induction Class of 2022

Career NFL Passing Statistics

> Green Bay Packers (1989-90)

Year	G/GS	Cmp	Att	Pct.	Yards	TD	Int
1989	1/0	1	1	1.000	7	0	0
1990	9/7	101	192	.526	1,267	8	7
Total	10/7	102	193	.528	1,274	8	7

		Atlan	ta, Ga.
C-A	Yds	TD	Int
	- DNP -		
	- DNP -		
1-1	7	0	0
0-1	0	0	0
	- DNP -		
	- DNP -		
2-3	2	0	0
1-1	16	0	0
0-0	0	0	0
0-0	0	0	0
3-6	61	0	0
	1-1 0-1 2-3 1-1 0-0 0-0	- DNP DNP 1-1 7 0-1 0 - DNP DNP DNP - 2-3 2 1-1 16 0-0 0 0 0-0 0	C-A Yds TD - DNP DNP - 1-1 7 0 0-1 0 0 - DNP DNP - 2-3 2 0 1-1 16 0 0-0 0 0 0-0 0 0

1978

1710				
Opponent	C-A	Yds	TD	Int
Georgia Tech ¹	6-15	153	1	0
South Carolina	1-3	7	0	0
Michigan	3-10	25	0	2
Virginia		– DNP –		
Navy	1-4	17	0	2
Clemson	7-14	113	1	2
Maryland ²	22-39	212	0	2
Tennessee	6-11	57	0	1
Wake Forest		– DNP –		
N.C. State		– DNP –		
North Carolina		– DNP –		

Opponent	C-A	Yds	TD	Int
East Carolina	5-6	92	1	0
South Carolina ³	1-9	12	0	0
Virginia⁴	5-8	40	0	1
Army⁵	7-16	75	0	1
Richmond ⁶	14-22	216	1	1
Clemson ⁷	8-20	89	0	1
Maryland ⁸	3-15	23	0	1
Georgia Tech ⁹	4-13	76	1	0
Wake Forest ¹⁰	1-8	10	0	2
N.C. State ¹¹	3-18	39	1	3
North Carolina ¹²	3-10	33	0	1

Year	G/GS	Cmp	Att	Pct.	Yards	TD	Int
1977	7/0	7	12	.583	86	0	0
1978	7/2	46	96	.479	584	2	9
1979	11/10	54	145	.372	705	4	11
Total	25/12	107	253	.423	1,375	6	20

- Born April 29, 1958
- Jersey #5
- Lettered three seasons (1977-78-79)
- With the Blue Devils trailing 24-18 and less than four minutes left in the fourth quarter against Georgia Tech on October 29, 1977, returned a punt 16 yards to the Yellow Jacket 35 yard line to set up Duke's game-winning drive; Duke then drove 35 yards for the game-winning TD pass from Mike Dunn to Tom Hall with 13 seconds remaining; Duke had trailed 24-9 after three periods
- First career start came on September 9, 1978, against Georgia Tech in place of injured Mike Dunn; completed 6-of-15 (.400) passes for 153 yards and one TD while rushing eight times for 47 yards in a season-opening 28-10 home win; set school single-game record for yards per pass completion (25.50); named ACC Offensive Back of the Week
 Led Duke to a 28-14 win over East Carolina on September 15, 1979; completed 5-of-6 (.833) passes for 92 yards with one TD and broke a 14-14 tie in the fourth quarter with a pair of rushing TDs
- Started 10 games in 1979
- Career rushing: 172-278 (1.62 avg.; 5 TDs)
- Career punt return: 7-39 (5.57 avg.)

Curt Dukes	urt Dukes Stony P					
2004						
Opponent	C-A	Yds	TD	Int		
Navy	0-1	0	0	0		
Connecticut	0-0	0	0	0		
Virginia Tech	3-10	73	1	1		
Maryland	0-2	0	0	0		
The Citadel	1-1	16	0	0		
Georgia Tech	2-3	19	0	0		
Virginia		- DNP -				
Wake Forest		- DNP -				
Florida State		- DNP -				
Clemson		- DNP -				
North Carolina		- DNP -				

2005

Opponent	C-A	Yds	TD	Int
East Carolina	0-2	0	0	0
Virginia Tech	1-3	8	0	1
VMI		– DNP –		
Virginia	0-0	0	0	0
Navy	0-0	0	0	0
Miami	0-0	0	0	0
Georgia Tech	0-0	0	0	0
Florida State	0-1	0	0	1
Wake Forest	0-0	0	0	0
Clemson	0-0	0	0	0
North Carolina	0-0	0	0	0

Year	G/GS	Cmp	Att	Pct.	Yards	TD	Int
2004	6/0	6	17	.353	108	1	1
2005	10/0	1	6	.167	8	0	2
Total	16/0	7	23	.304	116	1	3

- Born October 6, 1983
- Jersev #12
- Lettered two seasons (2004-05)
- Member of the football program at Nebraska in 2002
- Redshirted in 2002
- Transferred to Duke and sat out the 2003 season per NCAA regulations
- Played in six games in 2004 before suffering season-ending leg injury against Georgia Tech on October 16
- Most extensive QB action came at Virginia Tech on September 18, 2004; completed 3-of-10 (.300) passes for 73 yards with one TD and one INT
- Also saw action at fullback, tight end and wide receiver; earned starts against Connecticut (FB) on September 11 and Georgia Tech (WR) on October 16
- \bullet Entered the 2005 season as the No. 2 QB, but threw just six passes the entire season
- Played primarily on special teams over the final eight games of the year
- Career rushing: 27-89 (3.30 avg.)
- Career receiving: 3-22 (7.33 avg.)
- \bullet Big 12 Commissioner's Honor Roll, 2002
- ACC Academic Honor Roll, 2005

Mike Dunn			Hampt	on, Va.
1975				
Opponent	C-A	Yds	TD	Int
Southern California	1-6	44	0	1
South Carolina	2-5	18	0	1
Virginia	0-2	0	0	1
Pittsburgh		- DNP -		
Army ¹	4-9	47	0	1
Clemson	6-10	114	0	0
Florida	3-9	48	0	1
Georgia Tech	4-5	38	0	0
Wake Forest ²	6-9	111	0	2
N.C. State ³	3-7	39	0	0
North Carolina⁴	2-5	67	0	0

1976				
Opponent	C-A	Yds	TD	Int
Tennessee ⁵	4-9	46	0	1
South Carolina ⁶	12-20	87	0	1
Virginia ⁷	7-11	107	0	0
Pittsburgh ⁸	14-21	197	1	2
Miami ⁹	7-13	83	0	0
Clemson ¹⁰	11-21	114	0	0
Maryland ¹¹	9-22	127	0	3
Georgia Tech ¹²	7-13	57	0	1
Wake Forest ¹³	7-15	91	1	2
N.C. State ¹⁴	5-11	60	0	0
North Carolina ¹⁵	7-13	109	0	1

1977

Opponent	C-A	Yds	TD	Int
East Carolina ¹⁶	14-22	190	1	1
Michigan ¹⁷	12-16	118	0	2
Virginia ¹⁸	5-10	44	1	0
Navy ¹⁹	7-13	70	0	1
South Carolina ²⁰	3-10	74	0	0
Clemson ²¹	4-14	60	0	2
Maryland ²²	13-22	124	1	0
Georgia Tech ²³	17-31	171	1	0
Wake Forest ²⁴	6-10	78	1	0
N.C. State ²⁵	15-25	239	2	0
North Carolina ²⁶	6-18	71	0	3

1978

Opponent	C-A	Yds	TD	Int
Georgia Tech		- DNP -		
South Carolina ²⁷	2-8	45	0	1
Michigan ²⁸	3-7	24	0	1
Virginia ²⁹	9-17	128	0	1
Navy ³⁰	5-11	23	1	1
Clemson ³¹	5-13	33	0	2
Maryland		- DNP -		
Tennessee ³²	4-10	33	0	0
Wake Forest ³³	8-20	77	0	0
N.C. State ³⁴	21-39	236	1	0
North Carolina ³⁵	8-19	69	0	2

Year	G/GS	Cmp	Att	Pct.	Yards	TD	Int
1975	10/4	31	67	.463	526	0	7
1976	11/11	90	169	.533	1,078	2	11
1977	11/11	102	191	.534	1,239	7	9
1978	9/9	65	144	.451	668	2	8
Total	41/35	288	571	.504	3,511	11	35

- Born January 11, 1957
- Jersey #8
- Lettered four seasons (1975-76-77-78)
- ACC Rookie of the Week after completing 6-of-10 (.600) passes for 114 yards while rushing 15 times for 79 yards and one TD against Clemson on October 18, 1975, in a 25-21 home win
- ACC Offensive Back of the Week after setting Duke single-game standard for rushing yards by a QB (168) against Georgia Tech on October 30, 1976, in a 31-7 home win
- ACC Offensive Back of the Week after setting Duke single-game record for rushing TDs by a QB (4) against North Carolina on November 20, 1976, in a road 39-38 loss; added a two-point conversion on the ground for 26 total points to match the second-highest single-game total in school history
- Led OBs nationally in scoring (80 points) in 1976; the 80 points rank as the fifth-highest single-season total in Duke history
- Led the ACC in total offense in 1976 (166.8 ypg)
- In 1976, set then Duke single-season marks for rushing yards by a QB (757), 100-yard rushing games by a QB (4) and rushing touchdowns by a QB (12)
- Led Duke to a 15-point second half comeback win over Georgia Tech
 on October 29, 1977; completed 17-of-31 (.548) passes for 171 yards
 with one TD; threw game-winning 7-yard TD pass to Tom Hall with 13
 seconds remaining in the fourth period and Scott Wolcott's ensuing
 PAT gave Duke a 25-24 win after trailing 24-9 after three quarters
- ACC Offensive Back of the Week after completing 5-of-11 (.455) passes for 60 yards against N.C. State on November 13, 1976, in a 28-14 road win
- Started 25 consecutive games from week nine of the 1975 season (November 8 at Wake Forest) through the end of the 1977 campaign; Did not play in the 1978 season-opener (September 9 vs. Georgia Tech) due to injury but returned in week two (September 23 vs. South Carolina) and started five straight games before suffering multiple injuries (thumb & knee) against Clemson on October 21; missed the

Maryland contest on October 28 but returned to start the final four weeks of the season

- At the time of graduation, held Duke career records for rushing yards by a OB (1,939), 100-yard rushing games by a OB (6) and rushing TDs by a OB (22)
- On Duke's career charts, ranks fourth in rushing TDs (22), fifth in rushing attempts (565), eighth in total offensive plays (1,135), tied for sixth in 100-yard rushing games (6), eighth in rushing yards (1,939) and ninth in total offensive yards (5,530)
- Scored 148 career points on 22 TDs and eight PATs
- Career rushing: 565-1,939 (3.43 avg.; 22 TDs)
- Career receiving: 1-(-12) (-12.00 avg.)
- 2nd team Freshman All-America, 1975 (Football News)
- HM All-America, 1977 (Associated Press)
- Duke MVP, 1977
- Duke captain, 1978
- Represented Duke in the Blue-Gray Football Classic on December 25, 1979, in Montgomery, Ala.
- Signed free agent contract with the NFL's Cincinnati Bengals following senior season

Sam Eberdt			Arlingt	on, Va.	
1953					
Opponent	C-A	Yds	TD	Int	
South Carolina	0-0	0	0	0	
Wake Forest	0-0	0	0	0	
Tennessee	- DNP -				
Purdue		– DNP –			
Army		– DNP –			
N.C. State		– DNP –			
Virginia		– DNP –			
Navy		– DNP –			
Georgia Tech		– DNP –			
North Carolina		- DNP -			

Year	G/GS	Cmp	Att	Pct.	Yards	TD	Int
1951	-	0	6	.000	0	0	1
1952	-	0	0	.000	0	0	0
1953	2/0	0	0	.000	0	0	0
1954	10/0	0	0	.000	0	0	0
Total	10/0	0	6	.000	0	0	1

- Born August 27, 1932
- Jersey #46
- Lettered two seasons (1953-54)
- Member of the team in 1951-52, but did not letter
- In 1951, was 0-for-6 (.000) passing with one INT
- In 1953, served as No. 2 fullback and No. 3 quarterback
- Suffered knee injury in week two vs. Wake Forest (September 26, 1953) and missed the remainder of the season
- Played exclusively at fullback in 1954, rushing 25 times for 148 yards and three TDs while catching two passes for 16 yards
- Career rushing: 28-163 (5.82 avg.)
- Career receiving: 2-16 (8.00 avg.)
- Career kickoff return: 2-31 (15.50 avg.)
- Career defense: 3 INTs
- Career kicking: 3-5 PATs; 0-1 FGs

Tom Edens			Sumt	er, S.C.
1966				
Opponent	C-A	Yds	TD	Int
West Virginia		- DNP -		
Pittsburgh		- DNP -		
Virginia		- DNP -		
Maryland	2-7	20	0	2
Clemson		- DNP -		
N.C. State		- DNP -		
Georgia Tech ¹	2-13	27	0	1
Navy		- DNP -		
Notre Dame		- DNP -		
North Carolina		- DNP -		

Year	G/GS	Cmp	Att	Pct.	Yards	TD	Inf
1966	2/1	4	20	.200	47	0	3
Total	2/1	4	20	.200	47	0	3

- Born October 13, 1947
- Jersey #14
- Lettered two seasons (1967-68)
- Played for the freshman team in 1965; completed 41-of-93 (.441)

passes for 513 yards

- Lone career start came on October 29, 1966, against No. 6 Georgia
 Tech; completed 2-of-13 (.154) passes for 27 yards with one INT in a 48-7 home loss
- Moved to the defensive backfield for final two seasons (1967-68)
- Career rushing: 4-(-8) (-2.0 avg.)
- Career punt return: 1-5 (5.0 avg.)
- . Career defense: 2 INTs

Spence Fischer				Atlanta, Ga.		
1992						
Opponent	C-A	Yds	TD	Int		
Florida State	11-20	179	2	1		
Vanderbilt	– DNP –					
Rice	13-25	188	0	0		
Virginia	8-10	123	1	1		
East Carolina ¹	20-29	222	3	2		
Clemson ²	12-23	124	0	1		
Maryland ³	10-21	175	0	0		
Georgia Tech⁴	19-31	228	1	1		
Wake Forest⁵	5-14	92	0	2		
N.C. State ⁶	15-24	174	1	2		
North Carolina		- DNP -				

1993

Opponent	C-A	Yds	TD	Int
Florida State	10-24	89	0	2
Rutgers ⁷	28-45	333	2	1
Army ⁸	29-36	357	3	1
Virginia ⁹	13-28	115	0	3
Tennessee ¹⁰	13-32	156	0	2
Clemson ¹¹	21-41	243	0	3
Maryland	10-23	138	0	1
Wake Forest ¹²	24-39	275	2	0
Georgia Tech ¹³	18-33	242	0	0
N.C. State ¹⁴	21-35	229	2	0
North Carolina ¹⁵	26-52	384	3	1

1994

Opponent	C-A	Yds	TD	Int
Maryland ¹⁶	15-24	197	2	0
East Carolina ¹⁷	16-29	170	1	3
Army ¹⁸	15-24	150	0	0
Georgia Tech ¹⁹	14-23	113	0	0
Navy ²⁰	23-27	286	2	0
Clemson ²¹	25-39	240	1	0
Wake Forest ²²	9-18	131	2	1
Florida State ²³	14-31	138	2	2
Virginia ²⁴	19-36	236	1	1
N.C. State ²⁵	21-38	229	1	0
North Carolina ²⁶	33-57	395	4	1

1995

Opponent	C-A	Yds	TD	Int
Florida State ²⁷	20-39	227	2	1
Rutgers ²⁸	19-33	214	1	1
Army ²⁹	32-50	362	2	1
Maryland ³⁰	18-36	174	0	0
Navy ³¹	24-41	241	0	1
Georgia Tech ³²	21-32	186	0	0
Virginia ³³	35-56	360	3	3
N.C. State ³⁴	31-46	347	1	3
Wake Forest ³⁵	18-29	211	1	0
Clemson ³⁶	21-42	226	1	3
North Carolina ³⁷	17-34	120	1	1

Year	G/GS	Cmp	Att	Pct.	Yards	TD	Int
1992	9/6	113	197	.574	1,505	8	10
1993	11/9	213	388	.549	2,561	12	14
1994	11/11	204	346	.590	2,285	16	8
1995	11/11	256	438	.584	2,668	12	14
Total	42/37	786	1.369	.574	9.019	48	46

- Born November 30, 1972
- Jersey #12
- Lettered four seasons (1992-93-94-95)
- Redshirted in 1991
- In first career start, ACC Rookie of the Week after completing 20of-29 (.690) passes for 222 yards with three TDs and two INTs against East Carolina on October 10, 1992, in a 45-14 home win

- First career pass attempt covered 60 yards to WR Jon Jensen at No. 4 Florida State on September 5, 1992
- ACC Offensive Back of the Week after completing 24-of-39 (.615) passes for 275 yards and two TDs against Wake Forest on October 23, 1993, in a 21-13 road win
- On November 26, 1993, against No. 13 North Carolina, threw an 80-yard TD pass to WR Jon Jensen; pass completion ranks tied for seventh-longest in Duke history
- In Duke's 34-20 loss to Wisconsin in the Hall of Fame Bowl on January 2, 1995, completed 28-of-46 (.609) passes for 314 yards with four INTs while rushing six times for 15 yards
- Finished career ranking second in ACC history and 24th in NCAA history in passing yardage
- Had two impressive streaks of pass attempts without an interception (156 in 1993; 141 in 1994)
- Became Duke's career leader in total offensive yards in final collegiate game on November 18, 1995, against North Carolina, breaking Ben Bennett's mark of 9,061 yards; held the record (9,108) until Thaddeus Lewis broke the standard on November 14, 2009, versus Georgia Tech
- Career rushing: 237-89 (0.38 avg.; 7 TDs)
- Career receiving: 1-23 (23.00 avg.)
- Career punting: 9-417 (46.33 avg.)
- Played two seasons (1992-93) on the Duke baseball team as a right-handed pitcher
- Appeared in four career games on the mound, allowing seven hits and one earned run with four walks and zero strikeouts in 4.1 innings
- Duke captain, 1995
- Academic All-ACC, 1994
- Sixth round selection (203rd overall pick) of the Pittsburgh Steelers in the 1996 NFL Draft
- Played in the World League of American Football in 1997

Gil Garner Augusta, Ga.

1960				
Opponent	C-A	Yds	TD	Int
South Carolina		- DNP -		
Maryland		- DNP -		
Michigan		- DNP -		
N.C. State		- DNP -		
Clemson	0-0	0	0	0
Georgia Tech		- DNP -		
Navy		- DNP -		
Wake Forest	2-3	25	1	0
North Carolina	0-0	0	0	0
UCLA	0-0	0	0	0

1961

Opponent	C-A	Yds	TD	Int
South Carolina	4-5	27	0	0
Virginia	6-6	134	2	0
Wake Forest	6-7	38	1	0
Georgia Tech	4-9	13	0	2
Clemson	7-11	92	0	1
N.C. State	7-9	59	0	0
Michigan	8-13	70	0	0
Navy	2-5	20	0	0
North Carolina	6-12	35	0	1
Notre Dame	6-9	88	2	0

1962

Opponent	C-A	Yds	TD	Int
Southern California	8-13	107	1	1_
South Carolina	6-7	42	0	0
Florida	12-16	114	1	1
California	3-5	22	0	0
Clemson	1-3	12	0	0
N.C. State	0-1	0	0	0
Georgia Tech	3-4	7	0	0
Maryland	0-2	0	0	0
Wake Forest	4-7	63	0	0
North Carolina	5-7	46	0	0

Year	G/GS	Cmp	Att	Pct.	Yards	TD	Int
1960	4/0	2	3	.667	25	1	0
1961	10/0	56	86	.652	576	5	4
1962	10/0	42	65	.646	413	2	2
Total	24/0	100	154	.649	1,014	8	6

- Born March 23, 1941
- Jersey #11
- Lettered three seasons (1960-61-62)
- Quarterbacked the freshman team to undefeated season in 1959
- No. 2 QB behind Walt Rappold in 1961 & 1962
- Led the ACC in pass completion percentage (.652) in 1961
- On October 6, 1962, came off the bench to complete 12-of-16 (.750) passes for 114 yards with one TD and one INT as Duke erased a 21-0 halftime deficit to defeat Florida, 28-21; engineered game-winning drive that resulted in a one-yard TD run by FB Mike Curtis with 11:19 remaining in the fourth quarter
- Career rushing: 67-42 (0.63 avg.; 2 TDs)
- Career punt return: 5-28 (5.60 avg.)
- · Career defense: 3 INTs

Scotty Glacken			Betheso	da, Md.
63				
ponent	C-A	Yds	TD	Int
uth Carolina	3-9	39	1	0
ginia	5-10	79	1	0
ryland ¹	6-14	106	1	0
lifornia ²	17-32	196	1	2
emson ³	8-12	134	4	0
C. State ⁴	14-33	123	1	2
orgia Tech⁵	12-26	140	0	2
ke Forest ⁶	11-20	115	1	0
vy ⁷	9-16	116	1	1
rth Carolina ⁸	16-28	217	1	1
				1 1

1964

Opponent	C-A	Yds	TD	Int
South Carolina ⁹	10-18	95	0	0
Virginia ¹⁰	6-11	99	2	0
Maryland ¹¹	7-10	74	1	0
N.C. State ¹²	2-7	23	0	1
Army ¹³	6-15	93	0	0
Georgia Tech ¹⁴	24-38	263	1	3
Wake Forest ¹⁵	10-20	102	0	2
Navy ¹⁶	7-17	90	1	2
North Carolina ¹⁷	17-30	238	2	1
Tulane ¹⁸	15-26	101	0	0

Opponent	C-A	Yds	TD	Int			
Virginia ¹⁹	10-13	96	0	0			
South Carolina ²⁰	2-9	28	0	1			
Rice ²¹	9-13	254	4	0			
Pittsburgh ²²	16-24	165	1	2			
Clemson ²³	10-20	145	0	1			
Illinois ²⁴	4-11	55	0	2			
Georgia Tech		- DNP -					
N.C. State	- DNP -						
Wake Forest	– DNP –						
North Carolina	0-1	0	0	0			

Year	G/GS	Cmp	Att	Pct.	Yards	TD	Int
1963	10/8	101	201	.502	1,265	12	8
1964	10/10	104	192	.541	1,178	7	9
1965	7/6	50	88	.575	743	5	6
Total	27/24	255	481	531	3 186	24	23

- Born July 28, 1944; died December 27, 2006
- Jersey #17
- Lettered three seasons (1963-64-65)
- Began the 1963 season as the No. 3 QB behind Dave Uible and Jerry Stoltz; pressed into action in week two against Virginia on September 28 when both were lost to injury; completed 5-of-10 (.500) passes for 79 yards and one TD, rushed for one TD and two PATs in a 30-8 road win
- First career start came on October 5, 1963, against Maryland; completed 6-of-14 (.429) passes for 106 yards with one TD in a 30-12 win in Richmond, Va.; with nine minutes remaining in the game, tossed a 60-yard TD pass to Stan Crisson for a 17-12 Duke lead
- In a 35-30 win over Clemson on October 19, 1963, became the first player in ACC history to throw four TD passes in a game
- Set ACC single-game record for passing yards (217) against North Carolina on November 28, 1963, in a 16-14 home loss
- Led the ACC in passing yards (1,265) and TD passes (12) in 1963
- Ranked third nationally in TD passes in 1963
- Matched ACC single-season record for TD passes in 1963 set by Wake Forest's Norm Snead in 1959
- Against No. 8 Georgia Tech on October 31, 1964, completed an ACC

single-game record 24 passes in a 21-8 home loss

- Led the ACC in passing yards (1,178) in 1964
- Broke Billy Cox's school career passing record (2,455) on September 18, 1965, versus Virginia; held the record (3,179) until Leo Hart surpassed the mark on October 25, 1969, versus N.C. State
- In Duke's 41-21 win over Rice on October 2, 1965, matched own school record with four TD passes; completed 9-of-13 (.692) passes for 254 yards with scoring tosses covering 15, 19, 60 & 62 yards
- On October 23, 1965, at Illinois, suffered knee injury and missed the next three games; returned for the season finale on November 20 against North Carolina and threw an incomplete pass on his lone attempt
- 2nd team All-ACC, 1963
- 2nd team All-ACC, 1964
- Career rushing: 144-130 (0.90 avg.; 5 TDs)
- Lettered two seasons (1964-65) as a catcher on the Duke baseball team, playing in 44 career games and batting .217 (33-of-152) with 12 runs scored, four doubles, one triple, three home runs and 13 RBI
- Selected in the seventh round of the 1966 AFL Draft by the Denver Broncos and completed 6-of-15 (.400) passes for 84 yards and one TD in 10 games over two seasons (1966-67)
- Served as the head football coach at Georgetown University from 1969-92, compiling a 98-94-2 (.510) career record in 23 seasons
- Enshrined in the Georgetown University Athletic Hall of Fame

Career AFL Passing Statistics

> Denver Broncos (1966-67)

Year	G/GS	Cmp	Att	Pct.	Yards	TD	Int
1966	8/1	6	11	.545	84	1	0
1967	2/0	0	4	.000	0	0	0
Total	10/1	6	15	.400	84	1	0

David Green		Charlotte, N.O		
1994				
Opponent	C-A	Yds	TD	Int
Maryland		- DNP -		
East Carolina		- DNP -		
Army	1-1	7	1	0
Georgia Tech		- DNP -		
Navy	0-0	0	0	0
Clemson		- DNP -		
Wake Forest	0-0	0	0	0
Florida State		- DNP -		
Virginia		- DNP -		
N.C. State		- DNP -		
North Carolina		- DNP -		

1995

Opponent	C-A	Yds	TD	Int
Florida State	2-5	15	0	0
Rutgers		- DNP -		
Army		- DNP -		
Maryland		- DNP -		
Navy	2-2	12	0	0
Georgia Tech		- DNP -		
Virginia		- DNP -		
N.C. State		- DNP -		
Wake Forest	0-1	0	0	0
Clemson		- DNP -		
North Carolina		- DNP -		

1996

1770				
Opponent	C-A	Yds	TD	Int
Florida State ¹	6-12	40	0	0
Northwestern		– DNP –		
Army ²	11-20	102	0	0
Georgia Tech		– DNP –		
Navy ³	7-11	76	0	1
Clemson		– DNP –		
Maryland ⁴	9-21	103	0	1
Virginia	0-0	0	0	0
N.C. State ⁵	14-32	138	1	1
Wake Forest ⁶	25-37	272	2	0
North Carolina ⁷	18-33	233	1	0

1997

Opponent	C-A	Yds	TD	Int
N.C. State		- DNP -		
Northwestern	4-9	42	1	0
Army		- DNP -		
Navy		- DNP -		
Maryland		- DNP -		
Florida State		- DNP -		
Virginia	2-4	6	0	0
Wake Forest		- DNP -		
Clemson		- DNP -		
Georgia Tech	21-27	335	4	1
North Carolina ⁸	12-33	142	1	4

Year	G/GS	Cmp	Att	Pct.	Yards	TD	Int
1994	3/0	1	1	1.000	7	1	0
1995	3/0	4	8	.500	27	0	0
1996	8/7	90	166	.542	954	4	3
1997	4/1	39	73	.534	525	6	5
Total	18/8	134	248	.540	1,523	11	8

- Born February 10, 1975
- Jersey #11
- Lettered two seasons (1996-97)
- First career start came on September 7, 1996, against No. 3 Florida State; completed 6-of-12 (.500) passes for 40 yards before suffering an ankle injury and leaving the 44-7 road loss
- Missed week two against Northwestern before returning to the starting lineup in week three versus Army
- Nursing the injured ankle, did not play against Georgia Tech (September 26), but returned to start against Navy (October 5) but suffered a concussion and missed the Clemson contest (October 12).
- Entered the 1997 season as the No. 1 QB, but suffered a torn MCL in the final preseason scrimmage on August 23
- After sitting out the season-opener against N.C. State on September 6, 1997, played in a reserve role in week two versus Northwestern on September 13, but re-injured knee and missed the next four games
- Against Georgia Tech on November 15, 1997, came off the bench to post one of the most prolific passing quarters in Duke history; versus the Yellow Jackets in the fourth quarter of a 41-38 home loss, completed 14-of-17 (.824) passes for 256 yards and four TDs; finished the game 21-of-27 (.778) for 335 yards and four TDs after entering the game with 9:19 remaining in the third period and Duke trailing, 35-11
 Returned to the starting lineup for the season finale on November 22 against No. 8 North Carolina; completed 12-of-33 (.364) passes for 142 yards with one TD and four INTs in a 50-14 road loss
- Career rushing: 67-45 (0.67 avg.; 1 TD)

George Harris Kings Mountain, N.C. 1957 Onnonent C-A Yds TD Int

opponent	V A	ius		
South Carolina		- DNP -		
Virginia		- DNP -		
Maryland		- DNP -		
Rice		- DNP -		
Wake Forest	0-1	0	0	0
N.C. State		- DNP -		
Georgia Tech		- DNP -		
Navy		- DNP -		
Clemson		- DNP -		
North Carolina		- DNP -		

1958

1730				
Opponent	C-A	Yds	TD	Int
South Carolina	0-0	0	0	0
Virginia	0-0	0	0	0
Illinois	-	- DNP -		
Baylor	-	- DNP -		
Notre Dame	-	- DNP -		
N.C. State	-	- DNP -		
Georgia Tech	-	- DNP -		
Louisiana State	1-3	16	0	0
Wake Forest	0-0	0	0	0
North Carolina		- DNP -		

1959

Opponent	C-A	Yds	TD	Int
South Carolina ¹	1-3	14	0	0
Ohio State ²	2-5	14	0	1
Rice ³	1-2	12	0	0
Pittsburgh ⁴	2-5	16	0	0
Army	4-13	28	0	1
N.C. State	1-4	8	0	0
Georgia Tech⁵	2-4	35	0	0
Clemson	0-2	0	0	1
Wake Forest ⁶	3-6	112	2	1
North Carolina ⁷	11-21	142	0	1

Year	G/GS	Cmp	Att	Pct.	Yards	TD	Int
1957	1/0	0	1	.000	0	0	0
1958	4/0	1	3	.333	16	0	0
1959	10/7	27	65	.415	381	2	5
Total	15/7	28	69	.406	397	2	5

- Born September 5, 1938
- Jersev #18
- Lettered three seasons (1957-58-59)
- In Duke's 48-21 loss to Oklahoma in the Orange Bowl on January 1, 1958, threw an INT on his only passing attempt and rushed three times for nine yards
- First career start came in the season-opener on September 19, 1959, at South Carolina; completed 1-of-3 (.333) passes for 14 yards in a 12-7 road loss
- On October 31, 1959, against No. 9 Georgia Tech, completed 2-of-4 (.500) passes for 35 yards in a 10-7 upset road win; directed gamewinning drive that resulted in a 28-yard field goal by Art Browning with 7:34 left in the fourth guarter
- In Duke's 27-15 win over Wake Forest on November 14, 1959, completed 3-of-6 (.500) passes for 112 yards with two TDs; scoring tosses covered 50 (to Floyd Bell) and 55 (to Jack Wilson) yards
- Career rushing: 63-27 (0.43 avg.)
- Career kickoff return: 3-41 (13.67 avg.)
- Career punt return: 4-14 (3.50 avg.)
- Career punting: 9-231 (25.67 avg.)
- Career defense: 1 INT

Quentin Harris

Wilson, Conn

waciitiii iiaiii3			MIIZOI	, com.
2016				
Opponent	C-A	Yds	TD	Int
N.C. Central	0-3	0	0	0
Wake Forest		– DNP –		
Northwestern		– DNP –		
Notre Dame		– DNP –		
Virginia		– DNP –		
Army West Point		– DNP –		
Louisville		– DNP –		
Georgia Tech		– DNP –		
Virginia Tech		– DNP –		
North Carolina		– DNP –		
Pittsburgh		– DNP –		
Miami		– DNP –		

Opponent	C-A	Yds	TD	Int
N.C. Central	6-7	62	1	0
Northwestern	0-0	0	0	0
Baylor	0-0	0	0	0
North Carolina	0-0	0	0	0
Miami	0-1	0	0	0
Virginia	0-0	0	0	0
Florida State	0-1	0	0	0
Pittsburgh	1-1	11	0	0
Virginia Tech	-	- DNP -		
Army West Point	-	- DNP -		
Georgia Tech	0-0	0	0	0
Wake Forest	-	- DNP -		
Northern Illinois	0-0	0	0	0

2018				
Opponent	C-A	Yds	TD	Int
N.C. Central	0-0	0	0	0
Northwestern	2-2	12	0	0
Baylor ¹	12-30	174	3	0
N.C. Central ²	15-27	202	3	0
Virginia Tech	2-4	30	0	0
Georgia Tech		– DNP –		
Virginia	0-0	0	0	0
Pittsburgh	0-0	0	0	0
Miami	1-1	2	1	0
North Carolina	0-0	0	0	0
Clemson	0-1	0	0	0
Wake Forest	0-0	0	0	0
Temple	2-3	17	0	1

2019		
Opponent	C-A	Yds
Alabama ³	12-22	97
North Carolina A&T⁴	30-42	345
Middle Tennessee ⁵	24-27	237

C-A	ius	עו	IIIL
12-22	97	0	2
30-42	345	4	0
24-27	237	4	0
20-27	163	2	0
18-43	165	1	2
11-20	176	0	0
13-26	88	1	2
22-39	229	1	1
16-28	102	1	1
19-36	157	0	2
14-23	163	1	1
10-24	156	1	0
	30-42 24-27 20-27 18-43 11-20 13-26 22-39 16-28 19-36 14-23	12-22 97 30-42 345 24-27 237 20-27 163 18-43 165 11-20 176 13-26 88 22-39 229 16-28 102 19-36 157 14-23 163	12-22 97 0 30-42 345 4 24-27 237 4 20-27 163 2 18-43 165 1 11-20 176 0 13-26 88 1 22-39 229 1 16-28 102 1 19-36 157 0 14-23 163 1

Year	G/GS	Cmp	Att	Pct.	Yards	TD	Int
2016	1/0	0	3	.000	0	0	0
2017	10/0	7	10	.700	73	1	0
2018	12/2	34	68	.500	437	7	1
2019	12/12	209	357	.585	2,078	16	11
Total	35/14	250	438	.571	2,588	24	12

- Born December 23, 1996
- Jersey #18
- Lettered four seasons (2016-17-18-19)
- Redshirted in 2015
- . No. 3 QB behind Daniel Jones & Parker Boehme in 2016
- Collegiate debut came on September 3, 2016, against N.C. Central; threw three incomplete passes in a 49-6 home win
- No. 2 QB behind Daniel Jones in 2017
- No. 2 QB behind Daniel Jones in 2018
- First career start came on September 15, 2018, at Baylor; completed 12-of-30 (.400) passes for 174 yards with 3 TDs in a 40-27 road win; scoring tosses covered 28 (to T.J. Rahming), 66 (to Johnathan Lloyd) & 7 (to Rahming) yards
- In Duke's 20-12 win at Miami on November 3, 2018, tossed go-ahead 2-yard TD pass to TE Daniel Helm with 00:18 remaining in the 3rd quarter as the Blue Devils defeated the Hurricanes on the road for the first time since 1976
- No. 1 QB in 2019
- Davey O'Brien Award "Great 8" Performer of the Week after completing 24-of-27 (.889) passes for 237 yards with four TDs while rushing 11 times for 107 yards in a 41-18 road win over Middle Tennessee; the .889 pass completion percentage marked the second-highest single-game mark in Duke history
- · Matched school record for most TD passes in two consecutive games with eight (4 vs. North Carolina A&T on September 7 & 4 vs. Middle Tennessee on September 14); record was previously set by Dave Brown in 1989 (4 vs. Wake Forest on November 4 & 4 vs. N.C. State on November 11)
- In 2019, ranked among the ACC leaders in total offensive yards per game (6th; 215.67), total points responsible for (6th; 138), total points responsible for per game (6th; 11.50), pass completions per game (17.42), passing yards (9th; 2,078), passing yards per game (9th; 173.17), pass efficiency rating (9th; 116.1), TD passes (9th; 16), rushing TDs (9th; 7), pass completion percentage (10th; .585), yards per passing attempt (10th; 5.82), rushing yards per game (21st; 42.50) and rushing yards (23rd; 510)
- Completed career holding Blue Devil all-time record for TD-to-INT ratio (2.00:1)
- Academic All-ACC, 2018
- · Counselor, Manning Passing Academy, 2019
- Team captain, 2019
- Academic All-ACC, 2019
- Career rushing: 238-785 (3.30 avg.; 14 TDs)
- Career receiving: 1-24 (24.00 avg.)

Leo Hart			Kinsto	nston, N.C.	
1968					
Opponent	C-A	Yds	TD	Int	
South Carolina ¹	16-25	214	1	0	
Michigan ²	11-29	183	1	1	
Maryland ³	10-25	125	0	1	
Virginia ⁴	20-38	294	1	1	
Clemson ⁵	19-34	316	2	2	
Army ⁶	11-24	161	2	1	
Georgia Tech ⁷	15-27	237	1	0	
N.C. State ⁸	18-37	189	1	3	
Wake Forest ⁹	20-28	282	2	0	
North Carolina ¹⁰	22-34	237	0	2	

1969

TD Inf

Opponent	C-A	Yds	TD	Int
South Carolina ¹¹	20-34	194	2	0
Virginia ¹²	11-26	90	0	1
Pittsburgh ¹³	10-24	125	1	1
Wake Forest ¹⁴	21-28	262	1	2
Maryland ¹⁵	9-27	123	0	0
N.C. State ¹⁶	16-29	154	0	0
Georgia Tech ¹⁷	20-31	275	0	4
Clemson ¹⁸	17-27	212	0	0
Virginia Tech ¹⁹	8-18	110	0	1
North Carolina ²⁰	13-24	97	1	0

1970

Opponent	C-A	Yds	TD	Int
Florida ²¹	21-36	228	1	0
Maryland ²²	24-38	254	1	2
Virginia ²³	16-28	231	0	1
Ohio State ²⁴	11-23	92	0	2
West Virginia ²⁵	7-10	82	0	0
N.C. State ²⁶	5-11	42	0	0
Clemson ²⁷	26-36	287	1	2
Georgia Tech ²⁸	17-30	242	0	2
Wake Forest ²⁹	17-27	216	0	1
South Carolina ³⁰	22-31	302	2	0
North Carolina ³¹	13-38	260	2	2

Year	G/GS	Cmp	Att	Pct.	Yards	TD	Int
1968	10/10	162	301	.538	2,238	11	11
1969	10/10	145	268	.541	1,642	5	9
1970	11/11	179	308	.581	2,236	7	12
Total	31/31	486	877	.554	6,116	23	32

- Born March 3, 1949
- Jersev #10
- Lettered three seasons (1968-69-70)
- Played on the freshman team in 1967, completing 32-of-64 (.500) passes for 380 yards
- Entered the 1968 season as a reserve, but pressed into action in season-opener for first career start at South Carolina on September 21 when projected starter Dave Trice suffered a knee injury in final preseason scrimmage; ACC Offensive Player of the Week after completing 16-of-25 (.640) passes for 214 yards and one TD in a 14-7 road win
- Set then school record for longest pass completion with 81-vard throw to Wes Chesson against Wake Forest on November 16, 1968; record stood until Ben Bennett's 88-yard pass to Chris Castor against Tennessee on September 4, 1982
- · Ranked sixth nationally in total offense and 10th in passing yards
- ACC Offensive Back of the Week after completing 21-of-28 (.750) passes for 262 yards with one TD and two INTs against Wake Forest on October 11, 1969, in a 27-20 road win
- ACC Offensive Back of the Week after completing 17-of-27 (.630) passes for 212 yards against Clemson on November 8, 1969, in a 34-27 home win
- Participated in the most famous Duke football snap from scrimmage - the "Shoestring Play" - on November 22, 1969, in a 17-13 home win over North Carolina; with the score tied 7-7 late in the third period, knelt down to tie his shoe following a rushing attempt rather than returning to the huddle, distracting the Tar Heel defense enough for WR Wes Chesson to take a direct snap and sprint 53 yards for a TD
- ACC Offensive Back of the Week after completing 26-of-36 (.722) passes for 287 yards with one TD and two INTs against Clemson on October 24, 1970, in a 21-10 road win

- ACC Offensive Back of the Week after completing 17-of-27 (.630) passes for 216 yards with one INT against Wake Forest on November 7, 1970, in a 28-14 home loss
- Started all 31 games of his Duke career
- Led the ACC in passing in 1968 (2,238 yards), 1969 (1,642 yards) and 1970 (16.4 completions per game)
- Led the ACC in total offense in 1968 (2,340 yards), 1969 (1,612 yards) and 1970 (210.5 ypg)
- Only player in ACC history to lead the league in both total offense and passing in three consecutive seasons
- Broke Scotty Glacken's school career passing record (3,179) on October 25, 1969, against N.C. State and held the record (6,116) until Ben Bennett broke the mark on November 13, 1982, versus N.C. State
- Finished career as just the fourth player in NCAA history to pass for 6,000 yards, joining Steve Ramsey (North Texas State), Chuck Hixson (LSU) and Jim Plunkett (Stanford)
- Closed career ranking fifth in NCAA history in total offense behind Plunkett, Ramsev, Hixson and Virgil Carter (BYU)
- Graduated as the ACC's all-time leader in pass completions, pass attempts, passing yards and total offense
- First three-time first team All-ACC selection in league history • 1st team All-ACC, 1968
- HM All-America, 1968 (Associated Press)
- 1st team All-ACC, 1969
- HM All-America, 1969 (Associated Press)
- Duke MVP, 1969
- 1st team All-ACC, 1970
- HM All-America, 1970 (Associated Press)
- Duke MVP, 1970
- Duke captain, 1970
- Career rushing: 314-151 (0.48 avg.; 13 TDs)
- Lettered three seasons (1968-69-70) as a right-handed pitcher on the Duke baseball team; appeared in 29 career games, compiling a 6-10 record and 2.48 ERA; allowed 97 hits and 32 earned runs in 116.1 innings with 90 strikeouts and 49 walks
- Participated in both the East-West Shrine Game and Senior Bowl • Selected in the third round (59th overall pick) of the 1971 NFL Draft by the Atlanta Falcons
- Played professionally with the Atlanta Falcons (1971), Los Angeles Rams (1972), Buffalo Bills (1972-73) and New York Giants (1974)
- · First professional action came as a reserve for the Falcons on October 24, 1971, in a 28-6 home victory over the New Orleans Saints; played five snaps and threw one incomplete pass
- After being traded from the Bills to the Giants prior to the 1974 campaign, suffered career-ending shoulder injury against the Houston Oilers in New York's first preseason game
- · Served as an assistant football coach at Duke from November, 1974-June, 1977
- Inducted into the Duke Sports Hall of Fame in 1988
- Inducted into the North Carolina Sports Hall of Fame in 2008

Career NFL Passing Statistics

> Atlanta Falcons (1971)

> Buffalo Bills (1972)

Year	G/GS	Cmp	Att	Pct.	Yards	TD	Int
1971	1/0	0	1	.000	0	0	0
1972	2/1	6	15	.400	53	0	3
Total	3/1	6	16	.375	53	0	3

Gunnar Holmberg		V	Wake Forest, N.C				
Opponent	C-A	Yds	TD	Int			
N.C. Central		- DNP -					
Northwestern		- DNP -					
Baylor ¹		- DNP -					
N.C. Central ²		- DNP -					
Virginia Tech		- DNP -					
Georgia Tech		- DNP -					
Virginia		- DNP -					
Pittsburgh		- DNP -					
Miami		- DNP -					
North Carolina		- DNP -					
Clemson		- DNP -					
Wake Forest		- DNP -					
Temple	0-0	0	0	0			

2020

Opponent	C-A	Yds	TD	Int	
Notre Dame		- DNP -			
Boston College		- DNP -			
Virginia	0-0	0	0	0	
Virginia Tech	– DNP –				
Syracuse	1-1	12	0	0	
N.C. State		- DNP -			
Charlotte	2-3	21	0	1	
North Carolina	7-9	71	0	0	
Georgia Tech	3-6	30	0	0	
Miami	5-6	27	0	1	
Florida State		- DNP -			

2021

Opponent	C-A	Yds	TD	Int		
Charlotte ¹	20-29	228	1	0		
N.C. A&T ²	20-27	270	0	0		
Northwestern ³	31-44	314	1	1		
Kansas ⁴	22-29	328	1	1		
North Carolina⁵	17-24	184	1	1		
Georgia Tech ⁶	22-29	292	2	1		
Virginia ⁷	20-34	134	0	2		
Wake Forest ⁸	10-18	110	0	0		
Pittsburgh ⁹	16-23	174	1	0		
Virginia Tech	– DNP –					
Louisville ¹⁰	19-34	176	0	1		
Miami ¹¹	20-33	148	0	1		

Year	G/GS	Cmp	Att	Pct.	Yards	TD	Int
2018	1/0	0	0	.000	0	0	0
2019	0/0	0	0	.000	0	0	0
2020	6/0	18	25	.720	161	0	2
2021	11/11	217	324	.670	2,358	7	8
Total	18/11	235	349	.673	2.519	7	10

- Born February 15, 1999
- Jersev #12
- Lettered two seasons (2020-21)
- Collegiate debut came on December 26, 2018, against Temple; rushed once for 19 yards in the 56-27 Walk-On's Independence
- Suffered a season-ending knee injury in August and missed the entire 2019 season
- On October 31, 2020, scored first career TD on one-yard rush in 53-19 home win over Charlotte
- First career start came on September 3, 2021, against Charlotte; completed 20-of-29 (.690) passes for 228 yards with one TD in a 31-28 road loss
- On September 25, 2021, matched the Duke single-game record for rushing TDs (4) in a 52-33 home win over Kansas: against the Jayhawks, rushed 17 times for 88 yards with TD runs covering 4, 1, 3 and 13 yards
- In 2021, posted the second highest pass completion percentage mark (.670) in Duke history
- In 2021, ranked among the ACC leaders in pass completion percentage (2nd; .670), pass completions (t5th; 217), passing yards (8th; 2,358), passing yards per game (8th; 214.4), pass attempts (t8th; 324) and passing yards per attempt (10th; 7.3)
- In 2021 with RB Mataeo Durant, became the 30th tandem in Duke history with 5+ rushing TDs each in a single season
- Career rushing: 112-195 (1.74 avg.; 7 TD)
- Counselor, Manning Passing Academy, 2021
- Team captain, 2021
- Transferred to FIU for the 2022 season

Ken Hull	Swarthmore, P				
1988					
Opponent	C-A	Yds	TD	Int	
Northwestern		- DNP -			
Tennessee		- DNP -			
The Citadel	1-1	2	0	0	
Virginia		- DNP -			
Vanderbilt		- DNP -			
Clemson	4-10	42	0	2	
Maryland	0-0	0	0	0	
Georgia Tech		- DNP -			
Wake Forest	0-0	0	0	0	
N.C. State	0-0	0	0	0	
North Carolina		- DNP -			

Year	G/GS	Cmp	Att	Pct.	Yards	TD	Int
1988	5/0	5	11	.455	44	0	2
Total	5/0	5	11	.455	44	0	2

- Born November 6, 1968
- Jersey #11
- Lettered one season (1988)
- Career rushing: 3-9 (3.00 avg.)

ieson Greensboro,				
C-A	Yds	TD	Int	
	- DNP -			
	- DNP -			
0-0	0	0	0	
0-0	0	0	0	
0-0	0	0	0	
0-0	0	0	0	
– DNP –				
0-0	0	0	0	
0-0	0	0	0	
0-0	0	0	0	
	0-0 0-0 0-0 0-0 0-0	C-A Yds - DNP DNP - 0-0 0 0-0 0 0-0 0 0-0 0 - DNP - 0-0 0 0-0 0 0-0 0	C-A Yds TD - DNP - - DNP - 0-0 0 0 0 0-0 0 0 0-0 0 0 0-0 0 0 - DNP - 0-0 0 0 0-0 0 0 - DNP -	

1964

Opponent	C-A	Yds	TD	Int
South Carolina	0-0	0	0	0
Virginia	0-0	0	0	0
Maryland	0-0	0	0	0
N.C. State	0-0	0	0	0
Army	0-0	0	0	0
Georgia Tech	0-0	0	0	0
Wake Forest	0-0	0	0	0
Navy	0-0	0	0	0
North Carolina	0-0	0	0	0
Tulane	0-0	0	0	0

Year	G/GS	Cmp	Att	Pct.	Yards	TD	Int
1963	7/0	Ó	0	.000	0	0	0
1964	10/0	0	0	.000	0	0	0
Total	17/0	0	0	.000	0	0	0

- Born November 6, 1941
- Jersev #11
- Lettered two seasons (1963-64)
- Career defense: 2 INTs
- Also played safety; recorded two INTs in 1963
- Lettered two seasons (1962-63) for the Duke basketball team; in 30 career games, scored 50 points with 53 rebounds while shooting 19-of-32 (.594) from the field and 12-of-24 (.500) from the foul line

Eric Johnson	Sea Cliff, N.J.
1978	

1978				
Opponent	C-A	Yds	TD	Int
Georgia Tech		- DNP -		
South Carolina		- DNP -		
Michigan		- DNP -		
Virginia		- DNP -		
Navy	0-1	0	0	1
Clemson		- DNP -		
Maryland		- DNP -		
Tennessee		- DNP -		
Wake Forest		- DNP -		
N.C. State		- DNP -		
North Carolina		- DNP -		

Year	G/GS	Cmp	Att	Pct.	Yards	TD	Int
1978	1/0	Ó	1	.000	0	0	1
Total	1/0	0	1	.000	0	0	

- Born May 31, 1960
- Jersey #19
- Lettered one season (1979)
- In only season as a QB (1978), appeared in one game (Navy on October 14) and threw one incomplete pass while rushing twice for four vards
- Moved to running back in the spring of 1979, but played as a reserve DB that fall, recording nine total tackles and one INT
- Career rushing: 2-4 (2.00 avg.)
- Career defense: 1 INT

Mark Johnson			0xen H	ill, Md.
1972				
Opponent	C-A	Yds	TD	Int
Alabama		- DNP -		
Washington	0-0	0	0	0
Stanford		- DNP -		
Virginia		- DNP -		
N.C. State		- DNP -		
Clemson	2-7	22	0	1
Maryland ¹	5-8	54	1	1
Navy ²	7-9	76	0	0
Georgia Tech ³	9-15	156	0	0
Wake Forest⁴	5-18	47	0	1
North Carolina⁵	2-12	25	0	4

1713				
Opponent	C-A	Yds	TD	Int
Tennessee ⁶	6-13	95	0	1
Washington ⁷	7-13	74	2	2
Virginia ⁸	9-19	155	0	1
Purdue ⁹	3-8	48	1	1
Tulane ¹⁰	0-1	0	0	0
Clemson	1-5	-5	0	2
Maryland	0-1	0	0	0
Georgia Tech ¹¹	8-14	81	0	0
Wake Forest ¹²	3-9	45	0	1
N.C. State ¹³	1-8	4	0	3
North Carolina	0-0	0	0	0

Year	G/GS	Cmp	Att	Pct.	Yards	TD	Int
1972	7/5	30	69	.435	380	1	7
1973	11/8	38	91	.418	497	3	11
1974	11/0	0	0	0	0	0	0
Total	29/13	68	160	.425	877	4	18

- Born June 1, 1953
- Jersey #9
- Lettered three seasons (1972-73-74)
- Scheduled to start at QB in 1972, but suffered shoulder injury one week prior to the season; attempted to throw left-handed following injury to no avail
- Returned in week two against No. 12 Washington on September 16, starting at tailback; in the 14-6 road loss to the Huskies, rushed 16 times for 47 yards in two quarters before suffering ankle injury; would miss the next three games; returned at QB, starting five of the last six games as Duke went 4-2
- First career start came against Maryland on October 21, 1972; ACC Offensive Back of the Week after completing 5-of-8 (.625) passes for 54 yards with one TD and one INT while rushing 19 times for 114 vards and one TD in a 20-14 home win
- ACC Rookie of the Week after completing 9-of-15 (.600) passes for 156 yards against Georgia Tech on November 4, 1972, in a 20-14
- Rushed for 462 yards in 1972, the seventh-highest single-season total by a Duke QB
- Started eight games at QB in 1973 before moving to defensive back for senior season (1974)
- Led Duke to a 23-21 come-from-behind win over Washington on September 22, 1973; completed 7-of-13 (.538) passes for 74 yards with two TDs and two INTs; threw game-winning 11-yard TD pass to Randy Cobb with 1:37 remaining in the fourth quarter
- In 1972, recipient of the ACC's Brian Piccolo Award, an honor presented annually to the most courageous football player in the league
- Duke captain, 1973
- Career rushing: 210-715 (3.40 avg.; 6 TDs)
- Career receiving: 1-9 (9.00 avg.)
- · Career defense: 1 INT

Daniel Jones			Charlo	tte, N.C.
2016				
Opponent	C-A	Yds	TD	Int
N.C. Central ¹	10-15	189	2	0
Wake Forest ²	31-48	332	0	1
Northwestern ³	27-48	563	0	1
Notre Dame ⁴	24-32	290	3	1
Virginia ⁵	33-54	324	1	5
Army West Point ⁶	7-15	41	1	0
Louisville ⁷	14-21	129	2	0
Georgia Tech ⁸	22-36	305	2	1
Virginia Tech ⁹	18-31	148	0	0
North Carolina ¹⁰	22-34	240	1	0
Pittsburgh ¹¹	28-46	243	1	0
Miami ¹²	34-50	316	3	0

2017

Opponent	C-A	Yds	TD	Int
N.C. Central ¹³	19-25	213	2	0
Northwestern ¹⁴	29-45	305	2	1
Baylor ¹⁵	20-35	184	0	1
North Carolina ¹⁶	18-34	202	1	0
Miami ¹⁷	21-41	166	0	1
Virginia ¹⁸	14-42	124	1	2
Florida State ¹⁹	22-35	204	0	0
Pittsburgh ²⁰	15-33	272	2	1
Virginia Tech ²¹	10-24	82	0	1
Army West Point ²²	19-29	164	0	1
Georgia Tech ²³	18-26	177	2	0
Wake Forest ²⁴	25-44	346	2	3
Northern Illinois ²⁵	27-40	252	2	0

2018

Opponent	C-A	Yds	TD	Int
Army West Point ²⁶	13-17	197	1	0
Northwestern ²⁷	16-22	192	3	0
Baylor		- DNP -		
N.C. Central		- DNP -		
Virginia Tech ²⁸	23-35	226	1	1_
Georgia Tech ²⁹	17-27	206	3	1
Virginia ³⁰	22-40	240	1	2
Pittsburgh ³¹	27-42	396	4	0
Miami ³²	17-35	130	0	1
North Carolina ³³	31-54	361	3	1_
Clemson ³⁴	24-43	158	0	0
Wake Forest ³⁵	17-36	145	1	1
Temple ³⁶	30-41	423	5	2

Year	G/GS	Cmp	Att	Pct.	Yards	TD	Int
2016	12/12	270	430	.638	2,836	16	9
2017	13/13	257	453	.567	2,691	14	11
2018	11/11	237	392	.605	2,674	22	9
Total	36/36	764	1,275	.599	8,201	52	29

- Born May 27, 1997
- Jersey #17
- Lettered three seasons (2016-17-18)
- Redshirted in 2015
- Named No. 1 QB following injury (Achilles) to returning starter Thomas Sirk in August, 2016
- Collegiate debut and first start came on September 3, 2016, against N.C. Central; completed 10-of-15 (.667) passes for 189 yards with two TDs while rushing twice for 28 yards and one TD in a 49-6 home win; against the Eagles, set school single-game records for highest average yards per passing attempt by a freshman (12.60) and highest pass efficiency rating by a freshman (216.51)
- Matched school single-game record for most total offensive plays by a freshman (67) in a 24-14 home loss to Wake Forest on September 10, 2016
- ACC Rookie of the Week, Manning Award Star of the Week and Davey O'Brien Award "Great 8" Performer of the Week after completing 24-of-32 (.750) passes for 290 yards with three TDs in a 38-35 road win over Notre Dame on September 24, 2016; against the Fighting Irish, engineered game-winning, 10-play, 44-yard scoring drive for a 19-yard FG by AJ Reed with 1:24 remaining in the fourth quarter and matched school single-game records for most TD passes of 20+ yards (3) and highest pass completion by a freshman (.750)
- ACC Rookie of the Week after completing 22-of-36 (.611) passes for 305 yards with two TDs and one INT in a 38-35 road loss to Georgia Tech on October 29, 2016
- ACC Rookie of the Week and Manning Award Star of the Week after

completing 22-of-34 (.647) passes for 240 yards with one TD and two rushing TDs in a 28-27 home win over No. 15 North Carolina on November 10, 2016; against the Tar Heels, threw game-winning three-yard TD pass to TE Davis Koppenhaver with 2:10 remaning in the third quarter

- ACC Rookie of the Week after completing 34-of-50 (.680) passes for 316 yards with three TDs in a 40-21 road loss to Miami on November 26, 2016
- In 2016, set school single-season records for most passing yards by a freshman (2,836), highest pass completion percentage by a freshman (.638), most TD passes by a freshman (16), most games with 20+ pass completions by a freshman (8), most games with 30+ pass completions by a freshman (3), most pass attempts by a freshman (430), most pass completions by a freshman (270), highest average yards per pass attempt by a freshman (6.60), highest pass efficiency rating by a freshman (126.28), most games with 100+ passing yards by a freshman (11), most games with 200+ passing yards by a freshman (8), most games with 300+ passing yards by a freshman (4), total TD responsibility by a freshman (23), most total offensive yards by a freshman (3,322) and most total offensive plays by a freshman (571) • In 2016, ranked among the ACC leaders in pass completions per game (4th; 22.50), pass completion percentage (5th; .638), total offensive vards per game (6th: 276.8), passing vards per game (8th: 236.3), total points responsible (8th; 138), passing TDs (10th; 16), pass efficiency rating (10th; 126.28), red zone rushing TDs (10th; 7) and rushing TDs (12th; 7); nationally, ranked 15th in completions per game, 28th in completion percentage, 32nd in total offensive yards per game, 43rd in passing yards, 47th in passing yards per game and 54th in total points responsible; among freshmen nationally. ranked first in pass completions, first in passing attempts, first in total offensive yards per game, second in total plays, third in pass completion percentage, fourth in total offensive yards, fifth in passing vards, fifth in passing vards per game, seventh in passing TDs and seventh in pass efficiency rating
- Opened the 2017 season with 29 pass attempts without an INT to push his streak to 202 dating back to 2016 and establish the secondlongest run in school history, behind only Thaddeus Lewis, who threw 206 consecutive passes without an INT over the 2007-08 seasons
- Became the second player in Duke history to post 300+ passing yards and 100+ rushing yards in a single game by completing 29-of-45 (.644) passes for 305 yards and two TDs while rushing 16 times for 108 yards and two TDs in a 41-17 home win over Northwestern on September 9, 2017, joining Brandon Connette (323 passing yards & 101 rushing yards vs. Pittsburgh, 2013)
- Quick Lane Bowl MVP after completing 27-of-40 (.675) passes for 252 yards and two TDs while rushing 16 times for 86 yards and one TD in a 36-14 win over Northern Illinois on December 26, 2017
- Set Quick Lane Bowl record for pass completions (27) while matching bowl game standard for TD passes (2) with Gary Nova of Rutgers (2014), Perry Hills of Maryland (2016) and Patrick Towles of Boston College (2016); engineered a Duke offense that established Quick Lane Bowl team records for total offensive plays (92) and time of possession (38:21) while matching bowl standards for total TDs (5), first downs (27) and rushing TDs (3); set Duke bowl game record for most pass attempts without an INT (40)
- Set school single-season record for most total offensive plays with 614 (161 rush & 453 pass) in 2017
- In 2017, was one of six QBs among Power 5 schools to amass 2,500+ passing yards and 500+ rushing yards, joining Ohio State's J.T. Barrett, Clemson's Kelly Bryant, Louisville's Lamar Jackson, Michagan State's Brian Lewerke and Wake Forest's John Wolford
- In 2017, ranked among the ACC leaders in pass attempts (3rd; 453), pass completions (4th; 257), pass completions per game (6th; 19.77), passing yards per game (8th; 207.00), total offensive yards per game (8th; 246.85), TD passes (18th; 14) and pass completion percentage (10th; .567); nationally, ranked ranked 35th in pass completions per game, 46th in total offensive yards per game, 53rd in passing yards and 72nd in total points responsible
- ACC Quarterback of the Week and Manning Award Star of the Week after completing 16-of-22 (.727) passes for 192 yards and three TDs in a 21-7 road win over Northwestern on September 8, 2018; late in the third quarter, suffered fractured clavicle, underwent surgery on September 9 and would miss the next two games against Baylor and N.C. Central; returned to the lineup on September 29 and completed 23-of-35 (.657) passes for 226 yards and one TD in a 31-14 home loss to Virginia Tech
- ACC Quarterback of the Week and Manning Award Star of the Week after completing 31-of-54 (.574) passes for 361 yards and three TDs while rushing 15 times for 186 yards and one TD in a 42-35 home win over North Carolina on November 10, 2018; against the Tar Heels, established Duke single-game records for total offensive yards (547), eclipsing the previous standard of 476 set by Anthony Dilweg against Wake Forest in 1988, and rushing yardage by a QB, bettering the previous mark of 168 set by Mike Dunn versus Georgia Tech in 1976;

became just the third player in ACC history to record multiple games with 300+ passing and 100+ rushing yards, joining Louisville's Lamar Jackson (5) and Clemson's Tahj Boyd (2); additionally, the 547-yard performance ranked as the fifth-highest single-game outing in ACC history, trailing only Louisville's Lamar Jackson (610 vs. Syracuse, 2016), Clemson's Deshaun Watson (588 vs. Pittsburgh, 2016), Miami's Stephen Morris (568 vs. N.C. State, 2012) and Wake Forest's Rusty LaRue (554 vs. N.C. State, 1995)

- Walk-On's Independence Bowl Offensive Player of the Game after completing 30-of-41 (.732) passes for 423 yards and five TDs while rushing for one additional score in a 56-27 win over Temple on December 26, 2018
- Set Walk-On's Independence Bowl records for passing yards, total TD responsibility and TD passes; directed a Duke offense that established Walk-On's Independence Bowl records for total points (56), TDs (8), passing TDs (5), most points in a second half (35) and most points in a third quarter (21; tie); set Duke bowl game records for passing yards in a quarter (180; 3rd), pass completion percentage in a half (.809 [17-of-21]; 2nd), pass efficiency rating (190.32), average yards per pass attempt (10.32), TD passes in a half (3; 2nd), TD passes, total TD responsibility and longest pass (85 yards to WR T.J. Rahming)
- In 2018, ranked among the ACC leaders in pass completions per game (2nd 21.55), third in passing yards per game (3rd; 243.09), total offensive yards per game (4th; 272.09), total points responsible for per game (4th; 13.60), passing TDs (5th; 22), pass completion percentage (6th; .605), pass efficiency rating (7th; 131.69) and total points responsible for (8th; 150) ... nationally, ranked 19th in pass completions per game, 26th in total offensive yards per game, 29th in passing yards per game, 34th in total points responsible for per game, 38th in passing TDs and 50th in total points responsible for
- In 2018, matched Duke single-season standards for most games with 3+ TD passes (5), most games with 4+ TD passes (2), TD passes of 20+ yards (11) and TD passes of 50+ yards (5)
- Completed career holding Blue Devil all-time records for pass attempts per game (35.42), TD-to-INT ratio (1.79:1), pass completion-to-INT ratio (26.34:1), pass attempt-to-INT ratio (43.97:1), total offensive yards per game and total offensive plays per game (46.69) and sharing the school career standard for TD passes of 50+ yards (10)
- HM Freshman All-America, 2016 (Campus Insiders)
- Runner-up in the balloting behind recipient Deondre Francois, Florida State's quarterback, for both ACC Offensive Rookie of the Year and ACC Rookie of the Year by the Atlantic Coast Sports Media Association, 2016
- Finished third in the balloting for both ACC Offensive Rookie of the Year and ACC Rookie of the Year by the league's head coaches, 2016
- Duke MVP. 2016
- 2nd team Freshman All-ACC, 2016 (Athlon Sports)
- Academic All-ACC, 2016
- Counselor, Manning Passing Academy, 2017
- Duke captain, 2017
- Academic All-ACC, 2017
- MVP, Quick Lane Bowl, 2017
- ACC All-Bowl Team, 2017 (ESPN)
- Counselor, Manning Passing Academy, 2018
- Duke captain, 2018
- Duke MVP. 2018
- Academic All-ACC, 2018
- Walk-On's Independence Bowl Offensive Player of the Game, 2018
- Career rushing: 406-1,323 (3.26 avg.; 17 TD)
- Career receiving: 2-6 (3.00 avg.)
- Career punting: 5-170 (34.00 avg.)
- Career tackles: 2-0=2
- On December 31, 2018, declared intention to forgo final season of collegiate eligibility and enter the 2019 NFL Draft
- On January 26, 2019, named MVP of the Reese's Senior Bowl after completing eight-of-11 (.727) passes for 115 yards and one TD while rushing for another score in a 34-24 North team victory in Mobile, Ala.
- On March 1-2, 2019, participated in the annual NFL Combine in Indianapolis, Ind.
- On April 25, 2019, was the No. 6 overall selection in the 2019 NFL Draft by the New York Giants, becoming the highest Blue Devil draft pick since Mike Junkin went No. 5 overall to the Cleveland Browns in 1987, and just the seventh Duke player to be selected in the first round; became just the third OB selected by the Giants in the first round, joining Phil Simms (1979) and Philip Rivers (2004)
- Made NFL debut on September 6, 2019 vs. Dallas; completed 3-of-4 (.750) passes for 17 yards while rushing once for 5 yards
- NFC Offensive Player of the Week after completing 23-of-36 (.639) passes for 336 yards and 2 TDs while rushing four times for 28 yards and 2 TDs in a 32-31 road win over Tampa Bay in first career NFL start on September 22, 2019; became the first rookie 0B in the Super Bowl era and just the second overall 0B to throw for 300+ yards and 2+ TDs and run for 2+ TDs in a starting debut, joining Detroit's Eric Hipple (336 yards & 4 TDs + 2 rushing TDs) in a 48-17 victory over Chicago

on October 19, 1981; became the first Giants rookie quarterback to win his initial career start since Scott Brunner on December 7, 1980 in a 27-21 victory at Seattle; became the first quarterback whose team overcame an 18-point deficit to win in his first career start since December 14, 1997, when Jon Kitna and the Seattle Seahawks fell behind the Raiders in Oakland, 21-3, before rallying for a 22-21 victory

- First career NFL TD pass covered 75-yards to TE Eric Engram, marking the longest first scoring pass by Giants quarterback since Jeff Hostetler's 85-yard TD pass to Stephen Baker at New Orleans on November 26, 1988
- On September 29, 2019, completed 23-of-31 (.742) passes for 225 yards with one TD and two INTs in a home 24-3 victory over Washington; became the first Giants OB to win his first two starts since Danny Kanell in 1997 and the first Giants rookie to do so since Phil Simms in 1979; according to the Elias Sports Bureau, Jones became the 12th quarterback selected in the first round of the draft since the 1970 merger to win each of his first two starts with both starts coming in their rookie year
- On October 27, 2019, completed 28-of-41 (.683) passes for 322 yards with four TDs and zero INTs in a 31-26 road loss over Detroit; became just the second rookie quarterback in NFL history to avoid an INT while throwing for 300+ yards and 4+ TDs, joining Tennessee's Marcus Mariota, who threw for 371 yards with four TDs and zero INTs on November 8, 2015 in a 34-28 road victory over New Orleans
- Pepsi NFL Rookie of the Week after completing 28-of-42 (.667) passes for 352 yards with 5 TDs and zero INTs in a 41-34 OT home victory over Washington on December 22, 2019; became the first rookie in NFL history with 350+ passing yards, 5+ TD passes and zero INTs in a game and the fifth rookie in NFL history to throw 5+ TD passes in a game, joining Detroit's Matthew Stafford (vs. Cleveland on November 22, 2009), Tampa Bay's Jameis Winston (at Philadelphia on November 22, 2015), Houston's Deshaun Watson (vs. Kansas City on October 8, 2017) and Chicago's Ray Buivid (vs. the Chicago Cardinals on December 5, 1937 at Wrioley Field)
- In 2019, set Giants franchise rookie records for attempts (459), pass completions (284), passing yards (3,027) and TD passes (24); all four standards were previously held by Charley Conerly (299 pass attempts, 162 pass completions, 2,175 passing yards & 22 TD passes in 1948); the 24 TD passes led all rookie OBs and were the fourthmost by a rookie in NFL history, trailing only Baker Mayfield (27 in 2018), Peyton Manning (26 in 1998) and Russell Wilson (26 in 2012)
- In 2019, ranked among the NFL leaders in passing TDs (t13th; 24), pass attempts (22nd; 459), pass completions (22nd; 284), pass completion percentage (24th; 619) and passing yards (24th; 3,027)
- In 2019, credited with one 4th Quarter Comeback (at Tampa Bay on September 22) and two Game-Winning Drives (at Tampa Bay on September 22 & at Washington [OT] on December 22)
- In 2019, threw at 1+ TD pass in each of his first 12 career starts, marking the fourth-longest streak among QBs who started their careers since the 1970 merger, trailing Kurt Warner (23; 1999-00), Baker Mayfield (17; 2018-19) and Brad Johnson (15; 1996-97); Jones also threw 1+ TD pass in each of his last 12 games, marking the longestreak by a Giants quarterback since Eli Manning threw for a score in 12 straight games in 2008; the Giants' record is 15 consecutive games from 1962-64 by Y.A. Tittle
- In 2019, finished on the team in rushing yardage with 289 yards, marking the third-highest total by a Giants quarterback in the Super Bowl era, trailing only Fran Tarkenton (306 yards in 1967 & 301 yards in 1968)
- In 2019, joined Arizona's Kyler Murray and Jacksonville's Gardner Minshew as rookie OBs who passed for 20+ TDs, marking just the second season in NFL history in which at least three rookies accomplished the feat; in 2012, rookies Russell Wilson, Andrew Luck and Robert Griffin III all threw 20+ TD passes
- In 2019, becamse the first rookie quarterback in NFL history with multiple games of 300+ passing yards and 4+ TD passes; he achieved the feat three times against Detroit (322 & 4; October 27), New York Jets (308 & 4; November 10) and Washington (352 & 5; December 22)
- In 2019, credited with a 3-9 record as a starting QB
- In 2020, elected a team captain
- In 2020, started 14 games; was inactive for games against Seattle (December 6; hamstring injury) & Cleveland (December 20; hamstring & ankle injuries)
- From November 2 vs. Tampa Bay to January 3 vs. Dallas, threw 177 consecutive passes without an INT
- In 2020, rushed 65 times for 423 yards marking the Giants' highest single-season rushing yardage total by a QB in the Super Bowl Era, eclipsing the previous standard held by Fran Tarkenton (306 yards in 1967)
- In 2020, led the NFL in rushing yards per attempt (6.51) among players with 50+ attempts; the average ranks as the second-highest in Giants history among players with 50+ carries, trailing only Ward Cuff (6.54 in 1943)
- On October 22, 2020, set Giants record longest rush by a QB in the

Super Bowl Era (80 yards) in a 22-21 road loss to Philadelphia; the rush also set the NFL record for longest ground gain by a OB that did not result in a TD and matched the fourth-longest run in Giants history, trailing only Tiki Barber (95 yards vs. Oakland; Dec. 31, 2005), Hap Moran (91 yards vs. Green Bay; Nov. 23, 1930) & Ahmad Bradshaw (88 yards vs. Buffalo; Dec. 23, 2007)

- In 2020, credited with a 5-9 record as a starting QB
- In 2021, elected a team captain
- In 2021, started the first 11 games, was inactive for games against Miami (December 5; neck injury), Los Angeles (December 12; neck injury) and Dallas (December 19; neck injury) and placed on Injured Reserve for the final three games of the season
- On September 16, 2021, set Giants single-game record for rushing yards by a QB (95) in a 30-29 road loss at Washington
- NFC Offensive Player of the Week after completing 28-of-40 (.700) passes for 402 yards and two TDs in 0T win at New Orleans on October 3, 2021; the Giants trailed, 21-10, midway through the 4th quarter before tying the game on a 54-yard TD pass from Jones to Saquon Barkley (6:52), two-point conversion rush by Jones and 48-yard FG by Graham Gano (0:31) and winning the game on Barkley's six-yard rush in 0T (4:54)
- On October 24, 2021, became the third QB in NFL history to recored 200+ passing yards, 25+ rushing yards and 15+ receiving yards, joining Cam Newton (twice) and Russell Wilson, in a 25-3 home win over Carolina
- In 2021, posted the second highest pass completion percentage (.643) in Giants history among qualifiers for the NFL passing title, trailing only Eli Manning's mark of .660 in 2018
- In 2021, posted an interception percentage of 1.9 to mark the fourth lowest single-season total in Giants history
- In 2021, credited with a 4-7 record as a starting QB
- In 2022, elected a team captain
- NFC Offensive Player of the Week after completing 19-of-30 (.633) passes for 202 yards and one TD while rushing 11 times for 107 yards and one TD in a 23-17 road win over Jacksonville on October 23, 2022
 Did not play in Week 17 (rest) as the Giants were locked into the
- No. 6 seed for the NFC playoffs
 On January 15, 2023, completed 24-of-35 (.686) passes for 301 yards
- with two TDs while rushing 17 times for 78 yards in a 31-24 road Wild Card win over Minnesota • In the victory over the Vikings, which marked the Giants' first postseason win since February 5, 2012 in Super Bowl XLVI (New
- postseason win since February 5, 2012 in Super Bowl XLVI (New York 21, New England 17), became the first player in NFL history to record 300+ passing yards, 2+ passing TDs and 70+ rushing yards in a playoff game
- In 2022, set franchise single-season records for pass completion percentage (.675), lowest INT percentage (1.06), rushing yards by a QB (708) and rushing TDs by a QB (7) while leading the NFL in lowest INT percentage
- In 2022, became the fourth QB in NFL history with 3,200+ passing yards, .650+completion percentage and 700+ rushing yards
- In 2022, credited with a 9-6-1 regular season record and 1-1 playoff record as starting QB
- On March 8, 2023, signed a four-year, \$160M contract with the New York Giants; deal included \$36M signing bonus, \$104M guaranteed, up to \$5M per year in playing time and playoff incentives, \$4M per year in individual achievement incentives, a \$500K bonus if he is on the roster on the fifth day of the 2026 league year and \$500K per year in workout bonuses

Career NFL Passing Statistics

> New York Giants (2019-22)

Year	G/GS	Cmp	Att	Pct.	Yards	TD	Int
2019	13/12	284	459	.619	3,027	24	12
2020	14/14	280	448	.625	2,943	11	10
2021	11/11	232	361	.643	2,428	10	7
2022	16/16	317	472	.672	3,205	15	5
Total	54/53	1,113	1,740	.640	11,603	60	34

Career NFL Rushing Statistics

> New York Giants (2019-22)

Year	G/GS	Att	Yards	Avg.	Long	TD	1st
2019	13/12	45	279	6.2	26	2	21
2020	14/14	65	423	6.5	80	1	17
2021	11/11	62	298	4.8	46	2	16
2022	16/16	120	708	5.9	25	7	57
Total	54/53	292	1,708	5.8	80	12	111

Marcus Jones		Ringgo	ld, Ga.	
2005				
Opponent	C-A	Yds	TD	Int
East Carolina	0-0	0	0	0
Virginia Tech	0-0	0	0	0
VMI	1-2	9	0	0
Virginia	0-0	0	0	0
Navy	0-0	0	0	0
Miami	0-2	0	0	0
Georgia Tech	0-0	0	0	0
Florida State	0-0	0	0	0
Wake Forest	1-2	-3	0	0
Clemson	0-0	0	0	0
North Carolina	0-1	0	0	1

2006

2000				
Opponent	C-A	Yds	TD	Int
Richmond ¹	2-6	11	0	0
Wake Forest		- DNP -		
Virginia Tech	6-8	71	0	0
Virginia	0-0	0	0	0
Alabama	0-0	0	0	0
Florida State	0-0	0	0	0
Miami	0-0	0	0	0
Vanderbilt	0-0	0	0	0
Navy	0-0	0	0	0
Boston College	0-0	0	0	0
Georgia Tech	0-0	0	0	0
North Carolina	0-0	0	0	0

Year	G/GS	Cmp	Att	Pct.	Yards	TD	Int
2005	11/0	2	7	.286	6	0	1
2006	11/1	8	14	.571	82	0	0
2007	12/0	0	0	.000	0	0	0
2008	12/0	0	0	.000	0	0	0
Total	46/1	10	21	.476	88	0	1

- Born November 24, 1986
- Jersey #6
- Lettered four seasons (2005-06-07-08)
- After seeing spot reserve duty at both OB and WR as a true freshman in 2005, started the season-opener on September 2, 2006, against Richmond at OB after incumbent starter Zack Asack was dismissed from school due to academic violation that summer; completed 2-of-6 (.333) passes for 11 yards in a 13-0 home loss; was replaced in the second quarter by true freshman Thaddeus Lewis
- Replaced in the starting lineup by Lewis in week two
- Pressed into action as a reserve in week three against No. 14 Virginia Tech when Lewis was forced to miss action due to head injury; completed 6-of-8 (.750) passes for 71 yards in a 36-0 road loss
- Played final two seasons at OLB, seeing action in all 24 games with 17 starting assignments
- Career rushing: 24-27 (1.13 avg.)
- Career receiving: 11-90 (8.18 avg.; 1 TD)
- Career defense: 79 tackles, 4.5 TFL, 1.0 sack, 3 PBUs, 1 FR & 1 INT
- Also started at WR (four games in 2005; two games in 2006) and LB (five games in 2007; 12 games in 2008)
- Lettered as an outfielder in baseball at Duke in 2009, playing in 17 games with six starting assignments while batting .269 (7-for-26) with three runs scored, one double, one triple and three RBI
- After graduating from Duke, transferred to Alabama A&M but waiver and appeal for immediate baseball eligibility (2010 season) were denied by the NCAA
- Signed free agent contract with the Baltimore Orioles in June, 2010
- Played seven games for the Gulf Coast League Orioles in 2010 and batted .227 (5-for-22) with three runs scored, four doubles and one RBI

Sonny Jurgensen 1954	W	ilmingto	n, N.C.	
Opponent	C-A	Yds	TD	Int
Pennsylvania	0-0	0	0	0
Tennessee	0-2	0	0	0
Purdue	4-6	40	0	0
Army	0-2	0	0	1
N.C. State	1-2	7	0	0
Georgia Tech	0-1	0	0	0
Navy	2-6	51	0	2
Wake Forest	3-3	83	1	0
South Carolina	1-2	15	0	0
North Carolina	1-3	16	0	0

1955

Opponent	C-A	Yds	TD	Int
N.C. State ¹	2-6	20	0	1
Tennessee ²	7-10	88	0	0
William & Mary ³	4-5	63	1	0
Ohio State ⁴	8-11	120	0	1
Pittsburgh ⁵	6-9	112	1	0
Georgia Tech		- DNP -		
Navy ⁶	0-6	0	0	2
South Carolina ⁷	4-6	57	0	0
Wake Forest ⁸	4-10	55	0	1
North Carolina ⁹	2-6	21	0	2

1956

C-A	Yds	TD	Int
2-9	20	0	1
4-6	52	1	0
	– DNP –		
5-6	93	0	0
0-2	0	0	0
1-1	7	1	0
2-4	41	0	0
11-21	121	0	3
0-4	0	0	0
3-6	46	0	2
	2-9 4-6 5-6 0-2 1-1 2-4 11-21 0-4	2-9 20 4-6 52 - DNP - 5-6 93 0-2 0 1-1 7 2-4 41 11-21 121 0-4 0	2-9 20 0 4-6 52 1

Year	G/GS	Cmp	Att	Pct.	Yards	TD	Int
1954	10/0	12	27	.444	212	1	3
1955	9/9	37	69	.536	536	2	7
1956	9/6	28	59	.475	380	2	6
Total	28/15	77	155	.497	1.128	5	16

- Born August 23, 1934
- Jersey #38 and #18
- Lettered three seasons (1954-55-56)
- No. 2 QB in 1954 behind Jerry Barger
- In Duke's 34-7 win over Nebraska in the Orange Bowl on January 1, 1955, threw one incomplete pass while rushing three times for nine yards
- In Duke's 20-14 win at No. 14 Ohio State on October 15, 1955, scored game-winning TD with 13:13 left in the fourth period on a 1-yard rush and then preserved the victory with a defensive INT on the game's final snap
- Duke's starting OB in 1955, but missed the Georgia Tech game on October 29 due to ankle injury
- Prior to the 1956 season, referred to by Duke head coach Bill Murray as the "best Split-T quarterback in the nation"
- As returning starter in 1956, suffered knee injury in week two against Virginia on September 29 and sat out the Tennessee game a week later
- Returned to action against SMU on October 13, coming off the bench to replace an ineffective Bob Brodhead late in the second quarter with Duke trailing, 6-0; guided a scoring drive that resulted in the go-ahead TD on the final play of the first half as well as one TD in the second half in the 14-6 home win
- Continued to play in reserve fashion against Pittsburgh (October 20) and N.C. State (October 27) before resuming starting role against Georgia Tech (November 3)
- Career rushing: 99-109 (1.10 avg.; 5 TDs)
- Career kickoff return: 5-121 (24.20 avg.)
- Career punt return: 10-31 (3.10 avg.)
- Career punting: 8-256 (32.00 avg.)
- Career defense: 10 INTs
- 1st team All-ACC, 1956
- HM All-America, 1956 (Associated Press)
- Matched school record by recording one interception in four consecutive games in 1954 (Tennessee, Purdue, Army & N.C. State)
- Represented Duke in the North-South Game

- Fourth round selection (43rd overall pick) of the Philadelphia Eagles in the 1957 NFL Draft
- Played 18 seasons with the Philadelphia Eagles (1957-63) and Washington Redskins (1964-74)
- Served as backup to Bobby Thompson (1957) and Hall of Famer Norm van Brocklin (1958-59-60) in Philadelphia before taking starting reins in 1961
- Traded on April 1, 1964 from Philadelphia to Washington in exchange for QB Norm Snead and CB Claude Crabb
- Captured five NFL passing titles (1961, 1962, 1966, 1967 & 1969)
- Led the NFL in passing TDs twice (1961 & 1967)
- Shares NFL record for longest pass completion with 99-yard effort to Gerry Allen on September 15, 1968, against the Chicago Bears
- Threw for 3,000+ yards in five seasons, 300+ yards in 25 games and 400+ yards in five games
- Rushed for 493 career yards and 15 TDs
- Five-time Pro Bowl selection (1961, 1964, 1966, 1967 & 1969)
- Two-time First Team All-Pro pick (1961 & 1969)
- Helped Philadelphia to the NFL championship in 1960
- Helped Washington to four playoff berths
- · Retired as the NFL's all-time leading passer
- Inducted into the North Carolina Sports Hall of Fame in 1971
- Inducted into the Duke Sports Hall of Fame on April 7, 1979
- Inducted into the Pro Football Hall of Fame on July 30, 1983
- Inducted into the Orange Bowl Hall of Honor in January, 2004
- \bullet Professional No. 9 jersey retired by Washington on January 8, 2023

Career NFL Passing Statistics

> Philadelphia Eagles (1957-63)

> Washington Redskins (1964-74)

			•,				
Year	G/GS	Cmp	Att	Pct.	Yards	TD	Int
1957	10/5	33	70	.471	470	5	8
1958	12/0	12	22	.545	259	0	1
1959	12/0	3	5	.600	27	1	0
1960	12/0	24	44	.545	486	5	1
1961	14/14	235	416	.565	3,723	32	24
1962	14/13	196	366	.536	3,261	22	26
1963	9/9	99	184	.538	1,413	11	13
1964	14/14	207	385	.538	2,934	24	13
1965	13/13	190	356	.534	2,367	15	16
1966	14/14	254	436	.583	3,209	28	19
1967	14/14	288	508	.567	3,747	31	16
1968	12/12	167	292	.572	1,980	17	11
1969	14/14	274	442	.620	3,102	22	15
1970	14/14	202	337	.599	2,354	23	10
1971	5/1	16	28	.571	107	0	2
1972	7/4	39	59	.661	633	2	4
1973	14/4	87	145	.600	904	6	5
1974	14/4	107	167	.641	1,185	11	5

Total 218/149 2,433 4,262 .571 32,224 255 189

Daniel Karlin	Providen	ce, R.I.		
2020				
Opponent	C-A	Yds	TD	Int
Notre Dame		- DNP -		
Boston College		- DNP -		
Virginia		- DNP -		
Virginia Tech		- DNP -		
Syracuse	0-0	0	0	0
N.C. State		- DNP -		
Charlotte		- DNP -		
North Carolina		- DNP -		
Georgia Tech		- DNP -		
Miami		- DNP -		
Florida State	0-0	0	0	0
Georgia Tech Miami	0-0	- DNP -	0	

Year	G/GS	Cmp	Att	Pct.	Yards	TD	Int
2020	2/0	0	0	.000	0	0	0
Total	2/0	0	0	.000	0	0	0

- Born January 11, 1999
- Jersey #0
- Lettered one season (2020)
- Collegiate debut came on October 10, 2020, in 38-24 road win over Syracuse
- On December 12, 2020, scored first career TD on one-yard rush in 56-35 road loss to Florida State
- Career rushing: 1-1 (1.00 avg.; 1 TD)

Chris Katrenick		Algonq	uin, III.	
2018				
Opponent	C-A	Yds	TD	Int
Army West Point		- DNP -		
Northwestern		- DNP -		
Baylor		- DNP -		
N.C. Central	5-12	54	1	0
Virginia Tech		- DNP -		
Georgia Tech		- DNP -		
Virginia		- DNP -		
Pittsburgh		- DNP -		
Miami		- DNP -		
North Carolina		- DNP -		
Clemson		- DNP -		
Wake Forest		- DNP -		
Temple	0-0	0	0	0

2019				
Opponent	C-A	Yds	TD	Int
Alabama		- DNP -		
North Carolina A&T	1-2	19	0	1
Middle Tennessee		- DNP -		
Virginia Tech	0-0	0	0	0
Pittsburgh		- DNP -		
Georgia Tech		- DNP -		
Virginia	2-4	30	1	0
North Carolina		- DNP -		
Notre Dame	0-3	0	0	0
Syracuse	0-4	0	0	0
Wake Forest		- DNP -		
Miami		- DNP -		

2020				
Opponent	C-A	Yds	TD	Int
Notre Dame		- DNP -		
Boston College		- DNP -		
Virginia	2-3	40	0	0
Virginia Tech		- DNP -		
Syracuse		- DNP -		
N.C. State		- DNP -		
Charlotte		- DNP -		
North Carolina		- DNP -		
Georgia Tech		- DNP -		
Miami		- DNP -		
Florida State		- DNP -		

Year	G/GS	Cmp	Att	Pct.	Yards	TD	Int
2018	2/0	5	12	.417	54	1	0
2019	5/0	3	13	.231	49	1	1
2020	1/0	2	3	.667	40	0	0
Total	8/0	10	28	.357	143	2	1

- Born August 30, 1998
- Jersey #15
- Redshirted in 2017
- No. 3 QB behind Daniel Jones & Quentin Harris in 2018
- Collegiate debut came on September 22, 2018, against N.C. Central; completed five-of-12 (.417) passes for 54 yards and one TD in a 55-13 home win
- No. 2 QB behind Quentin Harris in 2019
- No. 2 QB along with Gunnar Holmberg behind Chase Brice in 2020
- Departed the program on October 22, 2020
- Career rushing: 18-44 (2.44 avg.; 1 TD)
- Transferred to Eastern Illinois

David Kraft		Upper St. Clair, Pa.				
1972						
Opponent	C-A	Yds	TD	Int		
Alabama		- DNP -				
Washington		- DNP -				
Stanford		- DNP -				
Virginia	1-4	17	0	1		
N.C. State		- DNP -				
Clemson		- DNP -				
Maryland		- DNP -				
Navy		- DNP -				
Georgia Tech		- DNP -				
Wake Forest		- DNP -				
North Carolina		- DNP -				

Year	G/GS	Cmp	Att	Pct.	Yards	TD	Int
1972	1/0	1	4	.250	17	0	1
Total	1/0	1	4	.250	17	0	1

- Born January 20, 1953
- Jersey #7
- Played on the freshman team in 1970; completed 28-of-50 (.560)
- passes for 409 yards with four TDs
 Career rushing: 1-4 (4.00 avg.)

Dortch Langston			Goldsboi	o, N.C.
1957				
Opponent	C-A	Yds	TD	Int
South Carolina		- DNP -		
Virginia		- DNP -		
Maryland		- DNP -		
Rice		- DNP -		
Wake Forest	0-1	0	0	0
N.C. State		- DNP -		
Georgia Tech		- DNP -		
Navy		- DNP -		
Clemson		- DNP -		
North Carolina		- DNP -		

1958				
Opponent	C-A	Yds	TD	Int
South Carolina		– DNP –		
Virginia		– DNP –		
Illinois		– DNP –		
Baylor		– DNP –		
Notre Dame		– DNP –		
N.C. State		– DNP –		
Georgia Tech		– DNP –		
LSU		– DNP –		
Wake Forest	0-0	0	0	0
North Carolina		– DNP –		
more the day of the				

Year	G/GS	Cmp	Att	Pct.	Yards	TD	Int
1957	1/0	Ó	1	.000	0	0	0
1958	1/0	0	0	.000	0	0	0
Total	2/0	0	1	.000	0	0	0

- Born May 16, 1937
- Jersey #19
- Lettered one season (1958)

Riley Leonard Fairhope, Ala				
2021				
Opponent	C-A	Yds	TD	Int
Charlotte		- DNP -		
N.C. A&T	0-0	0	0	0
Northwestern		– DNP –		
Kansas		- DNP -		
North Carolina		- DNP -		
Georgia Tech		- DNP -		
Virginia	8-12	81	0	0
Wake Forest	2-6	45	0	0
Pittsburgh	6-13	63	1	1
Virginia Tech ¹	7-16	84	0	0
Louisville	13-13	99	0	0
Miami	1-2	9	0	0

Opponent	C-A	Yds	TD	Int
Temple	24-30	328	2	0
Northwestern	13-24	240	1	1
N.C. A&T	11-12	155	2	1_
Kansas	24-35	324	1	0
Virginia	18-24	129	1	0
Georgia Tech	20-42	136	1	1
North Carolina	20-31	245	1	1
Miami	13-25	136	1	0
Boston College	16-24	158	1	0
Virginia Tech	19-31	262	2	1
Pittsburgh	24-45	290	3	0
Wake Forest	29-41	391	4	1
UCF	19-28	173	0	0

Year	G/GS	Cmp	Att	Pct.	Yards	TD	Int
2021	7/1	37	62	.597	381	1	1
2022	13/13	250	392	.638	2,967	20	6
Total	20/14	287	454	.632	3.348	21	7

- Born September 13, 2002
- Jerseys #10 (2021) & #13 (2022-23)
- Lettered two seasons (2021-22)
- · Collegiate debut came on September 10, 2022, against North Carolina A&T; did not attempt a pass in a 45-17 home win
- First career start came against Virginia Tech on November 13, 2021; completed seven-of-16 (.438) passes for 84 yards while rushing 16 times for 30 yards in a 48-17 road loss
- On November 18, 2021 against Louisville, completed 13-of-13 (1.000) pass attempts for 99 yards while rushing seven times for 70 yards and 1 TD in a 62-22 home loss
- On August 28, 2022, named No. 1 QB over classmate Jordan Moore; Moore shifted to WR and finished with 60 receptions for 656 yards (10.93) and five TDs
- On October 15, 2022, registered the longest rush by a QB in school history with a 74-yard ground TD in a 38-35 home loss to North Carolina
- Most Valuable Player of the 2022 Military Bowl after completing 19-of-29 (.679) passes for 173 yards while rushing 10 times for 63 yards and two TDs in a 30-13 win over UCF on December XXX, 2022 at Navy-Marine Corps Stadium in Annapolis, Md.
- In 2022, set school single-season records for TD responsibility (33), most games with 1+ TD pass (12), TD-to-INT ratio (3.33:1) and pass completion-to-INT ratio (41.67:1); matched school single-season records for most wins by a starting QB (9), most TD passes of 20+ yards (11) and most games with 100+ passing yards (13)
- In 2022, ranked among the ACC leaders in total offensive yards per game (3rd: 282.0), pass attempts (3rd: 392), total points responsible for (3rd; 198), total points per game (t3rd; 6.0), pass completion percentage (4th; .638), passing yards per game (4th; 228.2), TD passes (5th; 20) and pass efficiency (5th; 141.11); nationally, ranked ranked 21st in total points responsible for, 22nd in rushing TDs, 27th in total points responsible for per game, 28th in total total offensive yards per game, 30th in total TDs, 40th in passing yards, 44th in pass completion percentage, 46th in passing TDs, 47th in pass completions per game and 47th in pass efficiency
- In 2022, joined Thomas Sirk (2015) as the only two QBs in school history to rushing for 600+ yards and pass for 2,500+ yards in a single season while posting the second highest single-season total for rushing TDs by a QB, trailing only Brandon Connette (14 in 2013) • In 2022, was one of two FBS QBs to post 20+ passing TDs and 13+ rushing TDs, joining Oregon's Bo Nix
- Duke MVP, 2022
- Duke captain, 2022
- Honorable mention All-ACC, 2022
- Academic All-ACC, 2022
- CSC Academic All-District, 2022
- MVP, Military Bowl, 2022
- Counselor, Manning Passing Academy, 2023
- Duke captain, 2023
- Career rushing: 171-872 (5.09 avg.; 15 TD)

Dave Lerps			oe, N.Y.
C-A	Yds	TD	Int
	- DNP -		
	- DNP -		
	- DNP -		
1-1	7	0	0
	- DNP -		
		- DNP DNP DNP - 1-1 7 - DNP DNP DNP DNP DNP DNP DNP DNP DNP -	- DNP DNP DNP - 1-1 7 0 - DNP DNP DNP DNP DNP DNP DNP DNP -

Opponent	C-A	Yds	TD	Int
South Carolina		- DNP -		
Wake Forest		- DNP -		
Tennessee		- DNP -		
Purdue		- DNP -		
Army		- DNP -		
N.C. State	0-1	0	0	0
Virginia	0-2	0	0	0
Navy		- DNP -		
Georgia Tech		- DNP -		
North Carolina	0-0	0	0	0

Year	G/GS	Cmp	Att	Pct.	Yards	TD	Int
1952	1/0	1	1	1.000	7	0	0
1953	3/0	0	3	.000	0	0	0
Total	4/0	1	4	.250	7	0	0

- Born June 28, 1931
- Jersey #39
- Lettered two seasons (1952-53)
- Not expected to play in 1953, but was invited by coach Bill Murray following an injury to QB Worth Lutz in week two against Wake Forest • Pressed into action against N.C. State on October 24, 1953, due to
- injuries to QBs Jerry Barger and Worth Lutz; played the majority of the second half in Duke's 31-0 home win, throwing one incomplete pass in the game; also returned one punt 75 yards for a TD
- Punted four times for 144 yards (36.0) in 1953
- Career rushing: 8-17 (2.13 avg.; 1 TD)
- Career punt return: 4-101 (25.25 avg.; 1 TD)
- Career punting: 4-144 (36.00 avg.)

Thaddeus Lewis	(Opa-Lock	ka, Fla.	
2006				
Opponent	C-A	Yds	TD	Int
Richmond	15-24	148	0	0
Wake Forest ¹	21-32	305	1	0
Virginia Tech ²	2-6	10	0	0
Virginia ³	11-25	121	0	3
Alabama ⁴	7-18	74	1	2
Florida State⁵	19-41	255	1	0
Miami ⁶	21-40	284	1	4
Vanderbilt ⁷	10-25	103	0	2
Navy ⁸	15-22	181	1	0
Boston College ⁹	20-40	131	0	2
Georgia Tech ¹⁰	19-32	237	2	1
North Carolina ¹¹	20-35	285	4	2

2007

C-A	Yds	TD	Int
14-28	148	1	3
14-30	137	1	1
19-23	246	3	0
23-36	428	4	1
18-27	241	2	0
21-47	291	4	2
13-24	119	1	1
16-30	198	1	1
15-26	160	1	1
12-29	122	1	0
16-33	121	0	0
18-27	219	2	0
	14-28 14-30 19-23 23-36 18-27 21-47 13-24 16-30 15-26 12-29 16-33	14-28 148 14-30 137 19-23 246 23-36 428 18-27 241 21-47 291 13-24 119 16-30 198 15-26 160 12-29 122 16-33 121	14-28 148 1 14-30 137 1 19-23 246 3 23-36 428 4 18-27 241 2 21-47 291 4 13-24 119 1 16-30 198 1 15-26 160 1 12-29 122 1 16-33 121 0

2008

Opponent	C-A	Yds	TD	Int		
James Madison ²⁴	17-28	141	2	0		
Northwestern ²⁵	24-42	256	0	0		
Navy ²⁶	25-35	317	3	0		
Virginia ²⁷	18-32	160	2	2		
Georgia Tech ²⁸	15-28	97	0	1		
Miami ²⁹	12-28	130	2	0		
Vanderbilt ³⁰	21-36	222	1	0		
Wake Forest ³¹	18-26	229	2	2		
N.C. State ³²	37-52	317	2	0		
Clemson ³³	3-5	24	0	0		
Virginia Tech		- DNP -				
North Carolina ³⁴	34-49	278	1	1		

2009

Opponent	C-A	Yds	TD	Int
Richmond ³⁵	34-55	350	2	0
Army ³⁶	5-16	60	1	0
Kansas ³⁷	16-27	184	0	2
N.C. Central ³⁸	17-25	189	2	0
Virginia Tech ³⁹	22-40	359	2	0
N.C. State ⁴⁰	40-50	459	5	0
Maryland ⁴¹	30-43	371	2	1
Virginia ⁴²	24-40	343	1	1
North Carolina ⁴³	16-33	113	0	1
Georgia Tech44	22-35	212	1	1
Miami ⁴⁵	20-37	303	1	1
Wake Forest ⁴⁶	28-48	387	3	1

Year	G/GS	Cmp	Att	Pct.	Yards	TD	Int
2006	12/11	180	340	.529	2,134	11	16
2007	12/12	199	360	.553	2,430	21	10
2008	11/11	224	361	.620	2,171	15	6
2009	12/12	274	449	.610	3,330	20	8
Total	47/46	877	1,510	.581	10,065	67	40

- Born November 19, 1987
- Jersev #9
- Lettered four seasons (2006-07-08-09)
- First career action came as a true freshman in September 2, 2006, season opener against Richmond; completed 15-of-24 (.625) passes for 148 yards in a 13-0 home loss
- First career start came in week two against Wake Forest on September 9, 2006; completed 21-of-32 (.656) passes for 305 yards and one TD in a 14-13 road loss
- In 2006, established then school single-season freshman records for pass completions (180), pass attempts (340), passing yards (2,134), total offensive yards (2,060), total offensive plays (439), pass efficiency (106.93), 100-yard passing games (10), 200-yard passing games (5), games with 20+ pass completions (4) and average yards per pass

attempt (6.28)

- Ranked fifth in the ACC in total offense (171.7 ypg) in 2006
- On September 15, 2007, led Duke to a 20-14 win over Northwestern by completing 19-of-23 (.826) passes for 246 yards and three TDs; completion percentage ranks fourth-best on school single-game chart while the pass efficiency rating of 215.49 is the sixth-highest in school history
- Equaled school single-game record for most TD passes by a combination (4 to Eron Riley) against Navy on September 22, 2007
- In 2007, set the then school single-season record for 100-yard passing games (12)
- ACC Offensive Back of the Week after completing 25-of-35 (.714) passes for 317 yards and three TDs against Navy on September 13, 2008, in a 41-31 home win
- Started 33 consecutive games before missing Virginia Tech (November 22, 2008) contest after suffering an ankle injury against Clemson (November 15, 2008)
- In 2008, set school single-season record for touchdown-tointerception ratio (2:50:1). Matched the ratio in 2009
- · Set school single-game record for pass attempts without an interception (55) against Richmond on September 5, 2009, and held the standard until Sean Renfree threw 59 passes without an interception against Miami on November 24, 2013
- ACC Offensive Back of the Week and Walter Camp Foundation National Player of the Week selection after completing 40-of-50 (.800) passes for 459 yards and five TDs while rushing for one TD against N.C. State on October 10, 2009, in 49-28 road win
- Set school single-game record for pass completions with 40 vs. N.C. State on October 10, 2009, and held the standard until Sean Renfree completed 41 passes against Boston College on September 17, 2011
- Matched school single-game record for touchdown responsibility (6 on 5 pass & 1 rush) against N.C. State on October 10, 2009
- Broke Ben Bennett's school career passing TD record (55) against N.C. State on October 10, 2009; finished career with 67
- ACC Offensive Back of the Week after completing 24-of-40 (.600) passes for 343 yards and one TD in a 28-17 road win over Virginia on October 31, 2009
- Broke Ben Bennett's school career passing record (9,614) against Miami on November 21, 2009; finished career with 10,065
- In final collegiate game against Wake Forest on November 28, 2009, became the second player in ACC history (N.C. State's Philip Rivers) and 60th player in NCAA history to surpass 10,000 passing yards
- · Ranked first in the ACC and 10th nationally in passing yards per game (277.5) in 2009
- Closed career holding or sharing 60+ school records
- HM Freshman All-America, 2006 (Sporting News)
- Academic All-ACC, 2007
- 2nd team All-ACC, 2008
- Finalist, Davey O'Brien Award, 2009
- 2nd team All-ACC, 2009
- Duke captain, 2009
- Career rushing: 350-(-78) (-0.23 avg.; 9 TDs)
- On February 6, 2010, participated in the fourth annual Texas vs. The Nation All-Star Challenge; completed 3-of-5 (.600) passes for 30 vards
- Participated in the 2010 NFL Scouting Combine in Indianapolis, Ind., from February 24-March 2, 2010
- Signed free agent contract with the NFL's St. Louis Rams on April 25, 2010; was waived on September 18, 2010
- Signed to the St. Louis Rams practice squad on September 21, 2010; signed free agent contract on January 4, 2011; was waived on September 3, 2011
- Claimed off of waivers by the Cleveland Browns on September 4, 2011; was waived on October 11, 2012; signed to the Browns' practice squad on October 13, 2012; elevated to active roster on December 24, 2012
- Made NFL debut as starting QB for the Browns on December 30, 2012 vs. Pittsburgh; completed 22-of-32 (.688) passes for 204 yards with 1 TD & 1 INT in a 24-10 road loss
- · Waived by the Cleveland Browns on May 23, 2013
- Claimed off waivers by the Detroit Lions on May 28, 2013
- Traded to the Buffalo Bills for LB Chris White on August 25, 2013
- Waived by the Buffalo Bills on August 31, 2013
- Signed to the Buffalo Bills practice squad on September 1, 2013; elevated to active roster on October 7, 2013, and named starting QB for October 13 game vs. Cincinnati Bengals
- · Made Buffalo Bills debut on October 13, 2013, vs. Cincinnati; completed 19-of-32 (.594) passes for 216 yards with 2 TDs while rushing 7 times for 17 yards and 1 TD in a 27-24 OT home loss
- Earned first career win as an NFL QB on October 20, 2013, vs. Miami; completed 21-of-32 (.656) passes for 202 yards with one INT while rushing five times for 13 yards in a 23-21 road win
- On October 27, 2013, in a 35-17 road loss at New Orleans, suffered injury (ribs) and missed the next game vs. Kansas City; named

backup to E.J. Manuel for November 10, 2013, game vs. Pittsburgh • Started the final two games of the regular season: on December 22, 2013, in a 19-0 home win over Miami, completed 15-of-25 (.600) passes for 193 yards and one INT; on December 29, 2013, in a 34-20 road loss to New England, completed 16-of-29 (.552) passes for 247 yards and one TD

- Waived by the Buffalo Bills on August 26, 2014
- Signed free agent contract with the Houston Texans on November 26, 2014
- Waived by the Houston Texans on March 9, 2015
- Signed free agent contract with the Cleveland Browns on March 12, 2015
- Waived by the Cleveland Browns on September 5, 2015
- Signed by the Philadelphia Eagles on September 21, 2015
- Signed by the San Francisco 49ers on March 10, 2016
- On August 14, 2016, suffered season-ending injury (knee) in preseason game against the Houston Texans
- On August 16, 2016, placed on injured reserve
- Signed by the Baltimore Ravens on August 14, 2017
- Waived by the Baltimore Ravens on September 1, 2017
- In January, 2018, joined the football staff at UCLA as an offensive
- On July 22, 2020, joined the staff of the Tampa Bay Buccaneers as part of the Bill Walsh Coaching Fellow program
- On February 7, 2021, helped the Tampa Bay Buccaneers to a 31-9 win over the Kansas City Chiefs in Super Bowl LV at Raymond James Stadium in Tampa, Fla.
- On March 5, 2021, named assistant wide receivers coach with the Tampa Bay Buccaneers
- On February 24, 2023, named quarterbacks coach with the Tampa **Bay Buccaneers**

Career NFL Passing Statistics

- > St. Louis Rams (2010-11)
- > Cleveland Browns (2011-12)
- > Detroit Lions (2013)
- > Buffalo Bills (2013-14)
- > Houston Texans (2014) > Cleveland Browns (2015)
- > Philadelphia Eagles (2015)
- > San Francisco 49ers (2016)

Year	G/GS	Cmp	Att	Pct.	Yards	TD	Int
2012 (CLE)	1/1	22	32	.688	204	1	1
2013 (BUF)	6/5	93	157	.592	1,092	4	3
Total	7/6	115	189	.608	1.296	5	4

Worth Lutz	Durhai	Durham, N.C.		
1951				
Opponent	C-A	Yds	TD	Int
South Carolina	0-0	0	0	0
Pittsburgh	0-0	0	0	0
Tennessee	0-0	0	0	0
N.C. State	0-0	0	0	0
Virginia Tech	0-0	0	0	0
Virginia	0-0	0	0	0
Georgia Tech	3-5	38	1	1
Wake Forest	5-7	76	1	0
William & Mary	0-5	0	0	2
North Carolina	3-6	16	0	1

1952

Opponent	C-A	Yds	TD	Int
Washington & Lee ¹	4-4	56	1	0
SMU ²	4-6	34	2	0
Tennessee ³	2-8	14	0	0
South Carolina ⁴	6-9	93	2	0
N.C. State ⁵	3-6	110	2	0
Virginia ⁶	4-11	31	1	0
Georgia Tech ⁷	3-10	45	0	1
Navy ⁸	6-7	88	0	0
Wake Forest ⁹	6-8	105	0	0
North Carolina ¹⁰	4-10	52	1	1

1953

Opponent	C-A	Yds	TD	Int
South Carolina ¹¹	9-14	101	0	1
Wake Forest ¹²	0-3	0	0	1
Tennessee	0-0	0	0	0
Purdue		– DNP –		
Army	6-19	94	0	1
N.C. State ¹³	0-0	0	0	0
Virginia		– DNP –		
Navy	1-6	8	0	0
Georgia Tech	0-0	0	0	0
North Carolina	0-2	0	0	0

1954

Opponent	C-A	Yds	TD	Int
Pennsylvania	0-0	0	0	0
Tennessee	0-0	0	0	0
Purdue	1-1	9	0	0
Army	0-0	0	0	0
N.C. State	0-0	0	0	0
Georgia Tech	0-0	0	0	0
Navy	0-0	0	0	0
Wake Forest	0-0	0	0	0
South Carolina	0-0	0	0	0
North Carolina	0-0	0	0	0

Year	G/GS	Cmp	Att	Pct.	Yards	TD	Int
1951	10/0	11	23	.478	130	2	4
1952	10/10	42	79	.532	627	9	2
1953	8/3	16	44	.364	203	0	3
1954	10/0	1	1	1.000	9	0	0
Total	38/13	70	1/17	176	969	11	0

- Born February 6, 1933
- Jersey #17
- Lettered four seasons (1951-52-53-54)
- Southern Conference Rookie of the Week after blocking one punt and recording one INT on defense against Tennessee on October 6, 1951, in a 26-0 road loss
- As a "surprise" starter at HB against No. 5 Georgia Tech on November 3, 1951, led unranked Duke to a 14-14 tie by rushing for one TD and throwing for one TD
- Led Duke with five INTs on defense in 1951
- Starting QB in 1952; received nod as returning starter Jerry Barger was sidelined due to injury; Barger missed the first three games of the season before returning for remainder of season as a reserve
- On September 26, 1952, against SMU, completed 4-of-6 (.667) passes for 34 yards and two TDs in a 14-7 road win; threw gamewinning 3-yard TD pass to Howard Pitt with five seconds remaining in the fourth period
- Suffered knee injury on October 3, 1953, against Tennessee; missed following week versus Purdue before returning to complete 6-of-19 (.316) passes for 94 yards with one INT while rushing for two TDs in Duke's 14-13 loss to Army on October 17
- Moved to fullback for the 1954 season, rushing 49 times for 172 yards and two TDs
- Southern Conference Freshman of the Year, 1951
- Finished 7th in the Southern Conference Player of the Year balloting, 1952
- All-Southern Conference, 1952
- Career rushing: 231-667 (2.89 avg.; 8 TDs)
- Career kickoff return: 14-156 (11.14 avg.)
- Career punt return: 11-80 (7.27 avg.)
- Career punting: 67-2,517 yards (37.57 avg.)
- · Career defense: 7 INTs

Jerry McGee	Elizabeth City			y, N.C
1958		37.1		
Opponent	C-A	Yds	TD	Int
South Carolina		– DNP –		
Virginia		– DNP –		
Illinois		– DNP –		
Baylor		– DNP –		
Notre Dame		– DNP –		
N.C. State		– DNP –		
Georgia Tech		– DNP –		
LSU		– DNP –		
Wake Forest	0-1	0	0	0
North Carolina		– DNP –		

1959

Opponent	C-A	Yds	TD	Int
South Carolina	0-1	0	0	0
Ohio State	0-0	0	0	0
Rice	0-0	0	0	0
Pittsburgh	0-0	0	0	0
Army	0-0	0	0	0
N.C. State	0-0	0	0	0
Georgia Tech	0-0	0	0	0
Clemson	0-0	0	0	0
Wake Forest	0-0	0	0	0
North Carolina	0-0	0	0	0

Year	G/GS	Cmp	Att	Pct.	Yards	TD	Int
1958	1/0	0	1	.000	0	0	0
1959	10/0	0	1	.000	0	0	0
1960	10/0	0	0	.000	0	0	0
Total	21/0	0	2	.000	0	0	0

- Born December 1, 1938
- Jersey #11
- Lettered two seasons (1959-60)
- Reserve QB in 1958; moved to fullback in 1959
- Rushed three times for 10 yards in Duke's 7-6 win over Arkansas in the Cotton Bowl on January 2, 1961
- Career rushing: 63-254 (4.03 avg.; 1 TD)
- Career receiving: 1-7 (7.0 avg.)
- Career kickoff return: 3-32 (10.67 avg.)
- Career defense: 2 INTs
- \bullet Served as the head coach at Edenton Holmes (N.C.) High School, winning two state championships
- Served assistant coaching stints at Kansas State, Southern Illinois, East Carolina and Duke
- Member of the North Carolina High School Athletic Association Hall of Fame, the National High School Hall of Fame, the National Interscholastic Administrators Association Hall of Fame and the North Carolina Sports Hall of Fame

		Danvi	lle, Va.
C-A	Yds	TD	Int
0-0	0	0	0
2-3	16	1	0
1-1	7	0	0
0-1	0	0	0
0-1	0	0	1
3-4	53	1	0
	- DNP -		
0-0	0	0	0
	- DNP -		
	- DNP -		
	0-0 2-3 1-1 0-1 0-1 3-4	0-0 0 2-3 16 1-1 7 0-1 0 0-1 0 3-4 53	C-A Yds TD 0-0 0 0 2-3 16 1 1-1 7 0 0-1 0 0 0-1 0 0 3-4 53 1 - DNP - 0 0 - DNP - 0 0

Opponent	C-A	Yds	TD	Int	
South Carolina		- DNP -			
Virginia	1-3	14	0	0	
Maryland	0-0	0	0	0	
Rice	– DNP –				
Wake Forest	0-3	0	0	0	
N.C. State	1-1	28	0	0	
Georgia Tech	0-0	0	0	0	
Navy	0-0	0	0	0	
Clemson	0-0	0	0	0	
North Carolina	0-0	0	0	0	

1958				
Opponent	C-A	Yds	TD	Int
South Carolina	0-0	0	0	0
Virginia	1-1	7	0	0
Illinois ¹	0-0	0	0	0
Baylor	0-0	0	0	0
Notre Dame	3-5	30	0	0
N.C. State	0-2	0	0	0
Georgia Tech	0-0	0	0	0
LSU	0-0	0	0	0
Wake Forest	1-2	9	0	0
North Carolina	1-2	8	0	0

Year	G/GS	Cmp	Att	Pct.	Yards	TD	Int
1956	7/0	6	10	.600	76	2	1
1957	8/0	2	7	.286	42	0	0
1958	10/1	6	12	.500	54	0	0
Total	25/1	14	29	.483	172	2	1

- Born January 27, 1937
- Jersey #16
- Lettered three seasons (1956-57-58)
- No. 2 QB in 1957 & 1958 behind Bob Brodhead
- Lone career start came on October 4, 1958, against Illinois; did not attempt a pass in the 15-13 home win
- In Duke's 48-21 loss to Oklahoma in the Orange Bowl on January 1, 1958, completed 1-of-3 (.333) passes for 33 yards
- Duke captain, 1958
- Career rushing: 60-140 (2.33 avg.; 3 TDs)
- Career kickoff return: 2-50 (25.00 avg.)
- Career punt return: 5-29 (5.80 avg.)
- Career punting: 17-496 (29.18 avg.)
- Career defense: 17 INTs

Jordan Moore Sykesville				
2021				
Opponent	C-A	Yds	TD	Int
Charlotte	0-0	0	0	0
N.C. A&T	1-4	-4	0	0
Northwestern	1-1	36	0	0
Kansas	0-0	0	0	0
North Carolina	0-0	0	0	0
Georgia Tech	0-0	0	0	0
Virginia	0-0	0	0	0
Wake Forest	0-0	0	0	0
Pittsburgh		- DNP -		
Virginia Tech	6-12	63	1	0
Louisville	1-2	0	0	0
Miami		- DNP -		

Year	G/GS	Cmp	Att	Pct.	Yards	TD	Int
2021	10/0	9	19	.474	95	1	0
2022	13/13	0	0	.000	0	0	0
Total	23/13	9	19	.474	95	1	0

- Born April 18, 2002
- Jersey #8
- Lettered two seasons (2021-22)
- Collegiate debut came on September 3, 2021, against Charlotte; rushed once for 38 yards (38.00) in a 31-28 road loss
- On November 13, 2021 against Virginia Tech, posted the 13thhighest single-game rushing yardage total by a QB in Duke history with 113 yards and one TD on 17 attempts in a 48-17 road loss; also completed six-of-12 (.500) pass attempts for 63 yards with one TD against the Hokies
- In spring and preseason, 2022, shared QB reps with Riley Leonard
 After Leonard was named the 2022 opening-week starter on August
 28. switched to WR
- In 2022, caught 60 passes for 656 yards and five TDs
- Career rushing: 48-254 (5.29 avg.; 3 TDs)
- Career receiving: 60-656 (10.93 avg., 5 TDs)

Bob Murray Woodmere,						
1954						
Opponent	C-A	Yds	TD	Int		
Pennsylvania	0-1	0	0	0		
Tennessee	– DNP –					
Purdue	- DNP -					
Army		- DNP -				
N.C. State	1-4	8	0	1		
Georgia Tech		- DNP -				
Navy	2-3	21	0	0		
Wake Forest		- DNP -				
South Carolina		- DNP -				
North Carolina	0-1	0	0	1		
1055						

1955						
Opponent	C-A	Yds	TD	Int		
N.C. State		- DNP -				
Tennessee		- DNP -				
William & Mary	1-2	7	0	0		
Ohio State	– DNP –					
Pittsburgh	0-1	0	0	0		
Georgia Tech	1-2	7	0	1		
Navy		- DNP -				
South Carolina	2-2	16	0	0		
Wake Forest		- DNP -				
North Carolina		- DNP -				

Year	G/GS	Cmp	Att	Pct.	Yards	TD	Int
1954	4/0	3	9	.333	29	0	2
1955	4/0	4	7	.571	30	0	1
Total	8/0	7	16	.438	59	0	3

- Born May 7, 1934
- Jersey #19
- Lettered two seasons (1954-55)
- Freshman team in 1952; did not see game action in 1953
- Third string QB in 1954 & 1955
- Career rushing: 9-27 (3.00 avg.; 1 TD)

Mike Muschamp 1985			
C-A	Yds	TD	Int
0-0	0	0	0
0-0	0	0	0
11-18	134	0	2
0-0	0	0	0
0-0	0	0	0
0-0	0	0	0
0-0	0	0	0
0-0	0	0	0
0-0	0	0	0
0-0	0	0	0
0-0	0	0	0
	0-0 0-0 11-18 0-0 0-0 0-0 0-0 0-0 0-0 0-0	C-A Yds 0-0 0 0-0 0 11-18 134 0-0 0 0-0 0 0-0 0 0-0 0 0-0 0 0-0 0 0-0 0 0-0 0 0-0 0	0-0 0 0 0 0-0 0 0 0 11-18 134 0 0-0 0 0 0 0-0 0 0 0 0-0 0 0 0 0-0 0 0 0 0-0 0 0 0 0-0 0 0 0 0-0 0 0 0

1986

Opponent	C-A	Yds	TD	Int
Northwestern	0-0	0	0	0
Georgia	0-0	0	0	0
Ohio	0-0	0	0	0
Virginia	0-0	0	0	0
Vanderbilt	0-0	0	0	0
Clemson	0-0	0	0	0
Maryland	0-0	0	0	0
Georgia Tech	0-0	0	0	0
Wake Forest	0-0	0	0	0
N.C. State	0-0	0	0	0
North Carolina	0-0	0	0	0

Year	G/GS	Cmp	Att	Pct.	Yards	TD	Int
1985	11/0	11	18	.611	134	0	2
1986	11/0	0	0	.000	0	0	0
Total	22/0	11	18	.611	134	0	2

- Born February 9, 1964
- Jersey #8
- Lettered two seasons (1985-86)
- Against Ohio on September 21, 1985, came off the bench in relief of starter Anthony Dilweg (who was starting in place of injured Steve Slayden) and rallied Duke from a 13-7 deficit to a 34-13 victory by completing 11-of-18 (.611) passes for 134 yards with two INTs
- Career rushing: 8-6 (0.75 avg.; 1 TD)

Roger Neighborgall 1973				Vienna, Va.	
Opponent	C-A	Yds	TD	Int	
Tennessee		- DNP -			
Washington		- DNP -			
Virginia		- DNP -			
Purdue		- DNP -			
Tulane		- DNP -			
Clemson	4-7	115	1	0	
Maryland ¹	9-19	143	1	1	
Georgia Tech		- DNP -			
Wake Forest	2-7	32	0	2	
N.C. State		- DNP -			
North Carolina	1-1	14	0	0	

1974				
Opponent	C-A	Yds	TD	Int
N.C. State ²	2-9	30	0	0
South Carolina		– DNP –		
Virginia		- DNP -		
Purdue		– DNP –		
Army		- DNP -		
Clemson		- DNP -		
Florida	0-7	0	0	2
Georgia Tech		- DNP -		
Wake Forest		– DNP –		
Maryland		– DNP –		

Year	G/GS	Cmp	Att	Pct.	Yards	TD	Int
1973	4/1	16	34	.471	304	2	3
1974	2/1	2	16	.125	30	0	2
Total	6/2	18	50	.360	334	2	5

– DNP –

- Born February 6, 1954
- Jersey #5

North Carolina

- Lettered two seasons (1973-74)
- Moved to wide receiver for senior season (1975)
- Career rushing: 17-(-44) (-2.59 avg.)

••			
C-A	Yds	TD	Int
0-0	0	0	0
0-0	0	0	0
0-0	0	0	0
0-1	0	0	1
0-0	0	0	0
0-0	0	0	0
0-0	0	0	0
0-0	0	0	0
0-0	0	0	0
0-0	0	0	0
0-0	0	0	0
	0-0 0-0 0-1 0-0 0-0 0-0 0-0 0-0	0-0 0 0-0 0 0-0 0 0-1 0 0-0 0 0-0 0 0-0 0 0-0 0 0-0 0 0-0 0	0-0 0 0 0-0 0 0 0-0 0 0 0-1 0 0 0-0 0 0 0-0 0 0 0-0 0 0 0-0 0 0 0-0 0 0 0-0 0 0

Opponent	C-A	Yds	TD	Int
East Carolina	0-0	0	0	0
Michigan	0-0	0	0	0
Virginia	2-6	42	0	0
Navy	0-1	0	0	1
South Carolina	0-0	0	0	0
Clemson	0-0	0	0	0
Maryland	0-0	0	0	0
Georgia Tech	0-0	0	0	0
Wake Forest	1-1	10	0	0
N.C. State	0-0	0	0	0
North Carolina	0-0	0	0	0

Year	G/GS	Cmp	Att	Pct.	Yards	TD	Int
1976	11/0	0	1	.000	0	0	1
1977	11/0	3	8	.375	52	0	1
Total	22/0	3	9	333	52	0	

- Born April 19, 1956
- Jersey #4
- Lettered two seasons (1976-77)
- Played on the JV team in 1974, completing 30-of-51 (.588) passes for 489 yards and four TDs
- Reserve QB and holder for placement kicks
- Career rushing: 3-10 (3.33 avg.)

Todd Orvald			Wynco	te, Pa.
1964				
Opponent	C-A	Yds	TD	Int
South Carolina		- DNP -		
Virginia	0-2	0	0	0
Maryland		- DNP -		
N.C. State		- DNP -		
Army		- DNP -		
Georgia Tech		- DNP -		
Wake Forest		- DNP -		
Navy		- DNP -		
North Carolina		- DNP -		
Tulane		- DNP -		

1	9	6	5

Opponent	C-A	Yds	TD	Int				
Virginia	0-0	0	0	0				
South Carolina	1-2	25	0	0				
Rice	2-4	19	0	0				
Pittsburgh	0-0	0	0	0				
Clemson		- DNP -						
Illinois	6-9	80	0	1				
Georgia Tech ¹	17-27	237	3	3				
N.C. State ²	12-25	125	0	3				
Wake Forest ³	8-11	151	3	0				
North Carolina⁴	16-25	197	1	0				

1966

Opponent	C-A	Yds	TD	Int			
West Virginia⁵	3-9	23	0	0			
Pittsburgh	5-8	41	0	1			
Virginia ⁶	4-12	57	0	1			
Maryland ⁷	2-5	25	0	0			
Clemson	– DNP –						
N.C. State		– DNP –					
Georgia Tech		– DNP –					
Navy		– DNP –					
Notre Dame	3-12	27	0	1			
North Carolina	- DNP -						

Year	G/GS	Cmp	Att	Pct.	Yards	TD	Int
1964	1/0	0	2	.000	0	0	0
1965	9/4	62	103	.602	834	7	7
1966	5/3	17	46	.370	173	0	3
Total	15/7	79	151	.523	1.007	7	10

- Born January 1, 1945
- Jersey #19
- Lettered two seasons (1965-66)
- Moved into the starting lineup in week seven of the 1965 season when starter Scotty Glacken suffered an injury against Illinois
- First career start came on October 30, 1965, against Georgia Tech; completed 17-of-27 (.630) passes for 237 yards with three TDs and three INTs in a 35-23 road loss
- Over the final four games of the year, completed 53-of-88 (.602) passes for 710 yards with six TDs and six INTs
- Led the ACC in TD passes (7) and pass completion percentage (.602) in 1965
- Started three of the first four games in 1966
- Career rushing: 88-105 (1.19 avg.; 1 TD)

Joe Pickens			Brookly	n, Ohio		
1993						
Opponent	C-A	Yds	TD	Int		
Florida State ¹	6-21	53	0	1		
Rutgers	- DNP -					
Army		– DNP –				
Virginia	11-21	79	0	2		
Tennessee	8-19	126	1	1		
Clemson		– DNP –				
Maryland ²	4-16	59	0	0		
Wake Forest		– DNP –				
Georgia Tech	6-10	96	1	1		
N.C. State		– DNP –				
North Carolina		– DNP –				

1994

1777							
Opponent	C-A	Yds	TD	Int			
Maryland	1-1	16	0	0			
East Carolina	– DNP –						
Army	4-7	97	1	1			
Georgia Tech	– DNP –						
Navy	1-2	2	0	0			
Clemson		– DNP –					
Wake Forest	2-2	49	1	0			
Florida State	3-6	12	0	0			
Virginia	0-0	0	0	0			
N.C. State		- DNP -					
North Carolina		- DNP -					

Year	G/GS	Cmp	Att	Pct.	Yards	TD	Int
1993	5/2	35	87	.402	413	2	5
1994	6/0	11	18	.611	176	2	1
Total	11/2	46	105	.438	589	4	6

- Born February 11, 1972
- Jersey #13
- Lettered two seasons (1993-94)
- Member of the football program at Ohio State in 1990-91
- Redshirted in 1990
- In 1991, played in three games and completed 1-of-5 (.200) passes for 34 yards
- Academic All-Big Ten selection in 1991
- Transferred to Duke and sat out the 1992 season per NCAA regulations
- First career start came on September 4, 1993, against No. 1 Florida State; completed 6-of-21 (.286) passes for 53 yards with one INT in a 45-7 home loss
- Career rushing 15-56 (3.73 avg.; 1 TD)

Steve Prince				oe, III.
1990				
Opponent	C-A	Yds	TD	Int
South Carolina	0-0	0	0	0
Northwestern	0-0	0	0	0
Virginia	3-4	35	0	1
Clemson	0-0	0	0	0
Army	0-0	0	0	0
Western Carolina	1-2	20	0	1
Maryland	0-0	0	0	0
Georgia Tech	0-0	0	0	0
Wake Forest	0-1	0	0	0
N.C. State	0-0	0	0	0
North Carolina	0-0	0	0	0

1991

1771				
Opponent	C-A	Yds	TD	Int
South Carolina	0-0	0	0	0
Rutgers	0-0	0	0	0
Colgate	1-2	13	0	0
Virginia	3-6	59	0	1
Vanderbilt	1-1	4	0	0
Maryland	0-0	0	0	0
Georgia Tech	0-3	0	0	0
Wake Forest	0-0	0	0	0
N.C. State	0-0	0	0	0
North Carolina	0-0	0	0	0
Clemson	0-0	0	0	0

1992

1776							
Oppone	nt		C-A		Yds	TD	Int
Florida S	State ¹		4-10		54	0	1
Vanderb	ilt²		21-37		241	1	4
Rice ³			9-18		77	1	0
Virginia ⁴			7-15		59	0	1
East Car	olina			- DI	(P –		
Clemson			2-4		39	0	0
Marylan	d		7-12		127	0	0
Georgia	Tech			- DI	(P –		
Wake For	rest		8-24		98	0	0
N.C. Stat	e		9-23		127	1	2
North Ca	arolina⁵		23-40		268	4	1
Year	G/GS	Cmp	Att	Pct.	Yards	TD	Int
1989	11/0	0	0	.000	0	0	0
1990	11/0	4	7	.571	55	0	2
1991	11/0	5	12	.417	76	0	1

• Born November 5, 1970

9/5

42/5

• Jersey #11

1992

Total

• Lettered four seasons (1989-90-91-92)

90

99

- Served as the holder for placement kicks in all four seasons
- After seeing limited action as a reserve for three years, first career start came in the 1992 season-opener on September 5 against No.
 4 Florida State; completed 4-of-10 (.400) passes for 54 yards with one INT in a 48-21 road loss; was removed from the game due to head and ankle injuries

183

202 .490

.492

1,090

1,221

- Started the first four games of the 1992 season before being replaced in the lineup by redshirt freshman Spence Fischer
- Started season finale against North Carolina on November 21, 1992; completed 23-of-40 (.575) passes for 268 yards with four TDs and one INT in a 31-28 home loss
- Career rushing: 36-(-13) (-0.36 avg.; 1 TD)
- Career punting: 2-86 (43.00 avg.)

Matt Rader				Yardley, Pa.	
1996					
Opponent	C-A	Yds	TD	Int	
Florida State	6-12	40	0	0	
Northwestern ¹	27-46	289	1	2	
Army	13-20	118	1	1	
Georgia Tech ²	13-26	144	1	1	
Navy	6-11	111	2	1	
Clemson ³	15-25	165	0	1	
Maryland		- DNP -			
Virginia⁴	5-10	38	0	0	
N.C. State		- DNP -			
Wake Forest		- DNP -			
North Carolina		- DNP -			

Year	G/GS	Cmp	Att	Pct.	Yards	TD	Int
1996	7/4	85	150	.567	905	5	6
Total	7/4	85	150	.567	905	5	6

- Born September 27, 1975
- Jersev #17
- Lettered one season (1996)
- Redshirted in 1994
- Did not see game action in 1995
- First career start came against Northwestern on September 14. 1996; completed 27-of-46 (.587) passes for 289 yards with one TD and two INTs in a 38-13 home loss
- Career rushing: 51-(-6) (-0.12 avg.; 1 TD)
- Career punting: 3-119 (39.67 avg.)
- Following the 1996 season, was asked to move to LB by head coach Fred Goldsmith, but instead transferred to the University of Pennsylvania (enrolled in January, 1997)
- Played two seasons at Penn (1997-98)
- In 1997, completed 164-of-289 (.567) passes for 1,832 yards with five TDs and 11 INTs
- In 1998, helped Penn to Ivy League championship; completed 172-of-279 (.616) passes for 2.026 vards with 15 TDs and eight INTs
- · Finished career ranking among Penn's all-time leaders in pass completions (4th; 336), passing yards (5th; 3,858) and passing TDs (9th; 20)
- 2nd team All-Ivy League, 1998
- 2nd team GTE Academic All-District, 1998
- NCAA Postgraduate scholarship recipient, 1998

Walt Rappold			Beckley	, W.Va.
1959				
Opponent	C-A	Yds	TD	Int
South Carolina		- DNP -		
Ohio State		– DNP –		
Rice		- DNP -		
Pittsburgh		– DNP –		
Army ¹		- DNP -		
N.C. State ²		- DNP -		
Georgia Tech		– DNP –		
Clemson ³		- DNP -		
Wake Forest		– DNP –		
North Carolina	0-0	0	0	0
1960				
Opponent	C-A	Yds	TD	Int
South Carolina	4-7	44	0	0
Maryland	3-5	28	0	1
Michigan	5-9	27	0	0
N.C. State	7-13	67	0	0
Clemson	2-3	16	0	0
Georgia Tech	6-6	72	0	0
Navy	0-4	0	0	1

1961	
A	

UCLA

Wake Forest

North Carolina

1701				
Opponent	C-A	Yds	TD	Int
South Carolina ¹	6-11	68	0	1
Virginia ²	2-2	77	1	0
Wake Forest ³	8-15	109	2	0
Georgia Tech⁴	0-2	0	0	1
Clemson ⁵	7-10	112	1	0
N.C. State ⁶	2-5	21	0	1
Michigan ⁷	4-9	52	0	1
Navy ⁸	6-10	157	1	0
North Carolina ⁹	7-13	61	0	1
Notre Dame ¹⁰	12-19	173	2	0

1-1 4-8

1-4

45

1962				
Opponent	C-A	Yds	TD	Int
Southern California ¹¹	2-10	25	0	4
South Carolina ¹²	3-8	59	0	2
Florida ¹³	9-18	121	0	1
California ¹⁴	5-12	36	0	1
Clemson ¹⁵	4-5	53	0	0
N.C. State ¹⁶	12-17	134	2	1
Georgia Tech ¹⁷	8-17	138	0	1
Maryland ¹⁸	6-12	65	0	1
Wake Forest ¹⁹	4-7	16	0	0
North Carolina ²⁰	6-8	57	0	0

Year	G/GS	Cmp	Att	Pct.	Yards	TD	Int
1959	1/0	0	0	.000	0	0	0
1960	10/0	33	60	.550	359	3	5
1961	10/10	54	96	.563	830	7	5
1962	10/10	57	113	.504	696	2	11
Total	31/20	144	269	.535	1,885	12	21

- Born September 4, 1939
- Jersev #17
- Lettered three seasons (1960-61-62)
- In Duke's 7-6 win over Arkansas in the Cotton Bowl on January 2, 1961, threw an INT on his only pass attempt
- Started 20 consecutive games in 1961 & 1962
- First career start came in the season-opener on September 23. 1961, against South Carolina; completed six-of-11 (.545) passes for 68 yards with one INT in a 7-6 road win; engineered game-winning drive that resulted in a three-yard run by Dave Burch with 2:00 left in the fourth period
- Against Navy on November 11, 1961, completed six-of-10 (.600) passes for 157 yards with one TD (77 yards to Jay Wilkinson) and rushed five times for 67 yards and one TD (45 yards)
- On November 18, 1961, against North Carolina, directed gamewinning drive that resulted in a 39-yard field goal by William Reynolds with two seconds remaining in the fourth period in a 6-3 home win
- In 1961, led the ACC in yards per play (7.2) and pass (8.6)
- On October 6, 1962, completed nine-of-18 (.500) passes for 121 yards with one INT as Duke erased a 21-0 halftime deficit to defeat Florida, 28-21
- On October 27, 1962, completed 12-of-17 (.706) passes for 134 yards with two TDs and one INT against N.C. State in a 21-14 road win; threw game-winning 15-yard TD pass to TE Stan Crisson with 1:20 left in the fourth period
- On November 24, 1962, completed 6-of-8 (.750) passes for 57 yards against North Carolina in a 16-14 road win; directed game-winning drive that resulted in a 20-yard field goal by William Reynolds with 46 seconds left in the game
- 2nd team All-ACC, 1961
- Career rushing: 107-293 (2.74 avg.; 6 TDs)
- Career kickoff return: 1-15 (15.00 avg.)
- Career punt return: 2-14 (7.00 avg.)
- Career defense: 3 INTs
- Selected in the ninth round (121st overall pick) of the 1962 NFL Draft by the Baltimore Colts
- Selected in the 26th round of the 1962 AFL Draft by the Dallas Texans

		Atlan	ta, Ga.
C-A	Yds	TD	Int
28-39	341	2	3
18-27	295	4	1
32-45	182	0	2
11-22	149	1	0
24-43	262	2	5
18-29	270	3	1
20-32	308	3	0
23-37	228	0	2
	– DNP –		
	– DNP –		
	– DNP –		
	28-39 18-27 32-45 11-22 24-43 18-29 20-32 23-37	28-39 341 18-27 295 32-45 182 11-22 149 24-43 262 18-29 270 20-32 308	C-A Yds TD 28-39 341 2 18-27 295 4 32-45 182 0 11-22 149 1 24-43 262 2 18-29 270 3 20-32 308 3 23-37 228 0 - DNP - - DNP - - DNP - - DNP -

Opponent	C-A	Yds	TD	Int
South Carolina⁴	11-25	121	0	2
Northwestern ⁵	8-10	87	0	0
Virginia		- DNP -		
Clemson		- DNP -		
Army	12-20	177	1	1
Western Carolina ⁶	12-16	197	3	0
Maryland ⁷	16-21	208	2	0
Georgia Tech ⁸	19-32	220	1	1
Wake Forest ⁹	13-23	164	1	1
N.C. State ¹⁰	9-17	73	0	0
North Carolina		- DNP -		

Year	G/GS	Cmp	Att	Pct.	Yards	TD	Int
1989	8/8	174	274	.635	2,035	15	14
1990	8/7	100	164	.610	1,247	8	5
Total	16/15	274	438	.626	3,282	23	19

- Born January 17, 1968
- Jersev #14
- Lettered two seasons (1989-90)
- Member of the football program at Alabama in 1986-87
- Redshirted in 1986
- In 1987, played in three games against Southwestern Louisiana, Tennessee and Notre Dame; completed 7-of-13 (.538) passes for 40 vards with one INT
- Top outing came in No. 10 Alabama's 37-6 road loss to No. 7 Notre Dame on November 14, 1987; completed 6-of-12 (.500) passes for 33 yards while rushing for 20 yards
- Transferred to Duke and sat out the 1988 season per NCAA regulations
- Earned starting slot in 1989 preseason camp
- First career start came on September 2, 1989, against South Carolina in the season-opener; completed 28-of-39 (.718) passes for 341 yards with two TDs and three INTs in a 27-21 road loss
- On September 30, 1989, against No. 7 Clemson, completed 24-of-43 (.558) passes for 262 yards with two TDs and five INTs as Duke upset the Tigers, 21-17; threw game-winning seven-yard TD pass to Chris Brown with 3:18 remaining in the fourth quarter
- Started the first eight games of the 1989 season before suffering shoulder injury against Georgia Tech on October 28
- Prior to the injury, was leading the ACC in passing (262.0 vpg)
- · Missed the final three regular season games, but returned to start the All American Bowl against No. 24 Texas Tech on December 28, 1989; completed seven-of-11 (.636) passes for 69 yards with one INT while rushing three times for 19 yards in the 49-21 loss in Birmingham, Ala.
- Named Duke's starting QB for the 1990 season
- In week two against Northwestern on September 8, 1990, suffered pinched nerve and missed the next two games (Virginia & Clemson)
- Returned to action in week five against Army on October 6, 1990; completed 12-of-20 (.600) passes for 177 yards with one TD and one INT as Duke rallied from a 16-3 deficit in the fourth quarter for a 17-16 road win
- Started five straight games before suffering a back injury against N.C. State on November 10; would miss the season finale against North Carolina one week later
- Academic All-ACC selection, 1989
- Academic All-ACC selection, 1990
- Career rushing: 116-184 (1.59 avg.; 1 TD)
- Career receiving: 1-39 (39.00 avg.)
- Career punting: 2-31 (15.50 avg.)
- Participated in the Senior Bowl and Blue-Gray Football Classic

Sean Kentree			Scottsdal	e, Ariz.
2009				
Opponent	C-A	Yds	TD	Int
Richmond		- DNP -		
Army	7-8	106	2	0
Kansas	14-23	115	1	0
N.C. Central	8-12	65	1	1
Virginia Tech		- DNP -		
N.C. State		- DNP -		
Maryland		- DNP -		
Virginia		- DNP -		
North Carolina	0-1	0	0	1
Georgia Tech	5-6	44	0	0
Miami		- DNP -		
Wake Forest		- DNP -		

2010

--- D---f---

Opponent	C-A	Yds	TD	Int
Elon ¹	31-39	350	2	0
Wake Forest ²	28-44	358	4	3
Alabama ³	17-37	144	1	1
Army ⁴	17-30	261	2	3
Maryland ⁵	28-56	351	1	2
Miami	18-38	157	0	5
Virginia Tech ⁶	12-32	116	0	1
Navy ⁷	28-30	314	1	0
Virginia ⁸	17-29	219	1	0
Boston College ⁹	35-49	285	0	0
Georgia Tech ¹⁰	30-41	334	1	0
North Carolina ¹¹	24-39	242	1	2

2011

Opponent	C-A	Yds	TD	Int
Richmond ¹²	23-33	201	0	0
Stanford ¹³	19-27	179	0	0
Boston College ¹⁴	41-53	368	2	1
Tulane ¹⁵	21-30	278	1	1
FIU ¹⁶	28-43	335	2	0
Florida State ¹⁷	26-43	226	1	1
Wake Forest ¹⁸	28-45	213	0	1
Virginia Tech ¹⁹	17-35	204	0	3
Miami ²⁰	19-25	181	1	1
Virginia ²¹	21-38	303	1	1
Georgia Tech ²²	26-42	250	4	1
North Carolina ²³	13-20	153	2	1

2012

Opponent	C-A	Yds	TD	Int
FIU ²⁴	21-30	290	2	1
Stanford ²⁵	28-40	200	0	2
N.C. Central ²⁶	24-33	274	3	0
Memphis ²⁷	26-37	314	4	1
Wake Forest ²⁸	22-28	204	0	1
Virginia		- DNP -		
Virginia Tech ²⁹	20-33	235	1	1
North Carolina ³⁰	23-36	276	1	1
Florida State ³¹	13-21	92	0	0
Clemson ³²	23-39	240	1	0
Georgia Tech ³³	24-36	198	2	1
Miami ³⁴	36-59	432	4	0
Cincinnati ³⁵	37-49	358	1	2

Year	G/GS	Cmp	Att	Pct.	Yards	TD	Int
2009	5/0	34	50	.680	330	4	2
2010	12/11	285	464	.614	3,131	14	17
2011	12/12	282	434	.650	2,891	14	11
2012	12/12	297	441	.673	3,113	19	10
Total	41/35	898	1 389	647	9 465	51	40

- Born April 28, 1990
- Jersev #19
- Lettered four seasons (2009-10-11-12)
- Redshirted in 2008
- Served as the No. 2 QB behind Thaddeus Lewis in 2009
- · Came off the bench to lead Duke to a 35-19 come-from-behind victory at Army in first collegiate action on September 12, 2009; completed 7-of-8 (.875) passes for 106 yards and two TDs including a 17-yard toss to TE Brett Huffman on first pass attempt
- Suffered torn ACL on November 14, 2009, against Georgia Tech and underwent surgery on November 23, 2009
- First career start came on September 4, 2010, against Elon in the

season-opener; completed 31-of-39 (.795) passes for 350 yards with two TDs in a 41-27 home win

- Set school single-game record for pass attempts by a reserve (38) against Miami on October 16, 2010
- · Set school single-game record for pass completion percentage (.933) by completing 28-of-30 passes against Navy on October 30, 2010: in the same game, equaled the school record for consecutive pass completions with 16 (D. Bryant vs. N.C. State, 2000)
- Had 173 consecutive pass attempts without an INT over weeks 8-12 in the 2010 season, the then second-longest streak in school history
- In 2010, ranked among the ACC leaders in pass completions per game (1st; 23.75), total offensive yards per game (2nd; 257.0), passing yards per game (3rd; 260.9), touchdown passes (6th; 14) and passing efficiency (7th; 120.73); nationally, ranked 10th in pass completions per game, 21st in passing yards per game and tied for 33rd in passing efficiency
- In 2010, 2011 & 2012, matched then school single-season record for most 100-yard passing games (12)
- Set school single-game record for pass completions (41) against Boston College on September 17, 2011
- ACC Offensive Back of the Week after completing 28-of-43 (.651) passes for 335 yards and two TDs in a 31-27 road win over FIU on October 1, 2011
- In 2011, set school single-season record for pass completion percentage (.650); in 2012, broke own school single-season record for pass completion percentage (.673)
- In 2011, ranked among the ACC leaders in pass completions per game (1st; 23.50), passing yards per game (2nd; 240.9), total offensive vards per game (3rd: 236.1) and passing efficiency (126.51): nationally, ranked 19th in pass completions per game, 26th in pass completion percentage (.650) and 29th in passing yards per game
- Suffered arm injury on September 29, 2012, against Wake Forest and missed the following week's game versus Virginia
- ACC Offensive Back of the Week pick after completing 23-of-36 (.639) passes for 276 yards with one TD in a 33-30 home win over North Carolina on October 20, 2012; against the Tar Heels, engineered game-winning, 14-play, 87-yard scoring drive in the final 3:12 of the fourth quarter for a 5-yard TD pass to Jamison Crowder on 4th-and-2 with 13 seconds remaining; on the drive, hit on 8-of-11 passes for 78 vards while converting three 3rd down chances
- Suffered head injury on October 27, 2012, at No. 11 Florida State; missed the second half of action in a 48-7 road loss
- ACC Offensive Back of the Week pick after completing 36-of-59 (.610) passes for 432 yards with 4 TDs in a 52-45 home loss to Miami on November 24, 2012; set school record for most pass attempts without an interception; matched school record for TD passes in a half with 4 (2nd half)
- Set school and ACC record while matching NCAA standard for longest pass completion with 99-yard TD toss to Jamison Crowder vs. Miami on November 24, 2012
- In Belk Bowl on December 27, 2012, completed 37-of-49 (.755) passes for 358 yards with 1 TD & 2 INTs in 48-34 loss to Cincinnati; established Belk Bowl records for pass attempts, pass completions
- Suffered injury on December 27, 2012, in 48-34 loss to Cincinnati in Belk Bowl; underwent surgery to repair torn right pectoralis major muscle on December 28, 2012
- In 2012, ranked among the ACC leaders in pass completions per game (2nd; 24.75), passing yards per game (5th; 259.4), passing efficiency (5th; 136.3) and total offensive yards per game (7th; 255.2) and; nationally, ranked 14th in pass completions per game, 30th in passing yards per game and 33rd in total passing yardage (3.113)
- Engineered four fourth guarter, game-winning scoring drives against Virginia (2010), Boston College (2011), FIU (2011) & North
- · Finished career holding or sharing 25 school records including career standards for pass completions, pass completions per game (21.90), pass completion percentage, total offensive yards per game (226.78), passing yards per game (230.85), most games with 4+ touchdown passes (4), most games with 200+ passing yards (28), most games with 300+ passing yards (11; tied with Thaddeus Lewis), most touchdown passes of 50+ yards (10), most games with 20+ pass completions (26), most games with 30+ pass completions (6), most consecutive games with 10+ pass completions (36) and most seasons with 3,000+ passing yards (2; tied with Ben Bennett)
- Finished career among the ACC all-time leaders in pass completions (3rd), 300-yard passing games (t4th), pass completion percentage (6th) and passing yardage (7th)
- Duke MVP, 2010
- Academic All-ACC, 2010
- Duke captain, 2011
- · Academic All-ACC, 2011
- Counselor, Manning Passing Academy, 2011
- Duke captain, 2012

- Duke MVP, 2012
- Academic All-ACC, 2012
- Capital One Academic All-District III, 2012
- Recipient, National Football Foundation Scholar-Athlete Award, 2012
- Recipient, Pop Warner National College Football Award, 2012
- Recipient, ACC Jim Tatum Award, 2012
- Finalist, NFF William V. Campbell Trophy, 2012
- Finalist, Senior CLASS Award, 2012
- Member, AFCA Good Works Team, 2012
- Counselor, Manning Passing Academy, 2012
- Career rushing: 152-(-142) (-0.93 avg.; 9 TD)
- Invited to participate in the East-West Shrine Game on January 19, 2013, in Tampa, Fla., but did not play due to injury
- Participated in the NFL Combine on February 20-26, 2013, in In-
- dianapolis, Ind., but did not perform physical activities due to injury • Seventh round selection (249th overall pick) of the Atlanta Falcons in the 2013 NFL Draft (April 27, 2013)
- Suffered shoulder injury in preseason home 20-16 home loss to Jacksonville on August 29, 2013
- On August 30, 2013, placed on injured reserve for the duration
- Made NFL debut on October 4, 2015, against Houston; did not at-
- tempt a pass while rushing once for minus-4 yards in a 48-21 home win • Waived by the Atlanta Falcons on August 26, 2016
- Signed by the Tampa Bay Buccaneers on January 30, 2017
- Cut by the Tampa Bay Buccaneers on May 19, 2017

Career NFL Passing Statistics

- > Atlanta Falcons (2013-16)
- > Tampa Bay Buccaneers (2017)

Year	G/GS	Cmp	Att	Pct.	Yards	TD	Int
2015	2/0	3	7	.429	11	0	1
Total	2/0	3	7	.429	11	0	1

Spencer Romine Cullman, Ala. 1997 Opponent C-A Yds TD Int N.C. State - DNP -Northwestern 2-7 5 0 0 12-20 159 Army Navv² 11-19 151 Maryland³ 1-3 0 Florida State - DNP -- DNP -Virginia Wake Forest 0-1 0 0 108 Clemson4 8-15 0 Georgia Tech - DNP -North Carolina - DNP -

1998

Opponent	C-A	Yds	TD	Int
Western Carolina⁵	12-23	190	2	0
Northwestern ⁶	20-37	303	1	0
Florida State ⁷	4-13	41	0	2
Virginia ⁸	13-29	102	0	3
Georgia Tech ⁹	12-21	149	0	1
Wake Forest ¹⁰	3-8	23	0	0
N.C. State ¹¹	2-5	18	0	0
Clemson		- DNP -		
Vanderbilt		- DNP -		
Maryland	1-5	20	0	0
North Carolina	4-6	16	0	0

Opponent	C-A	Yds	TD	Int
East Carolina ¹²	19-40	231	0	3
Northwestern		– DNP –		
Vanderbilt		– DNP –		
Florida State		– DNP –		
Virginia ¹³	16-35	246	1	2
Georgia Tech ¹⁴	25-43	294	1	1
N.C. State ¹⁵	19-38	265	1	2
Maryland ¹⁶	27-42	404	3	0
Clemson ¹⁷	8-18	107	0	2
Wake Forest		– DNP –		
North Carolina ¹⁸	9-27	91	0	3

2000				
Opponent	C-A	Yds	TD	Int
East Carolina ¹⁹	8-16	75	0	2
Northwestern ²⁰	6-18	98	0	2
Virginia ²¹	18-36	198	0	1
Vanderbilt ²²	8-13	57	0	1
Clemson		- DNP -		
Florida State		- DNP -		
Georgia Tech		- DNP -		
Maryland		- DNP -		
Wake Forest	6-10	63	0	1
N.C. State		- DNP -		
North Carolina	7-23	122	1	2

Year	G/GS	Cmp	Att	Pct.	Yards	TD	Int
1997	6/4	34	65	.523	432	3	3
1998	9/7	71	147	.483	862	3	6
1999	7/7	123	243	.506	1,638	6	13
2000	6/4	53	116	.457	613	1	9
Total	28/22	281	571	.492	3,545	13	31

- Born November 8, 1977
- Jersey #14
- Lettered four seasons (1997-98-99-2000)
- Suffered knee injury as a true freshman (1996) and granted medical hardship
- Entered the 1997 season as the No. 3 QB, but was pressed into action due to injuries to both Bobby Campbell (starter in first two games) and David Green
- First career start came on September 20, 1997, against Army; completed 12-of-20 (.600) passes for 159 yards with one TD and two INTs in a 20-17 home win
- Started the next two games (Navy on September 27 & Maryland on October 4) before missing two games with groin and hip injuries; returned to throw one incomplete pass as a reserve against Wake Forest (October 25) before starting versus Clemson (November 8); did not see game action in either of the final two weeks
- Started the first seven games of the 1998 season before giving way to Bobby Campbell; sat out the next two games and returned for reserve action in final two weeks
- Started the season-opener on September 11, 1999, at East Carolina, but suffered shoulder injury in 27-9 loss to the Pirates and missed the next three games
- Returned to start against Virginia on October 9, 1999; completed 16-of-35 (.457) passes for 246 yards with one TD and two INTs in the 24-17 double OT win over the Cavaliers; threw 7-yard TD pass to Benjamin Watson in the second OT period for the win
- On October 16, 1999, completed 25-of-43 (.581) passes for 294 yards with one TD and one INT while rushing 14 times for 43 yards and three TDs against Georgia Tech in a 38-31 home loss
- Suffered broken foot against Clemson on November 6, 1999, and missed the Wake Forest game on November 13; returned to start the season finale at North Carolina on November 20
- Played the majority of the 1999 season with a broken clavicle and torn right rotator cuff
- Underwent successful shoulder surgery on January 7, 2000; missed spring practice but earned starting nod in preseason camp
- Started the first four games of the 2000 season before missing four straight weeks due to a concussion; played in reserve fashion in two of the final three weeks of the year
- GTE Academic All-District III, 1999
- Duke captain, 2000
- Career rushing: 171-(-39) (-0.23 avg.; 6 TDs)
- Following graduation, attended University of Alabama-Birmingham medical school

Dennis Satyshur	Eı	rie, Pa.		
1969				
Opponent	C-A	Yds	TD	Int
South Carolina		- DNP -		
Virginia	4-5	53	0	0
Pittsburgh	0-0	0	0	0
Wake Forest		- DNP -		
Maryland	1-3	11	0	0
N.C. State		- DNP -		
Georgia Tech	0-1	0	0	0
Clemson	0-0	0	0	0
Virginia Tech	3-5	19	1	1
North Carolina		– DNP –		

1970 Opponent TD C-A Yds Int <u>Flori</u>da - DNP -Maryland 0-0 0 0 Virginia 1-3 0 0 Ohio State 1-1 21 0 0 - DNP West Virginia 0-1 N.C. State 0 0 Clemson 0-0 n n Λ Georgia Tech 0-0 0 0 0 Wake Forest 0-1 0 0 – DNP -South Carolina 0-0 0 0 North Carolina 0

1971					
Opponent	C-A	Yds	TD	Int	
Florida ¹	3-7	39	0	0	
South Carolina ²	3-11	50	0	0	
Virginia ³	5-5	61	1	0	
Stanford ⁴	3-9	30	0	1	
Clemson ⁵	8-17	130	0	3	
N.C. State ⁶	7-10	133	1	0	
Navy ⁷	4-9	60	0	3	
Georgia Tech ⁸	6-14	97	0	1	
West Virginia ⁹	2-2	31	0	0	
Wake Forest	– DNP –				
North Carolina	- DNP -				

Year	G/GS	Cmp	Att	Pct.	Yards	TD	Int
1969	6/0	8	14	.571	83	1	- 1
1970	8/0	2	6	.333	22	0	1
1971	9/9	41	84	.488	631	2	8
Total	23/9	51	104	.490	736	3	10

- Born April 26, 1950
- Jersey #18
- Lettered three seasons (1969-70-71)
- Played on the freshman team in 1968, completing 32-of-65 (.492) for 424 yards with one TD while rushing for 143 yards and four TDs
- After two seasons behind starting OB Leo Hart, started first nine games of 1971 before suffering season-ending injury against West Virginia on November 6
- Duke captain, 1971
- Career rushing: 116-(-38) (-0.33 avg.; 3 TDs)
- Lettered two seasons (1971-72) on the Duke golf team
- Placed tied for 21st (74-76-81-76=307) individually at the 1971 ACC Championship held at the Midland Valley Country Club (1st & 2nd rounds) in Aiken, S.C., and the Woodmont Country Club (3rd & 4th rounds) in Rockville, Md.; Duke finished 4th out of 8 schools
- Placed tied for eighth (77-79-74=230) individually at the 1972 ACC Championship held at the Willow Creek Country Club in High Point, N.C.; Duke finished 3rd out of 7 schools
- Served as an assistant football coach at Duke from 1974-75, coaching the wide receivers

Ron Sally			St. Lou	ıis, Mo.
1980				
Opponent	C-A	Yds	TD	Int
East Carolina		- DNP -		
Auburn		- DNP -		
Virginia		- DNP -		
Indiana		- DNP -		
South Carolina		- DNP -		
Clemson		- DNP -		
Maryland	0-2	0	0	1
Georgia Tech		- DNP -		
Wake Forest		- DNP -		
N.C. State		- DNP -		
North Carolina		- DNP -		

1981				
Opponent	C-A	Yds	TD	Int
Ohio State	3-11	29	0	1
South Carolina ¹	7-27	72	0	3
Virginia ²	18-36	336	2	2
East Carolina ³	15-23	223	1	0
Virginia Tech⁴	4-13	11	0	1
Clemson	0-1	0	0	1
Maryland		– DNP –		
Georgia Tech	1-3	20	0	1
Wake Forest	2-2	29	1	0
N.C. State	6-16	103	1	1
North Carolina	5-9	65	1	1

1982				
Opponent	C-A	Yds	TD	Int
Tennessee ⁵	1-5	22	0	0
South Carolina		– DNP –		
Virginia	3-5	49	1	1
Navy		– DNP –		
Virginia Tech		– DNP –		
Clemson		- DNP -		
Maryland		– DNP –		
Georgia Tech		– DNP –		
Wake Forest		– DNP –		
N.C. State		– DNP –		
North Carolina		- DNP -		

1983				
Opponent	C-A	Yds	TD	Int
Virginia	_	DNP -		
Indiana	_	DNP -		
South Carolina	_	DNP -		
Miami	_	DNP -		
Virginia Tech	-	DNP -		
Clemson	_	DNP -		
Maryland	_	DNP -		
Georgia Tech	_	DNP -		
Wake Forest	0-1	0	0	1
N.C. State	-	DNP -		
North Carolina	_	DNP -		
Noi tii Garoiiia		וווע		

1984				
Opponent	C-A	Yds	TD	Int
Indiana	11-19	146	2	1
South Carolina		- DNP -		
Army ⁶	12-18	143	0	0
Virginia		- DNP -		
Virginia Tech ⁷	2-8	8	0	2
Clemson		- DNP -		
Maryland		- DNP -		
Georgia Tech		- DNP -		
Wake Forest		- DNP -		
N.C. State		- DNP -		
North Carolina		- DNP -		

Year	G/GS	Cmp	Att	Pct.	Yards	TD	Int
1980	1/0	0	2	.000	0	0	1
1981	10/4	61	131	.466	888	6	11
1982	2/1	4	10	.400	71	1	1
1983	1/0	0	1	.000	0	0	1
1984	3/2	25	45	.556	297	2	3
Total	17/7	90	189	.476	1,256	9	16

- Born January 1, 1963
- Jersey #19

- Lettered two seasons (1981-84)
- Started four straight games in 1981 (weeks 2-5) in place of injured starter Ben Bennett
- ACC Offensive Back of the Week after completing 18-of-36 (.500) passes for a career-high 336 yards and two TDs and two INTs against Virginia on September 26, 1981, in a 29-24 road win
- Started the season-opener at Tennessee on September 4, 1982, but played in just one other game due to ankle and shoulder injuries
- Granted medical hardship waiver in 1983 (shoulder)
- Came off the bench in the 1984 season-opener against Indiana (September 8), completing 11-of-19 (.579) passes for 146 yards with two TDs and one INT to help Duke from a 14-0 deficit to a 31-24 victory
- Missed the week two game against South Carolina (shoulder)
- Returned in week three to start against Army on September 29;
 completed 12-of-18 (.667) passes for 143 yards in a 13-9 road defeat
- Career rushing: 67-11 (0.16 avg.; 1 TD)
- Career receiving: 1-(-8) (-8.00 avg.)

Mike Schneider	Sharon, Pa.			
2003				
Opponent	C-A	Yds	TD	Int
Virginia	5-9	73	0	0
Western Carolina ¹	5-9	61	0	0
Rice ²	16-31	188	2	1
Northwestern ³	12-24	130	1	1
Florida State ⁴	12-27	132	0	0
Maryland ⁵	20-47	270	1	1
Wake Forest ⁶	17-38	194	0	1
N.C. State		- DNP -		
Tennessee		- DNP -		
Georgia Tech ⁷	3-9	79	0	1
Clemson ⁸	2-4	3	0	1
North Carolina	5-10	90	0	0

2004

Opponent	C-A	Yds	TD	Int
Navy ⁹	8-13	59	0	0
Connecticut	4-8	55	0	0
Virginia Tech ¹⁰	0-1	0	0	0
Maryland ¹¹	8-17	102	1	1
The Citadel ¹²	17-24	190	2	1
Georgia Tech ¹³	9-20	81	0	0
Virginia ¹⁴	18-29	191	2	1
Wake Forest ¹⁵	28-45	300	2	0
Florida State ¹⁶	19-31	155	0	3
Clemson ¹⁷	20-31	213	1	0
North Carolina ¹⁸	19-34	181	0	1

2005

Opponent	C-A	Yds	TD	Int		
East Carolina ¹⁹	15-28	139	0	3		
Virginia Tech ²⁰	4-14	14	0	0		
VMI ²¹	8-17	69	0	0		
Virginia ²²	2-5	21	0	1		
Navy	4-8	41	0	0		
Miami		– DNP –				
Georgia Tech	0-2	0	0	0		
Florida State	- DNP -					
Wake Forest ²³	7-10	59	0	1		
Clemson		– DNP –				
Clemson North Carolina	1-2	– DNP – 8	0	1		

Year	G/GS	Cmp	Att	Pct.	Yards	TD	Int
2003	10/8	97	208	.466	1,220	4	6
2004	11/10	150	253	.593	1,527	8	7
2005	8/5	41	86	.477	351	0	6
Total	29/23	288	547	.527	3.098	12	19

- Born April 11, 1983
- Jersey #7
- Lettered three seasons (2003-04-05)
- Redshirted in 2002
- Missed half of 2003 spring practice due to surgery on right thumb
- In 2003, started six of the first seven games under head coach Carl Franks (dismissed on October 19), and shared snaps with Chris Dapolito and Adam Smith over the final five games under interim head coach Ted Roof
- First career start came on September 6, 2003, against Western Carolina; completed 5-of-9 (.556) passes for 61 yards in a 29-3 home win
 ACC Rookie of the Week after completing 16-of-31 (.516) passes for 188 yards with two TDs and one INT against Rice on September 13,

- 2003. in a 27-24 overtime home win
- Missed the N.C. State (October 25) and Tennessee (November 1) games in 2003 due to injury
- ACC Rookie of the Week after completing 5-of-10 (.500) passes for 90 yards in Duke's season-ending 30-22 road win over North Carolina on November 22, 2003
- In 2004, ranked 10th in the ACC in total offense (133.5 ypg) and third among starting QBs in fewest INTs (7)
- Started the first four games of the 2005 season before being replaced by true freshman Zack Asack; final collegiate start came on Senior Day against Wake Forest on October 29, 2005
- Academic All-ACC, 2004
- Career rushing: 179-111 (0.62 avg.; 3 TDs)
- Career receiving: 1-15 (15.00 avg.)
- Played final season (2006) of eligibility at Youngstown State, seeing action in nine games as a reserve; completed 9-of-15 (.600) passes for 121 yards with two TDs and one INT as the Penguins went 11-3 and advanced to the NCAA I-AA semifinals

Mark Schoettmer Cincinnati, Ohio 1980 Opponent C-A Yds TD Int – DNP – East Carolina Auburn - DNP -Virginia - DNP -Indiana - DNP -South Carolina - DNP -Clemson - DNP -Maryland - DNP -Georgia Tech - DNP -Wake Forest - DNP -N.C. State - DNP -3-6 North Carolina 28

Year	G/GS	Cmp	Att	Pct.	Yards	TD	Int
1980	1/0	3	6	.500	28	0	1
Total	1/0	3	6	.500	28	0	1

- Born May 25, 1959
- Jersey #2
- Lettered one season (1980)
- Walk-on member of the JV team in 1977; completed only pass attempt for 29 yards
- Played on the JV team in 1979; completed 3-of-9 (.333) passes for 24 yards
- In only varsity appearance on November 22, 1980, completed 3-of-6 (.500) passes for 28 yards with one INT against North Carolina in a 44-21 road loss
- Career rushing: 1-(-2) (-2.00 avg.)
- Brother, Steve, lettered two seasons (1974-75) as a center on the Duke football team

Sean Schroeder	Laguna Niguel, Calif.			
2011				
Opponent	C-A	Yds	TD	Int
Richmond		- DNP -		
Stanford		- DNP -		
Boston College		- DNP -		
Tulane	0-0	0	0	0
FIU		- DNP -		
Florida State		- DNP -		
Wake Forest		- DNP -		
Virginia Tech		- DNP -		
Miami		- DNP -		
Virginia		- DNP -		
Georgia Tech		- DNP -		
North Carolina		– DNP –		

Year	G/GS	Cmp	Att	Pct.	Yards	TD	Int
2011	1/0	0	0	.000	0	0	0
Total	1/0	0	0	.000	0	0	

- Born November 9, 1990
- Jersey #12
- Lettered one season (2011)
- Redshirted in 2009-10
- Graduated from Duke in May, 2012, and transferred to the University of Hawai'i with two years of eligibility remaining
- In 2012, played in 12 games with 11 starts as Hawai'i went 3-9;
 completed 175-of-344 (.509) pass attempts for 1,878 yards with 11

TDs and 12 INTs

 In 2013, played in 11 games with nine starts as Hawai'i went 1-11;
 completed 233-of-376 (.620) pass attempts for 2,960 yards with 28 TDs and 14 INTs

Rich Searl	North Plainfield, N.J.			
1971				
Opponent	C-A	Yds	TD	Int
Florida	0-0	0	0	0
South Carolina	0-0	0	0	0
Virginia	0-0	0	0	0
Stanford	0-0	0	0	0
Clemson	0-0	0	0	0
N.C. State	0-0	0	0	0
Navy	0-0	0	0	0
Georgia Tech	0-0	0	0	0
West Virginia	3-8	38	0	1
Wake Forest ¹	5-15	72	0	0
North Carolina ²	8-24	111	0	3

Year	G/GS	Cmp	Att	Pct.	Yards	TD	Int
1971	11/2	16	47	.340	221	0	4
Total	11/2	16	47	.340	221	0	4

- Born December 4, 1949
- Jersey #12
- Lettered three seasons (1969-70-71)
- Three-time 1st team All-ACC defensive back
- Pressed into OB duty as a senior in 1971; started the final two games of the season
- First career start at OB came on November 13, 1971, against Wake Forest; completed 5-of-15 (.333) passes for 72 yards in a 23-7 road loss
- Held Duke's career record for defensive INTs (16) until John Talley broke the standard with his 17th pick against Boston College on November 11, 2006
- Ranks fourth on Duke's chart for career INT return yards (197)
- Also returned punts for the Blue Devils, taking back 55 (4th all-time at Duke) career kicks for 479 yards
- Registered 173 tackles in 1970, a total that ranks second on Duke's single-season chart behind Mike Junkin's total of 188 in 1986
- Career rushing: 75-186 (2.48 avg.; 1 TD)
- Career kickoff return: 9-160 (17.78 avg.)
- Career punt return: 55-479 (8.71 avg.)
- Career defense: 16 INTs

Thomas Sirk	Glen St. Mary, Fla.					
2014						
Opponent	C-A	Yds	TD	Int		
Elon	5-7	40	0	0		
Troy	1-1	2	1	0		
Kansas	1-2	0	0	0		
Tulane	0-1	0	0	0		
Miami	- DNP -					
Georgia Tech	0-0	0	0	0		
Virginia	1-1	3	1	0		
Pittsburgh	0-0	0	0	0		
Syracuse	0-0	0	0	0		
Virginia Tech	1-1	4	0	0		
North Carolina	0-0	0	0	0		
Wake Forest	1-1	18	1	0		
Arizona State	0-0	0	0	0		

Opponent	C-A	Yds	TD	Int
Tulane ¹	27-40	289	2	0
N.C. Central ²	15-22	315	3	0
Northwestern ³	24-39	150	0	1
Georgia Tech⁴	17-25	114	1	2
Boston College ⁵	18-36	195	0	0
Army West Point ⁶	17-27	197	1	0
Virginia Tech ⁷	19-39	270	4	0
Miami ⁸	31-52	258	1	0
North Carolina ⁹	18-37	191	0	2
Pittsburgh		- DNP -		
Virginia ¹⁰	22-34	208	1	1
Wake Forest ¹¹	26-39	275	2	0
Indiana	17-37	163	1	2

Year	G/GS	Cmp	Att	Pct.	Yards	TD	Int
2014	12/0	10	14	.714	67	3	0
2015	12/12	251	427	.588	2,625	16	8
Total	24/12	261	441	.592	2,692	19	8

- Born September 24, 1993
- Jersey #1
- Lettered two seasons (2014-15)
- Enrolled at Duke in January, 2012
- Redshirted in 2012
- Missed the 2013 season after undergoing surgery on April 10. 2013, to repair a ruptured left Achilles tendon during spring practice
- No. 2 QB behind Anthony Boone in 2014
- Collegiate debut came on August 30, 2014, against Elon; completed 5-of-7 (.714) passes for 40 yards while rushing 8 times for 54 yards and 2 TDs in a 52-13 home win
- On October 18, 2014, against Virginia, threw game-winning 3-yard TD pass to David Reeves with 7:23 left in the fourth period in a 20-13 home win
- On November 1, 2014, against Pittsburgh, rushed for game-winning 5-vard TD in second OT period in 51-48 road win
- Only exclusive reserve QB (zero starts) in the nation to account for two game-winning, fourth quarter or overtime TDs in 2014
- · Became the third player in Duke history to rush and throw for fourth quarter or overtime game-winning TDs in a single season, joining George Dutrow in 1958 (16-yard run vs. Baylor & 10-yard pass to Wray Carlton vs. N.C. State) and Brandon Connette in 2013 (5-vard run vs. N.C. State, 22-yard pass to Issac Blakeney vs. Memphis & 47-yard pass to Braxton Deaver vs. Virginia)
- First career start came on September 3, 2015, against Tulane; completed 27-of-40 (.675) passes for 289 yards and two TDs while rushing 15 times for 68 yards in a 37-7 road win
- ACC Offensive Back of the Week, Manning Award Star of the Week and Davey O'Brien Award "Great 8" Performer of the Week after completing 19-of-39 (.487) passes for 270 yards and four TDs while rushing 18 times for 109 yards and the game-winning PAT in a 45-43 4 OT road win over Virginia Tech on October 24, 2015
- Co-MVP of the New Era Pinstripe Bowl (with RB Shaun Wilson) after completing 17-37 (.459) passes for 163 yards with one TD and two INTs while rushing 20 times for 155 yards and two TDs in the 44-41 OT win over Indiana on December 27, 2015
- In 2015, ranked among the ACC leaders in pass completions per game (2nd; 20.92), total offensive yards per game (3rd; 285.67), total points responsible per game (3rd; 12.50), total points responsible (4th; 150), rushing yards by a QB (4th; 803), passing yards per game (5th; 218.75), passing yards (6th; 2,625), TD passes (6th; 16), pass completion percentage (8th; .588), pass efficiency rating (10th; 199.04) and rushing yards per game (10th; 66.92); nationally, ranked 25th in total offensive yards per game, 27th in pass completions per game, 42nd in total points responsible, 43rd in total points responsible per game and 48th in passing yards per game; also one of four QBs nationally to post 800+ rushing yards and 2,500+ passing yards on the season, joining Greg Ward of Houston, Deshaun Watson of Clemson and Marquise Williams of North Carolina
- Set school record for most pass attempts without an INT to begin a career (93), breaking the previous mark of 69 set by Thaddeus Lewis
- Missed the contact portion of 2016 spring practice while recovering from surgery performed on February 10, 2016, to repair ruptured right Achilles tendon suffered the day before
- On August 25, 2016, suffered season-ending partial tear of left Achilles tendon during practice; underwent surgery to repair tendon on September 2, 2016
- On November 21, 2016, granted an extension of eligibility by the NCAA, providing a sixth season of eligibility
- On April 7, 2017, announced commitment to play sixth season of eligibility at East Carolina University
- In 11 games (7 starts) at East Carolina, completed 132-of-238 (.555) passes for 1,655 yards and nine TDs, rushed 64 times for 165 yards and three TDs and caught three passes for 28 yards
- AAC Offensive Player of the Week after completing 30-of-39 (.769) passes for 426 yards and three TDs in a 41-38 road win over Connecticut on September 24, 2017
- Signed free agent contract with New York Giants on April 29, 2018
- Academic All-ACC, 2014
- Counselor, Manning Passing Academy, 2015
- Academic All-ACC, 2015
- CoSIDA Academic All-District III, 2015
- · Counselor, Manning Passing Academy, 2016
- Team captain, 2016
- Semifinalist, National Football Foundation William V. Campbell Trophy, 2017
- National Football Foundation Hampshire Honor Society, 2018
- Career rushing: 210-1,041 (4.96 avg.; 16 TDs)

Steve Slavden Atlanta, Ga. Opponent C-A Yds TD Int Indiana - DNP -South Carolina 13-20 0 153 0 - DNP -Army Virginia¹ 13-25 108 0 3 Virginia Tech 0-2 0 Clemson 9-17 143 Maryland 8-19 133 0 Georgia Tech² 19-35 153 0 0 Wake Forest³ 14-24 142 N.C. State⁴ 10-18 106 0 0 North Carolina⁵ 27-42

1985

1700				
Opponent	C-A	Yds	TD	Int
Northwestern ⁶	21-28	229	2	0
West Virginia ⁷	16-32	197	1	1
Ohio		– DNP –		
Virginia ⁸	18-33	208	1	1
South Carolina ⁹	18-31	143	0	3
Clemson ¹⁰	24-33	218	0	2
Maryland ¹¹	11-22	137	1	2
Georgia Tech ¹²	17-32	222	0	1
Wake Forest ¹³	16-26	166	1	1
N.C. State ¹⁴	12-23	169	1	1
North Carolina ¹⁵	20-34	248	3	1

1006

1700				
Opponent	C-A	Yds	TD	Int
Northwestern ¹⁶	13-20	120	1	1
Georgia ¹⁷	17-34	159	1	2
Ohio ¹⁸	18-22	213	2	0
Virginia ¹⁹	15-23	220	3	1
Vanderbilt ²⁰	18-29	199	0	1
Clemson ²¹	22-40	199	0	1
Maryland ²²	24-42	250	2	2
Georgia Tech ²³	7-21	46	0	4
Wake Forest ²⁴	13-24	170	1	1
N.C. State ²⁵	17-27	103	1	0
North Carolina ²⁶	19-31	235	3	2

1987

Opponent	C-A	Yds	TD	Int
Colgate ²⁷	15-30	239	2	2
Northwestern ²⁸	18-35	269	1	4
Vanderbilt ²⁹	19-29	297	4	1
Virginia ³⁰	26-44	236	0	2
Rutgers ³¹	10-24	97	0	2
Clemson		- DNP -		
Maryland ³²	31-42	373	1	1
Georgia Tech ³³	31-50	396	6	0
Wake Forest ³⁴	24-43	281	1	1
N.C. State ³⁵	33-62	458	3	1
North Carolina ³⁶	23-36	278	2	2

Year	G/GS	Cmp	Att	Pct.	Yards	TD	Int
1984	9/5	113	202	.559	1,229	4	9
1985	10/10	173	294	.588	1,937	10	13
1986	11/11	183	313	.585	1,914	14	15
1987	10/10	230	395	.582	2,924	20	16
Total	40/36	699	1.204	.581	8.004	48	53

- Born January 22, 1966
- Jersey #6 (1984-85-86) & #7 (1987)
- Lettered four seasons (1984-85-86-87)
- First career start came on October 6, 1984, against Virginia; completed 13-of-25 (.520) passes for 108 yards with three INTs in a 38-10 home loss
- ACC Rookie of the Week after completing 14-of-24 (.583) passes for 142 yards with one TD and two INTs against Wake Forest on November 10. 1984. in a 20-16 home loss
- ACC Rookie of the Week after completing 27-of-42 (.643) passes for 291 yards with one TD and two INTs against North Carolina on November 24, 1984, in a 17-15 home loss
- Started 10 games in 1985, missing the Ohio contest due to shoulder
- In 1985, led the ACC in pass completion percentage (.588) and ranked third in total offense (201.9 ypg)
- ACC Offensive Back of the Week after completing 31-of-50 (.620)

pass attempts for 396 yards and an ACC single-game record six TDs against Georgia Tech on October 31, 1987, in a 48-14 home win

- On November 14, 1987, against N.C. State, matched school singlegame record with 62 pass attempts in a 47-45 home loss
- Led the ACC in total offense in 1987 (269.8)
- Academic All-ACC selection, 1987
- Career rushing: 342-125 (0.37 avg.; 8 TDs)
- Selected in the 12th round (328th overall pick) of the 1988 NFL Draft by the Cleveland Browns

Adam Smith			Orinda, Calif.	
2001				
Opponent	C-A	Yds	TD	Int
Florida State	4-4	27	0	0
Rice		– DNP –		
Northwestern	0-4	0	0	1
Virginia	0-1	0	0	0
Georgia Tech		– DNP –		
Wake Forest		– DNP –		
Maryland	1-2	3	0	0
Vanderbilt		– DNP –		
N.C. State		– DNP –		
North Carolina	0-2	0	0	0
Clemson		– DNP –		

2002

LUUL				
Opponent	C-A	Yds	TD	Int
East Carolina ¹	5-11	52	0	0
Louisville ²	12-21	140	0	0
Northwestern ³	13-26	188	2	1
Florida State⁴	11-18	124	0	0
Navy ⁵	11-17	144	2	0
Virginia ⁶	26-42	256	2	0
Wake Forest ⁷	8-15	52	0	1
N.C. State ⁸	28-41	353	1	0
Maryland ⁹	12-23	109	0	2
Clemson ¹⁰	23-44	290	3	3
Georgia Tech ¹¹	13-33	146	0	2
North Carolina ¹²	12-17	177	2	0

2003

C-A	Yds	TD	Int
-20	47	0	0
-20	120	2	0
	- DNP -		
3-15	78	0	0
2-3	24	0	0
	- DNP -		
6-11	73	0	0
9-17	103	0	0
5-8	43	0	0
	- DNP -		
	- DNP -		
	- DNP -		
	-20 -20 3-15 2-3 6-11 9-17	-20 47 -20 120 - DNP - 3-15 78 2-3 24 - DNP - 6-6-11 73 3-17 103 5-8 43 - DNP DNP -	-20 47 0 -20 120 2 - DNP - 3-15 78 0 2-3 24 0 - DNP - 6-11 73 0 3-17 103 0 - DNP - - DNP - - DNP - - DNP -

Year	G/GS	Cmp	Att	Pct.	Yards	TD	Int
2001	5/0	5	13	.385	30	0	1
2002	12/12	174	308	.565	2,031	12	9
2003	7/3	49	94	.521	488	2	0
Total	24/15	228	415	.549	2.549	14	10

- Born January 17, 1982
- Jersey #16
- Lettered three seasons (2001-02-03)
- Redshirted in 2000
- Became Duke's starter in 2002 when incumbent starter D. Bryant was declared academically ineligible on July 12, 2002
- First career start came on August 31, 2002; completed 5-of-11 (.455) passes for 52 yards in a 23-16 home win over East Carolina as Duke snapped a 23-game losing streak
- Started the season-opener in 2003, but was replaced in the lineup by redshirt freshman Mike Schneider in week 2
- After the dismissal of head coach Carl Franks on October 19, 2003. earned starts in the first two games under interim head coach Ted Roof in weeks 8 and 9, but did not see action in the final three contests of the year
- Career rushing: 88-(-158) (-1.80 avg.; 2 TDs)
- Career receiving: 1-(-12) (-12.00 avg.)
- Transferred and played final season of eligibility (2004) at Western Illinois, seeing action in six games; completed 47-of-91 (.516) passes for 570 yards with two TDs and one INT as the Leathernecks went 4-7

Richard Sommers 1950	Kingsport, Tenn.			
Opponent	C-A	Yds	TD	Int
South Carolina	0-0	0	0	0
Pittsburgh	0-0	0	0	0
Tennessee	0-0	0	0	0
N.C. State	0-0	0	0	0
Richmond	0-0	0	0	0
Maryland	0-0	0	0	0
Georgia Tech	0-0	0	0	0
Wake Forest	0-0	0	0	0
Virginia Tech	0-0	0	0	0
North Carolina	0-0	0	0	0

1951				
Opponent	C-A	Yds	TD	Int
South Carolina	0-0	0	0	0
Pittsburgh	0-0	0	0	0
Tennessee	0-0	0	0	0
N.C. State	0-0	0	0	0
Virginia Tech	0-0	0	0	0
Virginia	0-1	0	0	0
Georgia Tech	0-0	0	0	0
Wake Forest	0-0	0	0	0
William & Mary	0-0	0	0	0
North Carolina	0-0	0	0	0

1952				
Opponent	C-A	Yds	TD	Int
Washington & Lee	0-0	0	0	0
SMU	0-0	0	0	0
Tennessee	0-0	0	0	0
South Carolina	0-0	0	0	0
N.C. State	0-1	0	0	0
Virginia	0-0	0	0	0
Georgia Tech	0-0	0	0	0
Navy	0-0	0	0	0
Wake Forest	0-0	0	0	0
North Carolina	0-0	0	0	0

Year	G/GS	Cmp	Att	Pct.	Yards	TD	Int
1950	10/0	0	0	.000	0	0	0
1951	10/0	0	1	.000	0	0	0
1952	10/0	0	1	.000	0	0	0
Total	30/0	0	2	.000	0	0	0

- Born March 23, 1931
- Jersey #25
- Lettered three seasons (1950-51-52)
 Played both halfback and quarterback
- 1st team All-Southern Conference, 1952 (defense)
- Career rushing: punt return: 3-38 (12.67 avg.)
- Career defense: 5 INTs

Hal Spears						
C-A	Yds	TD	Int			
3-4	51	0	0			
3-4	30	0	1			
– DNP –						
6-9	64	2	1			
1-8	9	0	1			
	- DNP -					
	- DNP -					
	- DNP -					
	- DNP -					
	- DNP -					
	- DNP -					
	3-4 3-4 6-9	3-4 51 3-4 30 - DNP - 6-9 64 1-8 9 - DNP DNP DNP DNP DNP DNP DNP DNP -	3-4 51 0 3-4 30 0 - DNP - 6-9 64 2 1-8 9 0 - DNP DNP DNP DNP DNP DNP DNP DNP -			

1072

1973				
Opponent	C-A	Yds	TD	Int
Tennessee		- DNP -		
Washington	1-2	10	0	0
Virginia	0-3	0	0	1
Purdue	1-3	28	0	0
Tulane	1-6	36	0	0
Clemson ²	3-10	27	0	2
Maryland	3-3	42	0	0
Georgia Tech		- DNP -		
Wake Forest		- DNP -		
N.C. State	7-11	51	0	1
North Carolina ³	12-17	131	0	0

1974				
Opponent	C-A	Yds	TD	Int
N.C. State		- DNP -		
South Carolina	2-4	29	0	0
Virginia⁴	10-17	170	1	0
Purdue ⁵	4-6	29	0	0
Army ⁶	10-15	178	1	0
Clemson ⁷	15-26	209	2	0
Florida ⁸	15-27	210	1	3
Georgia Tech ⁹	5-10	75	0	0
Wake Forest ¹⁰	4-8	37	0	2
Maryland ¹¹	6-11	78	0	0
North Carolina ¹²	8-17	117	0	1

1975				
Opponent	C-A	Yds	TD	Int
Southern California ¹³	0-1	0	0	0
South Carolina	5-8	79	0	0
Virginia		- DNP -		
Pittsburgh		- DNP -		
Army		– DNP –		
Clemson		- DNP -		
Florida		- DNP -		
Georgia Tech	4-8	36	0	0
Wake Forest	1-1	11	0	0
N.C. State		- DNP -		
North Carolina		- DNP -		

Year	G/GS	Cmp	Att	Pct.	Yards	TD	Int
1972	4/1	13	25	.520	154	2	3
1973	8/2	28	55	.509	325	0	4
1974	10/9	79	141	.560	1,132	5	6
1975	4/1	10	18	.556	126	0	0
Total	26/13	130	239	.544	1,737	7	13

- Born March 15, 1954
- Jersey #2
- Lettered three seasons (1973-74-75)
- First career start came on October 7, 1972, against N.C. State; completed 1-of-8 (.125) passes for 9 yards with one INT in a 17-0 road loss • Did not see game action in the final six weeks of the 1972 season
- once Mark Johnson returned from injury
- Duke captain, 1975
- Career rushing: 179-231 (1.29 avg.; 5 TDs)
- Career kickoff return: 1-14 (14.00 avg.)

John Spoganetz			Carter	et, N.J.
1971				
Opponent	C-A	Yds	TD	Int
Florida		- DNP -		
South Carolina		- DNP -		
Virginia		- DNP -		
Stanford		- DNP -		
Clemson		- DNP -		
N.C. State		- DNP -		
Navy		- DNP -		
Georgia Tech		- DNP -		
West Virginia	0-1	0	0	1
Wake Forest	1-2	11	0	0
North Carolina		- DNP -		

Year	G/GS	Cmp	Att	Pct.	Yards	TD	Int
1971	2/0	1	3	.333	11	0	1
Total	2/0	1	3	.333	11	0	1

- Born February 3, 1951
- Jersey #11
- Lettered one season (1972)
- Played for the freshman team in 1969; completed 21-of-62 (.339) passes for 284 yards and three TDs
- Moved to WR in for senior season (1972)
- Career rushing: 5-(-3) (-0.60 avg.)

Jerry Stoltz		Winston-Salem, N.				
1961						
Opponent	C-A	Yds	TD	Int		
South Carolina		- DNP -				
Virginia	1-4	3	0	0		
Wake Forest	0-0	0	0	0		
Georgia Tech		- DNP -				
Clemson		- DNP -				
N.C. State		- DNP -				
Michigan		- DNP -				
Navy	0-0	0	0	0		
North Carolina		- DNP -				
Notre Dame		- DNP -				

1962				
Opponent	C-A	Yds	TD	Int
Southern California	0-0	0	0	0
South Carolina		– DNP –		
Florida	0-0	0	0	0
California		– DNP –		
Clemson		– DNP –		
N.C. State	0-0	0	0	0
Georgia Tech		– DNP –		
Maryland		– DNP –		
Wake Forest	1-2	4	0	0
North Carolina		– DNP –		

1963								
Opponent	C-A	Yds	TD	Int				
South Carolina		- DNP -						
Virginia		- DNP -						
Maryland	0-0	0	0	0				
California	1-1	11	0	0				
Clemson	0-0	0	0	0				
N.C. State		- DNP -						
Georgia Tech	2-6	25	0	0				
Wake Forest	0-1	0	0	1				
Navy		- DNP -						
North Carolina		- DNP -						

Year	G/GS	Cmp	Att	Pct.	Yards	TD	Int
1961	3/0	1	4	.250	3	0	0
1962	4/0	1	2	.500	4	0	0
1963	5/0	3	8	.375	36	0	1
Total	12/0	5	14	.357	43	0	1

- Born February 21, 1941
- Jersey #16
- Lettered two seasons (1962-63)
- Career rushing: 4-3 (0.75 avg.)

Kevin Thompson			Thomasville,		
1996					
Opponent	C-A	Yds	TD	Int	
Florida State	1-3	4	0	0	
Northwestern		- DNP -			
Army		- DNP -			
Georgia Tech	3-5	42	1	1	
Navy	3-8	48	1	1	
Clemson		- DNP -			
Maryland		- DNP -			
Virginia	4-13	63	0	1	
N.C. State	1-3	7	0	0	
Wake Forest		- DNP -			
North Carolina		- DNP -			

1997				
Opponent	C-A	Yds	TD	Int
N.C. State	0-1	0	0	0
Northwestern		– DNP –		
Army		– DNP –		
Navy		– DNP –		
Maryland		– DNP –		
Florida State	5-16	79	2	1
Virginia		– DNP –		
Wake Forest		– DNP –		
Clemson		– DNP –		
Georgia Tech		– DNP –		
North Carolina		– DNP –		

1998				
Opponent	C-A	Yds	TD	Int
Western Carolina	0-0	0	0	0
Northwestern	0-0	0	0	0
Florida State	0-1	0	0	0
Virginia	0-0	0	0	0
Georgia Tech	0-0	0	0	0
Wake Forest	0-0	0	0	0
N.C. State	0-0	0	0	0
Clemson	0-0	0	0	0
Vanderbilt	0-0	0	0	0
Maryland	0-0	0	0	0
North Carolina	4-9	45	0	0

1999

Opponent	C-A	Yds	TD	Int
East Carolina	0-0	0	0	0
Northwestern	12-32	153	0	0
Vanderbilt ¹	0-4	0	0	0
Florida State	6-13	62	1	1
Virginia	0-0	0	0	0
Georgia Tech	0-0	0	0	0
N.C. State	0-0	0	0	0
Maryland	0-0	0	0	0
Clemson	2-6	13	0	0
Wake Forest ²	12-19	128	2	1
North Carolina	3-6	55	0	0

Year	G/GS	Cmp	Att	Pct.	Yards	TD	Int
1996	5/0	12	32	.375	164	2	3
1997	2/0	5	17	.294	79	2	1
1998	11/0	4	10	.400	45	0	0
1999	11/2	35	80	.438	411	3	2
Total	29/2	56	139	.403	699	7	6

- Born October 26, 1976
- Jersey #7
- Lettered four seasons (1996-97-98-99)
- Came off the bench for injured starter Bobby Campbell (shoulder) to complete 5-of-16 (.313) passes for 79 yards with two TDs and one INT in 51-27 home loss to No. 4 Florida State on October 11, 1997
- First career start came on September 25, 1999, against Vanderbilt; completed 0-of-4 (.000) passes in a 31-14 home loss; replaced by Bobby Campbell after Duke produced two net offensive yards on three possessions
- Only other starting assignment came on November 13, 1999, against Wake Forest for Senior Day; completed 12-of-19 (.632) passes for 128 yards with two TDs and one INT in a 48-35 home win
- Career rushing: 41-(-61) (-1.49 avg.; 2 TDs)

Dave Trice	Charlottesville, Va				
1968					
Opponent	C-A	Yds	TD	Int	
South Carolina		- DNP -			
Michigan	4-8	67	0	1	
Maryland	6-7	91	0	0	
Virginia	1-4	14	0	0	
Clemson	2-2	44	0	0	
Army	9-20	129	0	1	
Georgia Tech	0-2	0	0	1	
N.C. State		- DNP -			
Wake Forest		- DNP -			
North Carolina	1-1	70	0	0	

Year	G/GS	Cmp	Att	Pct.	Yards	TD	Int
1968	7/0	23	44	.523	415	0	3
Total	7/0	23	44	.523	415	0	3

- Born April 1, 1948
- Jersey #16
- Lettered two seasons (1968-69)
- Played for the freshman team in 1966, completing 34-of-61 (.557) passes for 470 yards and five TDs
- Slated to start at QB in 1968, but suffered knee injury in final preseason scrimmage, opening the door for future three-time All-ACC selection Leo Hart to start the first of 31 straight games in the season-opener at South Carolina on September 21, 1968
- Moved to DB in for senior season (1969)
- Career rushing: 35-115 (3.29 avg.; 3 TDs)
- Career defense: 2 INTs

Dave Uible		Shaker Heights, Ohio			
1962					
Opponent	C-A	Yds	TD	Int	
Southern California		- DNP -			
South Carolina	0-0	0	0	0	
Florida		- DNP -			
California	0-1	0	0	1	
Clemson		- DNP -			
N.C. State		- DNP -			
Georgia Tech		- DNP -			
Maryland		- DNP -			
Wake Forest	0-1	0	0	0	
North Carolina		- DNP -			

1963

1700				
Opponent	C-A	Yds	TD	Int
South Carolina ¹	10-17	108	0	0
Virginia ²	3-5	26	0	1
Maryland		- DNP -		
California		- DNP -		
Clemson		- DNP -		
N.C. State		- DNP -		
Georgia Tech		- DNP -		
Wake Forest		- DNP -		
Navy		– DNP –		
North Carolina		- DNP -		

Year	G/GS	Cmp	Att	Pct.	Yards	TD	Int
1962	3/0	0	2	.000	0	0	1
1963	2/2	13	22	.591	134	0	1
Total	5/2	13	24	.542	134	0	2

- Born January 18, 1942
- Jersey #13
- Lettered two seasons (1962-63)
- Left-handed OB
- First career start came in the season-opener on September 21, 1963, against South Carolina; completed 10-of-17 (.588) passes for 108 yards in a 22-14 home win
- In week two against Virginia on September 28, 1963, suffered knee injury in first half and missed the remainder of the season
- Career rushing: 14-6 (0.43 avg.)
- Lettered three seasons (1962-63-64) as a first baseman on the Duke baseball team; in 63 career games, batted .270 (61-of-226) with 37 runs scored, 10 doubles, five triples, four home runs and 48 RBI
- Two-time All-ACC selection on the diamond (2nd team in 1962 & 1st team in 1963)

Drew WalstonCollege Park, Ga. 1982

Opponent	C-A	Yds	TD	Int
Tennessee		- DNP -		
South Carolina	0-0	0	0	0
Virginia	1-1	4	0	0
Navy	0-0	0	0	0
Virginia Tech	0-0	0	0	0
Clemson	0-0	0	0	0
Maryland	0-0	0	0	0
Georgia Tech	0-0	0	0	0
Wake Forest	0-3	0	0	0
N.C. State	0-0	0	0	0
North Carolina	0-0	0	0	0

1983

Opponent	C-A	Yds	TD	Int
Virginia	0-0	0	0	0
Indiana	0-0	0	0	0
South Carolina	0-0	0	0	0
Miami (Fla.)	3-8	31	0	0
Virginia Tech	0-0	0	0	0
Clemson	0-0	0	0	0
Maryland	2-2	15	0	0
Georgia Tech	0-0	0	0	0
Wake Forest	0-0	0	0	0
N.C. State	0-0	0	0	0
North Carolina	0-0	0	0	0

1984

1707				
Opponent	C-A	Yds	TD	Int
Indiana ¹	1-3	6	0	1
South Carolina ²	6-12	59	0	2
Army	1-1	11	0	0
Virginia	4-6	43	0	1
Virginia Tech	6-7	64	0	0
Clemson ³	13-26	185	0	1
Maryland ⁴	8-14	60	0	2
Georgia Tech	2-3	5	0	0
Wake Forest	0-0	0	0	0
N.C. State	4-6	61	0	0
North Carolina	0-0	0	0	0

Year	G/GS	Cmp	Att	Pct.	Yards	TD	Int
1982	10/0	1	4	.250	4	0	0
1983	11/0	5	10	.500	46	0	0
1984	11/4	45	78	.577	494	0	7
1985	0/0	0	0	.000	0	0	0
Total	32/4	51	92	.554	544	0	7

- Born August 19, 1965
- Jersey #10
- Lettered four seasons (1982-83-84-85)
- First career start came in the season-opener on September 8, 1984; completed 1-of-3 (.333) passes for six yards with one INT in a 31-24 home win over Indiana
- Served as the holder on placement kicks
- Missed spring practice in 1985 due to shoulder surgery; did not see action that fall but did earn a varsity letter
- Career rushing: 28-(-110) (-3.93 avg.; 1 TD)

Glen Wild			Pittsbur	gh, Pa.
1950				
Opponent	C-A	Yds	TD	Int
South Carolina	0-0	0	0	0
Pittsburgh	3-5	35	1	0
Tennessee	1-3	2	0	2
N.C. State	0-0	0	0	0
Richmond	0-3	0	0	1
Maryland	0-1	0	0	0
Georgia Tech	0-0	0	0	0
Wake Forest	0-0	0	0	0
Virginia Tech	3-5	28	1	1

0-0

0

0

0

1951

North Carolina

Opponent	C-A	Yds	TD	Int
South Carolina	1-4	18	0	0
Pittsburgh	0-0	0	0	0
Tennessee	0-0	0	0	0
N.C. State	0-0	0	0	0
Virginia Tech	3-8	41	0	0
Virginia	0-0	0	0	0
Georgia Tech	0-0	0	0	0
Wake Forest	0-0	0	0	0
William & Mary	0-0	0	0	0
North Carolina	0-0	0	0	0

Year	G/GS	Cmp	Att	Pct.	Yards	TD	Int
1949	-	19	29	.655	288	2	1
1950	10/0	7	17	.412	65	2	4
1951	10/0	4	12	.333	59	0	0
Total	-	30	58	.517	412	4	5

- Born January 24, 1929
- Jersey #20
- Lettered three seasons (1949-50-51)
- Career rushing: 59-177 (3.00 avg.; 1 TD)
- Career punting: 7-272 (38.86 avg.)

Chris Wispelwey		Pompton Plains, N.J.			
2001					
Opponent	C-A	Yds	TD	Int	
Florida State		- DNP -			
Rice		- DNP -			
Northwestern		- DNP -			
Virginia		- DNP -			
Georgia Tech		- DNP -			
Wake Forest		- DNP -			
Maryland	0-1	0	0	0	
Vanderbilt		- DNP -			
N.C. State		- DNP -			
North Carolina	1-2	26	0	0	
Clemson	1-1	29	1	0	

2002

Opponent	C-A	Yds	TD	Int
East Carolina		- DNP -		
Louisville		- DNP -		
Northwestern		- DNP -		
Florida State		- DNP -		
Navy	3-3	27	0	0
Virginia		- DNP -		
Wake Forest		- DNP -		
N.C. State	0-0	0	0	0
Maryland	2-3	26	1	0
Clemson	0-0	0	0	0
Georgia Tech	0-0	0	0	0
North Carolina	0-0	0	0	0

Year	G/GS	Cmp	Att	Pct.	Yards	TD	Int
2001	3/0	2	4	.500	55	1	0
2002	6/0	5	6	.833	53	1	0
2003	0/0	0	0	.000	0	0	0
Total	9/0	7	10	.700	108	2	0

- Born April 12, 1982
- Jersey #10
- Lettered three seasons (2001-02-03)
- Redshirted in 2000
- Career rushing: 3-5 (1.67 avg.)

- First career start came on September 24, 1966; completed only pass attempt for nine yards in a 14-7 road win over Pittsburgh
- Slowed by elbow and ankle injuries in 1966
- Started all 10 games in 1967
- Career rushing: 60-214 (3.57 avg.)
- Second round selection (52nd overall pick) of the New York Jets in the 1969 AFL-NFL Common Draft
- Played six seasons (1969-74) with the Jets, starting a total of 19 games (5-14 as a starter)
- Saw action in 31 career games, completing 246-of-503 (.489) passes for 2,970 yards with 18 TDs and 23 INTs
- Served as backup to Hall of Fame QB Joe Namath
- Top seasons came in 1970 (1,265 passing yards with nine TDs) and 1973 (1,228 passing yards with nine TDs)

Career NFL Passing Statistics

> New York Jets (1969-74)

Year	G/GS	Cmp	Att	Pct.	Yards	TD	Int
1969	4/0	4	9	.444	67	0	2
1970	10/9	96	188	.511	1,265	9	9
1971	5/4	42	97	.433	395	0	2
1972	0/0	0	0	.000	0	0	0
1973	9/6	101	201	.502	1,228	9	8
1974	3/0	3	8	.375	15	0	2
Total	31/19	246	503	.489	2,970	18	23

Al Woodall			Erwi	in, N.C.
1966				
Opponent	C-A	Yds	TD	Int
West Virginia	11-16	135	0	2
Pittsburgh ¹	1-1	9	0	0
Virginia		- DNP -		
Maryland	11-15	104	1	0
Clemson ²	3-15	54	0	1
N.C. State ³	13-24	180	1	1
Georgia Tech	0-0	0	0	0
Navy	0-0	0	0	0
Notre Dame		– DNP –		
North Carolina		- DNP -		

1967

Opponent	C-A	Yds	TD	Int
Wake Forest⁴	8-11	177	1	0
Michigan ⁵	6-16	84	0	1
South Carolina ⁶	10-14	91	0	2
Army ⁷	4-11	39	0	1
Virginia ⁸	5-7	73	0	0
Clemson ⁹	9-19	83	0	0
N.C. State ¹⁰	11-20	145	0	1
Georgia Tech ¹¹	12-25	166	1	3
Navy ¹²	6-9	71	0	0
North Carolina ¹³	8-18	80	۸	1

Year	G/GS	Cmp	Att	Pct.	Yards	TD	Int
1966	7/3	39	71	.549	482	2	4
1967	10/10	79	150	.527	1,009	2	9
Total	17/13	118	221	.534	1,491	4	13

- Born December 7, 1945
- Jersey #18
- Lettered two seasons (1966-67)
- Played on the freshman team in 1964; completed 35-of-58 (.603) passes for 442 yards
- Did not play in 1965

QUARTERBACK STARTING DEBUTS

Year	Quarterback	Class	First Game	Result	Rushing	Passing	W	L	Т	Pct.
1951	Jerry Barger	Fr.	*%South Carolina	W, 34-6	13-8, 0 TD	9-12-0, 146, 1 TD	17	8	3	.661
1952	Worth Lutz	So.	*%WASHINGTON & LEE	W, 34-0	19-85, 1 TD	4-4-0, 56, 1 TD	11	2	0	.846
1955	Sonny Jurgensen	Jr.	*^N.C. State	W, 33-7	9-43, 1 TD	2-6-1, 20, 0 TD	10	3	2	.733
1955	Dale Boyd	Sr.	Georgia Tech	L, 0-27	10-10, 0 TD	2-5-0, 22, 0 TD	0	1	0	.000
1956	Bob Brodhead	So.	TENNESSEE	L, 20-33	14-20, 1 TD	3-6-0, 25, 0 TD	12	9	2	.565
1958	Pryor Millner	Sr.	ILLINOIS	W, 15-13	1-(-3), 0 TD	0-0-0, 0, 0 TD	1	0	0	1.000
1959	George Harris	Sr.	*^South Carolina	L, 7-12	4-(-8), 0 TD	1-3-0, 14, 0 TD	3	4	0	.429
1959	Don Altman	So.	ARMY WEST POINT	L, 6-21	4-(-21), 0 TD	1-3-0, 7, 0 TD	8	5	0	.615
1961	Walt Rappold	Jr.	*^South Carolina	W, 7-6	7-11, 0 TD	6-11-1, 68, 0 TD	15	5	0	.750
1963	Dave Uible	Jr.	*^SOUTH CAROLINA	W, 22-14	8-12, 0 TD	10-17-0, 108, 0 TD	2	0	0	1.000
1963	Scotty Glacken	So.	^Maryland	W, 30-12	4-(-11), 1 TD	6-14-0, 106, 1 TD	11	11	2	.500
1965	Todd Orvald	Jr.	Georgia Tech	L, 23-35	7-(-19), 0 TD	17-27-3, 237, 3 TD	4	3	0	.571
1966	Al Woodall	Jr.	Pittsburgh	W, 14-7	3-6, 0 TD	1-1-0, 9, 0 TD	5	8	0	.385
1966	Tom Edens	So.	GEORGIA TECH	L, 7-48	2-(-11), 0 TD	2-13-1, 27, 0 TD	0	<u>1</u> 1	0	.000
1966	Larry Davis	Jr.	Navy	W, 9-7	27-103, 0 TD	3-7-1, 64, 0 TD	2		0	.667
1968	Leo Hart	So.	*^South Carolina	W, 14-7	18-0, 0 TD	16-25-0, 214, 1 TD	13	17	1_0	.435
1971	Dennis Satyshur	Sr.	*Florida	W, 12-6	4-(-9), 0 TD	3-7-0, 39, 0 TD	6 0	3 2	0	.667
1971	Rich Searl	Sr.	^Wake Forest	L, 7-23	20-37, 1 TD	5-15-0, 72, 0 TD	2	3	0	.000
1972 1972	Bob Albright Hal Spears	Jr. Fr.	*Alabama ^N.C. State	L, 12-35 L, 0-17	5-(-18), 0 TD 7-5, 0 TD	8-13-1, 103, 2 TD	<u>Z</u>	6	0	<u>.400</u> .538
1972	Mark Johnson	So.	^MARYLAND	W, 20-14	19-114, 1 TD	1-8-1, 9, 0 TD 5-8-1, 54, 1 TD	4	8	1	.346
1973	Roger Neighborgall	So.	^Maryland	L, 10-30	8-(-20), 0 TD	9-19-1, 143, 1 TD	0	2	0	.000
1974	Bob Corbett	Jr.	South Carolina	W, 20-14	3-6, 0 TD	1-2-0, 15, 0 TD	3	4	0	.429
1975	Mike Dunn	Fr.	Army West Point	W, 20 14 W, 21-10	11-52, 0 TD	4-9-1, 47, 0 TD	 15	17	3	.471
1978	Stanley Driskell	Jr.	*GEORGIA TECH	W, 28-10	7-46, 1 TD	6-15-0, 153, 1 TD	2	9		.208
1979	Craig Browning	So.	*EAST CAROLINA	W, 28-14	13-28, 0 TD	3-6-0, 25, 0 TD	1	0	0	1.000
1980	Ben Bennett	Fr.	*EAST CAROLINA	L, 10-35	7-(-55), 0 TD	11-23-1, 128, 1 TD	13	25	0	.342
1980	Brent Clinkscale	So.	Indiana	L, 21-31	2-(-20), 0 TD	3-10-0, 9, 0 TD	0	1	0	.000
1981	Ron Sally	So.	South Carolina	L, 3-17	10-8, 0 TD	7-27-3, 72, 0 TD	4	3	0	.571
1984	Drew Walston	Jr.	*INDIANA	W, 31-24	2-(-1), 1 TD	1-3-1, 6, 0 TD	1	3	0	.250
1984	Steve Slayden	Fr.	^VIRGINIA	L, 10-38	6-(-12), 0 TD	13-25-3, 108, 0 TD	13	23	0	.361
1985	Anthony Dilweg	R-Fr.	OHIO	W, 34-13	3-(-15), 0 TD	9-15-1, 108, 0 TD	8	4	1	.654
1989	Billy Ray	R-Jr.	*South Carolina	L, 21-27	3-5, 0 TD	28-39-3, 341, 2 TD	8	7	0	.533
1989	Dave Brown	R-Fr.	^Wake Forest	W, 52-35	5-2, 1 TD	24-36-1, 444, 4 TD	7	10	1	.417
1992	Steve Prince	Sr.	*^Florida State	L, 21-48	1-8, 0 TD	4-10-1, 54, 0 TD	1	4	0	.200
1992	Spence Fischer	So.	EAST CAROLINA	W, 45-14	5-9, 0 TD	20-29-2, 222, 3 TD	15	22	0	.405
1993	Joe Pickens	R-Jr.	*^FLORIDA STATE	L, 7-45	2-(-26), 0 TD	6-21-1, 53, 0 TD	0	2	0	.000
1996	David Green	R-Jr.	*^Florida State	L, 7-44	8-6, 0 TD	6-12-0, 40, 0 TD	0	8	0	.000
1996	Matt Rader	R-So.	NORTHWESTERN	L, 13-38	14-9, 0 TD	27-46-2, 289, 1 TD	0	4	0	.000
1997	Bobby Campbell	R-Fr.	*^N.C. STATE	L, 14-45	10-10, 2 TD	13-26-1, 189, 0 TD	1	11	0	.083
1997	Spencer Romine	R-Fr.	ARMY WEST POINT	W, 20-17	9-19, 0 TD	12-20-2, 159, 1 TD	7	15	0	.318
1999	Kevin Thompson	R-Sr.	VANDERBILT	L, 14-31	1-5, 0 TD	0-4-0, 0, 0 TD	1	1	0	.500
2000	D. Bryant	So.	^CLEMSON	L, 22-52	12-(-52), 0 TD	16-35-1, 168, 0 TD	0	18	0	.000
2002	Adam Smith	So.	*EAST CAROLINA	W, 23-16	1-(-11), 0 TD	5-11-0, 52, 0 TD	2	13	0	.133
2003	Mike Schneider	R-Fr.	WESTERN CAROLINA	W, 29-3	7-20, 0 TD	5-9-0, 61, 0 TD	6	17	0	.261
2003	Chris Dapolito	Jr.	^North Carolina	W, 30-22	8-42, 0 TD	5-7-0, 81, 0 TD	1	1	0	.500
2005	Zack Asack	Fr.	NAVY	L, 21-28	17-58, 1 TD	12-16-1, 111, 0 TD	0	7	0	.000
2006	Marcus Jones	So.	*RICHMOND	L, 0-13	3-6, 0 TD	2-6-0, 11, 0 TD	0	1	0	.000
2006	Thaddeus Lewis	Fr.	^Wake Forest	L, 13-14	11-1, O TD	21-32-0, 305, 1 TD	10	36	0	.217
2010	Sean Renfree	R-So.	*ELON	W, 41-27	2-(-1), 0 TD	31-39-0, 350, 2 TD	12	23	0	.343
2010	Brandon Connette	Fr.	^MIAMI	L, 13-28	11-(-2), 1 TD	4-6-0, 30, 0 TD	1	3	0	.250
2012	Anthony Boone	R-So.	^VIRGINIA	W, 42-17	7-41, 0 TD	18-31-0, 212, 4 TD	19	6	0	.760
2015	Thomas Sirk	R-Jr.	*Tulane	W, 37-7	15-68, 0 TD	27-40-0, 289, 2 TD	8	4	0	.667
2015	Parker Boehme	R-So.	^PITTSBURGH	L, 13-31	11-80, 1 TD	23-42-1, 248, 0 TD	0	1	0	.000
2016	Daniel Jones	R-Fr.	*N.C. CENTRAL	W, 49-6	2-28, 1 TD	10-15-0, 189, 2 TD	17	19	0	.472
2018	Quentin Harris	R-Jr.	Baylor	W, 40-27	14-83, 0 TD	12-30-0, 174, 3 TD	7	7	0	.500
2020	Chase Brice	Gr.	*^Notre Dame	L, 13-27	10-20, 1 TD	20-37-0, 259, 0 TD	2	9	0	.182
2021	Gunnar Holmberg	Gr.	*Charlotte	L, 28-31	9-(-5), 0 TD	20-29-0, 228, 1 TD	3	8	0	.273
2021	Riley Leonard	Fr.	^Virginia Tech	L, 17-48	16-30, 0 TD	7-16-0, 84, 0 TD	0	1	0	.000

^{*}Season opener; %Southern Conference game; ^ACC game; Home games in all caps



PASSING RECORDS

Most	Passing	Yards,	Quarter
------	----------------	--------	---------

1	Ben Bennett (4th)	262 vs. Navy, 1982
2.	David Green (4th)	256 vs. Georgia Tech, 1997
3.	Sean Renfree (4th)	203 vs. Miami, 2012
4.	Ben Bennett (4th)	194 vs. N.C. State, 1983
	Sean Renfree (4th)	194 vs. Army West Point, 2010
6.	Daniel Jones (3rd)	192 vs. Pittsburgh, 2018
7.	Spencer Romine (2nd)	186 vs. Maryland, 1999

Most Passing Yards, Half

1.	David Green (2nd)	335 vs. Georgia Tech, 1997
2.	Ben Bennett (2nd)	323 vs. Navy, 1982
3.	Anthony Dilweg (1st)	300 vs. Virginia, 1988
4.	Sean Renfree (2nd)	294 vs. Miami, 2012
5.	Dave Brown (1st)	291 vs. North Carolina, 1989
6.	Dave Brown (1st)	282 vs. N.C. State, 1989
7.	Ben Bennett (1st)	276 vs. Wake Forest, 1980
	Ben Bennett (2nd)	276 vs. N.C. State, 1983
9.	D. Bryant (2nd)	271 vs. N.C. State, 2001
10.	Anthony Dilweg (1st)	264 vs. The Citadel, 1988

	t Passing Yards,	Game
1.	Dave Brown	479 vs. North Carolina, 1989
2.	Anthony Dilweg	475 vs. Wake Forest, 1988
3.	Ben Bennett	469 vs. Wake Forest, 1980
4.	Thaddeus Lewis	459 vs. N.C. State, 2009
5.	Steve Slayden	458 vs. N.C. State, 1987
6.	Dave Brown	444 vs. Wake Forest, 1989
7.	Ben Bennett	442 vs. N.C. State, 1983
8.	Sean Renfree	432 vs. Miami, 2012
9.	Thaddeus Lewis	428 vs. Navy, 2007
10.	Anthony Boone	427 vs. Texas A&M, 2013
11.	Daniel Jones	423 vs. Temple, 2018
12.	Anthony Dilweg	410 vs. The Citadel, 1988
13.	Ben Bennett	407 vs. Wake Forest, 1982
14.	Spencer Romine	404 vs. Maryland, 1999
15.	D. Bryant	400 vs. N.C. State, 2001
16.	Ben Bennett	397 vs. Maryland, 1981
17.	Steve Slayden	396 vs. Georgia Tech, 1987
	Daniel Jones	396 vs. Pittsburgh, 2018
19.	Spence Fischer	395 vs. North Carolina, 1994
20.	Anthony Dilweg	391 vs. Virginia, 1988
_0.	Riley Leonard	391 vs. Wake Forest, 2022
22.	Thaddeus Lewis	387 vs. Wake Forest, 2009
23.	Dave Brown	385 vs. Clemson, 1991
24.	Spence Fischer	384 vs. North Carolina, 1993
25.	Anthony Dilweg	379 vs. Maryland, 1988
26.	Dave Brown	374 vs. N.C. State, 1989
27.	Steve Slayden	373 vs. Maryland, 1987
28.	Thaddeus Lewis	371 vs. Maryland, 2009
29.	Sean Renfree	368 vs. Boston College, 201
30.	Ben Bennett	367 vs. Clemson, 1983
31.	Ben Bennett	363 vs. Navy, 1982
32.	Anthony Dilweg	362 vs. North Carolina, 1988
JL.	Spence Fischer	362 vs. Army West Point, 1995
34.	_	361 vs. North Carolina, 2018
	Daniel Jones	360 vs. Virginia, 1995
35.	Spence Fischer	
36.	Thaddeus Lewis	359 vs. Virginia Tech, 2009
37.	Sean Renfree	358 vs. Wake Forest, 2010
20	Sean Renfree	358 vs. Cincinnati, 2012
39.	Anthony Dilweg	357 vs. N.C. State, 1988
44	Spence Fischer	357 vs. Army West Point, 1993
41.	Anthony Dilweg	353 vs. Northwestern, 1988
	Adam Smith	353 vs. N.C. State, 2002
43.	Thaddeus Lewis	350 vs. Richmond, 2009
	Sean Renfree	350 vs. Elon, 2010
<u>45.</u>	Anthony Dilweg	349 vs. Vanderbilt, 1988
46.	Spence Fischer	347 vs. N.C. State, 1995
47.	Daniel Jones	346 vs. Wake Forest, 2017
48.	Quentin Harris	345 vs. North Carolina A&T, 2019
49.	Thaddeus Lewis	343 vs. Virginia, 2009

50.	Billy Ray	341 vs. South Carolina, 1989
51.	Dave Brown	337 vs. North Carolina, 1990
52.	Ron Sally	336 vs. Virginia, 1981
53.	David Green	335 vs. Georgia Tech, 1997
	Sean Renfree	335 vs. FIU, 2011
55.	Dave Brown	334 vs. Maryland, 1991
	Sean Renfree	334 vs. Georgia Tech, 2010

Most Passing Yards, Season

1.	Anthony Dilweg	1988	3,824
2.	Thaddeus Lewis	2009	3,330
3.	Sean Renfree	2010	3,131
4.	Sean Renfree	2012	3,113
5.	Ben Bennett	1983	3,086
6.	Ben Bennett	1982	3,033
7.	Riley Leonard	2022	2,967
8.	Steve Slayden	1987	2,924
9.	Sean Renfree	2011	2,891
10.	Daniel Jones	2016	2,836
11.	Dave Brown	1991	2,794
12.	Anthony Boone	2014	2,700
13.	Daniel Jones	2017	2,691
14.	Daniel Jones	2018	2,674
15.	Spence Fischer	1995	2,668
16.	Thomas Sirk	2015	2,625
17.	Spence Fischer	1993	2,561
18.	D. Bryant	2001	2,454
19.	Thaddeus Lewis	2007	2,430
20.	Gunnar Holmberg	2021	2,358
21.	Spence Fischer	1994	2,285
22.	Anthony Boone	2013	2,260
23.	Leo Hart	1968	2,238
24.	Leo Hart	1970	2,236
25.	Thaddeus Lewis	2008	2,171
26.	Chase Brice	2020	2,170
27.	Thaddeus Lewis	2006	2,134
28.	Quentin Harris	2019	2,078
29.	Ben Bennett	1980	2,050
30.	Billy Ray	1989	2,035
31.	Adam Smith	2002	2,031
32.	Steve Slayden	1985	1,937
33.	Steve Slayden	1986	1,914
34.	Leo Hart	1969	1,642
35.	Spencer Romine	1999	1,638
36.	Mike Schneider	2004	1,527
37.	Spence Fischer	1992	1,505
38.	Dave Brown	1989	1,479

Most Passing Yards Per Game, Season

ı.	Anthony Dilweg (3,824-11)	1988	341.64
2.	Steve Slayden (2,924-10)	1987	292.40
3.	Ben Bennett (3,086-11)	1983	280.54
4.	Thaddeus Lewis (3,330-12)	2009	277.50
5.	Ben Bennett (3,033-11)	1982	275.73

Most Passing Yards, Career

1.	Thaddeus Lewis	2006-09	10,065
2.	Ben Bennett	1980-83	9,614
3.	Sean Renfree	2009-12	9,465
4.	Spence Fischer	1992-95	9,019
5.	Daniel Jones	2016-18	8,201
6.	Steve Slayden	1984-87	8,004
7.	Leo Hart	1968-70	6,116
8.	Anthony Boone	2011-14	5,789
9.	Dave Brown	1989-91	5,717
10.	Anthony Dilweg	1985-88	4,557
11.	D. Bryant	2000-01	3,902
12.	Spencer Romine	1997-00	3,545
13.	Mike Dunn	1975-78	3,511
14.	Riley Leonard	2021-Pres.	3,348
15.	Billy Ray	1989-90	3,282

16.	Scotty Glacken	1963-65	3,179
17.	Mike Schneider	2003-05	3,098
18.	Bobby Campbell	1997-00	2,725
19.	Thomas Sirk	2014-16	2,692
20.	Adam Smith	2001-03	2,549
21.	Gunnar Holmberg	2018-21	2,519
22.	Billy Cox	1948-50	2,455
23.	Chase Brice	2020	2,170
24.	Walt Rappold	1959-62	1,988
25.	Hal Spears	1972-75	1,747
26.	Bob Corbett	1974-75	1,585
27.	David Green	1994-97	1,517
28.	Al Woodall	1966-67	1,501
29.	Brandon Connette	2010-13	1,410
30.	Stanley Driskell	1977-79	1,390

Most Passing Yards Per Game, Career

1.	Sean Renfree (9,465-41)	2009-12	230.85
2.	Ben Bennett (9,614-42)	1980-83	228.91
3.	Daniel Jones (5,527-25)	2016-18	227.81
4.	Spence Fischer (9,019-42)	1992-95	214.74
5.	Thaddeus Lewis (10,065-47)	2006-09	214.15

Highest Pass Completion Pct., Game (15 att.)

ınıyı	ingliest rass completion ret., dame (15 att.)			
1.	Sean Renfree (28-30)	.933 vs. Navy, 2010		
2.	Quentin Harris (24-27)	.889 vs. Middle Tenn. St., 2019		
3.	Spence Fischer (23-27)	.852 vs. Navy, 1994		
4.	Anthony Boone (24-29)	.828 vs. Wake Forest, 2013		
5.	Thaddeus Lewis (19-23)	.826 vs. Northwestern, 2007		
6.	Ben Bennett (27-33)	.818 vs. Georgia Tech, 1983		
	Steve Slayden (18-22)	.818 vs. Ohio, 1986		
8.	Anthony Boone (31-38)	.816 vs. Navy, 2013		
9.	Spence Fischer (29-36)	.806 vs. Army West Point, 1993		
10.	Thaddeus Lewis (40-50)	.800 vs. N.C. State, 2009		
	Anthony Boone (16-20)	.800 vs. N.C. Central, 2013		
	Riley Leonard (24-30)	.800 vs. Temple, 2022		
13.	Sean Renfree (31-39)	.795 vs. Elon, 2010		
14.	Sean Renfree (22-28)	.786 vs. Wake Forest, 2012		
15.	Sean Renfree (41-53)	.773 vs. Boston College, 2011		
16.	Ben Bennett (27-35)	.771 vs. North Carolina, 1983		
17.	Bob Corbett (13-17)	.765 vs. North Carolina, 1974		
	Dave Brown (13-17)	.765 vs. W. Carolina, 1990		
	Daniel Jones (13-17)	.765 vs. Army West Point, 2018		

Highest Pass Completion Pct., Season (200 att.)

		,	
1.	Sean Renfree (297-441)	2012	.673
2.	Gunnar Holmberg (217-324)	2021	.670
3.	Sean Renfree (282-434)	2011	.650
4.	Anthony Boone (206-322)	2013	.63975
5.	Ben Bennett (300-469)	1983	.63966
6.	Riley Leonard (250-392)	2022	.63775
7.	Billy Ray (174-274)	1989	.635
8.	Ben Bennett (236-374)	1982	.631
9.	Daniel Jones (270-430)	2016	.628
10.	Thaddeus Lewis (224-361)	2008	.621
11.	Sean Renfree (285-464)	2010	.614
12.	Thaddeus Lewis (274-449)	2009	.610

Highest Pass Completion Pct., Career (500 att.)

1	Sean Renfree (898-1,389)	2009-12	.647
2.	Daniel Jones (764-1,275)	2016-18	.599
3.	Ben Bennett (820-1,375)	1980-83	.596
4.	Anthony Boone (540-923)	2011-14	.585
5.	Thaddeus Lewis (877-1,510)	2006-09	.58079
6.	Steve Slayden (699-1,204)	1984-87	.58056
7.	Anthony Dilweg (342-594)	1985-88	.576
8.	Spence Fischer (786-1,369)	1992-95	.574
9.	Leo Hart (486-877)	1968-70	.554
10.	Dave Brown (464-845)	1989-91	.549
11.	Mike Schneider (288-547)	2003-05	.527

1.	Billy Cox	264.93 vs. Richmond, 1950
	(6-12, 213 yards, 3 TD, 1	INT)
2.	Billy Ray	240.31 vs. Western Carolina, 1990
	(12-16, 197 yards, 3 TD, C) INT)
3.	Thomas Sirk	233.45 vs. N.C. Central, 2015
	(15-22, 315 yards, 3 TD,	O INT)
4.	David Green	223.48 vs. Georgia Tech, 1997
	(21-27, 335 yards, 4 TD,	1 INT)
5.	Daniel Jones	216.51 vs. N.C. Central, 2016
	(10-15, 189 yards, 2 TD, 0	INT)
6.	Dave Brown	216.28 vs. Rutgers, 1991
	(18-26, 298 yards, 4 TD,	O INT)
7.	Thaddeus Lewis	215.49 vs. Northwestern, 2007
	(19-23, 246 yards, 3 TD,	O INT)
8.	Quentin Harris	211.51 vs. Middle Tennessee, 2019
	(24-27, 237 yards, 4 TD,	O INT)
9.	Dave Brown	201.38 vs. Wake Forest, 1989
	(24-36, 444 yards, 4 TD,	. 1 INT)
10.	Spence Fischer	198.61 vs. Navy, 1994
	(23-27, 286 vards, 2 TD,	O INT)

Highest Passing Efficiency, Season (200 att.)

Hig	hest Passing Efficiency, Sea	ison (200	att.)
1.	Ben Bennett	1982	142.45
	(236-374, 3,033 yards, 20 TD, 12 INT)		
2.	Riley Leonard	2022	141.13
	(250-392, 2,967 yards, 20 TD, 6 INT)		
3.	Sean Renfree	2012	136.32
	(297-441, 3,113 yards, 19 TD, 10 INT)		
4.	Anthony Dilweg	1988	134.89
	(287-484, 3,824 yards, 24 TD, 18 INT)		
5.	Thaddeus Lewis	2009	134.46
	(274-449, 3,330 yards, 20 TD, 8 INT)		
6.	Billy Ray	1989	133.74
	(174-274, 2,035 yards, 15 TD, 14 INT)		
7.	Daniel Jones	2018	131.69
	(237-392, 2,674 yards, 22 TD, 9 INT)		
8.	Gunnar Holmberg	2021	130.30
	(217-324, 2,538 yards, 7 TD, 8 INT)		
9.	Steve Slayden	1987	129.02
	(230-395, 2,924 yards, 20 TD, 16 INT)		
10.	Anthony Boone	2013	128.18
	(206-322, 2,260 yards, 13 TD, 13 INT)		
11.	Sean Renfree	2011	126.51
	(282-434, 2,891 yards, 14 TD, 11 INT)		
12.	Daniel Jones	2016	126.28
	(270-430, 2,836 yards, 16 TD, 9 INT)		
13.	Ben Bennett	1983	126.08
	(300-469, 3,086 yards, 17 TD, 12 INT)		
14.	Thaddeus Lewis	2007	125.67
	(199-360, 2,430 yards, 21 TD, 10 INT)		
15.	Spence Fischer	1994	125.07
	(204-346, 2,285 yards, 16 TD, 8 INT)		

Highest Passing Efficiency, Career (500 att.)

-	Anthony Dilwon		
1.	Anthony Dilweg	1985-88	128.94
	(342-594, 4,557 yards, 27 TD, 24 INT)		
2.	Sean Renfree	2009-12	128.25
	(898-1,389, 9,465 yards, 51 TD, 40 INT)		
3.	Ben Bennett	1980-83	123.28
	(820-1,375, 9,614 yards, 55 TD, 57 INT)		
4.	Daniel Jones	2016-18	122.86
	(764-1,275, 8,201 yards, 52 TD, 29 INT)		
5.	Thaddeus Lewis	2006-09	122.79
	(877-1,510, 10,065 yards, 67 TD, 40 INT)		
6.	Dave Brown	1989-91	120.33
	(464-845, 5,717 yards, 42 TD, 33 INT)		
7.	Anthony Boone	2011-14	119.57
	(540-923, 5,789 yards, 38 TD, 24 INT)		
8.	Steve Slayden	1984-87	117.92
	(699-1,204, 8,004 yards, 48 TD, 55 INT)		
9.	Spence Fischer	1992-95	117.61
	(786-1,369, 9,021 yards, 48 TD, 46 INT)		
10.	Leo Hart	1968-70	115.46
	(487-877, 6,116 yards, 23 TD, 32 INT)		
	, , . , , ,		

^{*}Minimum 11 attempts pre-1965 per NCAA standards

Most Pass Completions, Quarter

1	Ben Bennett (4th)	20 vs. Navy, 1982
2.	Ben Bennett (4th)	16 vs. N.C. State, 1983
	Thaddeus Lewis (4th)	16 vs. N.C. State, 2008
4.	D. Bryant (4th)	15 vs. N.C. State, 2001
	Thomas Sirk (4th)	15 vs. Miami, 2015

Most Pass Completions, Half

1.	Ben Bennett (2nd)	25 vs. Navy, 1982
2.	Ben Bennett (1st)	23 vs. Wake Forest, 1980
	Dave Brown (1st)	23 vs. North Carolina, 1989
	Thaddeus Lewis (2nd)	23 vs. N.C. State, 2008
5.	Ben Bennett (2nd)	22 vs. Clemson, 1983
	D. Bryant (2nd)	22 vs. N.C. State, 2001
	Thaddeus Lewis (1st)	22 vs. N.C. State, 2009
	Daniel Jones (2nd)	22 vs. Miami, 2016
9.	Spence Fischer (1st)	21 vs. North Carolina, 1994
	David Green (2nd)	21 vs. Georgia Tech, 1997
	Thaddeus Lewis (2nd)	21 vs. Richmond, 2009
	Sean Renfree (1st)	21 vs. Boston College, 2011
	Quentin Harris (1st)	21 vs. North Carolina A&T, 2019

Most Pass Completions, Game

1.	Sean Renfree	41 vs. Boston College, 2011
2.	Thaddeus Lewis	40 vs. N.C. State, 2009
3.	Ben Bennett	38 vs. Wake Forest, 1980
4.	Thaddeus Lewis	37 vs. N.C. State, 2008
	Sean Renfree	37 vs. Cincinnati, 2012
6.	Sean Renfree	36 vs. Miami, 2012
7.	Spence Fischer	35 vs. Virginia, 1995
	Sean Renfree	35 vs. Boston College, 2010
9.	Ben Bennett	34 vs. Clemson, 1983
	Anthony Dilweg	34 vs. Maryland, 1988
	Thaddeus Lewis	34 vs. North Carolina, 2008
	Thaddeus Lewis	34 vs. Richmond, 2009
	Daniel Jones	34 vs. Miami, 2016

Most Pass Completions, Season

1.	Ben Bennett	1983	300
2.	Sean Renfree	2012	297
3.	Anthony Dilweg	1988	287
4.	Sean Renfree	2010	285
5.	Sean Renfree	2011	282
6.	Thaddeus Lewis	2009	274
7.	Daniel Jones	2016	270
8.	Daniel Jones	2017	257
9.	Spence Fischer	1995	256
10.	Anthony Boone	2014	255

Most Pass Completions Per Game, Season

11103	t i ass completions i c	i duilie, deuseli	
1.	Ben Bennett (300-11)	1983	27.27
2.	Anthony Dilweg (287-11)	1988	26.09
3.	Sean Renfree (297-12)	2012	24.75
4.	Sean Renfree (285-12)	2010	23.75
5.	Sean Renfree (282-12)	2011	23.50

Most Pass Completions, Career

1.	Sean Renfree	2009-12	898
2.	Thaddeus Lewis	2006-09	877
3.	Ben Bennett	1980-83	820
4.	Spence Fischer	1992-95	786
5.	Daniel Jones	2016-18	764
6.	Steve Slayden	1984-87	699
7.	Anthony Boone	2011-14	540
8.	Leo Hart	1968-70	486
9.	Dave Brown	1989-91	464
10.	Anthony Dilweg	1985-88	342

Most Pass Completions Per Game, Career

<u>l.</u>	Sean Rentree (898-41)	2009-12	21.90
2.	Daniel Jones (764-36)	2016-18	21.22
3.	Ben Bennett (820-42)	1980-83	19.52
4.	Spence Fischer (786-42)	1992-95	18.71
5.	Thaddeus Lewis (877-47)	2006-09	18.66

Most Pass Attempts, Quarter

1.	Anthony Boone (4th)	26 vs. Miami, 2014
2.	Ben Bennett (4th)	24 vs. Navy, 1982
	Ben Bennett (4th)	24 vs. N.C. State, 1983
	D. Bryant (2nd)	24 vs. Clemson, 2001
	Thomas Sirk (4th)	24 vs. Miami, 2015
6.	D. Bryant (4th)	23 vs. N.C. State, 2001
	Sean Renfree (4th)	23 vs. Maryland, 2010
8.	Thaddeus Lewis (4th)	22 vs. N.C. State, 2008

Most Pass Attempts, Half

1.	D. Bryant (1st)	41 vs. Clemson, 2001
2.	Dave Brown (1st)	39 vs. North Carolina, 1989
3.	Sean Renfree (2nd)	37 vs. Maryland, 2010
4.	Spence Fischer (1st)	35 vs. North Carolina, 1994
5.	Ben Bennett (2nd)	34 vs. Clemson, 1983
	Thaddeus Lewis (2nd)	34 vs. Richmond, 2009
7.	Steve Slayden (2nd)	33 vs. N.C. State, 1987
	Anthony Dilweg (2nd)	33 vs. N.C. State, 1988
	Spence Fischer (2nd)	33 vs. Virginia, 1995
	D. Bryant (2nd)	33 vs. N.C. State, 2001
	Anthony Boone (2nd)	33 vs. Miami, 2014
	Daniel Jones (2nd)	33 vs. Miami, 2016

Most Pass Attempts, Game

1.	Ben Bennett	62 vs. Wake Forest, 1980
	Steve Slayden	62 vs. N.C. State, 1987
3.	Sean Renfree	59 vs. Miami, 2012
4.	Anthony Dilweg	57 vs. Maryland, 1988
	Spence Fischer	57 vs. North Carolina, 1994
6.	Anthony Dilweg	56 vs. N.C. State, 1988
	Spence Fischer	56 vs. Virginia, 1995
	D. Bryant	56 vs. Clemson, 200
	Sean Renfree	56 vs. Maryland, 2010
10.	Thaddeus Lewis	55 vs. Richmond, 2009
11.	Dave Brown	54 vs. North Carolina, 1989
	Daniel Jones	54 vs. Virginia, 2016
	Daniel Jones	54 vs. North Carolina, 2018

Most Pass Attempts, Season

1.	Anthony Dilweg	1988	484
2.	Ben Bennett	1983	469
3.	Sean Renfree	2010	464
4.	Anthony Boone	2014	453
	Daniel Jones	2017	453
6.	Thaddeus Lewis	2009	449
7.	Sean Renfree	2012	441
8.	Spence Fischer	1995	438
9.	Dave Brown	1991	437
10.	Sean Renfree	2011	434

Most Pass Attempts Per Game, Season

1.	Anthony Dilweg (484-11)	1988	44.00
2.	Ben Bennett (469-11)	1983	42.64
3.	Spence Fischer (438-11)	1995	39.82
4.	Dave Brown (437-11)	1991	39.73
5.	Steve Slayden (395-10)	1987	39.50

Most Pass Attempts, Career

<u>1</u>	Thaddeus Lewis	2006-09	1,510
2.	Sean Renfree	2009-12	1,389
3.	Ben Bennett	1980-83	1,375
4.	Spence Fischer	1992-95	1,369
5.	Daniel Jones	2016-18	1,275
6.	Steve Slayden	1984-87	1,204
7.	Anthony Boone	2011-14	923
8.	Leo Hart	1968-70	872
9.	Dave Brown	1989-91	845
10.	D. Bryant	2000-01	642

Most Pass Attempts Per Game, Career

1.	Daniel Jones (1,275-36)	2016-18	35.42
2.	Sean Renfree (1,389-41)	2009-12	33.88
3.	Ben Bennett (1,375-42)	1980-83	32.74
4.	Spence Fischer (1,369-42)	1992-95	32.60
5.	Thaddeus Lewis (1,510-47)	2006-09	32.13

Average Yards Per Completion, Game (15 att.)

1.	Stanley Driskell (6-153)	25.50 vs. Ga. Tech, 1978
2.	Anthony Dilweg (19-410)	21.58 vs. The Citadel, 1988
3.	Thomas Sirk (15-315)	21.00 vs. N.C. Central, 2015
4.	Bob Albright (6-125)	20.83 vs. N.C. State, 1972
5.	Leo Hart (13-260)	20.00 vs. North Carolina, 1970
6.	Ben Bennett (21-407)	19.38 vs. Wake Forest, 1982
7.	Ron Sally (18-336)	18.67 vs. Virginia, 1981
8.	Thaddeus Lewis (23-438) 18.61 vs. Navy, 2007
9.	Dave Brown (24-444)	18.50 vs. Wake Forest, 1989
10.	Riley Leonard (13-240)	18.46 vs. Northwestern, 2022

Average Yards Per Completion, Season (200 att.)

1.	Leo Hart (162-2,238)	1968	13.82
2.	Anthony Dilweg (287-3,824)	1988	13.324
3.	Spencer Romine (123-1,638)	1999	13.317
4.	Ben Bennett (110-1,445)	1981	13.126
5.	D. Bryant (187-2,454)	2001	13.123
6.	Ben Bennett (236-3,033)	1982	12.85
7.	Steve Slayden (230-2,924)	1987	12.71
8.	Scotty Glacken (101-1,265)	1963	12.53
9.	Thaddeus Lewis (274-3,330)	2009	12.15

Average Yards Per Completion, Career (500 att.)

1.	Anthony Dilweg (342-4,557)	1985-88	13.33
2.	Spencer Romine (281-3,545)	1997-2000	12.62
3.	Leo Hart (486-6,116)	1968-70	12.58
4.	D. Bryant (316-3,902)	2000-01	12.34
5.	Dave Brown (464-5,717)	1989-91	12.32
6.	Mike Dunn (288-3,511)	1975-78	12.19
7.	Thaddeus Lewis (877-10,065)	2006-09	11.48

Average Yards Per Attempt, Game (15 att.)

1.	Ron Salley (26-336)	12.92 vs. Virginia, 1981
2.	Daniel Jones (15-189)	12.60 vs. N.C. Central, 2016
3.	David Green (27-335)	12.41 vs. Georgia Tech, 1997
4.	Dave Brown (36-444)	12.33 vs. Wake Forest, 1989
5.	Billy Ray (16-197)	12.31 vs. W. Carolina, 1990

Average Yards Per Attempt, Season (200 att.)

1.	Ben Bennett (374-3,033)	1982	8.11
2.	Anthony Dilweg (484-3,824)	1988	7.90
3.	Riley Leonard (392-2,967)	2022	7.57
4.	Leo Hart (301-2,238)	1968	7.44
5.	Billy Ray (274-2,035)	1989	7.43
6.	Thaddeus Lewis (449-3,330)	2009	7.42
7.	Steve Slayden (395-2,924)	1987	7.40
8.	Gunnar Holmberg (324-2,358)	2021	7.28
9.	Leo Hart (308-2,236)	1970	7.26
10.	Ben Bennett (202-1,445)	1981	7.15

Average Yards Per Attempt, Career (500 att.)

1.	Anthony Dilweg (594-4,559)	1985-88	7.67
2.	Ben Bennett (1,375-9,614)	1980-83	6.99
3.	Leo Hart (877-6,116)	1968-70	6.97
4.	Sean Renfree (1,389-9,465)	2009-12	6.81
5.	Dave Brown (845-5,717)	1989-91	6.77
6.	Thaddeus Lewis (1,510-10,065)	2006-09	6.67
7.	Steve Slayden (1,204-8,004)	1984-87	6.65
8.	Spence Fischer (1,369-9,021)	1992-95	6.59
9.	Daniel Jones (1,275-8,201)	2016-18	6.43
10.	Anthony Boone (923-5,789)	2011-14	6.27

Most Touchdown Passes, Quarter

1.	David Green (4th)	4 vs. Georgia Tech, 1997
2.	Ben Bennett (4th)	3 vs. Navy, 1982
	Dave Brown (2nd)	3 vs. N.C. State, 1989
	Daniel Jones (2nd)	3 vs. Northwestern, 2018
	Daniel Jones (3rd)	3 vs. Georgia Tech, 2018

Most Touchdown Passes, Half

1.	Scotty Glacken (1st)	4 vs. Rice, 1965
	Dave Brown (1st)	4 vs. N.C. State, 1989
	David Green (2nd)	4 vs. Georgia Tech, 1997
	Sean Renfree (2nd)	4 vs. Miami, 2012

Most Touchdown Passes, Game

1.	Steve Slayden	6 vs. Georgia Tech, 1987
2.	Thaddeus Lewis	5 vs. N.C. State, 2009
	Daniel Jones	5 vs. Temple, 2018
4.	Scotty Glacken	4 vs. Clemson, 1963
	Scotty Glacken	4 vs. Rice, 1965
	Ben Bennett	4 vs. Clemson, 1983
	Steve Slayden	4 vs. Vanderbilt, 1987
	Billy Ray	4 vs. Northwestern, 1989
	Dave Brown	4 vs. Wake Forest, 1989
	Dave Brown	4 vs. N.C. State, 1989
	Steve Prince	4 vs. North Carolina, 1992
	Spence Fischer	4 vs. North Carolina, 1994
	David Green	4 vs. Georgia Tech, 1997
	Thaddeus Lewis	4 vs. North Carolina, 2006
	Thaddeus Lewis	4 vs. Navy, 2007
	Thaddeus Lewis	4 vs. Wake Forest, 2007
	Sean Renfree	4 vs. Wake Forest, 2010
	Sean Renfree	4 vs. Georgia Tech, 2011
	Sean Renfree	4 vs. Memphis, 2012
	Anthony Boone	4 vs. Virginia, 2012
	Sean Renfree	4 vs. Miami, 2012
	Brandon Connette	4 vs. Pittsburgh, 2013
	Anthony Boone	4 vs. Elon, 2014
	Thomas Sirk	4 vs. Virginia Tech, 2015
	Daniel Jones	4 vs. Pittsburgh, 2018
	Quentin Harris	4 vs. North Carolina A&T, 2019
	Quentin Harris	4 vs. Middle Tennessee St., 2019
	Riley Leonard	4 vs. Wake Forest, 2022

Most Touchdown Passes, Season

1.	Anthony Dilweg	1988	24
2.	Daniel Jones	2018	22
3.	Thaddeus Lewis	2007	21
4.	Ben Bennett	1982	20
	Steve Slayden	1987	20
	Dave Brown	1991	20
	Thaddeus Lewis	2009	20
	Riley Leonard	2022	20
9.	Sean Renfree	2012	19
	Anthony Boone	2014	19
11.	Ben Bennett	1983	17
12.	Spence Fischer	1994	16
	Thomas Sirk	2015	16
	Daniel Jones	2016	16
	Quentin Harris	2019	16

Most Touchdown Passes, Career

1	Thaddeus Lewis	2006-09	6/
2.	Ben Bennett	1980-83	55
3.	Daniel Jones	2016-18	52
4.	Sean Renfree	2009-12	51
5.	Steve Slayden	1984-87	48
	Spence Fischer	1992-95	48
7.	Dave Brown	1989-91	42
8.	Anthony Boone	2011-14	38
9.	Anthony Dilweg	1985-88	27
10.	Scotty Glacken	1963-65	24

Most Games, 1+ Touchdown Passes, Season

1	Riley Leonard	2022	12
2.	Ben Bennett	1982	11
	Anthony Dilweg	1988	11
	Thaddeus Lewis	2007	11
5.	Thaddeus Lewis	2009	10
	Anthony Boone	2014	10
7.	Scotty Glacken	1963	9
	Ben Bennett	1980	9

Е	Ben Bennett	1983	9
	Oave Brown	1991	9
S	Spence Fischer	1994	9
S	Sean Renfree	2010	9
S	Sean Renfree	2012	9
T	homas Sirk	2015	9
	Daniel Jones	2016	9
	Daniel Jones	2018	9
C	Quentin Harris	2019	9

Most Games, 1+ Touchdown Passes, Career

1.	Thaddeus Lewis	2006-09	36
2.	Ben Bennett	1980-83	34
3.	Sean Renfree	2009-12	29
4.	Steve Slayden	1984-87	27
	Spence Fischer	1992-95	27
6.	Daniel Jones	2016-18	26
7.	Dave Brown	1989-91	18
	Anthony Boone	2011-14	18

Most Games, 2+ Touchdown Passes, Season

6 6 6
6
_
6
_
6
6
6
5
5
5
5
5
5
5
5
5
5

Most Games, 2+ Touchdown Passes, Career

1.	Thaddeus Lewis	2006-09	19
2.	Daniel Jones	2016-18	16
3.	Spence Fischer	1992-95	15
4.	Ben Bennett	1980-83	14
5.	Sean Renfree	2009-12	13
6.	Dave Brown	1989-91	12
	Anthony Boone	2011-14	12

Most Games, 3+ Touchdown Passes, Season

1.	Anthony Dilweg	1988	5
	Daniel Jones	2018	5
3.	Dave Brown	1989	4
	Dave Brown	1991	4
5.	Ben Bennett	1982	3
	Ben Bennett	1983	3
	Steve Slayden	1987	3
	Billy Ray	1989	3
	Thaddeus Lewis	2007	3
	Sean Renfree	2012	3
	Anthony Boone	2013	3

Most Games, 3+ Touchdown Passes, Career

1	Dave Brown	1989-91	8
2.	Thaddeus Lewis	2006-09	7
3.	Ben Bennett	1980-83	6
	Anthony Boone	2011-14	6
	Daniel Jones	2016-18	6
6.	Steve Slayden	1984-87	5
	Anthony Dilweg	1985-88	5
	Spence Fischer	1992-95	5
	Sean Renfree	2009-12	5

1.	Steve Slayden 1987	
	Dave Brown 1989	
	Thaddeus Lewis 2007	
	Sean Renfree 2012 Daniel Jones 2018	
	Quentin Harris 2019	
	st Games, 4+ Touchdown Passes, Career	
1.	Thaddeus Lewis 2006-09 Sean Renfree 2009-12	
3.	Scotty Glacken 1963-65	_
••	Steve Slayden 1984-87	
	Dave Brown 1989-91	
	Anthony Boone 2011-14	
	Daniel Jones 2016-18	
Ма	Quentin Harris 2016-19	
мо : 1.	st Consecutive Games, 1+ TD Pass Ben Bennett	1
2.	(All 11 games of 1982; first 6 games of 1983) Thaddeus Lewis	1
	(Last 2 games of 2006; first 10 games of 2007)	
	Riley Leonard (First 12 games of 2023)	1
4.	Anthony Dilweg	
5.	(All 11 games of 1988) Spence Fischer	_
J. —	(Last 7 games of 1994; first 3 games of 1995)	_
	st Consecutive Games, 2+ TD Pass	
1.	Ben Bennett (1982: South Carolina, Virgina, Navy & Virgina Tech)	
	Anthony Dilweg	
	(1988: Northwestern, Tennessee, The Citadel & Virginia) Dave Brown	_
	(1990: N. Carolina; 1991: S. Carolina, Rutgers & Colgate)	
	Thaddeus Lewis (2007: Northwestern, Navy, Miami & Wake Forest)	
	Thaddeus Lewis	
	(2009: N.C. Central, Virginia Tech, N.C. State & Maryland)	_
Mo : 1.	st Seasons, 10+ Touchdown Passes Thaddeus Lewis (2006-07-08-09)	
2.	Ben Bennett (1980-82-83)	_
	Steve Slayden (1985-86-87)	
	Spence Fischer (1993-94-95)	
	-	
	Sean Renfree <i>(2010-11-12)</i>	
	Sean Rentree (2010-11-12) Daniel Jones (2016-17-18)	
7.		_
7.	Daniel Jones (2016-17-18)	
Мо	Daniel Jones (2016-17-18) Dave Brown (1989-91) Anthony Boone (2013-14) st Seasons, 15+ Touchdown Passes	_
Mo :	Daniel Jones (2016-17-18) Dave Brown (1989-91) Anthony Boone (2013-14) st Seasons, 15+ Touchdown Passes Thaddeus Lewis (2007-08-09) Ben Bennett (1982-83)	_
Mo :	Daniel Jones (2016-17-18) Dave Brown (1989-91) Anthony Boone (2013-14) st Seasons, 15+ Touchdown Passes Thaddeus Lewis (2007-08-09)	
Mo : 1. 2.	Daniel Jones (2016-17-18) Dave Brown (1989-91) Anthony Boone (2013-14) st Seasons, 15+ Touchdown Passes Thaddeus Lewis (2007-08-09) Ben Bennett (1982-83) Daniel Jones (2016-18) Steve Slayden (1987)	
Mo : 1. 2.	Daniel Jones (2016-17-18) Dave Brown (1989-91) Anthony Boone (2013-14) st Seasons, 15+ Touchdown Passes Thaddeus Lewis (2007-08-09) Ben Bennett (1982-83) Daniel Jones (2016-18) Steve Slayden (1987) Anthony Dilweg (1988)	_
Mo : 1. 2.	Daniel Jones (2016-17-18) Dave Brown (1989-91) Anthony Boone (2013-14) st Seasons, 15+ Touchdown Passes Thaddeus Lewis (2007-08-09) Ben Bennett (1982-83) Daniel Jones (2016-18) Steve Slayden (1987) Anthony Dilweg (1988) Billy Ray (1989)	
Mo : 1. 2.	Daniel Jones (2016-17-18) Dave Brown (1989-91) Anthony Boone (2013-14) st Seasons, 15+ Touchdown Passes Thaddeus Lewis (2007-08-09) Ben Bennett (1982-83) Daniel Jones (2016-18) Steve Slayden (1987) Anthony Dilweg (1988) Billy Ray (1989) Dave Brown (1991)	_
Mo : 1. 2.	Daniel Jones (2016-17-18) Dave Brown (1989-91) Anthony Boone (2013-14) st Seasons, 15+ Touchdown Passes Thaddeus Lewis (2007-08-09) Ben Bennett (1982-83) Daniel Jones (2016-18) Steve Slayden (1987) Anthony Dilweg (1988) Billy Ray (1989) Dave Brown (1991) Spence Fischer (1994)	
Mo : 1. 2.	Daniel Jones (2016-17-18) Dave Brown (1989-91) Anthony Boone (2013-14) st Seasons, 15+ Touchdown Passes Thaddeus Lewis (2007-08-09) Ben Bennett (1982-83) Daniel Jones (2016-18) Steve Slayden (1987) Anthony Dilweg (1988) Billy Ray (1989) Dave Brown (1991) Spence Fischer (1994) Sean Renfree (2012)	
Mo : 1. 2.	Daniel Jones (2016-17-18) Dave Brown (1989-91) Anthony Boone (2013-14) st Seasons, 15+ Touchdown Passes Thaddeus Lewis (2007-08-09) Ben Bennett (1982-83) Daniel Jones (2016-18) Steve Slayden (1987) Anthony Dilweg (1988) Billy Ray (1989) Dave Brown (1991) Spence Fischer (1994) Sean Renfree (2012) Anthony Boone (2014)	
Mo : 1. 2.	Daniel Jones (2016-17-18) Dave Brown (1989-91) Anthony Boone (2013-14) st Seasons, 15+ Touchdown Passes Thaddeus Lewis (2007-08-09) Ben Bennett (1982-83) Daniel Jones (2016-18) Steve Slayden (1987) Anthony Dilweg (1988) Billy Ray (1989) Dave Brown (1991) Spence Fischer (1994) Sean Renfree (2012) Anthony Boone (2014) Thomas Sirk (2015)	
Mo : 1. 2.	Daniel Jones (2016-17-18) Dave Brown (1989-91) Anthony Boone (2013-14) st Seasons, 15+ Touchdown Passes Thaddeus Lewis (2007-08-09) Ben Bennett (1982-83) Daniel Jones (2016-18) Steve Slayden (1987) Anthony Dilweg (1988) Billy Ray (1989) Dave Brown (1991) Spence Fischer (1994) Sean Renfree (2012) Anthony Boone (2014)	
Mo : 1. 2.	Daniel Jones (2016-17-18) Dave Brown (1989-91) Anthony Boone (2013-14) st Seasons, 15+ Touchdown Passes Thaddeus Lewis (2007-08-09) Ben Bennett (1982-83) Daniel Jones (2016-18) Steve Slayden (1987) Anthony Dilweg (1988) Billy Ray (1989) Dave Brown (1991) Spence Fischer (1994) Sean Renfree (2012) Anthony Boone (2014) Thomas Sirk (2015) Quentin Harris (2019) Riley Leonard (2022)	
Mo: 1. 2. 4.	Daniel Jones (2016-17-18) Dave Brown (1989-91) Anthony Boone (2013-14) st Seasons, 15+ Touchdown Passes Thaddeus Lewis (2007-08-09) Ben Bennett (1982-83) Daniel Jones (2016-18) Steve Slayden (1987) Anthony Dilweg (1988) Billy Ray (1989) Dave Brown (1991) Spence Fischer (1994) Sean Renfree (2012) Anthony Boone (2014) Thomas Sirk (2015) Quentin Harris (2019) Riley Leonard (2022) st Seasons, 20+ Touchdown Passes Thaddeus Lewis (2007-09)	
Mo: 1. 2. 4.	Daniel Jones (2016-17-18) Dave Brown (1989-91) Anthony Boone (2013-14) st Seasons, 15+ Touchdown Passes Thaddeus Lewis (2007-08-09) Ben Bennett (1982-83) Daniel Jones (2016-18) Steve Slayden (1987) Anthony Dilweg (1988) Billy Ray (1989) Dave Brown (1991) Spence Fischer (1994) Sean Renfree (2012) Anthony Boone (2014) Thomas Sirk (2015) Quentin Harris (2019) Riley Leonard (2022) st Seasons, 20+ Touchdown Passes Thaddeus Lewis (2007-09) Ben Bennett (1982)	
Mo: 1. 2. 4.	Daniel Jones (2016-17-18) Dave Brown (1989-91) Anthony Boone (2013-14) st Seasons, 15+ Touchdown Passes Thaddeus Lewis (2007-08-09) Ben Bennett (1982-83) Daniel Jones (2016-18) Steve Slayden (1987) Anthony Dilweg (1988) Billy Ray (1989) Dave Brown (1991) Spence Fischer (1994) Sean Renfree (2012) Anthony Boone (2014) Thomas Sirk (2015) Quentin Harris (2019) Riley Leonard (2022) st Seasons, 20+ Touchdown Passes Thaddeus Lewis (2007-09) Ben Bennett (1982) Steve Slayden (1987)	
4.	Daniel Jones (2016-17-18) Dave Brown (1989-91) Anthony Boone (2013-14) st Seasons, 15+ Touchdown Passes Thaddeus Lewis (2007-08-09) Ben Bennett (1982-83) Daniel Jones (2016-18) Steve Slayden (1987) Anthony Dilweg (1988) Billy Ray (1989) Dave Brown (1991) Spence Fischer (1994) Sean Renfree (2012) Anthony Boone (2014) Thomas Sirk (2015) Quentin Harris (2019) Riley Leonard (2022) st Seasons, 20+ Touchdown Passes Thaddeus Lewis (2007-09) Ben Bennett (1982) Steve Slayden (1987) Anthony Dilweg (1988)	
Mo 1. 2. 4.	Daniel Jones (2016-17-18) Dave Brown (1989-91) Anthony Boone (2013-14) st Seasons, 15+ Touchdown Passes Thaddeus Lewis (2007-08-09) Ben Bennett (1982-83) Daniel Jones (2016-18) Steve Slayden (1987) Anthony Dilweg (1988) Billy Ray (1989) Dave Brown (1991) Spence Fischer (1994) Sean Renfree (2012) Anthony Boone (2014) Thomas Sirk (2015) Quentin Harris (2019) Riley Leonard (2022) st Seasons, 20+ Touchdown Passes Thaddeus Lewis (2007-09) Ben Bennett (1982) Steve Slayden (1987)	

1.	Quentin Harris (38, 22, 39 & 24)	4 vs. N.C. A&T, 2019
	Riley Leonard (30, 46, 30 & 20)	4, vs. Wake Forest, 2022
3.	Billy Cox (66, 48 & 46)	3 vs. Richmond, 1950
	Scotty Glacken (28, 28 & 24)	3 vs. Clemson, 1963
	Steve Slayden (73, 37 & 28)	3 vs. Vanderbilt, 1987
	Anthony Boone (54, 45 & 37)	3 vs. Virginia, 2012
	Thomas Sirk (89, 43 & 24)	3 vs. N.C. Central, 2015
	Daniel Jones (25, 32 & 64)	3 vs. Notre Dame, 2016
	Daniel Jones (34, 22 & 85)	3 vs. Temple, 2018

Mos	t Touchdown Passes of	20+ Yards,	Season
1.	Ben Bennett	1982	11
	Sean Renfree	2012	11
	Daniel Jones	2018	11
	Riley Leonard	2022	11
5.	Thaddeus Lewis	2007	10
	Quentin Harris	2019	10
7.	Steve Slayden	1987	9
	Dave Brown	1991	9
	Thaddeus Lewis	2009	9
	Daniel Jones	2016	9
11.	Ben Bennett	1980	8
	Dave Brown	1989	8
	Thaddeus Lewis	2008	8
	Anthony Boone	2014	8

Mos	Touchdown Passes	of 20+ Yards, Career	
1.	Thaddeus Lewis	2006-09	31
2.	Ben Bennett	1980-83	29
3.	Daniel Jones	2016-18	27
4.	Sean Renfree	2009-12	26
5.	Steve Slayden	1984-87	20
	Dave Brown	1989-91	20
7.	Spence Fischer	1992-95	16
	Anthony Boone	2011-14	16
9.	Quentin Harris	2016-19	13
10.	Leo Hart	1968-70	12
11.	Scotty Glacken	1963-65	11
	Riley Leonard	2021-Pres.	11

Mos	t Touchdown Passes of	50+ Yards, Game
1.	George Harris (50 & 55)	2 vs. Wake Forest, 1959
	Scotty Glacken (60 & 62)	2 vs. Rice, 1965
	Dave Brown (76 & 97)	2 vs. Wake Forest, 1989
	Dave Brown (55 & 72)	2 vs. Clemson, 1991
	Thaddeus Lewis (69 & 76)	2 vs. Navy, 2007
	Thaddeus Lewis (56 & 62)	2 vs. Wake Forest, 2009
	Sean Renfree (51 & 70)	2 vs. Wake Forest, 2010
	Brandon Connette (62 & 75)	2 vs. Pittsburgh, 2013
	Daniel Jones (74 & 68)	2 vs. Pittsburgh, 2018

Mos	st Touchdown Passes o	f 50+ Yards, Seasoi	n
1.	Thaddeus Lewis	2007	5
	Sean Renfree	2012	5
	Daniel Jones	2018	5
4.	Walt Rappold	1961	3
	Dave Brown	1991	3
	Thaddeus Lewis	2009	3
	Sean Renfree	2010	3
	Brandon Connette	2013	3
	Daniel Jones	2017	3

Mo	st Touchdown Passes	of 50+ Yards, Caree	r
1.	Sean Renfree	2009-12	10
	Daniel Jones	2016-18	10
3.	Thaddeus Lewis	2006-09	8
4.	Dave Brown	1989-91	5
	Anthony Boone	2011-14	5
6.	Scotty Glacken	1963-65	4
	Ben Bennett	1980-83	4

Mos	t Touchdown Passes, 2 Consecutive Game	es
1.	Dave Brown, 1989 (4 vs. WF & 4 vs. NCS)	8
	Dave Brown, 1989 (4 vs. N.C. A&T & 4 vs. MTSU)	8
3.	Steve Slayden, 1987 (1 vs. MD & 6 vs. GT)	7
	Steve Slayden, 1987 (6 vs. GT & 1 vs. WF)	7
	Thaddeus Lewis, 2009 (2 vs. VT & 5 vs. NCS)	7
	Thaddeus Lewis, 2009 (5 vs. NCS & 2 vs. MD)	7
	Sean Renfree, 2012 (3 vs. NCCU & 4 vs. MEM)	7
	Brandon Connette, 2013 (4 vs. PITT & 3 vs. TROY)	7
	Anthony Boone, 2013-14 (3 vs. TAMU13 & 4 vs. ELON14)	7
	Riley Leonard, 2022 (3 vs. PITT & 4 vs. WF)	7
11.	Ben Bennett, 1982 (3 vs. UVa & 3 vs. NAVY)	6
	Anthony Dilweg, 1988 (3 vs. TENN & 3 vs. CIT)	6
	Anthony Dilweg, 1988 (3 vs. CIT & 3 vs. UVa)	6
	Thaddeus Lewis, 2007 (4 vs. NAVY & 2 vs. MIA)	6
	Thaddeus Lewis, 2007 (2 vs. MIA & 4 vs. WF)	6
	Sean Renfree, 2010 (2 vs. ELON & 4 vs. WF)	6
	Quentin Harris, 2018 (3 vs. BAY & 3 vs. NCCU)	6
	Daniel Jones, 2018 (1 vs. WF & 5 vs. TEM)	6

Most	Touchdown Passes, 3 Consecutive Games
1.	Dave Brown, 1989 11
	(4 vs. Wake Forest, 4 vs. N.C. State & 3 vs. North Carolina)
2.	Steve Slayden, 1987
	(6 vs. Georgia Tech, 1 vs. Wake Forest & 3 vs. N.C. State)
	Thaddeus Lewis, 2007 10
	(4 vs. Navy, 2 vs. Miami & 4 vs. Wake Forest)
	Quentin Harris, 2019 10
	(4 vs. N.C. A&T, 4 vs. MTSU & 2 vs. Virginia Tech)
5.	Anthony Dilweg, 1988 9
	(3 vs. Tennessee, 3 vs. The Citadel & 3 vs. Virginia)
	Thaddeus Lewis, 2009 9
	(2 vs. N.C. Central, 2 vs. Virginia Tech & 5 vs. N.C. State)
	Thaddeus Lewis, 2009 9
	(2 vs. Virginia Tech, 5 vs. N.C. State & 2 vs. Maryland)
	Riley Leonard, 2022 9
	(2 vs. Virginia Tech, 3 vs. Pitt & 4 vs. Wake Forest)

Most TD Passes By A Combination, Game

1. David Green to Corey Thomas (36, 19, 4, 18 yards)
4 vs. Georgia Tech, 1997
Thaddeus Lewis to Eron Riley (76, 35, 9, 69 yards)
4 vs. Navy, 2007

Mos	Most TD Passes By A Combination, Season				
1.	B. Bennett to C. Castor	1982	12		
2.	S. Slayden to C. Hines	1987	11		
3.	A. Dilweg to C. Hines	1988	10		
4.	B. Ray to C. Hines	1989	9		
	T. Lewis to E. Riley	2007	9		
6.	S. Slayden to D. Green	1985	8		
	D. Brown to C. Hines	1989	8		
8.	B. Bennett to C. Jones	1981	7		
	T. Lewis to E. Riley	2008	7		
	S. Renfree to J. Crowder	2012	7		
	0				

t TD Passes By A Combination, Career	
Thaddeus Lewis to Eron Riley	19
Ben Bennett to Chris Castor	16
Steve Slayden to Doug Green	16
Sean Renfree to Conner Vernon	16
Spence Fischer to Corey Thomas	13
Anthony Boone to Jamison Crowder	13
Steve Slayden to Clarkston Hines	11
Ben Bennett to Cedric Jones	10
Anthony Dilweg to Clarkston Hines	10
Dave Brown to Walter Jones	9
Daniel Jones to T.J. Rahming	9
Sean Renfree to Jamison Crowder	8
Daniel Jones to Davis Koppenhaver	8
	Thaddeus Lewis to Eron Riley Ben Bennett to Chris Castor Steve Slayden to Doug Green Sean Renfree to Conner Vernon Spence Fischer to Corey Thomas Anthony Boone to Jamison Crowder Steve Slayden to Clarkston Hines Ben Bennett to Cedric Jones Anthony Dilweg to Clarkston Hines Dave Brown to Walter Jones Daniel Jones to T.J. Rahming Sean Renfree to Jamison Crowder

Most	TD Passes	of 20+	· Yards	By A	A	Comi	ination,	Game
4	D:11- 0 1-	. T D						

3 vs. Richmond, 1950 Thaddeus Lewis to Eron Riley (76, 69 & 35 yards)

3 vs. Navy, 2007

22 times with 2; most recent: Daniel Jones to T.J. Rahming (22 & 85 yards)

2 vs. Temple, 2018

Most TD Passes of 20+ Yards By A Combination, Season

1.	B. Bennett to C. Castor	1982	8
2.	S. Slayden to C. Hines	1987	7
3.	T. Lewis to E. Riley	2007	6
	S. Renfree to J. Crowder	2012	6
5.	A. Dilweg to K. Ewell	1988	5
	A. Boone to J. Crowder	2014	5

Most TD Passes of 20+ Yards By A Combination, Career

1.	Ben Bennett to Chris Castor	12
	Thaddeus Lewis to Eron Riley	12
3.	Sean Renfree to Conner Vernon	10
4.	Steve Slayden to Doug Green	9
5.	Leo Hart to Wes Chesson	7
	Steve Slayden to Clarkston Hines	7
	Spence Fischer to Corey Thomas	7
	Sean Renfree to Jamison Crowder	7
	Anthony Boone to Jamison Crowder	7

Most TD Passes of 50+ Yards By A Combination, Game

Scotty Glacken to Dave Dunaway (60 & 62 yards)

2 vs. Rice, 1965

Dave Brown to Clarkston Hines (76 & 97 yards)

2 vs. Wake Forest, 1989

Dave Brown to Brad Breedlove (55 & 72 yards)

2 vs. Clemson, 1991

Thaddeus Lewis to Eron Riley (76 & 69 yards)

2 vs. Navy, 2007 Sean Renfree to Conner Vernon (51 & 70 yards)

2 vs. Wake Forest, 2010

Most TD Passes of 50+ Yards By A Combination, Season

1.	T. Lewis to E. Riley	2007	4
	S. Renfree to J. Crowder	2012	4
3.	S. Renfree to C. Vernon	2010	3

Most TD Passes of 50+ Yards By A Combination, Career

1.	Thaddeus Lewis to Eron Riley	4
	Sean Renfree to Conner Vernon	4
	Sean Renfree to Jamison Crowder	4
	Anthony Boone to Jamison Crowder	4
5.	Ben Bennett to Chris Castor	3

Most Games, 300+ Passing Yards, Season

1.	Anthony Dilweg	1988	9
2.	Thaddeus Lewis	2009	7
3.	Sean Renfree	2010	5
4.	Ben Bennett	1983	4
	Dave Brown	1991	4
	Spence Fischer	1995	4
	Daniel Jones	2016	4
8.	Ben Bennett	1982	3
	Steve Slayden	1987	3
	Dave Brown	1989	3
	Spence Fischer	1993	3
	Sean Renfree	2011	3
	Sean Renfree	2012	3
	Daniel Jones	2018	3
	Riley Leonard	2022	3

Most Games, 300+ Passing Yards, Career

1.	Thaddeus Lewis	2006-09	11
	Sean Renfree	2009-12	11
3.	Anthony Dilweg	1985-88	10
4.	Ben Bennett	1980-83	9
	Daniel Jones	2016-18	9
6.	Dave Brown	1989-91	8

Most Games, 400+ Passing Yards, Season

1.	Anthony Dilweg	•	1988	2
	Dave Brown		1989	2

Most Games, 400+ Passing Yards, Career

1.	Ben Bennett	1980-83	3
2.	Anthony Dilweg	1985-88	2
	Dave Brown	1989-91	2
	Thaddeus Lewis	2006-09	2
5.	Steve Slayden	1984-87	1
	Spencer Romine	1997-00	1
	D. Bryant	1998-00	1
	Sean Renfree	2009-12	1
	Anthony Boone	2011-14	1

Touchdown-to-Interception Ratio, Season (10 TD)

Riley Leonard (20-6)	2022	3.33-1
Thaddeus Lewis (15-6)	2008	2.50-1
Thaddeus Lewis (20-8)	2009	2.50-1
Daniel Jones (22-9)	2018	2.44-1
Anthony Boone (19-8)	2014	2.38-1
Dave Brown (14-6)	1989	2.33-1
Brandon Connette (13-6)	2013	2.17-1
Thaddeus Lewis (21-10)	2007	2.10-1
Spence Fischer (16-8)	1994	2.00-1
Thomas Sirk (16-8)	2015	2.00-1
Sean Renfree (19-10)	2012	1.90-1
Daniel Jones (16-9)	2016	1.78-1
Ben Bennett (20-12)	1982	1.67-1
Scotty Glacken (12-8)	1963	1.50-1
Quentin Harris (16-11)	2019	1.45-1
Ben Bennett (17-12)	1983	1.42-1
Anthony Dilweg (24-18)	1988	1.33-1
Dave Brown (20-15)	1991	1.33-1
Adam Smith (12-9)	2002	1.33-1
	Thaddeus Lewis (15-6) Thaddeus Lewis (20-8) Daniel Jones (22-9) Anthony Boone (19-8) Dave Brown (14-6) Brandon Connette (13-6) Thaddeus Lewis (21-10) Spence Fischer (16-8) Thomas Sirk (16-8) Sean Renfree (19-10) Daniel Jones (16-9) Ben Bennett (20-12) Scotty Glacken (12-8) Quentin Harris (16-11) Ben Bennett (17-12) Anthony Dilweg (24-18) Dave Brown (20-15)	Thaddeus Lewis (15-6) 2008 Thaddeus Lewis (20-8) 2009 Daniel Jones (22-9) 2018 Anthony Boone (19-8) 2014 Dave Brown (14-6) 1989 Brandon Connette (13-6) 2013 Thaddeus Lewis (21-10) 2007 Spence Fischer (16-8) 1994 Thomas Sirk (16-8) 2015 Sean Renfree (19-10) 2012 Daniel Jones (16-9) 2016 Ben Bennett (20-12) 1982 Scotty Glacken (12-8) 1963 Quentin Harris (16-11) 2019 Ben Bennett (17-12) 1983 Anthony Dilweg (24-18) 1988 Dave Brown (20-15) 1991

Touchdown-to-Interception Ratio, Career (20 TD)

1.	Riley Leonard (21-7)	2021-Pres.	3.0-1
2.	Quentin Harris (24-12)	2016-19	2.0-1
3.	Daniel Jones (52-29)	2016-18	1.79-1
4.	Thaddeus Lewis (67-40)	2006-09	1.68-1
5.	Anthony Boone (38-24)	2011-14	1.58-1
6.	Sean Renfree (51-40)	2009-12	1.28-1
7.	Dave Brown (42-33)	1989-91	1.27-1
8.	Billy Ray (23-19)	1989-90	1.21-1
9.	Anthony Dilweg (27-24)	1985-88	1.13-1
10.	Scotty Glacken (24-23)	1963-65	1.04-1
	Spence Fischer (48-46)	1992-95	1.04-1

Pass Completion-to-Interception Ratio, Season (200)

1	Riley Leonard (250-6)	2022	41.66-1
2.	Thaddeus Lewis (224-6)	2008	37.33-1
3.	Thaddeus Lewis (274-8)	2009	34.25-1
4.	Anthony Boone (255-8)	2014	31.88-1
5.	Thomas Sirk (251-8)	2015	31.38-1
6.	Daniel Jones (270-9)	2016	30.00-1
7.	Sean Renfree (297-10)	2012	29.00-1
8.	Gunnar Holmberg (217-8)	2021	27.13-1
9.	Daniel Jones (237-9)	2018	26.33-1
10.	Sean Renfree (282-11)	2011	25.64-1

Pass Completion-to-Interception Ratio, Career (500)

1.	Daniel Jones (764-29)	2016-18	26.34-1
2.	Anthony Boone (540-24)	2011-14	22.50-1
3.	Sean Renfree (898-40)	2009-12	22.45-1
4.	Thaddeus Lewis (877-40)	2006-09	21.93-1

5.	Spence Fischer (786-46)	1992-95	17.09-1
6.	Leo Hart (486-32)	1968-70	15.19-1
7.	Mike Schneider (288-19)	2003-05	15.16-1

Pass	Attempt-to-Interception	Ratio, Season	1 (200)
1.	Riley Leonard (392-6)	2022	65.33-1
2.	Thaddeus Lewis (361-6)	2008	60.17-1
3.	Anthony Boone (453-8)	2014	56.63-1
4.	Thaddeus Lewis (449-8)	2009	56.13-1
5.	Thomas Sirk (427-8)	2015	53.38-1
6.	Daniel Jones (430-9)	2016	47.78-1
7.	Sean Renfree (441-10)	2012	44.10-1
8.	Daniel Jones (392-9)	2018	43.55-1
9.	Spence Fischer (346-8)	1994	43.25-1
10.	Daniel Jones (453-11)	2017	41.18-1
11.	Gunnar Holmberg (217-8)	2021	40.50-1
12.	Sean Renfree (434-11)	2011	39.45-1
13.	Ben Bennett (469-12)	1983	39.08-1
14.	Mike Schneider (253-7)	2004	36.14-1
15.	Thaddeus Lewis (360-10)	2007	36.00-1

Pass Attempt-to-Interception Ratio, Career (500)

1.	Daniel Jones (1,275-29)	2016-18	43.97-1
2.	Anthony Boone (923-24)	2011-14	38.46-1
3.	Thaddeus Lewis (1,510-40)	2006-09	37.75-1
4.	Sean Renfree (1,389-40)	2009-12	34.73-1
5.	Spence Fischer (1,369-46)	1992-95	29.76-1
6.	Mike Schneider (547-19)	2003-05	28.79-1
7.	Leo Hart (877-32)	1968-70	27.41-1

Most Passing Yards, 2 Consecutive Games

1.	Dave Brown, 1989 (374 vs. NCS & 479 vs. NC)	853
2.	Anthony Dilweg, 1988 (475 vs. WF & 357 vs. NCS)	832
3.	Thaddeus Lewis, 2009 (459 vs. NCS & 371 vs. MD)	830
4.	Dave Brown, 1989 (444 vs. WF & 374 vs. NCS)	818
	Thaddeus Lewis, 2009 (359 vs. VT & 459 vs. NCS)	818
6.	Anthony Dilweg, 1988 (410 vs. CIT & 381 vs. UVa)	801

Most Passing Yards, 3 Consecutive Games

1.	Dave Brown, 1989	1,297
	(444 vs. Wake Forest, 374 vs. N.C. State & 479 vs.	N. Carolina)
2.	Anthony Dilweg, 1988	1,194
	(475 vs. Wake Forest, 357 vs. N.C. State & 362 vs. No.	rth Carolina)
3.	Thaddeus Lewis, 2009	1,189
	(359 vs. Virginia Tech, 459 vs. N.C. State & 371 vs	. Maryland)
4.	Thaddeus Lewis, 2009	1,173
	(459 vs. N.C. State, 371 vs. Maryland & 343	vs. Virginia)
5.	Anthony Dilweg, 1988	1,150
	(410 vs. The Citadel, 381 vs. Virginia & 349 vs.	Vanderbilt)
6.	Steve Slayden, 1987	1,135
	(396 vs. Georgia Tech. 281 vs. Wake Forest & 458 vs.	N C State)

Most Consecutive Games, 100+ Passing Yards

1.	Spence Fischer	32
	(Last 10 games of 1993; all 11 games of 1994; all 11 games of 1995)	
2.	Sean Renfree	31
	(All 12 games of 2010; all 12 games of 2011; first 8 games of 2012*,)
3.	Ben Bennett	23
	(Last game of 1981; all 11 games of 1982; all 11 games of 1983)	
	Thaddeus Lewis	23
	(Last 7 games of 2006; all 12 games of 2007; first 4 games of 200	8)
5.	Anthony Boone	22
	(Last 9 games of 2013; all 13 games of 2014)	
*Did ı	not nlav vs. Virginia in Week 6	

Most Consecutive Games, 200+ Passing Yards

1.	Anthony Dilweg (All 11 games of 1988)	11
2.	Sean Renfree (First 8 games of 2012*)	7

*Did not play vs. Virginia in Week 6

Most Consecutive Games, 300+ Passing Yards

1.	Anthony Dilweg (First 5 games of 1988)	5
2.	Thaddeus Lewis (Games 5-6-7-8 of 2009)	4
3.	Anthony Dilweg (Last 3 games of 1988)	3

Most Games, 100+ Passing Yards, Season			
1.	Anthony Boone	2014	13
	Riley Leonard	2022	13
3.	Thaddeus Lewis	2007	12
	Sean Renfree	2010	12
	Sean Renfree	2011	12
	Thomas Sirk	2015	12
	Daniel Jones	2017	12
8.	Ben Bennett	1982	11
	Ben Bennett	1983	11
	Anthony Dilweg	1988	11
	Dave Brown	1991	11
	Spence Fischer	1995	11
	Thaddeus Lewis	2009	11
	Sean Renfree	2012	11
	Daniel Jones	2016	11
	Daniel Jones	2018	11
	Gunnar Holmberg	2021	11

	Yards, Career	lost Games, 100+ Passi	Mos
42	2006-09	. Thaddeus Lewis	1.
39	1992-95	. Spence Fischer	2.
38	1980-83	. Ben Bennett	3.
37	1984-87	. Steve Slayden	4.
37	2009-12	Sean Renfree	
	2009-12	Sean Renfree	

Mos	st Games, 200+ Passin	g Yards, Season	
1.	Anthony Dilweg	1988	11
2.	Sean Renfree	2012	10
3.	Leo Hart	1968	9
	Ben Bennett	1982	9
	Ben Bennett	1983	9
	Steve Slayden	1987	9
	Sean Renfree	2010	9
	Sean Renfree	2011	9
9.	Leo Hart	1970	8
	Spence Fischer	1995	8
	Thaddeus Lewis	2009	8
	Daniel Jones	2016	8

Mo	st Games, 200+ Passir	ng Yards, Career	
1.	Sean Renfree	2009-12	28
2.	Ben Bennett	1980-83	25
3.	Thaddeus Lewis	2006-09	24
4.	Spence Fischer	1992-95	21
	Daniel Jones	2016-18	21
6.	Leo Hart	1968-70	20
Mo :	st Seasons, 1,000+ Par Ben Bennett (1980-81-82-8 Steve Slayden (1984-85-8	33)	4

Mo	st Seasons, 1,000+ Passing Yards	
1.	Ben Bennett (1980-81-82-83)	4
	Steve Slayden (1984-85-86-87)	4
	Spence Fischer (1992-93-94-95)	4
	Thaddeus Lewis (2006-07-08-09)	4
5.	Leo Hart (1968-69-70)	3
	Dave Brown (1989-90-91)	3
	Sean Renfree (2010-11-12)	3
	Daniel Jones (2016-17-18)	3
9.	Scotty Glacken (1963-64)	2
	Mike Dunn (1976-77)	2
	Billy Ray (1989-90)	2
	D. Bryant (2000-01)	2
	Mike Schneider (2003-04)	2
	Anthony Boone (2013-14)	2

1.	Thaddeus Lewis (2006-07-08-09)	4
2.	Ben Bennett (1980-82-83)	3
	Spence Fischer (1993-94-95)	3
	Sean Renfree (2010-11-12)	3
	Daniel Jones (2016-17-18)	3
6.	Leo Hart (1968-70)	2
	Anthony Boone (2013-14)	2
Mo	st Seasons, 3,000+ Passing Yards	
1.	Ben Bennett (1982-83)	2
	Sean Renfree (2010-12)	2

Mos	Most Consecutive Starts Without An INT				
1.	Worth Lutz	1952	6		
	Thaddeus Lewis	2007-08	6		
3.	Don Altman	1959-60	5		
	Hal Spears	1973-74	5		
	Daniel Jones	2016-17	5		

Anthony Dilweg (1988) Thaddeus Lewis (2009)

Mos	Most Consecutive Pass Attempts Without INT		
1.	Thaddeus Lewis	2007-08	206
2.	Daniel Jones	2016-17	202
3.	Thomas Sirk	2015	178
4.	Sean Renfree	2010	173
	Daniel Jones	2016	173
6.	Ben Bennett	1982-83	169
7.	Spence Fischer	1993	156
8.	Thaddeus Lewis	2009	130
9.	Anthony Boone	2014	127
10.	Anthony Boone	2014	125
11.	Adam Smith	2002-03	118
12.	Ben Bennett	1981-82	107
13.	Mike Dunn	1977	105
	Quentin Harris	2019	105
15.	Bobby Campbell	1998	102

To S	Start A Season	•	
1.	Ben Bennett	1983	126
2.	Anthony Boone	2014	125
3.	Thaddeus Lewis	2008	105
4.	Sean Renfree	2011	95
5.	Adam Smith	2003	94
6.	Gunnar Holmberg	2021	90
7.	Ben Bennett	1982	84
8.	Thaddeus Lewis	2009	83
9.	Thomas Sirk	2015	79

Most Consecutive Pass Attempts Without INT

	Most Consecutive Pass Attempts Without INT To Start A Career			
1.	Thomas Sirk	2014-15	93	
2.	Quentin Harris	2015-18	80	
3.	Thaddeus Lewis	2006	69	

Mos	Most Pass Attempts Without An INT, Game			
1.	Sean Renfree	59 vs. Miami, 2012		
2.	Thaddeus Lewis	55 vs. Richmond, 2009		
3.	Thaddeus Lewis	52 vs. N.C. State, 2008		
	Thomas Sirk	52 vs. Miami, 2015		
5.	Steve Slayden	50 vs. Georgia Tech, 1987		
	Dave Brown	50 vs. South Carolina, 1991		
	Thaddeus Lewis	50 vs. N.C. State, 2009		
	Daniel Jones	50 vs. Miami, 2016		
9.	Sean Renfree	49 vs. Boston College, 2010		
10.	Ben Bennett	46 vs. Maryland, 1981		
	Daniel Jones	46 vs. Pittsburgh, 2016		

Most Games, 20+ Pass Completions, Season			
1.	Ben Bennett	1983	11
	Sean Renfree	2012	11
3.	Ben Bennett	1982	8
	Anthony Dilweg	1988	8
	Thaddeus Lewis	2009	8
	Sean Renfree	2011	8
	Daniel Jones	2016	8
8.	Spence Fischer	1995	7
	Sean Renfree	2010	7
	Gunnar Holmberg	2021	7

Mo	st Games, 20+ Pass C	ompletions, Caree	r
1.	Sean Renfree	2009-12	26
2.	Ben Bennett	1980-83	22
3.	Daniel Jones	2016-18	20
4.	Thaddeus Lewis	2006-09	19
5.	Spence Fischer	1992-95	18
6.	Steve Slayden	1984-87	12
	Anthony Boone	2011-14	12
8.	Dave Brown	1989-91	11
9.	Leo Hart	1968-70	10

1.	Anthony Dilweg	1988	4
2.	Ben Bennett	1983	3
	Steve Slayden	1987	3
	Spence Fischer	1995	3
	Thaddeus Lewis	2009	3
	Sean Renfree	2010	3
	Daniel Jones	2016	3

Most Games, 30+ Pass Completions, Career			
1.	Sean Renfree	2009-12	6
2.	Ben Bennett	1980-83	5
	Thaddeus Lewis	2006-09	5
	Daniel Jones	2016-18	5
5.	Anthony Dilweg	1985-88	4
	Spence Fischer	1992-95	4

Most Consecutive Games With 10+ Pass

Cor	npletions	
1.	Sean Renfree	36
	(All 12 games of 2010; all 12 games of 2011; 12 of 13 games of 2012 - DNP Week 6 vs. Virginia due to injury)	
2.	Thaddeus Lewis	30
	(Last 6 games of 2016; all 13 games of 2017; all 11 games of 2018)	
3.	Thaddeus Lewis	28
	(Last 7 games of 2006; all 12 games of 2007; first 9 games of 200	8)
4.	Ben Bennett	23
	(Last game of 1981; all 11 games of 1982; all 11 games of 1983)	
5.	Steve Slayden	21
	(Last 4 games of 1984; all 10 of 1985; first 7 of 1986)	

_	(,,,,,,,,,,	
Мо	st Consecutive Games With 20+ Pass	
Co	mpletions	
1.	Ben Bennett	14
	(Last 3 games of 1982: all 11 games of 1983)	

1.	D. Bryant	16 vs. N.C. State, 2000
	Sean Renfree	16 vs. Navy, 2010
3.	Ben Bennett	15 vs. North Carolina, 1983
	Thaddeus Lewis	15 vs. Northwestern, 2007
	Riley Leonard	15 vs. Temple, 2022
6.	Ben Bennett	14 vs. Maryland, 1982
	Sean Renfree	14 vs. Boston College, 2011
	Anthony Boone	14 vs. Wake Forest, 2013

Most Games with 20+ Pass Attempts without an Interception, Season

1.	Anthony Boone	2014	7
	Thomas Sirk	2015	7
3.	Spence Fischer	1994	6
	Thaddeus Lewis	2008	6
5.	Ben Bennett	1982	5
	Thaddeus Lewis	2007	5
	Sean Renfree	2010	5
	Daniel Jones	2016	5
	Daniel Jones	2017	5
	Quentin Harris	2019	5
11.	Seven times, last Anthony Boone	2013	4

Most Games with 30+ Pass Attempts without an Interception, Season

1.	Anthony Boone	2014	6
2.	Thomas Sirk	2015	5
3.	Sean Renfree	2010	4
	Daniel Jones	2016	4
5.	Spence Fischer	1993	3
	Spence Fischer	1994	3
	Thaddeus Lewis	2008	3
	Thaddeus Lewis	2009	3
	Sean Renfree	2012	3
	Daniel Jones	2017	3

Most Games with 40+ Pass Attempts without an Interception, Season

1.	Thaddeus Lewis	2009	3
2.	Ben Bennett	1983	2
	Adam Smith	2002	2
	Thaddeus Lewis	2008	2
	Sean Renfree	2010	2
	Thomas Sirk	2015	2
	Daniel Jones	2016	2
	Daniel Jones	2018	2

Most Games with 50+ Pass Attempts without an Interception, Season

1.	Thaddeus Lewis	2006-09	2

Most Games with 20+ Pass Attempts without an Interception, Career

1.	Thaddeus Lewis	2006-09	19
2.	Spence Fischer	1992-95	14
3.	Sean Renfree	2009-12	13
	Daniel Jones	2016-18	13
5.	Anthony Boone	2011-14	12
6.	Leo Hart	1968-70	9
7.	Ben Bennett	1980-83	8
8.	Thomas Sirk	2014-16	7
	Quentin Harris	2016-19	7
10.	Mike Dunn	1975-78	6
	Steve Slayden	1984-87	6
	Dave Brown	1989-91	6

Most Games with 30+ Pass Attempts without an Interception, Career

1.	Thaddeus Lewis	2006-09	10
2.	Sean Renfree	2009-12	9
	Anthony Boone	2011-14	9
	Daniel Jones	2016-18	9
5.	Spence Fischer	1992-95	7
6.	Thomas Sirk	2014-16	5
7.	Dave Brown	1989-91	4
8.	Leo Hart	1968-70	3

Most Games with 40+ Pass Attempts without an Interception, Career

1.	Thaddeus Lewis	2006-09	6
2.	Daniel Jones	2016-18	5
3.	Sean Renfree	2009-12	4
4.	Ben Bennett	1980-83	3
5.	Thomas Sirk	2014-16	2

Most Games with 50+ Pass Attempts without an Interception, Career

1.	Thaddeus Lewis	2006-09	3
2.	Steve Slayden	1984-87	1
	Dave Brown	1989-91	1
	Sean Renfree	2009-12	1
	Thomas Sirk	2014-16	1
	Daniel Jones	2016-18	1

Most Consecutive Games with 20+ Pass Attempts without an Interception

1	Thaddeus Lewis	2007-08	6
2.	Daniel Jones	2016-17	5
3.	Spence Fischer	1994	4
	Sean Renfree	2010	4
	Thomas Sirk	2015	4

Most Consecutive Games with 30+ Pass Attempts without an Interception

1.	Daniel Jones	2016	4
2.	Spence Fischer	1993	3

Most Consecutive Games with 40+ Pass Attempts without an Interception

1.	Sean Renfree	2010	;		
	Daniel Jones	2016			

Most Starts, QB

1.	Thaddeus Lewis	2006-09	46
2.	Ben Bennett	1980-83	38
3.	Spence Fischer	1992-95	37
4.	Steve Slayden	1984-87	36
	Daniel Jones	2016-18	36
6.	Mike Dunn	1975-78	35
	Sean Renfree	2009-12	35
8.	Leo Hart	1968-70	31
9.	Jerry Barger	1951-54	27
10.	Anthony Boone	2011-14	25

Most Consecutive Starts, QB

Thaddeus Lewis	33
(Last 11 games of 2006; all 12 games of 2007; first 10 games of 200	(8)
Leo Hart	31
(All 10 games of 1968 & 1969; all 11 games of 1970)	
Daniel Jones	27
(All 12 games of 2016; all 13 games of 2017; first 2 games of 2018)	
Spence Fischer	26
(last 4 games of 1993; all 11 games of 1994 & 1995)	
Mike Dunn	25
(Last 3 games of 1975; all 11 games of 1976 & 1977)	
Scotty Glacken	24
(Last 8 games of 1963; all 10 games of 1964; first 6 games of 1965)	
Steve Slayden	23
(Last 7 games of 1985; all 11 games of 1986; first 5 games of 1987)	
Anthony Boone	22
(Last 9 games of 2013; all 13 games of 2014)	
Ben Bennett	21
(Last 10 games of 1982; all 11 games of 1983)	
Walt Rappold	20
(All 10 games of 1961 & 1962)	
	(Last 11 games of 2006; all 12 games of 2007; first 10 games of 2000 Leo Hart (All 10 games of 1968 & 1969; all 11 games of 1970) Daniel Jones (All 12 games of 2016; all 13 games of 2017; first 2 games of 2018) Spence Fischer (last 4 games of 1993; all 11 games of 1994 & 1995) Mike Dunn (Last 3 games of 1975; all 11 games of 1976 & 1977) Scotty Glacken (Last 8 games of 1963; all 10 games of 1964; first 6 games of 1965) Steve Slayden (Last 7 games of 1985; all 11 games of 1986; first 5 games of 1987) Anthony Boone (Last 9 games of 2013; all 13 games of 2014) Ben Bennett (Last 10 games of 1982; all 11 games of 1983) Walt Rappold

Most Pass Completions By A Reserve QB, Game

<u>1</u>	Dave Brown	23 vs. Northwestern, 1990
2.	David Green	21 vs. Georgia Tech, 1997
3.	Ben Bennett	19 vs. Tennessee, 1982
	Bobby Campbell	19 vs. Wake Forest, 1998
5.	Sean Renfree	18 vs. Miami, 2010
6.	Bobby Campbell	17 vs. N.C. State, 1998

Most Pass Attempts By A Reserve QB, Game

1.	Sean Renfree	38 vs. Miami, 2010
2.	Bobby Campbell	34 vs. Wake Forest, 1998
3.	Dave Brown	33 vs. Northwestern, 1990
4.	Bobby Campbell	31 vs. Vanderbilt, 1999
5.	Ben Bennett	29 vs. Tennessee, 1982
6.	Bobby Campbell	28 vs. N.C. State, 1998

Most Passing Yards By A Reserve QB, Game

1.	David Green	335 vs. Georgia Tech, 1997
2.	Ben Bennett	288 vs. Tennessee, 1982
3.	Dave Brown	278 vs. Northwestern, 1990
4.	Bobby Campbell	251 vs. Vanderbilt, 1999
5.	Brandon Connette	198 vs. Memphis, 2013
6.	Spence Fischer	188 vs. Rice, 1992
	Bobby Campbell	188 vs. N.C. State, 1998
8.	Dave Brown	182 vs. Western Carolina, 1990
9.	Bobby Campbell	181 vs. Wake Forest, 1998
10.	Spence Fischer	179 vs. Florida State, 1992

Most Passing TDs By A Reserve QB, Game

1.	David Green	4 vs. Georgia Tech, 1997
2.	Dave Brown	3 vs. Virginia, 1989

300-YARD PASSING GAMES

479 Dave Brown 1988 at North Carolina 475 Anthony Dilweg 1980 Wake Forest 469 Ben Bennett 1980 Wake Forest 459 Thaddeus Lewis 2009 at N.C. State 458 Steve Slayden 1987 N.C. State 444 Dave Brown 1989 at Wake Forest 442 Ben Bennett 1983 N.C. State 423 Sean Renfree 2012 Miami 428 Thaddeus Lewis 2007 at Navy 427 Anthony Boone 2013 vs. Texas &&M 423 Daniel Jones 2018 Temple 407 Pan Bennett 1982 Wake Forest 404 Spencer Romine 1999 at Maryland 405 De Bennett 1981 at Maryland 406 Daniel Jones 2018 Pittsburgh 395 Spence Fischer 1994 North Carolina 397 Rhothony Dilweg 1988 Mirchina </th <th></th> <th></th> <th></th> <th><u> </u></th>				<u> </u>
469 Ben Bennett 1980 Wake Forest 459 Thaddeus Lewis 2009 at N.C. State 458 Steve Slayden 1987 N.C. State 442 Ben Bennett 1983 at Wake Forest 442 Ben Bennett 1983 N.C. State 432 Sean Renfree 2012 Miami 423 Daniel Jones 2018 Temple 410 Anthony Boone 2013 vs. Texas A&M 423 Daniel Jones 2018 Temple 410 Anthony Dilweq 1988 The Citadel 407 Ben Bennett 1981 at Maryland 400 D. Bryant 2001 N.C. State 397 Ben Bennett 1981 at Maryland 396 Steve Slayden 1987 Georgia Tech 397 Anthony Dilweq 1988 Virginia 398 Spence Fischer 1994 North Carolina 399 Rusy North Carolina Arthony Dilwed	479	Dave Brown	1989	at North Carolina
459 Thaddeus Lewis 2009 at N.C. State 458 Steve Slayden 1987 N.C. State 444 Dave Brown 1983 at Wake Forest 442 Ben Bennett 1983 N.C. State 422 San Renfree 2012 Miami 428 Thaddeus Lewis 2007 at Navy 427 Anthony Boone 2013 vs. Texas A&M 423 Daniel Jones 2018 Temple 400 Anthony Dilweg 1988 The Citadel 401 Anthony Dilweg 1988 The Citadel 402 Spencer Romine 1999 at Maryland 395 Spencer Romine 1999 at Maryland 396 Daniel Jones 2018 Pittsburgh 396 Daniel Jones 2018 Pittsburgh 395 Spence Fischer 1994 North Carolina 391 Anthony Dilweg 1988 Virginia 392 Spence Fischer 1993 at North C	475	Anthony Dilweg	1988	Wake Forest
459 Thaddeus Lewis 2009 at N.C. State 458 Steve Slayden 1987 N.C. State 444 Dave Brown 1983 at Wake Forest 442 Ben Bennett 1983 N.C. State 422 San Renfree 2012 Miami 428 Thaddeus Lewis 2007 at Navy 427 Anthony Boone 2013 vs. Texas A&M 423 Daniel Jones 2018 Temple 400 Anthony Dilweg 1988 The Citadel 401 Anthony Dilweg 1988 The Citadel 402 Spencer Romine 1999 at Maryland 395 Spencer Romine 1999 at Maryland 396 Daniel Jones 2018 Pittsburgh 396 Daniel Jones 2018 Pittsburgh 395 Spence Fischer 1994 North Carolina 391 Anthony Dilweg 1988 Virginia 392 Spence Fischer 1993 at North C	469	Ben Bennett	1980	Wake Forest
458 Steve Slayden 1987 N.C. State 444 Dave Brown 1989 at Wake Forest 442 Ben Bennett 1983 N.C. State 432 Sean Renfree 2012 Miami 428 Thaddeus Lewis 2007 at Navy 427 Anthony Boone 2013 vs. Texas A&M 423 Daniel Jones 2018 The Citadel 407 Ben Bennett 1982 Wake Forest 404 Spencer Romine 1999 at Maryland 400 D. Bryant 2001 N.C. State 397 Ben Bennett 1981 at Maryland 396 Steve Slayden 1987 Georgia Tech 397 Anthony Dilweq 1988 Virginia 391 Anthony Dilweq 1988 Virginia 391 Ribe Leonard 2022 Wake Forest 387 Thaddeus Lewis 2009 Wake Forest 387 Thaddeus Lewis 2009 Wake Forest				
444 Dave Brown 1989 at Wake Forest 442 Ben Bennettt 1983 N.C. State 422 Sean Renfree 2012 Miami 428 Thaddeus Lewis 2007 at Navy 427 Anthony Boone 2013 vs. Texas A&M 423 Daniel Jones 2018 Temple 400 Anthony Dilweq 1988 The Citadel 407 Ben Bennett 1982 Wake Forest 404 Spencer Romine 1999 at Maryland 400 D. Bryant 2001 N.C. State 397 Ben Bennett 1981 at Maryland 396 Daniel Jones 2018 Pittsburgh 395 Spence Fischer 1994 North Carolina 391 Anthony Dilweq 1988 Virginia 393 Riley Leonard 2022 Wake Forest 385 Dave Brown 1991 vs. Clemson 386 Sean Renfree 1993 at North Carolina 379 Anthony Dilweq 1988 Maryland 361 Seen Renfree 2011 at Boston College 362 Sean Renfree				
442 Ben Bennett 1983 N.C. State 432 Sean Renfree 2012 Mämi 428 Thaddeus Lewis 2007 at Navy 427 Anthony Boone 2013 vs. Texas A&M 423 Daniel Jones 2018 Temple 410 Anthony Dilweg 1988 The Citadel 407 Ben Bennett 1982 Wake Forest 404 Spencer Romine 1999 at Maryland 400 D. Bryant 2001 N.C. State 397 Ben Bennett 1981 at Maryland 396 Daniel Jones 2018 Pittsburgh 395 Spence Fischer 1994 North Carolina 391 Anthony Dilweg 1988 Virginia 391 Anthony Dilwed 1988 Virginia 392 Apoe Brown 1991 vs. Clemson 384 Spence Fischer 1993 at North Carolina 387 Thaddeus Lewis 2009 Makryland				
432 Sean Renfree 2012 Miami 428 Thaddeus Lewis 2007 at Navy 427 Anthony Doone 2018 Temple 410 Anthony Dilweq 1988 The Citadel 407 Ben Bennett 1982 Wake Forest 404 Spencer Romine 1999 at Maryland 400 D. Bryant 2001 N.C. State 397 Ben Bennett 1981 at Maryland 396 Steve Slayden 1987 Georgia Tech 395 Spence Fischer 1994 North Carolina 395 Spence Fischer 1994 North Carolina 391 Anthony Dilweq 1988 Virginia 391 Rideus Lewis 2009 Wake Forest 387 Thaddeus Lewis 2009 Wake Forest 388 Spence Fischer 1993 at North Carolina 387 Anthony Dilweq 1988 Maryland 361 Baen Bennett 1982 May				
428 Thaddeus Lewis 2007 at Navy 427 Anthony Boone 2013 vs. Texas A&M 423 Daniel Jones 2018 Temple 410 Anthony Dilweg 1988 The Citadel 407 Ben Bennett 1982 Wake Forest 404 Spencer Romine 1999 at Maryland 400 D. Bryant 2001 N.C. State 397 Ben Bennett 1981 at Maryland 396 Daniel Jones 2018 Pittsburgh 395 Spence Fischer 1994 North Carolina 391 Anthony Dilweg 1988 Virginia 391 Anthony Dilweg 1988 Wake Forest 385 Dave Brown 1991 vs. Clemson 386 Spence Fischer 1993 at North Carolina 387 Thaddeus Lewis 2009 Maryland 374 Dave Brown 1989 M.C. State 373 Steve Slayden 1987 at Maryland<	442	Ben Bennett	1983	N.C. State
427 Anthony Boone 2013 vs. Texas A&M 423 Daniel Jones 2018 Temple 410 Anthony Dilweq 1988 The Citadel 407 Ben Bennett 1982 Wake Forest 404 Spencer Romine 1999 at Maryland 400 D. Bryant 2001 N.C. State 397 Ben Bennett 1981 at Maryland 396 Steve Slayden 1987 Georgia Tech 396 Daniel Jones 2018 Pittsburgh 395 Spence Fischer 1994 North Carolina 391 Anthony Dilweq 1988 Virginia 391 Riley Leonard 2022 Wake Forest 385 Dave Brown 1991 vs. Clemson 384 Spence Fischer 1993 at North Carolina 377 Anthony Dilweq 1988 Maryland 373 Steve Slayden 1987 at Maryland 371 Inaddeus Lewis 2009 Mary	432	Sean Renfree	2012	Miami
427 Anthony Boone 2013 vs. Texas A&M 423 Daniel Jones 2018 Temple 410 Anthony Dilweq 1988 The Citadel 407 Ben Bennett 1982 Wake Forest 404 Spencer Romine 1999 at Maryland 400 D. Bryant 2001 N.C. State 397 Ben Bennett 1981 at Maryland 396 Steve Slayden 1987 Georgia Tech 396 Daniel Jones 2018 Pittsburgh 395 Spence Fischer 1994 North Carolina 391 Anthony Dilweq 1988 Virginia 391 Riley Leonard 2022 Wake Forest 385 Dave Brown 1991 vs. Clemson 384 Spence Fischer 1993 at North Carolina 377 Anthony Dilweq 1988 Maryland 373 Steve Slayden 1987 at Maryland 371 Inaddeus Lewis 2009 Mary	428	Thaddeus Lewis	2007	at Navv
423 Daniel Jones 2018 Temple 410 Anthony Dilweg 1988 The Citadel 407 Ben Bennett 1982 Wake Forest 404 Spencer Romine 1999 at Maryland 400 D. Bryant 2001 N.C. State 397 Ben Bennett 1981 at Maryland 396 Daniel Jones 2018 Pittsburgh 396 Daniel Jones 2018 Pittsburgh 395 Spence Fischer 1994 North Carolina 391 Anthony Dilweg 1988 Virginia 391 Anthony Dilwed 1988 Virginia 391 Anthony Dilwed 1991 vs. Clemson 385 Dave Brown 1991 vs. Clemson 385 Dave Brown 1993 at North Carolina 373 Steve Slayden 1988 Maryland 371 Thaddeus Lewis 2009 Maryland 373 Steve Slayden 1987 at Maryland				
410 Anthony Dilweq 1988 The Citadel 407 Ben Bennett 1982 Wake Forest 404 Spencer Romine 1999 at Maryland 400 D. Bryant 2001 N.C. State 397 Ben Bennett 1981 at Maryland 396 Steve Slayden 1987 Georgia Tech 396 Daniel Jones 2018 Pittsburgh 395 Spence Fischer 1994 North Carolina 391 Anthony Dilweq 1988 Virginia 391 Riley Leonard 2022 Wake Forest 385 Dave Brown 1991 vs. Clemson 384 Spence Fischer 1993 at North Carolina 379 Anthony Dilweq 1988 Maryland 371 Dave Brown 1987 at Maryland 371 Dave Brown 1987 at Maryland 371 Thaddeus Lewis 2009 Maryland 371 Dave Brown 1988 North Caroli				
407 Ben Bennett 1982 Wake Forest 404 Spencer Romine 1999 at Maryland 400 D. Bryant 2001 N.C. State 397 Ben Bennett 1981 at Maryland 396 Steve Slayden 1987 Georgia Tech 396 Daniel Jones 2018 Pittsburgh 395 Spence Fischer 1994 North Carolina 391 Riley Leonard 2022 Wake Forest 387 Thaddeus Lewis 2009 Wake Forest 385 Dave Brown 1991 vs. Clemson 384 Spence Fischer 1993 at North Carolina 379 Anthony Dilweq 1988 Maryland 371 Thaddeus Lewis 2009 Maryland 371 Thaddeus Lewis 2009 Maryland 371 Thaddeus Lewis 2009 Maryland 372 Steve Slayden 1987 at Maryland 373 Steve Slayden 1987 at Ma				
404 Spencer Romine 1999 at Maryland 400 D. Bryant 2001 N.C. State 397 Ben Bennett 1981 at Maryland 396 Steve Slayden 1987 Georgia Tech 396 Daniel Jones 2018 Pittsburgh 395 Spence Fischer 1994 North Carolina 391 Anthony Dilweq 1988 Virginia 391 Riley Leonard 2022 Wake Forest 385 Dave Brown 1991 vs. Clemson 385 Dave Brown 1991 vs. Clemson 384 Spence Fischer 1993 at North Carolina 373 Steve Slayden 1987 at Maryland 371 Thaddeus Lewis 2009 Maryland 371 Thaddeus Lewis 2009 Maryland 371 Thaddeus Lewis 2009 Maryland 372 Anthony Dilweq 1988 North Carolina 362 Spence Fischer 1995 at				
400 D. Bryant 2001 N.C. State 397 Ben Bennett 1981 at Maryland 396 Steve Slayden 1987 Georgia Tech 396 Daniel Jones 2018 Pittsburgh 396 Dave Brown 1994 North Carolina 391 Athony Dilwed 1988 Wirginia 391 Riley Leonard 2022 Wake Forest 385 Dave Brown 1991 vs. Clemson 384 Spence Fischer 1993 at North Carolina 371 Athony Dilwed 1988 Maryland 371 Thaddeus Lewis 2009 Maryland 372 Athony Dilwed 1983 Clemson 362 Sean Renfree 2011 at Boston College 367 Ben Bennett 1983 Clemson	407	Ben Bennett	1982	Wake Forest
397 Ben Bennett 1981 at Maryland 396 Steve Slayden 1987 Georgia Tech 396 Daniel Jones 2018 Pittsburgh 395 Spence Fischer 1994 North Carolina 391 Anthony Dilweq 1988 Virginia 391 Anthony Dilweq 1988 Virginia 397 Thaddeus Lewis 2009 Wake Forest 385 Dave Brown 1991 vs. Clemson 384 Spence Fischer 1993 at North Carolina 379 Anthony Dilweq 1988 Maryland 371 Thaddeus Lewis 2009 Maryland 373 Steve Slayden 1987 at Maryland 361 Ben Bennett 1983 Clemson 362 Ben Bennett 1983 Clemson 363 Ben Bennett 1983 Clemson 362 Anthony Dilweq 1988 North Carolina 362 Spence Fischer 1995 at Army West	404	Spencer Romine	1999	at Maryland
397 Ben Bennett 1981 at Maryland 396 Steve Slayden 1987 Georgia Tech 396 Daniel Jones 2018 Pittsburgh 395 Spence Fischer 1994 North Carolina 391 Anthony Dilweq 1988 Virginia 391 Anthony Dilweq 1988 Virginia 397 Thaddeus Lewis 2009 Wake Forest 385 Dave Brown 1991 vs. Clemson 384 Spence Fischer 1993 at North Carolina 379 Anthony Dilweq 1988 Maryland 371 Thaddeus Lewis 2009 Maryland 373 Steve Slayden 1987 at Maryland 361 Ben Bennett 1983 Clemson 362 Ben Bennett 1983 Clemson 363 Ben Bennett 1983 Clemson 362 Anthony Dilweq 1988 North Carolina 362 Spence Fischer 1995 at Army West	400	D. Bryant	2001	N.C. State
396 Steve Slayden 1987 Georgia Tech 396 Daniel Jones 2018 Pittsburgh 395 Spence Fischer 1994 North Carolina 391 Anthony Dilweq 1988 Virginia 391 Riley Leonard 2022 Wake Forest 387 Thaddeus Lewis 2009 Wake Forest 385 Dave Brown 1991 vs. Clemson 384 Spence Fischer 1993 at North Carolina 379 Anthony Dilweq 1988 Maryland 371 Thaddeus Lewis 2009 Maryland 373 Steve Slayden 1987 at Maryland 361 Ben Bennett 1983 Clemson 363 Ben Bennett 1983 Army West Point 362 Spence Fischer 1995 at Army West Poi				
396 Daniel Jones 2018 Pittsburgh 395 Spence Fischer 1994 North Carolina 391 Anthony Dilweg 1988 Virginia 391 Riley Leonard 2022 Wake Forest 387 Thaddeus Lewis 2009 Wake Forest 385 Dave Brown 1991 vs. Clemson 384 Spence Fischer 1993 at North Carolina 379 Anthony Dilweg 1988 Maryland 371 Thaddeus Lewis 2009 Maryland 371 Thaddeus Lewis 2009 Maryland 368 Sean Renfree 2011 at Boston College 367 Ben Bennett 1983 Clemson 368 Sean Renfree 2011 at Boston College 367 Ben Bennett 1983 Clemson 362 Anthony Dilweg 1988 North Carolina 362 Spence Fischer 1995 at Army West Point 360 Spence Fischer 1995				
395 Spence Fischer 1994 North Carolina 391 Anthony Dilweg 1988 Virginia 397 Riley Leonard 2022 Wake Forest 387 Thaddeus Lewis 2009 Wake Forest 388 Dave Brown 1991 vs. Clemson 384 Spence Fischer 1993 at North Carolina 379 Anthony Dilweg 1988 Maryland 371 Thaddeus Lewis 2009 Maryland 371 Thaddeus Lewis 2009 Maryland 361 Sean Renfree 2011 at Boston College 367 Ben Bennett 1983 Clemson 363 Ben Bennett 1982 Navy 362 Anthony Dilweg 1988 North Carolina 362 Spence Fischer 1995 at Virginia 361 Daniel Jones 2018 North Carolina 362 Spence Fischer 1995 at Virginia 363 Sean Renfree 2010 <td< td=""><td></td><td>•</td><td></td><td></td></td<>		•		
391 Anthony Dilweg 1988 Virginia 391 Riley Leonard 2022 Wake Forest 385 Thaddeus Lewis 2009 Wake Forest 385 Dave Brown 1991 vs. Clemson 384 Spence Fischer 1993 at North Carolina 379 Anthony Dilweg 1988 Maryland 371 Dave Brown 1989 N.C. State 373 Steve Slayden 1987 at Maryland 361 Ben Bennett 1983 Clemson 362 Ben Bennett 1983 Clemson 363 Ben Bennett 1982 North Carolina 362 Anthony Dilweg 1988 North Carolina 361 Daniel Jones 2018 North Carolina 360 Spence Fischer 1995 at Virginia 359 Thaddeus Lewis 2009 Virginia Tech 358 Sean Renfree 2010 at Wake Forest 358 Sean Renfree 2012				
391 Riley Leonard 2022 Wake Forest 387 Thaddeus Lewis 2009 Wake Forest 385 Dave Brown 1991 vs. Clemson 384 Spence Fischer 1993 at North Carolina 379 Anthony Dilweg 1988 Maryland 371 Dave Brown 1989 N.C. State 373 Steve Slayden 1987 at Maryland 361 Ben Bennett 1983 Clemson 363 Ben Bennett 1983 Clemson 363 Ben Bennett 1982 Navy 362 Anthony Dilweg 1988 North Carolina 362 Spence Fischer 1995 at Army West Point 361 Daniel Jones 2018 North Carolina 360 Spence Fischer 1995 at Virginia 361 Daniel Jones 2018 North Carolina 362 Sean Renfree 2010 at Wake Forest 358 Sean Renfree 2012 v	395			
387 Thaddeus Lewis 2009 Wake Forest 385 Dave Brown 1991 vs. Clemson 384 Spence Fischer 1993 at North Carolina 379 Anthony Dilweg 1988 Maryland 371 Dave Brown 1989 N.C. State 373 Steve Slayden 1987 at Maryland 368 Sean Renfree 2011 at Boston College 367 Ben Bennett 1983 Clemson 363 Ben Bennett 1982 Navy 362 Anthony Dilweg 1988 North Carolina 361 Daniel Jones 2018 North Carolina 362 Spence Fischer 1995 at Virginia 360 Spence Fischer 1995 at Virginia 361 Daniel Jones 2010 at Wake Forest 353 Sean Renfree 2010 at Wake Forest 354 Sean Renfree 2012 vs. Cincinnati 357 Anthony Dilweg 1988	391	Anthony Dilweg	1988	Virginia
387 Thaddeus Lewis 2009 Wake Forest 385 Dave Brown 1991 vs. Clemson 384 Spence Fischer 1993 at North Carolina 379 Anthony Dilweg 1988 Maryland 371 Dave Brown 1989 N.C. State 373 Steve Slayden 1987 at Maryland 368 Sean Renfree 2011 at Boston College 367 Ben Bennett 1983 Clemson 363 Ben Bennett 1982 Navy 362 Anthony Dilweg 1988 North Carolina 361 Daniel Jones 2018 North Carolina 362 Spence Fischer 1995 at Virginia 360 Spence Fischer 1995 at Virginia 361 Daniel Jones 2010 at Wake Forest 353 Sean Renfree 2010 at Wake Forest 354 Sean Renfree 2012 vs. Cincinnati 357 Anthony Dilweg 1988	391	Rilev Leonard	2022	Wake Forest
385 Dave Brown 1991 vs. Clemson 384 Spence Fischer 1993 at North Carolina 379 Anthony Dilweg 1988 Maryland 373 Steve Slayden 1987 at Maryland 371 Thaddeus Lewis 2009 Maryland 368 Sean Renfree 2011 at Boston College 367 Ben Bennett 1983 Clemson 363 Ben Bennett 1982 Navy 362 Anthony Dilweg 1988 North Carolina 362 Spence Fischer 1995 at Army West Point 360 Spence Fischer 1995 at Virignia 360 Spence Fischer 1995 at Virignia Tech 351 Sean Renfree 2010 at Wake Forest 358 Sean Renfree 2011 at Wake Forest 355 Sean Renfree 2012 vs. Cincinnati 357 Anthony Dilweg 1988 at N.C. State 357 Aparece Fischer <td< td=""><td>387</td><td></td><td></td><td></td></td<>	387			
384 Spence Fischer 1993 at North Carolina 379 Anthony Dilweg 1988 Maryland 374 Dave Brown 1989 N.C. State 373 Steve Slayden 1987 at Maryland 371 Thaddeus Lewis 2009 Maryland 368 Sean Renfree 2011 at Boston College 367 Ben Bennett 1983 Clemson 363 Ben Bennett 1983 Clemson 362 Anthony Dilweg 1988 North Carolina 362 Spence Fischer 1995 at Army West Point 361 Daniel Jones 2018 North Carolina 360 Spence Fischer 1995 at Virginia 359 Thaddeus Lewis 2009 Virginia Tech 358 Sean Renfree 2010 at Wake Forest 358 Sean Renfree 2012 vs. Cincinnati 357 Spence Fischer 1993 Army West Point 357 Anthony Dilweg <td< td=""><td></td><td></td><td></td><td></td></td<>				
379 Anthony Dilweq 1988 Maryland 374 Dave Brown 1989 N.C. State 373 Steve Slayden 1987 at Maryland 371 Thaddeus Lewis 2009 Maryland 368 Sean Renfree 2011 at Boston College 367 Ben Bennett 1983 Clemson 363 Ben Bennett 1982 Navy 362 Anthony Dilweg 1988 North Carolina 362 Spence Fischer 1995 at Army West Point 361 Daniel Jones 2018 North Carolina 360 Spence Fischer 1995 at Virginia 360 Spence Fischer 1995 at Virginia 360 Spence Fischer 1995 at Virginia 359 Thaddeus Lewis 2009 Virginia Tech 358 Sean Renfree 2012 vs. Cincinnati 357 Anthony Dilweg 1988 at N.C. State 357 Aphthony Dilweg 1988				
374 Dave Brown 1989 N.C. State 373 Steve Slayden 1987 at Maryland 371 Thaddeus Lewis 2009 Maryland 368 Sean Renfree 2011 at Boston College 367 Ben Bennett 1983 Clemson 363 Ben Bennett 1982 Navy 362 Anthony Dilweg 1988 North Carolina 362 Spence Fischer 1995 at Army West Point 361 Daniel Jones 2018 North Carolina 360 Spence Fischer 1995 at Virginia 359 Thaddeus Lewis 2009 Virginia Tech 358 Sean Renfree 2010 at Wake Forest 358 Sean Renfree 2012 vs. Cincinnati 357 Anthony Dilweg 1988 at N.C. State 357 Spence Fischer 1993 Army West Point 353 Anthony Dilweg 1988 at Northwestern 353 Anthony Dilweg <td< td=""><td></td><td></td><td></td><td></td></td<>				
373 Steve Slayden 1987 at Maryland 371 Thaddeus Lewis 2009 Maryland 368 Sean Renfree 2011 at Boston College 367 Ben Bennett 1983 Clemson 363 Ben Bennett 1982 Navy 362 Anthony Dilweg 1988 North Carolina 362 Spence Fischer 1995 at Army West Point 361 Daniel Jones 2018 North Carolina 360 Spence Fischer 1995 at Virginia 359 Thaddeus Lewis 2009 Virginia Tech 358 Sean Renfree 2010 at Wake Forest 358 Sean Renfree 2012 vs. Cincinnati 357 Anthony Dilweg 1988 at N.C. State 357 Spence Fischer 1993 Army West Point 353 Anthony Dilweg 1988 at Northwestern 353 Adam Smith 2002 at N.C. State 351 Sean Renfree <t< td=""><td>379</td><td>Anthony Dilweg</td><td></td><td></td></t<>	379	Anthony Dilweg		
373 Steve Slayden 1987 at Maryland 371 Thaddeus Lewis 2009 Maryland 368 Sean Renfree 2011 at Boston College 367 Ben Bennett 1983 Clemson 363 Ben Bennett 1982 Navy 362 Anthony Dilweg 1988 North Carolina 362 Spence Fischer 1995 at Army West Point 361 Daniel Jones 2018 North Carolina 360 Spence Fischer 1995 at Virginia 359 Thaddeus Lewis 2009 Virginia Tech 358 Sean Renfree 2010 at Wake Forest 358 Sean Renfree 2012 vs. Cincinnati 357 Anthony Dilweg 1988 at N.C. State 357 Spence Fischer 1993 Army West Point 353 Anthony Dilweg 1988 at Northwestern 353 Adam Smith 2002 at N.C. State 351 Sean Renfree <t< td=""><td>374</td><td>Dave Brown</td><td>1989</td><td>N.C. State</td></t<>	374	Dave Brown	1989	N.C. State
371 Thaddeus Lewis 2009 Maryland 368 Sean Renfree 2011 at Boston College 367 Ben Bennett 1983 Clemson 363 Ben Bennett 1982 Navy 362 Anthony Dilweg 1988 North Carolina 362 Spence Fischer 1995 at Army West Point 361 Daniel Jones 2018 North Carolina 360 Spence Fischer 1995 at Virginia 359 Thaddeus Lewis 2009 Virginia Tech 358 Sean Renfree 2010 at Wake Forest 358 Sean Renfree 2010 at Wake Forest 358 Sean Renfree 2010 at Wake Forest 358 Sean Renfree 2012 vs. Cincinnati 357 Spence Fischer 1993 Army West Point 357 Spence Fischer 1993 Army West Point 353 Adam Smith 2002 at N.C. State 351 Sean Renfree <	373	Steve Slavden		at Marvland
368 Sean Renfree 2011 at Boston College 367 Ben Bennett 1983 Clemson 363 Ben Bennett 1982 Navy 362 Anthony Dilweg 1988 North Carolina 362 Spence Fischer 1995 at Army West Point 361 Daniel Jones 2018 North Carolina 360 Spence Fischer 1995 at Virginia 359 Thaddeus Lewis 2009 Virginia Tech 358 Sean Renfree 2010 at Wake Forest 358 Sean Renfree 2012 vs. Cincinnati 357 Spence Fischer 1993 Army West Point 357 Anthony Dilweg 1988 at N.C. State 353 Adam Smith 2002 at N.C. State 351 Sean Renfree		•		
367 Ben Bennett 1983 Clemson 363 Ben Bennett 1982 Navy 362 Anthony Dilweg 1988 North Carolina 362 Spence Fischer 1995 at Army West Point 361 Daniel Jones 2018 North Carolina 360 Spence Fischer 1995 at Virginia 359 Thaddeus Lewis 2009 Virginia Tech 358 Sean Renfree 2010 at Wake Forest 358 Sean Renfree 2012 vs. Cincinnati 357 Anthony Dilweg 1988 at N.C. State 357 Spence Fischer 1993 Army West Point 353 Anthony Dilweg 1988 at N.C. State 357 Spence Fischer 1993 Army West Point 353 Adam Smith 2002 at N.C. State 351 Sean Renfree 2010 at Maryland 350 Thaddeus Lewis 2009 Richmond 350 Sean Renfree 2				
363 Ben Bennett 1982 Navy 362 Anthony Dilweg 1988 North Carolina 362 Spence Fischer 1995 at Army West Point 361 Daniel Jones 2018 North Carolina 360 Spence Fischer 1995 at Virginia 359 Thaddeus Lewis 2009 Virginia Tech 358 Sean Renfree 2010 at Wake Forest 358 Sean Renfree 2012 vs. Cincinnati 357 Anthony Dilweg 1988 at N.C. State 357 Spence Fischer 1993 Army West Point 353 Adam Smith 2002 at N.C. State 351 Sean Renfree 2010 at Morthwestern 353 Adam Smith 2002 at N.C. State 351 Sean Renfree 2010 at Maryland 350 Thaddeus Lewis 2009 Richmond 350 Sean Renfree 2010 Elon 347 Spence Fischer 1995 <td></td> <td></td> <td></td> <td></td>				
362 Anthony Dilweg 1988 North Carolina 362 Spence Fischer 1995 at Army West Point 361 Daniel Jones 2018 North Carolina 360 Spence Fischer 1995 at Virginia 359 Thaddeus Lewis 2009 Virginia Tech 358 Sean Renfree 2010 at Wake Forest 358 Sean Renfree 2012 vs. Cincinnati 357 Anthony Dilweg 1988 at N.C. State 357 Anthony Dilweg 1988 at N.C. State 357 Anthony Dilweg 1988 at Northwestern 353 Anthony Dilweg 1988 at Northwestern 353 Adam Smith 2002 at N.C. State 351 Sean Renfree 2010 at Maryland 350 Thaddeus Lewis 2009 Richmond 350 Sean Renfree 2010 Elon 349 Anthony Dilweg 1988 at Vanderbilt 347 Spence Fischer				
362 Spence Fischer 1995 at Army West Point 361 Daniel Jones 2018 North Carolina 360 Spence Fischer 1995 at Virginia 359 Thaddeus Lewis 2009 Virginia Tech 358 Sean Renfree 2010 at Wake Forest 358 Sean Renfree 2012 vs. Cincinnati 357 Anthony Dilweg 1988 at N.C. State 357 Anthony Dilweg 1988 at N.C. State 353 Anthony Dilweg 1988 at Northwestern 353 Adam Smith 2002 at N.C. State 351 Sean Renfree 2010 at Maryland 350 Thaddeus Lewis 2009 Richmond 350 Sean Renfree 2010 Elon 349 Anthony Dilweg 1988 at Vanderbilt 347 Spence Fischer 1995 N.C. State 346 Daniel Jones 2017 Wake Forest 345 Quentin Harris <td< td=""><td>363</td><td>Ben Bennett</td><td>1982</td><td>Navy</td></td<>	363	Ben Bennett	1982	Navy
361 Daniel Jones 2018 North Carolina 360 Spence Fischer 1995 at Virginia 359 Thaddeus Lewis 2009 Virginia Tech 358 Sean Renfree 2010 at Wake Forest 358 Sean Renfree 2012 vs. Cincinnati 357 Anthony Dilweg 1988 at N.C. State 357 Spence Fischer 1993 Army West Point 353 Anthony Dilweg 1988 at Northwestern 353 Adam Smith 2002 at N.C. State 351 Sean Renfree 2010 at Maryland 350 Thaddeus Lewis 2009 Richmond 350 Sean Renfree 2010 Elon 349 Anthony Dilweg 1988 at Vanderbilt 347 Spence Fischer 1995 N.C. State 346 Daniel Jones 2017 Wake Forest 345 Quentin Harris 2019 North Carolina A&T 341 Billy Ray 19	362	Anthony Dilweg	1988	North Carolina
361 Daniel Jones 2018 North Carolina 360 Spence Fischer 1995 at Virginia 359 Thaddeus Lewis 2009 Virginia Tech 358 Sean Renfree 2010 at Wake Forest 358 Sean Renfree 2012 vs. Cincinnati 357 Anthony Dilweg 1988 at N.C. State 357 Spence Fischer 1993 Army West Point 353 Anthony Dilweg 1988 at Northwestern 353 Adam Smith 2002 at N.C. State 351 Sean Renfree 2010 at Maryland 350 Thaddeus Lewis 2009 Richmond 350 Sean Renfree 2010 Elon 349 Anthony Dilweg 1988 at Vanderbilt 347 Spence Fischer 1995 N.C. State 346 Daniel Jones 2017 Wake Forest 345 Quentin Harris 2019 North Carolina A&T 341 Billy Ray 19	362	Spence Fischer	1995	at Army West Point
360 Spence Fischer 1995 at Virginia 359 Thaddeus Lewis 2009 Virginia Tech 358 Sean Renfree 2010 at Wake Forest 358 Sean Renfree 2012 vs. Cincinnati 357 Anthony Dilweg 1988 at N.C. State 357 Spence Fischer 1993 Army West Point 353 Anthony Dilweg 1988 at Northwestern 353 Adam Smith 2002 at N.C. State 350 Thaddeus Lewis 2009 Richmond 350 Thaddeus Lewis 2009 Richmond 350 Thaddeus Lewis 2009 Richmond 340 Anthony Dilweg 1988 at Vanderbilt 347 Spence Fischer 1995 N.C. State 349 Anthony Dilweg 1988 at Vanderbilt 347 Spence Fischer 1995 N.C. State 346 Daniel Jones 2017 Wake Forest 345 Quentin Harris <td< td=""><td></td><td></td><td></td><td></td></td<>				
359 Thaddeus Lewis 2009 Virginia Tech 358 Sean Renfree 2010 at Wake Forest 358 Sean Renfree 2012 vs. Cincinnati 357 Anthony Dilweg 1988 at N.C. State 357 Spence Fischer 1993 Army West Point 353 Anthony Dilweg 1988 at Northwestern 353 Adam Smith 2002 at N.C. State 351 Sean Renfree 2010 at Maryland 350 Thaddeus Lewis 2009 Richmond 350 Thaddeus Lewis 2009 Richmond 349 Anthony Dilweg 1988 at Vanderbilt 347 Spence Fischer 1995 N.C. State 346 Daniel Jones 2017 Wake Forest 345 Quentin Harris 2019 North Carolina A&T 341 Billy Ray 1989 at South Carolina 337 Dave Brown 1990 North Carolina 336 Ron Sally 1981 at Virginia 335 David Green 1997 Georgia Tech 335 Sean Renfree 2011 at Maryland 334 Sean				
358 Sean Renfree 2010 at Wake Forest 358 Sean Renfree 2012 vs. Cincinnati 357 Anthony Dilweg 1988 at N.C. State 357 Spence Fischer 1993 Army West Point 353 Anthony Dilweg 1988 at Northwestern 353 Adam Smith 2002 at N.C. State 351 Sean Renfree 2010 at Maryland 350 Thaddeus Lewis 2009 Richmond 350 Thaddeus Lewis 2009 Richmond 350 Sean Renfree 2010 Elon 349 Anthony Dilweg 1988 at Vanderbilt 347 Spence Fischer 1995 N.C. State 346 Daniel Jones 2017 Wake Forest 345 Quentin Harris 2019 North Carolina &£T 343 Thaddeus Lewis 2009 at Virginia 341 Billy Ray 1989 at South Carolina 348 Ron Sally 1981 <td></td> <td></td> <td></td> <td></td>				
358 Sean Renfree 2012 vs. Cincinnati 357 Anthony Dilweg 1988 at N.C. State 357 Spence Fischer 1993 Army West Point 353 Anthony Dilweg 1988 at Northwestern 353 Adam Smith 2002 at N.C. State 351 Sean Renfree 2010 at Maryland 350 Thaddeus Lewis 2009 Richmond 350 Thaddeus Lewis 2009 Richmond 349 Anthony Dilweg 1988 at Vanderbilt 347 Spence Fischer 1995 N.C. State 346 Daniel Jones 2017 Wake Forest 345 Quentin Harris 2019 North Carolina A&T 343 Thaddeus Lewis 2009 at Virginia 341 Billy Ray 1989 at South Carolina 348 Ron Sally 1981 at Virginia 345 Dave Brown 1990 North Carolina 346 Ron Sally 1981<				
357 Anthony Dilweg 1988 at N.C. State 357 Spence Fischer 1993 Army West Point 353 Anthony Dilweg 1988 at Northwestern 353 Adam Smith 2002 at N.C. State 351 Sean Renfree 2010 at Maryland 350 Thaddeus Lewis 2009 Richmond 350 Sean Renfree 2010 Elon 349 Anthony Dilweg 1988 at Vanderbilt 347 Spence Fischer 1995 N.C. State 346 Daniel Jones 2017 Wake Forest 345 Quentin Harris 2019 North Carolina A&T 343 Thaddeus Lewis 2009 at Virginia 341 Billy Ray 1989 at South Carolina 343 Thaddeus Lewis 2009 at Virginia 341 Billy Ray 1989 at South Carolina 340 Ron Sally 1981 at Virginia 345 Sean Renfree 2011 <td>358</td> <td>Sean Renfree</td> <td>2010</td> <td>at Wake Forest</td>	358	Sean Renfree	2010	at Wake Forest
357 Spence Fischer 1993 Army West Point 353 Anthony Dilweg 1988 at Northwestern 353 Adam Smith 2002 at N.C. State 351 Sean Renfree 2010 at Maryland 350 Thaddeus Lewis 2009 Richmond 350 Sean Renfree 2010 Elon 349 Anthony Dilweg 1988 at Vanderbilt 347 Spence Fischer 1995 N.C. State 346 Daniel Jones 2017 Wake Forest 345 Quentin Harris 2019 North Carolina A&T 343 Thaddeus Lewis 2009 at Virginia 341 Billy Ray 1989 at South Carolina 336 Ron Sally 1981 at Virginia 335 Dave Brown 1990 North Carolina 335 Sean Renfree 2011 at FIU 334 Dave Brown 1991 at Maryland 334 Sean Renfree 2011	358	Sean Renfree	2012	vs. Cincinnati
357 Spence Fischer 1993 Army West Point 353 Anthony Dilweg 1988 at Northwestern 353 Adam Smith 2002 at N.C. State 351 Sean Renfree 2010 at Maryland 350 Thaddeus Lewis 2009 Richmond 350 Sean Renfree 2010 Elon 349 Anthony Dilweg 1988 at Vanderbilt 347 Spence Fischer 1995 N.C. State 346 Daniel Jones 2017 Wake Forest 345 Quentin Harris 2019 North Carolina A&T 343 Thaddeus Lewis 2009 at Virginia 341 Billy Ray 1989 at South Carolina 336 Ron Sally 1981 at Virginia 335 Dave Brown 1990 North Carolina 335 Sean Renfree 2011 at FIU 334 Dave Brown 1991 at Maryland 334 Sean Renfree 2011	357	Anthony Dilweg	1988	at N.C. State
353 Anthony Dilweg 1988 at Northwestern 353 Adam Smith 2002 at N.C. State 351 Sean Renfree 2010 at Maryland 350 Thaddeus Lewis 2009 Richmond 350 Sean Renfree 2010 Elon 349 Anthony Dilweg 1988 at Vanderbilt 347 Spence Fischer 1995 N.C. State 346 Daniel Jones 2017 Wake Forest 345 Quentin Harris 2019 North Carolina A&T 343 Thaddeus Lewis 2009 at Virginia 341 Billy Ray 1989 at South Carolina 337 Dave Brown 1990 North Carolina 335 David Green 1997 Georgia Tech 335 David Green 1997 Georgia Tech 335 Sean Renfree 2011 at Maryland 334 Sean Renfree 2010 at Georgia Tech 333 Spence Fischer 1993				
353 Adam Smith 2002 at N.C. State 351 Sean Renfree 2010 at Maryland 350 Thaddeus Lewis 2009 Richmond 350 Sean Renfree 2010 Elon 349 Anthony Dilweg 1988 at Vanderbilt 347 Spence Fischer 1995 N.C. State 346 Daniel Jones 2017 Wake Forest 345 Quentin Harris 2019 North Carolina A&T 343 Thaddeus Lewis 2009 at Virginia 341 Billy Ray 1989 at South Carolina 337 Dave Brown 1990 North Carolina 335 David Green 1997 Georgia Tech 335 Sean Renfree 2011 at FIU 334 Dave Brown 1991 at Maryland 334 Sean Renfree 2011 at Georgia Tech 333 Spence Fischer 1993 at Rutgers 332 Daniel Jones 2016 Wake				
351 Sean Renfree 2010 at Maryland 350 Thaddeus Lewis 2009 Richmond 350 Sean Renfree 2010 Elon 349 Anthony Dilweg 1988 at Vanderbilt 347 Spence Fischer 1995 N.C. State 346 Daniel Jones 2017 Wake Forest 345 Quentin Harris 2019 North Carolina A&T 343 Thaddeus Lewis 2009 at Virginia 341 Billy Ray 1989 at South Carolina 337 Dave Brown 1990 North Carolina 336 Ron Sally 1981 at Virginia 335 David Green 1997 Georgia Tech 335 Sean Renfree 2011 at Rutylend 334 Dave Brown 1991 at Maryland 334 Sean Renfree 2010 at Georgia Tech 333 Spence Fischer 1993 at Rutylers 332 Daniel Jones 2016 W				
350 Thaddeus Lewis 2009 Richmond 350 Sean Renfree 2010 Elon 349 Anthony Dilweg 1988 at Vanderbilt 347 Spence Fischer 1995 N.C. State 346 Daniel Jones 2017 Wake Forest 345 Quentin Harris 2019 North Carolina A&T 343 Thaddeus Lewis 2009 at Virginia 341 Billy Ray 1989 at South Carolina 337 Dave Brown 1990 North Carolina 336 Ron Sally 1981 at Virginia 335 David Green 1997 Georgia Tech 335 Dave Brown 1991 at Maryland 334 Dave Brown 1991 at Maryland 334 Dave Brown 1991 at Maryland 334 Sean Renfree 2010 at Georgia Tech 333 Spence Fischer 1993 at Rutgers 332 Daniel Jones 2016 Wake F				
350 Sean Renfree 2010 Elon 349 Anthony Dilweg 1988 at Vanderbilt 347 Spence Fischer 1995 N.C. State 346 Daniel Jones 2017 Wake Forest 345 Quentin Harris 2019 North Carolina A&T 343 Thaddeus Lewis 2009 at Virginia 341 Billy Ray 1989 at South Carolina 337 Dave Brown 1990 North Carolina 336 Ron Sally 1981 at Virginia 335 David Green 1997 Georgia Tech 335 Dave Brown 1991 at Maryland 344 Bave Brown 1991 at Georgia Tech 333 Spence Fischer 1993 at Rutgers 332 Daniel Jones 2016 Wake Forest 328 Zack Asack 2005 at Clemson 328 Zack Asack 2005 at Clemson 328 Riley Leonard 2022 Temple </td <td></td> <td>Sean Renfree</td> <td></td> <td></td>		Sean Renfree		
349 Anthony Dilweg 1988 at Vanderbilt 347 Spence Fischer 1995 N.C. State 346 Daniel Jones 2017 Wake Forest 345 Quentin Harris 2019 North Carolina A&T 343 Thaddeus Lewis 2009 at Virginia 341 Billy Ray 1989 at South Carolina 337 Dave Brown 1990 North Carolina 336 Ron Sally 1981 at Virginia 335 David Green 1997 Georgia Tech 335 David Green 1997 Georgia Tech 334 Dave Brown 1991 at Maryland 334 Sean Renfree 2010 at Georgia Tech 333 Spence Fischer 1993 at Rutgers 332 Daniel Jones 2016 Wake Forest 328 Zack Asack 2005 at Clemson 328 Zack Asack 2005 at Clemson 328 Riley Leonard 2022 <td< td=""><td>350</td><td>Thaddeus Lewis</td><td>2009</td><td>Richmond</td></td<>	350	Thaddeus Lewis	2009	Richmond
349 Anthony Dilweg 1988 at Vanderbilt 347 Spence Fischer 1995 N.C. State 346 Daniel Jones 2017 Wake Forest 345 Quentin Harris 2019 North Carolina A&T 343 Thaddeus Lewis 2009 at Virginia 341 Billy Ray 1989 at South Carolina 337 Dave Brown 1990 North Carolina 336 Ron Sally 1981 at Virginia 335 David Green 1997 Georgia Tech 335 David Green 1997 Georgia Tech 334 Dave Brown 1991 at Maryland 334 Sean Renfree 2010 at Georgia Tech 333 Spence Fischer 1993 at Rutgers 332 Daniel Jones 2016 Wake Forest 328 Zack Asack 2005 at Clemson 328 Zack Asack 2005 at Clemson 328 Riley Leonard 2022 <td< td=""><td>350</td><td>Sean Renfree</td><td>2010</td><td>Elon</td></td<>	350	Sean Renfree	2010	Elon
347 Spence Fischer 1995 N.C. State 346 Daniel Jones 2017 Wake Forest 345 Quentin Harris 2019 North Carolina A&T 343 Thaddeus Lewis 2009 at Virginia 341 Billy Ray 1989 at South Carolina 337 Dave Brown 1990 North Carolina 336 Ron Sally 1981 at Virginia 335 David Green 1997 Georgia Tech 335 Sean Renfree 2011 at FIU 334 Dave Brown 1991 at Maryland 334 Sean Renfree 2010 at Georgia Tech 333 Spence Fischer 1993 at Rutgers 332 Daniel Jones 2016 Wake Forest 328 Zack Asack 2005 at Clemson 328 Riley Leonard 2022 Temple 326 Ben Bennett 1983 South Carolina 324 Brandon Connette 2013 vs.				
346 Daniel Jones 2017 Wake Forest 345 Quentin Harris 2019 North Carolina A&T 343 Thaddeus Lewis 2009 at Virginia 341 Billy Ray 1989 at South Carolina 337 Dave Brown 1990 North Carolina 336 Ron Sally 1981 at Virginia 335 David Green 1997 Georgia Tech 335 Sean Renfree 2011 at FIU 334 Dave Brown 1991 at Maryland 334 Sean Renfree 2010 at Georgia Tech 333 Spence Fischer 1993 at Rutgers 332 Daniel Jones 2016 Wake Forest 328 Zack Asack 2005 at Clemson 328 Zunar Holmberg 2021 Kansas 328 Riley Leonard 2022 Temple 324 Brandon Connette 2013 vs. Troy 324 Brandon Connette 2016 Virginia<	_			
345 Quentin Harris 2019 North Carolina A&T 343 Thaddeus Lewis 2009 at Virginia 341 Billy Ray 1989 at South Carolina 337 Dave Brown 1990 North Carolina 336 Ron Sally 1981 at Virginia 335 David Green 1997 Georgia Tech 335 Sean Renfree 2011 at FIU 334 Dave Brown 1991 at Maryland 334 Sean Renfree 2010 at Georgia Tech 333 Spence Fischer 1993 at Rutgers 332 Daniel Jones 2016 Wake Forest 328 Zack Asack 2005 at Clemson 328 Riley Leonard 2022 Temple 326 Ben Bennett 1983 South Carolina 324 Brandon Connette 2013 vs. Troy 324 Riley Leonard 2023 at Kansas 323 Ben Bennett 1983 at North C				
343Thaddeus Lewis2009at Virginia341Billy Ray1989at South Carolina337Dave Brown1990North Carolina336Ron Sally1981at Virginia335David Green1997Georgia Tech335Sean Renfree2011at FIU334Dave Brown1991at Maryland334Sean Renfree2010at Georgia Tech333Spence Fischer1993at Rutgers332Daniel Jones2016Wake Forest328Zack Asack2005at Clemson328Riley Leonard2022Temple326Ben Bennett1983South Carolina324Brandon Connette2013vs. Troy324Paniel Jones2016Virginia324Riley Leonard2023at Kansas323Ben Bennett1983at North Carolina323Ben Bennett1983at North Carolina323Dave Brown1991at South Carolina323Brandon Connette2013vs. Pittsburgh317Thaddeus Lewis2008Navy				
341 Billy Ray 1989 at South Carolina 337 Dave Brown 1990 North Carolina 336 Ron Sally 1981 at Virginia 335 David Green 1997 Georgia Tech 335 Sean Renfree 2011 at FIU 334 Dave Brown 1991 at Maryland 334 Sean Renfree 2010 at Georgia Tech 333 Spence Fischer 1993 at Rutgers 332 Daniel Jones 2016 Wake Forest 328 Zack Asack 2005 at Clemson 328 Riley Leonard 2022 Temple 326 Ben Bennett 1983 South Carolina 324 Brandon Connette 2013 vs. Troy 324 Riley Leonard 2023 at Kansas 323 Ben Bennett 1983 at North Carolina 323 Boxe Brown 1991 at South Carolina 323 Brandon Connette 2013 vs. Pit				
337 Dave Brown 1990 North Carolina 336 Ron Sally 1981 at Virginia 335 David Green 1997 Georgia Tech 335 Sean Renfree 2011 at FIU 334 Dave Brown 1991 at Maryland 334 Sean Renfree 2010 at Georgia Tech 333 Spence Fischer 1993 at Rutgers 332 Daniel Jones 2016 Wake Forest 328 Zack Asack 2005 at Clemson 328 Riley Leonard 2022 Temple 326 Ben Bennett 1983 South Carolina 324 Brandon Connette 2013 vs. Troy 324 Riley Leonard 2023 at Kansas 323 Ben Bennett 1983 at North Carolina 323 Ben Bennett 1983 at North Carolina 323 Brandon Connette 2013 vs. Pittsburgh 317 Thaddeus Lewis 2008 Navy	343	Thaddeus Lewis	2009	at Virginia
337Dave Brown1990North Carolina336Ron Sally1981at Virginia335David Green1997Georgia Tech335Sean Renfree2011at FIU334Dave Brown1991at Maryland334Sean Renfree2010at Georgia Tech333Spence Fischer1993at Rutgers322Daniel Jones2016Wake Forest328Zack Asack2005at Clemson328Riley Leonard2022Temple326Ben Bennett1983South Carolina324Brandon Connette2013vs. Troy324Paniel Jones2016Virginia324Riley Leonard2023at Kansas323Ben Bennett1983at North Carolina323Dave Brown1991at South Carolina323Brandon Connette2013vs. Pittsburgh317Thaddeus Lewis2008Navy	341	Billy Ray	1989	at South Carolina
336Ron Sally1981at Virginia335David Green1997Georgia Tech335Sean Renfree2011at FIU334Dave Brown1991at Maryland334Sean Renfree2010at Georgia Tech333Spence Fischer1993at Rutgers332Daniel Jones2016Wake Forest328Zack Asack2005at Clemson328Riley Leonard2022Temple326Ben Bennett1983South Carolina324Brandon Connette2013vs. Troy324Paniel Jones2016Virginia324Riley Leonard2023at Kansas323Ben Bennett1983at North Carolina323Dave Brown1991at South Carolina323Brandon Connette2013vs. Pittsburgh317Thaddeus Lewis2008Navy				
335 David Green 1997 Georgia Tech 335 Sean Renfree 2011 at FIU 334 Dave Brown 1991 at Maryland 334 Sean Renfree 2010 at Georgia Tech 333 Spence Fischer 1993 at Rutgers 332 Daniel Jones 2016 Wake Forest 328 Zack Asack 2005 at Clemson 328 Gunnar Holmberg 2021 Kansas 328 Riley Leonard 2022 Temple 326 Ben Bennett 1983 South Carolina 324 Brandon Connette 2013 vs. Troy 324 Paniel Jones 2016 Virginia 324 Riley Leonard 2023 at Kansas 323 Ben Bennett 1983 at North Carolina 323 Dave Brown 1991 at South Carolina 323 Brandon Connette 2013 vs. Pittsburgh 317 Thaddeus Lewis 2008 Navy <td></td> <td></td> <td></td> <td></td>				
335 Sean Renfree 2011 at FIU 334 Dave Brown 1991 at Maryland 334 Sean Renfree 2010 at Georgia Tech 333 Spence Fischer 1993 at Rutgers 332 Daniel Jones 2016 Wake Forest 328 Zack Asack 2005 at Clemson 328 Gunnar Holmberg 2021 Kansas 328 Riley Leonard 2022 Temple 326 Ben Bennett 1983 South Carolina 324 Brandon Connette 2013 vs. Troy 324 Riley Leonard 2023 at Kansas 323 Ben Bennett 1983 at North Carolina 323 Dave Brown 1991 at South Carolina 323 Brandon Connette 2013 vs. Pittsburgh 317 Thaddeus Lewis 2008 Navy				
334Dave Brown1991at Maryland334Sean Renfree2010at Georgia Tech333Spence Fischer1993at Rutgers332Daniel Jones2016Wake Forest328Zack Asack2005at Clemson328Gunnar Holmberg2021Kansas328Riley Leonard2022Temple326Ben Bennett1983South Carolina324Brandon Connette2013vs. Troy324Daniel Jones2016Virginia324Riley Leonard2023at Kansas323Ben Bennett1983at North Carolina323Dave Brown1991at South Carolina323Brandon Connette2013vs. Pittsburgh317Thaddeus Lewis2008Navy				
334Sean Renfree2010at Georgia Tech333Spence Fischer1993at Rutgers332Daniel Jones2016Wake Forest328Zack Asack2005at Clemson328Gunnar Holmberg2021Kansas328Riley Leonard2022Temple326Ben Bennett1983South Carolina324Brandon Connette2013vs. Troy324Daniel Jones2016Virginia324Riley Leonard2023at Kansas323Ben Bennett1983at North Carolina323Dave Brown1991at South Carolina323Brandon Connette2013vs. Pittsburgh317Thaddeus Lewis2008Navy				
333Spence Fischer1993at Rutgers332Daniel Jones2016Wake Forest328Zack Asack2005at Clemson328Gunnar Holmberg2021Kansas328Riley Leonard2022Temple326Ben Bennett1983South Carolina324Brandon Connette2013vs. Troy324Daniel Jones2016Virginia324Riley Leonard2023at Kansas323Ben Bennett1983at North Carolina323Dave Brown1991at South Carolina323Brandon Connette2013vs. Pittsburgh317Thaddeus Lewis2008Navy	334	Dave Brown	1991	
332 Daniel Jones 2016 Wake Forest 328 Zack Asack 2005 at Clemson 328 Gunnar Holmberg 2021 Kansas 328 Riley Leonard 2022 Temple 326 Ben Bennett 1983 South Carolina 324 Brandon Connette 2013 vs. Troy 324 Daniel Jones 2016 Virginia 324 Riley Leonard 2023 at Kansas 323 Ben Bennett 1983 at North Carolina 323 Dave Brown 1991 at South Carolina 323 Brandon Connette 2013 vs. Pittsburgh 317 Thaddeus Lewis 2008 Navy	334	Sean Renfree	2010	at Georgia Tech
332 Daniel Jones 2016 Wake Forest 328 Zack Asack 2005 at Clemson 328 Gunnar Holmberg 2021 Kansas 328 Riley Leonard 2022 Temple 326 Ben Bennett 1983 South Carolina 324 Brandon Connette 2013 vs. Troy 324 Daniel Jones 2016 Virginia 324 Riley Leonard 2023 at Kansas 323 Ben Bennett 1983 at North Carolina 323 Dave Brown 1991 at South Carolina 323 Brandon Connette 2013 vs. Pittsburgh 317 Thaddeus Lewis 2008 Navy	333	Spence Fischer	1993	at Rutgers
328 Zack Asack 2005 at Clemson 328 Gunnar Holmberg 2021 Kansas 328 Riley Leonard 2022 Temple 326 Ben Bennett 1983 South Carolina 324 Brandon Connette 2013 vs. Troy 324 Daniel Jones 2016 Virginia 324 Riley Leonard 2023 at Kansas 323 Ben Bennett 1983 at North Carolina 323 Dave Brown 1991 at South Carolina 323 Brandon Connette 2013 vs. Pittsburgh 317 Thaddeus Lewis 2008 Navy				
328 Gunnar Holmberg 2021 Kansas 328 Riley Leonard 2022 Temple 326 Ben Bennett 1983 South Carolina 324 Brandon Connette 2013 vs. Troy 324 Daniel Jones 2016 Virginia 324 Riley Leonard 2023 at Kansas 323 Ben Bennett 1983 at North Carolina 323 Dave Brown 1991 at South Carolina 323 Brandon Connette 2013 vs. Pittsburgh 317 Thaddeus Lewis 2008 Navy				
328 Riley Leonard 2022 Temple 326 Ben Bennett 1983 South Carolina 324 Brandon Connette 2013 vs. Troy 324 Daniel Jones 2016 Virginia 324 Riley Leonard 2023 at Kansas 323 Ben Bennett 1983 at North Carolina 323 Dave Brown 1991 at South Carolina 323 Brandon Connette 2013 vs. Pittsburgh 317 Thaddeus Lewis 2008 Navy				
326Ben Bennett1983South Carolina324Brandon Connette2013vs. Troy324Daniel Jones2016Virginia324Riley Leonard2023at Kansas323Ben Bennett1983at North Carolina323Dave Brown1991at South Carolina323Brandon Connette2013vs. Pittsburgh317Thaddeus Lewis2008Navy				
324Brandon Connette2013vs. Troy324Daniel Jones2016Virginia324Riley Leonard2023at Kansas323Ben Bennett1983at North Carolina323Dave Brown1991at South Carolina323Brandon Connette2013vs. Pittsburgh317Thaddeus Lewis2008Navy	328	Riley Leonard	2022	Temple
324Brandon Connette2013vs. Troy324Daniel Jones2016Virginia324Riley Leonard2023at Kansas323Ben Bennett1983at North Carolina323Dave Brown1991at South Carolina323Brandon Connette2013vs. Pittsburgh317Thaddeus Lewis2008Navy	326	Ben Bennett	1983	South Carolina
324Daniel Jones2016Virginia324Riley Leonard2023at Kansas323Ben Bennett1983at North Carolina323Dave Brown1991at South Carolina323Brandon Connette2013vs. Pittsburgh317Thaddeus Lewis2008Navy				
324 Riley Leonard 2023 at Kansas 323 Ben Bennett 1983 at North Carolina 323 Dave Brown 1991 at South Carolina 323 Brandon Connette 2013 vs. Pittsburgh 317 Thaddeus Lewis 2008 Navy				
323 Ben Bennett 1983 at North Carolina 323 Dave Brown 1991 at South Carolina 323 Brandon Connette 2013 vs. Pittsburgh 317 Thaddeus Lewis 2008 Navy				
323Dave Brown1991at South Carolina323Brandon Connette2013vs. Pittsburgh317Thaddeus Lewis2008Navy				
323 Brandon Connette 2013 vs. Pittsburgh 317 Thaddeus Lewis 2008 Navy				
317 Thaddeus Lewis 2008 Navy	323			
317 Thaddeus Lewis 2008 Navy	323	Brandon Connette	2013	vs. Pittsburgh
	317	Thaddeus Lewis		

316	Leo Hart	1968	at Clemson
316	Bobby Campbell	1998	at Vanderbilt
316	Daniel Jones	2016	at Miami
315	Dave Brown	1991	N.C. State
315	Thomas Sirk	2015	N.C. Central
314	Spence Fischer	1994	vs. Wisconsin
314	Sean Renfree	2010	at Navy
314	Sean Renfree	2012	Memphis
314	Gunnar Holmberg	2021	Northwestern
313	Ben Bennett	1982	at N.C. State
311	Anthony Dilweg	1988	at Tennessee
310	D. Bryant	2000	at N.C. State
308	Billy Ray	1989	at Maryland
305	Anthony Dilweg	1987	at Clemson
305	Thaddeus Lewis	2006	at Wake Forest
305	Daniel Jones	2016	at Georgia Tech
305	Daniel Jones	2017	Northwestern
303	Spencer Romine	1998	at Northwestern
303	Thaddeus Lewis	2009	at Miami
303	Sean Renfree	2011	at Virginia
301	Leo Hart	1970	at South Carolina
300	Mike Schneider	2004	at Wake Forest

300-YARD PASSING GAMES

	sack (1)	
328	Clemson	2005
Ben Be	nnett (9)	
469	Wake Forest	1980
397	Maryland	198
363	Navy	1982
407	Wake Forest	1982
313	N.C. State	1982
326	South Carolina	1983
367	Clemson	1983
442	N.C. State	1983
323	North Carolina	1983
Anthon 427	y Boone (1) Texas A&M	2013 ^{BOW}
Dava R	rown (8)	
444	Wake Forest	1989
374	N.C. State	1989
479	North Carolina	1989
337	North Carolina	1990
323	South Carolina	199
334	Maryland	199
315	N.C. State	199
385	Clemson	199
D. Brya 310	nt (2) N.C. State	200
400	N.C. State	200
316	Campbell (1) Vanderbilt n Connette (2)	1998
DI diluv		
323	• • • • • •	201:
323 324	Pittsburgh Troy	201; 201;
324	Pittsburgh Troy	
324 Anthon	Pittsburgh Troy y Dilweg (10)	201
324 Anthon 305	Pittsburgh Troy y Dilweg (10) Clemson	201: 198
324 Anthon 305 353	Pittsburgh Troy y Dilweg (10) Clemson Northwestern	201: 198 198:
324 Anthon 305 353 410	Pittsburgh Troy y Dilweg (10) Clemson Northwestern The Citadel	201. 198 198 198
324 Anthon 305 353 410 311	Pittsburgh Troy y Dilweg (10) Clemson Northwestern The Citadel Tennessee	201. 198 198: 198:
324 Anthon 305 353 410 311 391	Pittsburgh Troy y Dilweg (10) Clemson Northwestern The Citadel Tennessee Virginia	201 198 198 198 198 198
324 Anthon 305 353 410 311 391 349	Pittsburgh Troy y Dilweg (10) Clemson Northwestern The Citadel Tennessee Virginia Vanderbilt	201 198 198 198 198 198
324 Anthon 305 353 410 311 391 349 379	Pittsburgh Troy y Dilweg (10) Clemson Northwestern The Citadel Tennessee Virginia Vanderbilt Maryland	201 198 198 198 198 198 198
324 Anthon 305 353 410 311 391 349 379 475	Pittsburgh Troy y Dilweg (10) Clemson Northwestern The Citadel Tennessee Virginia Vanderbilt Maryland Wake Forest	201 198 198 198 198 198 198 198
324 Anthon 305 353 410 311 391 349 379 475 357	Pittsburgh Troy y Dilweg (10) Clemson Northwestern The Citadel Tennessee Virginia Vanderbilt Maryland	201 198 198 198 198 198 198 198 198
324 Anthon 305 353 410 311 391 349 379 475 357	Pittsburgh Troy y Dilweg (10) Clemson Northwestern The Citadel Tennessee Virginia Vanderbilt Maryland Wake Forest N.C. State	201 198 198 198 198 198 198 198 198
324 Anthon 305 353 410 311 391 349 379 475 357 362 Spence	Pittsburgh Troy y Dilweg (10) Clemson Northwestern The Citadel Tennessee Virginia Vanderbilt Maryland Wake Forest N.C. State North Carolina	198 198 198 198 198 198 198 198 198
324 Anthon 305 353 410 311 391 349 379 475 357 362 Spence 333	Pittsburgh Troy y Dilweg (10) Clemson Northwestern The Citadel Tennessee Virginia Vanderbilt Maryland Wake Forest N.C. State North Carolina Fischer (8) Rutgers	201. 198 198: 198: 198: 198: 198: 198: 198:
324 Anthon 305 353 410 311 391 349 379 475 357 362 Spence 333 357	Pittsburgh Troy y Dilweg (10) Clemson Northwestern The Citadel Tennessee Virginia Vanderbilt Maryland Wake Forest N.C. State North Carolina Fischer (8) Rutgers Army West Point	198 198 198 198 198 198 198 198 198 198
324 Anthon 305 353 410 311 391 349 379 475 357 362 Spence 333 357 384	Pittsburgh Troy y Dilweg (10) Clemson Northwestern The Citadel Tennessee Virginia Vanderbilt Maryland Wake Forest N.C. State North Carolina Fischer (8) Rutgers Army West Point North Carolina	201. 198 198: 198: 198: 198: 198: 198: 198:
324 Anthon 305 353 410 311 391 349 379 475 357 362 Spence 333 357 384 395	Pittsburgh Troy y Dilweg (10) Clemson Northwestern The Citadel Tennessee Virginia Vanderbilt Maryland Wake Forest N.C. State North Carolina Fischer (8) Rutgers Army West Point North Carolina North Carolina	201. 198 198 198 198 198 198 198 198 198 19
324 Anthon 305 353 410 311 391 349 379 475 357 362 Spence 333 357 384 395 314	Pittsburgh Troy y Dilweg (10) Clemson Northwestern The Citadel Tennessee Virginia Vanderbilt Maryland Wake Forest N.C. State North Carolina Fischer (8) Rutgers Army West Point North Carolina North Carolina Wisconsin	198 198 198 198 198 198 198 198 198 198
324 Anthon 305 353 410 311 391 349 379 475 357 362 Spence 333 357 384 395 314 362	Pittsburgh Troy y Dilweg (10) Clemson Northwestern The Citadel Tennessee Virginia Vanderbilt Maryland Wake Forest N.C. State North Carolina Fischer (8) Rutgers Army West Point North Carolina Wisconsin Army West Point	198 198 198 198 198 198 198 198 198 198
324 Anthon 305 353 410 311 391 349 379 475 357 362 Spence 333 357 384 395 314 362 360	Pittsburgh Troy y Dilweg (10) Clemson Northwestern The Citadel Tennessee Virginia Vanderbilt Maryland Wake Forest N.C. State North Carolina Fischer (8) Rutgers Army West Point North Carolina Wisconsin Army West Point Virginia	198 198 198 198 198 198 198 198 198 198
324 Anthon 305 353 410 311 391 349 475 357 362 Spence 333 357 384 395 314 362 360	Pittsburgh Troy y Dilweg (10) Clemson Northwestern The Citadel Tennessee Virginia Vanderbilt Maryland Wake Forest N.C. State North Carolina Fischer (8) Rutgers Army West Point North Carolina Wisconsin Army West Point	198 198 198 198 198 198 198 198 198 198
324 Anthon 305 353 410 311 391 349 379 475 357 362 Spence 333 357 384 395 314 362 360 347 David ©	Pittsburgh Troy y Dilweg (10) Clemson Northwestern The Citadel Tennessee Virginia Vanderbilt Maryland Wake Forest N.C. State North Carolina Fischer (8) Rutgers Army West Point North Carolina North Carolina Wisconsin Army West Point Virginia N.C. State	198 198 198 198 198 198 198 198 198 198
324 Anthon 305 353 410 311 391 349 379 475 357 362 Spence 333 357 384 395 314 362 360 347	Pittsburgh Troy y Dilweg (10) Clemson Northwestern The Citadel Tennessee Virginia Vanderbilt Maryland Wake Forest N.C. State North Carolina Fischer (8) Rutgers Army West Point North Carolina Wisconsin Army West Point Virginia N.C. State	198 198 198 198 198 198 198 198 198 198
324 Anthon 305 353 410 311 391 349 379 475 357 362 Spence 333 357 384 395 314 362 360 347 David G 335 Quentin	Pittsburgh Troy y Dilweg (10) Clemson Northwestern The Citadel Tennessee Virginia Vanderbilt Maryland Wake Forest N.C. State North Carolina Fischer (8) Rutgers Army West Point North Carolina Wisconsin Army West Point Virginia N.C. State	198 198 198 198 198 198 198 198 198 199 199
324 Anthon 305 353 410 311 391 349 475 357 362 Spence 333 357 384 395 314 362 360 347 David G 335	Pittsburgh Troy y Dilweg (10) Clemson Northwestern The Citadel Tennessee Virginia Vanderbilt Maryland Wake Forest N.C. State North Carolina Fischer (8) Rutgers Army West Point North Carolina North Carolina Wisconsin Army West Point Virginia N.C. State	201. 198 198 198 198 198 198 198 198 198 19
324 Anthon 305 353 410 311 391 349 475 357 362 Spence 333 357 384 395 314 362 360 347 David G 335 Quentin	Pittsburgh Troy y Dilweg (10) Clemson Northwestern The Citadel Tennessee Virginia Vanderbilt Maryland Wake Forest N.C. State North Carolina Fischer (8) Rutgers Army West Point North Carolina Wisconsin Army West Point Virginia N.C. State State North Carolina Wisconsin Army West Point Virginia N.C. State Georgia Tech 1 Harris (1) North Carolina A&T	198 198 198 198 198 198 198 198 198 199 199
324 Anthon 305 353 410 311 391 349 379 475 362 Spence 333 357 384 395 314 362 360 347 David G 335 Quentin 345	Pittsburgh Troy y Dilweg (10) Clemson Northwestern The Citadel Tennessee Virginia Vanderbilt Maryland Wake Forest N.C. State North Carolina Fischer (8) Rutgers Army West Point North Carolina Wisconsin Army West Point Virginia N.C. State State North Carolina Wisconsin Army West Point Virginia N.C. State Georgia Tech 1 Harris (1) North Carolina A&T	198 198 198 198 198 198 198 198 198 199 199

<u>. </u>		
Gunnar	Holmberg (2)	
328	Kansas	2021
314	Northwestern	2021
Daniel .	Jones (9)	
332	Wake Forest	2016
324	Virginia	2016
305	Georgia Tech	2016
316	Miami	2016
305	Northwestern	2017
346	Wake Forest	2017
396	Pittsburah	2018
361	North Carolina	2018
423	Temple	2018BOWL
	•	
Riley Le	eonard (3)	
391	Wake Forest	2022
328	Temple	2022
324	Kansas	2022
Thadde	us Lewis (11)	
305	Wake Forest	2006
428	Navy	2007
317	Navy	2008
317	N.C. State	2008
350	Richmond	2009
359	Virginia Tech	2009
459	N.C. State	2009
371	Maryland	2009
343	Virginia	2009
303	Miami	2009
387	Wake Forest	2009
501	water orest	2007
Billy Ra	v (2)	
341	South Carolina	1989
308	Maryland	1989
		.,,,
Sean Re	enfree (11)	
350	Elon	2010
358	Wake Forest	2010
351	Maryland	2010
314	Navy	2010
334	Georgia Tech	2010
368	Boston College	2011
335	FIU	2011
303	Virginia	2011
314	Memphis	2012
432	Miami	2012
358	Cincinnati	2012 ^{BOWL}
330	Cilicililati	LUIL
Snanca	r Romine (2)	
303	Manthuratana	1998
404	Maryland	1998
	mai yiana	1777
Ron Sal	lv (1)	
336		1981
330	Virginia	1701
Mike Sc	hneider (1)	
300	Wake Forest	2004
300	wake forest	2004
Thomas	Sirk (1)	
315		2015
313	N.C. Celitiai	2015
Stava S	layden (3)	
373	Maryland	1987
396	Georgia Tech	1987
	•	
458	N.C. State	1987
Adam S	mith (1)	
	• •	2002
353	N.C. State	2002

300-Ya	rd Passing Games By Opponent	
1.	N.C. State	12
2.	Wake Forest	11
3.	Maryland	8
4.	North Carolina	7
5.	Virginia	6
6.	Clemson	5
7.	Georgia Tech, Navy, Northwestern & South Carolina	4
11.	Miami & Kansas,	3
13.	Army West Point, Pittsburgh & Vanderbilt	2
16.	Boston College, Cincinnati, Elon, FIU, Memphis, N.C. A&T,	
	N.C. Central, Richmond, Rutgers, Temple, Tennessee, Texas	
	A&M, Temple, The Citadel, Troy, Virginia Tech & Wisconsin	1

QB WINS

Mos	st Wins, Starting QB, Se	eason	
1.	Anthony Boone	2013	9
	Anthony Boone	2014	9
	Riley Leonard	2022	9
4.	Worth Lutz	1952	8
	Jerry Barger	1954	8
	Don Altman	1960	8
	Walt Rappold	1962	8
	Spence Fischer	1994	8
	Thomas Sirk	2015	8
10.	Sonny Jurgensen	1955	7
	Walt Rappold	1961	7
	Anthony Dilweg	1988	7
	Daniel Jones	2017	7
14.	Bob Brodhead	1957	6
	Leo Hart	1970	6
	Daniel Jones	2018	6

Most Wins, Starting QB, Career

1.	Anthony Boone	2011-14	19
2.	Jerry Barger	1951-54	17
	Daniel Jones	2016-18	17
4.	Walt Rappold	1959-62	15
	Mike Dunn	1975-78	15
	Spence Fischer	1992-95	15
7.	Leo Hart	1968-70	13
	Ben Bennett	1980-83	13
	Steve Slayden	1984-87	13
10.	Bob Brodhead	1956-58	12
11.	Worth Lutz	1951-54	11
	Scotty Glacken	1963-65	11
	Sean Renfree	2009-12	11
14.	Sonny Jurgensen	1954-56	10
	Thaddeus Lewis	2006-09	10

Highest Winning Percentage, Starting QB, Season (10)

1.	Sonny Jurgensen (7-1-1)	1955	.833
2.	Anthony Boone (9-2)	2013	.818
3.	Worth Lutz (8-2)	1952	.800
	Walt Rappold (8-2)	1962	.800
5.	Jerry Barger (8-2-1)	1954	.773
6.	Don Altman (8-3)	1960	.727
7.	Walt Rappold (7-3)	1961	.700
8.	Anthony Boone (9-4)	2014	.692
	Riley Leonard (9-4)	2022	.692
10.	Anthony Dilweg (7-3-1)	1988	.682
11.	Spence Fischer (8-4)	1994	.667
	Thomas Sirk (8-4)	2015	.667

Highest Winning Percentage, Starting QB, Career (10)

<u>l. </u>	WOFTH LUTZ (11-2)	1951-54	.846
2.	Anthony Boone (19-6)	2011-14	.760
3.	Sonny Jurgensen (10-3-1)	1954-56	.750
	Walt Rappold (15-5)	1959-62	.750
5.	Thomas Sirk (8-4)	2014-16	.667
6.	Jerry Barger (17-8-3)	1951-54	.661

2,000-YARD PASSERS							
1. Thac	ldeus Lew	<i>i</i> is					
Year	G/GS	Cmp	Att	Pct.	Yards	TD	Int
2006	12/11	180	340	.529	2,134	11	16
2007	12/12	199	360	.553	2,430	21	10
2008	11/11	224	361	.620	2,171	15	6
2009	12/12	274	449	.610	3,330	20	8
Total	47/46	877	1,510	.581	10,065	67	40
	•		•		.,		
2. Ben Year	Bennett G/GS	Cmp	Att	Pct.	Yards	TD	Int
1980	11/10	174	330	.527	2,050	11	25
1981	9/7	110	202	.544	1,445	7	8
1982	11/10	236	374	.631	3,033	20	12
1983	11/11	300	469	.640	3,086	17	12
Total	42/38	820	1,375	.596	9,614	55	57
	,	0_0	.,0.0		7,0		•
	n Renfree						
Year	G/GS	Cmp	Att	Pct.	Yards	TD	Int
2009	5/0	34	50	.680	330	4	2
2010	12/11	285	464	.614	3,131	14	17
2011	12/12	282	434	.650	2,891	14	11
2012	12/12	297	441	.673	3,113	19	10
Total	41/35	898	1,389	.647	9,465	51	40
4. Spe	nce Fisch	er					
Year	G/GS	Cmp	Att	Pct.	Yards	TD	Int
1992	9/6	113	197	.574	1,505	8	10
1993	11/9	213	388	.549	2,561	12	14
1994	11/11	204	346	.590	2,285	16	8
1995	11/11	256	438	.584	2,668	12	14
Total	42/37	786	1,369	.574	9,019	48	46
5. Dan	iel Jones						
Year	G/GS	Cmp	Att	Pct.	Yards	TD	Int
2016	12/12	270	430	.628	2,836	16	9
			730				
2017	13/13	257	453		2,691	14	11
2017 2018	13/13 11/11			.567	2,691 2,674		
		257	453	.567		14	11
2018 Total	11/11 36/36	257 237 764	453 392	.567 .605	2,674	14 22	11 9
2018 Total	11/11 36/36 ve Slayde	257 237 764	453 392 1,275	.567 .605 .599	2,674 8,201	14 22 52	11 9 29
2018 Total 6. Stev Year	11/11 36/36 ve Slayde G/GS	257 237 764 n Cmp	453 392 1,275 Att	.567 .605 .599 Pct.	2,674 8,201 Yards	14 22 52 TD	11 9 29 Int
2018 Total 6. Stev Year 1984	11/11 36/36 ve Slayde G/GS 9/5	257 237 764 n Cmp	453 392 1,275 Att 202	.567 .605 .599 Pct.	2,674 8,201 Yards 1,229	14 22 52 TD 4	11 9 29 Int 9
2018 Total 6. Stev Year 1984 1985	11/11 36/36 ve Slayde G/GS 9/5 10/10	257 237 764 n Cmp 113 173	453 392 1,275 Att	.567 .605 .599 Pct. .559 .588	2,674 8,201 Yards 1,229 1,937	14 22 52 TD 4 10	11 9 29 Int 9 13
2018 Total 6. Stev Year 1984 1985 1986	11/11 36/36 ve Slayde G/GS 9/5 10/10 11/11	257 237 764 n Cmp 113 173 183	453 392 1,275 Att 202 294 313	.567 .605 .599 Pct. .559 .588	2,674 8,201 Yards 1,229 1,937 1,914	14 22 52 TD 4 10	11 9 29 Int 9 13 15
2018 Total 6. Stev Year 1984 1985	11/11 36/36 ve Slayde G/GS 9/5 10/10	257 237 764 n Cmp 113 173	453 392 1,275 Att 202 294 313 395	.567 .605 .599 Pct. .559 .588 .585	2,674 8,201 Yards 1,229 1,937	14 22 52 TD 4 10	11 9 29 Int 9 13
2018 Total 6. Stev Year 1984 1985 1986 1987 Total	11/11 36/36 re Slayde G/GS 9/5 10/10 11/11 10/10 40/36	257 237 764 n Cmp 113 173 183 230	453 392 1,275 Att 202 294 313 395	.567 .605 .599 Pct. .559 .588 .585	2,674 8,201 Yards 1,229 1,937 1,914 2,924	14 22 52 TD 4 10 14 20	11 9 29 Int 9 13 15 16
2018 Total 6. Stev Year 1984 1985 1986 1987 Total 7. Leo	11/11 36/36 re Slayde G/GS 9/5 10/10 11/11 10/10 40/36	257 764 n Cmp 113 173 183 230 699	453 392 1,275 Att 202 294 313 395 1,204	.567 .605 .599 Pct. .559 .588 .585 .582	2,674 8,201 Yards 1,229 1,937 1,914 2,924 8,004	14 22 52 TD 4 10 14 20 48	11 9 29 Int 9 13 15 16 53
2018 Total 6. Stev Year 1984 1985 1986 1987 Total 7. Leo Year	11/11 36/36 re Slayde G/GS 9/5 10/10 11/11 10/10 40/36 Hart G/GS	257 764 n Cmp 113 173 183 230 699	453 392 1,275 Att 202 294 313 395 1,204	.567 .605 .599 Pct. .559 .588 .585 .582 .581	2,674 8,201 Yards 1,229 1,937 1,914 2,924 8,004	14 22 52 52 TD 4 10 14 20 48	11 9 29 Int 9 13 15 16 53
2018 Total 6. Stev Year 1984 1985 1986 1987 Total 7. Leo Year 1968	11/11 36/36 re Slayde G/GS 9/5 10/10 11/11 10/10 40/36 Hart G/GS 10/10	257 764 n Cmp 113 173 183 230 699 Cmp	453 392 1,275 Att 202 294 313 395 1,204 Att 301	.567 .605 .599 Pct. .559 .588 .585 .581 Pct. .538	2,674 8,201 Yards 1,229 1,937 1,914 2,924 8,004 Yards 2,238	14 22 52 TD 4 10 14 20 48 TD	11 9 29 29 13 15 16 53
2018 Total 6. Stev Year 1984 1985 1986 1987 Total 7. Leo Year 1968 1969	11/11 36/36 re Slayde G/GS 9/5 10/10 11/11 10/10 40/36 Hart G/GS 10/10 10/10	257 237 764 n Cmp 113 173 183 230 699 Cmp 162 145	453 392 1,275 Att 202 294 313 395 1,204 Att 301 268	.567 .605 .599 Pct. .559 .588 .585 .582 .581 Pct. .538 .541	2,674 8,201 Yards 1,229 1,937 1,914 2,924 8,004 Yards 2,238 1,642	14 22 52 52 TD 4 10 14 20 48 TD	11 9 29 13 15 16 53
2018 Total 6. Stev Year 1984 1985 1986 1987 Total 7. Leo Year 1968	11/11 36/36 re Slayde G/GS 9/5 10/10 11/11 10/10 40/36 Hart G/GS 10/10	257 764 n Cmp 113 173 183 230 699 Cmp	453 392 1,275 Att 202 294 313 395 1,204 Att 301	.567 .605 .599 Pct. .559 .588 .585 .581 Pct. .538	2,674 8,201 Yards 1,229 1,937 1,914 2,924 8,004 Yards 2,238	14 22 52 TD 4 10 14 20 48 TD	11 9 29 29 13 15 16 53
2018 Total 6. Stev Year 1984 1985 1986 1987 Total 7. Leo Year 1968 1969 1970	11/11 36/36 re Slayde G/GS 9/5 10/10 11/11 10/10 40/36 Hart G/GS 10/10 10/10	257 237 764 n Cmp 113 173 183 230 699 Cmp 162 145 179	453 392 1,275 Att 202 294 313 395 1,204 Att 301 268 308	.567 .605 .599 Pct. .559 .588 .585 .582 .581 Pct. .538 .541 .581	2,674 8,201 Yards 1,229 1,937 1,914 2,924 8,004 Yards 2,238 1,642 2,236	14 22 52 TD 4 10 14 20 48 TD 11 5	11 9 29 Int 9 13 15 16 53 Int 11 9 12
2018 Total 6. Stev Year 1984 1985 1986 1987 Total 7. Leo Year 1968 1969 1970 Total 8. Anti	11/11 36/36 re Slayde G/GS 9/5 10/10 11/11 10/10 40/36 Hart G/GS 10/10 10/10 11/11 31/31	257 237 764 n Cmp 113 173 183 230 699 Cmp 162 145 179 486	453 392 1,275 Att 202 294 313 395 1,204 Att 301 268 308 877	.567 .605 .599 Pct. .559 .588 .585 .582 .581 Pct. .538 .541 .581	2,674 8,201 Yards 1,229 1,937 1,914 2,924 8,004 Yards 2,238 1,642 2,236 6,116	14 22 52 10 4 10 14 20 48 11 5 7 23	11 9 29 Int 9 13 15 16 53 Int 11 9 12 32 32
2018 Total 6. Stev Year 1984 1985 1986 1987 Total 7. Leo Year 1968 1969 1970 Total 8. Anti Year	11/11 36/36 re Slayde G/GS 9/5 10/10 11/11 10/10 40/36 Hart G/GS 10/10 10/10 11/11 31/31 hony Boo	257 237 764 n Cmp 113 173 183 230 699 Cmp 145 179 486 ne Cmp	453 392 1,275 Att 202 294 313 395 1,204 Att 301 268 308 877	.567 .605 .599 Pct. .559 .588 .585 .582 .581 .538 .541 .554 .554 .554	2,674 8,201 Yards 1,229 1,937 1,914 2,924 8,004 Yards 2,238 1,642 2,236 6,116 Yards	14 22 52 10 4 10 14 20 48 TD 11 5 7 23	11 9 29 Int 9 13 15 16 53 Int 11 9 12 32 Int Int 10 10 10 10 10 10 10 1
2018 Total 6. Stev Year 1984 1985 1986 1987 Total 7. Leo Year 1968 1969 1970 Total 8. Anti Year 2011	11/11 36/36 re Slayde G/GS 9/5 10/10 11/11 10/10 40/36 Hart G/GS 10/10 11/11 31/31 hony Boo G/GS 10/0	257 237 764 n Cmp 113 173 183 230 699 Cmp 145 179 486 ne Cmp 30	453 392 1,275 Att 202 294 313 395 1,204 Att 301 268 308 877 Att 53	.567 .605 .599 Pct. .559 .588 .585 .581 .581 .538 .541 .554 .554 .566	2,674 8,201 Yards 1,229 1,937 1,914 2,924 8,004 Yards 2,238 1,642 2,236 6,116 Yards 298	14 22 52 10 4 10 14 20 48 11 5 7 23	11 9 29 13 15 16 53 11 12 32 11 11 11 11 1
2018 Total 6. Stev Year 1984 1985 1986 1987 Total 7. Leo Year 1968 1969 1970 Total 8. Anti Year 2011 2012	11/11 36/36 re Slayde G/GS 9/5 10/10 11/11 10/10 40/36 Hart G/GS 10/10 11/11 31/31 hony Boo G/GS 10/0	257 237 764 n Cmp 113 173 183 230 699 Cmp 145 179 486 ne Cmp 30 49	453 392 1,275 Att 202 294 313 395 1,204 Att 301 268 308 877 Att 53 95	.567 .605 .599 Pct. .559 .588 .585 .581 .581 .581 .581 .584 .581 .581 .581	2,674 8,201 Yards 1,229 1,937 1,914 2,924 8,004 Yards 2,238 1,642 2,236 6,116 Yards 298 531	14 22 52 TD 4 10 14 20 48 TD 11 5 7 23 TD 1 5	Int 9 13 15 16 53 Int 11 9 12 32 Int 1 2
2018 Total 6. Stev Year 1984 1985 1986 1987 Total 7. Leo Year 1968 1969 1970 Total 8. Ant: Year 2011 2012 2013	11/11 36/36 re Slayde G/GS 9/5 10/10 11/11 10/10 40/36 Hart G/GS 10/10 11/11 31/31 hony Boo G/GS 10/0 12/1	257 237 764 n Cmp 113 173 183 230 699 Cmp 145 145 179 486 ne Cmp 30 49	453 392 1,275 Att 202 294 313 395 1,204 Att 301 268 308 877 Att 53 95 322	.567 .605 .599 Pct. .559 .588 .581 .581 .581 .581 .581 .584 .581 .581 .581 .581 .581	2,674 8,201 Yards 1,229 1,937 1,914 2,924 8,004 Yards 2,238 1,642 2,236 6,116 Yards 298 531 2,260	14 22 52 10 4 10 14 20 48 11 5 7 23	Int 9 13 15 16 53 Int 11 9 12 32 Int 1 2 13 13 15 16 16 17 17 18 18 18 18 18 18
2018 Total 6. Stev Year 1984 1985 1986 1987 Total 7. Leo Year 1968 1969 1970 Total 8. Ant: Year 2011 2012 2013 2014	11/11 36/36 re Slayde G/GS 9/5 10/10 11/11 10/10 40/36 Hart G/GS 10/10 11/11 31/31 hony Boo G/GS 10/0 12/1 11/11	257 237 764 n Cmp 113 173 183 230 699 Cmp 162 145 179 486 cmp 30 49 206 255	453 392 1,275 Att 202 294 313 395 1,204 Att 301 268 308 877 Att 53 95 322 453	.567 .605 .599 Pct. .559 .588 .585 .581 .581 .581 .581 .581 .581	2,674 8,201 Yards 1,229 1,937 1,914 2,924 8,004 Yards 2,238 1,642 2,236 6,116 Yards 298 531 2,260 2,700	14 22 52 52 TD 4 10 14 20 48 TD 11 5 7 23 TD 1 5 13 19	Int 9 13 15 16 53 Int 1 1 2 13 8
2018 Total 6. Stev Year 1984 1985 1986 1987 Total 7. Leo Year 1968 1969 1970 Total 8. Ant: Year 2011 2012 2013	11/11 36/36 re Slayde G/GS 9/5 10/10 11/11 10/10 40/36 Hart G/GS 10/10 11/11 31/31 hony Boo G/GS 10/0 12/1	257 237 764 n Cmp 113 173 183 230 699 Cmp 145 145 179 486 ne Cmp 30 49	453 392 1,275 Att 202 294 313 395 1,204 Att 301 268 308 877 Att 53 95 322	.567 .605 .599 Pct. .559 .588 .581 .581 .581 .581 .581 .584 .581 .581 .581 .581 .581	2,674 8,201 Yards 1,229 1,937 1,914 2,924 8,004 Yards 2,238 1,642 2,236 6,116 Yards 298 531 2,260	14 22 52 10 4 10 14 20 48 11 5 7 23	Int 9 13 15 16 53 Int 11 9 12 32 Int 1 2 13 13 15 16 16 17 17 18 18 18 18 18 18
2018 Total 6. Stev Year 1984 1985 1986 1987 Total 7. Leo Year 1968 1969 1970 Total 8. Anti Year 2011 2012 2013 2014 Total	11/11 36/36 re Slayde G/GS 9/5 10/10 11/11 10/10 40/36 Hart G/GS 10/10 11/11 31/31 hony Boo G/GS 10/0 12/1 11/11	257 237 764 n Cmp 113 173 183 230 699 Cmp 162 145 179 486 cmp 30 49 206 255	453 392 1,275 Att 202 294 313 395 1,204 Att 301 268 308 877 Att 53 95 322 453	.567 .605 .599 Pct. .559 .588 .585 .581 .581 .581 .581 .581 .581	2,674 8,201 Yards 1,229 1,937 1,914 2,924 8,004 Yards 2,238 1,642 2,236 6,116 Yards 298 531 2,260 2,700	14 22 52 52 TD 4 10 14 20 48 TD 11 5 7 23 TD 1 5 13 19	Int 9 13 15 16 53 Int 1 1 2 13 8
2018 Total 6. Stev Year 1984 1985 1986 1987 Total 7. Leo Year 1968 1969 1970 Total 8. Anti Year 2011 2012 2013 2014 Total	11/11 36/36 re Slayde G/GS 9/5 10/10 11/11 10/10 40/36 Hart G/GS 10/10 11/11 31/31 hony Boo G/GS 10/0 12/1 11/11 13/13 46/25	257 237 764 n Cmp 113 173 183 230 699 Cmp 162 145 179 486 cmp 30 49 206 255	453 392 1,275 Att 202 294 313 395 1,204 Att 301 268 308 877 Att 53 95 322 453	.567 .605 .599 Pct. .559 .588 .585 .581 .581 .581 .581 .581 .581	2,674 8,201 Yards 1,229 1,937 1,914 2,924 8,004 Yards 2,238 1,642 2,236 6,116 Yards 298 531 2,260 2,700	14 22 52 52 TD 4 10 14 20 48 TD 11 5 7 23 TD 1 5 13 19	Int 9 13 15 16 53 Int 1 1 2 13 8

10. An	thony Dif	weg					
Year	G/GS	Cmp	Att	Pct.	Yards	TD	Int
1985	11/1	14	25	.560	161	0	2
1986	11/0	6	12	.500	65	0	0
1987	11/1	35	73	.479	507	3	4
1988	11/11	287	484	.593	3,824	24	18
Total	44/13	342	594	.576	4,557	27	24
11. D. E							
Year	G/GS	Cmp	Att	Pct.	Yards	TD	<u>Int</u>
2000	11/7	129	258	.500	1,448	5	10
2001	11/11	187	384	.487	2,454	11	17
Total	22/18	316	642	.492	3,902	16	27
	encer Ron						
Year	G/GS	Cmp	Att	Pct.	Yards	TD	<u>Int</u>
1997	6/4	34	65	.523	432	3	3
1998	9/7	71	147	.483	862	3	6
1999	7/7	123	243	.506	1,638	6	13
2000	6/4	53	116	.457	613	1	9
Total	28/22	281	571	.492	3,545	13	31
13. Mik	e Dunn						
Year	G/GS	Cmp	Att	Pct.	Yards	TD	Int
1975	10/4	31	67	.463	526	0	7
1976	11/11	90	169	.533	1,078	2	11
1977	11/11	102	191	.534	1,239	7	9
1978	9/9	65	144	.451	668	2	8
Total	41/35	288	571	.504	3,511	11	35
14. Rif	ey Leonai	ď					
Year	G/GS	Cmp	Att	Pct.	Yards	TD	<u>Int</u>
2021	7/1	37	62	.596	381	1	1
2022	13/13	250	392	.637	2,967	20	6
Total	20/14	287	454	.632	3,348	21	7
15. Bill	y Ray						
Year	G/GS	Cmp	Att	Pct.	Yards	TD	<u>Int</u>
1989	8/8	174	274	.635	2,035	15	14
1990	8/7	100	164	.610	1,247	8	5
Total	16/15	274	438	.626	3,282	23	19
16. Scc	tty Glaci	en					
Year	G/GS	Cmp	Att	Pct.	Yards	TD	Int
1963	10/8	101	201	.502	1,265	12	8
1964	10/10	104	192	.541	1,178	7	9
1965	7/6	50	88	.568	743	5	6
Total	27/24	255	481	.531	3,186	24	23
17. Mik	e Schnei	ler					
Year	G/GS	Cmp	Att	Pct.	Yards	TD	Int
2003	10/8	97	208	.466	1,220	4	6
2004	11/10	150	253	.593	1,527	8	7
2005	8/5	41	86	.477	351	0	6
Total	29/23	288	547	.527	3,098	12	19
18. Bol	bby Camp	bell					
Year	G/GS	Cmp	Att	Pct.	Yards	TD	Int

20. Que	entin Har	ris									
Year	G/GS	Cmp	Att	Pct.	Yards	TD	Int				
2016	1/0	0	3	-	0	0	0				
2017	10/0	7	10	.700	73	1	0				
2018	12/2	34	68	.500	437	7	1				
2019	12/12	209	357	.585	2,078	16	11				
Total	35/14	250	438	.571	2,588	24	12				
	21. Adam Smith										
Year	G/GS	Cmp	Att	Pct.	Yards	TD	Int				
2001	5/0	5	13	.385	30	0	1				
2002	12/12	174	308	.565	2,031	12	9				
2003	7/3	49	94	.521	488	2	0				
Total	24/15	228	415	.549	2,549	14	10				
22. Gur	nar Holr	nberg									
Year	G/GS	Cmp	Att	Pct.	Yards	TD	Int				
2018	1/0	0	0	-	0	0	0				
2019	0/0	0	0	-	0	0	0				
2020	6/0	18	25	.720	161	0	2				
2021	11/11	217	324	.670	2,358	7	8				
Total	18/11	235	349	.673	2,519	7	10				
23. Bill	y Cox										
Year	G/GS	Cmp	Att	Pct.	Yards	TD	Int				
1948	_	19	58	.328	248	2	3				
1949	_	59	118	.500	779	4	7				
1950	_	108	206	.524	1,428	8	15				
Total	-	186	382	.487	2,455	14	25				
24. Cha	se Brice										
Year	G/GS	Cmp	Att	Pct.	Yards	TD	Int				
2020	11/11	193	352	.548	2,170	10	15				
Total	11/11	193	352	.548	2,170	10	15				

9. Dave Brown								
Year	G/GS	Cmp	Att	Pct.	Yards	TD	Int	
1989	6/3	104	163	.638	1,479	14	6	
1990	10/4	129	245	.527	1,444	8	12	
1991	11/11	230	437	.526	2,794	20	15	
Total	27/18	463	845	.548	5,717	42	33	

18. Bobby Campbell									
Year	G/GS	Cmp	Att	Pct.	Yards	TD	Int		
1997	9/6	85	176	.483	925	2	10		
1998	11/4	101	206	.490	1,199	6	8		
1999	6/2	37	96	.385	526	1	6		
2000	8/0	9	20	.450	75	0	3		
Total	34/12	232	498	.466	2,725	9	27		

19. Thomas Sirk							
Year	G/GS	Cmp	Att	Pct.	Yards	TD	Int
2014	12/0	10	14	.714	67	3	0
2015	12/12	251	427	.589	2,625	16	8
Total	24/12	261	441	.592	2,692	19	8

TOUCHDOWN PASSES OF 20+ YARDS

99, Sean Renfree to Jamison Crowder	Miami, 2012
97, Dave Brown to Clarkston Hines	Wake Forest, 1989
89, Thomas Sirk to Shaun Wilson	N.C. Central, 2015
88, Ben Bennett to Chris Castor	Tennessee, 1982
88, Bobby Campbell to Scottie Montgom	nery Vanderbilt, 1998
85, Daniel Jones to T.J. Rahming	Temple, 2018
81, Leo Hart to Wes Chesson	Wake Forest, 1968
80, Craig Browning to Cedric Jones	Wake Forest, 1979
80, Spence Fischer to Jon Jensen	North Carolina, 1993
80, Gunnar Holmberg to Jalon Calhoun	North Carolina, 2021
78, D. Bryant to Chris Douglas	Florida State, 2001
77, Walt Rappold to Jay Wilkinson	Navy, 1961
77, Sean Renfree to Jamison Crowder	Clemson, 2012
76, Dave Brown to Clarkston Hines	Wake Forest, 1989
76, Thaddeus Lewis to Eron Riley	Navy, 2007
75, Sonny Jurgensen to Bernie Blaney	
75, Ben Bennett to Chris Castor	N.C. State, 1980
75, Brandon Connette to Brandon Brax	
74, Daniel Jones to Deon Jackson	Pittsburgh, 2018
73, Steve Slayden to Clarkston Hines	Vanderbilt, 1987
72, Dave Brown to Brad Breedlove	Clemson, 1991
71, Steve Slayden to Doug Green	N.C. State, 1985
70, Scotty Glacken to James Futrell	North Carolina, 1963
70, Sean Renfree to Conner Vernon	Wake Forest, 2010
70, Sean Renfree to Juwan Thompson	North Carolina, 2011
69, Nick Laney to Thomas Rogers	Maryland, 1933
69, Larry Davis to Dave Dunaway	North Carolina, 1966
69, Spence Romine to Richmond Flow	
69, Thaddeus Lewis to Eron Riley	Navy, 2007
68, Dave Brown to Walter Jones	Rutgers, 1991
68, Thaddeus Lewis to Eron Riley	Wake Forest, 2007
68, Daniel Jones to Johnathan Lloyd	Pittsburgh, 2018
67, Fred Folger to Thomas Hughes	Maryland, 1948
67, Walt Rappold to Mark Leggett	Virginia, 1961
67, Matt Rader to Corey Thomas	Georgia Tech, 1996
66, Billy Cox to Tom Powers	Richmond, 1950
66, Zack Asack to Eron Riley	Clemson, 2005
66, Quentin Harris to Johnathan Lloyd	
65, Harry Rossiter to Richard McAning	
65, Buddy Luper to Howard Hartley	
65 Sonny Jurgensen to Ed Post	Tennessee, 1946 Wake Forest 1954
65, Sonny Jurgensen to Ed Post	Wake Forest, 1954
65, Sonny Jurgensen to Ed Post 65, Scotty Glacken to James Scott	Wake Forest, 1954 Virginia, 1964
65, Sonny Jurgensen to Ed Post 65, Scotty Glacken to James Scott 65, Stanley Driskell to Derrick Lewis	Wake Forest, 1954 Virginia, 1964 Georgia Tech, 1978
65, Sonny Jurgensen to Ed Post 65, Scotty Glacken to James Scott 65, Stanley Driskell to Derrick Lewis 65, Anthony Dilweg to Keith Ewell	Wake Forest, 1954 Virginia, 1964 Georgia Tech, 1978 The Citadel, 1988
65, Sonny Jurgensen to Ed Post 65, Scotty Glacken to James Scott 65, Stanley Driskell to Derrick Lewis 65, Anthony Dilweg to Keith Ewell 64, Thaddeus Lewis to Eron Riley	Wake Forest, 1954 Virginia, 1964 Georgia Tech, 1978 The Citadel, 1988 Georgia Tech, 2007
65, Sonny Jurgensen to Ed Post 65, Scotty Glacken to James Scott 65, Stanley Driskell to Derrick Lewis 65, Anthony Dilweg to Keith Ewell 64, Thaddeus Lewis to Eron Riley 64, Sean Renfree to Donovan Varner	Wake Forest, 1954 Virginia, 1964 Georgia Tech, 1978 The Citadel, 1988 Georgia Tech, 2007 Virginia, 2011
65, Sonny Jurgensen to Ed Post 65, Scotty Glacken to James Scott 65, Stanley Driskell to Derrick Lewis 65, Anthony Dilweg to Keith Ewell 64, Thaddeus Lewis to Eron Riley 64, Sean Renfree to Donovan Varner 64, Daniel Jones to Anthony Nash	Wake Forest, 1954 Virginia, 1964 Georgia Tech, 1978 The Citadel, 1988 Georgia Tech, 2007 Virginia, 2011 Notre Dame, 2016
65, Sonny Jurgensen to Ed Post 65, Scotty Glacken to James Scott 65, Stanley Driskell to Derrick Lewis 65, Anthony Dilweg to Keith Ewell 64, Thaddeus Lewis to Eron Riley 64, Sean Renfree to Donovan Varner 64, Daniel Jones to Anthony Nash 63, Leo Hart to Wes Chesson	Wake Forest, 1954 Virginia, 1964 Georgia Tech, 1978 The Citadel, 1988 Georgia Tech, 2007 Virginia, 2011 Notre Dame, 2016 North Carolina, 1970
65, Sonny Jurgensen to Ed Post 65, Scotty Glacken to James Scott 65, Stanley Driskell to Derrick Lewis 65, Anthony Dilweg to Keith Ewell 64, Thaddeus Lewis to Eron Riley 64, Sean Renfree to Donovan Varner 64, Daniel Jones to Anthony Nash 63, Leo Hart to Wes Chesson 63, Ben Bennett to Chris Castor	Wake Forest, 1954 Virginia, 1964 Georgia Tech, 1978 The Citadel, 1988 Georgia Tech, 2007 Virginia, 2011 Notre Dame, 2016 North Carolina, 1970 South Carolina, 1980
65, Sonny Jurgensen to Ed Post 65, Scotty Glacken to James Scott 65, Stanley Driskell to Derrick Lewis 65, Anthony Dilweg to Keith Ewell 64, Thaddeus Lewis to Eron Riley 64, Sean Renfree to Donovan Varner 64, Daniel Jones to Anthony Nash 63, Leo Hart to Wes Chesson 63, Ben Bennett to Chris Castor 62, Jerry Barger to Ed Post	Wake Forest, 1954 Virginia, 1964 Georgia Tech, 1978 The Citadel, 1988 Georgia Tech, 2007 Virginia, 2011 Notre Dame, 2016 North Carolina, 1970 South Carolina, 1980 N.C. State, 1954
65, Sonny Jurgensen to Ed Post 65, Scotty Glacken to James Scott 65, Stanley Driskell to Derrick Lewis 65, Anthony Dilweg to Keith Ewell 64, Thaddeus Lewis to Eron Riley 64, Sean Renfree to Donovan Varner 64, Daniel Jones to Anthony Nash 63, Leo Hart to Wes Chesson 63, Ben Bennett to Chris Castor 62, Jerry Barger to Ed Post 62, Scotty Glacken to Dave Dunaway	Wake Forest, 1954 Virginia, 1964 Georgia Tech, 1978 The Citadel, 1988 Georgia Tech, 2007 Virginia, 2011 Notre Dame, 2016 North Carolina, 1970 South Carolina, 1980 N.C. State, 1954 Rice, 1965
65, Sonny Jurgensen to Ed Post 65, Scotty Glacken to James Scott 65, Stanley Driskell to Derrick Lewis 65, Anthony Dilweg to Keith Ewell 64, Thaddeus Lewis to Eron Riley 64, Sean Renfree to Donovan Varner 64, Daniel Jones to Anthony Nash 63, Leo Hart to Wes Chesson 63, Ben Bennett to Chris Castor 62, Jerry Barger to Ed Post 62, Scotty Glacken to Dave Dunaway 62, Thaddeus Lewis to Austin Kelly	Wake Forest, 1954 Virginia, 1964 Georgia Tech, 1978 The Citadel, 1988 Georgia Tech, 2007 Virginia, 2011 Notre Dame, 2016 North Carolina, 1970 South Carolina, 1980 N.C. State, 1954 Rice, 1965 Wake Forest, 2009
65, Sonny Jurgensen to Ed Post 65, Scotty Glacken to James Scott 65, Stanley Driskell to Derrick Lewis 65, Anthony Dilweg to Keith Ewell 64, Thaddeus Lewis to Eron Riley 64, Sean Renfree to Donovan Varner 64, Daniel Jones to Anthony Nash 63, Leo Hart to Wes Chesson 63, Ben Bennett to Chris Castor 62, Jerry Barger to Ed Post 62, Scotty Glacken to Dave Dunaway 62, Thaddeus Lewis to Austin Kelly 62, Sean Renfree to Jamison Crowder	Wake Forest, 1954 Virginia, 1964 Georgia Tech, 1978 The Citadel, 1988 Georgia Tech, 2007 Virginia, 2011 Notre Dame, 2016 North Carolina, 1970 South Carolina, 1980 N.C. State, 1954 Rice, 1965 Wake Forest, 2009 Virginia Tech, 2012
65, Sonny Jurgensen to Ed Post 65, Scotty Glacken to James Scott 65, Stanley Driskell to Derrick Lewis 65, Anthony Dilweg to Keith Ewell 64, Thaddeus Lewis to Eron Riley 64, Sean Renfree to Donovan Varner 64, Daniel Jones to Anthony Nash 63, Leo Hart to Wes Chesson 63, Ben Bennett to Chris Castor 62, Jerry Barger to Ed Post 62, Scotty Glacken to Dave Dunaway 62, Thaddeus Lewis to Austin Kelly 62, Sean Renfree to Jamison Crowder 62, Brandon Connette to Jamison Crowder	Wake Forest, 1954 Virginia, 1964 Georgia Tech, 1978 The Citadel, 1988 Georgia Tech, 2007 Virginia, 2011 Notre Dame, 2016 North Carolina, 1970 South Carolina, 1980 N.C. State, 1954 Rice, 1965 Wake Forest, 2009 Virginia Tech, 2012
65, Sonny Jurgensen to Ed Post 65, Scotty Glacken to James Scott 65, Stanley Driskell to Derrick Lewis 65, Anthony Dilweg to Keith Ewell 64, Thaddeus Lewis to Eron Riley 64, Sean Renfree to Donovan Varner 64, Daniel Jones to Anthony Nash 63, Leo Hart to Wes Chesson 63, Ben Bennett to Chris Castor 62, Jerry Barger to Ed Post 62, Scotty Glacken to Dave Dunaway 62, Thaddeus Lewis to Austin Kelly 62, Sean Renfree to Jamison Crowder 62, Brandon Connette to Jamison Crowder 61, Kevin Thompson to Scottie Montgomery	Wake Forest, 1954 Virginia, 1964 Georgia Tech, 1978 The Citadel, 1988 Georgia Tech, 2007 Virginia, 2011 Notre Dame, 2016 North Carolina, 1970 South Carolina, 1980 N.C. State, 1954 Rice, 1965 Wake Forest, 2009 Virginia Tech, 2012 er Pittsburgh, 2013 Florida State, 1997
65, Sonny Jurgensen to Ed Post 65, Scotty Glacken to James Scott 65, Stanley Driskell to Derrick Lewis 65, Anthony Dilweg to Keith Ewell 64, Thaddeus Lewis to Eron Riley 64, Sean Renfree to Donovan Varner 64, Daniel Jones to Anthony Nash 63, Leo Hart to Wes Chesson 63, Ben Bennett to Chris Castor 62, Jerry Barger to Ed Post 62, Scotty Glacken to Dave Dunaway 62, Thaddeus Lewis to Austin Kelly 62, Sean Renfree to Jamison Crowder 62, Brandon Connette to Jamison Crowder 61, Kevin Thompson to Scottie Montgomery 60, Walt Rappold to Mark Leggett	Wake Forest, 1954 Virginia, 1964 Georgia Tech, 1978 The Citadel, 1988 Georgia Tech, 2007 Virginia, 2011 Notre Dame, 2016 North Carolina, 1970 South Carolina, 1980 N.C. State, 1954 Rice, 1965 Wake Forest, 2009 Virginia Tech, 2012 er Pittsburgh, 2013 Florida State, 1997 Clemson, 1961
65, Sonny Jurgensen to Ed Post 65, Scotty Glacken to James Scott 65, Stanley Driskell to Derrick Lewis 65, Anthony Dilweg to Keith Ewell 64, Thaddeus Lewis to Eron Riley 64, Sean Renfree to Donovan Varner 64, Daniel Jones to Anthony Nash 63, Leo Hart to Wes Chesson 63, Ben Bennett to Chris Castor 62, Jerry Barger to Ed Post 62, Scotty Glacken to Dave Dunaway 62, Thaddeus Lewis to Austin Kelly 62, Sean Renfree to Jamison Crowder 62, Brandon Connette to Jamison Crowder 61, Kevin Thompson to Scottie Montgomery 60, Walt Rappold to Mark Leggett 60, Scotty Glacken to Stan Crisson	Wake Forest, 1954 Virginia, 1964 Georgia Tech, 1978 The Citadel, 1988 Georgia Tech, 2007 Virginia, 2011 Notre Dame, 2016 North Carolina, 1970 South Carolina, 1980 N.C. State, 1954 Rice, 1965 Wake Forest, 2009 Virginia Tech, 2012 er Pittsburgh, 2013 Florida State, 1997 Clemson, 1961 Maryland, 1963
65, Sonny Jurgensen to Ed Post 65, Scotty Glacken to James Scott 65, Stanley Driskell to Derrick Lewis 65, Anthony Dilweg to Keith Ewell 64, Thaddeus Lewis to Eron Riley 64, Sean Renfree to Donovan Varner 64, Daniel Jones to Anthony Nash 63, Leo Hart to Wes Chesson 63, Ben Bennett to Chris Castor 62, Jerry Barger to Ed Post 62, Scotty Glacken to Dave Dunaway 62, Thaddeus Lewis to Austin Kelly 62, Sean Renfree to Jamison Crowde 61, Kevin Thompson to Scottie Montgomery 60, Walt Rappold to Mark Leggett 60, Scotty Glacken to Stan Crisson 60, Scotty Glacken to Dave Dunaway	Wake Forest, 1954 Virginia, 1964 Georgia Tech, 1978 The Citadel, 1988 Georgia Tech, 2007 Virginia, 2011 Notre Dame, 2016 North Carolina, 1970 South Carolina, 1980 N.C. State, 1954 Rice, 1965 Wake Forest, 2009 Virginia Tech, 2012 er Pittsburgh, 2013 Florida State, 1997 Clemson, 1961 Maryland, 1963 Rice, 1965
65, Sonny Jurgensen to Ed Post 65, Scotty Glacken to James Scott 65, Stanley Driskell to Derrick Lewis 65, Anthony Dilweg to Keith Ewell 64, Thaddeus Lewis to Eron Riley 64, Sean Renfree to Donovan Varner 64, Daniel Jones to Anthony Nash 63, Leo Hart to Wes Chesson 63, Ben Bennett to Chris Castor 62, Jerry Barger to Ed Post 62, Scotty Glacken to Dave Dunaway 62, Thaddeus Lewis to Austin Kelly 62, Sean Renfree to Jamison Crowder 62, Brandon Connette to Jamison Crowder 61, Kevin Thompson to Scottie Montgomery 60, Walt Rappold to Mark Leggett 60, Scotty Glacken to Stan Crisson 60, Scotty Glacken to Dave Dunaway 60, Roger Neighborgall to Troy Slade	Wake Forest, 1954 Virginia, 1964 Georgia Tech, 1978 The Citadel, 1988 Georgia Tech, 2007 Virginia, 2011 Notre Dame, 2016 North Carolina, 1970 South Carolina, 1980 N.C. State, 1954 Rice, 1965 Wake Forest, 2009 Virginia Tech, 2012 er Pittsburgh, 2013 Florida State, 1997 Clemson, 1961 Maryland, 1963 Rice, 1965 Maryland, 1973
65, Sonny Jurgensen to Ed Post 65, Scotty Glacken to James Scott 65, Stanley Driskell to Derrick Lewis 65, Anthony Dilweg to Keith Ewell 64, Thaddeus Lewis to Eron Riley 64, Sean Renfree to Donovan Varner 64, Daniel Jones to Anthony Nash 63, Leo Hart to Wes Chesson 63, Ben Bennett to Chris Castor 62, Jerry Barger to Ed Post 62, Scotty Glacken to Dave Dunaway 62, Thaddeus Lewis to Austin Kelly 62, Sean Renfree to Jamison Crowder 62, Brandon Connette to Jamison Crowder 61, Kevin Thompson to Scottie Montgomer 60, Walt Rappold to Mark Leggett 60, Scotty Glacken to Stan Crisson 60, Scotty Glacken to Dave Dunaway 60, Roger Neighborgall to Troy Slade 60, Billy Ray to Walter Jones	Wake Forest, 1954 Virginia, 1964 Georgia Tech, 1978 The Citadel, 1988 Georgia Tech, 2007 Virginia, 2011 Notre Dame, 2016 North Carolina, 1970 South Carolina, 1980 N.C. State, 1954 Rice, 1965 Wake Forest, 2009 Virginia Tech, 2012 er Pittsburgh, 2013 Florida State, 1997 Clemson, 1961 Maryland, 1963 Rice, 1965 Maryland, 1973 Northwestern, 1989
65, Sonny Jurgensen to Ed Post 65, Scotty Glacken to James Scott 65, Stanley Driskell to Derrick Lewis 65, Anthony Dilweg to Keith Ewell 64, Thaddeus Lewis to Eron Riley 64, Sean Renfree to Donovan Varner 64, Daniel Jones to Anthony Nash 63, Leo Hart to Wes Chesson 63, Ben Bennett to Chris Castor 62, Jerry Barger to Ed Post 62, Scotty Glacken to Dave Dunaway 62, Thaddeus Lewis to Austin Kelly 62, Sean Renfree to Jamison Crowder 62, Brandon Connette to Jamison Crowder 61, Kevin Thompson to Scottie Montgomery 60, Walt Rappold to Mark Leggett 60, Scotty Glacken to Stan Crisson 60, Scotty Glacken to Dave Dunaway 60, Roger Neighborgall to Troy Slade 60, Billy Ray to Walter Jones 60, Spence Fischer to Jon Jensen	Wake Forest, 1954 Virginia, 1964 Georgia Tech, 1978 The Citadel, 1988 Georgia Tech, 2007 Virginia, 2011 Notre Dame, 2016 North Carolina, 1970 South Carolina, 1980 N.C. State, 1954 Rice, 1965 Wake Forest, 2009 Virginia Tech, 2012 er Pittsburgh, 2013 Florida State, 1997 Clemson, 1961 Maryland, 1963 Rice, 1965 Maryland, 1973 Northwestern, 1989 Florida State, 1992
65, Sonny Jurgensen to Ed Post 65, Scotty Glacken to James Scott 65, Stanley Driskell to Derrick Lewis 65, Anthony Dilweg to Keith Ewell 64, Thaddeus Lewis to Eron Riley 64, Sean Renfree to Donovan Varner 64, Daniel Jones to Anthony Nash 63, Leo Hart to Wes Chesson 63, Ben Bennett to Chris Castor 62, Jerry Barger to Ed Post 62, Scotty Glacken to Dave Dunaway 62, Thaddeus Lewis to Austin Kelly 62, Sean Renfree to Jamison Crowder 62, Brandon Connette to Jamison Crowder 61, Kevin Thompson to Scottie Montgomery 60, Walt Rappold to Mark Leggett 60, Scotty Glacken to Stan Crisson 60, Scotty Glacken to Dave Dunaway 60, Roger Neighborgall to Troy Slade 60, Billy Ray to Walter Jones 60, Sean Renfree to Jon Jensen 60, Sean Renfree to Jamison Crowder	Wake Forest, 1954 Virginia, 1964 Georgia Tech, 1978 The Citadel, 1988 Georgia Tech, 2007 Virginia, 2011 Notre Dame, 2016 North Carolina, 1970 South Carolina, 1980 N.C. State, 1954 Rice, 1965 Wake Forest, 2009 Virginia Tech, 2012 er Pittsburgh, 2013 Florida State, 1997 Clemson, 1961 Maryland, 1963 Rice, 1965 Maryland, 1973 Northwestern, 1989 Florida State, 1992
65, Sonny Jurgensen to Ed Post 65, Scotty Glacken to James Scott 65, Stanley Driskell to Derrick Lewis 65, Anthony Dilweg to Keith Ewell 64, Thaddeus Lewis to Eron Riley 64, Sean Renfree to Donovan Varner 64, Daniel Jones to Anthony Nash 63, Leo Hart to Wes Chesson 63, Ben Bennett to Chris Castor 62, Jerry Barger to Ed Post 62, Scotty Glacken to Dave Dunaway 62, Thaddeus Lewis to Austin Kelly 62, Sean Renfree to Jamison Crowder 62, Brandon Connette to Jamison Crowder 62, Brandon Connette to Jamison Crowder 60, Walt Rappold to Mark Leggett 60, Scotty Glacken to Stan Crisson 60, Scotty Glacken to Dave Dunaway 60, Roger Neighborgall to Troy Slade 60, Billy Ray to Walter Jones 60, Sean Renfree to Jamison Crowder 60, Sean Renfree to Jamison Crowder 60, Brandon Connette to Jamison Crowder	Wake Forest, 1954 Virginia, 1964 Georgia Tech, 1978 The Citadel, 1988 Georgia Tech, 2007 Virginia, 2011 Notre Dame, 2016 North Carolina, 1970 South Carolina, 1980 N.C. State, 1954 Rice, 1965 Wake Forest, 2009 Virginia Tech, 2012 er Pittsburgh, 2013 Florida State, 1997 Clemson, 1961 Maryland, 1963 Rice, 1965 Maryland, 1973 Northwestern, 1989 Florida State, 1992
65, Sonny Jurgensen to Ed Post 65, Scotty Glacken to James Scott 65, Stanley Driskell to Derrick Lewis 65, Anthony Dilweg to Keith Ewell 64, Thaddeus Lewis to Eron Riley 64, Sean Renfree to Donovan Varner 64, Daniel Jones to Anthony Nash 63, Leo Hart to Wes Chesson 63, Ben Bennett to Chris Castor 62, Jerry Barger to Ed Post 62, Scotty Glacken to Dave Dunaway 62, Thaddeus Lewis to Austin Kelly 62, Sean Renfree to Jamison Crowder 62, Brandon Connette to Jamison Crowder 61, Kevin Thompson to Scottie Montgomery 60, Walt Rappold to Mark Leggett 60, Scotty Glacken to Stan Crisson 60, Scotty Glacken to Dave Dunaway 60, Roger Neighborgall to Troy Slade 60, Billy Ray to Walter Jones 60, Spence Fischer to Jon Jensen 60, Sean Renfree to Jamison Crowder 60, Brandon Connette to Jamison Crowder 60, Brandon Connette to Jamison Crowder 60, Brandon Connette to Jamison Cro	Wake Forest, 1954 Virginia, 1964 Georgia Tech, 1978 The Citadel, 1988 Georgia Tech, 2007 Virginia, 2011 Notre Dame, 2016 North Carolina, 1970 South Carolina, 1980 N.C. State, 1954 Rice, 1965 Wake Forest, 2009 Virginia Tech, 2012 er Pittsburgh, 2013 Florida State, 1997 Clemson, 1961 Maryland, 1963 Rice, 1965 Maryland, 1963 Rice, 1965 Maryland, 1973 Northwestern, 1989 Florida State, 1992 Florida State, 1992 Virginia State, 1992 Richmond, 1943
65, Sonny Jurgensen to Ed Post 65, Scotty Glacken to James Scott 65, Stanley Driskell to Derrick Lewis 65, Anthony Dilweg to Keith Ewell 64, Thaddeus Lewis to Eron Riley 64, Sean Renfree to Donovan Varner 64, Daniel Jones to Anthony Nash 63, Leo Hart to Wes Chesson 63, Ben Bennett to Chris Castor 62, Jerry Barger to Ed Post 62, Scotty Glacken to Dave Dunaway 62, Thaddeus Lewis to Austin Kelly 62, Sean Renfree to Jamison Crowde 61, Kevin Thompson to Scottie Montgomery 60, Walt Rappold to Mark Leggett 60, Scotty Glacken to Dave Dunaway 60, Roger Neighborgall to Troy Slade 60, Billy Ray to Walter Jones 60, Sean Renfree to Jamison Crowder 60, Sean Renfree to Jamison Crowder 60, Brandon Connette to Jamison Crowder	Wake Forest, 1954 Virginia, 1964 Georgia Tech, 1978 The Citadel, 1988 Georgia Tech, 2007 Virginia, 2011 Notre Dame, 2016 North Carolina, 1970 South Carolina, 1980 N.C. State, 1954 Rice, 1965 Wake Forest, 2009 Virginia Tech, 2012 er Pittsburgh, 2013 Florida State, 1997 Clemson, 1961 Maryland, 1963 Rice, 1965 Maryland, 1973 Northwestern, 1989 Florida State, 1997 Florida State, 1997 Florida State, 1997 Troy, 2013 Richmond, 1943 Clemson, 1973
65, Sonny Jurgensen to Ed Post 65, Scotty Glacken to James Scott 65, Stanley Driskell to Derrick Lewis 65, Anthony Dilweg to Keith Ewell 64, Thaddeus Lewis to Eron Riley 64, Sean Renfree to Donovan Varner 64, Daniel Jones to Anthony Nash 63, Leo Hart to Wes Chesson 63, Ben Bennett to Chris Castor 62, Jerry Barger to Ed Post 62, Scotty Glacken to Dave Dunaway 62, Thaddeus Lewis to Austin Kelly 62, Sean Renfree to Jamison Crowde 61, Kevin Thompson to Scottie Montgomery 60, Walt Rappold to Mark Leggett 60, Scotty Glacken to Dave Dunaway 60, Roger Neighborgall to Troy Slade 60, Billy Ray to Walter Jones 60, Spence Fischer to Jon Jensen 60, Sean Renfree to Jamison Crowder 60, Brandon Connette to Jamison Crowder	Wake Forest, 1954 Virginia, 1964 Georgia Tech, 1978 The Citadel, 1988 Georgia Tech, 2007 Virginia, 2011 Notre Dame, 2016 North Carolina, 1970 South Carolina, 1980 N.C. State, 1954 Rice, 1965 Wake Forest, 2009 Virginia Tech, 2012 er Pittsburgh, 2013 Florida State, 1997 Clemson, 1961 Maryland, 1963 Rice, 1965 Maryland, 1973 Northwestern, 1989 Florida State, 1997 Florida State, 1997 Gright State, 1997 Clemson, 1961 Maryland, 1963 Rice, 1965 Maryland, 1973 Northwestern, 1989 Florida State, 1992 Gright State, 1993 Gright State, 1994 Gright Stat
65, Sonny Jurgensen to Ed Post 65, Scotty Glacken to James Scott 65, Stanley Driskell to Derrick Lewis 65, Anthony Dilweg to Keith Ewell 64, Thaddeus Lewis to Eron Riley 64, Sean Renfree to Donovan Varner 64, Daniel Jones to Anthony Nash 63, Leo Hart to Wes Chesson 63, Ben Bennett to Chris Castor 62, Jerry Barger to Ed Post 62, Scotty Glacken to Dave Dunaway 62, Thaddeus Lewis to Austin Kelly 62, Sean Renfree to Jamison Crowder 62, Brandon Connette to Jamison Crowder 61, Kevin Thompson to Scottie Montgomery 60, Walt Rappold to Mark Leggett 60, Scotty Glacken to Stan Crisson 60, Scotty Glacken to Dave Dunaway 60, Roger Neighborgall to Troy Slade 60, Billy Ray to Walter Jones 60, Spence Fischer to Jon Jensen 60, Sean Renfree to Jamison Crowder 60, Brandon Connette to Jamison Crowder 60, Brandon Connette to Jamison Cro 59, Buddy Luper to Lamar Blount 59, Roger Neighborgall to Troy Slade 59, Anthony Boone to Jamison Crowd 58, Steve Lach to Tommy Prothro	Wake Forest, 1954 Virginia, 1964 Georgia Tech, 1978 The Citadel, 1988 Georgia Tech, 2017 Virginia, 2011 Notre Dame, 2016 North Carolina, 1980 N.C. State, 1954 Rice, 1965 Wake Forest, 2009 Virginia Tech, 2012 er Pittsburgh, 2013 Florida State, 1997 Clemson, 1961 Maryland, 1963 Rice, 1965 Maryland, 1973 Northwestern, 1989 Florida State, 1992 Flu, 2012 wder Troy, 2013 Richmond, 1943 Clemson, 1973 er Texas A&M, 2013
65, Sonny Jurgensen to Ed Post 65, Scotty Glacken to James Scott 65, Stanley Driskell to Derrick Lewis 65, Anthony Dilweg to Keith Ewell 64, Thaddeus Lewis to Eron Riley 64, Sean Renfree to Donovan Varner 64, Daniel Jones to Anthony Nash 63, Leo Hart to Wes Chesson 63, Ben Bennett to Chris Castor 62, Jerry Barger to Ed Post 62, Scotty Glacken to Dave Dunaway 62, Thaddeus Lewis to Austin Kelly 62, Sean Renfree to Jamison Crowder 62, Brandon Connette to Jamison Crowder 61, Kevin Thompson to Scottie Montgomery 60, Walt Rappold to Mark Leggett 60, Scotty Glacken to Stan Crisson 60, Scotty Glacken to Dave Dunaway 60, Roger Neighborgall to Troy Slade 60, Billy Ray to Walter Jones 60, Spence Fischer to Jon Jensen 60, Sean Renfree to Jamison Crowder 60, Brandon Connette to Jamison Crowder 60, Roger Neighborgall to Troy Slade 59, Anthony Boone to Jamison Crowder 58, Steve Lach to Tommy Prothro 58, Robert Frye to Bill Scupine	Wake Forest, 1954 Virginia, 1964 Georgia Tech, 1978 The Citadel, 1988 Georgia Tech, 2011 Notre Dame, 2016 North Carolina, 1980 N.C. State, 1954 Rice, 1965 Wake Forest, 2009 Virginia Tech, 2012 er Pittsburgh, 2013 Florida State, 1997 Clemson, 1961 Maryland, 1963 Rice, 1965 Maryland, 1963 Rice, 1965 Maryland, 1973 Northwestern, 1989 Florida State, 1992 Flu, 2012 wder Troy, 2013 Richmond, 1943 Clemson, 1973 er Texas A&M, 2013 Syracuse, 1939 Bogue Field, 1945
65, Sonny Jurgensen to Ed Post 65, Scotty Glacken to James Scott 65, Stanley Driskell to Derrick Lewis 65, Anthony Dilweg to Keith Ewell 64, Thaddeus Lewis to Eron Riley 64, Sean Renfree to Donovan Varner 64, Daniel Jones to Anthony Nash 63, Leo Hart to Wes Chesson 63, Ben Bennett to Chris Castor 62, Jerry Barger to Ed Post 62, Scotty Glacken to Dave Dunaway 62, Thaddeus Lewis to Austin Kelly 62, Sean Renfree to Jamison Crowder 62, Brandon Connette to Jamison Crowder 61, Kevin Thompson to Scottie Montgomer 60, Walt Rappold to Mark Leggett 60, Scotty Glacken to Dave Dunaway 60, Roger Neighborgall to Troy Slade 60, Billy Ray to Walter Jones 60, Spence Fischer to Jon Jensen 60, Sean Renfree to Jamison Crowder 60, Brandon Connette to Jamison Crowder 60, Brandon Connette to Jamison Crowder 60, Brandon Connette to Jamison Crowder 60, Roger Neighborgall to Troy Slade 59, Anthony Boone to Jamison Crowder 59, Roger Neighborgall to Troy Slade 59, Anthony Boone to Jamison Crowder 58, Steve Lach to Tommy Prothro 58, Robert Frye to Bill Scupine 58, Don Altman to Tee Moorman	Wake Forest, 1954 Virginia, 1964 Georgia Tech, 1978 The Citadel, 1988 Georgia Tech, 2007 Virginia, 2011 Notre Dame, 2016 North Carolina, 1980 N.C. State, 1954 Rice, 1965 Wake Forest, 2009 Virginia Tech, 2012 er Pittsburgh, 2013 Florida State, 1997 Clemson, 1961 Maryland, 1963 Rice, 1965 Maryland, 1973 Northwestern, 1989 Florida State, 1992 Florida State, 1992 Florida State, 1992 Florida State, 1992 Ger Troy, 2013 Richmond, 1943 Clemson, 1973 er Texas A&M, 2013 Syracuse, 1939 Bogue Field, 1945 South Carolina, 1959
65, Sonny Jurgensen to Ed Post 65, Scotty Glacken to James Scott 65, Stanley Driskell to Derrick Lewis 65, Anthony Dilweg to Keith Ewell 64, Thaddeus Lewis to Eron Riley 64, Sean Renfree to Donovan Varner 64, Daniel Jones to Anthony Nash 63, Leo Hart to Wes Chesson 63, Ben Bennett to Chris Castor 62, Jerry Barger to Ed Post 62, Scotty Glacken to Dave Dunaway 62, Thaddeus Lewis to Austin Kelly 62, Sean Renfree to Jamison Crowder 62, Brandon Connette to Jamison Crowder 62, Brandon Connette to Jamison Crowder 60, Scotty Glacken to Stan Crisson 60, Scotty Glacken to Stan Crisson 60, Scotty Glacken to Dave Dunaway 60, Roger Neighborgall to Troy Slade 60, Billy Ray to Walter Jones 60, Spence Fischer to Jon Jensen 60, Sean Renfree to Jamison Crowder 60, Brandon Connette to Jamison Crowder 60, Steve Lach to Tommy Prothro 58, Robert Frye to Bill Scupine 58, Don Altman to Tee Moorman 58, Sean Renfree to Conner Vernon	Wake Forest, 1954 Virginia, 1964 Georgia Tech, 1978 The Citadel, 1988 Georgia Tech, 2007 Virginia, 2011 Notre Dame, 2016 North Carolina, 1970 South Carolina, 1980 N.C. State, 1954 Rice, 1965 Wake Forest, 2009 Virginia Tech, 2012 er Pittsburgh, 2013 Florida State, 1997 Clemson, 1961 Maryland, 1963 Rice, 1965 Maryland, 1973 Northwestern, 1989 Florida State, 1992 Flu, 2012 wder Troy, 2013 Richmond, 1943 Clemson, 1973 er Texas A&M, 2013 Syracuse, 1939 Bogue Field, 1945 South Carolina, 1959 Army West Point, 2010
65, Sonny Jurgensen to Ed Post 65, Scotty Glacken to James Scott 65, Stanley Driskell to Derrick Lewis 65, Anthony Dilweg to Keith Ewell 64, Thaddeus Lewis to Eron Riley 64, Sean Renfree to Donovan Varner 64, Daniel Jones to Anthony Nash 63, Leo Hart to Wes Chesson 63, Ben Bennett to Chris Castor 62, Jerry Barger to Ed Post 62, Scotty Glacken to Dave Dunaway 62, Thaddeus Lewis to Austin Kelly 62, Sean Renfree to Jamison Crowder 62, Brandon Connette to Jamison Crowder 63, Kevin Thompson to Scottie Montgomery 60, Walt Rappold to Mark Leggett 60, Scotty Glacken to Dave Dunaway 60, Roger Neighborgall to Troy Slade 60, Billy Ray to Walter Jones 60, Sean Renfree to Jamison Crowder 60, Brandon Connette to Jamison Crowder 60, Steve Lach to Tomy Prothro 58, Robert Frye to Bill Scupine 58, Don Altman to Tee Moorman 58, Sean Renfree to Conner Vernon 58, Anthony Boone to Jamison Crowder	Wake Forest, 1954 Virginia, 1964 Georgia Tech, 1978 The Citadel, 1988 Georgia Tech, 2007 Virginia, 2011 Notre Dame, 2016 North Carolina, 1970 South Carolina, 1980 N.C. State, 1954 Rice, 1965 Wake Forest, 2009 Virginia Tech, 2012 Province Pittsburgh, 2013 Florida State, 1997 Clemson, 1961 Maryland, 1963 Rice, 1965 Maryland, 1973 Northwestern, 1989 Florida State, 1992 Florida State, 1992 Weder Troy, 2013 Richmond, 1943 Clemson, 1973 Province Pittsburgh, 2013 Richmond, 1943 Clemson, 1973 Province Pittsburgh, 2013 Syracuse, 1939 Bogue Field, 1945 South Carolina, 1959 Army West Point, 2010 r Wake Forest, 2013
65, Sonny Jurgensen to Ed Post 65, Scotty Glacken to James Scott 65, Stanley Driskell to Derrick Lewis 65, Anthony Dilweg to Keith Ewell 64, Thaddeus Lewis to Eron Riley 64, Sean Renfree to Donovan Varner 64, Daniel Jones to Anthony Nash 63, Leo Hart to Wes Chesson 63, Ben Bennett to Chris Castor 62, Jerry Barger to Ed Post 62, Scotty Glacken to Dave Dunaway 62, Thaddeus Lewis to Austin Kelly 62, Sean Renfree to Jamison Crowder 62, Brandon Connette to Jamison Crowder 61, Kevin Thompson to Scottie Montgomery 60, Walt Rappold to Mark Leggett 60, Scotty Glacken to Dave Dunaway 60, Roger Neighborgall to Troy Slade 60, Billy Ray to Walter Jones 60, Sean Renfree to Jamison Crowder 60, Bean Renfree to Jamison Crowder 60, Brandon Connette to Jamison Crowder 60, Brandon Connette to Jamison Crowder 60, Sean Renfree to Jamison Crowder 60, Sen Renfree to Jamison Crowder 60, San Renfree to Jamison Crowder 60, San Renfree to Jamison Crowder 60, Steve Lach to Tommy Prothro 58, Robert Frye to Bill Scupine 58, Sean Renfree to Conner Vernon 58, Sean Renfree to Conner Vernon 58, Daniel Jones to Shaun Wilson	Wake Forest, 1954 Virginia, 1964 Georgia Tech, 1978 The Citadel, 1988 Georgia Tech, 2017 Virginia, 2011 Notre Dame, 2016 North Carolina, 1970 South Carolina, 1980 N.C. State, 1954 Rice, 1965 Wake Forest, 2009 Virginia Tech, 2012 er Pittsburgh, 2013 Florida State, 1997 Clemson, 1961 Maryland, 1963 Rice, 1965 Maryland, 1973 Northwestern, 1989 Florida State, 1997 Florida State, 1997 Clemson, 1961 Maryland, 1973 Northwestern, 1989 Florida State, 1992 Expendid State, 1992 Ger Troy, 2013 Richmond, 1943 Clemson, 1973 er Texas A&M, 2013 Syracuse, 1939 Bogue Field, 1945 South Carolina, 1959 Army West Point, 2010 r Wake Forest, 2013 Pittsburgh, 2017
65, Sonny Jurgensen to Ed Post 65, Scotty Glacken to James Scott 65, Stanley Driskell to Derrick Lewis 65, Anthony Dilweg to Keith Ewell 64, Thaddeus Lewis to Eron Riley 64, Sean Renfree to Donovan Varner 64, Daniel Jones to Anthony Nash 63, Leo Hart to Wes Chesson 63, Ben Bennett to Chris Castor 62, Jerry Barger to Ed Post 62, Scotty Glacken to Dave Dunaway 62, Thaddeus Lewis to Austin Kelly 62, Sean Renfree to Jamison Crowde 61, Kevin Thompson to Scottie Montgomery 60, Walt Rappold to Mark Leggett 60, Scotty Glacken to Dave Dunaway 60, Roger Neighborgall to Troy Slade 60, Billy Ray to Walter Jones 60, Sean Renfree to Jamison Crowder 60, Brandon Connette to Jamison Crowder 60, Steve Lach to Tommy Prothro 58, Robert Frye to Bill Scupine 58, Don Altman to Tee Moorman 58, Sean Renfree to Conner Vernon 58, Anthony Boone to Jamison Crowde 58, Daniel Jones to Shaun Wilson 57, Robert Brodhead to Billy Thompso	Wake Forest, 1954 Virginia, 1964 Georgia Tech, 1978 The Citadel, 1988 Georgia Tech, 2011 Notre Dame, 2016 North Carolina, 1970 South Carolina, 1980 N.C. State, 1954 Rice, 1965 Wake Forest, 2009 Virginia Tech, 2012 er Pittsburgh, 2013 Florida State, 1997 Clemson, 1961 Maryland, 1963 Rice, 1965 Maryland, 1973 Northwestern, 1989 Florida State, 1997 Florida State, 1997 Texas A&M, 2013 Richmond, 1943 Clemson, 1973 er Texas A&M, 2013 Syracuse, 1939 Bogue Field, 1945 South Carolina, 1959 Army West Point, 2010 r Wake Forest, 2013 Pittsburgh, 2017 n N.C. State, 1957
65, Sonny Jurgensen to Ed Post 65, Scotty Glacken to James Scott 65, Stanley Driskell to Derrick Lewis 65, Anthony Dilweg to Keith Ewell 64, Thaddeus Lewis to Eron Riley 64, Sean Renfree to Donovan Varner 64, Daniel Jones to Anthony Nash 63, Leo Hart to Wes Chesson 63, Ben Bennett to Chris Castor 62, Jerry Barger to Ed Post 62, Scotty Glacken to Dave Dunaway 62, Thaddeus Lewis to Austin Kelly 62, Sean Renfree to Jamison Crowder 62, Brandon Connette to Jamison Crowder 61, Kevin Thompson to Scottie Montgomery 60, Walt Rappold to Mark Leggett 60, Scotty Glacken to Stan Crisson 60, Scotty Glacken to Dave Dunaway 60, Roger Neighborgall to Troy Slade 60, Billy Ray to Walter Jones 60, Spence Fischer to Jon Jensen 60, Sean Renfree to Jamison Crowder 60, Brandon Connette to Jamison Crowder 60, Scotty Glacken to Dave Dunaway 60, Roger Neighborgall to Troy Slade 60, Sean Renfree to Jamison Crowder 60, Brandon Connette to Jamison Crowder 60, Brandon Connette to Jamison Crowder 60, Steve Lach to Tommy Prothro 68, Robert Frye to Bill Scupine 68, Don Altman to Tee Moorman 68, Sean Renfree to Conner Vernon 68, Anthony Boone to Jamison Crowde 68, Daniel Jones to Shaun Wilson 67, Robert Brodhead to Billy Thompso 67, Billy Ray to Walter Jones	Wake Forest, 1954 Virginia, 1964 Georgia Tech, 1978 The Citadel, 1988 Georgia Tech, 2017 Virginia, 2011 Notre Dame, 2016 North Carolina, 1970 South Carolina, 1980 N.C. State, 1954 Rice, 1965 Wake Forest, 2009 Virginia Tech, 2012 er Pittsburgh, 2013 Florida State, 1997 Clemson, 1961 Maryland, 1963 Rice, 1965 Maryland, 1973 Northwestern, 1989 Florida State, 1997 Florida State, 1997 Florida State, 1997 Ser Texas A&M, 2013 Richmond, 1943 Clemson, 1973 er Texas A&M, 2013 Syracuse, 1939 Bogue Field, 1945 South Carolina, 1959 Army West Point, 2017 n N.C. State, 1957 estern Carolina, 1990
65, Sonny Jurgensen to Ed Post 65, Scotty Glacken to James Scott 65, Stanley Driskell to Derrick Lewis 65, Anthony Dilweg to Keith Ewell 64, Thaddeus Lewis to Eron Riley 64, Sean Renfree to Donovan Varner 64, Daniel Jones to Anthony Nash 63, Leo Hart to Wes Chesson 63, Ben Bennett to Chris Castor 62, Jerry Barger to Ed Post 62, Scotty Glacken to Dave Dunaway 62, Thaddeus Lewis to Austin Kelly 62, Sean Renfree to Jamison Crowde 61, Kevin Thompson to Scottie Montgomery 60, Walt Rappold to Mark Leggett 60, Scotty Glacken to Dave Dunaway 60, Roger Neighborgall to Troy Slade 60, Billy Ray to Walter Jones 60, Sean Renfree to Jamison Crowder 60, Brandon Connette to Jamison Crowder 60, Steve Lach to Tommy Prothro 58, Robert Frye to Bill Scupine 58, Don Altman to Tee Moorman 58, Sean Renfree to Conner Vernon 58, Anthony Boone to Jamison Crowde 58, Daniel Jones to Shaun Wilson 57, Robert Brodhead to Billy Thompso	Wake Forest, 1954 Virginia, 1964 Georgia Tech, 1978 The Citadel, 1988 Georgia Tech, 2017 Virginia, 2011 Notre Dame, 2016 North Carolina, 1970 South Carolina, 1980 N.C. State, 1954 Rice, 1965 Wake Forest, 2009 Virginia Tech, 2012 er Pittsburgh, 2013 Florida State, 1997 Clemson, 1961 Maryland, 1963 Rice, 1965 Maryland, 1973 Northwestern, 1989 Florida State, 1997 Florida State, 1997 Florida State, 1997 Ser Texas A&M, 2013 Richmond, 1943 Clemson, 1973 er Texas A&M, 2013 Syracuse, 1939 Bogue Field, 1945 South Carolina, 1959 Army West Point, 2017 n N.C. State, 1957 estern Carolina, 1990

<u> 20+</u>	<u>YARDS</u>		
56, Georg	ge Clark to Jim LaRue	South Carolina, 1945	43, Gil Garner to Jack Wilson
56, Al Wo	odall to Dave Dunaway	N.C. Statem 1966	43, Todd Orvald to Sonny Odom
	Bennett to Chuck Herring	Clemson, 1983	43, Leo Hart to Wes Chesson
	Ray to Walter Jones Ieus Lewis to Ronnie Drummer	Maryland, 1990 Northwestern, 2007	43, Dave Browning to Ron Frederick 43, Thomas Sirk to Max McCaffrey
	deus Lewis to Ronnie Drummer deus Lewis to Donovan Varner		43, Gunnar Holmberg to Jordan Waters
	Laney to Jule Ward	Maryland, 1933	42, Harwood Smith to Robert Carpente
	ge Clark to Buddy Mulligan	Richmond, 1946	42, Buddy Luper to Lamar Blount
	rd Hartley to Buddy Mulligan	South Carolina, 1946	42, Leo Hart to Wes Chesson
	Dunn to Chuck Williamson	Pittsburgh, 1976	42, Ben Bennett to Chris Castor
	Brown to Brad Breedlove el Jones to Johnathan Lloyd	Clemson, 1991 N.C. Central, 2016	42, Ben Bennett to Chris Castor 42, Dave Brown to Walter Jones
	e Brice to Jake Marwede	Virginia, 2020	42, Thaddeus Lewis to Conner Vernon
	h Lutz to Charlie Smith	N.C. State, 1952	41, Billy Cox to Tom Powers
	t Clinkscale to Cedric Jones	Auburn, 1980	41, Jerry Barger to Lloyd Caudle
	Shayden to Doug Green	Virginia, 1986	41, Al Woodall to James Hysong
	n Smith to Khary Sharpe deus Lewis to Johnny William	clemson, 2002 s Richmond, 2009	41, Leo Hart to Marcel Courtillet 41, Mike Dunn to Jeffrey Comer
	Renfree to Isaac Blakeney	N.C. Central, 2012	41, Anthony Dilweg to Keith Ewell
	ony Boone to Jamison Crowd		41, Billy Ray to Stanley Dorsey Ar
	ony Boone to Isaac Blakeney	Syracuse, 2014	41, Spence Romine to Corey Thomas
	el Jones to Aaron Young	N.C. Central, 2017	41, D. Bryant to Kyle Moore
	pears to Randy Cobb A Renfree to Conner Vernon	Army West Point, 1974 Boston College, 2011	41, Thaddeus Lewis to Eron Riley 41, Thaddeus Lewis to Ronnie Drumme
	Tipton to Elmore Hackney	N.C. State, 1937	40, Spence Fischer to Corey Thomas
52, Antho	ony Boone to Jamison Crowde	r Wake Forest, 2014	40, Adam Smith to Khary Sharpe
	el Jones to Chris Taylor	Northwestern, 2017	39, Wes McAfee to George McAfee
	el Jones to Johnathan Lloyd el Jones to Chris Taylor	North Carolina 2018	39, Jerry Barger to Ernest Bass
	e Brice to Jarett Garner	North Carolina, 2018 Syracuse, 2020	39, Spence Fischer to Jon Jensen 39, Anthony Boone to Jamison Crowde
	Renfree to Conner Vernon	Wake Forest, 2010	39, Daniel Jones to T.J. Rahming
50, Stanl	ey Driskell to Cedric Jones	Georgia Tech, 1979	39, Quentin Harris to Eli Pancol
		rmy West Point, 1994	39, Riley Leonard to Sahmir Hagans
	Barger to Red Smith Ony Dilweg to Keith Daniel	Purdue, 1953 Wake Forest, 1987	38, Bob Pascal to Tracy Moon 38, Scotty Glacken to Charles Drulis
	ony Dilweg to Walter Jones	Wake Forest, 1988	38, Ben Bennett to Dave Brown
	deus Lewis to Eron Riley	Navy, 2008	38, Mike Grayson to Chris Castor
	ony Boone to Isaac Blakeney	Troy, 2014	38, Steve Slayden to Doug Green
	tin Harris to Jalon Calhoun	Miami, 2019	38, David Green to Corey Thomas
	Leonard to Jordan Moore Cox to Tom Powers	Pittsburgh, 2022 Richmond, 1950	38, Quentin Harris to Jalon Calhoun 38, Riley Leonard to Nicky Dalmolin
	Corbett to Larry Upshaw	Virginia, 1975	37, Bill Murphy to Gordon Carver
	Slayden to Julius Grantham	Maryland, 1984	37, Scotty Glacken to Jay Wilkinson
	deus Lewis to Brandon King	Virginia Tech, 2009	37, Leo Hart to Wes Chesson
	el Jones to T.J. Rahming gton Kelly to Abner Jones	Georgia Tech, 2018 VMI, 1933	37, Ben Bennett to Chris Castor 37, Steve Slayden to Doug Green
	AcAfee to George McAfee	Syracuse, 1939	37, Dave Brown to Keith Ewell
	Barger to Lloyd Caudle	North Carolina, 1953	37, Sean Renfree to Austin Kelly
	s Futrell to Jay Wilkinson	California, 1963	37, Sean Renfree to Conner Vernon
	Bennett to Gary Frederick	Virginia, 1983	37, Anthony Boone to Conner Vernon
	Brown to Walter Jones deus Lewis to Jomar Wright	Rutgers, 1991 Wake Forest, 2006	37, Gunnar Holmberg to Jake Bobo 36, Eric Tipton to Jasper Davis
	deus Lewis to Eron Riley	Georgia Tech, 2006	36, Frank Swiger to Frank Killian
	ion Connette to Braxton Deav		36, Jerry Barger to Blaine Earon
	1 Wild to Corren Youmans	Virginia Tech, 1949	36, Leo Hart to Dennis Satyshur
	Cox to Tom Powers arner to James Futrell	Richmond, 1950 Virginia, 1961	36, Hal Spears to Troy Slade 36, Mike Dunn to Glenn Sandefur
	ony Boone to Jamison Crowd		36, Ben Bennett to Chris Castor
46, Danie	el Jones to Chris Taylor	Virginia, 2018	36, Billy Ray to Stanley Dorsey We
	Leonard to Jalon Calhoun	Wake Forest, 2022	36, Dave Brown to Brad Breedlove
	Davis to Gordon Carver	Pittsburgh, 1942	36, Joe Pickens to Jon Jensen
	Folger to Ed Austin Nild to Fred Schoonmaker	Navy, 1947 Wake Forest, 1949	36, David Green to Corey Thomas 36, Bobby Campbell to Scottie Montgome
	h Lutz to Herbert Field	N.C. State, 1952	36, Anthony Boone to Max McCaffrey
	Rader to Dominique Flemmin		36, Quentin Harris to Scott Bracey
	y Campbell to Scottie Montgom		35, Ace Parker to B.O. Cornelius
	Smith to Khary Sharpe	Navy, 2002	35, Jasper Davis to Bob Gantt
	Renfree to Jamison Crowder ony Boone to Conner Vernon	North Carolina, 2011 Virginia, 2012	35, Moffat Storer to William Wartman 35, Moffat Storer to Steve Lach
	ony Boone to Jamison Crowd		35, Buddy Luper to Benny Cattadino
44, Frank	Swiger to Leonard Darnell	Davidson, 1940	35, Buddy Bass to Sonny Sorrell
	Brown to Clarkston Hines	North Carolina, 1989	35, Robert Brodhead to Wray Carlton
	tin Harris to Brittain Brown	N.C. Central, 2018	35, Leo Hart to Wes Chesson Ar
	tin Harris to Deon Jackson Parker to Jule Ward	Pittsburgh, 2019 N.C. State, 1934	35, Ben Bennett to Chris Castor 35, Dave Brown to Clarkston Hines
	od Smith to Elmore Hackney	Washington & Lee, 1936	35, Joe Pickens to Corey Thomas

43, Gil Garner to Jack Wilson	Virginia, 1961
43, Todd Orvald to Sonny Odom	Wake Forest, 1965
43, Leo Hart to Wes Chesson	Virginia, 1968
43, Dave Browning to Ron Frederick	Virginia, 1979
43, Thomas Sirk to Max McCaffrey	N.C. Central, 2015
43, Gunnar Holmberg to Jordan Water	s Charlotte, 2021
42, Harwood Smith to Robert Carpent	er Wake Forest, 1937
42, Buddy Luper to Lamar Blount	N.C. Pre Flight, 1943
42, Leo Hart to Wes Chesson	Georgia Tech, 1968
42, Ben Bennett to Chris Castor	Clemson, 1982
42, Ben Bennett to Chris Castor	Wake Forest, 1982
42, Dave Brown to Walter Jones	North Carolina, 1990
42, Thaddeus Lewis to Conner Vernor	
41, Billy Cox to Tom Powers	Tennessee, 1949
41, Jerry Barger to Lloyd Caudle	Tennessee, 1953
41, Al Woodall to James Hysong	Georgia Tech, 1967
41, Leo Hart to Marcel Courtillet	Michigan, 1968
41, Mike Dunn to Jeffrey Comer	East Carolina, 1977
41, Anthony Dilweg to Keith Ewell	Wake Forest, 1988
41, Billy Ray to Stanley Dorsey 41, Spence Romine to Corey Thomas	Army West Point, 1990 Navy, 1997
41, D. Bryant to Kyle Moore	N.C. State, 2000
41, Thaddeus Lewis to Eron Riley	Florida State, 2006
41, Thaddeus Lewis to Ronnie Drumm	
40, Spence Fischer to Corey Thomas	Navy, 1994
40, Adam Smith to Khary Sharpe	N.C. State, 2002
39, Wes McAfee to George McAfee	Columbia, 1939
39, Jerry Barger to Ernest Bass	South Carolina, 1954
39, Spence Fischer to Jon Jensen	Virginia, 1992
39, Anthony Boone to Jamison Crowd	
39, Daniel Jones to T.J. Rahming	Pittsburgh, 2017
39, Quentin Harris to Eli Pancol	N.C. A&T, 2019
39, Riley Leonard to Sahmir Hagans	Temple, 2022
38, Bob Pascal to Tracy Moon	South Carolina, 1954
38, Scotty Glacken to Charles Drulis	North Carolina, 1964
38, Ben Bennett to Dave Brown	Maryland, 1980
38, Mike Grayson to Chris Castor	Wake Forest, 1982
38, Steve Slayden to Doug Green	Colgate, 1987
38, David Green to Corey Thomas	North Carolina, 1996
38, Quentin Harris to Jalon Calhoun	N.C. A&T, 2019
38, Riley Leonard to Nicky Dalmolin	N.C. A&T, 2022
37, Bill Murphy to Gordon Carver	Georgia Tech, 1943
37, Scotty Glacken to Jay Wilkinson	N.C. State, 1963
37, Leo Hart to Wes Chesson	South Carolina, 1970
37, Ben Bennett to Chris Castor	Georgia Tech, 1982
37, Steve Slayden to Doug Green	Vanderbilt, 1987
37, Dave Brown to Keith Ewell	N.C. State, 1989
37, Sean Renfree to Austin Kelly 37, Sean Renfree to Conner Vernon	Georgia Tech, 2010
	Memphis, 2012
37, Anthony Boone to Conner Vernon 37, Gunnar Holmberg to Jake Bobo	Virginia, 2012
36, Eric Tipton to Jasper Davis	Georgia Tech, 2021
36, Frank Swiger to Frank Killian	Syracuse, 1938 VMI, 1939
36, Jerry Barger to Blaine Earon	South Carolina, 1951
36, Leo Hart to Dennis Satyshur	North Carolina, 1970
36, Hal Spears to Troy Slade	Florida, 1974
36, Mike Dunn to Glenn Sandefur	N.C. State, 1977
36, Ben Bennett to Chris Castor	South Carolina, 1982
	estern Carolina, 1990
36, Dave Brown to Brad Breedlove	Vanderbilt, 1991
36, Joe Pickens to Jon Jensen	Georgia Tech, 1993
36, David Green to Corey Thomas	Georgia Tech, 1997
36, Bobby Campbell to Scottie Montgon	nery Vanderbilt, 1998
36, Anthony Boone to Max McCaffrey	Kansas, 2014
36, Quentin Harris to Scott Bracey	Virginia, 2019
35, Ace Parker to B.O. Cornelius	Georgia Tech, 1934
35, Jasper Davis to Bob Gantt	Wake Forest, 1941
35, Moffat Storer to William Wartman	Tennessee, 1941
35, Moffat Storer to Steve Lach	Pittsburgh, 1941
35, Buddy Luper to Benny Cattadino	Camp Lejune, 1943
35, Buddy Bass to Sonny Sorrell	Pennsylvania, 1954
35, Robert Brodhead to Wray Carlton	Clemson, 1957
	Army West Point, 1968
35, Ben Bennett to Chris Castor	Wake Forest, 1982
35, Dave Brown to Clarkston Hines	N.C. Statem, 1989
35, Joe Pickens to Corey Thomas	Wake Forest, 1994

35, Spence Fischer to Corey Thomas	Florida State, 1995
35, Spence Fischer to Corey Thomas 35, Curt Dukes to Jomar Wright	Virginia, 1995 Virginia Tech, 2004
35, Thaddeus Lewis to Eron Riley	Navy, 2007
34, Wes McAfee to Steve Lach	Georgia Tech, 1940
34, Tom Davis to Ralph Morgan	lorth Carolina, 1941
	orth Carolina, 1950
34, Stanley Driskell to Cedric Jones	Richmond, 1979
34, Anthony Dilweg to Keith Ewell	Virginia, 1988
34, Spence Fischer to Corey Thomas 34, Daniel Jones to Chris Taylor	Maryland, 1994 Temple, 2018
33, Tom Davis to Steve Lach	Georgia Tech, 1941
33, Joe Self to Corren Youmans	Richmond, 1949
33, Gil Garner to Paul Widener	Florida, 1962
33, Mike Dunn to Glenn Sanderfur	Wake Forest, 1977
33, Spence Fischer to Jon Jensen	Georgia Tech, 1992
33, Steve Prince to Brad Breedlove N	orth Carolina, 1992
33, Adam Smith to Senterrio Landrum N 33, Thaddeus Lewis to Clifford Harris	orth Carolina, 2002
33, Sean Renfree to Jamison Crowder	Wake Forest, 2008 N.C. Central, 2012
33, Daniel Jones to T.J. Rahming Nor	thern Illinois, 2017
	nington & Lee, 1952
	Virginia Tech, 1983
	Georgia Tech, 1987
	orthwestern, 2002
32, Daniel Jones to Anthony Nash	Notre Dame, 2016
32, Gunnar Holmberg to Jalon Calhoun	Pittsburgh, 2021 ny West Point, 1945
31, George Clark to Kelley Mote Arn 31, Dennis Satyshur to Brad Evans	Virginia, 1971
31, Mike Dunn to Stanley Broadie	N.C. State, 1977
31, Ron Sally to Cedric Jones	East Carolina, 1981
31, Ben Bennett to Chuck Herring	Navy, 1982
	orth Carolina, 1983
31, Anthony Dilweg to Keith Ewell	Vanderbilt, 1988
31, Dave Brown to John Farquhar N	lorth Carolina, 1991
	N.C. State 1998
31, Bobby Campbell to Richmond Flowers 31, D. Bryant to Mike Hart	N.C. State, 1998 Vanderbilt, 2001
31, D. Bryant to Mike Hart	N.C. State, 2001
31, Thaddeus Lewis to Eron Riley	Miami, 2007
31, Thaddeus Lewis to Jomar Wright	Wake Forest, 2007
31, Sean Renfree to Donovan Varner A	rmy West Point, 2009
31, Sean Renfree to Conner Vernon	Memphis, 2012
30, Harry Rossiter to Thomas Rogers	Auburn, 1933
30, Buddy Luper to Bill Milner 30, Billy Cox to Joe Self	Virginia, 1943 Virginia Tech, 1950
30, Worth Lutz to Howard Pitt Se	outh Carolina, 1952
30, Worth Lutz to Bill Keziah N	orth Carolina, 1952
	William & Mary, 1955
30, Ron Sally to Cedric Jones	Virginia, 1981
	lorth Carolina, 1987
	orth Carolina, 1988
30, Dave Brown to Bud Zuberer 30, Zack Asack to Jomar Wright	Texas Tech, 1989 Virginia, 2005
30, Thaddeus Lewis to Eron Riley	Virginia, 2008
30, Sean Renfree to Cooper Helfet	Virginia, 2010
	Georgia Tech, 2020
30, Riley Leonard to Sahmir Hagans	Wake Forest, 2022
30, Riley Leonard to Jordan Moore	Wake Forest, 2022
	orth Carolina, 1944
	outh Carolina, 1968 outh Carolina, 1970
29, Ben Bennett to Chris Castor	Indiana, 1980
29, Ben Bennett to Chris Castor	Virginia Tech, 1982
29, Steve Slayden to Doug Green	Maryland, 1986
29, Steve Slayden to Stanley Monk N	orth Carolina, 1986
29, Steve Slayden to Clarkston Hines	N.C. State, 1987
	ny West Point, 1989
29, Spence Fischer to Corey Thomas	Florida State, 1994
29, Spence Fischer to Marc Wilson 29, Chris Wispelwey to Khary Sharpe	Virginia, 1995 Clemson, 2001
29, Sean Renfree to Conner Vernon	Navy, 2010
29, Thomas Sirk to Johnell Barnes	Tulane, 2015
29, Quentin Harris to Aaron Young	Notre Dame, 2019
29, Deon Jackson to Dennis Smith	Florida State, 2020
28, Wes McAfee to Leonard Darnell	N.C. State, 1940
28, Scotty Glacken to Jay Wilkinson	Clemson, 1963
28, Scotty Glacken to Stan Crisson	Clemson, 1963

20 7 110 111 8 8	0 . 7 . 4045
28, Todd Orvald to Dave Dunaway	Georgia Tech, 1965
28, Leo Hart to Jim Dearth	Army West Point, 1968
28, Ben Bennett to Cedric Jones 28, Steve Slayden to Clarkston Hines	Maryland, 1981 Vanderbilt, 1987
28, Steve Prince to Brad Breedlove	N.C. State, 1992
28, Kevin Thompson to Scottie Montgome	
28, Mike Schneider to Ronnie Elliot	Northwestern, 2003
28, Zack Asack to Eron Riley	Clemson, 2008
28, Sean Renfree to Conner Vernon	FIU, 2012
28, Thomas Sirk to Max McCaffrey	Wake Forest, 2015
28, Daniel Jones to Davis Koppenhaver	
28, Quentin Harris to T.J. Rahming	Baylor, 2018
28, Chase Brice to Jarett Garner	Georgia Tech, 2020
28, Jordan Moore to Eli Pancol	Virginia Tech, 2021
28, Riley Leonard to Jalon Calhoun	Pittsburgh, 2022
27, Robert Rute to Moffat Storer	Columbia, 1942
27, Hal Spears to Troy Slade	Clemson, 1974
27, Ben Bennett to Mike Militello	N.C. State, 1983
27, Steve Slayden to Clarkston Hines	North Carolina, 1987
27, Billy Ray to Walter Jones	Maryland, 1990
27, Dave Brown to Brad Breedlove	Maryland, 1991
27, Dave Brown to Walter Jones	North Carolina, 1991
27, Thaddeus Lewis to Eron Riley	Navy, 2008
27, Anthony Boone to Isaac Blakene	
27, Riley Leonard to Jalon Calhoun	Kansas, 2022
26, Harwood Smith to Robert Carpenter	Washington & Lee, 1937
	orge Washington, 1949
26, Ben Bennett to Cedric Jones	Ohio State, 1981
26, Ben Bennett to Cedric Jones	Virginia Tech, 1981
26, Ben Bennett to Gary Frederick	Virginia, 1983
26, Anthony Dilweg to Clarkston Hin	
26, Dave Brown to Walter Jones	Virginia, 1989
26, Joe Pickens to Brad Breedlove	Tennessee, 1993
26, Spence Fischer to Bill Khayat	North Carolina, 1994
26, D. Bryant to Nick Hartofilis	Vanderbilt, 2000
26, Chris Dapolito to Lance Johnson	Florida State, 2002
26, Thaddeus Lewis to Brett Huffma	
26, Sean Renfree to Conner Vernon	FIU, 2011
26, Daniel Jones to Daniel Helm	North Carolina, 2018
26, Chase Brice to Jalon Calhoun	Syracuse, 2020
26, Chase Brice to Eli Pancol	Florida State, 2020
25, Elmore Hackney to Ace Parker	Tennessee, 1936
25, Frank Swiger to Jim Smith	N.C. State, 1940
25, Cliff Lewis to Gordon Carver	Richmond, 1944
25, Billy Cox to Mike Souchak	Tennessee, 1949
	uthern California, 1962 Virginia, 1981
25, Ron Sally to Ron Frederick	Maryland, 1982
25, Ben Bennett to Jimmy Long	
25, Dave Brown to Dave Colonna 25, Dave Brown to Marc Mays	Texas Tech, 1989 N.C. State, 1991
25, Spence Fischer to Corey Thomas	
25, Spence Romine to Scottie Montgomery	
25, Thaddeus Lewis to Jomar Wright	
25, Thomas Sirk to Erich Schneider	Virginia Tech, 2015
25, Daniel Jones to Quay Chambers	Notre Dame, 2016
	Army West Point, 2018
25, Jalon Calhoun to Deon Jackson	Virginia Tech, 2019
25, Quentin Harris to Aaron Young	Middle Tenn. St., 2019
24, Arlington Kelly to John Johnston	
	Washington & Lee, 1937
24, Tom Davis to Harold Raether	Georgia Tech, 1944
24, Fred Folger to Ed Austin	Tennessee, 1948
24, Scotty Glacken to Stan Crisson	Clemson, 1963
24, Ben Bennett to Glenn Tillery	Navy, 1982
24, Ben Bennett to Chris Castor	Virginia Tech, 1982
24, Adam Smith to Andy Roland	Clemson, 2002
24, Thaddeus Lewis to Donovan Varn	
24 Thaddeus Lewis to Donovan Varne	
24, Sean Renfree to Desmond Scott	Georgia Tech, 2012
24, Anthony Boone to Braxton Deave	er Virginia, 2013
24, Thomas Sirk to Shaquille Powell	N.C. Central, 2015
24, Daniel Jones to Johnathan Lloyd	N.C. Central, 2017
24, Quentin Harris to Jalon Calhoun	N.C. A&T, 2019
24, Riley Leonard to Nicky Dalmolin	Virginia Tech, 2022
23, Buddy Luper to Howard Hartley	Richmond, 1946
23, Sonny Jurgensen to Buddy Bass	Virginia, 1956
23, Robert Brodhead to Ed Rushton	Virginia, 1956
23, Don Altman to Tee Moorman	South Carolina, 1960

23, Ben Bennett to Ron Frederick	Auburn, 1980
23, Ben Bennett to Ron Frederick	Virginia, 1980
	Manufand 1001
23, Ben Bennett to Cedric Jones	Maryland, 1981
23, Steve Slayden to Greg Flanagan	Ohio, 1986
23, Spence Fischer to Corey Thomas	N.C. State, 1994
23, Spence Fischer to Dominique Flemming	N.C. State, 1995
23, Bobby Campbell to Corey Thomas	Wake Forest, 1997
23, Sean Renfree to Jamison Crowder	
23, Daniel Jones to T.J. Rahming	Virginia, 2016
	VII gillia, 2010
23, Daniel Jones to Daniel Helm	Georgia Tech, 2016
23, Daniel Jones to Noah Gray	Virginia Tech, 2018
23, Quentin Harris to Noah Gray	Wake Forest, 2019
23, Chris Katrenick to Eli Pancol	Virginia, 2019
22, Scotty Glacken to Charles Drulis	Maryland, 1964
22, Hal Spears to Randy Cobb	Clemson, 1974
22, flat Spears to Railay Cobb	
22, Bob Corbett to Ed Kornberger	Florida, 1975
22, Ben Bennett to Chris Castor	N.C. State, 1980
22, Steve Slayden to Clarkston Hines	N.C. State, 1987
	rmy West Point, 1989
22, Spence Romine to Scottie Montgo	mery
	rmy West Point, 1997
22, Bobby Campbell to Richmond Flov	
22, Thaddeus Lewis to Tony Jackson	Vanderbilt, 2008
22, Sean Renfree to Cooper Helfet	FIU, 2011
22, Brandon Connette to Isaac Blaken	
22, Brandon Connette to Shaquille Po	well Miami, 2013
22, Anthony Boone to Isaac Blakeney	Syracuse, 2014
22, Daniel Jones to Aaron Young A	
22, T.J. Rahming to Davis Koppenhave	er Virginia, 2018
22, Daniel Jones to T.J. Rahming	Temple, 2018
22, Quentin Harris to Mataeo Durant	
	N.C. A&T, 2019
21, Ace Parker to B.O. Cornelius	Auburn, 1934
21, Frank Swiger to William Wartman	Georgia Tech, 1940
21, Sonny Jurgensen to Sonny Sorrell	South Carolina, 1955
21, Gil Garner to Charles Potts	Notre Dame, 1961
21, Ron Frederick to Brent Clinkscale	N.C. State, 1980
21, Steve Slayden to Gary Frederick	Clemson, 1984
21, Steve Slayden to Doug Green	Wake Forest, 1985
21, Steve Slayden to Doug Green	Wake Forest, 1986
21, Dave Brown to Stanley Dorsey	Northwestern, 1990
	Northwestern 1007
21, David Green to Scottie Montgomery	Northwestern, 1997
21, D. Bryant to Kyle Moore	Clemson, 2001
21, Mike Schneider to Andy Roland	The Citadel, 2004
21, Thaddeus Lewis to Austin Kelly	Richmond, 2009
21, Thaddeus Lewis to Donovan Varner	Wake Forest, 2009
21, Sean Renfree to Brandon Braxton	Army West Point, 2010
21, Sean Renfree to Conner Vernon	Boston College, 2011
	Doston Concyc, Lon
21, Anthony Boone to David Reeves	T ACM 2012
	Texas A&M, 2013
20, Ace Parker to John Johnston	Texas A&M, 2013
20, Ace Parker to John Johnston 20. Rill Murphy to Gordon Carver	Texas A&M, 2013 Georgia Tech, 1936
20, Bill Murphy to Gordon Carver	Texas A&M, 2013 Georgia Tech, 1936 N.C. Pre Flight, 1943
20, Bill Murphy to Gordon Carver 20, Billy Cox to Jack Friedlund	Texas A&M, 2013 Georgia Tech, 1936 N.C. Pre Flight, 1943 Georgia Tech, 1949
20, Bill Murphy to Gordon Carver 20, Billy Cox to Jack Friedlund 20, Todd Orvald to Charles Drulis	Texas A&M, 2013 Georgia Tech, 1936 N.C. Pre Flight, 1943
20, Bill Murphy to Gordon Carver 20, Billy Cox to Jack Friedlund 20, Todd Orvald to Charles Drulis	Texas A&M, 2013 Georgia Tech, 1936 N.C. Pre Flight, 1943 Georgia Tech, 1949 Illinois, 1965
20, Bill Murphy to Gordon Carver 20, Billy Cox to Jack Friedlund 20, Todd Orvald to Charles Drulis 20, Leo Hart to Steve Jones	Texas A&M, 2013 Georgia Tech, 1936 N.C. Pre Flight, 1943 Georgia Tech, 1949 Illinois, 1965 Clemson, 1970
20, Bill Murphy to Gordon Carver 20, Billy Cox to Jack Friedlund 20, Todd Orvald to Charles Drulis 20, Leo Hart to Steve Jones 20, Hal Spears to Randy Cobb	Texas A&M, 2013 Georgia Tech, 1936 N.C. Pre Flight, 1943 Georgia Tech, 1949 Illinois, 1965 Clemson, 1970 Virginia, 1974
20, Bill Murphy to Gordon Carver 20, Billy Cox to Jack Friedlund 20, Todd Orvald to Charles Drulis 20, Leo Hart to Steve Jones	Texas A&M, 2013 Georgia Tech, 1936 N.C. Pre Flight, 1943 Georgia Tech, 1949 Illinois, 1965 Clemson, 1970 Virginia, 1974 Georgia Tech, 1980
20, Bill Murphy to Gordon Carver 20, Billy Cox to Jack Friedlund 20, Todd Orvald to Charles Drulis 20, Leo Hart to Steve Jones 20, Hal Spears to Randy Cobb 20 Ben Bennett to Ron Frederick	Texas A&M, 2013 Georgia Tech, 1936 N.C. Pre Flight, 1943 Georgia Tech, 1949 Illinois, 1965 Clemson, 1970 Virginia, 1974 Georgia Tech, 1980
20, Bill Murphy to Gordon Carver 20, Billy Cox to Jack Friedlund 20, Todd Orvald to Charles Drulis 20, Leo Hart to Steve Jones 20, Hal Spears to Randy Cobb 20 Ben Bennett to Ron Frederick 20, Steve Slayden to Doug Green	Texas A&M, 2013 Georgia Tech, 1936 N.C. Pre Flight, 1943 Georgia Tech, 1949 Illinois, 1965 Clemson, 1970 Virginia, 1974 Georgia Tech, 1980 Maryland, 1985
20, Bill Murphy to Gordon Carver 20, Billy Cox to Jack Friedlund 20, Todd Orvald to Charles Drulis 20, Leo Hart to Steve Jones 20, Hal Spears to Randy Cobb 20 Ben Bennett to Ron Frederick 20, Steve Slayden to Doug Green 20, Steve Slayden to Doug Green	Texas A&M, 2013 Georgia Tech, 1936 N.C. Pre Flight, 1943 Georgia Tech, 1949 Illinois, 1965 Clemson, 1970 Virginia, 1974 Georgia Tech, 1980 Maryland, 1985 North Carolina, 1985
20, Bill Murphy to Gordon Carver 20, Billy Cox to Jack Friedlund 20, Todd Orvald to Charles Drulis 20, Leo Hart to Steve Jones 20, Hal Spears to Randy Cobb 20 Ben Bennett to Ron Frederick 20, Steve Slayden to Doug Green 20, Steve Slayden to Doug Green 20, Anthony Dilweg to Roger Boone	Texas A&M, 2013 Georgia Tech, 1936 N.C. Pre Flight, 1943 Georgia Tech, 1949 Illinois, 1965 Clemson, 1970 Virginia, 1974 Georgia Tech, 1980 Maryland, 1985 North Carolina, 1985 N.C. State, 1988
20, Bill Murphy to Gordon Carver 20, Billy Cox to Jack Friedlund 20, Todd Orvald to Charles Drulis 20, Leo Hart to Steve Jones 20, Hal Spears to Randy Cobb 20 Ben Bennett to Ron Frederick 20, Steve Slayden to Doug Green 20, Steve Slayden to Doug Green 20, Anthony Dilweg to Roger Boone	Texas A&M, 2013 Georgia Tech, 1936 N.C. Pre Flight, 1943 Georgia Tech, 1949 Illinois, 1965 Clemson, 1970 Virginia, 1974 Georgia Tech, 1980 Maryland, 1985 North Carolina, 1985 N.C. State, 1988
20, Bill Murphy to Gordon Carver 20, Billy Cox to Jack Friedlund 20, Todd Orvald to Charles Drulis 20, Leo Hart to Steve Jones 20, Hal Spears to Randy Cobb 20 Ben Bennett to Ron Frederick 20, Steve Slayden to Doug Green 20, Steve Slayden to Doug Green 20, Anthony Dilweg to Roger Boone 20, Dave Brown to Stanley Dorsey W	Texas A&M, 2013 Georgia Tech, 1936 N.C. Pre Flight, 1943 Georgia Tech, 1949 Illinois, 1965 Clemson, 1970 Virginia, 1974 Georgia Tech, 1980 Maryland, 1985 North Carolina, 1985 N.C. State, 1988
20, Bill Murphy to Gordon Carver 20, Billy Cox to Jack Friedlund 20, Todd Orvald to Charles Drulis 20, Leo Hart to Steve Jones 20, Hal Spears to Randy Cobb 20 Ben Bennett to Ron Frederick 20, Steve Slayden to Doug Green 20, Steve Slayden to Doug Green 20, Anthony Dilweg to Roger Boone 20, Dave Brown to Stanley Dorsey 20, Spence Fischer to Randy Cuthbert	Texas A&M, 2013 Georgia Tech, 1936 N.C. Pre Flight, 1943 Georgia Tech, 1949 Illinois, 1965 Clemson, 1970 Virginia, 1974 Georgia Tech, 1980 Maryland, 1985 North Carolina, 1985 N.C. State, 1988 Vestern Carolina, 1990 East Carolina, 1992
20, Bill Murphy to Gordon Carver 20, Billy Cox to Jack Friedlund 20, Todd Orvald to Charles Drulis 20, Leo Hart to Steve Jones 20, Hal Spears to Randy Cobb 20 Ben Bennett to Ron Frederick 20, Steve Slayden to Doug Green 20, Steve Slayden to Doug Green 20, Anthony Dilweg to Roger Boone 20, Dave Brown to Stanley Dorsey 20, Spence Fischer to Randy Cuthbert 20, Steve Prince to Bill Khayat	Texas A&M, 2013 Georgia Tech, 1936 N.C. Pre Flight, 1943 Georgia Tech, 1949 Illinois, 1965 Clemson, 1970 Virginia, 1974 Georgia Tech, 1980 Maryland, 1985 North Carolina, 1985 N.C. State, 1988 Vestern Carolina, 1990 East Carolina, 1992 North Carolina, 1992
20, Bill Murphy to Gordon Carver 20, Billy Cox to Jack Friedlund 20, Todd Orvald to Charles Drulis 20, Leo Hart to Steve Jones 20, Hal Spears to Randy Cobb 20 Ben Bennett to Ron Frederick 20, Steve Slayden to Doug Green 20, Steve Slayden to Doug Green 20, Anthony Dilweg to Roger Boone 20, Dave Brown to Stanley Dorsey 20, Spence Fischer to Randy Cuthbert 20, Steve Prince to Bill Khayat 20, Spence Fischer to John Farquhar	Texas A&M, 2013 Georgia Tech, 1936 N.C. Pre Flight, 1943 Georgia Tech, 1949 Illinois, 1965 Clemson, 1970 Virginia, 1974 Georgia Tech, 1980 Maryland, 1985 North Carolina, 1985 N.C. State, 1988 Vestern Carolina, 1992 North Carolina, 1992 North Carolina, 1992 North Carolina, 1992
20, Bill Murphy to Gordon Carver 20, Billy Cox to Jack Friedlund 20, Todd Orvald to Charles Drulis 20, Leo Hart to Steve Jones 20, Hal Spears to Randy Cobb 20 Ben Bennett to Ron Frederick 20, Steve Slayden to Doug Green 20, Steve Slayden to Doug Green 20, Anthony Dilweg to Roger Boone 20, Dave Brown to Stanley Dorsey 20, Spence Fischer to Randy Cuthbert 20, Steve Prince to Bill Khayat 20, Spence Fischer to John Farquhar	Texas A&M, 2013 Georgia Tech, 1936 N.C. Pre Flight, 1943 Georgia Tech, 1949 Illinois, 1965 Clemson, 1970 Virginia, 1974 Georgia Tech, 1980 Maryland, 1985 North Carolina, 1985 N.C. State, 1988 Jestern Carolina, 1990 East Carolina, 1992 North Carolina, 1992 North Carolina, 1992
20, Bill Murphy to Gordon Carver 20, Billy Cox to Jack Friedlund 20, Todd Orvald to Charles Drulis 20, Leo Hart to Steve Jones 20, Hal Spears to Randy Cobb 20 Ben Bennett to Ron Frederick 20, Steve Slayden to Doug Green 20, Steve Slayden to Doug Green 20, Anthony Dilweg to Roger Boone 20, Dave Brown to Stanley Dorsey 20, Spence Fischer to Randy Cuthbert 20, Steve Prince to Bill Khayat 20, Spence Fischer to John Farquhar 20, Spence Romine to Richmond Flow	Texas A&M, 2013 Georgia Tech, 1936 N.C. Pre Flight, 1943 Georgia Tech, 1949 Illinois, 1965 Clemson, 1970 Virginia, 1974 Georgia Tech, 1980 Maryland, 1985 North Carolina, 1985 N.C. State, 1988 Vestern Carolina, 1990 East Carolina, 1992 North Carolina, 1992 North Carolina, 1992 North Carolina, 1992 North Carolina, 1992
20, Bill Murphy to Gordon Carver 20, Billy Cox to Jack Friedlund 20, Todd Orvald to Charles Drulis 20, Leo Hart to Steve Jones 20, Hal Spears to Randy Cobb 20 Ben Bennett to Ron Frederick 20, Steve Slayden to Doug Green 20, Steve Slayden to Doug Green 20, Anthony Dilweg to Roger Boone 20, Dave Brown to Stanley Dorsey 20, Spence Fischer to Randy Cuthbert 20, Steve Prince to Bill Khayat 20, Spence Fischer to John Farquhar 20, Spence Romine to Richmond Flow 20, Ben Erdeljac to D. Bryant	Texas A&M, 2013 Georgia Tech, 1936 N.C. Pre Flight, 1943 Georgia Tech, 1949 Illinois, 1965 Clemson, 1970 Virginia, 1974 Georgia Tech, 1980 Maryland, 1985 North Carolina, 1985 N.C. State, 1988 Vestern Carolina, 1992 East Carolina, 1992 North Carolina, 1992 Navy, 1994 ers Navy, 1997 Maryland, 2000
20, Bill Murphy to Gordon Carver 20, Billy Cox to Jack Friedlund 20, Todd Orvald to Charles Drulis 20, Leo Hart to Steve Jones 20, Hal Spears to Randy Cobb 20 Ben Bennett to Ron Frederick 20, Steve Slayden to Doug Green 20, Steve Slayden to Doug Green 20, Anthony Dilweg to Roger Boone 20, Dave Brown to Stanley Dorsey 20, Spence Fischer to Randy Cuthbert 20, Steve Prince to Bill Khayat 20, Spence Fischer to John Farquhar 20, Spence Romine to Richmond Flow 20, Ben Erdeljac to D. Bryant 20, Darryl Scott to Chris Douglas	Texas A&M, 2013 Georgia Tech, 1936 N.C. Pre Flight, 1943 Georgia Tech, 1949 Illinois, 1965 Clemson, 1970 Virginia, 1974 Georgia Tech, 1980 Maryland, 1985 North Carolina, 1985 N.C. State, 1988 /estern Carolina, 1990 East Carolina, 1992 North Carolina, 1992 Maryland, 2000 Clemson, 2002
20, Bill Murphy to Gordon Carver 20, Billy Cox to Jack Friedlund 20, Todd Orvald to Charles Drulis 20, Leo Hart to Steve Jones 20, Hal Spears to Randy Cobb 20 Ben Bennett to Ron Frederick 20, Steve Slayden to Doug Green 20, Steve Slayden to Doug Green 20, Anthony Dilweg to Roger Boone 20, Dave Brown to Stanley Dorsey 20, Spence Fischer to Randy Cuthbert 20, Steve Prince to Bill Khayat 20, Spence Fischer to John Farquhar 20, Spence Romine to Richmond Flow 20, Ben Erdeljac to D. Bryant 20, Darryl Scott to Chris Douglas	Texas A&M, 2013 Georgia Tech, 1936 N.C. Pre Flight, 1943 Georgia Tech, 1949 Illinois, 1965 Clemson, 1970 Virginia, 1974 Georgia Tech, 1980 Maryland, 1985 North Carolina, 1985 N.C. State, 1988 /estern Carolina, 1990 East Carolina, 1992 North Carolina, 1992 Maryland, 2000 Clemson, 2002
20, Bill Murphy to Gordon Carver 20, Billy Cox to Jack Friedlund 20, Todd Orvald to Charles Drulis 20, Leo Hart to Steve Jones 20, Hal Spears to Randy Cobb 20 Ben Bennett to Ron Frederick 20, Steve Slayden to Doug Green 20, Steve Slayden to Doug Green 20, Anthony Dilweg to Roger Boone 20, Dave Brown to Stanley Dorsey 20, Spence Fischer to Randy Cuthbert 20, Steve Prince to Bill Khayat 20, Spence Fischer to John Farquhar 20, Spence Romine to Richmond Flow 20, Ben Erdeljac to D. Bryant 20, Darryl Scott to Chris Douglas 20, Thaddeus Lewis to Nick Stefanow	Texas A&M, 2013 Georgia Tech, 1936 N.C. Pre Flight, 1943 Georgia Tech, 1949 Illinois, 1965 Clemson, 1970 Virginia, 1974 Georgia Tech, 1980 Maryland, 1985 North Carolina, 1985 N.C. State, 1988 /estern Carolina, 1990 East Carolina, 1992 North Carolina, 1900 Clemson, 2000 North Carolina, 2000
20, Bill Murphy to Gordon Carver 20, Billy Cox to Jack Friedlund 20, Todd Orvald to Charles Drulis 20, Leo Hart to Steve Jones 20, Hal Spears to Randy Cobb 20 Ben Bennett to Ron Frederick 20, Steve Slayden to Doug Green 20, Steve Slayden to Doug Green 20, Anthony Dilweg to Roger Boone 20, Dave Brown to Stanley Dorsey 20, Spence Fischer to Randy Cuthbert 20, Steve Prince to Bill Khayat 20, Spence Fischer to John Farquhar 20, Spence Romine to Richmond Flow 20, Ben Erdeljac to D. Bryant 20, Darryl Scott to Chris Douglas 20, Thaddeus Lewis to Nick Stefanow 20, Thaddeus Lewis to Fon Riley	Texas A&M, 2013 Georgia Tech, 1936 N.C. Pre Flight, 1943 Georgia Tech, 1949 Illinois, 1965 Clemson, 1970 Virginia, 1974 Georgia Tech, 1980 Maryland, 1985 North Carolina, 1985 N.C. State, 1988 /estern Carolina, 1990 East Carolina, 1992 North Carolina, 1992 North Carolina, 1992 North Carolina, 1992 North Carolina, 1992 Clemson, 2002 North Carolina, 2000 Clemson, 2002 North Carolina, 2006 James Madison, 2008
20, Bill Murphy to Gordon Carver 20, Billy Cox to Jack Friedlund 20, Todd Orvald to Charles Drulis 20, Leo Hart to Steve Jones 20, Hal Spears to Randy Cobb 20 Ben Bennett to Ron Frederick 20, Steve Slayden to Doug Green 20, Steve Slayden to Doug Green 20, Anthony Dilweg to Roger Boone 20, Dave Brown to Stanley Dorsey 20, Spence Fischer to Randy Cuthbert 20, Steve Prince to Bill Khayat 20, Spence Fischer to John Farquhar 20, Spence Fischer to John Farquhar 20, Spence Romine to Richmond Flow 20, Ben Erdeljac to D. Bryant 20, Darryl Scott to Chris Douglas 20, Thaddeus Lewis to Nick Stefanow 20, Thaddeus Lewis to Fron Riley 20, Thaddeus Lewis to Clifford Harris	Texas A&M, 2013 Georgia Tech, 1936 N.C. Pre Flight, 1943 Georgia Tech, 1949 Illinois, 1965 Clemson, 1970 Virginia, 1974 Georgia Tech, 1980 Maryland, 1985 North Carolina, 1985 N.C. State, 1988 Vestern Carolina, 1990 East Carolina, 1992 North Carolina, 1992 North Carolina, 1992 Navy, 1994 ers Navy, 1994 ers Navy, 1997 Maryland, 2000 Clemson, 2002 North Carolina, 2006 James Madison, 2008 Wake Forest, 2008
20, Bill Murphy to Gordon Carver 20, Billy Cox to Jack Friedlund 20, Todd Orvald to Charles Drulis 20, Leo Hart to Steve Jones 20, Hal Spears to Randy Cobb 20 Ben Bennett to Ron Frederick 20, Steve Slayden to Doug Green 20, Steve Slayden to Doug Green 20, Anthony Dilweg to Roger Boone 20, Dave Brown to Stanley Dorsey 20, Spence Fischer to Randy Cuthbert 20, Steve Prince to Bill Khayat 20, Spence Fischer to John Farquhar 20, Spence Fischer to John Farquhar 20, Spence Romine to Richmond Flow 20, Ben Erdeljac to D. Bryant 20, Darryl Scott to Chris Douglas 20, Thaddeus Lewis to Nick Stefanow 20, Thaddeus Lewis to Fron Riley 20, Thaddeus Lewis to Clifford Harris	Texas A&M, 2013 Georgia Tech, 1936 N.C. Pre Flight, 1943 Georgia Tech, 1949 Illinois, 1965 Clemson, 1970 Virginia, 1974 Georgia Tech, 1980 Maryland, 1985 North Carolina, 1985 N.C. State, 1988 Vestern Carolina, 1990 East Carolina, 1992 North Carolina, 1992 North Carolina, 1992 Navy, 1994 ers Navy, 1994 ers Navy, 1997 Maryland, 2000 Clemson, 2002 North Carolina, 2006 James Madison, 2008 Wake Forest, 2008
20, Bill Murphy to Gordon Carver 20, Billy Cox to Jack Friedlund 20, Todd Orvald to Charles Drulis 20, Leo Hart to Steve Jones 20, Hal Spears to Randy Cobb 20 Ben Bennett to Ron Frederick 20, Steve Slayden to Doug Green 20, Steve Slayden to Doug Green 20, Anthony Dilweg to Roger Boone 20, Dave Brown to Stanley Dorsey 20, Spence Fischer to Randy Cuthbert 20, Steve Prince to Bill Khayat 20, Spence Fischer to John Farguhar 20, Spence Romine to Richmond Flow 20, Ben Erdeljac to D. Bryant 20, Darryl Scott to Chris Douglas 20, Thaddeus Lewis to Nick Stefanow 20, Thaddeus Lewis to Eron Riley 20, Thaddeus Lewis to Clifford Harris 20, Daniel Jones to Erich Schneider	Texas A&M, 2013 Georgia Tech, 1936 N.C. Pre Flight, 1943 Georgia Tech, 1949 Illinois, 1965 Clemson, 1970 Virginia, 1974 Georgia Tech, 1980 Maryland, 1985 North Carolina, 1985 N.C. State, 1988 Vestern Carolina, 1990 East Carolina, 1992 North Carolina, 1992 North Carolina, 1992 Navy, 1994 ers Navy, 1994 ers Navy, 1997 Maryland, 2000 Clemson, 2002 North Carolina, 2006 James Madison, 2008 Wake Forest, 2008 N.C. Central, 2016
20, Bill Murphy to Gordon Carver 20, Billy Cox to Jack Friedlund 20, Todd Orvald to Charles Drulis 20, Leo Hart to Steve Jones 20, Hal Spears to Randy Cobb 20 Ben Bennett to Ron Frederick 20, Steve Slayden to Doug Green 20, Steve Slayden to Doug Green 20, Anthony Dilweg to Roger Boone 20, Dave Brown to Stanley Dorsey 20, Spence Fischer to Randy Cuthbert 20, Steve Prince to Bill Khayat 20, Spence Fischer to John Farguhar 20, Spence Romine to Richmond Flow 20, Ben Erdeljac to D. Bryant 20, Darryl Scott to Chris Douglas 20, Thaddeus Lewis to Nick Stefanow 20, Thaddeus Lewis to Eron Riley 20, Thaddeus Lewis to Clifford Harris 20, Daniel Jones to Erich Schneider 20, Daniel Jones to Johnathan Lloyd	Texas A&M, 2013 Georgia Tech, 1936 N.C. Pre Flight, 1943 Georgia Tech, 1949 Illinois, 1965 Clemson, 1970 Virginia, 1974 Georgia Tech, 1980 Maryland, 1985 North Carolina, 1985 N.C. State, 1988 Vestern Carolina, 1992 North Carolina, 2006 Lemson, 2002 North Carolina, 2006 James Madison, 2008 Wake Forest, 2008 N.C. Central, 2016 Louisville, 2016
20, Bill Murphy to Gordon Carver 20, Billy Cox to Jack Friedlund 20, Todd Orvald to Charles Drulis 20, Leo Hart to Steve Jones 20, Hal Spears to Randy Cobb 20 Ben Bennett to Ron Frederick 20, Steve Slayden to Doug Green 20, Steve Slayden to Doug Green 20, Anthony Dilweg to Roger Boone 20, Dave Brown to Stanley Dorsey 20, Spence Fischer to Randy Cuthbert 20, Steve Prince to Bill Khayat 20, Spence Fischer to John Farquhar 20, Spence Romine to Richmond Flow 20, Ben Erdeljac to D. Bryant 20, Darryl Scott to Chris Douglas 20, Thaddeus Lewis to Nick Stefanow 20, Thaddeus Lewis to Eron Riley 20, Tandel Jones to Erich Schneider 20, Daniel Jones to Johnathan Lloyd 20, Riley Leonard to Sahmir Hagans	Texas A&M, 2013 Georgia Tech, 1936 N.C. Pre Flight, 1943 Georgia Tech, 1949 Illinois, 1965 Clemson, 1970 Virginia, 1974 Georgia Tech, 1980 Maryland, 1985 North Carolina, 1985 N.C. State, 1988 Vestern Carolina, 1992 North Carolina, 1992 North Carolina, 1992 North Carolina, 1992 North Carolina, 1992 Octemson, 2002 North Carolina, 2006 James Madison, 2008 Wake Forest, 2008 N.C. Central, 2016 Louisville, 2016 North Carolina, 2022
20, Bill Murphy to Gordon Carver 20, Billy Cox to Jack Friedlund 20, Todd Orvald to Charles Drulis 20, Leo Hart to Steve Jones 20, Hal Spears to Randy Cobb 20 Ben Bennett to Ron Frederick 20, Steve Slayden to Doug Green 20, Steve Slayden to Doug Green 20, Anthony Dilweg to Roger Boone 20, Dave Brown to Stanley Dorsey 20, Spence Fischer to Randy Cuthbert 20, Steve Prince to Bill Khayat 20, Spence Fischer to John Farguhar 20, Spence Romine to Richmond Flow 20, Ben Erdeljac to D. Bryant 20, Darryl Scott to Chris Douglas 20, Thaddeus Lewis to Nick Stefanow 20, Thaddeus Lewis to Eron Riley 20, Thaddeus Lewis to Clifford Harris 20, Daniel Jones to Erich Schneider 20, Daniel Jones to Johnathan Lloyd	Texas A&M, 2013 Georgia Tech, 1936 N.C. Pre Flight, 1943 Georgia Tech, 1949 Illinois, 1965 Clemson, 1970 Virginia, 1974 Georgia Tech, 1980 Maryland, 1985 North Carolina, 1985 N.C. State, 1988 Vestern Carolina, 1992 North Carolina, 1992 North Carolina, 1992 North Carolina, 1992 North Carolina, 1992 Octemson, 2002 North Carolina, 2006 James Madison, 2008 Wake Forest, 2008 N.C. Central, 2016 Louisville, 2016 North Carolina, 2022
20, Bill Murphy to Gordon Carver 20, Billy Cox to Jack Friedlund 20, Todd Orvald to Charles Drulis 20, Leo Hart to Steve Jones 20, Hal Spears to Randy Cobb 20 Ben Bennett to Ron Frederick 20, Steve Slayden to Doug Green 20, Steve Slayden to Doug Green 20, Anthony Dilweg to Roger Boone 20, Dave Brown to Stanley Dorsey 20, Spence Fischer to Randy Cuthbert 20, Steve Prince to Bill Khayat 20, Spence Fischer to John Farquhar 20, Spence Romine to Richmond Flow 20, Ben Erdeljac to D. Bryant 20, Darryl Scott to Chris Douglas 20, Thaddeus Lewis to Nick Stefanow 20, Thaddeus Lewis to Eron Riley 20, Tandel Jones to Erich Schneider 20, Daniel Jones to Johnathan Lloyd 20, Riley Leonard to Sahmir Hagans	Texas A&M, 2013 Georgia Tech, 1936 N.C. Pre Flight, 1943 Georgia Tech, 1949 Illinois, 1965 Clemson, 1970 Virginia, 1974 Georgia Tech, 1980 Maryland, 1985 North Carolina, 1985 N.C. State, 1988 Vestern Carolina, 1992 North Carolina, 2006 Lemson, 2002 North Carolina, 2006 James Madison, 2008 Wake Forest, 2008 N.C. Central, 2016 Louisville, 2016

RUSHING RECORDS

Most	Duching	Varde	Quarter
MOST	Kusning	rarus,	u uarter

1.	Mataeo Durant (4th)	130 vs. Charlotte, 2021
2.	Daniel Jones (2nd)	115 vs. North Carolina, 2018
3.	Robert Baldwin (1st)	103 vs. Georgia Tech, 1994
4.	Steve Jones (1st)	99 vs. Virginia, 1972
5.	Deon Jackson (1st)	94 vs. Syracuse, 2020
	Mataeo Durant (2nd)	94 vs. Charlotte, 2021
7.	Mike Grayson (2nd)	93 vs. Wake Forest, 1981

Most Rushing Yards, Half

Steve Jones (1st)	175 vs. Virginia, 1972
Shaun Wilson (2nd)	164 vs. Kansas, 2014
Mike Grayson (2nd)	153 vs. Wake Forest, 1981
Robert Baldwin (1st)	141 vs. Georgia Tech, 1994
Mataeo Durant (2nd)	138 vs. Charlotte, 2021
Mike Grayson (2nd)	131 vs. Wake Forest, 1983
Chris Douglas (2nd)	130 vs. Georgia Tech, 2003
	Shaun Wilson (2nd) Mike Grayson (2nd) Robert Baldwin (1st) Mataeo Durant (2nd) Mike Grayson (2nd)

Most Rushing Yards, Game

.,		- Callio
1.	Mataeo Durant	255 vs. Charlotte, 2021
2.	Shaun Wilson	245 vs. Kansas, 2014
3.	Robert Baldwin	238 vs. Maryland, 1994
2. 3. 4. 5. 6. 7.	Randy Cuthbert	234 vs. Georgia Tech, 1989
5.	Chris Douglas	218 vs. Georgia Tech, 2003
6.	George Clark	214 vs. Wake Forest, 1945
7.	Steve Jones	204 vs. Florida, 1971
8.	Steve Jones	201 vs. Wake Forest, 1972
	Roger Boone	201 vs. Northwestern, 1989
10.	Larry Martinez	199 vs. South Carolina, 1974
11.	Steve Jones	188 vs. Wake Forest, 1972
	Mike Grayson	188 vs. Wake Forest, 1981
13.	Tony Benjamin	186 vs. Wake Forest, 1973
	Daniel Jones	186 vs. North Carolina, 2018
15.	Ernie Jackson	181 vs. Navy, 1971
	Tony Benjamin	181 vs. Georgia Tech, 1973
17.	Robert O'Mara	180 vs. Virginia Tech, 1938
18.	Shaun Wilson	176 vs. Baylor, 2017
19.	George McAfee	174 vs. Wake Forest, 1937
20.	Mike Grayson	173 vs. Georgia Tech, 1982
21.	Steve Jones	171 vs. Clemson, 1970
	Art Gore	171 vs. North Carolina, 1974

Most Rushing Yards, Season

Mataoo Durant	2021	1,241
		1,236
		1,187
		1,138
		1,033
		1,031
		979
		884
		861
		854
		847
		841
		836
		833
Shaun Wilson	2017	818
Mataeo Durant	2020	817
Thomas Sirk	2015	803
B.J. Hill	1998	798
Mike Grayson	1983	785
Mike Dunn	1976	757
Bob Pascal	1955	750
Mike Grayson	1981	744
Art Gore	1976	742
Laymarr Marshall	1995	708
Robert O'Mara	1938	703
Brittain Brown	2017	701
		699
	1982	693
	1968	690
		682
		677
	1975	674
		658
		651
Ace Parker	1936	647
	Thomas Sirk B.J. Hill Mike Grayson Mike Dunn Bob Pascal Mike Grayson Art Gore Laymarr Marshall Robert O'Mara Brittain Brown Riley Leonard Mike Grayson Phil Asack Deon Jackson Julius Grantham Tony Benjamin Jay Calabrese Josh Snead	Steve Jones 1972 Robert Baldwin 1994 Chris Douglas 2003 Randy Cuthbert 1989 Randy Cuthbert 1992 Alex Wade 2002 Ace Parker 1935 Steve Jones 1971 Steve Jones 1970 Deon Jackson 2018 Chris Douglas 2001 Roger Boone 1988 Wray Carlton 1957 Shaun Wilson 2017 Mataeo Durant 2020 Thomas Sirk 2015 B.J. Hill 1998 Mike Grayson 1983 Mike Dunn 1976 Bob Pascal 1955 Mike Grayson 1981 Art Gore 1976 Laymarr Marshall 1995 Robert O'Mara 1938 Brittain Brown 2017 Riley Leonard 2022 Mike Grayson 1982 Phil Asack 1968 Deon Jackson 2020

Mo	Most Rushing Yards Per Game, Season		
1.	Steve Jones (861-7)	1971	123.00
2.	Steve Jones (1,236-11)	1972	112.36
3.	Robert Baldwin (1,187-11)	1994	107.91
4.	Mataeo Durant (1,241-12)	2021	103.42
5.	Chris Douglas (1,138-12)	2003	94.83
6.	Randy Cuthbert (1.031-11)	1992	93.73

Most Rushing Yards, Career

1.	Chris Douglas	2000-03	3,122
2.	Steve Jones	1970-72	2,951
3.	Randy Cuthbert	1988-92	2,781
4.	Mataeo Durant	2018-21	2,562
5.	Shaun Wilson	2014-17	2,463
6.	Mike Grayson	1980-83	2,441
7.	Deon Jackson	2017-20	2,267
8.	Tony Benjamin	1973-76	2,251
9.	Jela Duncan	2012-16	2,025
10.	Julius Grantham	1982-86	1,989
11.	Mike Dunn	1975-78	1,939
12.	Roger Boone	1986-89	1,900
13.	Ace Parker	1934-36	1,856
14.	Robert Baldwin	1991-94	1,848
15.	Jay Calabrese	1965-67	1,801
16.	Tom Davis	1941-44	1,775
17.	Wray Carlton	1956-58	1,774
18.	Josh Snead	2010-14	1,769
19.	Shaquille Powell	2012-15	1,597
20.	Eric Tipton	1936-38	1,586
21.	Letavious Wilks	1996-99	1,555
22.	Alex Wade	2000-03	1,546
23.	Art Gore	1973-76	1,530
24.	Bob Pascal	1953-55	1,523
25.	Laymarr Marshall	1994-97	1,473
26.	Red Smith	1951-53	1,471
27.	Greg Boone	1979-82	1,435
28.	George Dutrow	1956-58	1,407
29.	Elmore Hackney	1935-37	1,359
30.	Robert O'Mara	1936-38	1,356

Most Rushing Yards Per Game, Career

1.	Steve Jones (2,951-28)	1970-72	105.39
2.	Chris Douglas (3,122-45)	2000-03	69.38
3	Randy Cuthhert (2 781-43)	1988-92	64 67

Highest Average Per Rushing Attempt, Game (15)

1.	George Clark (17-214)	12.59 vs. Wake Forest, 1945
2.	Daniel Jones (15-186)	12.40 vs. North Carolina, 2018
3.	Mike Grayson (17-188)	11.06 vs. Wake Forest, 1981
4.	Ernie Jackson (17-181)	10.65 vs. Navy, 1971
5.	Shaun Wilson (18-176)	9.77 vs. Baylor, 2017
6.	Jay Calabrese (15-140)	9.33 vs. S. Carolina, 1965
7.	Robert O'Mara (20-180)	9.00 vs. Virginia Tech, 1938
	Tony Benjamin (16-144)	9.00 vs. Clemson, 1973
9.	Mike Dunn (19-168)	8.84 vs. Georgia Tech, 1976
10.	Mataeo Durant (29-255)	8.79 at Charlotte, 2021
11.	George Clark (16-140)	8.75 vs. Georgia Tech, 1944
12.	Roger Boone (24-201)	8.38 vs. Northwestern, 1989

Highest Avg. Per Rushing Attempt, Season (75)

1	Shaun Wilson (78-598)	2014	7.67
2.	Ace Parker (119-884)	1935	7.43
3.	Buddy Luper (76-520)	1943	6.84
4.	Mataeo Durant (120-817)	2020	6.81
5.	Jasper Davis (90-591)	1940	6.57
6.	Jaquez Moore (79-508)	2022	6.43
7.	Greg Boone (80-502)	1981	6.28
8.	George McAfee (96-596)	1939	6.21
9.	Josh Snead (107-651)	2013	6.08
10.	George Clark (89-528)	1944	5.93
<u>11.</u>	Ace Parker (111-647)	1936	5.83
12.	Elmore Hackney (85-490)	1937	5.77

High	est Avg. Per Rushing	Attempt, Career	(200)
1.	Red Smith (243-1,471)	1951-53	6.05
2.	Ace Parker (316-1,856)	1934-36	5.87
3.	Elmore Hackney (232-1,359)	1935-37	5.86
4.	Jela Duncan (377-2,025)	2012-16	5.37
5.	Josh Snead (332-1,769)	2010-14	5.33
6.	Mataeo Durant (489-2,562)	2018-21	5.24
7.	Shaun Wilson (475-2,463)	2014-17	5.19
8.	Brittain Brown (222-1,126)	2017-19	5.07
9.	Greg Boone (286-1,435)	1979-82	5.02
10.	Bob Pascal (307-1,523)	1953-55	4.961
11.	Thomas Sirk (210-1,041)	2014-16	4.957
12.	Art Gore (315-1,530)	1973-76	4.86
13.	Randy Cuthbert (577-2,781)	1988-92	4.82
14.	Jack Alexander (232-1,110)	1933-35	4.78
15.	George Dutrow (301-1,407)	1956-58	4.674
16.	Buddy Luper (215-1,004)	1942-46	4.669
17.	Wray Carlton (381-1,774)	1956-58	4.656
18.	Mike Barney (287-1,320)	1974-77	4.60
19.	Roger Boone (415-1,900)	1986-89	4.578
20.	Shaquille Powell (349-1,597)	2012-15	4.576

Most Rushing Attempts, Quarter

1.	Mike Grayson (4th)	18 vs. Wake Forest, 1983
2.	Steve Jones (1st)	17 vs. Florida, 1971
	Robert Baldwin (3rd)	17 vs. Georgia Tech, 1994
4.	Art Bosetti (4th)	16 vs. South Carolina, 1970

Most Rushing Attempts, Half

1.	Mike Grayson (2nd)	31 vs. Wake Forest, 1983
2.	Art Bosetti (2nd)	28 vs. South Carolina, 1970
3.	Steve Jones (1st)	26 vs. Florida, 1971
4.	Steve Jones (1st)	24 vs. Virginia, 1972
	Robert Baldwin (2nd)	24 vs. Georgia Tech, 1994

Most Rushing Attempts, Game

1.	Mataeo Durant	43 vs. Georgia Tech, 2021
2.	Art Bosetti	42 vs. South Carolina, 1970
3.	Tony Benjamin	41 vs. Wake Forest, 1973
	Robert Baldwin	41 vs. Georgia Tech, 1994
5.	Phil Asack	40 vs. Georgia Tech, 1968
	Steve Jones	40 vs. Florida, 1971
7.	Mike Grayson	39 vs. Wake Forest, 1983
8.	Steve Jones	38 vs. Clemson, 1970
	Steve Jones	38 vs. Georgia Tech, 1972
	Randy Cuthbert	38 vs. Maryland, 1989

Most Rushing Attempts, Season

<u>1. </u>	Steve Jones	1972	287
2.	Robert Baldwin	1994	276
3.	Mataeo Durant	2021	255
4.	Chris Douglas	2003	236
5.	Randy Cuthbert	1992	227
6.	Chris Douglas	2001	218
7.	Steve Jones	1970	203
8.	Alex Wade	2002	201
9.	Steve Jones	1971	193
10.	B.J. Hill	1998	192

Most Rushing Attempts, Career

1	Chris Douglas	2000-03	695
2.	Steve Jones	1970-72	683
3.	Randy Cuthbert	1988-92	577
4.	Mike Grayson	1980-83	574
5.	Mike Dunn	1975-78	565
6.	Deon Jackson	2017-20	526
7.	Tony Benjamin	1973-76	503
8.	Mataeo Durant	2018-21	489
9.	Julius Grantham	1982-86	475
	Shaun Wilson	2014-17	475

Most Rushing Touchdowns, Game

1.	Winston Siegfried	4 vs. N.C. State, 1941
	Tom Davis	4 vs. N.C. State, 1942
	Tony Benjamin	4 vs. Wake Forest, 1975
	Mike Dunn	4 vs. North Carolina, 1976
	Robert Baldwin	4 vs. Maryland, 1994
	Justin Boyle	4 vs. Vanderbilt, 2006
	Brandon Connette	4 vs. Miami, 2013
	Gunnar Holmberg	4 vs. Kansas, 2021
_	45 111 0 1 1 011 1	

9. 15 with 3; last Riley Leonard

3 vs. Miami, 2022

Most Rushing Touchdowns, Season

1.	Winston Siegfried	1941	14
	Brandon Connette	2013	14
3.	Laymarr Marshall	1994	13
	Riley Leonard	2022	13
5.	Mike Dunn	1976	12
	Robert Baldwin	1994	12
7.	Robert Cox	1933	11
8.	Ace Parker	1935	10
	Billy Cox	1949	10
	Jay Calabrese	1966	10
	Randy Cuthbert	1989	10
12.	Tom Davis	1942	9
	Bob Pascal	1954	9
	Jay Calabrese	1965	9
	Justin Boyle	2005	9
	Mataeo Durant	2021	9

Most Rushing Touchdowns, Career

1.	Brandon Connette	2010-13	31
2.	Tom Davis	1941-44	28
3.	Jay Calabrese	1965-67	24
4.	Mike Dunn	1975-78	22
5. 6.	Chris Douglas	2000-03	21
6.	Steve Jones	1970-72	20
	Randy Cuthbert	1988-92	20
	Robert Baldwin	1991-94	20
9.	Ace Parker	1934-36	19
	George Clark	1944-47	19
	Bob Pascal	1953-55	19
	Laymarr Marshall	1994-97	19
13.	Shaun Wilson	2014-17	18
	Deon Jackson	2017-20	18
	Mataeo Durant	2018-21	18
16.	Eric Tipton	1936-38	17
	Wray Carlton	1956-58	17
	Mike Grayson	1980-83	17
	Justin Boyle	2004-07	17
	Jela Duncan	2012-16	17
	Daniel Jones	2016-18	17
22.	Elmore Hackney	1935-37	16
	Red Smith	1951-53	16
	Anthony Boone	2011-14	16
	Thomas Sirk	2014-16	16
26.	Robert Cox	1932-33	15
	Robert O'Mara	1936-38	15
	Billy Cox	1948-50	15
	Mike Curtis	1962-64	15
	Tony Benjamin	1973-76	15
	Roger Boone	1986-89	15
	Riley Leonard	2021-pres.	15

Most 20+ Yard Rushing Touchdowns, Game

1.	Shaun Wilson (69, 68 & 45)	3 vs. Kansas, 2014
2.	Ace Parker (55 & 40)	2 vs. South Carolina, 1935
	George McAfee (60 & 30)	2 vs. Syracuse, 1939
	Tom Davis (54 & 37)	2 vs. Wake Forest, 1944
	George Clark (69 & 60)	2 vs. Wake Forest, 1945
	George Clark (65 & 47)	2 vs. South Carolina, 1945
	Billy Cox (45 & 31)	2 vs. Virginia Tech, 1949
	Billy Cox (35 & 21)	2 vs. Richmond, 1949
	Herbert Field (23 & 20)	2 vs. N.C. State, 1952
	Jay Wilkinson (68 & 67)	2 vs. Clemson, 1963
	Jay Wilkinson (65 & 64)	2 vs. Virginia, 1963
	Bob Zwirko (35 & 20)	2 vs. N.C. State, 1969
	Shaun Wilson (65 & 50)	2 vs. Baylor, 2017
	Mataeo Durant (59 & 53)	2 at Charlotte, 2021

Most 20+ Yard Rushing Touchdowns, Season

1.	Ace Parker	1935	6
	Billy Cox	1949	6
3.	George Clark	1945	5
4.	Jay Wilkinson	1963	4
	Mataeo Durant	2021	4
6.	Jule Ward	1935	3
	Elmore Hackney	1937	3
	George McAfee	1939	3
	George Clark	1944	3
	Chris Douglas	2000	3
	Desmond Scott	2010	3
	Shaun Wilson	2014	3
	Jela Duncan	2015	3
	Mataeo Durant	2020	3
	Riley Leonard	2022	3

Most 20+ Yard Rushing Touchdowns, Career

1.	George Clark	1944-47	8
	Billy Cox	1948-50	8
3.	Ace Parker	1934-36	7
	Shaun Wilson	2014-17	7
	Mataeo Durant	2018-21	7
6.	Elmore Hackney	1935-37	5
	Chris Douglas	2000-03	5
	Desmond Scott	2009-12	5
9.	Eight Times, last		4
	Deon Jackson	2017-20	4

Most 50+ Yard Rushing Touchdowns, Game

1.	George Clark (69 & 60)	2 vs. Wake Forest, 1945
	Jay Wilkinson (68 & 67)	2 vs. Clemson, 1963
	Jay Wilkinson (65 & 64)	2 vs. Virginia, 1963
	Shaun Wilson (69 & 68)	2 vs. Kansas, 2014
	Shaun Wilson (65 & 50)	2 vs. Baylor, 2017
	Mataeo Durant (59 & 53)	2 at Charlotte, 2021

Most 50+ Yard Rushing Touchdowns, Season

1.	Jay Wilkinson	1963	4
2.	Jule Ward	1935	3
	George Clark	1945	3
	Mataeo Durant	2021	3
	Riley Leonard	2022	3
6.	Ace Parker	1935	2
	Elmore Hackney	1937	2
	Billy Cox	1948	2
	Shaun Wilson	2014	2
	Thomas Sirk	2015	2
	Shaun Wilson	2015	2
	Shaun Wilson	2017	2

Most 50+ Yard Rushing Touchdowns, Career

1.	Shaun Wilson	2014-17	6
2.	George Clark	1944-47	4
	Jay Wilkinson	1961-63	4
4.	Jule Ward	1933-35	3
	Ace Parker	1934-36	3
	Elmore Hackney	1935-37	3
	Buddy Mulligan	1946-47	3
	Billy Cox	1948-50	3
	Riley Leonard	2021-pres.	3

Most 100-Yard Rushing Games, Season

1.	Steve Jones	1972	6
	Randy Cuthbert	1989	6
	Alex Wade	2002	6
	Chris Douglas	2003	6
	Mataeo Durant	2021	6
6.	Randy Cuthbert	1992	5
	Robert Baldwin	1994	5
8.	Wray Carlton	1957	4
	Steve Jones	1971	4
	Art Gore	1974	4
	Art Gore	1976	4
	Mike Dunn	1976	4
	Mataeo Durant	2020	4

Most Consecutive Games, 100+ Rushing Yards

111036	conscounte cumes, root mushing runus	
1.	Randy Cuthbert	6
	(Army West Point, Maryland, Georgia Tech, Wake Forest, N.C. State &	
	North Carolina, 1989)	
2.	Mataeo Durant	4
	(Northwestern, Kansas, North Carolina, Georgia Tech 2021)	
3.	Steve Jones	3
	(Florida, South Carolina & Virginia, 1971)	
	Steve Jones	3
	(Stanford, Virginia & N.C. State, 1972)	
	Steve Jones	3
	(Navy, Georgia Tech & Wake Forest, 1972)	
	Alex Wade	3
	(Northwestern, Florida State & Navy, 2002)	
	Chris Douglas	3
	(N.C. State, Tennessee & Georgia Tech, 2003)	

Most 100-Yard Rushing Games, Career

.,		annos, varour	
1.	Steve Jones	1970-72	13
2.	Randy Cuthbert	1988-92	11
3.	Mike Grayson	1980-83	10
	Chris Douglas	2000-03	10
	Mataeo Durant	2018-21	10
6.	Art Gore	1973-76	8
7.	Eric Tipton	1936-38	6
	Tony Benjamin	1973-76	6
	Mike Dunn	1975-78	6
	Roger Boone	1986-89	6
	Alex Wade	2000-03	6

Two Players, 100+ Rushing Yards, Game

1.	Syracuse, 1938 Robert O'Mara (21-109) & Eric Tipton (23-102)
2.	N.C. State, 1943 Jim Miller (7-110) & Buddy Luper (6-109)
3.	Alabama, 1944 George Clark (14-123) & Tom Davis (27-101)
4.	Virginia Tech, 1951 Charlie Smith (10-124) & Herbert Field (11-121)
5.	S. Carolina, 1974 Larry Martinez (36-199) & Mike Bomgardner (21-109)
6.	Army West Point, 1975 Mike Barney (25-113) & Tony Benjamin (11-109)
7.	Virginia, 1976 Mike Dunn (14-118) & Tony Benjamin (18-100)
8.	N.C. State, 1976 Mike Dunn (21-152) & Art Gore (15-107)
9.	North Carolina, 1976 Mike Dunn (17-130) & Art Gore (20-107)
10.	Wake Forest, 1981
	Mike Grayson (17-188), Joel Blunk (20-110) & Greg Boone (16-101)
11.	North Carolina, 1982 Mike Grayson (21-118) & Greg Boone (14-105)
12.	Indiana, 2015
	Thomas Sirk (20-155), Jela Duncan (13-109) & Shaun Wilson (9-103)
11.	Syracuse, 2020 Deon Jackson (30-169) & Mataeo Durant (23-163)
12.	Charlotte, 2020 Mataeo Durant (12-104) & Deon Jackson (10-101)

Three Players, 100+ Rushing Yards, Game

Wake Forest, 1981
 Mike Grayson (17-188), Joel Blunk (20-110) &
 Greg Boone (16-101)
 Indiana, 2015

2. Indiana, 2015 Thomas Sirk (20-155), Jela Duncan (13-109) & Shaun Wilson (9-103)

Two Players, 150+ Rushing Yards, Game

1. Syracuse, 2020

Deon Jackson (30-169) & Mataeo Durant (23-163)

Two	Players, 500+ Rushing Yards, Season	
1.	Robert O'Mara (703) & Eric Tipton (577)	1938
2.	Tom Davis (569) & Steve Lach (532)	1941
3.	Bob Pascal (561) & Bryant Aldridge (504)	1954
3. 4.	Wray Carlton (833) & George Dutrow (625)	1957
5.	Jay Calabrese (563) & Frank Ryan (525)	1967
6.	Mike Dunn (757) & Art Gore (742)	1976
7.	Stanley Broadie (579) & Mike Dunn (576)	1977
8.	Mike Grayson (744) & Greg Boone (502)	1981
9.	Mike Grayson (785) & Julius Grantham (556)	1983
10.	Randy Cuthbert (1,023) & Roger Boone (514)	1989
11.	Alex Wade (979) & Chris Douglas (640)	2002
12.	Josh Snead (651) & Jela Duncan (562)	2013
13.	Shaquille Powell (618) & Shaun Wilson (598)	2014
14.	Thomas Sirk (803) & Shaquille Powell (542)	2015
15.	Shaun Wilson (818), Brittain Brown (701)	
	& Daniel Jones (518)	2017
16.	Deon Jackson (641) & Quentin Harris (510)	2019
17.	Mataeo Durant (817) & Deon Jackson (682)	2020
18.	Riley Leonard (699), Jordan Waters (566)	
	& Jaquez Moore (508)	2022
Th-	an Diayona EOO I Dunking Vanda Canaa	_

Three Players, 500+ Rushing Yards, Season

1.	Shaun Wilson (818), Brittain Brown (701)	
	& Daniel Jones (518)	2017
2.	Riley Leonard (699), Jordan Waters (566)	
	& Jaquez Moore (508)	2022

Four Players, 400+ Rushing Yards, Season

1. Riley Leonard (699), Jordan Waters (566)
Jaquez Moore (508) & Jaylen Coleman (480) 2022

Two Players, 5+ Rushing TDs, Season

Two	Players, 5+ Rushing TDs, Season	
1.	Ace Parker (6), Harwood Smith (6) &	
	Eric Tipton (6)	1936
2.	Robert O'Mara (7), Eric Tipton (7) &	
	Elmore Hackney (7)	1937
3.	Roger Robinson (7) & George McAfee (5)	1939
4.	Winston Siegfried (14), Steve Lach (8) &	
	Tom Davis (7)	1941
5.	Tom Davis (8) & George Clark (6)	1944
6.	Billy Cox (10) & John Mounie (9)	1949
7.	Charlie Smith (7) & Herbert Field (6)	1951
8.	Charlie Smith (6) & Red Smith (5)	1952
9.	Bob Pascal (10) & Bryant Aldridge (5)	1954
10.	Dean Wright (5) & Dave Burch (5)	1960
11.	Mike Curtis (8) & James Futrell (6)	1962
12.	Steve Jones (6) & Ernie Jackson (5)	1971
13.	Larry Martinez (7) & Tony Benjamin (5)	1974
14.	Tony Benjamin (6) & Larry Martinez (6)	1975
15.	Mike Dunn (12) & Art Gore (7)	1976
16.	Mike Dunn (7) & Stanley Broadie (5)	1977
17.	Joel Blunk (7) & Mike Grayson (5)	1982
18.	Mike Grayson (8) & Julius Grantham (5)	1983
19.	Robert Baldwin (7) & Randy Cuthbert (6)	1992
20.	Laymarr Marshall (13) & Charles London (5)	1995
21.	Chris Douglas (6) & Cedric Dargan (5)	2003
22.	Brandon Connette (14) & Anthony Boone (5)	2013
23.	Thomas Sirk (8), Anthony Boone (5) &	
	Shaun Wilson (5)	2014
24.	Thomas Sirk (8) & Parker Boehme (5)	2015
25.	Daniel Jones (7) & Jela Duncan (6)	2016
26.	Brittain Brown (7), Daniel Jones (7) &	
	Shaun Wilson (6)	2017
27.	Deon Jackson (7) & Quentin Harris (5)	2018
28.	Quentin Harris (7) & Deon Jackson (6)	2019
29.	Mataeo Durant (8) & Deon Jackson (5)	2020
30.	Mataeo Durant (9) & Gunnar Holmberg (6)	2021
31.	Riley Leonard (13), Jordan Waters (8)	
	& Jaquez Moore (5)	2022

Three Players, 5+ Rushing TDs, Season

ı.	Ace Parker (6), Harwood Smith (6) &	
	Eric Tipton (6)	1936
2.	Robert O'Mara (7), Eric Tipton (7) &	
	Elmore Hackney (7)	1937
3.	Winston Siegfried (14), Steve Lach (8) &	
	Tom Davis (7)	1941
4.	Thomas Sirk (8), Anthony Boone (5) &	
	Shaun Wilson (5)	2014
5.	Brittain Brown (7), Daniel Jones (7) &	
	Shaun Wilson (6)	2017
6.	Riley Leonard (13), Jordan Waters (8)	
	& Jaquez Moore (5)	2022

Four Players, 4+ Rushing TDs, Season

1. Riley Leonard (13), Jordan Waters (8),
Jaquez Moore (5) & Jaylen Coleman (4) 2022

Most Rushing Yards By A QB, Game

		,
1.	Daniel Jones	186 vs. North Carolina, 2018
2.	Mike Dunn	168 vs. Georgia Tech, 1976
3.	Thomas Sirk	155 vs. Indiana, 2015
4.	Mike Dunn	152 vs. N.C. State, 1976
5.	Ace Parker	142 vs. South Carolina, 1935
6.	Ace Parker	140 vs. Wake Forest, 1935
7.	Mike Dunn	130 vs. North Carolina, 1976
	Riley Leonard	130 vs. North Carolina, 2022
9.	Elmore Hackney	123 vs. Tennessee, 1935
10.	Mike Dunn	122 vs. Clemson, 1977
11.	Stanley Driskell	119 vs. East Carolina, 1979
12.	Mike Dunn	118 vs. Virginia, 1976
13.	Mark Johnson	114 vs. Maryland, 1972
14.	Thomas Sirk	109 vs. Virginia Tech, 2015
15.	Elmore Hackney	108 vs. Clemson, 1935
	Daniel Jones	108 vs. Northwestern, 2017
17.	Quentin Harris	107 vs. Middle Tennessee St., 2019
18.	Mike Dunn	105 vs. N.C. State, 1977
19.	Larry Davis	103 vs. Navy, 1966
20.	Brandon Connette	101 vs. Pittsburgh, 2013

Most Rushing Yards By A QB, Season

1.	Ace Parker	1935	889
2.	Thomas Sirk	2015	803
3.	Mike Dunn	1976	757
4.	Riley Leonard	2022	699
5.	Mike Dunn	1977	576
6.	Elmore Hackney	1935	521
7.	Daniel Jones	2017	518
8.	Quentin Harris	2019	510
9.	Elmore Hackney	1937	490
10.	Daniel Jones	2016	486
11.	Mark Johnson	1972	462
12.	Mike Dunn	1975	413

Most Rushing Yards By A QB, Career

1.	Mike Dunn	1975-78	1,939
2.	Elmore Hackney	1935-37	1,359
3.	Daniel Jones	2016-18	1,323
4.	*Ace Parker	1934-36	1,209
5.	Thomas Sirk	2014-16	1,041

*Moved to HB in 1936; finished career with 1,856 yards

Most 100-Yard Rushing Games By A QB, Season

1.	Mike Dunn	1976	4
2.	Elmore Hackney	1935	2
	Ace Parker	1935	2
	Mike Dunn	1977	2
	Thomas Sirk	2015	2
	Quentin Harris	2019	2
7.	Mark Johnson	1972	1
	Stanley Driskell	1979	1
	Brandon Connette	2013	1
	Daniel Jones	2017	1
	Daniel Jones	2018	1
	Riley Leonard	2022	1

Most 100-Yard Rushing Games By A QB, Career

1	Mike Dunn	1975-78	6
1.			
2.	Ace Parker	1934-36	2
	Elmore Hackney	1935-37	2
	Thomas Sirk	2014-16	2
	Daniel Jones	2016-18	2
	Quentin Harris	2016-19	2
7.	Larry Davis	1966-68	1
	Mark Johnson	1972-74	1
	Stanley Driskell	1977-79	1
	Brandon Connette	2010-13	1
	Riley Leonard	2021-pres.	1

Most Rushing Touchdowns By A QB, Game

1.	Mike Dunn	4 vs. North Carolina, 1976
	Brandon Connette	4 vs. Miami, 2013
	Gunnar Holmberg	4 vs. Kansas, 2021
4.	Ace Parker	3 vs. Wake Forest, 1935
	Ace Parker	3 vs. Washington & Lee, 1935
	Spencer Romine	3 vs. Georgia Tech, 1999
	Riley Leonard	3 vs. Miami 2022

Most Rushing Touchdowns By A QB, Season

		_,,	
1.	Brandon Connette	2013	14
2.	Riley Leonard	2022	13
3.	Mike Dunn	1976	12
4.	Ace Parker	1935	10
5.	Brandon Connette	2010	8
	Brandon Connette	2012	8
	Thomas Sirk	2014	8
	Thomas Sirk	2015	8
9.	Elmore Hackney	1937	7
	Leo Hart	1969	7
	Mike Dunn	1977	7
	Daniel Jones	2016	7
	Daniel Jones	2017	7
	Quentin Harris	2019	7

Most Rushing Touchdowns By A QB, Career

1.	Brandon Connette	2010-13	31
2.	Mike Dunn	1975-78	22
3.	Daniel Jones	2016-18	17
4.	Elmore Hackney	1935-37	16
	Anthony Boone	2011-14	16
	Thomas Sirk	2014-16	16
7.	Riley Leonard	2021-pres.	15
8.	Quentin Harris	2016-19	14
9.	*Ace Parker	1934-36	13
	Leo Hart	1968-70	13
11.	Jerry Barger	1951-54	9
	Thaddeus Lewis	2006-09	9
	Sean Renfree	2009-12	9

*Moved to HB in 1936; finished career with 21 rushing TDs

100-YARD RUSHING GAMES

255	Mataeo Durant (29)	2021	at Charlotte
245	Shaun Wilson (12)	2014	Kansas
238	Robert Baldwin (33)	1994	Maryland
234	Randy Cuthbert (32)	1989	Georgia Tech
218	Chris Douglas (30)	2003	Georgia Tech
214 204	George Clark (17) Steve Jones (40)	1945 1971	at Wake Forest vs. Florida
201	Steve Jones (37)	1972	Wake Forest
201	Roger Boone (24)	1989	Northwestern
199	Larry Martinez (36)	1974	at South Carolina
193	Jack Alexander (11)	1935	North Carolina
188	Steve Jones (28)	1972	Virginia
188	Mike Grayson (17)	1981	at Wake Forest
186	Tony Benjamin (41)	1973	at Wake Forest
186	Daniel Jones (15)	2018	North Carolina
181	Ernie Jackson (17)	1971	at Navy
181	Tony Benjamin (32)	1973	at Georgia Tech
180	Robert O'Mara (20)	1938	vs. Virginia Tech
176 174	Shaun Wilson (18)	2017 1937	Baylor Wake Forest
173	George McAfee (13) Mike Grayson (29)	1982	at Georgia Tech
171	Steve Jones (38)	1970	at Clemson
171	Art Gore (31)	1974	at North Carolina
169	Chris Douglas (29)	2001	Vanderbilt
169	Deon Jackson (30)	2020	at Syracuse
168	Mike Dunn (19)	1976	Georgia Tech
166	George Clark (9)	1945	South Carolina
165	Alex Wade (23)	2002	at Wake Forest
163	Mataeo Durant (23)	2020	at Syracuse
162	Robert Baldwin (41)	1994	at Georgia Tech
162	Deon Jackson (10)	2018	at Pittsburgh
161	Randy Cuthbert (38)	1989	at Maryland
157	Bob Pascal (20)	1955	Wake Forest
157 157	Roger Boone (23) Robert Baldwin (28)	1988 1994	North Carolina at Wake Forest
155	Thomas Sirk (20)	2015	vs. Indiana
154	Ace Parker (14)	1936	at Wake Forest
154	Greg Rhett (25)	1978	Georgia Tech
152	Mike Dunn (21)	1976	at N.C. State
152	Mike Grayson (39)	1983	at Wake Forest
152	Mataeo Durant (43)	2021	Georgia Tech
151	Randy Cuthbert (37)	1989	N.C. State
150	Tom Davis (24)	1942	N.C. State
149	Eric Tipton (14)	1938	Davidson
149	Billy Cox (22)	1949	North Carolina
149	Frank Ryan (20)	1967	Clemson
149	Steve Jones (38)	1972	Georgia Tech
149 148	Randy Cuthbert (29)	1992 1972	Rice
147	Steve Jones (36) Art Gore (31)	1974	vs. Navy Georgia Tech
147	Randy Cuthbert (19)	1989	Army West Point
146	Buddy Luper (10)	1943	at North Carolina
144	Elmore Hackney (8)	1935	at Davidson
144	Billy Cox (27)	1950	Georgia Tech
144	Tony Benjamin (16)	1973	Clemson
143	Bob Zwirko (24)	1969	North Carolina
142	Ace Parker (11)	1935	South Carolina
141	Jasper Davis (23)	1940	<u>Pittsburgh</u>
141	Julius Grantham (31)	1984	Indiana
140	Ace Parker (13)	1935	vs. Wake Forest
140 140	George Clark (16) Jay Calabrese (15)	1944 1965	Georgia Tech at South Carolina
140	Phil Asack (40)	1968	Georgia Tech
140	Steve Jones (23)	1971	at Virginia
138	Art Bosetti (42)	1970	at South Carolina
138	Julius Grantham (25)	1986	at Vanderbilt
138	Alex Wade (25)	2002	North Carolina
138	Josh Snead (9)	2013	Miami
137	Letavious Wilks (19)	1996	Maryland
134	Alex Wade (25)	2002	at Northwestern
131	Roger Boone (17)	1988	at N.C. State
132	Mataeo Durant (11)	2020	North Carolina
130	Tom Davis (9)	1941	vs. Maryland
130	Jasper Davis (9)	1941	vs. Maryland
130	Mike Dunn (17)	1976	at North Carolina
130 130	Stanley Monk (25) Riley Leonard (14)	1987 2022	at Rutgers North Carolina
129	Larry Martinez (12)	1975	N.C. State
129	Mike Barney (12)	1975	North Carolina
128	Letavious Wilks (20)	1999	Wake Forest
128	Chris Douglas (29)	2003	at Tennessee
127	Jasper Davis (12)	1940	at Davidson
127	Mataeo Durant (13)	2020	at Florida State

E \$			
126		1992	East Carolina
126		2002 1939	Virginia Syracuse
125	Buddy Mulligan (4)	1943	Richmond
125	Red Smith (12)	1952	at North Carolina
125	Steve Jones (37)	1971	South Carolina
125 125	Bill Thompson (21) Chris Douglas (25)	1971 2003	N.C. State N.C. State
124	Steve Lach (12)	1941	Oregon State
124		1951	vs. Virginia Tech
124 124		1978 1998	at North Carolina Maryland
124		2021	Kansas
123	B Elmore Hackney (14)	1935	Tennessee
123		1944	vs. Alabama
123 123		1952 1953	vs. Army West Point
123	James Futrell (9)	1962	at Wake Forest
123		1971	at Georgia Tech
123 123		1971 1972	West Virginia Stanford
123		1978	South Carolina
123	Alex Wade (21)	2002	at Navy
123		2005	Florida State
122		1959 1977	at Georgia Tech Clemson
122		2010	at Wake Forest
121	Frank Swiger (15)	1940	Georgia Tech
121		1951	vs. Virginia Tech
121 121		1998 2016	Western Carolina at Notre Dame
120		2017	N.C. Central
119	Eric Tipton (13)	1937	vs. Wash. & Lee
119 119		1979 2003	East Carolina at North Carolina
118		1976	at Virginia
118		1982	North Carolina
118		1983	at Virginia
118 118		1987 2018	at North Carolina N.C. Central
117	Wray Carlton (18)	1957	North Carolina
117	Tony Benjamin (28)	1975	N.C. State
117 117	Julius Grantham (32) Robert Baldwin (24)	1984 1994	Wake Forest
117	Shaquille Powell (29)	2014	vs. Arizona State
116		1944	Richmond
116		1976	at Clemson
116 116		1989 1996	at North Carolina at Navy
116		2017	Georgia Tech
115	Leo Long (20)	1941	Colgate
115		1963	Clemson
115 115		1981 1995	<u>East Carolina</u> at Maryland
115		2015	at North Carolina
115		2016	N.C. Central
114 114		1942 1968	Maryland at Clemson
114		1972	Maryland
114	Greg Rhett (13)	1978	Virginia
114		1983	at Maryland
114 114		2002	at Florida State at Navy
114		2021	at North Carolina
113	Tom Davis (10)	1944	Wake Forest
113		1964	N.C. State
113 113		1975 2004	at Army West Point at Wake Forest
113		2005	VMI
113		2006	Vanderbilt
113	Deon Jackson (14)	2018	at Miami
112 112		1934 1936	vs. Wash. & Lee
112	Moffat Storer (5)	1940	at Colgate
112	Wray Carlton (23)	1957	Maryland
112 112	Steve Jones (32) Roger Boone (19)	1970 1987	Virginia Northwestern
112	Chris Douglas (30)	2001	Northwestern at Rice
111	Jack Kistler (17)	1951	Wake Forest
111	Wray Carlton (16)	1957	Virginia
111 111	Wray Carlton (24) John Cappellano (19)	1958 1969	Baylor at N.C. State
110		1937	vs. Virginia Tech
	p		,

East Carolina	110	Jim Miller (7)	1943	at N.C. State
Virginia	110	Ned Gonet (19)	1977	at South Carolina
Syracuse	110	Joel Blunk (20)	1981	at Wake Forest
Richmond	110	Randy Cuthbert (19)	1992	at Vanderbilt
at North Carolina	110	Chris Douglas (18)	2003	Rice
South Carolina	109	Robert O'Mara (21)	1938	at Syracuse
N.C. State	109	Buddy Luper (6)	1943	N.C. State
N.C. State	109	Charlie Smith (24)	1951	at Pittsburgh
Oregon State	109	Mike Bomgardner (21)	1974	at South Carolina
vs. Virginia Tech	109	Tony Benjamin (11)	1975	at Army West Point
at North Carolina	109	Greg Rhett (16)	1977	at Wake Forest
Maryland	109	Roger Boone (20)	1988	The Citadel
Kansas	109	Alex Wade (24)	2002	East Carolina
Tennessee	109	Thomas Sirk (18)	2015	at Virginia Tech
vs. Alabama	109	Jela Duncan (13) Shaun Wilson (10)	2015	vs. Indiana
at SMU s. Army West Point	109 108	Elmore Hackney (18)	2016 1935	at Georgia Tech Clemson
at Wake Forest	108	Steve Jones (26)	1972	at N.C. State
at Georgia Tech	108	Cedric Dargan (21)	2004	Virginia
West Virginia	108	Josh Snead (11)	2013	Troy
Stanford	108	Daniel Jones (16)	2017	Northwestern
South Carolina	107	Billy Cox (15)	1948	Navy
at Navy	107	Bernie Blaney (7)	1955	at Tennessee
Florida State	107	Art Gore (22)	1974	Wake Forest
at Georgia Tech	107	Art Gore (15)	1976	at N.C. State
Clemson	107	Art Gore (20)	1976	at North Carolina
at Wake Forest	107	Randy Cuthbert (19)	1992	Wake Forest
Georgia Tech	107	B.J. Hill (23)	1999	N.C. State
vs. Virginia Tech	107	Josh Snead (17)	2012	vs. Cincinnati
Western Carolina	107	Shaun Wilson (24)	2016	North Carolina
at Notre Dame	107	Quentin Harris (11)	2019	Middle Tennessee
N.C. Central	106	Eric Tipton (16)	1937	at Davidson
vs. Wash. & Lee	106	Billy Cox (13)	1949	Virginia Tech
East Carolina	106	Stanley Broadie (11)	1977	Navy
at North Carolina	106	Mike Grayson (24)	1981	N.C. State
at Virginia	106	Mike Grayson (21)	1983	at North Carolina
North Carolina	106	David Lowman (17)	1993	at Rutgers
at Virginia at North Carolina	106 105	Chris Douglas (22) Tom Davis (27)	2003 1944	Western Carolina vs. Alabama
N.C. Central	105	Fred Folger (8)	1947	Maryland
North Carolina	105	George Dutrow (19)	1956	North Carolina
N.C. State	105	Wray Carlton (16)	1957	at Rice
Wake Forest	105	Art Gore (18)	1976	at South Carolina
at Navy	105	Mike Dunn (21)	1977	N.C. State
vs. Arizona State	105	Mike Grayson (24)	1980	Georgia Tech
Richmond	105	Greg Boone (14)	1982	North Carolina
at Clemson	104	Jule Ward (15)	1935	North Carolina
at North Carolina	104	Charlie Smith (14)	1951	at South Carolina
at Navy	104	Bob Zwirko (19)	1969	Clemson
Georgia Tech	104	Steve Jones (13)	1970	vs. Florida
Colgate	104	Mike Grayson (26)	1981	Virginia Tech
Clemson	104	Stanley Monk (21)	1985	N.C. State
East Carolina	104	Josh Snead (17)	2013	vs. Texas A&M
at Maryland	104	Mataeo Durant (12)	2020	Charlotte
at North Carolina N.C. Central	103 103	Robert Rute Larry Davis (27)	1941 1966	N.C. State at Navy
Maryland	103	Bob Zwirko (20)	1969	at Georgia Tech
at Clemson	103	Mike Barney (20)	1975	Clemson
Maryland	103	Shaun Wilson (9)	2015	vs. Indiana
Virginia	103	Mataeo Durant (20)	2021	at Wake Forest
at Maryland	102	Jack Kistler (9)	1952	Washington & Lee
at Florida State	102	Art Gore (21)	1974	at Clemson
at Navy	102	Mike Grayson (8)	1982	Virginia
at North Carolina	102	Randy Cuthbert (25)	1989	at Wake Forest
Wake Forest	102	Josh Snead (14)	2014	at Georgia Tech
N.C. State	102	Mataeo Durant (22)	2021	Northwestern
t Army West Point	101	Jule Ward (10)	1935	vs. Wash. & Lee
at Wake Forest	101	Robert O'Mara (20)	1936	N.C. State
VMI	101	Joel Arrington (19)	1959	Rice
Vanderbilt	101	Frank Ryan (23)	1967	at Virginia
at Miami	101	Greg Boone (16)	1981	at Wake Forest
at VMI	101	Joel Blunk (13)	1982	at Tennessee
vs. Wash. & Lee	101	Randy Cuthbert (27)	1992	Maryland Fact Carolina
at Colgate	101	Robert Baldwin (27)	1994	East Carolina
<u>Maryland</u> Virginia	101 101	Chris Douglas (24) Ronnie Drummer (9)	2001 2005	at Virginia at Miami
Northwestern	101	Brandon Connette (15)	2013	Pittsburgh
at Rice	101	Deon Jackson (10)	2020	Charlotte
Wake Forest	100	Eric Tipton (23)	1938	at Syracuse
Virginia	100	Bryant Aldridge (22)	1955	vs. Navy
Baylor	100	Tony Benjamin (18)	1976	at Virginia
at N.C. State	100	Desmond Scott (16)	2009	N.C. Central
vs. Virginia Tech	100	Quentin Harris (17)	2019	Virginia Tech

DUKE FOOTBALL

Herbert Field (1)

	nt Aldridge (1) Navy	1955
Jack	Alexander (2)	
112 193	VMI North Carolina	1934 1935
193	NOI LII CATOIIIIA	1933
Joel 101	Arrington (2) Rice	1959
122	Georgia Tech	1959
Dhil /	lsack (2)	
114	Clemson	1968
140	Georgia Tech	1968
	rt Baldwin (5)	
238 101	Maryland East Carolina	1994 1994
162	Georgia Tech	1994
117 157	Navy Wake Forest	1994 1994
		177-
Mike 113	Barney (3) Army West Point	1975
103	Clemson	1975
129	North Carolina	1975
	Benjamin (6)	
144 181	Clemson Georgia Tech	1973 1973
186	Wake Forest	1973
109 117	Army West Point N.C. State	1975 1975
100	Virginia	1976
Berni	e Blaney (1)	
107	Tennessee	1955
Joel	Blunk (2)	
110	Wake Forest	198
101	Tennessee	1982
	Bomgardner (1) South Carolina	1974
	Boone (3)	
<u>115</u> 101	East Carolina Wake Forest	198 198
	North Carolina	1982
Roge	Boone (6)	
	Northwestern	198 ⁻ 198 ⁻
109	North Carolina The Citadel	1988
131 157	N.C. State North Carolina	1988 1988
201	North Carolina Northwestern	1989
	osetti (1)	40-
138	South Carolina	1970
Re'qu 123	an Boyette (1) Florida State	200
Stanl 106	ey Broadie (1) Navy	197
	Brower (1)	
124	North Carolina	1978
Rritt.	nin Brown (3)	
120	N.C. Central	201
116 118	Georgia Tech N.C. Central	201 2018
		2010
Justi 113	n Boyle (2) VMI	200
113	Vanderbilt	200
Jav C	alabrese (1)	
140	South Carolina	1965
John	Cappellano (1)	
111	N.C. State	1969
Wrav	Carlton (5)	
111	Virginia	195
11/	Maryland	195
105	Rice	195
	Rice North Carolina Baylor	1957 1957 1958

	e Clark (4)	10.14
140 123	Georgia Tech Alabama	1944 1944 ^{BOWL}
166	South Carolina	1944
214	Wake Forest	1945
<u></u>	wake rolest	1773
Brand	on Connette (1)	
101	Pittsburgh	2013
D:# /	No	
107	Cox (4) Navy	1948
106	Virginia Tech	1949
149	North Carolina	1949
144	Georgia Tech	1950
Randy	Cuthbert (11)	
147	Army West Point	
161	Maryland	1989
234	Georgia Tech	1989
102	Wake Forest	1989
151 116	N.C. State	1989
110	North Carolina Vanderbilt	1989 1992
149	Rice	1992
126	East Carolina	1992
101	Maryland	1992
107	Wake Forest	1992
	: Dargan (3)	
114	Navy	2004
108	Virginia	2004
113	Wake Forest	2004
laan-	z Davis (2)	
	r Davis (3) Davidson	1940
141	Pittsburah	1940
	Maryland	1941
100	mai yiana	1211
Larry	Davis (1)	
	Navy	1966
	•	
	avis (5)	
130		1941
114	Maryland	1942
150	N C State	
	N.C. State	1942
113	Wake Forest	1944
	Wake Forest Alabama	
113 105	Make Forest Alabama	1944
113 105 Chris	Wake Forest Alabama Douglas (10)	1944 1944 ^{BOWL}
113 105 Chris 112	Wake Forest Alabama Douglas (10) Rice	1944
113 105 Chris	Wake Forest Alabama Douglas (10) Rice Virginia Vanderbilt	1944 1944 ^{BOWL} 2001 2001 2001
113 105 Chris 112 101 169 126	Wake Forest Alabama Douglas (10) Rice Virginia Vanderbilt Virginia	1944 1944 ^{80WL} 2001 2001 2001 2002
113 105 Chris 112 101 169 126 106	Wake Forest Alabama Douglas (10) Rice Virginia Vanderbilt Virginia Western Carolina	1944 1944 ^{80WL} 2001 2001 2002 2003
113 105 Chris 112 101 169 126 106 110	Wake Forest Alabama Douglas (10) Rice Virginia Vanderbilt Virginia Western Carolina Rice	1944 1944 ^{80WL} 2001 2001 2001 2002 2003 2003
113 105 Chris 112 101 169 126 106 110 125	Wake Forest Alabama Douglas (10) Rice Virginia Vanderbilt Virginia Western Carolina Rice N.C. State	2001 2001 2001 2002 2003 2003 2003
113 105 Chris 112 101 169 126 106 110 125 128	Wake Forest Alabama Douglas (10) Rice Virginia Vanderbilt Virginia Western Carolina Rice N.C. State Tennessee	2001 2001 2001 2002 2003 2003 2003 2003
113 105 Chris 112 101 169 126 106 110 125 128 218	Wake Forest Alabama Douglas (10) Rice Virginia Vanderbilt Virginia Western Carolina Rice N.C. State Tennessee Georgia Tech	2001 2001 2001 2002 2003 2003 2003 2003
113 105 Chris 112 101 169 126 106 110 125 128	Wake Forest Alabama Douglas (10) Rice Virginia Vanderbilt Virginia Western Carolina Rice N.C. State Tennessee	2001 2001 2001 2002 2003 2003 2003 2003
113 105 Chris 112 101 169 126 106 110 125 128 218 119	Wake Forest Alabama Douglas (10) Rice Virginia Vanderbilt Virginia Western Carolina Rice N.C. State Tennessee Georgia Tech	2001 2001 2001 2002 2003 2003 2003 2003
113 105 Chris 112 101 169 126 106 110 125 128 218 119	Wake Forest Alabama Douglas (10) Rice Virginia Vanderbilt Virginia Western Carolina Rice N.C. State Tennessee Georgia Tech North Carolina	2001 2001 2001 2002 2003 2003 2003 2003
113 105 Chris 112 101 169 126 106 110 125 128 218 119 Stanle	Wake Forest Alabama Douglas (10) Rice Virginia Vanderbilt Virginia Western Carolina Rice N.C. State Tennessee Georgia Tech North Carolina Ry Driskell (1) East Carolina	2001 2001 2001 2002 2003 2003 2003 2003
113 105 Chris 112 101 169 126 106 110 125 128 218 119 Stanle	Wake Forest Alabama Douglas (10) Rice Virginia Vanderbilt Virginia Western Carolina Rice N.C. State Tennessee Georgia Tech North Carolina et Driskell (1) East Carolina et Drummer (1)	1944 1944 ^{100WL} 2001 2001 2002 2003 2003 2003 2003 2003
113 105 Chris 112 101 169 126 106 110 125 128 218 119 Stanle	Wake Forest Alabama Douglas (10) Rice Virginia Vanderbilt Virginia Western Carolina Rice N.C. State Tennessee Georgia Tech North Carolina Ry Driskell (1) East Carolina	2001 2001 2001 2002 2003 2003 2003 2003
113 105 Chris 112 101 169 126 106 110 125 128 218 119 Stanle 101	Wake Forest Alabama Douglas (10) Rice Virginia Vanderbilt Virginia Western Carolina Rice N.C. State Tennessee Georgia Tech North Carolina ey Driskell (1) East Carolina Expresse Drummer (1) Miami	1944 1944 ^{100WL} 2001 2001 2002 2003 2003 2003 2003 2003
113 105 Chris 112 101 169 126 106 110 125 128 218 119 Stanle 119	Wake Forest Alabama Douglas (10) Rice Virginia Vanderbilt Virginia Western Carolina Rice N.C. State Tennessee Georgia Tech North Carolina ey Driskell (1) East Carolina e Drummer (1) Miami Duncan (4)	1944 1944 ^{190w} 2001 2001 2002 2003 2003 2003 2003 2003
113 105 Chris 112 101 169 126 106 100 125 128 218 119 Stanle 119 Ronnii 101 Jefa C	Wake Forest Alabama Douglas (10) Rice Virginia Vanderbilt Virginia Western Carolina Rice N.C. State Tennessee Georgia Tech North Carolina Py Driskell (1) East Carolina Duncan (4) North Carolina	1944 1944 1944 1944 1944 1944 1944 1944
113 105 Chris 112 101 169 126 106 106 125 128 218 119 Stanle 119 Ronni 101 Jela C	Wake Forest Alabama Douglas (10) Rice Virginia Vanderbilt Virginia Western Carolina Rice N.C. State Tennessee Georgia Tech North Carolina Ly Driskell (1) East Carolina Ly Driskell (1) Miami Duncan (4) North Carolina Indiana	1944 1944 1944 1944 1944 1944 1944 1944
113 105 Chris 112 101 169 126 106 100 125 128 218 119 Stanle 119 Ronnii 101 Jefa C	Wake Forest Alabama Douglas (10) Rice Virginia Vanderbilt Virginia Western Carolina Rice N.C. State Tennessee Georgia Tech North Carolina Py Driskell (1) East Carolina Duncan (4) North Carolina	1944 1944 1944 1944 1944 1944 1944 1944
113 105 Chris 112 101 169 126 106 110 125 128 218 119 Stanle 119 Ronni 101 Jefa E 115 109 115 109 115	Wake Forest Alabama Douglas (10) Rice Virginia Vanderbilt Virginia Western Carolina Rice N.C. State Tennessee Georgia Tech North Carolina Exp Driskell (1) East Carolina Exp Driskell (1) Miami Duncan (4) North Carolina Indiana N.C. Central Notre Dame	1944 1944 ^{80WL} 2001 2001 2002 2003 2003 2003 2003 2003
113 105 Chris 112 101 101 106 106 110 125 128 218 119 Stanle 119 Stanle 101 101 101 101 101 101 101 101 101 10	Wake Forest Alabama Douglas (10) Rice Virginia Vanderbilt Virginia Western Carolina Rice N.C. State Tennessee Georgia Tech North Carolina Extern Carolina Rice M.C. State Tennessee Georgia Tech North Carolina Le Driskell (1) Miami Duncan (4) North Carolina Indiana N.C. Central Notre Dame Dunn (6)	1944 1944 1944 1944 1944 1944 1944 1944
113 105 Chris 112 101 101 169 126 106 106 125 128 119 Stanle 119 Jela L 115 109 115 121 Mike I 118	Wake Forest Alabama Douglas (10) Rice Virginia Vanderbilt Virginia Western Carolina Rice N.C. State Tennessee Georgia Tech North Carolina ey Driskell (1) East Carolina e Drummer (1) Miami Duncan (4) North Carolina Indiana N.C. Central Notre Dame Dunn (6) Virginia	1944 1944 ^{300W} 2001 2001 2002 2003 2003 2003 2003 2003
113 105 Chris 112 101 109 126 100 125 128 218 119 Stanle 119 Ronni 101 Jela E 115 109 115 121 Mike I 118 168	Wake Forest Alabama Douglas (10) Rice Virginia Vanderbilt Virginia Western Carolina Rice N.C. State Tennessee Georgia Tech North Carolina et Drummer (1) Miami Duncan (4) North Carolina Indiana N.C. Central Notre Dame Dunn (6) Virginia Georgia Tech	1944 1944 ^{190wt} 2001 2001 2002 2003 2003 2003 2003 2003
113 105 Chris 112 101 101 106 106 110 125 128 218 119 Stanle 119 Value 119 Mike I 118 168 152	Wake Forest Alabama Douglas (10) Rice Virginia Vanderbilt Virginia Western Carolina Rice N.C. State Tennessee Georgia Tech North Carolina et Drummer (1) Miami Duncan (4) North Carolina Indiana N.C. Central Notre Dame Dunn (6) Virginia Georgia Tech Norto Carolina Rice Rice North Carolina Rice Rice Rice Rice Rice Rice Rice Rice	1944 1944 1944 1944 1944 1944 1944 1944
113 105 Chris 112 101 101 169 126 106 106 125 128 218 119 Stanle 119 Wike I 118 168 168 162 130	Wake Forest Alabama Douglas (10) Rice Virginia Vanderbilt Virginia Western Carolina Rice N.C. State Tennessee Georgia Tech North Carolina Est Carolina Puncan (4) North Carolina Indiana N.C. Central Notre Dame Dunn (6) Virginia Georgia Tech N.C. State Roth Carolina	1944 1944 1944 1944 1944 1944 1944 1944
113 105 Chris 112 1101 169 126 106 107 127 128 119 Stanle 119 Ronni 101 Jela E 115 121 Mike I 118 168 152 130 122	Wake Forest Alabama Douglas (10) Rice Virginia Vanderbilt Virginia Western Carolina Rice N.C. State Tennessee Georgia Tech North Carolina ep Driskell (1) East Carolina Last Carolina Indiana N.C. Central Notre Dame Dounn (6) Virginia Georgia Tech N.C. State North Carolina Indiana N.C. Central Notre Dame Dounn (6) Virginia Georgia Tech N.C. State N.C. State North Carolina Clemson	1944 1944 1944 1944 1944 1944 1944 1944
113 105 Chris 112 101 101 169 126 106 106 125 128 218 119 Stanle 119 Wike I 118 168 168 162 130	Wake Forest Alabama Douglas (10) Rice Virginia Vanderbilt Virginia Western Carolina Rice N.C. State Tennessee Georgia Tech North Carolina Est Carolina Puncan (4) North Carolina Indiana N.C. Central Notre Dame Dunn (6) Virginia Georgia Tech N.C. State Roth Carolina	1944 1944 1944 1944 1944 1944 1944 1944
113 105 Chris 112 101 101 106 106 110 125 128 218 119 Stanle 119 Stanle 119 Mike I 118 168 168 162 130 122 105	Wake Forest Alabama Douglas (10) Rice Virginia Vanderbilt Virginia Western Carolina Rice N.C. State Tennessee Georgia Tech North Carolina ep Driskell (1) East Carolina Last Carolina Indiana N.C. Central Notre Dame Dounn (6) Virginia Georgia Tech N.C. State North Carolina Indiana N.C. Central Notre Dame Dounn (6) Virginia Georgia Tech N.C. State N.C. State North Carolina Clemson	1944 1944 1944 1944 1944 1944 1944 1944
113 105 Chris 112 101 101 101 101 101 102 128 218 119 Stanle 119 Ronni 101 Jela E 115 121 Mike I 118 168 152 122 105 Matae 163	Wake Forest Alabama Douglas (10) Rice Virginia Vanderbilt Virginia Western Carolina Rice N.C. State Tennessee Georgia Tech North Carolina et Drummer (1) Miami Duncan (4) North Carolina Indiana N.C. Central Notre Dame Dunn (6) Virginia Georgia Tech North Carolina Louina Louina Louina Louina Louina R.C. Central Notre Dame Dunn (6) Virginia Georgia Tech N.C. State North Carolina Clemson N.C. State Louina Louina Rossia Louina	1944 1944 1944 1944 1944 1944 1944 1944
113 105 Chris 112 101 106 106 100 125 128 218 119 Stanle 119 Ronni 101 Jela C 115 109 115 121 21 Mike I 118 168 152 130 122 130 122 130 Matae 163 104	Wake Forest Alabama Douglas (10) Rice Virginia Vanderbilt Virginia Western Carolina Rice N.C. State Tennessee Georgia Tech North Carolina et Drummer (1) Miami Duncan (4) North Carolina Indiana N.C. Central Notre Dame Dunn (6) Virginia Georgia Tech North Carolina Indiana N.C. State North Carolina Indiana N.C. State North Carolina Georgia Tech N.C. State North Carolina Clemson N.C. State North Carolina Clemson N.C. State O Durant (10) Syracuse Charlotte	1944 1944 1944 1944 1944 1944 1944 1944
113 105 Chris 112 101 101 169 126 106 107 127 128 119 Stanle 119 Ronni 101 Jela D Mike I 118 168 163 122 105 Matae 163 104 132	Wake Forest Alabama Douglas (10) Rice Virginia Vanderbilt Virginia Western Carolina Rice N.C. State Tennessee Georgia Tech North Carolina Ext Carolina Py Driskell (1) East Carolina Py Driskell (1) East Carolina Duncan (4) North Carolina Indiana N.C. Central Notre Dame Dunn (6) Virginia Georgia Tech N.C. State North Carolina Clemson N.C. State O Durant (10) Syracuse Charlotte North Carolina Charlotte North Carolina	2001 2001 2002 2003 2003 2003 2003 2003
113 105 Chris 112 101 101 169 126 106 107 128 119 Stanle 119 Ronni 101 Jela L 115 121 Mike I 118 168 152 105 Matae 163 104 132 127	Wake Forest Alabama Douglas (10) Rice Virginia Vanderbilt Virginia Western Carolina Rice N.C. State Tennessee Georgia Tech North Carolina Py Driskell (1) East Carolina Louncan (4) North Carolina Indiana N.C. Central Notre Dame Dunn (6) Virginia Georgia Tech N.C. State North Carolina Indiana N.C. Central Notre Dame Dunn (6) Virginia Georgia Tech N.C. State North Carolina Clemson N.C. State O Durant (10) Syracuse Charlotte North Carolina Florida State	1944 1944 1944 1944 1944 1944 1944 1944
113 105 Chris 112 101 109 126 106 106 107 127 128 218 119 Stanle 119 Ronni 101 Jela E 115 121 Mike I 115 121 Mike I 115 121 Mike I 122 105 Matae 163 104 132 127 255	Wake Forest Alabama Douglas (10) Rice Virginia Vanderbilt Virginia Western Carolina Rice N.C. State Tennessee Georgia Tech North Carolina et Drummer (1) Miami Duncan (4) North Carolina Indiana N.C. Central Notre Dame Dunn (6) Virginia Georgia Tech North Carolina Indiana N.C. State North Carolina Indiana N.C. State North Carolina Georgia Tech N.C. State North Carolina Indiana Forida State North Carolina Clemson N.C. State North Carolina Tolina Clemson N.C. State North Carolina Tolina Tolina Tolina Clemson N.C. State North Carolina Tolina To	1944 1944 1944 1944 1944 1944 1944 1944
113 105 Chris 112 101 106 106 106 100 125 128 218 119 Stanle 119 Stanle 119 Mike I 118 168 152 130 122 130 122 130 104 132 127 105 102	Wake Forest Alabama Douglas (10) Rice Virginia Vanderbilt Virginia Western Carolina Rice N.C. State Tennessee Georgia Tech North Carolina e Drummer (1) Miami Duncan (4) North Carolina Indiana N.C. Central Notre Dame Dunn (6) Virginia Georgia Tech North Carolina Indiana N.C. State North Carolina Florida State North Carolina Clemson N.C. State North Carolina Florida State Charlotte North Carolina Florida State Charlotte North Carolina Florida State Charlotte North Western	1944 1944 1944 1944 1944 1944 1944 1944
113 105 Chris 112 101 169 126 106 107 127 128 119 Stanle 119 Ronni 101 Jela L 115 109 115 121 Mike I 118 168 152 105 Matae 163 104 122 127 255 124	Wake Forest Alabama Douglas (10) Rice Virginia Vanderbilt Virginia Western Carolina Rice N.C. State Tennessee Georgia Tech North Carolina Est Carolina Haimi Duncan (4) North Carolina Indiana N.C. Central Notre Dame Dunn (6) Virginia Georgia Tech N.C. State Tonessee Dounn (6) Virginia Georgia Tech N.C. State North Carolina Indiana N.C. Central Notre Dame Dunn (6) Virginia Georgia Tech N.C. State North Carolina Clemson N.C. State O Durant (10) Syracuse Charlotte North Carolina Florida State Charlotte North Western Kansas	1944 1944 1944 1944 1944 1944 1944 1944
113 105 Chris 112 101 106 106 106 100 125 128 218 119 Stanle 119 Stanle 119 Mike I 118 168 152 130 122 130 122 130 104 132 127 105 102	Wake Forest Alabama Douglas (10) Rice Virginia Vanderbilt Virginia Western Carolina Rice N.C. State Tennessee Georgia Tech North Carolina e Drummer (1) Miami Duncan (4) North Carolina Indiana N.C. Central Notre Dame Dunn (6) Virginia Georgia Tech North Carolina Indiana N.C. State North Carolina Florida State North Carolina Clemson N.C. State North Carolina Florida State Charlotte North Carolina Florida State Charlotte North Carolina Florida State Charlotte North Western	1944 1944 1944 1944 1944 1944 1944 1944

George Dutrow (1) 105 North Carolina

1956

121	Virginia Tech	1951
Fred F	olger (1)	
	Maryland	1947
lame	s Futrell (1)	
	Wake Forest	1962
		.,,,,
	onet (1)	1077
IIU	South Carolina	1977
	ore (8)	
	Clemson	1974
	Georgia Tech Wake Forest	1974 1974
	North Carolina	1974
	South Carolina	1976
116 107	N.C. State	1976 1976
107	North Carolina	1976
1	0	
	Grantham (4) Maryland	1983
141	Indiana	1984
117	Wake Forest	1984
138	Vanderbilt	1986
Mike (Grayson (10)	
105	Georgia Tech	1980
104	Virginia Tech Wake Forest	1981 1981
106	N.C. State	1981
102	Virginia	1982
173 118	Georgia Tech North Carolina	1982 1982
	Virginia	1982
152	Wake Forest	1983
106	North Carolina	1983
Fimor	e Hackney (3)	
	Clemson	1935
123	Tennessee	1935
144	Davidson	1935
Quent	in Harris (2)	
	Middle Tennessee	
100	Virginia Tech	2010
100	virginia iecii	2019
		2019
B.J. H 121	lill (3) Western Carolina	1998
B.J. H 121 124	lill (3) Western Carolina Maryland	1998 1998
B.J. H 121 124	lill (3) Western Carolina	1998
B.J. H 121 124 107 Deon	lill (3) Western Carolina Maryland N.C. State Jackson (4)	1998 1998 1999
B.J. H 121 124 107 Deon	iil (3) Western Carolina Maryland N.C. State Jackson (4) Pittsburgh	1998 1998 1999
B.J. H 121 124 107 Deon - 162 113	Western Carolina Maryland N.C. State Jackson (4) Pittsburgh Miami	1998 1998 1999 2018
B.J. H 121 124 107 Deon 162 113 169	iil (3) Western Carolina Maryland N.C. State Jackson (4) Pittsburgh	1998 1998 1999
B.J. H 121 124 107 Deon - 162 113 169 101	Western Carolina Maryland N.C. State Jackson (4) Pittsburgh Miami Syracuse Charlotte	1998 1998 1999 2018 2018 2020
B.J. H 121 124 107 Deon 162 113 169 101	Western Carolina Maryland N.C. State Jackson (4) Pittsburgh Miami Syracuse Charlotte Jackson (1)	1998 1998 1999 2018 2018 2020 2020
B.J. H 121 124 107 Deon 1 162 113 169 101 Ernie	Western Carolina Maryland N.C. State Jackson (4) Pittsburgh Miami Syracuse Charlotte Jackson (1) Navy	1998 1998 1999 2018 2018 2020
B.J. H 121 124 107 Deon 162 113 169 101 Ernie 181 Mark	iiii (3) Western Carolina Maryland N.C. State Jackson (4) Pittsburgh Miami Syracuse Charlotte Jackson (1) Navy Johnson (1)	1998 1998 1999 2018 2018 2020 2020
B.J. H 121 124 107 Deon 1 162 113 169 101 Ernie	Western Carolina Maryland N.C. State Jackson (4) Pittsburgh Miami Syracuse Charlotte Jackson (1) Navy	1998 1998 1999 2018 2018 2020 2020
B.J. H 121 124 107 Deon 1 162 113 169 101 Ernie 181 Mark 1	iiii (3) Western Carolina Maryland N.C. State Jackson (4) Pittsburgh Miami Syracuse Charlotte Jackson (1) Navy Johnson (1)	1998 1998 1999 2018 2018 2020 2020
B.J. H 121 124 107 Deon 1 162 113 169 101 Ernie 181 Mark 1	iiii (3) Western Carolina Maryland N.C. State Jackson (4) Pittsburgh Miami Syracuse Charlotte Jackson (1) Navy Johnson (1) Maryland	1998 1998 1999 2018 2018 2020 2020 1971
B.J. H 121 124 107 Deon 162 113 169 101 Ernie 181 Mark 114 John 112	Western Carolina Maryland N.C. State Jackson (4) Pittsburgh Miami Syracuse Charlotte Jackson (1) Navy Johnson (1) Maryland Johnston (1) Washington & Lee	1998 1998 1999 2018 2018 2020 2020 1971
B.J. H 121 124 107 Deon 162 113 169 101 Ernie 181 Mark 114 John 112 John 1	iiii (3) Western Carolina Maryland N.C. State Jackson (4) Pittsburgh Miami Syracuse Charlotte Jackson (1) Navy Johnson (1) Maryland Johnston (1)	1998 1998 1999 2018 2018 2020 2020 1971
B.J. H 121 124 107 Deon 1 162 113 169 101 Ernie 181 John 1 112	iiii (3) Western Carolina Maryland N.C. State Jackson (4) Pittsburgh Miami Syracuse Charlotte Jackson (1) Navy Johnson (1) Maryland Johnston (1) Washington & Lee Johnston (1) West Virginia	1998 1998 1999 2018 2018 2020 2020 1971 1972
B.J. H 121 124 107 Deon 1 162 113 169 101 Ernie 181 Mark 1 114 John 1 123 Daniel	iiii (3) Western Carolina Maryland N.C. State Jackson (4) Pittsburgh Miami Syracuse Charlotte Jackson (1) Navy Johnson (1) Maryland Johnston (1) Washington & Lee Johnston (1) West Virginia	1998 1998 1999 2018 2018 2020 2020 1971 1972 1936
B.J. H 121 124 107 Deon 1 162 113 169 101 Ernie 181 Mark 1 114 John 1 123 Daniel	iiii (3) Western Carolina Maryland N.C. State Jackson (4) Pittsburgh Miami Syracuse Charlotte Jackson (1) Navy Johnson (1) Maryland Johnston (1) Washington & Lee Johnston (1) West Virginia	1998 1998 1999 2018 2018 2020 2020 1971 1972 1936
B.J. H 121 124 107 Deon 1 162 113 169 101 Ernie 181 Mark 1 114 John 1 123 Daniel 108 186	iiii (3) Western Carolina Maryland N.C. State Jackson (4) Pittsburgh Miami Syracuse Charlotte Jackson (1) Navy Johnson (1) Maryland Johnston (1) West Virginia Jones (2) Northwestern North Carolina	1998 1998 1999 2018 2018 2020 2020 1971 1972 1936
B.J. H 121 124 107 Deon 1 162 113 169 101 Ernie 181 John 1 122 John 1 123 Daniel 108 186 Steve	iiii (3) Western Carolina Maryland N.C. State Jackson (4) Pittsburgh Miami Syracuse Charlotte Jackson (1) Navy Johnson (1) Maryland Johnston (1) Washington & Lee Johnston (1) West Virginia Jones (2) Northwestern North Carolina Jones (13)	1998 1998 1999 2018 2018 2020 2020 1971 1972 1936 1971 2017 2018
B.J. H 121 124 107 Deon 162 113 169 101 Wark 114 John 112 Daniel 108 186 Steve 104	iiii (3) Western Carolina Maryland N.C. State Jackson (4) Pittsburgh Miami Syracuse Charlotte Jackson (1) Navy Johnson (1) Maryland Johnston (1) Washington & Lee Johnston (1) West Virginia I Jones (2) Northwestern North Carolina Jones (13) Florida	1998 1998 1999 2018 2018 2020 2020 1971 1972 1936 1971 2017 2018
B.J. H 121 121 124 107 Deon 162 113 169 101 Ernie 181 John 112 John 123 Daniel 108 186 Steve 104 112 171	iiii (3) Western Carolina Maryland N.C. State Jackson (4) Pittsburgh Miami Syracuse Charlotte Jackson (1) Navy Johnson (1) Maryland Johnston (1) West Virginia I Jones (2) Northwestern North Carolina Jones (13) Florida Virginia Clemson	1998 1998 1999 2018 2018 2020 2020 1971 1972 1936 1971 2017 2018
B.J. H 121 124 107 Deon 1 162 113 169 101 Ernie 181 John 1 122 John 1 123 Daniel 108 186 Steve 104 112 171 204	iiii (3) Western Carolina Maryland N.C. State Jackson (4) Pittsburgh Miami Syracuse Charlotte Jackson (1) Navy Johnson (1) Waryland Johnston (1) West Virginia Jones (2) Northwestern North Carolina Jones (13) Florida Virginia Clemson Florida	1998 1998 1999 2018 2018 2020 2020 1971 1972 1936 1971 2017 2018 1970 1970 1970
B.J. H 121 121 124 107 Deon 162 113 169 101 112 Trule 181 Mark 114 John 112 Daniel 108 186 Steve 104 112 171 204 125	iiii (3) Western Carolina Maryland N.C. State Jackson (4) Pittsburgh Miami Syracuse Charlotte Jackson (1) Navy Johnson (1) Washington & Lee Johnston (1) West Virginia Jones (2) Northwestern North Carolina Jones (13) Florida Virginia Clemson Florida South Carolina	1998 1998 1999 2018 2018 2020 2020 1971 1972 1936 1971 2017 2018 1970 1970 1970 1971 1971
B.J. H 121 124 107 Deon 1 162 113 169 101 Ernie 181 John 1 122 John 1 123 Daniel 108 186 Steve 104 112 171 204	iiii (3) Western Carolina Maryland N.C. State Jackson (4) Pittsburgh Miami Syracuse Charlotte Jackson (1) Navy Johnson (1) Waryland Johnston (1) West Virginia Jones (2) Northwestern North Carolina Jones (13) Florida Virginia Clemson Florida	1998 1998 1999 2018 2018 2020 2020 1971 1972 1936 1971 2017 2018 1970 1970 1970 1971 1971 1971
B.J. H 121 121 124 107 Deon 162 113 169 101 Ernie 181 John 112 Daniel 108 186 Steve 104 112 123 123 123 123	iiii (3) Western Carolina Maryland N.C. State Jackson (4) Pittsburgh Miami Syracuse Charlotte Jackson (1) Navy Johnson (1) Waryland Johnston (1) West Virginia Jones (2) Northwestern North Carolina Jones (13) Florida Virginia Clemson Florida South Carolina Virginia Georgia Tech Stanford	1998 1998 1999 2018 2018 2020 2020 1971 1972 1936 1970 1970 1970 1971 1971 1971 1971 1971
B.J. H 121 121 124 107 Deon 162 113 169 101 Ernie 181 Mark 114 John 112 Daniel 108 186 Steve 104 112 171 123 140 123 140 123 188	iiii (3) Western Carolina Maryland N.C. State Jackson (4) Pittsburgh Miami Syracuse Charlotte Jackson (1) Navy Johnson (1) Washington & Lee Johnston (1) West Virginia Jones (2) Northwestern North Carolina Jones (13) Florida Virginia Clemson Florida South Carolina Virginia Georgia Tech Stanford Virginia	1998 1998 1999 2018 2018 2020 2020 1971 1972 1936 1970 1970 1970 1970 1971 1971 1971 1971
B.J. H 121 121 124 107 Deon 162 113 169 101 Ernie 181 John 112 Daniel 108 186 Steve 104 112 123 123 123 123	iiii (3) Western Carolina Maryland N.C. State Jackson (4) Pittsburgh Miami Syracuse Charlotte Jackson (1) Navy Johnson (1) Maryland Johnston (1) West Virginia I Jones (2) Northwestern North Carolina Jones (13) Florida Virginia Clemson Florida Virginia Georgia Tech Stanford Virginia N.C. State	1998 1998 1999 2018 2018 2020 2020 1971 1972 1936 1970 1970 1970 1971 1971 1971 1971 1971
B.J. H 121 121 124 107 Deon 162 113 169 101 Ernie 181 John 112 John 123 Daniel 108 186 Steve 104 112 123 123 188 108 108 108 108 108 108 108 108 108	iiii (3) Western Carolina Maryland N.C. State Jackson (4) Pittsburgh Miami Syracuse Charlotte Jackson (1) Navy Johnson (1) Washington & Lee Johnston (1) West Virginia I Jones (2) Northwestern North Carolina Jones (13) Florida Virginia Clemson Florida South Carolina Virginia Georgia Tech Stanford Virginia N.C. State Navy Georgia Tech	1998 1998 1999 2018 2018 2020 2020 1971 1972 1936 1970 1970 1970 1970 1971 1971 1971 1971
B.J. H 121 121 124 107 Deon 162 113 169 101 Ernie 181 Mark . 114 John . 123 Daniel 108 186 Steve 104 112 125 140 125 140 123 123 123 123 123 128 108 148 108 148	iiii (3) Western Carolina Maryland N.C. State Jackson (4) Pittsburgh Miami Syracuse Charlotte Jackson (1) Navy Johnson (1) Maryland Johnston (1) West Virginia Jones (2) Northwestern North Carolina Jones (13) Florida Virginia Clemson Florida South Carolina Virginia Georgia Tech Stanford Virginia N.C. State Navy	1998 1998 1999 2018 2018 2020 2020 1971 1972 1936 1970 1970 1970 1971 1971 1971 1971 1971
B.J. H 121 121 124 107 Deon 162 113 169 101 Ernie 181 John 112 John 123 Daniel 108 186 Steve 104 112 171 204 125 123 123 188 149 149 201 101 101 101 101 101 101 101 101 101	iiii (3) Western Carolina Maryland N.C. State Jackson (4) Pittsburgh Miami Syracuse Charlotte Jackson (1) Navy Johnson (1) Washington & Lee Johnston (1) West Virginia Jones (2) Northwestern North Carolina Jones (13) Florida Virginia Clemson Florida South Carolina Virginia Georgia Tech Stanford Virginia N.C. State Navy Georgia Tech Wake Forest	1998 1998 1999 2018 2018 2020 2020 1971 1972 1936 1970 1970 1970 1970 1971 1971 1971 1971
B.J. H 121 121 124 107 Deon 162 113 Ernie 181 Mark 114 John 112 Daniel 108 186 Steve 104 112 123 188 108 108 148 149 201 Jack I 111 Jack I 111	iiii (3) Western Carolina Maryland N.C. State Jackson (4) Pittsburgh Miami Syracuse Charlotte Jackson (1) Navy Johnson (1) Washington & Lee Johnston (1) West Virginia Jones (2) Northwestern North Carolina Jones (13) Florida Virginia Clemson Florida South Carolina Virginia Georgia Tech Stanford Virginia N.C. State Navy Georgia Tech Wake Forest Kistler (3) Wake Forest	1998 1998 1998 1999 2018 2018 2020 2020 1971 1972 1936 1970 1970 1970 1970 1971 1971 1971 1971
B.J. H 121 121 124 107 162 113 162 113 169 101 123 123 123 123 123 123 128 148 149 1201 102 102 102 102 102 102 102 102 10	iiii (3) Western Carolina Maryland N.C. State Jackson (4) Pittsburgh Miami Syracuse Charlotte Jackson (1) Navy Johnson (1) Maryland Johnston (1) Washington & Lee Johnston (1) West Virginia Jones (2) Northwestern North Carolina Jones (13) Florida Virginia Clemson Florida South Carolina Virginia Georgia Tech Stanford Virginia N.C. State Navy Georgia Tech Wake Forest Kistler (3)	1998 1998 1998 1999 2018 2018 2020 2020 1971 1972 1936 1970 1970 1970 1970 1971 1971 1971 1971

Steve Lach (1) 124 Oregon State	1941 ^{BOWL}
Riley Leonard (1) 130 North Carolina	2022
Cliff Lewis (1) 116 Richmond	1944
Leo Long (1) 115 Colgate	1941
David Lowman (1) 106 Rutgers	1993
Buddy Luper (2) 109 N.C. State 146 North Carolina	1943 1943
Larry Martinez (2) 199 South Carolina 129 N.C. State	1974 1975
Laymarr Marshall (2)	
115 Maryland	1995
116 Navy	1996
George McAfee (2)	
174 Wake Forest 125 Syracuse	1937 1939
125 Syracuse	1939
Jim Miller (1) 110 N.C. State	1943
Stanley Monk (2)	1005
104 N.C. State 130 Rutgers	1985 1987
Buddy Mulligan (1) 125 Richmond	1943
Sonny Odom (1) 113 N.C. State	1964
Robert O'Mara (3)	1001
101 N.C. State 180 Virginia Tech	1936 1938
109 Syracuse	1938
Bob Pascal (1) 157 Wake Forest	1955
Ace Parker (3)	
140 Wake Forest	1935
142 South Carolina 154 Wake Forest	1935 1936
Shaquille Powell (1) 117 Arizona State	
III AI IZUIIA SLALE	LU14
Greg Rhett (4) 109 Wake Forest	1077
154 Georgia Tech	1977 1978
154 Georgia Tech 123 South Carolina	1978
114 Virginia	1978
Robert Rute (1) 103 N.C. State	1941
Frank Ryan (2)	
101 Virginia	1967
149 Clemson	1967
Desmond Scott (2)	
100 N.C. Central 122 Wake Forest	2009 2010
	2010
Thomas Sirk (2)	2015
109 Virginia Tech 155 Indiana	2015 2015 ^{BOWL}
Charlie Smith (3)	1051
104 South Carolina 109 Pittsburgh	1951 1951
124 Virginia Tech	
Red Smith (2)	
125 North Carolina	1952
123 Army West Point	1953

Josh Snead (5) Cincinnati

Georgia Tech

108 Troy Miami Texas A&M

138

102

 2012^{BOWL} 2013 2013 2013^{BOWL}

2014

	2023 MEDIA	GUIDE
Moff	at Storer (1)	
MOTT	Colgate	1940
112	colyate	1740
Fran	k Swiger (1)	
	Georgia Tech	1940
	ocorgia recii	12 10
	Thompson (1)	
125	N.C. State	1971
Eric	Tipton (5)	
110	Virginia Tech	1937
106	Davidson	1937
119	Washington & Lee	1937
149	Davidson	1938
100	Syracuse	1938
Alov	Wade (6)	
109	East Carolina	2002
134	Northwestern	2002
114	Florida State	2002
123	Navv	2002
165	Wake Forest	2002
138	North Carolina	2002
	norm ouronna	
	Ward (2)	400
101	Washington & Lee	
104	North Carolina	1935
Jay 1	Wilkinson (1)	
115	Clemson	1963
Lota	vious Wilks (2)	
137		1996
128	Wake Forest	1999
120	wake rolest	1777
Shau	n Wilson (5)	
245	Kansas	2014
103	Indiana	2015 ^{BOW}
109	Georgia Tech	2016
	North Carolina	2016
107	Davies	2017
176	Baylor	
176	•	
176 Bob	Zwirko (3)	
176 Bob	•	
176 Bob 103	Zwirko (3) Georgia Tech	1969

By Opponent

1. North Carolina
2. Wake Forest 27 25 21 20 13 Georgia Tech
N.C. State
Maryland & Virginia
Clemson & South Carolina Navy 10
Virginia Tech 8
East Carolina, Northwestern,
Rice & Syracuse 5 10. 11. Army West Point, Davidson, Indiana, N.C. Central, Pittsburgh, Tennessee, Vanderbilt & Washington & Lee 4
Charlotte, Florida State 15. & Miami 3 & Miami 3
Alabama, Baylor, Colgate,
Florida, Kansas, Richmond,
Rutgers, VMI & Western Carolina 2
Arizona State, Cincinnati,
Middle Tennessee, N.C. A&T,
Notre Dame, Oregon State,
CMIL Stanford Towas A&M SMU, Stanford, Texas A&M, The Citadel, Troy &

West Virginia

1,000-YARD RUSHERS

I,UUU-TAKD KU	JOHEKO			
1. Chris Douglas	11. Mike Dunn	21. Letavious Wilks	31. Mike Barney	41. Duane Epperson
Year Att. Yards Avg. TD	Year Att. Yards Avg. TD	Year Att. Yards Avg. TD	Year Att. Yards Avg. TD	Year Att. Yards Avg. TD
2000 110 503 4.57 6	1975 103 413 4.01 2	1996 116 554 4.76 2	1974 35 166 4.74 1	1997 51 217 4.26 0
2001 218 841 3.86 7	<u>1976</u>	<u>1997 79 305 3.86 1</u>	<u>1975</u> <u>99</u> <u>487</u> <u>4.92</u> <u>2</u>	1998 44 185 4.21 2
2002 131 640 4.89 2 2003 236 1,138 4.82 6	<u>1977 161 576 3.58 7</u> 1978 125 193 1.54 1	1998 109 362 3.32 6 1999 95 334 3.52 3	<u>1976 71 373 5.25 3</u> <u>1977 82 294 3.59 1</u>	1999 107 324 3.03 2 2000 111 400 3.60 0
2003 236 1,138 4.82 6 Total 695 3,122 4.49 21	Totals 565 1,939 3.43 22	Total 399 1,555 3.90 12	Total 287 1,320 4.60 7	Total 313 1,126 3.60 4
10tul 075 3/122 4.47 21	101413 303 1,707 3.43 EE	10141 377 1,333 3.70 12	10141 201 1/320 4.00 1	10141 313 1/120 3.00 4
2. Steve Jones	12. Roger Boone	22. Alex Wade	32. Justin Boyle	42. Brittain Brown
Year Att. Yards Avg. TD	Year Att. Yards Avg. TD	Year Att. Yards Avg. TD	Year Att. Yards Avg. TD	Year Att. Yards Avg. TD
<u>1970 203 854 4.21 8</u> 1971 193 861 4.46 6	<u>1986 0 0 - 0</u> 1987 137 550 4.02 4	<u>2000 20 66 3.30 1</u> 2001 64 249 3.89 4	2004 50 241 4.82 2 2005 134 458 3.42 9	<u>2017 130 701 5.39 7</u> <u>2018 80 369 4.61 3</u>
1972 287 1,236 4.31 6	1988 185 836 4.52 7	2002 201 979 4.87 4	2006 91 358 3.93 5	2019 12 56 4.67 0
Total 683 2,951 4.32 20	1989 93 514 5.53 4	2003 58 252 4.35 2	2007 75 226 3.01 1	Total 222 1,126 5.07 10
2 Dandy Cuthbart	Total 415 1,900 4.58 15	Total 343 1,546 4.51 11	Total 350 1,283 3.67 17	42 Cross Dhott
3. Randy Cuthbert Year Att. Yards Avg. TD	13. Ace Parker	23. Art Gore	33. George Clark	43. Greg Rhett Year Att. Yards Avg. TD
1988 8 63 7.88 0	Year Att. Yards Avg. TD	Year Att. Yards Avg. TD	Year Att. Yards Avg. TD	1976 2 2 1.00 0
1989 187 1,033 5.52 10	1934 86 325 3.78 3	1973 3 9 3.00 0	1944 89 528 5.93 6	1977 67 292 4.36 1
1990 136 595 4.38 4	<u>1935</u> <u>119</u> <u>884</u> <u>7.43</u> <u>10</u>	1974 125 627 5.02 4	1945 64 530 8.28 7	1978 85 412 4.85 5
<u>1991 19 59 3.11 0</u> 1992 227 1,031 4.54 6	1936 111 647 5.83 6 Total 316 1,856 5.87 19	<u>1975 35 152 4.34 2</u> 1976 152 742 4.88 7	<u>1946 114 190 1.67 3</u> 1947 38 31 0.82 3	1979 121 412 3.41 2 Total 275 1,118 4.07 8
Totals 577 2,781 4.82 20	10tai 310 1,030 3.01 19	Total 315 1,530 4.86 13	Total 305 1,279 4.19 19	10101 273 1,110 4.07 0
	14. Robert Baldwin	·	·	44. Jack Alexander
4. Mataeo Durant	Year Att. Yards Avg. TD	24. Bob Pascal	34. Billy Cox	Year Att. Yards Avg. TD
Year Att. Yards Avg. TD 2018 17 43 2.53 0	<u>1991 2 17 8.50 0</u> 1992 73 312 4.27 7	Year Att. Yards Avg. TD 1953 44 212 4.82 2	Year Att. Yards Avg. TD 1948 57 199 3.49 2	<u>1933</u> <u>59</u> <u>257</u> <u>4.36</u> <u>5</u> 1934 112 429 3.83 5
2019 97 461 4.75 1	1993 70 332 4.74 1	1954 107 561 5.24 9	1949 154 489 3.18 10	1935 61 424 6.95 4
2020 120 817 6.81 8	1994 276 1,187 4.30 12	1955 156 750 4.81 8	1950 191 567 2.97 3	Total 232 1,110 4.79 14
2021 255 1,241 4.87 9	Total 421 1,848 4.39 20	Total 307 1,523 4.96 19	Total 402 1,255 3.12 15	•
Total 489 2,562 5.24 18	15. Jay Calabrese	25. Laymarr Marshall	35. Juwan Thompson	45. Jack Kistler Year Att. Yards Avg. TD
5. Shaun Wilson	Year Att. Yards Avg. TD	Year Att. Yards Avg. TD	Year Att. Yards Avg. TD	Year Att. Yards Avg. TD 1951 119 485 4.08 2
Year Att. Yards Avg. TD	1965 154 658 4.27 9	1994 6 16 2.67 0	2010 25 87 3.48 0	1952 72 390 5.42 2
2014 78 598 7.67 5	1966 175 580 3.31 10	1995 188 708 3.77 13	2011 110 457 4.15 7	1953 64 222 3.47 3
2015 84 424 5.05 3	1967 136 563 4.14 5	<u>1996</u> 115 390 3.39 3	2012 75 352 4.69 1	Total 255 1,097 4.30 7
<u>2016 151 623 4.13 4</u> 2017 162 818 5.05 6	Total 465 1,801 3.87 24	1997 70 359 5.13 3 Total 379 1,473 3.89 19	2013 64 348 5.44 1 Total 274 1,244 4.54 9	46. Mike Bomgardner
Total 475 2,463 5.19 18	16. Tom Davis	10tai 317 1,413 3.07 17	10ta 214 1,244 4.34 7	Year Att. Yards Avg. TD
•	Year Att. Yards Avg. TD	26. Greg Boone	36. Mark Leggett	1972 67 296 4.42 2
6. Mike Grayson	<u>1941 108 569 5.27 7</u>	Year Att. Yards Avg. TD	Year Att. Yards Avg. TD	<u>1973 108 419 3.88 2</u>
Year Att. Yards Avg. TD 1980 78 219 2.81 3	<u>1942 136 417 3.07 9</u> 1943 81 328 4.05 4	<u>1979 34 159 4.68 1</u> 1980 94 340 3.62 1	<u>1960 92 444 4.83 3</u> 1961 86 318 3.70 1	1974 83 345 4.16 2 Total 258 1,060 4.11 6
1981 179 744 4.16 1	1944 137 461 3.37 8	1981 80 502 6.28 2	1962 114 478 4.19 4	10101 200 1,000 4
1982 136 693 5.10 5	Total 462 1,775 3.84 28	1982 78 434 5.56 2	Total 292 1,240 4.25 8	47. Thomas Sirk
1983 181 785 4.34 8 Totals 574 2.441 4.25 17	17 Wray Carlton	Total 286 1,435 5.02 6	27 Bod Smith	Year Att. Yards Avg. TD
Totals 574 2,441 4.25 17	17. Wray Carlton Year Att. Yards Avg. TD	27. George Dutrow	37. Red Smith Year Att. Yards Avg. TD	<u>2014 47 238 5.06 8</u> 2015 163 803 4.93 8
7. Deon Jackson	1956 59 305 5.17 3	Year Att. Yards Avg. TD	1951 99 442 4.47 5	Total 210 1,041 4,96 16
Year Att. Yards Avg. TD	1957 158 833 5.27 8	1956 54 340 6.30 2	1952 79 414 5.24 5	
2017 32 97 3.03 0	<u>1958</u> <u>164</u> <u>636</u> <u>3.88</u> <u>6</u>	<u>1957 135 625 4.63 3</u>	1953 65 372 5.72 6	48. B.J. Hill
<u>2018 161 847 5.26 7</u> 2019 175 641 3.66 6	Total 381 1,774 4.66 17	1958 112 442 3.95 2 Total 301 1,407 4.67 7	Total 243 1,228 5.05 16	Year Att. Yards Avg. TD 1998 192 798 4.16 2
2020 161 682 4.24 5	18. Josh Snead	10141 301 1,401 4.01 1	38. Re'quan Boyette	1999 66 237 3.59 2
Total 526 2,267 4.31 18	Year Att. Yards Avg. TD	28. Elmore Hackney	Year Att. Yards Avg. TD	2000 – DNP –
0. T Bii-	2010 45 221 4.91 1	Year Att. Yards Avg. TD	2005 60 252 4.20 1	2001 0 0 - 0
8. Tony Benjamin Year Att. Yards Avg. TD	<u>2011 – DNP – 2012 99 496 5.01 2</u>	<u>1935</u> <u>70</u> <u>521</u> <u>7.44</u> <u>5</u> 1936	2006 87 388 4.46 2 2007 104 432 4.15 2	Total 258 1,035 4.01 4
Year Att. Yards Avg. TD 1973 114 572 5.02 1	2013 107 651 6.08 2	1937 85 490 5.77 7	2008 - DNP -	49. Mike Curtis
1974 107 381 3.56 5	<u>2014 81 401 4.95 3</u>	Total 232 1,359 5.86 16	2009 63 130 2.06 0	Year Att. Yards Avg. TD
1975 136 674 4.96 6	Total 332 1,769 5.33 8	00 B 1 1 0W	Total 314 1,202 3.83 5	<u>1962</u> <u>100</u> <u>368</u> <u>3.68</u> <u>8</u>
<u>1976 156 624 4.00 3</u>		29. Robert O'Mara Year Att. Yards Avg. TD	39. Desmond Scott	1963 57 169 2.97 3 1964 121 497 4.11 4
Totale 512 2 251 / 20 15	10 Chaquilla Dowall		Jy. Desilivila Scott	Total 278 1,034 3.72 15
Totals 513 2,251 4.39 15	19. Shaquille Powell Year Att. Yards Avg. TD		Year Att. Yards Avg. TD	• • • • • • • • • • • • • • • • • • • •
Totals 513 2,251 4.39 15 9. Jela Duncan	Year Att. Yards Avg. TD 2012 28 93 3.32 0	1936 69 303 4.39 3 1937 102 350 3.43 7	Year Att. Yards Avg. TD 2009 70 262 3.74 1	
9. Jela Duncan Year Att. Yards Avg. TD	Year Att. Yards Avg. TD 2012 28 93 3.32 0 2013 62 344 5.55 2	1936 69 303 4.39 3 1937 102 350 3.43 7 1938 162 703 4.34 5	2009 70 262 3.74 1 2010 120 530 4.42 3	50. Buddy Luper
9. Jela Duncan Year Att. Yards Avg. TD 2012 109 553 5.07 4	Year Att. Yards Avg. TD 2012 28 93 3.32 0 2013 62 344 5.55 2 2014 134 618 4.61 2	1936 69 303 4.39 3 1937 102 350 3.43 7	2009 70 262 3.74 1 2010 120 530 4.42 3 2011 72 367 5.10 2	Year Att. Yards Avg. TD
9. Jela Duncar Year Att. Yards Avg. TD 2012 109 553 5.07 4 2013 113 562 4.97 3	Year Att. Yards Avg. TD 2012 28 93 3.32 0 2013 62 344 5.55 2 2014 134 618 4.61 2 2015 125 542 4.34 3	1936 69 303 4.39 3 1937 102 350 3.43 7 1938 162 703 4.34 5 Total 333 1,356 4.07 15	2009 70 262 3.74 1 2010 120 530 4.42 3 2011 72 367 5.10 2 2012 0 0 - 0	Year Att. Yards Avg. TD 1942 101 454 4.50 1
9. Jela Duncan Year Att. Yards Avg. TD 2012 109 553 5.07 4	Year Att. Yards Avg. TD 2012 28 93 3.32 0 2013 62 344 5.55 2 2014 134 618 4.61 2 2015 125 542 4.34 3	1936 69 303 4.39 3 1937 102 350 3.43 7 1938 162 703 4.34 5	2009 70 262 3.74 1 2010 120 530 4.42 3 2011 72 367 5.10 2	Year Att. Yards Avg. TD 1942 101 454 4.50 1 1943 76 520 6.84 5 1944 - DNP -
9. Jela Duncan Year Att. Yards Avg. TD 2012 109 553 5.07 4 2013 113 562 4.97 3 2014 - DNP - - 2015 67 460 6.87 4 2016 88 450 5.11 6	Year Att. Yards Avg. TD 2012 28 93 3.32 0 2013 62 344 5.55 2 2014 134 618 4.61 2 2015 125 542 4.34 3 Total 349 1,597 4.58 7 20. Eric Tipton	1936 69 303 4.39 3 1937 102 350 3.43 7 1938 162 703 4.34 5 Total 333 1,356 4.07 15 30. Daniel Jones Year Att. Yards Avg. TD 2016 141 486 3.45 7	2009 70 262 3.74 1 2010 120 530 4.42 3 2011 72 367 5.10 2 2012 0 0 - 0 Total 262 1,159 4.42 6 40. Stanley Monk	Year Att. Yards Avg. TD 1942 101 454 4.50 1 1943 76 520 6.84 5 1944 - DNP - 1945 - DNP -
9. Jela Duncar Year Att. Yards Avg. TD 2012 109 553 5.07 4 2013 113 562 4.97 3 2014 — DNP — 2015 67 460 6.87 4	Year Att. Yards Avg. TD 2012 28 93 3.32 0 2013 62 344 5.55 2 2014 134 618 4.61 2 2015 125 542 4.34 3 Total 349 1,597 4.58 7 20. Eric Tipton Year Avg. TD	1936 69 303 4.39 3 1937 102 350 3.43 7 1938 162 703 4.34 5 Total 333 1,356 4.07 15 30. Daniel Jones Year Att. Yards Avg. TD 2016 141 486 3.45 7 2017 161 518 3.22 7	2009 70 262 3.74 1 2010 120 530 4.42 3 2011 72 367 5.10 2 2012 0 0 - 0 Total 262 1,159 4.42 6 40. Stanley Monk Year Avg. TD	Year Att. Yards Avg. TD 1942 101 454 4.50 1 1943 76 520 6.84 5 1944 - DNP - - - 1945 - DNP - - - 1946 38 30 0.79 1
9. Jela Duncan Year Att. Yards Avg. TD 2012 109 553 5.07 4 2013 113 562 4.97 3 2014 - DNP - 2015 67 460 6.87 4 2016 88 450 5.11 6 Total 377 2,025 5.37 17	Year Att. Yards Avg. TD 2012 28 93 3.32 0 2013 62 344 5.55 2 2014 134 618 4.61 2 2015 125 542 4.34 3 Total 349 1,597 4.58 7 20. Eric Tipton Year Att. Yards Avg. TD 1936 112 415 3.71 6	1936 69 303 4.39 3	2009 70 262 3.74 1 2010 120 530 4.42 3 2011 72 367 5.10 2 2012 0 0 - 0 Total 262 1,159 4.42 6 40. Stanley Monk Year Att. Yards Avg. TD 1984 64 166 2.59 0	Year Att. Yards Avg. TD 1942 101 454 4.50 1 1943 76 520 6.84 5 1944 - DNP - 1945 - DNP -
9. Jela Duncan Year Att. Yards Avg. TD 2012 109 553 5.07 4 2013 113 562 4.97 3 2014 - DNP - - 2015 67 460 6.87 4 2016 88 450 5.11 6	Year Att. Yards Avg. TD 2012 28 93 3.32 0 2013 62 344 5.55 2 2014 134 618 4.61 2 2015 125 542 4.34 3 Total 349 1,597 4.58 7 20. Eric Tiptory Year Att. Yards Avg. TD 1936 112 415 3.71 6 1937 125 594 4.75 7 1938 129 577 4.47 4	1936 69 303 4.39 3 1937 102 350 3.43 7 1938 162 703 4.34 5 Total 333 1,356 4.07 15 30. Daniel Jones Year Att. Yards Avg. TD 2016 141 486 3.45 7 2017 161 518 3.22 7	2009 70 262 3.74 1 2010 120 530 4.42 3 2011 72 367 5.10 2 2012 0 0 - 0 Total 262 1,159 4.42 6 40. Stanley Monk Year Att. Yards Avg. TD 1984 64 166 2.59 0 1985 102 431 4.23 3 1986 26 165 6.35 0	Year Att. Yards Avg. TD 1942 101 454 4.50 1 1943 76 520 6.84 5 1944 - DNP - - - 1945 - DNP - - - 1946 38 30 0.79 1
9. Jela Duncar Year Att. Yards Avg. TD 2012 109 553 5.07 4 2013 113 562 4.97 3 2014 — DNP — 2015 67 460 6.87 4 2016 88 450 5.11 6 Total 377 2,025 5.37 17 10. Julius Grantham Year Att. Yards Avg. TD 1982 16 60 3.75 1	Year Att. Yards Avg. TD 2012 28 93 3.32 0 2013 62 344 5.55 2 2014 134 618 4.61 2 2015 125 542 4.34 3 Total 349 1,597 4.58 7 20. Eric Tipton Year Att. Yards Avg. TD 1936 112 415 3.71 6 1937 125 594 4.75 7	1936 69 303 4.39 3	2009 70 262 3.74 1 2010 120 530 4.42 3 2011 72 367 5.10 2 2012 0 0 - 0 Total 262 1,159 4.42 6 40. Stanley Monk Year Avg. TD 1984 64 166 2.59 0 1985 102 431 4.23 3 1986 26 165 6.35 0 1987 102 387 3.79 5	Year Att. Yards Avg. TD 1942 101 454 4.50 1 1943 76 520 6.84 5 1944 - DNP - - - 1945 - DNP - - - 1946 38 30 0.79 1
9. Jela Duncar Year Att. Yards Avg. TD 2012 109 553 5.07 4 2013 113 562 4.97 3 2014 - DNP - 2015 67 460 6.87 4 2016 88 450 5.11 6 Total 377 2,025 5.37 17 10. Julius Grantham Year Avg. TD 1982 16 60 3.75 1 1983 101 556 5.51 5	Year Att. Yards Avg. TD 2012 28 93 3.32 0 2013 62 344 5.55 2 2014 134 618 4.61 2 2015 125 542 4.34 3 Total 349 1,597 4.58 7 20. Eric Tiptory Year Att. Yards Avg. TD 1936 112 415 3.71 6 1937 125 594 4.75 7 1938 129 577 4.47 4	1936 69 303 4.39 3	2009 70 262 3.74 1 2010 120 530 4.42 3 2011 72 367 5.10 2 2012 0 0 - 0 Total 262 1,159 4.42 6 40. Stanley Monk Year Att. Yards Avg. TD 1984 64 166 2.59 0 1985 102 431 4.23 3 1986 26 165 6.35 0	Year Att. Yards Avg. TD 1942 101 454 4.50 1 1943 76 520 6.84 5 1944 - DNP - - - 1945 - DNP - - - 1946 38 30 0.79 1
9. Jela Duncan Year Att. Yards Avg. TD 2012 109 553 5.07 4 2013 113 562 4.97 3 2014 - DNP - 2015 67 460 6.87 4 2016 88 450 5.11 6 Total 377 2,025 5.37 17 10. Julius Grantham Year Att. Yards Avg. TD 1982 16 60 3.75 1 1983 101 556 5.51 5 1984 110 395 3.59 1	Year Att. Yards Avg. TD 2012 28 93 3.32 0 2013 62 344 5.55 2 2014 134 618 4.61 2 2015 125 542 4.34 3 Total 349 1,597 4.58 7 20. Eric Tiptory Year Att. Yards Avg. TD 1936 112 415 3.71 6 1937 125 594 4.75 7 1938 129 577 4.47 4	1936 69 303 4.39 3	2009 70 262 3.74 1 2010 120 530 4.42 3 2011 72 367 5.10 2 2012 0 0 - 0 Total 262 1,159 4.42 6 40. Stanley Monk Year Avg. TD 1984 64 166 2.59 0 1985 102 431 4.23 3 1986 26 165 6.35 0 1987 102 387 3.79 5	Year Att. Yards Avg. TD 1942 101 454 4.50 1 1943 76 520 6.84 5 1944 - DNP - - - 1945 - DNP - - - 1946 38 30 0.79 1
9. Jela Duncar Year Att. Yards Avg. TD 2012 109 553 5.07 4 2013 113 562 4.97 3 2014 - DNP - 2015 67 460 6.87 4 2016 88 450 5.11 6 Total 377 2,025 5.37 17 10. Julius Grantham Year Avg. TD 1982 16 60 3.75 1 1983 101 556 5.51 5	Year Att. Yards Avg. TD 2012 28 93 3.32 0 2013 62 344 5.55 2 2014 134 618 4.61 2 2015 125 542 4.34 3 Total 349 1,597 4.58 7 20. Eric Tiptory Year Att. Yards Avg. TD 1936 112 415 3.71 6 1937 125 594 4.75 7 1938 129 577 4.47 4	1936 69 303 4.39 3	2009 70 262 3.74 1 2010 120 530 4.42 3 2011 72 367 5.10 2 2012 0 0 - 0 Total 262 1,159 4.42 6 40. Stanley Monk Year Avg. TD 1984 64 166 2.59 0 1985 102 431 4.23 3 1986 26 165 6.35 0 1987 102 387 3.79 5	Year Att. Yards Avg. TD 1942 101 454 4.50 1 1943 76 520 6.84 5 1944 - DNP - - - 1945 - DNP - - - 1946 38 30 0.79 1
9. Jela Duncar Year Att. Yards Avg. TD 2012 109 553 5.07 4 2013 113 562 4.97 3 2014 - DNP - - 2015 67 460 6.87 4 2016 88 450 5.11 6 Total 377 2,025 5.37 17 10. Julius Grantham Year Avg. TD 1982 16 60 3.75 1 1983 101 556 5.51 5 1984 110 395 3.59 1 1985 90 301 3.34 3	Year Att. Yards Avg. TD 2012 28 93 3.32 0 2013 62 344 5.55 2 2014 134 618 4.61 2 2015 125 542 4.34 3 Total 349 1,597 4.58 7 20. Eric Tiptory Year Att. Yards Avg. TD 1936 112 415 3.71 6 1937 125 594 4.75 7 1938 129 577 4.47 4	1936 69 303 4.39 3	2009 70 262 3.74 1 2010 120 530 4.42 3 2011 72 367 5.10 2 2012 0 0 - 0 Total 262 1,159 4.42 6 40. Stanley Monk Year Avg. TD 1984 64 166 2.59 0 1985 102 431 4.23 3 1986 26 165 6.35 0 1987 102 387 3.79 5	Year Att. Yards Avg. TD 1942 101 454 4.50 1 1943 76 520 6.84 5 1944 - DNP - - - 1945 - DNP - - - 1946 38 30 0.79 1

TOUCHDOWN RUSHES OF 20+ YARDS

OE Charlie Smith	Virginia Toch 10E1
85, Charlie Smith	Virginia Tech, 1951
85, Shaun Wilson	Indiana, 2015
83, Joel Arrington	Georgia Tech, 1959
83, Justin Boyle	The Citadel, 2004
82, Billy Cox	Maryland, 1948
81, Ronnie Drummer	Miami, 2005
OO Maffat Chanan	Calanta 1040
80, Moffat Storer	Colgate, 1940
80, Buddy Luper	North Carolina, 1943
80, Bernie Blaney	Tennessee, 1955
79, Jasper Davis	Georgia Tech, 1940
78, Jack Alexander	North Carolina, 1935
78, Billy Cox	North Carolina, 1949
78, Re'quan Boyette	Florida State, 2005
75, Herbert Field	Virginia Tech, 1951
75, Deon Jackson	Miami, 2018
74, Riley Leonard	North Carolina, 2022
73, Buddy Mulligan	Richmond, 1946
73, Bill Thompson	Georgia Tech, 1970
73, Thomas Sirk	Indiana, 2015
72, Gordon Carver	Virginia, 1943
70, George Clark	Georgia Tech, 1944
70, Mark Leggett	Clemson, 1960
	Wake Forest 104E
69, George Clark	Wake Forest, 1945
69, Mark Johnson	Maryland, 1972
69, Chris Douglas	North Carolina, 2000
69, Senterrio Landrur	
	Kansas, 2014
69, Shaun Wilson	
68, Jay Wilkinson	Clemson, 1963
68, Shaun Wilson	Kansas, 2014
67, Elmore Hackney	Davidson, 1935
67, Red Smith	North Carolina, 1952
67, Jay Wilkinson	Clemson, 1963
67, Jay Calabrese	South Carolina, 1965
66, Buddy Mulligan	Richmond, 1943
65, George Clark	South Carolina, 1945
65, Jay Wilkinson	Virginia, 1963
65, T.J. Edwards	Ohio, 1986
65, Shaun Wilson	Baylor, 2017
65, Deon Jackson	Charlotte, 2020
	Florido Ctoto 2020
65, Mataeo Durant	Florida State, 2020
64, Jay Wilkinson	Virginia, 1963
64, Stanley Broadie	Navy, 1977
64, Desmond Scott	Wake Forest, 2010
	Wales Farred 1040
63, Steve Lach	Wake Forest, 1940
61, Nick Laney	Wake Forest, 1932
61, Jule Ward	Clemson, 1935
61, Phil Asack	Maryland, 1968
61, Larry Martinez	N.C. State, 1975
61, Daniel Jones	North Carolina, 2018
60, Jule Ward W	lashington & Lee, 1935
	ashington & Lee, 1936
60, George McAfee	Syracuse, 1939
60, George Clark	Wake Forest, 1945
60, Billy Cox	Navy, 1948
60, Randy Cuthbert	Georgia Tech, 1989
60, Riley Leonard	Boston College, 2022
59, Mataeo Durant	Charlotte, 2021
59, Jaquez Moore	Virginia 2022
58, Buddy Mulligan	Virginia, 2022
58 Grea Rhett	Tennessee, 1947
58, Greg Rhett	Tennessee, 1947 Virginia, 1978
58, Shaun Wilson	Tennessee, 1947 Virginia, 1978 Virginia Tech, 2015
	Tennessee, 1947 Virginia, 1978
58, Shaun Wilson 57, Ace Parker	Tennessee, 1947 Virginia, 1978 Virginia Tech, 2015 Wake Forest, 1935
58, Shaun Wilson 57, Ace Parker 57, Robert O'Mara	Tennessee, 1947 Virginia, 1978 Virginia Tech, 2015 Wake Forest, 1935 Virginia Tech, 1938
58, Shaun Wilson 57, Ace Parker 57, Robert O'Mara 57, Mataeo Durant	Tennessee, 1947 Virginia, 1978 Virginia Tech, 2015 Wake Forest, 1935 Virginia Tech, 1938 Kansas, 2021
58, Shaun Wilson 57, Ace Parker 57, Robert O'Mara 57, Mataeo Durant 56, Ace Parker	Tennessee, 1947 Virginia, 1978 Virginia Tech, 2015 Wake Forest, 1935 Virginia Tech, 1938 Kansas, 2021 Wake Forest, 1936
58, Shaun Wilson 57, Ace Parker 57, Robert O'Mara 57, Mataeo Durant	Tennessee, 1947 Virginia, 1978 Virginia Tech, 2015 Wake Forest, 1935 Virginia Tech, 1938 Kansas, 2021
58, Shaun Wilson 57, Ace Parker 57, Robert O'Mara 57, Mataeo Durant 56, Ace Parker	Tennessee, 1947 Virginia, 1978 Virginia Tech, 2015 Wake Forest, 1935 Virginia Tech, 1938 Kansas, 2021 Wake Forest, 1936
58, Shaun Wilson 57, Ace Parker 57, Robert O'Mara 57, Mataeo Durant 56, Ace Parker 56, Frank Killian 56, Moffat Storer	Tennessee, 1947 Virginia, 1978 Virginia Tech, 2015 Wake Forest, 1935 Virginia Tech, 1938 Kansas, 2021 Wake Forest, 1936 Columbia, 1939 Georgia Tech, 1942
58, Shaun Wilson 57, Ace Parker 57, Robert O'Mara 57, Mataeo Durant 56, Ace Parker 56, Frank Killian 56, Moffat Storer 56, Al Woodall	Tennessee, 1947 Virginia, 1978 Virginia Tech, 2015 Wake Forest, 1935 Virginia Tech, 1938 Kansas, 2021 Wake Forest, 1936 Columbia, 1939 Georgia Tech, 1942 West Virginia, 1966
58, Shaun Wilson 57, Ace Parker 57, Robert O'Mara 57, Mataeo Durant 56, Ace Parker 56, Frank Killian 56, Moffat Storer 56, Al Woodall 56, Riley Leonard	Tennessee, 1947 Virginia, 1978 Virginia Tech, 2015 Wake Forest, 1935 Virginia Tech, 1938 Kansas, 2021 Wake Forest, 1936 Columbia, 1939 Georgia Tech, 1942 West Virginia, 1966 N.C. A&T, 2022
58, Shaun Wilson 57, Ace Parker 57, Robert O'Mara 57, Mataeo Durant 56, Ace Parker 56, Frank Killian 56, Moffat Storer 56, Al Woodall	Tennessee, 1947 Virginia, 1978 Virginia Tech, 2015 Wake Forest, 1935 Virginia Tech, 1938 Kansas, 2021 Wake Forest, 1936 Columbia, 1939 Georgia Tech, 1942 West Virginia, 1966 N.C. A&T, 2022 South Carolina, 1935
58, Shaun Wilson 57, Ace Parker 57, Robert O'Mara 57, Mataeo Durant 56, Ace Parker 56, Frank Killian 56, Moffat Storer 56, Al Woodall 56, Riley Leonard	Tennessee, 1947 Virginia, 1978 Virginia Tech, 2015 Wake Forest, 1935 Virginia Tech, 1938 Kansas, 2021 Wake Forest, 1936 Columbia, 1939 Georgia Tech, 1942 West Virginia, 1966 N.C. A&T, 2022 South Carolina, 1935
58, Shaun Wilson 57, Ace Parker 57, Robert O'Mara 57, Mataeo Durant 56, Ace Parker 56, Frank Killian 56, Moffat Storer 56, Al Woodall 56, Riley Leonard 55, Ace Parker	Tennessee, 1947 Virginia, 1978 Virginia Tech, 2015 Wake Forest, 1935 Virginia Tech, 1938 Kansas, 2021 Wake Forest, 1936 Columbia, 1939 Georgia Tech, 1942 West Virginia, 1966 N.C. A&T, 2022

ES	<u>OF</u>	<u>20</u>	+	<u> YA</u>	RI	<u> </u>
55, Wa	It Rappo	ld			Navy	, 1961
55, Jar	nes Dev	onshire	<u> </u>	Virg	jinia,	1965
	nore Had n Davis	kney	W	N.C. S ake Fo		
	n Davis		***	Mary		
53, We	s Chesso		Nor	th Card	olina,	1969
	avious V omas Sir		Nort	Mary		
	taeo Dui		NOI	h Card Charl		
52, Kid	ld Brewe		١	Vake Fo	orest	, 1931
	b Pascal	ndon	E1/	N.C. S		
	arles Loi la Dunca			orida S th Card		
<u>51, Jule</u>	e Ward		Nor	th Card	olina,	1935
	Tipton	sknov	W	lake Fo	rest,	1937
	nore Had la Dunca			lake Fo .C. Cer		
50, Sha	aun Wils	on				2017
	nley Dri			orgia on Coll		
47, Jul	taeo Dui e Ward	diit	Nor	th Card	ege, olina.	1935
47, Ste	ve Lach			Davi	dson	, 1941
	orge Cla			th Card		
	omas Hu taeo Du			rginia h Caro		
45, Bill			Vi	rginia [']	Tech,	1949
	vid Lowr			Rut	gers,	1993
	ris Doug aun Wils		FIO	rida St Kai		2000
	a Dunca	n A	rmy	West P	oint,	2015
44, Bill	ly Cox	Geo	rge V	Vashin	gton,	1949
	orge Mc. bert O'M		W	lake Fo		1937 1938
	rry Barg		W	ake Fo		
	ck Wilson			th Caro		
	ttain Bro nore Hac		N Wachi	.C. Cer	<u>itral,</u>	2018
42, Jas	sper Dav	is .	wasiii	Mary	land	, 1931 , 1941
42, Tor	n Davis			N.C. S	tate,	1942
	entin Ha rdan Waf		Vi	rginia thwest	Tech,	2019
	k Alexar		NUI			1934
41, Ace	Parker			N.C. S	tate,	1935
	nie Falls					1953
41, Len	oy Gallm is Dougl	as		Clem		, <u>1991</u> 2000
41, Chr	is Dougl	as		N.C. St	ate,	2002
	ck Alexa			th Card		
	e Parker n Larue		30u	th Card Richm		
40, Jac	ck Friedl		Vi	rginia '	Tech,	1949
-	rbert Fie		Sou	th Car		
	k Alexa). McRoy			Viro		1933 1953
	h Searl			Vake F	rest	, 1971
	ger Boor			orgia		
	ttie Mont ttain Bro			thwes .C. Cer		
	. White			1	lavy,	1994
38, Sea	an Renfr	ee	M	Virg	inia,	2010
	rdan Wat n Davis	ers		h Caro 'ake Fo		
36, Flo	yd Bell			ake Fo		
	e Bomga			th Card	olina,	1973
	smond S c Tipton	COTT		VII O David	ımıa, İson	2010 1936
35, Bill				Richm	iond,	1949
35, Tor	n Power			Richm	ond,	1950
	b Zwirko bert Bal			N.C. S Mary		
25, NO	-cir Dall			mui y	runu,	2010

35, Desmond Scott

Elon, 2010

35, Juwan Thompson	Virginia,	2012
35, Riley Leonard	Louisville,	2021
34, George Clark		
34, George Clark	Bogue Field,	1743
	ashington & Lee,	
34, Lloyd Caudle	North Carolina,	1953
34, Frank Ryan	Wake Forest,	1965
34, Mike Dunn	Georgia Tech,	1076
34, Mike Dunn	N.C. State,	
34, Shaquille Powell	Miami,	2013
34, Brittain Brown	Baylor,	
33, Steve Jones	Virginia	
33, William Thompsor		
33, B.J. Hill	N.C. State,	
33, Justin Boyle	Vanderbilt,	2006
32, Ace Parker	North Carolina,	
32, Winston Siegfried		
32, Anthony Boone	Troy,	
32, Shaquille Powell	Georgia Tech,	2015
32, Daniel Jones	Georgia Tech,	
32, Deon Jackson	Virginia Tech,	
31, Billy Cox	Richmond,	1949
31, Billy Cox	Virginia Tech,	1949
31, Deon Jackson	Baylor,	
30, George McAfee	Syracuse,	
30, William Wartman	Davidson,	1940
30, Buddy Luper	Virginia,	1943
30, Jack Kistler	Virginia Tech	1051
30, Mike Dunn	North Carolina,	1918
30, Desmond Scott	Richmond	, 2011
29, George McAfee	N.C. State,	1939
29, Tony Benjamin	Wake Forest,	
29, Chris Douglas	Georgia Tech,	
29, Deon Adams	Virginia Tech,	2004
28, Charlie Smith W	ashington & Lee,	1952
	Army West Point,	
28, Mike Dunn	Wake Forest,	
	wake rolest,	1711
28, Greg Rhett	South Carolina,	1978
27, Earle Wentz	N.C. State,	1934
27, Steve Lach	Maryland	
27, Al Hoover	N.C. State	
27, Moffat Storer	Pittsburgh,	
26, Cedric Dargan	Clemson ,	2003
26, Josh Snead	Texas A&M,	2013
25, B.O. Cornelius	Wake Forest,	
25, Art Gore	Tennessee,	
25, Tracy Smith	North Carolina,	1986
25, Roger Boone	Virginia,	1987
25, Ronnie Drummer		
25, Jela Duncan	Miami,	
24, Elmore Hackney	Georgia Tech,	
24, Jasper Davis	N.C. State,	1939
24, Howard Reynolds	Richmond,	
24, Cliff Lewis	South Carolina,	
24, James Futrell	Wake Forest,	
24, Larry Martinez	Wake Forest,	1975
24, Quentin Harris	Miami,	2019
24, Jaquez Moore	Boston College,	
	lashington & Lee,	
23, Buddy Mulligan	N.C. Pre Flight,	1943
23, George Balitsaris	N.C. State,	1943
23, Fred Folger Geo		
	N C Ctata	1052
23, Herbert Field	N.C. State,	
23, Billy Futrell	Wake Forest,	
23, Mike Grayson	Wake Forest,	1980
23, Laymarr Marshall	Wake Forest,	
23, Alex Wade	Maryland,	
	Coordin Tool	2002
23, Ronnie Drummer	Georgia Tech,	
23, Desmond Scott	N.C. Central,	
23, Anthony Boone	Memphis,	
22, Randy Cuthbert	North Carolina,	
22, Thaddeus Lewis	Kansas,	<u> 2009</u>

22, Eli Pancol	North Carolina, 2020
21, B.O. Cornelius	N.C. State, 1934
21, William Wartman	Davidson, 1941
21, George Clark	North Carolina, 1944
21, George Clark	Alabama, 1944
21, John Friedlund	Navy, 1948
21, Mataeo Durant	Northwestern, 2021
20, Herbert Field	N.C. State, 1952
20, Bernie Blaney	Pennsylvania, 1954
20, Bryant Aldridge	North Carolina, 1954
20, Bernie Blaney	Tennessee, 1955
20, Hal McElhaney	William & Mary, 1955
20, Bernie Blaney	William & Mary, 1955
20, Oliver Rudy	North Carolina, 1955
20, Hal McElhaney	SMU, 1956
20, George Dutrow	Wake Forest, 1956
20, Wray Carlton	Rice, 1957
20, Wray Carlton	North Carolina, 1957
20, Bob Zwirko	N.C. State, 1969
20, Roger Boone	Wake Forest, 1989
20, Brandon Connette	Virginia, 2010
20, Brandon Connette	Georgia Tech, 2010
20, Juwan Thompson	Tulane, 2011
Lo, outlan monipson	raidile, 2011

RECEIVING RECORDS

Mos	t Pass Receptions, (Game
1	Corey Thomas	16 vs. Georgia Tech, 1997
2.	Roger Boone	15 vs. Vanderbilt, 1988
3.	Jon Jensen	14 vs. North Carolina, 1994
	Jordan Moore	14 vs. Pittsburgh, 2022
5.	Henley Carter	13 vs. Clemson, 1968
	Wes Chesson	13 vs. Clemson, 1970
	Mark Militello	13 vs. Clemson, 1983
	Mark Militello	13 vs. Georgia Tech, 1983
	Roger Boone	13 vs. Wake Forest, 1988
44	Corey Thomas	13 vs. Virginia, 1995
11.	Ceep Youmans	12 vs. N.C. State, 1950
	Mike Grayson	12 vs. South Carolina, 1983
	Roger Boone	12 vs. Georgia Tech, 1987
	Scottie Montgomery Conner Vernon	12 vs. Vanderbilt, 1998 12 vs. Boston College, 2010
	Donovan Varner	12 vs. Boston College, 2011
	Jamison Crowder	12 vs. Texas A&M, 2013
	T.J. Rahming	12 vs. Virginia, 2015
	T.J. Rahming	12 vs. Northwestern, 2017
	T.J. Rahming	12 vs. Northwestern, 2017
21.	Dave Dunaway	11 vs. Maryland, 1966
۷۱.	Wes Chesson	11 vs. Virginia, 1968
	Chris Castor	11 vs. Wake Forest, 1982
	Mark Militello	11 vs. North Carolina, 1982
	Clarkston Hines	11 vs. N.C. State, 1987
	Roger Boone	11 vs. North Carolina, 1988
	Aaron Shaw	11 vs. Maryland, 1991
	Bill Khayat	11 vs. Wisconsin, 1994
	Johnny Williams	11 vs. Northwestern, 2008
	Donovan Varner	11 vs. Wake Forest, 2009
	Desmond Scott	11 vs. Stanford, 2012
	Desmond Scott	11 vs. Wake Forest, 2012
	Conner Vernon	11 vs. Miami, 2012
	Jamison Crowder	11 vs. Memphis, 2013
	Johnell Barnes	11 vs. Tulane, 2015
	Jake Bobo	11 vs. Northwestern, 2021
	Jalon Calhoun	11 vs. Wake Forest, 2022
38.	Marcel Courtillet	10 vs. Georgia Tech, 1968
	Wes Chesson	10 vs. South Carolina, 1970
	Doug Green	10 vs. North Carolina, 1985
	Bill Khayat	10 vs. Clemson, 1994
	Mark Wilson	10 vs. Virgina, 1995
	Mike Hart	10 vs. N.C. State, 2001
	Ben Patrick	10 vs. Clemson, 2005
	Jomar Wright	10 vs. Miami, 2006
	Donovan Varner	10 vs. North Carolina, 2008
	Conner Vernon	10 vs. N.C. State, 2009
	Conner Vernon Conner Vernon	10 vs. Elon, 2010 10 vs. FIU, 2012
	Jamison Crowder Desmond Scott	10 vs. Stanford, 2012 10 vs. Georgia Tech, 2012
	Conner Vernon	
	Jamison Crowder	10 vs. Cincinnati, 2012 10 vs. Navy, 2013
	Jamison Crowder	10 vs. Wake Forest, 2013
	T.J. Rahming	10 vs. Wake Forest, 2015
	T.J. Rahming	10 vs. Pittsburgii, 2016
	i.v. Namining	10 vs. miaiili, 2010

Mos	t Pass Receptions, Season		
1	Jamison Crowder	2013	108
2.	Conner Vernon	2012	85
	Jamison Crowder	2014	85
4.	Jamison Crowder	2012	76
<u>4.</u> 5.	T.J. Rahming	2018	75
6.	Wes Chesson	1970	74
	Jake Bobo	2021	74
8.	Roger Boone	1988	73
	Conner Vernon	2010	73
10.	Conner Vernon	2011	70
	T.J. Rahming	2016	70
12.	Clarkston Hines	1988	68
13.	Mike Grayson	1983	66
	Desmond Scott	2012	66
15.	Henley Carter	1968	65
	Donovan Varner	2009	65
	T.J. Rahming	2017	65
18.	Mark Militello	1983	63
19.	Roger Boone	1987	62
	Jalon Calhoun	2022	62
21.	Clarkston Hines	1989	6
	Eron Riley	2008	6
	Donovan Varner	2011	61

Mos	Most Pass Receptions Per Game, Season			
1.	Jamison Crowder (108-14)	2013	7.71	
2.	Wes Chesson (74-10)	1970	7.40	
3.	Roger Boone (73-11)	1988	6.64	
4.	Conner Vernon (85-13)	2012	6.54	
	Jamison Crowder (85-13)	2014	6.54	
6.	Henley Carter (65-10)	1968	6.50	
7.	Clarkston Hines (68-11)	1989	6.18	

Mos	st Pass Receptions, Ca	reer	
1.	Conner Vernon	2009-12	283
	Jamison Crowder	2011-14	283
3.	T.J. Rahming	2015-18	253
4.	Donovan Varner	2008-11	207
5.	Jalon Calhoun	2019-pres.	203
6.	Clarkston Hines	1986-89	189
7.	Scottie Montgomery	1996-99	171
8.	Roger Boone	1986-89	168
9.	Corey Thomas	1994-97	165
10.	Wes Chesson	1968-70	164
11.	Randy Cuthbert	1988-92	147
12.	Eron Riley	2005-08	144
13.	Desmond Scott	2009-12	143
14.	Doug Green	1983-87	142
15.	Mike Grayson	1980-83	141
16.	Austin Kelly	2007-10	129
17.	Jake Bobo	2018-21	126
18.	Johnathan Lloyd	2015-18	124
19.	Mark Militello	1980-83	122
	Jomar Wright	2004-07	122
21.	Walter Jones	1988-91	119
22.	Max McCaffrey	2012-15	117
23.	Noah Gray	2017-20	105
24.	Cedric Jones	1978-81	99
25.	Stan Crisson	1961-63	98
	Issac Blakeney	2012-14	98
27.	Stanley Dorsey	1990-93	96
	Ben Erdeljac	1997-01	96
29.	Bill Khayat	1992-95	93
	Richmond Flowers	1997-99	93

Brandon Braxton
32. Ron Frederick

Dave Colonna

Henley Carter

36. Chris Taylor

Brad Breedlove

2010-13

1979-81

1986-89

1990-93

1966-68

2015-18

93

92

92

92

91

90

37.	Robert Baldwin	1991-94	89
	Chris Douglas	2000-03	89
39.	Jason Cooper	1984-87	87
40.	Mike Hart	1998-01	86
41.	Julius Grantham	1983-86	84
42.	Tom Hall	1975-77	83
43.	Troy Slade	1973-75	82
44.	Shaun Wilson	2014-17	81
45.	Ben Patrick	2003-05	79
46.	Jeff Hodrick	1994-97	78
47.	Cooper Helfet	2010-11	77
48.	Chuck Drulis	1963-65	76
	Jon Jensen	1992-94	76
	Khary Sharpe	2001-03	76
51.	Dave Dunaway	1964-66	75
	Reggie Love	2000-03	75
53.	Scott Russell	1981-84	74
54.	Chris Castor	1979-82	73
55.	Raphael Chestnut	2005-08	72
56.	Tee Moorman	1958-60	71
	Marcel Courtillet	1967-69	71
	Chris Brown	1988-91	71

Mo	Most Pass Receptions Per Game, Career			
1.	Conner Vernon (283-48)	2009-12	5.90	
2.	Wes Chesson (164-30)	1968-70	5.47	
3.	Jamison Crowder (283-52)	2011-14	5.44	
4.	T.J. Rahming (253-50)	2015-18	5.06	
5.	Roger Boone (168-36)	1987-89	4.67	
6.	Donovan Varner (207-46)	2008-11	4.50	
7.	Clarkston Hines (198-44)	1986-89	4.30	

Mos	Most Receiving Yards, Game		
1.	Chris Castor	283 vs. Wake Forest, 1982	
2.	Corey Thomas	276 vs. Georgia Tech, 1997	
3.	Clarkston Hines	251 vs. Wake Forest, 1989	
4.	Scottie Montgomery	243 vs. Vanderbilt, 1998	
5.	T.J. Rahming	240 vs. Temple, 2018	
6.	Eron Riley	235 vs. Navy, 2007	
7.	Henley Carter	209 vs. Clemson, 1968	
8.	Jamison Crowder	203 vs. Miami, 2012	
9.	Jordan Moore	199 vs. Pittsburgh, 2022	
10.	Clarkston Hines	192 vs. N.C. State, 1987	
11.	T.J. Rahming	190 vs. Virginia, 2015	
12.	Wes Chesson	189 vs. South Carolina, 1970	
13.	Cedric Jones	183 vs. Maryland, 1981	
14.	Conner Vernon	181 vs. Wake Forest, 2010	
15.	Tom Powers	180 vs. Richmond, 1950	
	Conner Vernon	180 vs. FIU, 2012	
17.	Wes Chesson	176 vs. Virginia, 1968	
	Jomar Wright	176 vs. Miami, 2006	
19.	Jon Jensen	174 vs. North Carolina, 1994	
	Donovan Varner	174 vs. Wake Forest, 2009	
	Jalon Calhoun	174 vs. Wake Forest, 2022	
22.	Richmond Flowers	173 vs. Maryland, 1999	
23.	Scottie Montgomery	172 vs. Virginia, 1999	
24.	Roger Boone	169 vs. Georgia Tech, 1987	
25.	Cedric Jones	167 vs. Virginia, 1981	
	Jamison Crowder	167 vs. Clemson, 2012	
27.	Marcel Courtillet	166 vs. Michigan, 1968	
28.	Mike Hart	165 vs. N.C. State, 2001	
	Donovan Varner	165 vs. Miami, 2009	
	Jamison Crowder	165 vs. Pittsburgh, 2014	

Most Receiving Yards, Season

11103	re necessing rands, se	45011	
1.	Jamison Crowder	2013	1,360
2.	Clarkston Hines	1989	1,149
3.	Clarkston Hines	1987	1,093
4.	Wes Chesson	1970	1,080
5.	Jamison Crowder	2012	1,074
	Conner Vernon	2012	1,074
7.	Clarkston Hines	1988	1,067
8.	Donovan Varner	2009	1,047
9.	Jamison Crowder	2014	1,044
10.	Conner Vernon	2010	973
11.	Conner Vernon	2011	956
12.	Chris Castor	1982	952
13.	Henley Carter	1968	892
14.	Jalon Calhoun	2022	873
15.	Cedric Jones	1981	832
16.	Eron Riley	2007	830
17.	Scottie Montgomery	1999	819
18.	T.J. Rahming	2018	811
19.	Doug Green	1985	804
20.	T.J. Rahming	2017	795
21.	Wes Chesson	1968	794
	Jake Bobo	2021	794
23.	Scottie Montgomery	1998	793
24.	Conner Vernon	2009	746
25.	T.J. Rahming	2016	742
26.	Donovan Varner	2010	736
27.	Mark Militello	1982	725
28.	Jalon Calhoun	2021	718
29.	Donovan Varner	2011	713
30.	Corey Thomas	1997	707
31.	Richmond Flowers	1998	704

Most Receiving Yards Per Game, Season

1.	Wes Chesson (1,080-10)	1970	108.00
2.	Clarkston Hines (1,149-11)	1989	104.45
3.	Clarkston Hines (1,093-11)	1987	99.36
4.	Jamison Crowder (1,360-14)	2013	97.14
5.	Clarkston Hines (1,067-11)	1988	97.00
6.	Henley Carter (892-10)	1968	89.20

Most Receiving Yards, Career

.,	t mooding range our		
1.	Conner Vernon	2009-12	3,749
2.	Jamison Crowder	2011-14	3,641
3.	Clarkston Hines	1986-89	3,318
4.	T.J. Rahming	2015-18	2,919
<u>4.</u> 5.	Donovan Varner	2008-11	2,660
6.	Eron Riley	2005-08	2,413
7.	Wes Chesson	1968-70	2,399
8.	Scottie Montgomery	1996-99	2,379
9.	Jalon Calhoun	2019-pres.	2,360
10.	Corey Thomas	1994-97	2,297
11.	Doug Green	1983-87	2,082
12.	Walter Jones	1988-91	1,968
13.	Cedric Jones	1978-81	1,732
14.	Jomar Wright	2004-07	1,638
15.	Stanley Dorsey	1990-93	1,507
16.	Brad Breedlove	1990-93	1,500
17.	Mark Militello	1980-83	1,493
18.	Roger Boone	1986-89	1,444
19.	Jake Bobo	2018-21	1,441
20.	Austin Kelly	2007-10	1,439
21.	Richmond Flowers	1997-99	1,415
22.	Chris Castor	1979-82	1,384

Most Receiving Yards Per Game, Career

1.	Wes Chesson (2,399-30)	1968-70	79.97
2.	Conner Vernon (3,749-48)	2009-12	78.10
3.	Clarkston Hines (3,318-44)	1986-89	75.41
4.	Jamison Crowder (3,641-52)	2011-14	70.02
5.	T.J. Rahming (2,919-50)	2015-18	58.38
6.	Donovan Varner (2,660-46)	2008-11	57.83
7.	Eron Riley (2,413-45)	2005-08	53.62

Highest Yards Per Reception, Game (4 rec.)

ı.	10111 POWEIS (4-180)	45.0 VS. KICIIIII0IIU, 1950
2.	Clarkston Hines (6-251)	41.83 vs. Wake Forest, 1989
3.	Eron Riley (6-235)	39.17 vs. Navy, 2007
4.	Dave Dunaway (4-156)	39.00 vs. Rice, 1965
5.	Chuck Herring (4-146)	36.50 vs. Clemson, 1984
6.	Cedric Jones (5-167)	33.40 vs. Virginia, 1981
7.	Eron Riley (4-130)	32.50 vs. Clemson, 2005
8.	Brad Breedlove (5-160)	32.00 vs. Clemson, 1991
	Conner Vernon (4-128)	32.00 vs. Va. Tech, 2009
10.	Walter Jones (5-159)	31.80 vs. Rutgers, 1991
11.	Clarkston Hines (4-123)	30.75 vs. Vanderbilt, 1987
12.	Cedric Jones (6-183)	30.50 vs. Maryland, 1981
13.	Wes Chesson (5-150)	30.00 vs. North Carolina, 1970

Highest Yards Per Reception, Season (25 rec.)

ıııyı	iest latus i et Neception,	3603011 (£3	166.7
1.	Eron Riley (40-830)	2007	20.75
2.	Chris Castor (46-952)	1982	20.70
3.	Eron Riley (32-643)	2006	20.09
4.	Cedric Jones (42-832)	1981	19.81
5.	Clarkston Hines (57-1,093)	1987	19.18
6.	Clarkston Hines (61-1,149)	1989	18.84
7.	Mike Hart (31-540)	2000	17.42
8.	Chuck Herring (37-627)	1984	16.95
9.	Wes Chesson (47-794)	1968	16.89
10.	Walter Jones (31-518)	1991	16.71
11.	Brad Breedlove (35-524)	1992	16.52
12.	Ben Erdeljac (42-684)	2001	16.29
13.	Donovan Varner (65-1,047)	2009	16.11
14.	Walter Jones (36-578)	1988	16.06
15.	Mike Hart (30-476)	2001	15.87
16.	Troy Slade (31-489)	1974	15.774
17.	Walter Jones (33-520)	1989	15.768
18.	Doug Green (51-804)	1985	15.765
19.	Corey Thomas (45-707)	1997	15.711
20.	Clarkston Hines (68-1,067)	1988	15.69

Highest Yards Per Reception, Career (70 rec.)

9	icat fulua i ci neception,	ource (10	
1.	Chris Castor (73-1,384)	1979-82	18.96
2.	Clarkston Hines (189-3,318)	1986-89	17.56
3.	Cedric Jones (99-1,732)	1978-81	17.49
4	Eron Riley (144-2,413)	2005-08	16.77
5.	Walter Jones (119-1,968)	1988-91	16.54
6.	Brad Breedlove (92-1,500)	1990-93	16.30
7.	Troy Slade (82-1,334)	1973-75	16.27
8.	Mike Hart (86-1,370)	1998-01	15.93
9.	Stanley Dorsey (96-1,507)	1990-93	15.70
10.	Dave Dunaway (75-1,145)	1964-66	15.27
11.	Richmond Flowers (93-1,415)	1997-99	15.22
12.	Ron Frederick (92-1,373)	1979-81	14.92
13.	Doug Green (142-2,082)	1983-87	14.66
14.	Wes Chesson (164-2,399)	1968-70	14.63
<u>15.</u>	Jon Jensen (76-1,080)	1992-94	14.21
16.	Dave Colonna (92-1,295)	1986-89	14.08
17.	Corey Thomas (162-2,267)	1994-97	13.99
18.	Henley Carter (91-1,267)	1966-68	13.92
19.	Scottie Montgomery (171-2,379)	1996-99	13.91
20.	Ben Erdeljac (97-1,304)	1997-01	13.44
21.	Jomar Wright (122-1,638)	2004-07	13.43
22.	Conner Vernon (283-3,749)	2009-12	13.25
23.	Tom Hall (83-1,099)	1975-77	13.24
24.	Jamison Crowder (283-3,641)	2011-14	12.87
25.	Donovan Varner (207-2,660)	2008-11	12.85

Most	Games, 1+	Pass	Reception,	Season
4	I: C			2012

1.	Jamison Crowder	2013	14
	Braxton Deaver	2013	14
3.	Jamison Crowder	2012	13
	Desmond Scott	2012	13
	Conner Vernon	2012	13
	Issac Blakeney	2014	13
	Jamison Crowder	2014	13
	Max McCaffrey	2015	13
	T.J. Rahming	2017	13
	Johnathan Lloyd	2018	13
	T.J. Rahming	2018	13
	Chris Taylor	2018	13

Most Games, 1+ Pass Reception, Career

1.	Conner Vernon	2009-12	48
2.	T.J. Rahming	2015-18	47
3.	Jamison Crowder	2011-14	46
	Jalon Calhoun	2019-pres.	46
5.	Donovan Varner	2008-11	43
6.	Corey Thomas	1994-97	4
	Desmond Scott	2009-12	4
8.	Eron Riley	2005-08	40
9.	Randy Cuthbert	1988-92	38
	Scottie Montgomery	1996-99	38
11.	Doug Green	1983-87	37
	Austin Kelly	2007-10	37
	Max McCaffrey	2012-15	37

Most Games, 2+ Pass Receptions, Season

		2042	
1.	Jamison Crowder	2013	14
	Braxton Deaver	2013	14
3.	Jamison Crowder	2012	13
	Desmond Scott	2012	13
	Conner Vernon	2012	13
	Jamison Crowder	2014	13
	T.J. Rahming	2017	13
	Johnathan Lloyd	2018	13
9.	Austin Kelly	2009	12
	Donovan Varner	2010	12
	Conner Vernon	2011	12
	Max McCaffrey	2015	12
	T.J. Rahming	2018	12
	Noah Gray	2019	12
	Jake Bobo	2021	12
	Jalon Calhoun	2021	12

Most Games, 2+ Pass Receptions, Career

1.	Conner Vernon	2009-12	47
2.	Jamison Crowder	2011-14	44
3.	Jalon Calhoun	2019-pres.	43
4.	T.J. Rahming	2015-18	39
5.	Donovan Varner	2008-11	38
6.	Corey Thomas	1994-97	37
7.	Desmond Scott	2009-12	35
8.	Scottie Montgomery	1996-99	34
	Eron Riley	2005-08	34
10.	Clarkston Hines	1986-89	33
11.	Randy Cuthbert	1988-92	31
12.	Walter Jones	1988-91	29
	Austin Kelly	2007-10	29
	Max McCaffrey	2012-15	29

Mos	st Games, 5+ Pass Rec	ceptions, Season	
1.	Jamison Crowder	2013	13
2.	Conner Vernon	2012	11
	Jamison Crowder	2014	11
4.	Jamison Crowder	2012	10
5.	Wes Chesson	1970	9
	Roger Boone	1987	9
	Conner Vernon	2010	9
	Conner Vernon	2011	9
	Jalon Calhoun	2022	9
10.	Henley Carter	1968	8
	Clarkston Hines	1988	8
	T.J. Rahming	2016	8
	Jake Bobo	2021	8

Mos	st Games, 5+ Pass Rec	eptions, Career	
1.	Conner Vernon	2009-12	34
	Jamison Crowder	2011-14	34
3.	T.J. Rahming	2015-18	24
4.	Jalon Calhoun	2019-pres.	22
5.	Clarkston Hines	1986-89	21
6.	Wes Chesson	1968-70	18
	Donovan Varner	2008-11	18
8.	Roger Boone	1986-89	17
	Scottie Montgomery	1996-99	17
10.	Doug Green	1983-87	15
11.	Randy Cuthbert	1988-92	14
12.	Mike Grayson	1980-83	13
	Corey Thomas	1994-97	13

	eptions, Season	
Jamison Crowder	2013	4
Roger Boone	1988	3
Desmond Scott	2012	3
Conner Vernon	2012	3
Wes Chesson	1970	2
Mark Militello	1983	2
Bill Khayat	1994	2
Conner Vernon	2010	2
T.J. Rahming	2016	2
	Roger Boone Desmond Scott Conner Vernon Wes Chesson Mark Militello Bill Khayat Conner Vernon	Roger Boone 1988 Desmond Scott 2012 Conner Vernon 2012 Wes Chesson 1970 Mark Militello 1983 Bill Khayat 1994 Conner Vernon 2010

Mo	st Games, 10+ Pass F	Receptions, Career	
1.	Conner Vernon	2009-12	6
2.	Jamison Crowder	2011-14	5
	T.J. Rahming	2015-18	5
4.	Roger Boone	1986-89	4
5.	Wes Chesson	1968-70	3
	Mark Militello	1980-83	3
	Donovan Varner	2008-11	3
	Desmond Scott	2009-12	3

Mos	Most Consecutive Games, 1+ Pass Reception				
1.	Conner Vernon	2009-12	48		
2.	Jamison Crowder	2011-14	41		
3.	Desmond Scott	2009-12	39		
4.	Donovan Varner	2008-11	37		
	Jalon Calhoun	2019-22	37		
6.	Scottie Montgomery	1996-99	35		
7.	Randy Cuthbert	1988-92	34		
8.	Roger Boone	1986-89	28		
	Clarkston Hines	1986-89	28		
10.	Doug Green	1983-87	27		
11	Noah Gray	2018-20	26		

1.	Jamison Crowder	41
	(Last 1 game of 2011; all 13 games of 2012; all 14 games of 2013; all 13 games of 2014)	
2.	Clarkston Hines	28
	(Last 6 games of 1987; all 11 games of 1988; all 11 games of 1989)	
	Conner Vernon	28
	(Last 3 games of 2010; all 12 games of 2011; all 13 games of 2012)	
4.	Donovan Varner	27
	(Last 10 games of 2009; all 12 games in 2010; first 5 games of 2011))
	T.J. Rahming	27
	(Last 3 games of 2016; all 13 games of 2017; first 11 games of 2018)	
6.	Jalon Calhoun	23
	(Last 9 games of 2020; all 12 games of 2021; First two games of 20	22)
7.	Desmond Scott	21
	(Last 8 games of 2011; all 13 games of 2012)	
8.	Scottie Montgomery	19
	(Last 8 games of 1998; all 11 games of 1999)	
9.	Johnathan Lloyd	18
	(Last 5 games of 2017; all 13 games of 2018)	
	Noah Gray	18
	(All 12 games of 2019; First 6 games of 2020)	
11.	Eron Riley	17
	(Last 7 games of 2007; first 10 games of 2008)	
	Conner Vernon	17
	(Last 9 games of 2009; first 8 games of 2010)	
13.	Roger Boone	16
	(All 11 games of 1987; first 5 games of 1988)	

Мо	st Consecutive Games, 5+ Pass Rec	eptions
1.	Conner Vernon	10
	(Last 3 games of 2010; first 7 games of 2011)	
2.	Jamison Crowder	9
	(Last 2 games of 2012; first 7 games of 2013)	
3.	Clarkston Hines	8
	(Last 6 games of 1987; first 2 games of 1988)	
	Jamison Crowder	8
_	(Last 6 games of 2013; first 2 games of 2014)	
5.	Wes Chesson	7
	(Last 3 games of 1969; first 4 games of 1970)	
	Roger Boone	7
	(Last 6 games of 1987; first game of 1988)	
	Jamison Crowder	7
	(Last 7 games of 2014)	
8.	Mike Grayson	6
	(Games 2-7 of 1983)	
	Conner Vernon	6
	(First 6 games of 2012)	
	Jake Bobo	6
	(First 6 games of 2021)	
	Jalon Calhoun	6
_	(Games 2-7 of 2021)	

Mo	Most Touchdown Receptions, Game			
1.	Corey Thomas	4 vs. Georgia Tech, 1997		
	Eron Riley	4 vs. Navy, 2007		
3.	Stan Crisson	3 vs. Clemson, 1963		
	Dave Dunaway	3 vs. Rice, 1965		
	Chris Castor	3 vs. Wake Forest, 1982		
	Doug Green	3 vs. North Carolina, 1985		
	Clarkston Hines	3 vs. Georgia Tech, 1987		
	Clarkston Hines	3 vs. N.C. State, 1987		
	Clarkston Hines	3 vs. Tennessee, 1988		
	Clarkston Hines	3 vs. Army West Point, 1989		
	Clarkston Hines	3 vs. Wake Forest, 1989		
	Clarkston Hines	3 vs. North Carolina, 1989		
	Eron Riley	3 vs. Navy, 2008		

Mos	Most Touchdown Receptions, Season			
1.	Clarkston Hines	1989	17	
2.	Chris Castor	1982	13	
3.	Clarkston Hines	1987	11	
4.	Cedric Jones	1981	10	
	Clarkston Hines	1988	10	
6.	Eron Riley	2007	9	
7.	Doug Green	1985	8	
	Corey Thomas	1994	8	
	Eron Riley	2008	8	
	Donovan Varner	2009	8	
	Jamison Crowder	2012	8	
	Conner Vernon	2012	8	
	Jamison Crowder	2013	8	
	T.J. Rahming	2018	8	
15.	Stan Crisson	1963	7	
	Keith Ewell	1988	7	
	Corey Thomas	1997	7	
	Issac Blakeney	2014	7	

Mos	st Touchdown Receptio	ns, Career	
1.	Clarkston Hines	1986-89	38
2.	Corey Thomas	1994-97	25
3.	Jamison Crowder	2011-14	23
4.	Eron Riley	2005-08	22
5.	Cedric Jones	1978-81	21
	Conner Vernon	2009-12	21
7.	Doug Green	1983-87	18
8.	Chris Castor	1978-82	17
	Walter Jones	1988-91	17
10.	Stanley Dorsey	1990-93	13
	Scottie Montgomery	1996-99	13
	Donovan Varner	2008-11	13
	T.J. Rahming	2015-18	13
	Jalon Calhoun	2019-pres.	13

Mo	st Seasons, 3+ Touchdown Receptions	
1.	Walter Jones (1988-89-90-91)	4
	Corey Thomas (1994-95-96-97)	4
	Conner Vernon (2009-10-11-12)	4
4.	Wes Chesson (1968-69-70)	3
	Cedric Jones (1979-80-81)	3
	Clarkston Hines (1987-88-89)	3
	Stanley Dorsey (1990-92-93)	3
	Scottie Montgomery (1997-98-99)	3
	Eron Riley (2006-07-08)	3
	Jamison Crowder (2012-13-14)	3
	Max McCaffrey (2013-14-15)	3
	Jalon Calhoun (2019-21-22)	3

Most	Seasons, 5+ louchdown Receptions	
1.	Clarkston Hines (1987-88-89)	3
	Corey Thomas (1994-95-97)	3
	Jamison Crowder (2012-13-14)	3
4.	Cedric Jones (1980-81)	2
	Doug Green (1985-86)	2
	Walter Jones (1990-91)	2
	Eron Riley (2007-08)	2
	Conner Vernon (2011-12)	2

Mos	t Seasons, 10+ Touchdown Receptions	
1.	Clarkston Hines (1987-88-89)	3
2.	Cedric Jones (1981)	1
	Chris Castor (1982)	1

Mos	t Consecutive Games, 1+ TD Reception	
1.	Chris Castor	6
	(1982: Tennessee, S. Carolina, Virginia, Navy, Va. Tech & Clemson)	
	Clarkston Hines	6
	(1987: GT, WF, N.C. State & N. Carolina; 1988: NW & Tenn.)	
3.	Cedric Jones	5
	(1981: Virginia, East Carolina, Virginia Tech, Clemson & Maryland)	
4.	Clarkston Hines	4
	(1988: N.C. State & N. Carolina; 1989: S. Carolina & Northwestern)	
	Clarkston Hines	4
	(1989: Virginia, Clemson, Army West Point & Maryland)	
	Corey Thomas	4
	(1996: N.C. State, Wake Forest & N. Carolina; 1997: N.C. State)	

Most Games, 2+ TD Receptions, Season			
1.	Clarkston Hines	1989	5
2.	Chris Castor	1982	4
	Clarkston Hines	1987	4

Most Games, 2+ TD Receptions, Career			
1.	Clarkston Hines	1986-89	10
2.	Chris Castor	1978-82	5
	Conner Vernon	2009-12	5
	Jamison Crowder	2011-14	5
5.	Cedric Jones	1978-81	4
	Doug Green	1983-87	4
	Walter Jones	1988-91	4
	Corey Thomas	1994-97	4
	Eron Riley	2005-08	4

Most Touchdown Receptions of 20+ Yards, Game 1. Tom Powers (66, 48 & 46) 3 vs. Richmond, 1950

	Chris Castor (42, 38 & 35)	3 vs. Wake Forest, 1982
	Eron Riley (76, 69 & 35)	3 vs. Navy, 2007
4.	30 with 2; last Jalon Calho	oun (38 & 24)

2 vs. North Carolina A&T, 2019

Most Touchdown Receptions of 20+ Yards, Season **Chris Castor** 1982 2. **Clarkston Hines** 1987 7 Jamison Crowder 2012 7 4. Cedric Jones 1981 6 **Clarkston Hines** 1989 6 **Corey Thomas** 1994 6 2007 Eron Riley 6 8. Keith Ewell 1988 5 5 **Eron Riley** 2008 2009 5 Donovan Varner

2012

5

Conner Vernon

Mos	st Touchdown Receptio	ns of 20+ Yards, C	Career	
1.	Jamison Crowder	2011-14	16	
2.	Clarkston Hines	1986-89	14	
	Eron Riley	2005-08	14	
4.	Chris Castor	1978-80, 82	13	
	Corey Thomas	1994-97	13	
	Conner Vernon	2009-12	13	
7.	Cedric Jones	1978-81	10	
	Walter Jones	1988-91	10	
	Jalon Calhoun	2019-pres.	10	
10.	Doug Green	1983, 85-87	9	
11.	Scottie Montgomery	1996-99	8	

Most Touchdown Receptions of 50+ Yards, Game 1. Dave Dunaway (60 & 62) 2 vs. Rice, 1965 Clarkston Hines (76 & 97) 2 vs. Wake Forest, 1989 Brad Breedlove (55 & 72) 2 vs. Clemson, 1991 Eron Riley (69 & 76) 2 vs. Navy, 2007 Conner Vernon (51 & 70) 2 vs. Wake Forest, 2010

Mo	st Touchdown Receptions	of 50+ Yards, S	eason
1	Jamison Crowder	2012	5
2.	Eron Riley	2007	4
	Jamison Crowder	2013	4
4.	Conner Vernon	2010	3
	Johnathan Lloyd	2018	3
6.	Buddy Mulligan	1946	2
	Ed Post	1954	2
	Mark Leggett	1961	2
	Dave Dunaway	1965	2
	Dave Dunaway	1966	2
	Troy Slade	1973	2
	Cedric Jones	1979	2
	Chris Castor	1980	2
	Clarkston Hines	1989	2
	Walter Jones	1990	2
	Brad Breedlove	1991	2

Mos	st Touchdown Receptio	ns of 50+ Yards,	s, Career	
1.	Jamison Crowder	2011-14	10	
2.	Eron Riley	2005-08	5	
3.	Dave Dunaway	1964-66	4	
	Walter Jones	1988-91	4	
	Conner Vernon	2009-12	4	
	Johnathan Lloyd	2015-18	4	
7.	Cedric Jones	1978-81	3	
	Chris Castor	1978-82	3	
	Clarkston Hines	1986-89	3	

100-Yard Receiving Games, Season

1	Jamison Crowder	2013	7
2.	Clarkston Hines	1987	6
	Clarkston Hines	1988	6
	Clarkston Hines	1989	6
5.	Wes Chesson	1970	5
	Donovan Varner	2009	5
	Jamison Crowder	2012	5
	Conner Vernon	2012	5
9.	Wes Chesson	1968	4
	Conner Vernon	2010	4
	Jamison Crowder	2014	4

100-Yard Receiving Games, Career

1.	Clarkston Hines	1986-89	18
2.	Jamison Crowder	2011-14	16
3.	Conner Vernon	2009-12	14
4.	Wes Chesson	1968-70	9
	Donovan Varner	2008-11	9
6.	T.J. Rahming	2015-18	8
7.	Mark Militello	1981-83	6
	Doug Green	1983-87	6
	Eron Riley	2005-08	6
10.	Richmond Flowers	1997-99	5
	Jalon Calhoun	2019-pres	5
12.	Cedric Jones	1978-81	4
	Stanley Dorsey	1990-93	4
	Scottie Montgomery	1996-99	4
	, ,		

Most Consecutive Games, 100+ Receiving Yards

1.	Clarkston Hines	7
	(1987: WF, NCS & NC; 1988: NW, TENN, CIT & UVA)	
2.	Four tied with	3
	last T.J. Rahming	
	(2016: North Carolina, Pittsburgh & Miami)	

Most Seasons, 50+ Receptions

ı.	Conner vernon (2009-10-11-12)	4
2.	Clarkston Hines (1987-88-89)	3
	Scottie Montgomery (1997-98-99)	3
	Donovan Varner (2009-10-11)	3
	Jamison Crowder (2012-13-14)	3
	T.J. Rahming (2016-17-18)	3

Most Seasons, 60+ Receptions

1.	Donovan Varner (2009-10-11)	3
	Conner Vernon (2010-11-12)	3
	Jamison Crowder (2012-13-14)	3
	T.J. Rahming (2016-17-18)	3
5.	Roger Boone (1987-88)	2
	Clarkston Hines (1988-89)	2

Most Seasons, 70+ Receptions

1.	Conner Vernon (2010-11-12)	3
	Jamison Crowder (2012-13-14)	3
3.	T.J. Rahming (2016-18)	2
4.	Wes Chesson (1970)	1
	Roger Boone (1973)	1
	lake Roho (2021)	1

Most Seasons, 80+ Receptions

1.	Jamison Crowder (2013-14)	2
2.	Conner Vernon (2012)	1

Most Seasons, 90+ Receptions 1. Jamison Crowder (2013)

Most	Seasons, 100+ Receptions
1.	Jamison Crowder (2013)

	Seasons, 500+ Receiving Yards	Tw	Players, 600+ Receiving Yards, Season			Pass Receptions, 2 Teammates, Season	
١.	Corey Thomas (1994-95-96-97) 4	1.	Henley Carter (892) & Wes Chesson (794) Chris Castor (952) & Mark Militello (725)	1968	1.	Conner Vernon (85) & Jamison Crowder (76), 2012	161
	Conner Vernon (2009-10-11-12) 4	2.		1982	2.	Jamison Crowder (108) & Braxton Deaver (46), 2013	154
	T.J. Rahming (2015-16-17-18) 4	3.	Clarkston Hines (1,067) & Roger Boone (630)	1988	3.	Conner Vernon (85) & Desmond Scott (66), 2012	151
	Wes Chesson (1968-69-70) 3	4.	Corey Thomas (707) & Scottie Montgomery (633)	1997	4.	Jamison Crowder (108) & Brandon Braxton (39), 2013	
	Clarkston Hines (1987-88-89) 3	<u>5.</u>	Scottie Montgomery (793) & Richmond Flowers (704		5.	Jamison Crowder (76) & Desmond Scott (66), 2012	142
	Walter Jones (1988-89-91) 3	6.	Scottie Montgomery (819) & Richmond Flowers (649)		6.	Roger Boone (73) & Clarkston Hines (68), 1988	141
	Scottie Montgomery (1997-98-99)	7.	Donovan Varner (1,047), Conner Vernon (746) &		7.	Jamison Crowder (108) & Max McCaffrey (26), 2013	134
	Eron Riley (2006-07-08) 3		Austin Kelly (625)	2009	8.	Conner Vernon (73) & Donovan Varner (60), 2010	133
	Donovan Varner (2009-10-11) 3	8.	Conner Vernon (973) & Donovan Varner (736)	2010	9.	Jamison Crowder (85) & Issac Blakeney (47), 2014	132
	Jamison Crowder (2012-13-14) 3	9.	Conner Vernon (956) & Donovan Varner (713)	2011	10.	Conner Vernon (70) & Donovan Varner (61), 1983	131
Most	Seasons, 600+ Receiving Yards	10.	Jamison Crowder (1,074), Conner Vernon (1,074)				
MUSE			Desmond Scott (666)	2012		Pass Receptions, 3 Teammates, Season	1
ı. 2.		11.	Jamison Crowder (1,360) & Braxton Deaver (600)	2013	1.	Conner Vernon (85), Jamison Crowder (76) &	
		12.	T.J. Rahming (811) & Johnathan Lloyd (604)	2018		Desmond Scott (66), 2012	227
	Scottie Montgomery (1997-98-99) 3	13.	Jake Bobo (794) & Jalon Calhoun (718)	2021	2.	Conner Vernon (85), Jamison Crowder (76) &	
	Eron Riley (2006-07-08) 3	14.	Jalon Calhoun (873) & Jordan Moore (656)	2022		Isaac Blakeney (32), 2012	193
	Donovan Varner (2009-10-11) 3					Jamison Crowder (108), Braxton Deaver (46) &	
	Jamison Crowder (2012-13-14) 3	Tw	o Players, 700+ Receiving Yards, Season			Brandon Braxton (39), 2013	193
	T.J. Rahming (2016-17-18) 3	1.	Henley Carter (892) & Wes Chesson (794)	1968	4.	Conner Vernon (85), Jamison Crowder (76) &	
Most	Seasons, 700+ Receiving Yards	2.	Chris Castor (952) & Mark Militello (725)	1982		Juwan Thompson (24), 2012	185
	Conner Vernon (2009-10-11-12) 4	3.	Scottie Montgomery (793) & Richmond Flowers (704) 1998	5.	Conner Vernon (73), Donovan Varner (60) &	
2.	Clarkston Hines (1987-88-89) 3	4.	Donovan Varner (1,047) & Conner Vernon (746)	2009		Austin Kelly (47), 2010	180
	Donovan Varner (2009-10-11) 3	5.	Conner Vernon (973) & Donovan Varner (736)	2010		Jamison Crowder (108), Braxton Deaver (46) &	
	Jamison Crowder (2012-13-14) 3	6.	Conner Vernon (956) & Donovan Varner (713)	2011		Max McCaffrey (29), 2013	180
		7.	Jamison Crowder (1,074) & Conner Vernon (1,074)	2012	7.	Roger Boone (73), Clarkston Hines (68) &	
	•	8.	Jake Bobo (794) & Jalon Calhoun (718)	2021		Walter Jones (36), 1988	177
		<u> </u>	and bose (17 1) a date. damagn (110)		8.	Mike Grayson (66), Mark Militello (63) &	
	Scottie Montgomery (1998-99)	Tw	Players, 800+ Receiving Yards, Season	1	٥.	Scott Russell (47), 1983	176
	Jalon Calhoun (2021-22) 2	1	Jamison Crowder (1,074) & Conner Vernon (1,074)	2012	9.	Donovan Varner (65), Conner Vernon (55) &	
Most	Seasons, 800+ Receiving Yards	<u> </u>	Sumson Growaer (1,014) & Conner Vernon (1,014)	LUIL	٠.	Austin Kelly (54), 2009	174
	Clarkston Hines (1987-88-89) 3	Twe	Players, 900+ Receiving Yards, Season	1		Conner Vernon (70), Donovan Varner (61) &	
	Conner Vernon (2010-11-12) 3	1.	Jamison Crowder (1,074) & Conner Vernon (1,074)	2012		Cooper Helfet (43), 2011	174
	Jamison Crowder (2012-13-14) 3	1.	Jamison Crowder (1,074) & Conner Vernon (1,074)	2012		Jamison Crowder (76), Desmond Scott (66) &	114
	Jailison Crowder (2012-13-14) 5	Twe	Players, 1,000+ Receiving Yards, Seaso	.m		Isaac Blakeney (32), 2012	174
Most	Seasons, 900+ Receiving Yards		Jamison Crowder (1,074) & Conner Vernon (1,074)	2012		Isdac Diakelley (32), 2012	114
	Clarkston Hines (1987-88-89) 3	<u>1. </u>	Jamison Crowder (1,074) & Conner Vernon (1,074)	2012	Most	Receiving Yards, 2 Teammates, Season	
	Conner Vernon (2010-11-12) 3	The	ee Players, 500+ Receiving Yards, Seaso	. n		Jamison Crowder (1,074) &	
	Jamison Crowder (2012-13-14) 3		Clarkston Hines (1,067), Roger Boone (630),	JII	1.		2 1 4 0
4.	Wes Chesson (1970)	1.		1000	2.	Conner Vernon (1,074), 2012	2,148
	Chris Castor (1982) 1	2.	Walter Jones (578) & Dave Colonna (524)	1988	۷.	Jamison Crowder (1,360) &	1000
	Donovan Varner (2009)	۷.	Bill Khayat (562), Corey Thomas (558) &	1004		Braxton Deaver (600), 2013	1,960
		_	Jon Jensen (526)	1994	3.	Donovan Varner (1,047) &	1 700
Most	Seasons, 1,000+ Receiving Yards	3.	Donovan Varner (1,047), Conner Vernon (746) &		_	Conner Vernon (746), 2009	1,793
l.	Clarkston Hines (1987-88-89) 3	_	Austin Kelly (625)	2009	4.	Jamison Crowder (1,074) &	
	Jamison Crowder (2012-13-14) 3	4.	Jamison Crowder (1,074), Conner Vernon (1,074)			Desmond Scott (666), 2012	1,740
3.	Wes Chesson (1970)		Desmond Scott (666)	2012		Conner Vernon (1,074) &	
	Donovan Varner (2009) 1					Desmond Scott (666), 2012	1,740
	Conner Vernon (2012)		ee Players, 600+ Receiving Yards, Seaso	on	6.	Jamison Crowder (1,360) &	
		1.	Donovan Varner (1,047), Conner Vernon (746) &			Brandon Braxton (361), 2013	1,721
Two	Players, 10+ Receptions, Game		Austin Kelly (625)	2009	7.	Conner Vernon (973) &	
l.	Virginia, 1995	2.	Jamison Crowder (1,074), Conner Vernon (1,074)	&		Donovan Varner (736), 2010	1,709
	Corey Thomas (13) & Marc Wilson (10)		Desmond Scott (666)	2012	8.	Roger Boone (630) &	
2.	Stanford, 2012					Clarkston Hines (1,067), 1988	1,697
	Desmond Scott (11) & Jamison Crowder (10)	Fou	ır Players, 500+ Receiving Yards, Seasoı	n	9.	Henley Carter (892) &	
	n	1.	Clarkston Hines (1,067), Roger Boone (630),			Wes Chesson (794), 1968	1,686
	Players, 100+ Receiving Yards, Game		Walter Jones (578) & Dave Colonna (524)	1988	10.	Roger Boone (587) &	
	Wake Forest, 1980 Ron Frederick (6-135) & Cedric Jones (7-104)					Clarkston Hines (1,093), 1987	1,680
2.	North Carolina, 1983 Scott Russell (7-102) & Doug Green (5-101)	Tw	Players, 5+ Receiving TDs, Season				
3.	Vanderbilt, 1987 Clarkston Hines (4-123) & Doug Green (6-100)	1.	Clarkston Hines (10) & Keith Ewell (7)	1988	Most	Receiving Yards, 3 Teammates, Season	1
	N.C. State, 1987 Clarkston Hines (11-192) & Dave Colonna (6-101)	2.	Scottie Montgomery (5) & Richmond Flowers (5		1.	Jamison Crowder (1,074), Conner Vernon (1,074	
	The Citadel, 1988 Walter Jones (7-139) & Clarkston Hines (3-108)	3.	Eron Riley (9) & Jomar Wright (5)	2007		Desmond Scott (666), 2012	2,814
	North Carolina, 1988 Roger Boone (11-138) & Clarkston Hines (8-104)	4.	Jamison Crowder (8) & Conner Vernon (8)	2012	2.	Donovan Varner (1,047), Conner Vernon (746) 8	
7.	North Carolina, 1993 Jon Jensen (3-107) & Stanley Dorsey (7-104)	5.	Issac Blakeney (7) & Jamison Crowder (6)	2014		Austin Kelly (625), 2009	2,418
В.	North Carolina, 1994 Jon Jensen (14-174) & Bill Khayat (8-104)	6.	T.J. Rahming (8), Davis Koppenhaver (7)	2017	3.	Jamison Crowder (1,360), Braxton Deaver (600	
	Virginia, 1995 Marc Wilson (10-156) & Corey Thomas (13-132)	٥.	& Johnathan Lloyd (5)	2018	٥.	Brandon Braxton (361), 2013	2,321
10.	Maryland, 1999 Richmond Flowers (8-173) & S. Montgomery (9-121)	7			1		L,JL
	Clemson, 2005 Eron Riley (4-130) & Ben Patrick (10-100)	1.	Jordan Moore (5) & Sahmir Hagans (5)	2022	4.	Clarkston Hines (1,067), Roger Boone (630) & Walter Jones (578) 1988	2,275
	Maryland, 2009 Donovan Varner (8-120) & Conner Vernon (5-102)	Torr	Diavors 64 Dessiving The Sesser			Walter Jones (578), 1988	د,داع
	Virginia, 2009 Donovan Varner (7-113) & Conner Vernon (7-103)	IW	Players, 6+ Receiving TDs, Season	1000			
	Elon, 2010 Conner Vernon (10-129) & Donovan Varner (7-123)	1.	Clarkston Hines (10) & Keith Ewell (7)	1988			
	FIU, 2011 Conner Vernon (8-117) & Donovan Varner (7-111)	2.	Jamison Crowder (8) & Conner Vernon (8)	2012			
	FIU, 2012 Conner Vernon (10-180) & Jamison Crowder (6-102)	3.	Issac Blakeney (7) & Jamison Crowder (6)	2014			
	Miami, 2012 Jamison Crowder (8-203) & Conner Vernon (11-109)	4.	T.J. Rahming (8) & Davis Koppenhaver (7)	2018			
	Texas A&M, 2013 Jamison Crowder (8-203) & Braxton Deaver (6-116)	_	B(T. B () TO 5				
	Wake Forest, 2014 Issac Blakeney (7-107) & Jamison Crowder (8-102)	Tw	Players, 7+ Receiving TDs, Season				
	Virginia, 2015 T.J. Rahming (12-190) & Anthony Nash (5-104)	1.	Clarkston Hines (10) & Keith Ewell (7)	1988			
		2.	Jamison Crowder (8) & Conner Vernon (8)	2012			
	Northwestern, 2022 Jalon Calhoun (10-108) & Eli Pancol (4-106)	3.	T.J. Rahming (8) & Davis Koppenhaver (7)	2018			
22.	Wake Forest, 2022 Jalon Calhoun (11-174) & Sahmir Hagans (8-139)						

Two Players, 8+ Receiving TDs, Season

1. Jamison Crowder (8) & Conner Vernon (8)

2012

	Pass Receptions, 2 WRs		t Pass Receptions, WR-TE-RB Combinati	on		t Players, 10+ Pass Receptions	
	Conner Vernon (85) &	1.	Mike Grayson (66), Mark Militello (63) &	17/	1.	2008	. 1
	Jamison Crowder (76), 2012 161	_	Scott Russell (47), 1983	176		(Eron Riley 61, Johnny Williams 30, Jay Hollingsworth 25	
	Conner Vernon (85) &	2.	Clarkston Hines (68), Dave Colonna (34) &	475		Donovan Varner 21, Raphael Chestnut 19, Tielor Robinson	
	<u>Desmond Scott (66), 2012</u> 151		Roger Boone (73), 1988	175		16, Brett Huffman 12, Clifford Harris 14, Sheldon Bell 14,	
	Jamison Crowder (108) &	3.	Jamison Crowder (108), Braxton Deaver (46) &		_	Austin Kelly 13, Tony Jackson 12)	-1/
	Brandon Braxton (39), 2013 147		Jela Duncan (13), 2013	167	2.	1991	10
	Jamison Crowder (76) &	4.	Jamison Crowder (108), Braxton Deaver (46) &			2015	10
	Desmond Scott (66), 2012 142		Shaquille Powell (8), 2013	162	_	2021	10
	Jamison Crowder (108) &	5.	Jamison Crowder (108), Braxton Deaver (46) &		<u>5.</u>	10 times; last 2021	;
	Max McCaffrey (26), 2013 134		Juwan Thompson (7), 2013	161	Maa	t Disyana 201 Base Becantians	
	Conner Vernon (73) &	6.	Jamison Crowder (108), Braxton Deaver (46) &			t Players, 20+ Pass Receptions	,
	Donovan Varner (60), 2010 133		Josh Snead (6), 2013	160	1.	2002	
	Jamison Crowder (85) &	7.	Clarkston Hines (61), Dave Colonna (35) &			(Khary Sharpe 30, Senterrio Landrum 29, Lance Johnson	
	Issac Blakeney (47), 2014 132		Randy Cuthbert (50), 1989	146		25, Andy Roland 22, Reggie Love 22, Chris Douglas 21,	
	Conner Vernon (70) & Donovan Varner (61), 2011 131	8.	Mark Militello (52), Carl Franks (49) &		2.	Calen Powell 20, Alex Wade 20) 1995	_
	Jake Bobo (74) & Jalon Calhoun (56), 2021 130		Mike Grayson (40), 1982	141	3.	1992	
	Jamison Crowder (108) &		Clarkston Hines (57), Dave Colonna (22) &		٥.	1993	,
	Issac Blakeney (19), 2013 127		Roger Boone (62), 1987	141		2011	ì
	T.J. Rahming (75) & Johnathan Lloyd (51), 2018 126		Conner Vernon (73), Cooper Helfet (34) &			2015	6
	Jamison Crowder (108) &		Desmond Scott (34), 2010	141		2016	ì
	Johnell Barnes (15), 2013 123		Conner Vernon (85), Issac Blakeney (32) &			2018	í
13.	Jalon Calhoun (62) & Jordan Moore (60), 2022 122		Juwan Thompson (24), 2012	141	9.	11 times; last 2022	
	Pass Receptions, 2 TEs		t Pass Receptions, WR-RB Combination		Mos	t Players, 30+ Pass Receptions	
	Bill Khayat (49) &	1.	Roger Boone (73) &		1.	1989	5
	John Farquhar (22), 1994 71	_	Clarkston Hines (68), 1988	141		(Clarkston Hines 61, Randy Cuthbert 50, Dave Colonna 35	ō,
	Tee Moorman (54) &	2.	Mike Grayson (66) &			Walter Jones 33, Roger Boone 32)	
	Paul Widener (13), 1960 67	_	Mark Militello (63), 1983	129		2010	
	Jeff Hodrick (34) &	3.	Jamison Crowder (108) &			(Conner Vernon 73, Donovan Varner 60, Austin Kelly 47,	
	Bill Khayat (23), 1995 57		Jela Duncan (13), 2013	121		Cooper Helfet 34, Desmond Scott 34)	
	Ben Patrick (32) &	4.	Roger Boone (62) &			2015	
	Andy Roland (20), 2004 52		Clarkston Hines (57), 1987	119		(Max McCaffrey 52, T.J. Rahming 43, Shaquille Powell 35	,
	Noah Gray (51) &	5.	Jamison Crowder (108) &			Johnell Barnes 34, Anthony Nash 32)	
	Jake Marwede (1), 2019 52	_	Shaquille Powell (8), 2013	116	4.	1982	4
	Cooper Helfet (43) &	6.	Jamison Crowder (108) &			1988	4
	Braxton Deaver (8), 2011 51	_	Juwan Thompson (7), 2013	115		1994	4
	Erich Schneider (30) &	7.	Jamison Crowder (108) &			2009	4
	Daniel Helm (21), 2016 51	_	Josh Snead (6), 2013	114		2011	4
	Issac Blakeney (32) &	8.	Clarkston Hines (61) &	444	-	2012	
	David Reeves (18), 2012 50		Randy Cuthbert (50), 1989	111	10.	12 times; last 2022	;
	Dave Colonna (35) &	9.	Walter Jones (36) &	100	Maa	t Disyana 401 Page Pagentions	
	Bud Zubereer (14), 1989 49		Roger Boone (73), 1988	109		t Players, 40+ Pass Receptions	
	Braxton Deaver (46) &		Conner Vernon (85) &	100	1.	1982	
	David Reeves (3), 2013 49		Juwan Thompson (24), 2012	109		(Mark Militello 52, Carl Franks 49, Chris Castor 46, Mike Grayson 4 2011	0)
	Aaron Shaw (28) &		(40)
	John Farquhar (20), 1991 48		t Pass Receptions, WR-TE Combination		3.	(Conner Vernon 70, Donovan Varner 61, Cooper Helfet 43, Brandon Braxton 1983	40)
	Jeff Hodrick (34) &	1.	Jamison Crowder (108) &	45.4	٥.	2009	-
	Gerald Ford (14), 1996 48	_	Braxton Deaver (46), 2013	154		2010	-
M 4	D D 4' O DD .	2.	Conner Vernon (85) &	447		2012	-
	Pass Receptions, 2 RBs	_	Issac Blakeney (32), 2012	117		LUIL	_
	Mike Grayson (66) &	3.	Conner Vernon (70) &	440	Mos	t Players, 50+ Pass Receptions	
	Julius Grantham (27), 1983 93 Roger Boone (73) &	4.	Cooper Helfet (43), 2011 Jamison Crowder (108) &	113	1.	2009 (Donovan Varner 65, Conner Vernon 55, Austin Kelly 54)	3
		4.		111		2012 (Conner Vernon 85, Jamison Crowder 76, Desmond Scott 66)	3
	John Rymiszewski (14), 1988 87	5.	David Reeves (3), 2013	111	3.	1983 (Mike Grayson 66, Mark Militello 63)	- 7
	Roger Boone (62) &	Э.	Mike Grayson (66) &	110		1987 (Roger Boone 62, Clarkston Hines 57)	2
	Stanley Monk (21), 1987 83	6.	Scott Russell (47), 1983 Jamison Crowder (76) &	110		1988 (Roger Boone 73, Clarkston Hines 68)	2
	Randy Cuthbert (50) &	0.		100		1989 (Clarkston Hines 61, Randy Cuthbert 50)	2
	Roger Boone (32), 1989 82	7.	Issac Blakeney (32), 2012	108		2010 (Conner Vernon 73, Donovan Varner 60)	2
	Randy Cuthbert (46) &	1.	Conner Vernon (73) &	107		2011 (Conner Vernon 70, Donovan Varner 61)	2
	Chris Brown (14), 1990 60	8.	Cooper Helfet (34), 2010	107		2018 (T.J. Rahming 75, Johnathan Lloyd 51)	2
	Randy Cuthbert (37) &	0.	Donovan Varner (61) &	10.4		2021 (Jake Bobo 74, Jalon Calhoun 56)	7
	Robert Baldwin (23), 1992 60	0	Cooper Helfet (43), 2011	104		2022 (Jalon Calhoun 62, Jordan Moore 60)	
	Chris Brown (38) &	9.	Conner Vernon (85) &	102			
	Ray Wright (18), 1991 56	10	David Reeves (18), 2012	103	Mos	t Players, 60+ Pass Receptions	
	Shaquille Powell (35) &	10.	Clarkston Hines (68) &	102	1.	2012 (Conner Vernon 85, Jamison Crowder 76, Desmond Scott 66)	3
	Shaun Wilson (19), 2015 54	_	Dave Colonna (34), 1988	102	2.	1983 (Mike Grayson 66, Mark Militello 63)	2
	Mike Grayson (40) &					1988 (Roger Boone 62, Clarkston Hines 57)	2
	Joel Blunk (11), 1982 51					2010 (Conner Vernon 73, Donovan Varner 60)	2
	Robert Baldwin (29) &					2011 (Conner Vernon 70, Donovan Varner 61)	2
	David Lowman (21), 1993 50					2022 (Jalon Calhoun 62, Jordan Moore 60)	
	Shaun Wilson (36) & Prittain Brown (14) 2017					(D() = 0 - 0 - 0	
	Brittain Brown (14), 2017 50				Mos	t Players, 70+ Pass Receptions	
					1.	2012 (Conner Vernon 85, Jamison Crowder 76)	- 2

Most	Pacc	Receptions	Rv A	WR	Game
MIOZE	L a 2 2	VECENTION	DV A	AA LZ -	vallle

1.	Corey Thomas	16 vs. Georgia Tech, 1997
2.	Jon Jensen	14 vs. North Carolina, 1994
	Jordan Moore	14 vs. Pittsburgh, 2022
4.	Henley Carter	13 vs. Clemson, 1968
	Wes Chesson	13 vs. Clemson, 1970
	Mark Militello	13 vs. Clemson, 1983
	Mark Militello	13 vs. Georgia Tech, 1983
	Corev Thomas	13 vs. Virginia, 1995

Most Pass Receptions By A WR, Season

1.	Jamison Crowder	2013	108
2.	Conner Vernon	2012	85
	Jamison Crowder	2014	85
4.	Jamison Crowder	2012	76
5.	T.J. Rahming	2018	75
6.	Wes Chesson	1970	74
	Jake Bobo	2021	74
8.	Conner Vernon	2010	73
9.	Conner Vernon	2011	70
	T.J. Rahming	2016	70
11.	Clarkston Hines	1988	68
12.	Desmond Scott	2012	66
13.	Henley Carter	1968	65
	Donovan Varner	2009	65
	T.J. Rahming	2017	65

Most Pass Receptions By A WR, Career

1.	Conner Vernon	2009-12	283
	Jamison Crowder	2011-14	283
3.	T.J. Rahming	2015-18	253
4.	Donovan Varner	2008-11	207
5.	Jalon Calhoun	2019-pres.	203
6.	Clarkston Hines	1986-89	189
7.	Scottie Montgomery	1996-99	171
8.	Corey Thomas	1994-97	165
9.	Wes Chesson	1968-70	164
10.	Fron Riley	2005-08	144

Most Touchdown Receptions By A WR, Game

1.	Corey Thomas	4 vs. Georgia Tech, 1997
	Eron Riley	4 vs. Navy, 2007
3.	Chris Castor	3 vs. Wake Forest, 1982
	Doug Green	3 vs. North Carolina, 1985
	Clarkston Hines	3 vs. Georgia Tech, 1987
	Clarkston Hines	3 vs. N.C. State, 1987
	Clarkston Hines	3 vs. Tennessee, 1988
	Clarkston Hines	3 vs. Army West Point, 1989
	Clarkston Hines	3 vs. Wake Forest, 1989
	Clarkston Hines	3 vs. North Carolina, 1989
	Eron Riley	3 vs. Navy, 2008

Most Touchdown Receptions By A WR, Season

1.	Clarkston Hines	1989	17
2.	Chris Castor	1982	13
3.	Clarkston Hines	1987	11
4.	Cedric Jones	1981	10
	Clarkston Hines	1988	10
6.	Eron Riley	2007	9
7.	Doug Green	1985	8
	Corey Thomas	1994	8
	Eron Riley	2008	8
	Donovan Varner	2009	8
	Jamison Crowder	2012	8
	Conner Vernon	2012	8
	Jamison Crowder	2013	8
	T.J. Rahming	2018	8

Most Touchdown Receptions By A WR, Career

1.	Clarkston Hines	1986-89	38
2.	Corey Thomas	1994-97	25
3.	Jamison Crowder	2011-14	23
4.	Eron Riley	2005-08	22
5.	Cedric Jones	1978-81	21
	Conner Vernon	2009-12	21
7.	Chris Castor	1978-82	17
	Walter Jones	1988-91	17
9.	Doug Green	1983-87	16
10.	Stanley Dorsey	1990-93	13
	Scottie Montgomery	1996-99	13
	Donovan Varner	2008-11	13
	T.J. Rahming	2015-18	13
	Jalon Calhoun	2019-pres.	13

Most Pass Receptions By A TE, Game

1.	Corren Youmans	12 vs. N.C. State, 1950
2.	Tee Moorman	11 vs. South Carolina, 1960
	Dave Dunaway	11 vs. Maryland, 1966
	Bill Khayat	11 vs. Wisconsin, 1994
5.	Bill Khayat	10 vs. Clemson, 1994
	Mike Hart	10 vs. N.C. State, 2001
	Ben Patrick	10 vs. Clemson, 2005

Most Pass Receptions By A TE, Season

1.	Tee Moorman	1960	54
2.	Noah Gray	2019	5
3.	Carl Franks	1982	49
	Bill Khayat	1994	49
5.	Stan Crisson	1963	48
6.	Scott Russell	1983	47
7.	Braxton Deaver	2013	46
8.	Dave Dunaway	1966	43
	Cooper Helfet	2011	43
10.	Corren Youmans	1950	40
11.	Chuck Drulis	1965	39
	Jason Cooper	1986	39
13.	Dave Colonna	1989	35
	Aaron Shaw	1990	35
15.	Dave Colonna	1988	34
	Jeff Hodrick	1995	34
	Jeff Hodrick	1996	34
	Cooper Helfet	2010	34

Most Pass Receptions By A TE, Career

1	Noah Gray	2017-20	105
2.	Stan Crisson	1961-63	98
3.	Bill Khayat	1992-95	93
4.	Dave Colonna	1986-89	92
5.	Jason Cooper	1984-87	87
6.	Mike Hart	1998-01	86
7.	Ben Patrick	2003-05	79
8.	Jeff Hodrick	1994-97	78
9.	Cooper Helfet	2010-11	77
10.	Chuck Drulis	1963-65	76

Most Touchdown Receptions By A TE, Game

1. Stan Crisson		3 vs. Clemson, 1963
	Dave Dunaway	3 vs. Rice, 1965

Most Touchdown Receptions By A TE, Season

1.	Stan Crisson	1963	7
	Davis Koppenhaver	2018	7
3.	Howard Pitt	1952	6
4.	Dave Dunaway	1965	5
5.	Chuck Drulis	1964	4
	Glenn Sandefur	1977	4
	Dan Clark	1992	4
	Mike Hart	2001	4
	Brandon King	2007	4
	Cooper Helfet	2011	4
	Braxton Deaver	2013	4
	Nicky Dalmolin	2022	4

Most Touchdown Receptions By A TE, Career

MUS	most touchiown receptions by A 1E, career			
1.	Davis Koppenhaver	2014-18	12	
2.	Stan Crisson	1961-63	10	
3.	Dave Dunaway	1964-66	9	
4.	Noah Gray	2017-20	8	
5.	Bill Khayat	1992-95	7	
	Andy Roland	2002-05	7	
	David Reeves	2012-15	7	
	Erich Schneider	2012-16	7	
9.	Howard Pitt	1951-53	6	
	Chuck Drulis	1963-65	6	
	Mike Hart	1998-01	6	
	Cooper Helfet	2010-11	6	
	Braxton Deaver	2011-15	6	
	Daniel Helm	2016-18	6	
15.	Tee Moorman	1958-60	5	
	Jason Cooper	1984-87	5	
	Dave Colonna	1986-89	5	
	Dan Clark	1990-93	5	
	Brandon King	2006-10	5	
	Nicky Dalmolin	2019-pres.	5	

Most Pass Receptions By A RB, Game

1.	Roger Boone	15 vs. Vanderbilt, 1988
2.	Roger Boone	13 vs. Wake Forest, 1988
3.	Mike Grayson	12 vs. South Carolina, 1983
	Roger Boone	12 vs. Georgia Tech, 1987
5.	Roger Boone	11 vs. North Carolina, 1988

Most Pass Recentions Rv A RR. Season

Mos	Most Pass Receptions By A RB, Season			
1.	Roger Boone	1988	73	
2.	Mike Grayson	1983	66	
3.	Roger Boone	1987	62	
4.	Randy Cuthbert	1989	50	
<u>4.</u> <u>5.</u> 6.	Randy Cuthbert	1990	46	
6.	Mike Grayson	1982	40	
7.	Chris Brown	1991	38	
8.	Randy Cuthbert	1992	37	
9.	Robert Baldwin	1994	36	
	Shaun Wilson	2017	36	
11.	Shaquille Powell	2015	35	
12.	Desmond Scott	2010	34	
13.	Roger Boone	1989	32	
14.	Julius Grantham	1986	30	
15.	Deon Jackson	2019	29	
16.	Julius Grantham	1983	27	
	Mataeo Durant	2021	27	
18.	Chris Douglas	2001	26	
	Deon Jackson	2018	26	
20.	Joel Blunk	1983	25	
	Jay Hollingsworth	2008	25	
	Desmond Scott	2011	25	
23.	Tracy Smith	1985	24	
	Laymarr Marshall	1995	24	
	Ronnie Drummer	2007	24	
	Juwan Thompson	2012	24	

Most Pass Receptions By A RB, Career

1.	Roger Boone	1986-89	168
2.	Randy Cuthbert	1988-92	147
3.	Mike Grayson	1980-83	141
4.	Robert Baldwin	1991-94	89
	Chris Douglas	2000-03	89
6.	Julius Grantham	1983-86	84
7.	Shaun Wilson	2014-17	81
8.	*Desmond Scott	2009-12	77
9.	Chris Brown	1988-91	71

*Moved to WR in 2012; finished career with 137 receptions

Most Touchdown Receptions By A RB, Game

. Tom Powers		3 vs. Richmond, 1950	
	Tielor Robinson	3 vs. North Carolina, 2006	

Most Touchdown Receptions By A RB, Season			
1.	Tom Powers	1950	6
2.	Jay Wilkinson	1963	5
3.	Tielor Robinson	2006	4
	Shaun Wilson	2017	4
5.	Bernie Blaney	1955	3
	James Futrell	1961	3
	Chris Brown	1991	3

J.	TICIOI NODIII30II	2000	
	Shaun Wilson	2017	4
5.	Bernie Blaney	1955	3
	James Futrell	1961	3
	Chris Brown	1991	3
	Chris Douglas	2002	3
	Clifford Harris	2008	3
Mos	t Touchdown Recep	tions By A RB, Career	
1.	Tom Powers	1949-50	8

Most Touchdown Receptions By A RB, Career			
1.	Tom Powers	1949-50	8
	Jay Wilkinson	1961-63	8
3.	Shaun Wilson	2014-17	6
4.	Chris Brown	1988-91	5
	Chris Douglas	2000-03	5
6.	Wray Carlton	1956-58	4
	Julius Grantham	1983-86	4
	Roger Boone	1986-89	4
	Tielor Robinson	2006-08	4
	Shaquille Powell	2012-15	4
	Deon Jackson	2017-20	4
	Mataeo Durant	2018-21	4

MOS	it keceiving Yards By	/ A WR, Game
1.	Chris Castor	283 vs. Wake Forest, 1982
2.	Corey Thomas	276 vs. Georgia Tech, 1997
3.	Clarkston Hines	251 vs. Wake Forest, 1989
4.	Scottie Montgomery	243 vs. Vanderbilt, 1998
5.	T.J. Rahming	240 vs. Temple, 2018
6.	Eron Riley	235 vs. Navy, 2007
7.	Henley Carter	209 vs. Clemson, 1968
8.	Jamison Crowder	203 vs. Miami, 2012
9.	Jordan Moore	199, vs. Pittsburgh, 2022
10.	Clarkston Hines	192 vs. N.C. State, 1987
11.	T.J. Rahming	190 vs. Virginia, 2015
12.	Wes Chesson	189 vs. South Carolina, 1970

Mos	t Receiving Yards By	A WR, Season	
1.	Jamison Crowder	2013	1,360
2.	Clarkston Hines	1989	1,149
3.	Clarkston Hines	1987	1,093
4.	Wes Chesson	1970	1,080
5.	Jamison Crowder	2012	1,074
	Conner Vernon	2012	1,074
7.	Clarkston Hines	1988	1,067
8.	Donovan Varner	2009	1,047
9.	Jamison Crowder	2014	1,044
10.	Conner Vernon	2010	973

Mos	t Receiving Yards By	A WR, Career	
1.	Conner Vernon	2009-12	3,749
2.	Jamison Crowder	2011-14	3,641
3.	Clarkston Hines	1986-89	3,318
4.	T.J. Rahming	2015-18	2,919
5.	Donovan Varner	2008-11	2,660
6.	Eron Riley	2005-08	2,413
7.	Wes Chesson	1968-70	2,399
8.	Scottie Montgomery	1996-99	2,378
9.	Jalon Calhoun	2019-pres.	2,360
10.	Corey Thomas	1994-97	2,297

100	100-Yard Receiving Games By A WR, Season			
1.	Jamison Crowder	2013	7	
2.	Clarkston Hines	1987	6	
	Clarkston Hines	1988	6	
	Clarkston Hines	1989	6	
5.	Wes Chesson	1970	5	
	Donovan Varner	2009	5	
	Jamison Crowder	2012	5	
	Conner Vernon	2012	5	
9.	Wes Chesson	1968	4	
	Conner Vernon	2010	4	
	Jamison Crowder	2014	4	

100-Yard Receiving Games By A WR, Career				
1.	Clarkston Hines	1986-89	18	
2.	Jamison Crowder	2011-14	16	
3.	Conner Vernon	2009-12	14	
4.	Wes Chesson	1968-70	9	
	Donovan Varner	2008-11	9	
6.	T.J. Rahming	2015-18	8	
7.	Mark Militello	1981-83	6	
	Doug Green	1983-87	6	
	Eron Riley	2005-08	6	
10.	Richmond Flowers	1997-99	5	
	Jalon Calhoun	2019-pres.	5	

Most Receiving Yards By A TE, Game			
1.	Mike Hart	165 vs. N.C. State, 2001	
2.	Dave Dunaway	156 vs. Rice, 1965	
3.	Aaron Shaw	149 vs. Maryland, 1991	
4.	Cooper Helfet	122 vs. Virginia, 2010	
5.	Tee Moorman	121 vs. South Carolina, 1960	
6.	Dave Dunaway	119 vs. Maryland, 1966	
	Bill Khayat	119 vs. Clemson, 1994	
8.	Braxton Deaver	116 vs. Texas A&M, 2013	
9.	Dave Dunaway	114 vs. N.C. State, 1966	
10.	Bill Khayat	109 vs. Wisconsin, 1994	
<u>11.</u>	Paul Widener	107 vs.Georgia Tech, 1962	
12.	Jeff Hodrick	105 vs. Wake Forest, 1996	
13.	Bill Khayat	104 vs. North Carolina, 1994	
14.	Scott Russell	102 vs. North Carolina, 1983	
15.	Dave Colonna	101 vs. N.C. State, 1987	
16.	Aaron Shaw	100 vs. Northwestern, 1990	
	Mike Hart	100 vs. Wake Forest, 2000	
	Ben Patrick	100 vs. Clemson, 2005	

Most Receiving Yards By A TE, Season			
1.	Dave Dunaway	1966	614
2.	Braxton Deaver	2013	600
3.	Bill Khayat	1994	562
<u>4.</u> <u>5.</u>	Stan Crisson	1963	559
5.	Mike Hart	2000	540
6.	Dave Colonna	1988	524
7.	Dave Colonna	1989	495
8.	Tee Moorman	1960	476
	Mike Hart	2001	476
10.	Scott Russell	1983	471
<u>11.</u>	Jason Cooper	1986	438
12.	Jeff Hodrick	1995	396
13.	Cooper Helfet	2011	395
14.	Noah Gray	2019	392
15.	Chuck Drulis	1965	390
<u>16.</u>	Cooper Helfet	2010	380

Mo	st Receiving Yards By	A TE, Career		
1.	Mike Hart	1998-01	1,370	
2.	Dave Colonna	1986-89	1,295	
3.	Dave Dunaway	1964-66	1,145	
4.	Stan Crisson	1961-63	1,107	
100-Yard Receiving Games By A TE, Season				
1.	Dave Dunaway	1966	2	
	Bill Khavat	1994	2	

100-Yard Receiving Games By A TE, Career			
1.	Dave Dunaway	1964-66	3
2.	Aaron Shaw	1989-91	2
	Bill Khayat	1992-95	2
	Mike Hart	1998-01	2

Mos	st Receiving Yard	s By A RB, Game
1.	Tom Powers	180 vs. Richmond, 1950
2.	Roger Boone	169 vs. Georgia Tech, 1987
3.	Mike Grayson	146 vs. South Carolina, 1983
4.	Roger Boone	138 vs. North Carolina, 1988
5.	Steve Lach	125 vs. Pittsburgh, 1941
6.	Roger Boone	119 vs. Wake Forest, 1988
7.	Sonny Odom	100 vs. Georgia Tech, 1964

Mos	st Receiving Yards By <i>I</i>	A RB, Season	
1.	Roger Boone	1988	630
2.	Roger Boone	1987	587
3.	Mike Grayson	1983	582
4.	Randy Cuthbert	1989	470
5.	Randy Cuthbert	1990	374
6.	Mike Grayson	1982	372
7.	Randy Cuthbert	1992	345
8.	Chris Brown	1991	302

Mo	st Receiving Yards By	A RB, Career	
1.	Roger Boone	1986-89	1,444
2.	Randy Cuthbert	1988-92	1,261
3.	Mike Grayson	1980-83	1,219
100)-Yard Receiving Game	es Bv A RB. Seaso	n

1.	Roger Boone	1988	2
100	-Yard Receiving Game	s By A RB, Career	
1.	Roger Boone	1986-89	3

100-YARD RECEIVING GAMES

283	Chris Castor (11)	1982	Wake Forest
276	Corey Thomas (16)	1997	Georgia Tech
251	Clarkston Hines (6)	1989	at Wake Forest
243	Scottie Montgomery (12)	1998	at Vanderbilt
240	T.J. Rahming (12)	2018	Temple
235	Eron Riley (6)	2007	at Navy
209	Henley Carter (13)	1968	at Clemson
203	Jamison Crowder (8)	2012	Miami
199	Jordan Moore (14)	2022	at Pittsburgh
192	Clarkston Hines (11)	1987	N.C. State
190	T.J. Rahming (12)	2015	Virginia
189	Wes Chesson (10)	1970	at South Carolina
183	Cedric Jones (6)	1981	at Maryland
181	Conner Vernon (8)	2010	at Wake Forest
180	Tom Powers (4)	1950	at Richmond
180	Conner Vernon (10)	2012	FIU
176	Wes Chesson (11)	1968	Virginia
176	Jomar Wright (10)	2006	Miami
174	Jon Jensen (14)	1994	North Carolina
174	Donovan Varner (11)	2009	Wake Forest
174	Jalon Calhoun (11)	2022	Wake Forest
173	Richmond Flowers (8)	1999	at Maryland
172	Scottie Montgomery (8)	1999	at Virginia
169	Roger Boone (12)	1987	Georgia Tech
167	Cedric Jones (5)	1981	at Virginia
167	Jamison Crowder (7)	2012	Clemson
166	Marcel Courtillet (8)	1968	at Michigan
165	Mike Hart (10)	2001	N.C. State
165	Donovan Varner (8)	2009	at Miami
165	Jamison Crowder (9)	2014	at Pittsburgh
163	Jamison Crowder (12)	2013	vs. Texas A&M
162	Clarkston Hines (8)	1989	at North Carolina
160	Brad Breedlove (5)	1991	vs. Clemson
159	Walter Jones (5)	1991	Rutgers
158	Marcel Courtillet (10)	1969	at Georgia Tech
156	Dave Dunaway (4)	1965	at Rice
156	Marc Wilson (10)	1995	at Virginia
154	Clarkston Hines (8)	1987	at Maryland
154	Donovan Varner (7)	2009	at N.C. State
152	Doug Green (10)	1985	at North Carolina
151	Troy Slade (8)	1975	North Carolina
150	Wes Chesson (9)	1968	at North Carolina
150	Wes Chesson (5)	1970	at North Carolina
150	Clarkston Hines (8)	1989	Army West Point
149	Wes Chesson (13)	1970	at Clemson
149	Aaron Shaw (11)	1991	at Maryland
149	Jamison Crowder (7)	2013	Troy
146	Mike Grayson (12)		South Carolina
146	Chuck Herring (4)	1983	at Clemson
145	Doug Green (8)	1984 1985	at Virginia
145	Clarkston Hines (8)	1988	at Tennessee
143	Eron Riley (8)	2007	Wake Forest
142	Wes Chesson (8)	1970	Georgia Tech
142	T.J. Rahming (8)		Pittsburgh
141	Jomar Wright (7)	2017 2007	at Florida State
141			Pittsburgh
	Jamison Crowder (7)	2013	
140	Mark Militello (13)	1983	Georgia Tech at Memphis
140 139	Jamison Crowder (11)	2013	The Citadel
	Walter Jones (7)	1988	
139 138	Sahmir Hagans (8) Mark Militello (9)	2022 1983	Wake Forest
			N.C. State
138	Roger Boone (11)	1988	North Carolina
137	Clarkston Hines (7)	1989	at Maryland
137	Eron Riley (8)	2008	North Carolina
136	Mark Militello (11)	1982	North Carolina
136	Johnathan Lloyd (7)	2018	Pittsburgh Wake Forest
135	Ron Frederick (6)	1980	Wake Forest
135	Johnny Williams (11)	2008	Northwestern
134	Conner Vernon (12)	2010	Boston College
134	Desmond Scott (11)	2012	at Wake Forest
134	Jamison Crowder (7)	2013	N.C. State
132	Mark Militello (13)	1983	Clemson

	<u> </u>		
132	Corey Thomas (13)	1995	at Virginia
132	Donovan Varner (7)	2011	at Virginia
131	Clarkston Hines (8)	1988	at Northwestern
131	Clarkston Hines (6)	1989	N.C. State
130 129	Eron Riley (4) Conner Vernon (10)	2005 2010	at Clemson Elon
129	Conner Vernon (8)	2010	Army West Point
128	Conner Vernon (4)	2009	Virginia Tech
128	Donovan Varner (8)	2010	at Maryland
127	Wes Chesson (6)	1968	Wake Forest
127	Jamison Crowder (8)	2012	at Virginia Tech
127	T.J. Rahming (12)	2017 1941	Northwestern at Pittsburgh
125 125	Steve Lach (6) Richmond Flowers (8)	1998	at Georgia Tech
124	Richmond Flowers (7)	1998	at Northwestern
124	Conner Vernon (6)	2012	North Carolina
124	Desmond Scott (10)	2012	at Georgia Tech
123	Doug Green (6)	1986	Virginia
123	Clarkston Hines (4)	1987	Vanderbilt
123 123	Donovan Varner (7)	2010	Elon
122	Anthony Nash (6) Clarkston Hines (5)	1987	at Notre Dame at North Carolina
122	Khary Sharpe (5)	2002	Clemson
122	Cooper Helfet (7)	2010	Virginia
121	Tee Moorman (11)	1960	at South Carolina
121	Scottie Montgomery (9)	1999	at Maryland
121	Jamison Crowder (10)	2013	at Wake Forest
120	Donovan Varner (8)	2009	Maryland
120 119	Conner Vernon (8) Dave Dunaway (11)	2012 1966	Memphis at Maryland
119	Roger Boone (13)	1988	Wake Forest
119	Bill Khayat (10)	1994	Clemson
119	Conner Vernon (10)	2012	vs. Cincinnati
119	Jamison Crowder (6)	2014	Tulane
118	Troy Slade (8)	1974	at Clemson
118	Clarkston Hines (6)	1987	at Wake Forest
118 117	Stanley Dorsey (8) Walter Jones (5)	1993 1990	Army West Point Western Carolina
117	Conner Vernon (8)	2011	at FIU
117	T.J. Rahming (10)	2016	at Miami
116	Conner Vernon (6)	2011	at Boston College
116	Braxton Deaver (6)	2013	vs. Texas A&M
116	T.J. Rahming (10)	2016	at Pittsburgh
115	Eron Riley (4)	2006	North Carolina
115 114	Johnny Williams (7) Dave Dunaway (6)	2009 1966	Richmond N.C. State
114	Cedric Jones (5)	1980	at Auburn
114	Chris Castor (3)	1980	at N.C. State
114	Mark Militello (9)	1982	at N.C. State
114	Aaron Young (4)	2018	Army West Point
113	Chris Castor (2)	1982	at Tennessee
113	Doug Green (6)	1985	Georgia Tech
113 113	Brad Breedlove (7) Donovan Varner (7)	1993 2009	at Rutgers at Virginia
113	Jamison Crowder (9)	2013	at Virginia
112	Clarkston Hines (6)	1989	vs. Texas Tech
112	Jamison Crowder (10)	2012	at Stanford
112	Anthony Nash (8)	2016	Wake Forest
111	Chris Castor (7)	1982	Virginia
111	Donovan Varner (7)	2011	at FIU
111 110	T.J. Rahming (8) Wes Chesson (6)	2017 1968	Florida State at Army West Point
110	Doug Green (7)	1986	Maryland
110	Clarkston Hines (6)	1987	at Clemson
110	Eron Riley (6)	2006	Florida State
109	Bill Khayat (11)	1994	vs. Wisconsin
109	Conner Vernon (11)	2012	Miami
109	Johnell Barnes (11)	2015	Tulane
109 108	Jake Bobo (11) Troy Slade (7)	2021 1974	Northwestern at Florida
108	Clarkston Hines (3)	1988	The Citadel
108	Jalon Calhoun (10)	2022	at Northwestern

107	Paul Widener (6)	1962	Georgia Tech
107	Henley Carter (6)	1968	at South Carolina
107	Clarkston Hines (6)	1988	at Georgia Tech
107	Brad Breedlove (5)	1992	Maryland
107	Jon Jensen (3)	1993	at North Carolina
107	Joe Opalenick (9)	1995	at Army West Point
107	Kyle Moore (6)	2000	at N.C. State
107	Issac Blakeney (7)	2014	Wake Forest
106	Wes Chesson (8)	1970	Virginia
106	Richmond Flowers (5)	1998	Western Carolina
106	Aaron Young (6)	2019	Middle Tennessee
106	Eli Pancol (4)	2022	at Northwestern
105	Jeff Hodrick (8)	1996	at Wake Forest
105	Jalon Calhoun (8)	2019	North Carolina A&T
105	Jake Bobo (7)	2021	Kansas
104	Cedric Jones (7)	1980	Wake Forest
104	Mark Militello (6)	1982	Virginia Tech
104	Clarkston Hines (8)	1988	North Carolina
104	Stanley Dorsey (7)	1993	at North Carolina
104	Bill Khayat (8)	1994	North Carolina
104	Corey Thomas (6)	1996	North Carolina
104	Anthony Nash (5)	2015	Virginia
103	Clarkston Hines (8)	1988	Virginia
103	Conner Vernon (7)	2009	at Virginia
103	Jalon Calhoun (6)	2021	North Carolina
103	Jalon Calhoun (5)	2021	Georgia Tech
102	Derrick Lewis (2)	1978	Georgia Tech
102	Scott Russell (7)	1983	at North Carolina
102	Stanley Dorsey (6)	1991	N.C. State
102	Scottie Montgomery (7)	1998	Clemson
102	Ben Erdeljac (9)	2001	Wake Forest
102	Conner Vernon (5)	2009	Maryland
102	Jamison Crowder (6)	2012	FIU
102	Jamison Crowder (8)	2014	Wake Forest
102	Jamison Crowder (7)	2014	vs. Arizona State
102	Shaun Wilson (3)	2015	N.C. Central
102	Jake Bobo (9)	2021	Louisville
101	Doug Green (5)	1983	at North Carolina
101	Dave Colonna (6)	1987	N.C. State
101	Marc Mays (8)	1990	at Northwestern
101	Richmond Flowers (5)	1999	at East Carolina
101		2015	Pittsburgh
100	Anthony Nash (5) Sonny Odom (6)	1964	at Georgia Tech
			Vanderbilt
100	Doug Green (6)	1987	
100	Aaron Shaw (9)	1990	at Northwestern
100	Stanley Dorsey (7)	1993	N.C. State
100	Mike Hart (4)	2000	at Wake Forest
100	Ben Patrick (10)	2005	at Clemson
100	T.J. Rahming (8)	2016	North Carolina

100-Yard Receiving Games By Opponent

1.	North Carolina	20
2.	Wake Forest	19
3.	Virginia	17
4.	Clemson, Georgia Tech & N.C. State	13
7.	Maryland	12
8.	Northwestern & Pittsburgh	8
10.	Army West Point	6
11.	Miami	<u>6</u> 5
12.	FIU & South Carolina	4
14.	Florida State, Vanderbilt & Virginia Tech	3
17.	11 teams with	2
	Boston College, Elon, Memphis, Navy,	
	Richmond, Rutgers, Tennessee, Texas A&M,	
	Tulane, The Citadel & Western Carolina	
28.	17 teams with	1
	Arizona State, Auburn, Cincinnati, East Carol	ina,
	Florida, Kansas, Michigan, Middle Tennessee,	,

Arizona State, Auburn, Cincinnati, East Carolina Florida, Kansas, Michigan, Middle Tennessee, Notre Dame, North Carolina A&T, N.C. Central, Rice, Stanford, Temple, Texas Tech, Troy & Wisconsin

100-Yard Receiving G	ames	Braxton Deaver (1)	2013BOWL	Jon Jensen (2) 107 North Carolina	1002	T.J. Rahming (8) 190 Virginia	2015	Marc Wilson (1)	1995
By Player		116 Texas A&M	2013	107 North Carolina 174 North Carolina	1993 1994	190 Virginia 100 North Carolina	2015 2016	156 Virginia	1773
Johnsell Downer (1)		Stanlay Darsay (4)		174 NOI LII Cal Ollila	1774		2016	Shaun Wilson (1)	
Johnell Barnes (1)	2015	Stanley Dorsey (4)	1001	Codrie James (4)					2015
109 Tulane	2015	102 N.C. State 118 Army West Point	1991 1993	Cedric Jones (4)	1000	117 Miami 127 Northwestern	2016 2017	102 N.C. Central	2015
Leave Dieleane (4)		118 Army West Point 100 N.C. State	1993	114 Auburn 104 Wake Forest	1980 1980	127 Northwestern 111 Florida State	2017	Jomar Wright (2)	
Issac Blakeney (1)	2014							•	2006
107 Wake Forest	2014	104 North Carolina	1993	167 Virginia 183 Maryland	<u>1981</u> 1981	142 Pittsburgh 240 Temple	2017 2018 ^{BOWL}	176 Miami 141 Florida State	2006
Jaka Baka (2)		Dave Dunaway (3)		183 Maryland	1901	240 lelliple	2010	141 FIUTIUA STATE	2001
Jake Bobo (3)	2021	•	1065	Walter Janes (2)		Eron Riley (6)		Aaron Young (2)	
109 Northwestern	2021	156 Rice 119 Maryland	1965	Walter Jones (3) 139 The Citadel	1000	•	2005		2010
105 Kansas	2021		1966	139 The Citadel 117 Western Carolina	1988 1990		2005 2006		2018
102 Louisville	2021	114 N.C. State	1966		1991	110 Florida State 115 North Carolina	2006	107 Middle Tennessee	2019
Donor Boons (2)		Ben Erdeljac (1)		159 Rutgers	1771	235 Navy	2007		
Roger Boone (3)	1007	102 Wake Forest	2001	Bill Khayat (3)		143 Wake Forest	2007		
169 Georgia Tech 119 Wake Forest	1987 1988	IOZ Wake Fulest	2001	119 Clemson	1994	137 Navy	2008		
		Richmond Flowers (5)		104 North Carolina	1994	isi navy	2000		
138 North Carolina	1988	106 Western Carolina	1998		1994BOWL	Scott Russell (1)			
Drad Draadlava (2)		124 Northwestern	1998	107 WISCOIISIII	1774	102 North Carolina	1983		
Brad Breedlove (3)	1001	125 Georgia Tech	1998	Steve Lach (1)		IOZ NOI LII Cal Ollila	1703		
160 Clemson	1991	101 East Carolina	1999	125 Pittsburgh	1941	Desmond Scott (2)			
107 Maryland	1992			123 Tittsburgii	1741		2012		
113 Rutgers	1993	173 Maryland	1999	Derrick Lewis (1)		134 Wake Forest	2012		
John Oolham (E)		Don Fraderick (1)			1070	124 Georgia Tech	2012		
Jalon Calhoun (5)	2010	Ron Frederick (1)	1000	102 Georgia Tech	1978	Khary Charna /11			
105 North Carolina A&T		135 Wake Forest	1980	Johnston House (4)		Khary Sharpe (1)	2002		
103 North Carolina	2021	Mike Grayson (1)		Johnathan Lloyd (1)	2010	122 Clemson	2002		
103 Kansas	2021		1002	136 Pittsburgh	2018	Acres Chew (2)			
108 Northwestern	2022	146 South Carolina	1983	Mara Maya (1)		Aaron Shaw (2)	1000		
174 Wake Forest	2022	Daug Creen (7)		Marc Mays (1)	1000	100 Northwestern	1990		
		Doug Green (7)	1002	101 Northwestern	1990	149 Maryland	1991		
Henley Carter (2)	40.40	101 North Carolina	1983	Marie Militalla (C)		Tron Clade (2)			
107 South Carolina	1968	145 Virginia	1985	Mark Militello (6)	1002	Troy Slade (3)	1074		
209 Clemson	1968	113 Georgia Tech	1985	104 Virginia Tech	1982	118 Clemson	1974		
		152 North Carolina	1985	114 N.C. State	1982	108 Florida	1974		
Chris Castor (4)		123 Virginia	1986	136 North Carolina	1982	151 North Carolina	1975		
114 N.C. State	1980	110 Maryland	1986	132 Clemson	1983				
113 Tennessee	1982	100 Vanderbilt	1987	140 Georgia Tech	1983	Corey Thomas (3)			
111 Virginia	1982			138 N.C. State	1983	132 Virginia	1995		
283 Wake Forest	1982	Sahmir Hagans (1)				104 North Carolina	1996		
		139 Wake Forest	2022	Scottie Montgomery (4)	4000	276 Georgia Tech	1997		
Wes Chesson (9)		M*(II(/0)		102 Clemson	1998	D			
176 Virginia	1968	Mike Hart (2)	2000	243 Vanderbilt	1998	Donovan Varner (9)	2000		
110 Army West Point	1968	100 Wake Forest	2000	172 Virginia	1999	154 N.C. State	2009		
127 Wake Forest	1968	165 N.C. State	2001	121 Maryland	1999	120 Maryland	2009		
150 North Carolina	1968	Oneman Halfat (1)		Kula Maana (4)		113 Virginia	2009		
106 Virginia	1970	Cooper Helfet (1)	2010	Kyle Moore (1)	2000	165 Miami	2009		
149 Clemson	1970	122 Virginia	2010	107 N.C. State	2000	174 Wake Forest	2009		
142 Georgia Tech	1970	Church Hamin - 445		landan Massa 445		123 Elon	2010		
189 South Carolina	1970	Chuck Herring (1)	1004	Jordan Moore (1)	2022	128 Maryland	2010		
150 North Carolina	1970	146 Clemson	1984	199 Pittsburgh	2022	111 FIU	2011		
		01-1-1-1-11 4421		W 14		132 Virginia	2011		
Dave Colonna (1)		Clarkston Hines (18)	40.0-	Tee Moorman (1)	40.40	A 11			
101 N.C. State	1987	123 Vanderbilt	1987	121 South Carolina	1960	Conner Vernon (14)	2000		
		110 Clemson	1987	Author: Note to		128 Virginia Tech	2009		
Marcel Courtillet (2)	46	154 Maryland	1987	Anthony Nash (4)	2015	102 Maryland	2009		
166 Michigan	1968	118 Wake Forest	1987	101 Pittsburgh	2015	103 Virginia	2009		
158 Georgia Tech	1969	192 N.C. State	1987	104 Virginia	2015	129 Elon	2010		
		122 North Carolina	1987	112 Wake Forest	2016	181 Wake Forest	2010		
Jamison Crowder (16)		131 Northwestern	1988	123 Notre Dame	2016	129 Army West Point	2010		
	2012	145 Tennessee	1988			134 Boston College	2010		
102 FIU		108 The Citadel	1988	Sonny Odom (1)		116 Boston College	2011		
102 FIU 112 Stanford	2012				1964	117 FIU	2011		
102 FIU 112 Stanford 127 Virginia Tech	2012 2012	103 Virginia	1988	100 Georgia Tech					
102 FIU 112 Stanford 127 Virginia Tech 167 Clemson	2012 2012 2012	103 Virginia 107 Georgia Tech	1988			180 FIU	2012		
102 FIU 112 Stanford 127 Virginia Tech 167 Clemson 203 Miami	2012 2012 2012 2012	103 Virginia 107 Georgia Tech 104 North Carolina	1988 1988	Joe Opalenick (1)		120 Memphis	2012		
102 FIU 112 Stanford 127 Virginia Tech 167 Clemson 203 Miami 140 Memphis	2012 2012 2012 2012 2012 2013	103 Virginia107 Georgia Tech104 North Carolina150 Army West Point	1988 1988 1989		1995	120 Memphis 124 North Carolina	2012 2012		
102 FIU 112 Stanford 127 Virginia Tech 167 Clemson 203 Miami	2012 2012 2012 2012	103 Virginia 107 Georgia Tech 104 North Carolina 150 Army West Point 137 Maryland	1988 1988 1989 1989	Joe Opalenick (1) 107 Army West Point	<u> 1995</u>	120 Memphis 124 North Carolina 109 Miami	2012 2012 2012		
102 FIU 112 Stanford 127 Virginia Tech 167 Clemson 203 Miami 140 Memphis 141 Pittsburgh 149 Troy	2012 2012 2012 2012 2013 2013 2013	103 Virginia 107 Georgia Tech 104 North Carolina 150 Army West Point 137 Maryland 251 Wake Forest	1988 1988 1989 1989 1989	Joe Opalenick (1) 107 Army West Point Eli Pancol (1)		120 Memphis 124 North Carolina	2012 2012		
102 FIU 112 Stanford 127 Virginia Tech 167 Clemson 203 Miami 140 Memphis 141 Pittsburgh	2012 2012 2012 2012 2013 2013	103 Virginia 107 Georgia Tech 104 North Carolina 150 Army West Point 137 Maryland 251 Wake Forest 131 N.C. State	1988 1988 1989 1989 1989 1989	Joe Opalenick (1) 107 Army West Point	1995 2022	120 Memphis 124 North Carolina 109 Miami 119 Cincinnati	2012 2012 2012		
102 FIU 112 Stanford 127 Virginia Tech 167 Clemson 203 Miami 140 Memphis 141 Pittsburgh 149 Troy 113 Virginia 134 N.C. State	2012 2012 2012 2012 2013 2013 2013 2013	103 Virginia 107 Georgia Tech 104 North Carolina 150 Army West Point 137 Maryland 251 Wake Forest 131 N.C. State 162 North Carolina	1988 1988 1989 1989 1989 1989 1989	Joe Opalenick (1) 107 Army West Point Eli Pancol (1) 106 Northwestern		120 Memphis 124 North Carolina 109 Miami 119 Cincinnati Paul Widener (1)	2012 2012 2012 2012 ^{BOWL}		
102 FIU 112 Stanford 127 Virginia Tech 167 Clemson 203 Miami 140 Memphis 141 Pittsburgh 149 Troy 113 Virginia 134 N.C. State	2012 2012 2012 2012 2013 2013 2013 2013	103 Virginia 107 Georgia Tech 104 North Carolina 150 Army West Point 137 Maryland 251 Wake Forest 131 N.C. State	1988 1988 1989 1989 1989 1989	Joe Opalenick (1) 107 Army West Point Eli Pancol (1)		120 Memphis 124 North Carolina 109 Miami 119 Cincinnati	2012 2012 2012		
102 FIU 112 Stanford 127 Virginia Tech 167 Clemson 203 Miami 140 Memphis 141 Pittsburgh 149 Troy 113 Virginia 134 N.C. State 121 Wake Forest	2012 2012 2012 2012 2013 2013 2013 2013	103 Virginia 107 Georgia Tech 104 North Carolina 150 Army West Point 137 Maryland 251 Wake Forest 131 N.C. State 162 North Carolina	1988 1988 1989 1989 1989 1989 1989	Joe Opalenick (1) 107 Army West Point Eli Pancol (1) 106 Northwestern		120 Memphis 124 North Carolina 109 Miami 119 Cincinnati Paul Widener (1)	2012 2012 2012 2012 ^{BOWL}		
102 FIU 112 Stanford 127 Virginia Tech 167 Clemson 203 Miami 140 Memphis 141 Pittsburgh 149 Troy 113 Virginia 134 N.C. State 121 Wake Forest 163 Texas A&M	2012 2012 2012 2012 2013 2013 2013 2013	103 Virginia 107 Georgia Tech 104 North Carolina 150 Army West Point 137 Maryland 251 Wake Forest 131 N.C. State 162 North Carolina	1988 1988 1989 1989 1989 1989 1989	Joe Opalenick (1) 107 Army West Point Eli Pancol (1) 106 Northwestern Ben Patrick (1)	2022	120 Memphis 124 North Carolina 109 Miami 119 Cincinnati Paul Widener (1)	2012 2012 2012 2012 ^{BOWL}		
102 FIU 112 Stanford 127 Virginia Tech 167 Clemson 203 Miami 140 Memphis 141 Pittsburgh 149 Troy 113 Virginia 134 N.C. State 121 Wake Forest 163 Texas A&M	2012 2012 2012 2013 2013 2013 2013 2013	103 Virginia 107 Georgia Tech 104 North Carolina 150 Army West Point 137 Maryland 251 Wake Forest 131 N.C. State 162 North Carolina 112 Texas Tech	1988 1988 1989 1989 1989 1989 1989	Joe Opalenick (1) 107 Army West Point Eli Pancol (1) 106 Northwestern Ben Patrick (1)	2022	120 Memphis 124 North Carolina 109 Miami 119 Cincinnati Paul Widener (1) 107 Georgia Tech	2012 2012 2012 2012 ^{BOWL}		
102 FIU 112 Stanford 127 Virginia Tech 167 Clemson 203 Miami 140 Memphis 141 Pittsburgh 149 Troy 113 Virginia 134 N.C. State 121 Wake Forest 163 Texas A&M 119 Tulane	2012 2012 2012 2013 2013 2013 2013 2013	103 Virginia 107 Georgia Tech 104 North Carolina 150 Army West Point 137 Maryland 251 Wake Forest 131 N.C. State 162 North Carolina 112 Texas Tech Jeff Hodrick (1)	1988 1988 1989 1989 1989 1989 1989	Joe Opalenick (1) 107 Army West Point Eli Pancol (1) 106 Northwestern Ben Patrick (1) 100 Clemson	2022	120 Memphis 124 North Carolina 109 Miami 119 Cincinnati Paul Widener (1) 107 Georgia Tech Johnny Williams (2)	2012 2012 2012 2012 2012 ^{BOWL}		

1,000-YARD RECEIVERS

	ner Verno					g Green	Wt-				hmond F					dy Cuth			
Year	Rec.	Yards	Avg.	<u>TD</u>	Year	Rec.	Yards	Avg.	<u>TD</u>	Year	Rec.	Yards	Avg.	<u>TD</u>	Year	Rec.	Yards	Avg.	TD
2009	55	746	13.56	3_	1983	9	193	21.44	0_	1997	3	62	20.67	1	1988	9	47	5.22	0_
2010	73	973	13.33	4	1984	5	67	13.40	2	1998	48	704	14.67	4_	1989	50	470	9.40	0
2011	70	956	13.66	6	1985	51	804	15.76	8	1999	42	649	15.45	5	1990	46	374	8.13	
2012	85	1,074	12.64	8	1986	46	608	13.22	6	Total	93	1,415	15.22	10	1991	5	25	5.00	0
Total	283	3,749	13.25	21	1987 Total	31	410	13.23	2	22 CL	-i- Ct-				1992	37	345	9.32	1
2 lam	ican Cra	don			Total	142	2,082	14.66	18		ris Casto		Area	TD	Total	147	1,261	8.58	2
	ison Cro		Ave	TD	12 Wal	lter Jone				Year 1070	Rec.	Yards	Avg.	<u>TD</u>	22 Mil	o Crove	an		
Year	Rec.	Yards	Avg.	<u>TD</u>				A	TD	1979	6	65	10.83	0		e Grays		A	TD
2011	14	163	11.64	1	Year	Rec.	Yards	Avg.	<u>TD</u>	1980	19	312	16.42 27.50	4	Year	Rec.	Yards	Avg.	TD
2012	76	1,074	14.13	8_	1988	36	578	16.06	3	1981	2	55		0	1980	14	109	7.79	0
2013	108	1,360	12.59	8	1989	33	520	15.76	3	1982	46	952	20.70	13	1981	21	156	7.43	0_
2014	85	1,044	12.28	6	1990	19	352	18.53	5	Total	73	1,384	18.96	17	1982	40	372	9.30	0
Total	283	3,641	12.87	23	1991 Total	31	518	16.71	6	22 De	n Evadavi	:atr			1983	66	582	8.82	2
2 Clark	tratan Ui				Total	119	1,968	16.54	17		n Frederi		Area	TD	Total	141	1,219	8.26	2
	kston Hi	nes Yards	Ave	TD	12 Cod	iric Jone				Year 1979	Rec. 28	Yards 395	Avg. 14.11	TD	22 Dag	mond S			
Year 1986	Rec.	9	Avg. 3.00	0	Year	Rec.	as Yards	Ava	TD	1980	27	413	15.30	2	Year		Yards	Ava	TD
	<u>3</u> 57	1,093			1978		149	Avg.		1981	37	565		3	2009	Rec.		Avg.	
1987			19.18	11		14	382	10.64 21.22	3		92		15.27	8		18 34	147 266	8.17	0
1988	68	1,067	15.69	10 17	1979 1980	18 25				Total	72	1,373	14.92	0	2010 2011	25	135	7.82 5.40	0
1989 Total	61	1,149	18.84	38			369	14.76	6	24 Mil	ke Hart						666		
Total	189	3,318	17.56	30	1981 Total	42 99	832	19.81	10 21			Vorde	A	TD	2012 Total	66 143		10.09	2 2
4 T I	Dahmin				Total	77	1,732	17.49	21	Year 1000	Rec.	Yards	Avg.	TD	IVLdI	143	1,214	8.49	_
	Rahming	-	Aum	TD	1/ 10-	mar Wrig	ıht			1998 1999	<u>21</u> 4	289 65	13.76		24 De-	re Duna	wav		
Year 2015	Rec.	Yards 571	Avg.	<u>TD</u>	Year	-	nt Yards	Aum	TD	2000	31	540	16.25	0				Aue	TD
2015	43	571 742	13.28	2		Rec.	323	Avg. 17.94					17.42		Year	Rec.	Yards 120	Avg.	
2016 2017	70 65	795	10.60 12.23	1	2004 2005	<u>18</u> 8	155	19.38	<u>1</u> 1	2001 Total	30 86	476 1,370	15.87 15.93	<u>4</u>	1964 1965	<u>11</u> 21	138 393	12.55 18.71	<u>1</u> 5
2018	75	811	10.81	8	2005	40	561	14.03	2	IVLdI	00	1,310	13.73	0	1966	43	614	14.28	3
Total	253	2,919	11.54	13	2007	56	599	10.70	5	25 Ma	x McCaf	£may.			Total	75	1,145	15.27	9
IVLai	233	2,717	11.54	13	Total	122	1,638	13.43	9				Ava	TD	IVLai	13	1,143	13.21	7
E Don	ovan Var	mar			IULdi	122	1,030	13.43	7	Year	Rec.	Yards	Avg. 15.50	0	2E C4-	n Crisso			
	ovan Var		A	TD	1E C4-	mless Des				2012 2013	2 26	31 282						A	TD
Year	Rec.	Yards	Avg. 7.81	<u>TD</u>		nley Dor	•	Ave	TD	2013		385	10.85	3	Year 1961	Rec.	Yards	Avg. 12.05	
2008	21	164		<u>1</u> 8	Year 1990	Rec.	Yards	Avg. 21.00	<u>TD</u>	2014	37 52		10.41	<u> </u>		20 30	241 307		2
2009	65	1,047 736	16.11 12.27		1991	11 18	231 307		2		117	643	12.37	12	1962 1963	48	559	10.23	<u>1</u>
2010	60	713		1	1992	23	291	17.06		Total	1117	1,341	11.46	12		98		11.65 11.30	10
2011 Total	61 207		11.69 12.85	13	1993	44	678	12.65	<u>3</u>	26 T=	w Clada				Total	70	1,107	11.30	10
lotai	201	2,660	12.00	13	Total	96	1,507	15.41 15.70	13	Year	y Slade Rec.	Yards	Ave	TD	26 Ch	is Taylo			
6. Eron	Dilov				IVLai	70	1,501	13.70	13	1973	8	191	Avg. 23.88	2	Year	Rec.	Yards	Avg.	TD
Year	Rec.	Yards	Ava	TD	16 Dra	d Breedl	lovo			1974	31	489	15.77	2	2015	5	36	7.20	0
2005	11	247	Avg. 22.45	2	Year	Rec.	Yards	Avg.	TD	1975	43	654	15.21	0	2016	29	315	10.86	1
2005	32	643	20.09	3	1990	9	98	10.89	0	Total	82	1,334	16.27	4	2017	25	332	13.28	1
2007	40	830	20.75	9	1991	19	399	21.00	4	IVLai	02	1,334	10.21	~	2018	31	419	13.52	3
2008	61	693	11.36	8	1992	29	479	16.52	2	27 Ro	n Erdelja	c			Total	90	1,102	12.24	<u>5</u>
Total	144	2,413	16.76	22	1993	35	524	14.97	2	Year	Rec.	Yards	Avg.	TD	IVLai	70	1,102	12.24	J
iotai	1-1	L,413	10.70		Total	92	1,500	16.30	8	1997	4	23	5.75	0	37. Ton	lleH e			
7 Was	Chesson	,			iotai	72	1,500	10.50	Ū	1998		- DNP -	3.13		Year	Rec.	Yards	Avg.	TD
Year	Rec.	Yards	Avg.	TD	17 Mar	rk Militel	llo			1999	19	268	14.11	0	1975	6	87	14.50	1
1968	47	794	16.89	4	Year	Rec.	Yards	Avg.	TD	2000	31	329	10.61	1	1976	44	594	13.50	-
1969	43	525	12.21	3	1980	1	12	12.00	0	2001	42	684	16.29	1	1977	33	418	12.67	 -
1970	74	1,080	14.59	3	1981	6	74	12.33	0	Total	96	1,304	13.44	2	Total	83	1,099	13.24	3
Total	164	2,399	14.63	10	1982	52	725	13.94	2	iotai	,,	1,504	10.77	-	iotai	00	1,000	10.27	•
iotai	104	2,077	14.00		1983	63	682	10.83	3	28. Da	ve Colon	na			38. Iss	ac Blake	nev		
8. Scot	ttie Mon	taomerv			Total	122	1,493	12.24	5	Year	Rec.	Yards	Avg.	TD	Year	Rec.	Yards	Avg.	TD
Year	Rec.	Yards	Avg.	TD			-, -, -		-	1986	1	12	12.00	0	2012	32	290	9.06	1
1996	9	134	14.89	1	18. Ron	ger Boon	e			1987	22	264	12.00	1	2013	19	244	12.84	4
1997	51	633	12.41	4	Year	Rec.	Yards	Avg.	TD	1988	34	524	15.41	2	2014	47	559	11.89	7
1998	60	793	13.22	3	1986	1	4	4.00	0	1989	35	495	14.14	2	Total	98	1,093	11.15	12
		819	16.06	5	1987	62	587	9.47	0	Total	92	1,295	14.08	5			.,0.0		
	51	0.7		13	1988	73	630	8.63	2	.v.ui		.,_,	. 4.50	•	39 .lor	. Jenser	1		
1999	51 171	2.379	13.91				223	6.97	2	29. Jol	hnathan	Llovd			Year	Rec.	Yards	Avg.	TD
	51 171	2,379	13.91		1989	.57							_		- vul			22.18	3
1999 Total	171		13.91	.0	1989 Total	32 168			4	Vear	Rec	Vards	Δva	TD	1992	11	244		
1999 Total 9. Jalo	171 on Calhou	un			1989 Total	168	1,444	8.60	4	Year 2015	Rec.	Yards O	Avg. 0.00	TD	1992 1993	20	244 310		
1999 Total 9. Jalo Year	171 on Calhou Rec.	un Yards	Avg.	TD	Total	168			4	2015	0	0	0.00	0	1993	20	310	15.50	3
1999 Total 9. Jalo Year 2019	171 on Calhou Rec. 46	yards 420	Avg. 9.13	TD 4	Total 19. Jak	168 ce Bobo	1,444	8.60		2015 2016	0 34	0 301	0.00 8.85	3	1993 1994	20 45	310 526	15.50 11.69	3
1999 Total 9. Jalo Year 2019 2020	171 on Calhou Rec. 46 39	Yards 420 349	Avg. 9.13 8.95	TD 4 2	Total 19. Jak Year	168 ce Bobo Rec.	1,444 Yards	8.60 Avg.	TD	2015 2016 2017	0 34 39	0 301 367	0.00 8.85 9.41	0 3 1	1993	20	310	15.50	3
1999 Total 9. Jalo Year 2019 2020 2021	171 on Calhou Rec. 46 39 56	Yards 420 349 718	Avg. 9.13 8.95 12.82	TD 4 2 3	Total 19. Jak <u>Year</u> 2018	168 ce Bobo Rec.	1,444 Yards 167	Avg. 16.70	TD	2015 2016 2017 2018	0 34 39 51	0 301 367 604	0.00 8.85 9.41 11.84	0 3 1 5	1993 1994 Total	20 45 76	310 526 1,080	15.50 11.69	3
1999 Total 9. Jalo Year 2019 2020 2021 2022	171 on Calhou Rec. 46 39 56 62	Yards 420 349 718 873	9.13 8.95 12.82 14.08	TD 4 2 3 4	Total 19. Jak Year 2018 2019	168 Ke Bobo Rec. 10	Yards 167 122	Avg. 16.70 12.20	TD 1 0	2015 2016 2017	0 34 39	0 301 367	0.00 8.85 9.41	0 3 1	1993 1994 Total 40. Bill	20 45 76 Khayat	310 526 1,080	15.50 11.69 14.21	3 2 8
1999 Total 9. Jalo Year 2019 2020 2021	171 on Calhou Rec. 46 39 56	Yards 420 349 718	Avg. 9.13 8.95 12.82	TD 4 2 3	Total 19. Jak Year 2018 2019 2020	168 Ke Bobo Rec. 10 10 32	1,444 Yards 167 122 358	Avg. 16.70 12.20 11.19	TD 1 0 1	2015 2016 2017 2018 Total	0 34 39 51 124	0 301 367 604 1,272	0.00 8.85 9.41 11.84	0 3 1 5	1993 1994 Total 40. Bill Year	20 45 76 Khayat Rec.	310 526 1,080 Yards	15.50 11.69 14.21 Avg.	3 2 8 TD
1999 Total 9. Jalo Year 2019 2020 2021 2022 Total	171 on Calhou Rec. 46 39 56 62 203	Yards 420 349 718 873 2,360	9.13 8.95 12.82 14.08	TD 4 2 3 4	19. Jak Year 2018 2019 2020 2021	168 Ke Bobo Rec. 10 10 32 74	1,444 Yards 167 122 358 794	Avg. 16.70 12.20 11.19 10.73	TD 1 0 1 1	2015 2016 2017 2018 Total 30. He	0 34 39 51 124 nley Car	0 301 367 604 1,272	0.00 8.85 9.41 11.84 10.26	0 3 1 5 9	1993 1994 Total 40. Bill Year 1992	20 45 76 Khayat Rec. 12	310 526 1,080 Yards 207	15.50 11.69 14.21 Avg. 17.25	3 2 8 TD
999 Total 9. Jalo Year 2019 2020 2021 2022 Total 10. Cor	171 on Calhou Rec. 46 39 56 62 203 rey Thom	Yards 420 349 718 873 2,360	9.13 8.95 12.82 14.08	TD 4 2 3 4 13	Total 19. Jak Year 2018 2019 2020	168 Ke Bobo Rec. 10 10 32	1,444 Yards 167 122 358	Avg. 16.70 12.20 11.19	TD 1 0 1	2015 2016 2017 2018 Total 30. He Year	0 34 39 51 124 nley Car Rec.	0 301 367 604 1,272 ter Yards	0.00 8.85 9.41 11.84 10.26	0 3 1 5 9	1993 1994 Total 40. Bill Year 1992 1993	20 45 76 Khayat Rec. 12 9	310 526 1,080 Yards 207 76	15.50 11.69 14.21 Avg. 17.25 8.44	3 2 8 TD 1 3
999 Total 9. Jalo Year 2019 2020 2021 2022 Total 10. Cor Year	171 on Calhou Rec. 46 39 56 62 203 rey Thom	Yards 420 349 718 873 2,360 has	Avg. 9.13 8.95 12.82 14.08 11.62 Avg.	TD 4 2 3 4 13	Total 19. Jak Year 2018 2019 2020 2021 Total	168 Re Bobo Rec. 10 10 32 74 126	Yards 167 122 358 794 1,441	Avg. 16.70 12.20 11.19 10.73	TD 1 0 1 1	2015 2016 2017 2018 Total 30. He Year 1966	0 34 39 51 124 nley Car Rec. 9	0 301 367 604 1,272 ter Yards	0.00 8.85 9.41 11.84 10.26 Avg.	0 3 1 5 9	1993 1994 Total 40. Bill Year 1992 1993 1994	20 45 76 Khayat Rec. 12 9 49	310 526 1,080 Yards 207 76 562	15.50 11.69 14.21 Avg. 17.25 8.44 11.47	3 2 8 TD 1 3 2
999 Total 9. Jalo Year 2019 2020 2021 2022 Total 10. Cor Year 1994	171 on Calhou Rec. 46 39 56 62 203 rey Thom Rec. 37	Yards 420 349 718 873 2,360 nas Yards	Avg. 9.13 8.95 12.82 14.08 11.62 Avg. 15.08	TD 4 2 3 4 13 TD 8	Total 19. Jak Year 2018 2019 2020 2021 Total 20. Aus	168 Ke Bobo Rec. 10 10 32 74 126 stin Kell	Yards 167 122 358 794 1,441	Avg. 16.70 12.20 11.19 10.73	TD 1 0 1 3	2015 2016 2017 2018 Total 30. He Year 1966 1967	0 34 39 51 124 nley Car Rec. 9	0 301 367 604 1,272 ter Yards 131 244	0.00 8.85 9.41 11.84 10.26 Avg. 14.56 14.35	0 3 1 5 9	1993 1994 Total 40. Bill Year 1992 1993 1994 1995	20 45 76 Khayat Rec. 12 9 49 23	310 526 1,080 Yards 207 76 562 192	15.50 11.69 14.21 Avg. 17.25 8.44 11.47 8.35	3 2 8 TD 1 3 2
999 Total 9. Jalo Year 2019 2020 2021 2022 Total 10. Cor Year 1994 1995	171 on Calhou Rec. 46 39 56 62 203 rey Thom Rec. 37 45	Yards 420 349 718 873 2,360 nas Yards 558 505	9.13 8.95 12.82 14.08 11.62 Avg. 15.08 11.22	TD 4 2 3 4 13 TD 8 6	Total 19. Jak Year 2018 2019 2020 2021 Total 20. Au Year	168 Ke Bobo Rec. 10 10 32 74 126 stin Kell	Yards 167 122 358 794 1,441 y Yards	Avg. 16.70 12.20 11.19 10.73 11.44 Avg.	TD 1 0 1 1 3 TD	2015 2016 2017 2018 Total 30. He Year 1966 1967 1968	0 34 39 51 124 nley Car Rec. 9 17	0 301 367 604 1,272 ter Yards 131 244 892	0.00 8.85 9.41 11.84 10.26 Avg. 14.56 14.35 13.72	0 3 1 5 9	1993 1994 Total 40. Bill Year 1992 1993 1994	20 45 76 Khayat Rec. 12 9 49	310 526 1,080 Yards 207 76 562	15.50 11.69 14.21 Avg. 17.25 8.44 11.47	3 2 8 TD 1 3 2
999 Total 9. Jalo Year 2019 2020 2021 2022 Total 10. Cor Year 1994 1995 1996	171 on Calhou Rec. 46 39 56 62 203 rey Thom Rec. 37 45 38	Yards 420 349 718 873 2,360 nas Yards 558 505 527	9.13 8.95 12.82 14.08 11.62 Avg. 15.08 11.22 13.87	TD 4 2 3 4 13 TD 8 6 4	Total 19. Jak Year 2018 2019 2020 2021 Total 20. Au: Year 2007	168 Ke Bobo Rec. 10 10 32 74 126 stin Kell' Rec. 15	Yards 167 122 358 794 1,441 y Yards 186	8.60 Avg. 16.70 12.20 11.19 10.73 11.44 Avg. 12.40	TD 1 0 1 1 3 TD 1	2015 2016 2017 2018 Total 30. He Year 1966 1967	0 34 39 51 124 nley Car Rec. 9	0 301 367 604 1,272 ter Yards 131 244	0.00 8.85 9.41 11.84 10.26 Avg. 14.56 14.35	0 3 1 5 9	1993 1994 Total 40. Bill Year 1992 1993 1994 1995	20 45 76 Khayat Rec. 12 9 49 23	310 526 1,080 Yards 207 76 562 192	15.50 11.69 14.21 Avg. 17.25 8.44 11.47 8.35	3 2 8 TD 1 3 2
1999 Total 9. Jalo Year 2019 2020 2021 2022 Total 10. Cor Year 1994 1995 1996	171 on Calhot Rec. 46 39 56 62 203 rey Thom Rec. 37 45 38 45	Yards 420 349 718 873 2,360 nas Yards 558 505 527 707	9.13 8.95 12.82 14.08 11.62 Avg. 15.08 11.22 13.87 15.71	TD 4 2 3 4 13 TD 8 6 4 7	Total 19. Jak Year 2018 2019 2020 2021 Total 20. Au: Year 2007 2008	168 Ke Bobo Rec. 10 10 32 74 126 stin Kelfr Rec. 15 13	Yards 167 122 358 794 1,441 y Yards 186 142	8.60 Avg. 16.70 12.20 11.19 10.73 11.44 Avg. 12.40 10.92	TD 1 1 3 TD 1 0 0 1 0 0 0 0 0 0 0 0 0 0 0 0 0 0 0	2015 2016 2017 2018 Total 30. He Year 1966 1967 1968	0 34 39 51 124 nley Car Rec. 9 17	0 301 367 604 1,272 ter Yards 131 244 892	0.00 8.85 9.41 11.84 10.26 Avg. 14.56 14.35 13.72	0 3 1 5 9	1993 1994 Total 40. Bill Year 1992 1993 1994 1995	20 45 76 Khayat Rec. 12 9 49 23	310 526 1,080 Yards 207 76 562 192	15.50 11.69 14.21 Avg. 17.25 8.44 11.47 8.35	3 2 8 TD 1 3 2
999 Total 9. Jalo Year 2019 2020 2021 2022 Total 10. Cor Year 1994 1995 1996	171 on Calhou Rec. 46 39 56 62 203 rey Thom Rec. 37 45 38	Yards 420 349 718 873 2,360 nas Yards 558 505 527	9.13 8.95 12.82 14.08 11.62 Avg. 15.08 11.22 13.87	TD 4 2 3 4 13 TD 8 6 4	Total 19. Jak Year 2018 2019 2020 2021 Total 20. Au: Year 2007 2008 2009	168 Ke Bobo Rec. 10 10 32 74 126 stin Kelfr Rec. 15 13 54	1,444 Yards 167 122 358 794 1,441 Y Yards 186 142 625	Avg. 16.70 12.20 11.19 10.73 11.44 Avg. 12.40 10.92 11.57	TD 1 3 3 TD 1 0 4	2015 2016 2017 2018 Total 30. He Year 1966 1967 1968	0 34 39 51 124 nley Car Rec. 9 17	0 301 367 604 1,272 ter Yards 131 244 892	0.00 8.85 9.41 11.84 10.26 Avg. 14.56 14.35 13.72	0 3 1 5 9	1993 1994 Total 40. Bill Year 1992 1993 1994 1995	20 45 76 Khayat Rec. 12 9 49 23	310 526 1,080 Yards 207 76 562 192	15.50 11.69 14.21 Avg. 17.25 8.44 11.47 8.35	3 2 8 TD 1 3 2
1999 Total 9. Jalo Year 2019 2020 2021 2022 Total 10. Cor Year 1994 1995 1996	171 on Calhot Rec. 46 39 56 62 203 rey Thom Rec. 37 45 38 45	Yards 420 349 718 873 2,360 nas Yards 558 505 527 707	9.13 8.95 12.82 14.08 11.62 Avg. 15.08 11.22 13.87 15.71	TD 4 2 3 4 13 TD 8 6 4 7	Total 19. Jak Year 2018 2019 2020 2021 Total 20. Au: Year 2007 2008	168 Ke Bobo Rec. 10 10 32 74 126 stin Kelfr Rec. 15 13	Yards 167 122 358 794 1,441 y Yards 186 142	8.60 Avg. 16.70 12.20 11.19 10.73 11.44 Avg. 12.40 10.92	TD 1 1 3 TD 1 0 0 1 0 0 0 0 0 0 0 0 0 0 0 0 0 0 0	2015 2016 2017 2018 Total 30. He Year 1966 1967 1968	0 34 39 51 124 nley Car Rec. 9 17	0 301 367 604 1,272 ter Yards 131 244 892	0.00 8.85 9.41 11.84 10.26 Avg. 14.56 14.35 13.72	0 3 1 5 9	1993 1994 Total 40. Bill Year 1992 1993 1994 1995	20 45 76 Khayat Rec. 12 9 49 23	310 526 1,080 Yards 207 76 562 192	15.50 11.69 14.21 Avg. 17.25 8.44 11.47 8.35	3 2 8 TD 1 3 2

300-YARD PASSER & 100-YARD RECEIVER, GAME

- Clemson, 1968 Passer: Leo Hart (19-34, 316 yards) Receiver: Henley Carter (13-209)
- South Carolina, 1970 Passer: Leo Hart (22-31, 302 yards) Receiver: Wes Chesson (10-189)
- Wake Forest, 1980 Passer: Ben Bennett (469 yards) Receiver: Ron Frederick (6-135) Receiver: Cedric Jones (7-104)
- Virginia, 1981 Passer: Ron Sally (18-26, 336 yards) Receiver: Cedric Jones (5-167)
- Marvland, 1981 Passer: Ben Bennett (31-46, 397 yards) Receiver: Cedric Jones (6-183)
- Wake Forest, 1982 Passer: Ben Bennett (21-37, 407 yards) Receiver: Chris Castor (11-283)
- N.C. State, 1982 Passer: Ben Bennett (27-41, 313 vards) Receiver: Mark Militello (9-114)
- South Carolina, 1983 Passer: Ben Bennett (31-47, 326 vards) Receiver: Mike Grayson (12-146)
- Clemson, 1983 Passer: Ben Bennett (34-53, 367 yards) Receiver: Mark Militello (13-132)
- N.C. State, 1983 Passer: Ben Bennett (32-48, 442 yards) Receiver: Mark Militello (9-138)
- North Carolina, 1983 Passer: Ben Bennett (27-35, 323 yards) Receiver: Scott Russell (7-102)
- Receiver: Doug Green (5-101) 12. Clemson, 1987 Passer: Anthony Dilweg (23-50, 305 yards) Receiver: Clarkston Hines (6-110)
- Maryland, 1987 Passer: Steve Slayden (31-42, 373 yards) Receiver: Clarkston Hines (8-154)
- Georgia Tech, 1987 Passer: Steve Slayden (31-50, 396 yards) Receiver: Roger Boone (12-169)
- N.C. State, 1987 Passer: Steve Slayden (33-62, 458 yards) Receiver: Clarkston Hines (11-192) Receiver: Dave Colonna (6-101)
- Northwestern, 1988 Passer: Anthony Dilweg (29-40, 353 yards) Receiver: Clarkston Hines (8-131)
- Tennessee, 1988 Passer: Anthony Dilweg (21-32, 311 yards) Receiver: Clarkston Hines (8-145)
- The Citadel, 1988 Passer: Anthony Dilweg (19-31, 410 yards) Receiver: Walter Jones (7-139) Receiver: Clarkston Hines (3-108)
- 19. Virginia, 1988 Passer: Anthony Dilweg (24-47, 357 yards) Receiver: Clarkston Hines (7-103)
- Wake Forest, 1988 Passer: Anthony Dilweg (30-49, 475 yards) Receiver: Roger Boone (13-119)
- North Carolina, 1988 Passer: Anthony Dilweg (29-49, 362 yards) Receiver: Roger Boone (11-138) Receiver: Clarkston Hines (8-104)
- Maryland, 1989 Passer: Billy Ray (20-32, 308 yards) Receiver: Clarkston Hines (7-137)
- Wake Forest, 1989 Passer: Dave Brown (24-36, 444 yards) Receiver: Clarkston Hines (6-251)
- N.C. State, 1989 Passer: Dave Brown (27-42, 374 yards) Receiver: Clarkston Hines (6-131)

- 25. North Carolina, 1989 Passer: Dave Brown (33-54, 479 yards) Receiver: Clarkston Hines (8-162)
- Marvland, 1991 Passer: Dave Brown (30-42, 334 yards) Receiver: Aaron Shaw (11-149)
- N.C. State, 1991 Passer: Dave Brown (25-41, 315 yards) Receiver: Stanley Dorsey (6-102)
- 28. Clemson, 1991 Passer: Dave Brown (23-48, 385 vards) Receiver: Brad Breedlove (5-160)
- 29. Rutgers, 1993 Passer: Spence Fischer (28-46, 333 vards) Receiver: Brad Breedlove (7-113)
- 30. Army West Point, 1993 Passer: Spence Fischer (29-36, 357 vards) Receiver: Stanley Dorsey (8-118)
- North Carolina, 1993 31. Passer: Spence Fischer (26-52, 384 yards) Receiver: Jon Jensen (3-107) Receiver: Stanley Dorsey (7-104)
- North Carolina, 1994 Passer: Spence Fischer (33-57, 395 vards) Receiver: Jon Jensen (14-174) Receiver: Bill Khayat (8-104)
- Wisconsin, 1994 Passer: Spence Fischer (28-46, 314 yards) Receiver: Bill Khayat (11-109)
- 34. Army West Point, 1995 Passer: Spence Fischer (32-50, 362 yards) Receiver: Joe Opalenick (9-107)
- 35. Virginia, 1995 Passer: Spence Fischer (35-56, 360 yards) Receiver: Marc Wilson (10-156)
- Georgia Tech, 1997 Passer: David Green (21-27, 335 yards) Receiver: Corey Thomas (16-276)
- Vanderbilt, 1998 Passer: Bobby Campbell (21-40, 316 yards) Receiver: Scottie Montgomery (12-243)
- Maryland, 1999 Passer: Spencer Romine (27-42, 404 yards) Receiver: Richmond Flowers (8-173) Receiver: Scottie Montgomery (9-121)
- N.C. State, 2000 Passer: D. Bryant (23-36, 310 yards) Receiver: Kyle Moore (6-107)
- 40. N.C. State, 2001 Passer: D. Bryant (31-53, 400 yards) Receiver: Mike Hart (10-165)
- Clemson, 2005 Passer: Zack Asack (26-43, 328 yards) Receiver: Eron Riley (4-130) Receiver: Ben Patrick (10-100)
- 42. Navy, 2007 Passer: Thaddeus Lewis (23-36, 428 yards) Receiver: Eron Riley (6-235)
- Navy, 2008 Passer: Thaddeus Lewis (25-35, 317 yards) Receiver: Eron Riley (8-137)
- Richmond, 2009 Passer: Thaddeus Lewis (34-55, 350 yards) Receiver: Johnny Williams (7-115)
- Virginia Tech, 2009 Passer: Thaddeus Lewis (22-40, 359 yards) Receiver: Conner Vernon (4-128)
- N.C. State, 2009 Passer: Thaddeus Lewis (40-50, 459 yards) Receiver: Donovan Varner (7-154)
- Maryland, 2009 Passer: Thaddeus Lewis (30-43, 371 vards) Receiver: Donovan Varner (8-120) Receiver: Conner Vernon (5-120)
- Virginia, 2009 Passer: Thaddeus Lewis (24-40, 343 yards) Receiver: Donovan Varner (7-113) Receiver: Conner Vernon (7-103)

- 49. Miami, 2009 Passer: Thaddeus Lewis (20-37, 303 yards) Receiver: Donovan Varner (8-165)
- Wake Forest, 2009 Passer: Thaddeus Lewis (28-48, 387 yards) Receiver: Donovan Varner (11-174)
- 51. Elon. 2010 Passer: Sean Renfree (31-39, 350 yards) Receiver: Conner Vernon (10-129) Receiver: Donovan Varner (7-123)
- Wake Forest, 2010 Passer: Sean Renfree (28-44, 358 yards) Receiver: Conner Vernon (8-181)
- Marvland, 2010 Passer: Sean Renfree (28-56, 351 yards) Receiver: Donovan Varner (8-128)
- Boston College, 2011 Passer: Sean Renfree (41-53, 368 yards) Receiver: Conner Vernon (6-116)
- Passer: Sean Renfree (28-43, 335 vards) Receiver: Conner Vernon (8-117) Receiver: Donovan Varner (7-111)
- Virginia, 2011 Passer: Sean Renfree (21-38, 303 yards) Receiver: Donovan Varner (7-132)
- Memphis, 2012 Passer: Sean Renfree (26-37, 314 yards) Receiver: Conner Vernon (8-120)
- Miami, 2012 Passer: Sean Renfree (36-59, 432 vards) Receiver: Conner Vernon (11-109) Receiver: Jamison Crowder (8-203)
- Cincinnati, 2012 Passer: Sean Renfree (37-49, 358 yards) Receiver: Conner Vernon (10-119)
- Pittsburgh, 2013 Passer: Brandon Connette (21-32, 323 yards) Receiver: Jamison Crowder (7-141)
- Troy, 2013 Passer: Brandon Connette (20-28, 324 vards) Receiver: Jamison Crowder (7-149)
- Texas A&M, 2013 Passer: Anthony Boone (29-45, 427 yards) Receiver: Jamison Crowder (12-163) Receiver: Braxton Deaver (6-116)
- N.C. Central, 2015 Passer: Thomas Sirk (15-22, 315 yards) Receiver: Shaun Wilson (3-102)
- Wake Forest, 2016 Passer: Daniel Jones (31-48, 332 yards) Receiver: Anthony Nash (8-112)
- 65. Miami, 2016 Passer: Daniel Jones (34-50, 316 yards) Receiver: T.J. Rahming (10-117)
- Northwestern, 2017 Passer: Daniel Jones (29-45, 305 yards) Receiver: T.J. Rahming (12-127)
- Pittsburgh, 2018 Passer: Daniel Jones (27-42, 396 yards) Receiver: Johnathan Lloyd (7-136)
- Temple, 2018 Passer: Daniel Jones (30-41, 423 yards) Receiver: T.J. Rahming (12-240)
- North Carolina A&T, 2019 Passer: Quentin Harris (30-42, 345 yards)
- Receiver: Jalon Calhoun (8-105) Northwestern, 2021 Passer: Gunnar Holmberg (31-44, 314 yards)
- Receiver: Jake Bobo (11-109) Kansas, 2021
- Passer: Gunnar Holmberg (22-29, 328 yards) Receiver: Jake Bobo (7-105)
- Wake Forest, 2022 Passer: Riley Leonard (29-41, 391 yards) Receiver: Jalon Calhoun (11-174) Receiver: Sahmir Hagans (8-139)

300-YARD PASSER & 100-YARD RECEIVER & 100-YARD RUSHER, GAME

1. Clemson, 1968

Passer: Leo Hart (19-34, 316 yards) Receiver: Henley Carter (13-209)

Rusher: Phil Asack (18-114)

2. South Carolina, 1970
Passer: Leo Hart (22-31, 302 yards)
Receiver: Wes Chesson (10-189)
Rusher: Art Bosetti (42-138)

3. North Carolina, 1983
Passer: Ben Bennett (27-35, 323 yards)
Receiver: Scott Russell (7-102)
Receiver: Doug Green (5-101)
Rusher: Mike Grayson (21-106)

4. The Citadel, 1988 Passer: Anthony Dilweg (19-31, 410 yards) Receiver: Walter Jones (7-139) Receiver: Clarkston Hines (3-108) Rusher: Roger Boone (20-109)

North Carolina, 1988
 Passer: Anthony Dilweg (29-49, 362 yards)
 Receiver: Roger Boone (11-138)
 Receiver: Clarkston Hines (8-104)
 Rusher: Roger Boone (23-157)

6. Maryland, 1989
Passer: Billy Ray (20-32, 308 yards)
Receiver: Clarkston Hines (7-137)
Rusher: Randy Cuthbert (38-161)

Vake Forest, 1989 Passer: Dave Brown (24-36, 444 yards) Receiver: Clarkston Hines (6-251) Rusher: Randy Cuthbert (25-102)

B. N.C. State, 1989
Passer: Dave Brown (27-42, 374 yards)
Receiver: Clarkston Hines (6-131)
Rusher: Randy Cuthbert (37-151)

North Carolina, 1989
 Passer: Dave Brown (33-54, 479 yards)
 Receiver: Clarkston Hines (8-162)
 Rusher: Randy Cuthbert (20-116)

10. Wake Forest, 2010
Passer: Sean Renfree (28-44, 358 yards)
Receiver: Conner Vernon (8-181)
Rusher: Desmond Scott (11-122)

1. Cincinnati, 2012
Passer: Sean Renfree (37-49, 358 yards)
Receiver: Conner Vernon (10-119)
Rusher: Josh Snead (17-107)

12. Pittsburgh, 2013
Passer: Brandon Connette (21-32, 323 yards)
Receiver: Jamison Crowder (7-141)
Rusher: Brandon Connette (15-101)

Passer: Brandon Connette (20-28, 324 yards)
Receiver: Jamison Crowder (7-149)

Receiver: Jamison Crowder (7-149)
Rusher: Josh Snead (11-108)
Texas A&M, 2013

Passer: Anthony Boone (29-45, 427 yards)
Receiver: Jamison Crowder (12-163)
Receiver: Braxton Deaver (6-116)
Rusher: Josh Snead (17-104)

15. Northwestern, 2017
Passer: Daniel Jones (29-45, 305 yards)
Receiver: T.J. Rahming (12-127)
Rusher: Daniel Jones (16-108)

Rusher: Daniel Jones (16-108)

16. Pittsburgh, 2018

Passer: Daniel Jones (27-42, 396 yards)

Pacciver: Johnsthan Lloyd (7-136)

Passer: Daniel Jones (27-42, 396 yards)
Receiver: Johnathan Lloyd (7-136)
Rusher: Deon Jackson (10-162)
Northwestern, 2021

Passer: Gunnar Holmberg (31-44, 314 yards) Receiver: Jake Bobo (11-109) Rusher: Mataeo Durant (22-102)

18. Kansas, 2021
Passer: Gunnar Holmberg (22-29, 328 yards)
Receiver: Jake Bobo (7-105)
Rusher: Mataeo Durant (21-124)

100-YARD RECEIVER & 100-YARD RUSHER, GAME

Clemson, 1968
 Rusher: Phil Asack (18-114)
 Receiver: Henley Carter (13-209)
 Georgia Tech, 1969

Rusher: Bob Zwirko (20-103)
Receiver: Marcel Courtillet (8-166)

3. Virginia, 1970 Rusher: Steve Jones (32-112) Receiver: Wes Chesson (8-106)

4. Clemson, 1970 Rusher: Steve Jones (38-171) Receiver: Wes Chesson (13-149)

South Carolina, 1970
 Rusher: Art Bosetti (42-138)
 Receiver: Wes Chesson (10-189)

6. Clemson, 1974 Rusher: Art Gore (21-102) Receiver: Troy Slade (8-118)

7. North Carolina, 1975
Rusher: Mike Barney (12-129)
Receiver: Troy Slade (8-151)

8. Georgia Tech, 1978
Rusher: Greg Rhett (25-154)
Receiver: Derrick Lewis (2-102)

9. Tennessee, 1982 Rusher: Joel Blunk (13-101) Receiver: Chris Castor (2-113)

O. Virginia, 1982 Rusher: Mike Grayson (8-102) Receiver: Chris Castor (7-111)

11. North Carolina, 1983
Rusher: Mike Grayson (21-106)
Receiver: Scott Russell (7-102)
Receiver: Doug Green (5-101)

12. North Carolina, 1987
Rusher: Roger Boone (21-118)
Receiver: Clarkston Hines (5-122)

13. The Citadel, 1988
Rusher: Roger Boone (20-109)
Receiver: Walter Jones (7-139)
Receiver: Clarkston Hines (3-108)

4. North Carolina, 1988
Rusher: Roger Boone (23-157)
Receiver: Roger Boone (11-138)
Receiver: Clarkston Hines (8-104)

15. Army West Point, 1989 Rusher: Randy Cuthbert (19-147) Receiver: Clarkston Hines (8-150)

16. Maryland, 1989 Rusher: Randy Cuthbert (38-161) Receiver: Clarkston Hines (7-137)

17. Wake Forest, 1989 Rusher: Randy Cuthbert (25-102) Receiver: Clarkston Hines (6-251)

N.C. State, 1989
 Rusher: Randy Cuthbert (37-151)
 Receiver: Clarkston Hines (6-131)

19. North Carolina, 1989 Rusher: Randy Cuthbert (20-116) Receiver: Clarkston Hines (8-162)

20. Maryland, 1992 Rusher: Randy Cuthbert (27-101) Receiver: Brad Breedlove (5-107)

21. Rutgers, 1993
Rusher: David Lowman (17-106)
Receiver: Brad Breedlove (7-113)

22. Western Carolina, 1998
Rusher: B.J. Hill (23-121)
Receiver: Richmond Flowers (5-106)

23. Wake Forest, 2010

Rusher: Desmond Scott (11-122)
Receiver: Conner Vernon (8-181)

24. Cincinnati, 2012
Rusher: Josh Snead (17-107)
Receiver: Conner Vernon (10-119)

25. Pittsburgh, 2013 Rusher: Brandon Connette (15-101) Receiver: Jamison Crowder (7-141)

26. Troy, 2013 Rusher: Josh Snead (11-108) Receiver: Jamison Crowder (7-149)

27. Texas A&M, 2013
Rusher: Josh Snead (17-104)
Receiver: Jamison Crowder (12-163)
Receiver: Braxton Deaver (6-116)

28. Arizona State, 2014 Rusher: Shaquille Powell (29-117) Receiver: Jamison Crowder (7-102)

29. North Carolina, 2016
Rusher: Shaun Wilson (24-107)
Receiver: T.J. Rahming (8-100)

30. Northwestern, 2017
Rusher: Daniel Jones (16-108)
Receiver: T.J. Rahming (12-127)

31. Pittsburgh, 2018
Rusher: Deon Jackson (10-162)
Receiver: Johnathan Lloyd (7-136)

32. Northwestern, 2021 Rusher: Mataeo Durant (22-102) Receiver: Jake Bobo (11-109)

33. Kansas, 2021 Rusher: Mataeo Durant (21-124) Receiver: Jake Bobo (7-105)

North Carolina, 2021
 Rusher: Mataeo Durant (19-114)
 Receiver: Jalon Calhoun (6-103)

 Georgia Tech, 2021

Rusher: Mataeo Durant (43-152) Receiver: Jalon Calhoun (5-103)

300-YARD PASSER & 100-YARD RUSHER, GAME

IUL	J-YAKU KUSHEK, GAME
1.	Clemson, 1968
	Passer: Leo Hart (19-34, 316 yards)
	Rusher: Phil Asack (18-114)
2.	South Carolina, 1970
	Passer: Leo Hart (22-31, 302 yards)
	Rusher: Art Bosetti (42-138)
3.	North Carolina, 1983
	Passer: Ben Bennett (27-35, 323 yards)
	Rusher: Mike Grayson (21-106)
4.	The Citadel, 1988
	Passer: Anthony Dilweg (19-31, 410 yards)
	Rusher: Roger Boone (20-109)
5.	N.C. State, 1988
	Passer: Anthony Dilweg (33-56, 357 yards)
	Rusher: Roger Boone (17-131)
6.	North Carolina, 1988
	Passer: Anthony Dilweg (29-49, 362 yards)
	Rusher: Roger Boone (23-157)
7.	Maryland, 1989
	Passer: Billy Ray (20-32, 308 yards)
	Rusher: Randy Cuthbert (38-161)
8.	Wake Forest, 1989
	Passer: Dave Brown (24-36, 444 yards)
	Rusher: Randy Cuthbert (25-102)
9.	N.C. State, 1989
	Passer: Dave Brown (27-42, 374 yards)
	Rusher: Randy Cuthbert (37-151)
10.	North Carolina, 1989
	Passer: Dave Brown (33-54, 479 yards)
	Rusher: Randy Cuthbert (20-116)
11.	Wake Forest, 2004
	Passer: Mike Schneider (28-45, 300 yards)
	Rusher: Cedric Dargan (24-113)
12.	Wake Forest, 2010
	Passer: Sean Renfree (28-44, 358 yards)
	Rusher: Desmond Scott (11-122)
13.	Cincinnati, 2012
	Passer: Sean Renfree (37-49, 358 yards)
4.4	Rusher: Josh Snead (17-107)
14.	Pittsburgh, 2013
	Passer: Brandon Connette (21-32, 323 yards)
45	Rusher: Brandon Connette (15-101)
15.	Troy, 2013
	Passer: Brandon Connette (20-28, 324 yards)
16.	Rusher: Josh Snead (11-108)
10.	Texas A&M, 2013 Passer: Anthony Boone (29-45, 427 yards)
	Rusher: Josh Snead (17-104)
17.	Georgia Tech, 2016
11.	Passer: Daniel Jones (24-36, 305 yards)
	Rusher: Shaun Wilson (10-109)
18.	Northwestern, 2017
10.	Passer: Daniel Jones (29-45, 305 yards)
	Rusher: Daniel Jones (16-108)
19.	Pittsburgh, 2018
	Passer: Daniel Jones (27-42, 396 yards)
	Rusher: Deon Jackson (10-162)
20.	North Carolina, 2018
	Passer: Daniel Jones (31-54, 361 yards)
	Rusher: Daniel Jones (15-186)
21.	Northwestern, 2021
	Passer: Gunnar Holmberg (31-44, 314 yards)
	Rusher: Mataeo Durant (22-102)
22.	Kansas, 2021
	Passer: Gunnar Holmberg (22-29, 328 yards)
	Rusher: Mataeo Durant (21-124)

2023 MEDIA GUIDE DUKE FOOTBALL

OFFENSE RECORDS

MAG	LL-PURPOS t All-Purpose Yards,		
MUS 1.	Deon Jackson	403 vs. Pittsburg	1h 2018
1.	(162 rushing, 89 receiving, 152 l		jii, 2010
2.	Randy Cuthbert	311 vs. Georgia Tec	h 1989
۲.	(234 rushing, 56 receiving, 21 k	•	.11, 1707
3.	Chris Douglas	304 vs. Florida Sta	te. 2001
	(31 rushing, 85 receiving, 188 ki		,
	Mataeo Durant	296 vs. Charlot	te, 2021
	(255 rushing, 41 receiving, 0 kid	koff return, 0 punt return)	
5.	Roger Boone	295 vs. North Carolin	na, 1988
	(157 rushing, 138 receiving, 0 ki	ckoff return, 0 punt return)	
6.	T.J. Rahming	286 vs. Temp	le, 2018
	(17 rushing, 240 receiving, 0 kid	koff return, 29 punt return)	
7.	Chris Castor	283 vs. Wake Fore	st, 1982
	(0 rushing, 283 receiving, 0 kici		
8.	Shaun Wilson	282 vs. Indiar	1a, 2015
	(103 rushing, 15 receiving, 164 k		
9.	Jamison Crowder	279 vs. Pittsburg	jh, 2013
	(29 rushing, 141 receiving, 0 kic	•	
10.	Robert Baldwin	277 vs. Marylar	1d, 1994
11	(238 rushing, 39 receiving, 0 ki		- L 1007
11.	Corey Thomas	276 vs. Georgia Te	JII, 199 <i>1</i>
12.	(0 rushing, 276 receiving, 0 kick Jamison Crowder		m: 2012
12.		272 vs. Miar	III, ZUIZ
13.	(0 rushing, 203 receiving, 69 ki Scottie Montgomery	262 vs. Vanderb	II+ 1000
13.	(0 rushing, 243 receiving, 19 kid		111, 1770
14.	Shaun Wilson	260 vs. Bayl	or 2017
17.	(176 rushing, 33 receiving, 63 ki	•	01, 2011
15.	Desmond Scott	259 vs. Wake Fores	t 2009
15.	(41 rushing, 7 receiving, 211 kick		11, 2007
16.	George McAfee	256 vs. Wake Fore	st 1937
	(174 rushing, 48 receiving, 0 kid		30, 1701
17.	Shaun Wilson	252 vs. Kansa	s. 2014
	(245 rushing, 7 receiving, 0 kicl		,
	,,,,		
Mos	t All-Purpose Yards,	Season	
1.	Chris Douglas	2001	1,849
	(841 rushing, 233 receiving, 775	kickoff return, 0 punt return,)
2.	Jamison Crowder	2013	1,832
۲.	(71 ruching 1 260 receiving 0 l	ickoff return, 401 punt return	
	(71 rusillily, 1,360 receivilly, 0 k)
3.	Shaun Wilson	2017	
			1,697
	Shaun Wilson		1,697
3.	Shaun Wilson (818 rushing, 263 receiving, 60	9 kickoff return, 7 punt return 2016	1,697) 1,620

1.	Chris Douglas	2001	1,849
	(841 rushing, 233 receiving, 775 ki	ickoff return, 0 punt retur	n)
2.	Jamison Crowder	2013	1,832
	(71 rushing, 1,360 receiving, 0 kicl	koff return, 401 punt retur	n)
3.	Shaun Wilson	2017	1,697
	(818 rushing, 263 receiving, 609 k	ickoff return, 7 punt retur	n)
4.	Shaun Wilson	2016	1,620
	(623 rushing, 76 receiving, 924 kid	ckoff return, -3 punt return	1)
5.	Deon Jackson	2018	1,602
	(847 rushing, 253 receiving, 502 k	cickoff return, 0 punt retu	rn)
6.	Scottie Montgomery	1999	1,565
	(15 rushing, 819 receiving, 587 kic	koff return, 144 punt retui	n)
7.	Troy Slade	1975	1,555
	(0 rushing, 654 receiving, 618 kick	off return, 283 punt retur	n)
8.	Randy Cuthbert	1989	1,547
	(1,033 rushing, 470 receiving, 54 l	kickoff return, 0 punt retu	rn)
9.	Mike Grayson	1983	1,499
	(785 rushing, 582 receiving, 22 kid	ckoff return, 110 punt retu	rn)
10.	Mataeo Durant	2021	1,497
	(1,241 rushing, 256 receiving, 0 kid	ckoff return, 0 punt return)
11.	Roger Boone	1988	1,466
	(836 rushing, 630 receiving, 0 kic	koff return, 0 punt return))
12.	Robert Baldwin	1994	1,445

Мо	st All-Purpose Yards Pe	r Game, Seas	on
1.	Chris Douglas	2001	168.09
	(841 rushing, 233 receiving, 775 kickof	f return, 0 punt return;	11 games)
2.	George McAfee	1939	150.78
	(596 rushing, 229 receiving, 111 kickoff	return, 365 punt returi	n; 9 games)
3.	Scottie Montgomery	1999	142.27
	(15 rushing, 819 receiving, 587 kickoff	return, 144 punt return,	; 11 games)
4.	Troy Slade	1975	141.36
	(0 rushing, 654 receiving, 618 kickoff r	eturn, 283 punt return;	: 11 games)
5.	Randy Cuthbert	1989	140.64
	(1,023 rushing, 470 receiving, 54 kicko	ff return, 0 punt return	; 11 games)

(1,187 rushing, 258 receiving, 0 kickoff return, 0 punt return)

Most All-Purpose Yards, Career			
1.	Chris Douglas	2000-03	5,753
	(3,122 rushing, 867 receiving, 1,75	59 kickoff return, 5 punt	return)
2.	Jamison Crowder	2011-14	5,575
	(135 rushing, 3,641 receiving, 90-	4 kickoff return, 869 pur	nt return)
3.	Shaun Wilson	2014-17	4,889
	(2,463 rushing, 725 receiving, 1,6	97 kickoff return, 7 puni	t return)
4.	Mike Grayson	1980-83	4,381
	(2,441 rushing, 1,219 receiving, 6	11 kickoff return, 110 pun	t return)
5.	Conner Vernon	2009-12	4,357
	(38 rushing, 3,749 receiving, 452	kickoff return, 118 punt	return)
6.	Scottie Montgomery	1996-99	4,188
	(150 rushing, 2,378 receiving, 1,5	15 kickoff return, 144 pu	nt return)
7.	Randy Cuthbert	1988-92	4,105
	(2,790 rushing, 1,261 receiving, 5	4 kickoff return, 0 punt	return)
8.	Troy Slade	1973-75	4,079
	(-33 rushing, 1,334 receiving, 1,75	7 kickoff return, 1,021 p	unt return)
9.	Steve Jones	1970-72	3,716
	(2,951 rushing, 245 receiving, 515	5 kickoff return, 5 punt r	eturn)
10.	Desmond Scott	2009-12	3,615
	(1,159 rushing, 1,214 receiving, 1,2	242 kickoff return, 0 pun	t return)
11.	Roger Boone	1986-89	3,555
	(1,900 rushing, 1,444 receiving, 1	70 kickoff return, 41 pun	t return)
12.	Deon Jackson	2017-20	3,412
	(2,267 rushing, 534 receiving, 61	1 kickoff return, 0 punt r	eturn)
13.	Clarkston Hines	1986-89	3,302
	(-16 rushing, 3,318 receiving, 0 ki	ickoff return, 0 punt retu	ırn)

Mo	Most All-Purpose Yards Per Game, Career			
1.	Steve Jones (3,716-28)	1970-72	132.7	
2.	Chris Douglas (5,753-45)	2000-03	127.84	
3.	Troy Slade (4,079-33)	1973-75	123.6	
4.	Mike Grayson (4,381-40)	1980-83	109.53	
5.	Jamison Crowder (5,575-52)	2011-14	107.2	

Mos	Most Total Offensive Yards, Game (Rush-Pass)		
1.	Daniel Jones (186-361)	547 vs. North Carolina, 2018	
2.	Anthony Dilweg (1-475)	476 vs. Wake Forest, 1988	
3.	Dave Brown (-9-479)	470 vs. North Carolina, 1989	
4.	Thaddeus Lewis (8-459)	467 vs. N.C. State, 2009	
5.	Steve Slayden (-4-458)	454 vs. N.C. State, 1987	
	Anthony Boone (27-427)	454 vs. Texas A&M, 2013	
7.	Ben Bennett (-22-469)	447 vs. Wake Forest, 1980	
8.	Dave Brown (2-444)	446 vs. Wake Forest, 1989	
9.	Thaddeus Lewis (9-428)	437 vs. Navy, 2007	
10.	Daniel Jones (38-396)	434 vs. Pittsburgh, 2018	

Mos	t Total Offensive Yards,	Season (Rush-	-Pass)
1.	Anthony Dilweg (-111-3,824)	1988	3,713
2.	Riley Leonard (699-2967)	2022	3,666
3.	Thomas Sirk (803-2,625)	2015	3,428
4.	Thaddeus Lewis (48-3,330)	2009	3,378
5.	Daniel Jones (486-2,836)	2016	3,322
6.	Daniel Jones (518-2,591)	2017	3,209
7.	Sean Renfree (-47-3,131)	2010	3,084
8.	Anthony Boone (375-2,700)	2014	3,075
9.	Sean Renfree (-50-3,113)	2012	3,063
10.	Daniel Jones (319-2,674)	2018	2,993
11.	Steve Slayden (44-2,924)	1987	2,968
12.	Ben Bennett (-136-3,086)	1983	2,950
13.	Ben Bennett (-148-3,033)	1982	2,885
14.	Dave Brown (57-2,794)	1991	2,851

Mos	t Total Offensive Yards	Per Game, Se	ason
1.	Anthony Dilweg (3,713-11)	1988	337.55
2.	Steve Slayden (2,968-10)	1987	296.80
3.	Thomas Sirk (3,428-12)	2015	285.67
4.	Riley Leonard (3,666-13)	2022	282.00
5.	Thaddeus Lewis (3,378-12)	2009	281.50
6.	Daniel Jones (3,322-12)	2016	276.83
7.	Daniel Jones (2,993-11)	2018	272.09
8.	Ben Bennett (2,950-11)	1983	268.18
9.	Ben Bennett (2,885-11)	1982	262.27

Most Total Offensive Yards, Career (Rush-Pass)			
1.	Thaddeus Lewis (-78-10,065)	2006-09	9,987
2.	Daniel Jones (1,323-8,201)	2016-18	9,524
3.	Sean Renfree (-167-9,465)	2009-12	9,298
4.	Spence Fischer (89-9,019)	1992-95	9,108
5.	Ben Bennett (-553-9,614)	1980-83	9,061
6.	Steve Slayden (125-8,004)	1984-87	8,129
7.	Anthony Boone (800-5,789)	2011-14	6,589
8.	Leo Hart (151-6,116)	1968-70	6,267
9.	Dave Brown (53-5,717)	1989-91	5,770
10.	Mike Dunn (1,919-3,511)	1975-78	5,530

Mos	Most Total Offensive Yards Per Game, Career			
1.	Daniel Jones (9,524-36)	2016-18	264.56	
2.	Sean Renfree (9,298-41)	2009-12	226.78	
3.	Spence Fischer (9,108-42)	1992-95	216.86	
4.	Ben Bennett (9,061-42)	1980-83	215.74	
5.	Dave Brown (5,770-27)	1984-87	213.70	

Mos	Most Total Offensive Plays, Game (Rush-Pass)			
1.	Steve Slayden (11-62)	73 vs. N.C. State, 1987		
2.	Daniel Jones (15-54)	69 vs. North Carolina, 2018		
3.	Daniel Jones (19-48)	67 vs. Wake Forest, 2016		
4.	Anthony Dilweg (9-57)	66 vs. Maryland, 1988		
	D. Bryant (13-53)	66 vs. N.C. State, 2001		
6.	Ben Bennett (3-62)	65 vs. Wake Forest, 1980		
	Thomas Sirk (13-52)	65 vs. Miami, 2015		
8.	Spence Fischer (7-57)	64 vs. North Carolina, 1994		
	D. Bryant (8-56)	64 vs. Clemson, 2001		
	Daniel Jones (14-50)	64 vs. Miami, 2016		
11.	Spence Fischer (7-56)	63 vs. Virginia, 1995		
12.	Thaddeus Lewis (12-50)	62 vs. N.C. State, 2009		
	Sean Renfree (3-59)	62 vs. Miami, 2012		
	Daniel Jones (8-54)	62 vs. Virginia, 2016		

Most Total Offensive Plays, Season (Rush-Pass)			
1.	Daniel Jones (161-453)	2017	614
2.	Thomas Sirk (163-427)	2015	590
3.	Daniel Jones (141-430)	2016	571
4.	Anthony Boone (94-453)	2014	547
5.	Anthony Dilweg (55-484)	1988	539
6.	Thaddeus Lewis (86-449)	2009	535
7.	Dave Brown (90-437)	1991	527
8.	Ben Bennett (57-469)	1983	526
9.	Quentin Harris (160-357)	2019	517
10.	Riley Leonard (124-392)	2022	516
11.	Sean Renfree (51-464)	2010	515

Most Total Offensive Plays Per Game, Season				
1.	Steve Slayden (494-10)	1987	49.40	
2.	Thomas Sirk (590-12)	2015	49.17	
3.	Anthony Dilweg (539-11)	1988	49.00	
4.	Dave Brown (527-11)	1991	47.91	
5.	Ben Bennett (526-11)	1983	47.82	

MOS	t lotal Uffensive Plays,	Career (Rush-Pass)	
1.	Thaddeus Lewis (350-1,510)	2006-09	1,860
2.	Daniel Jones (406-1,275)	2016-18	1,681
3.	Spence Fischer (243-1,369)	1992-95	1,612
4.	Ben Bennett (207-1,375)	1980-83	1,582
5.	Steve Slayden (342-1,204)	1984-87	1,546
6.	Sean Renfree (153-1,389)	2009-12	1,542
7.	Leo Hart (314-877)	1968-70	1,191
8.	Anthony Boone (230-923)	2011-14	1,153
9.	Mike Dunn (595-540)	1975-78	1,135
10.	Dave Brown (147-845)	1989-91	992

MOS	most lotal ultensive Plays Per Game, Career			
1.	Daniel Jones (1,681-36)	2016-18	46.69	
2.	Thaddeus Lewis (1,860-47)	2006-09	39.57	
3.	Steve Slayden (1,546-40)	1984-87	38.65	
4.	Leo Hart (1,191-31)	1968-70	38.42	
5.	Spence Fischer (1,369-42)	1992-95	38.38	
6.	Sean Renfree (1,542-41)	2009-12	37.6	

SCORING RECORDS

Most Points, Game	
1. Tom Powers (6 TD)	36 vs. Richmond, 1950
2. Winston Siegfried (4 TD, 2 P.	47) 26 vs. N.C. State, 1941
Wray Carlton (4 TD, 2 PAT')	26 vs. Virginia, 1957
Mike Dunn (4 TD, 1 PAT ²)	26 vs. North Carolina, 1976
5. Tom Davis (4 TD)	24 vs. N.C. State, 1942
Tony Benjamin (4 TD)	24 vs. Wake Forest, 1975
Robert Baldwin (4 TD)	24 vs. Maryland, 1994
Corey Thomas (4 TD)	24 vs. Georgia Tech, 1997
Justin Boyle (4 TD)	24 vs. Vanderbilt, 2006
Eron Riley (4 TD)	24 vs. Navy, 2007
Brandon Connette (4 TD)	24 vs. Miami, 2013
12. Red Smith (3 TD, 4 PAT')	22 vs. North Carolina, 1952
13. Tielor Robinson (3 TD, 1 PAT ²)	20 vs. N. Carolina, 2006

Most Points, Season

1.	Ross Martin (26 FG, 42 PAT)	2015	120
2.	Ross Martin (19 FG, 50 PAT)	2014	107
3.	Ross Martin (20 FG, 46 PAT)	2012	106
4.	Clarkston Hines (17 TD, 1 PAT2)	1989	104
5.	Ross Martin (13 FG, 58 PAT)	2013	97
6.	Will Snyderwine (21 FG, 32 PAT)	2010	95
7.	Winston Siegfried (14 TD, 1 PAT ²)	1941	86
8.	Brandon Connette (14 TD)	2013	84
	Austin Parker (17 FG, 33 PAT)	2017	84
10.	Mike Dunn (13 TD, 1 PAT²)	1976	80

Most Points Per Game, Season

2015	9.23
1941	8.89
2014	8.23
2012	8.15
	2014

Mos	st Points, Career		
1.	Ross Martin (78 FG, 196 PAT)	2012-15	430
2.	Sims Lenhardt (55 FG, 75 PAT)	1996-99	240
3.	Clarkston Hines (38 TD, 3 PAT ²)	1986-89	234
4.	Will Snyderwine (46 FG, 84 PAT)	2009-11	222
5.	Randy Gardner (33 FG, 122 PAT)	1989-92	221
6.	Tom Cochran (36 FG, 90 PAT)	1992-95	198
7.	Brandon Connette (32 TD, 1 PAT²)	2010-13	194
8.	Doug Peterson (37 FG, 82 PAT)	1986-88	193
9.	Tom Davis (28 TD)	1941-44	168
	Scott McKinney (32 FG, 72 PAT)	1978-81	168
	Jamison Crowder (28 TD)	2011-14	168
12.	Brent Garber (34 FG, 60 PAT)	2000-03	162
13.	Chris Douglas (26 TD)	2000-03	156
	Shaun Wilson (26 TD)	2014-17	156

Most Points Per Game, Career (150 points)

Ken Harper (31 FG, 58 PAT)

1.	Ross Martin (430-53)	2012-15	8.11
2.	Will Snyderwine (222-35)	2009-11	6.34
3.	Sims Lenhardt (240-40)	1996-99	6.00
4.	Doug Peterson (193-33)	1986-88	5.85
5.	Clarkston Hines (234-44)	1986-89	5.32

Touchdown Responsibility, Game (Rush-Pass)

1.	Tom Powers (6-0)	6 vs. Richmond, 1950
	Steve Slayden (0-6)	6 vs. Georgia Tech, 1987
	Thaddeus Lewis (1-5)	6 vs. N.C. State, 2009
	Brandon Connette (2-4)	6 vs. Pittsburgh, 2013
	Daniel Jones (1-5)	6 vs. Temple, 2018
6.	Dave Brown (1-4)	5 vs. Wake Forest, 1989
	Thaddeus Lewis (1-4)	5 vs. Navy, 2007
	Brandon Connette (2-3)	5 vs. Troy, 2013
	Brandon Connette (4-1)	5 vs. Miami, 2013
	Quentin Harris (1-4)	5 vs. North Carolina A&T, 2019

Touchdown Responsibility, Season (Rush-Pass)			
1.	Riley Leonard (13-20)	2022	33
2.	Brandon Connette (14-13)	2013	27
3.	Anthony Dilweg (2-24)	1988	26
4.	Dave Brown (5-20)	1991	25
	Daniel Jones (3-22)	2018	25
6.	Thaddeus Lewis (4-20)	2009	24
	Anthony Boone (5-19)	2014	24
	Thomas Sirk (8-16)	2015	24
9.	Steve Slayden (3-20)	1987	23
	Thaddeus Lewis (2-21)	2007	23
	Daniel Jones (7-16)	2016	23
	Quentin Harris (7-16)	2019	23

Touchdown Responsibility, Career (Rush-Pass)

1	Thaddeus Lewis (9-67)	2006-09	76
2.	Daniel Jones (17-52)	2016-18	69
3.	Sean Renfree (9-51)	2009-12	60
4.	Ben Bennett (2-55)	1980-83	57
5.	Steve Slayden (8-48)	1984-87	56
6.	Spence Fischer (7-48)	1992-95	55
7.	Anthony Boone (16-38)	2011-14	54
8.	Dave Brown (7-42)	1989-91	49
9.	Brandon Connette (31-16)	2010-13	47

TD Responsibility, 2 Consecutive Games (Rush-Pass)

1.	Brandon Connette, 2013 (2-4 vs. Pitt; 2-3 vs. Troy)	11
2.	Dave Brown, 1989 (1-4 vs. WF; 0-4 vs. NCS)	9
	Quentin Harris, 2019 (1-4 vs. NCA&T 0-4 vs. MTSU)	9

TD Responsibility, 3 Consecutive Games

1	Steve Slayden, 1987 (0-6 vs. GT; 1-1 vs. WF; 1-3 vs. NCS)	12
	Dave Brown, 1989 (1-4 vs. WF; 0-4 vs. NCS; 0-3 vs. UNC)	12
	Brandon Connette, 2013 (1-0 vs. GT; 2-4 vs. Pitt; 2-3 vs. Troy)	12
	Quentin Harris, 2019 (1-4 vs. NCAT; 0-4 vs. MTSU, 1-2 vs. VT)	12
5.	Thaddeus Lewis, 2007 (1-4 vs. NAVY; 0-2 vs. MIA; 0-4 vs. WF)	11
	Thaddeus Lewis, 2009 (1-2 vs. NCCU; 0-2 vs. VT; 1-5 vs. NCS)	11
	Riley Leonard, 2022 (1-2 vs. VT; 1-3 vs. PITT; 0-4 vs. WF)	11

150-POINT SCORERS

1. Ross Martin								
Year	TD	PAT ¹	PAT ²	FG	Pts			
2012	0	46-47	0	20-23	106			
2013	0	58-58	0	13-19	97			
2014	0	50-50	0	19-21	107			
2015	0	42-42	0	26-30	120			
Total	0	196-197	0	78-93	430			

2. Sims Lenhardt							
Year	TD	PAT ¹	PAT ²	FG	Pts		
1996	0	15-18	0	9-15	42		
1997	0	22-22	0	16-20	70		
1998	0	21-21	0	16-22	69		
1999	0	17-17	0	14-18	59		
Total	0	75-78	0	55-75	240		

Year	TD	PAT ¹	PAT ²	FG	Pts		
1986	0	0-0	0	0-0	0		
1987	11	0-0	0	0-0	66		
1988	10	0-0	2	0-0	64		
1989	17	0-0	1	0-0	104		
Total	38	0-0	3	0-0	234		
4 Will Candonnia							

3. Clarkston Hines

4. Will Snyderwine								
Year	TD	PAT ¹	PAT ²	FG	Pts			
2009	0	24-24	0	17-20	75			
2010	0	32-32	0	21-24	95			
2011	0	28-28	0	8-17	52			
Total	0	84-84	0	46-61	222			

i. Randy Gardner							
/ear	TD	PAT ¹	PAT ²	FG	Pts		
989	0	36-39	0	9-16	63		
990	0	26-27	0	10-13	56		
991	0	28-29	0	7-12	49		
992	0	32-32	0	7-16	53		
Total	0 1	22-127	0	33-57	221		

6. Tom Cochran						
Year	TD	PAT ¹	PAT ²	FG	Pts	
1992	0	0-0	0	0-0	0	
1993	0	21-23	0	9-17	48	
1994	0	37-40	0	13-22	76	
1995	0	32-33	0	14-18	74	
Total	0	90-96	0	36-57	198	

7. Brandon Connette							
Year	TD	PAT ¹	PAT ²	FG	Pts		
2010	8	0-0	1	0-0	50		
2011	1	0-0	0	0-0	6		
2012	9	0-0	0	0-0	54		
2013	14	0-0	0	0-0	84		
Total	32	0-0	1	0-0	194		
8. Doug Peterson							

. Doug Peterson							
ear	TD	PAT ¹	PAT ²	FG	Pts		
986	0	14-18	0	10-13	44		
987	0	34-36	0	15-22	79		
988	0	34-35	0	12-16	70		
otal	0	82-89	0	37-51	193		

t9. Tom Davis							
Year	TD	PAT ¹	PAT ²	FG	Pts		
1941	7	0-0	0	0-0	42		
1942	9	0-0	0	0-0	54		
1943	4	0-0	0	0-0	24		
1944	8	0-0	0	0-0	48		
Total	28	0-0	0	0-0	168		

151

1982-85

17. 20					
Year	TD	PAT ¹	PAT ²	FG	Pts
1978	0	5-7	0	7-11	26
1979	0	17-17	0	7-12	38
1980	0	28-28	0	6-9	46
1981	0	22-23	0	12-20	58
Total	0	72-75	0	32-52	168

Year	TD	PAT ¹	PAT ²	FG	Pts
2011	1	0-0	0	0-0	6
2012	8	0-0	0	0-0	48
2013	11	0-0	0	0-0	66
2014	8	0-0	0	0-0	48
Total	28	0-0	0	0-0	168
40 -					

t9. Jamison Crowder

12. Brent Garber							
Year	TD	PAT ¹	PAT ²	FG	Pts		
2000	0	16-18	0	7-12	37		
2001	0	18-20	0	6-9	36		
2002	0	21-23	0	14-26	63		
2003	0	5-5	0	7-12	26		
Total	0	60-66	0	34-59	162		

t13. C	hris D	ouglas			
Year	TD	PAT ¹	PAT ²	FG	Pts
2000	7	0-0	0	0-0	42
2001	8	0-0	0	0-0	48
2002	5	0-0	0	0-0	30
2003	6	0-0	0	0-0	36
Total	26	0-0	0	0-0	156

t13. S	haun V	Vilson			
Year	TD	PAT ¹	PAT ²	FG	Pts
2014	6	0-0	0	0-0	36
2015	5	0-0	0	0-0	30
2016	5	0-0	0	0-0	30
2017	10	0-0	0	0-0	60
Total	26	0-0	0	0-0	156

l5. Ken Harper							
Year	TD	PAT ¹	PAT ²	FG	Pts		
1982	0	4-8	0	2-6	10		
1983	0	26-28	0	10-18	56		
1984	0	9-9	0	13-16	48		
1985	0	19-23	0	6-16	37		
Total	0	58-68	0	31-56	151		

16. Corey Thomas						
Year	TD	PAT ¹	PAT ²	FG	Pts	
1994	8	0-0	0	0-0	48	
1995	6	0-0	0	0-0	36	
1996	4	0-0	0	0-0	24	
1997	7	0-0	0	0-0	42	
Total	25	0-0	0	0-0	150	

PLACEKICKING RECORDS

<u> </u>	LACERIC	<u> AING KECUI</u>	KD3								
Mos	st PATs, Game			Мо	st PATs Attempted	, Game		Hig	hest PAT Percentage, S	eason (20)	
1.	Bob Gantt	9 vs. N.C. State	, 1943	1.	Bob Gantt	10 vs. N.C. Stat	e, 1943	1.	Scott McKinney (28-28)	1980	1.000
2.	Mike Souchak	8 vs. Richmond	, 1949		Mike Souchak	10 vs. Richmon	d, 1949		Randy Gardner (32-32)	1992	1.000
	Collin Wareham	8 vs. Temple	, 2018	3.	Collin Wareham	8 vs. N.C. Centra	al, 2018		Sims Lenhardt (22-22)	1997	1.000
4.	Vince Fusco	7 vs. Wake Forest	t, 1975		Collin Wareham	8 vs. Templ	e, 2018		Sims Lenhardt (21-21)	1998	1.000
	Randy Gardner	7 vs. Wake Forest	, 1989	5.	Vince Fusco	7 vs. Wake Fore	st, 1975		Nick Maggio (28-28)	2008	1.000
	Randy Gardner	7 vs. Western Carolina	, 1990		Randy Gardner	7 vs. Wake Fores	t, 1989		Will Snyderwine (24-24)	2009	1.000
	Nick Maggio	7 vs. N.C. Central,	2009		Randy Gardner	7 vs. Western Carolin	a, 1990		Will Snyderwine (32-32)	2010	1.000
	Will Snyderwine	7 vs. N.C. State,	2009		Tom Cochran	7 vs. Wake Fores	t, 1994		Will Snyderwine (28-28)	2011	1.000
	Ross Martin	7 vs. Pittsburgh	, 2013		Nick Maggio	7 vs. N.C. Centra	1, 2009		Ross Martin (58-58)	2013	1.000
	Ross Martin	7 vs. Elon	, 2014		Will Snyderwine	7 vs. N.C. State			Ross Martin (42-42)	2015	1.000
	Ross Martin	7 vs. N.C. Central			Ross Martin	7 vs. Pittsburg	•		AJ Reed (34-34)	2019	1.00
	AJ Reed	7 vs. N.C. Central			Ross Martin	7 vs. Elo			Charlie Ham (32-32)	2021	1.00
	Austin Parker	7 vs. N.C. Central			Ross Martin	7 vs. N.C. Centra			Charlie Ham (29-29)	2022	1.00
	Collin Wareham	7 vs. N.C. Central			AJ Reed	7 vs. N.C. Centra			Todd Pelino (23-23)	2022	1.000
	Charlie Ham	7 vs. Kansas			Austin Parker	7 vs. N.C. Centra	•				
	Charlie Ham	7 vs. N.C. A&T			Charlie Ham	7 vs. Charlotte		Hia	hest PAT Percentage, C	areer (40)	
					Charlie Ham	7 vs. Kansa		1.	Nick Maggio (50-50)	2007-10	1.00
Mos	st PATs, Season				Charlie Ham	7 vs. N.C. A&		"	Will Snyderwine (84-84)	2009-11	1.00
1.	Ross Martin	2013	58					3.	Ross Martin (196-197)	2012-15	.99
2.	Ross Martin	2014	50	Mo	st PATs Attempted	. Season		4.	AJ Reed (71-72)	2016-19	.98
 3.	Collin Wareham	2018	49	1.	Ross Martin	2013	58	5 .	Charlie Ham (91-93)	2019-pres.	.978
4.	Ross Martin	2012	46	2.	Collin Wareham	2018	51	6.	Sims Lenhardt (75-78)	1996-99	.961
5.	Ross Martin	2015	42	3.	Ross Martin	2014	50	7.	Collin Wareham (49-51)	2014-18	.960
6.	Bob Gantt	1943	41	4.	Ross Martin	2012	47	8.	Randy Gardner (122-127)	1989-92	.960
7.	Tom Cochran	1994	37	5.	Bob Gantt	1943	46	9.	Scott McKinney (72-75)	1978-81	.960
	AJ Reed	2016	37	6.	Ross Martin	2015	42	10.	Tom Cochran (90-96)	1993-95	.93
9.	Randy Gardner	1989	36	7.	Tom Cochran	1994	40	11.	Doug Peterson (82-89)	1993-95	.92
10.	Doug Peterson	1987	34	8.	Randy Gardner	1989	39	12.	Brent Garber (60-66)	2000-03	.90
	Doug Peterson	1988	34	9.	Mike Souchak	1949	38	13.	Mike Souchak (76-88)	1948-50	.86
	AJ Reed	2019	34		AJ Reed	2016	38	101			
								Mos	st Consecutive PATs Ma	ıde	
Mos	st PATs, Career			Мо	st PATs Attempted	. Career		1.	Ross Martin	2012-15	152
1.	Ross Martin	2012-15	196	1.	Ross Martin	2012-15	197	2.	Will Snyderwine	2009-11	84
2.	Randy Gardner	1989-92	122	2.	Randy Gardner	1989-92	127	3.	Charlie Ham	2019-pres.	7:
3.	Charlie Ham	2019-pres.	91	3.	Tom Cochran	1993-95	96	4.	Sims Lenhardt	1996-99	62
4.	Tom Cochran	1993-95	90	4.	Charlie Ham	2019-pres.	93	5.	Randy Gardner	1991-92	59
5.	Will Snyderwine	2009-11	84	 5.	Doug Peterson	1993-95	89	6.	AJ Reed	2016-19	58
6.	Doug Peterson	1993-95	82	6.	Mike Souchak	1948-50	88	7.	Nick Maggio	2007-10	5(
7.	Bob Gantt	1942-43, 46	78	7.	Will Snyderwine	2009-11	84	8.	Scott McKinney	1978-81	49
8.	Mike Souchak	1948-50	76	8.	Sims Lenhardt	1996-99	78	9.	Randy Gardner	1989-90	4
9.	Sims Lenhardt	1996-99	75	9.	Scott McKinney	1978-81	75	10.	Ross Martin	2012	44
10.	Scott McKinney	1978-81	72	10.	Ken Harper	1982-85	68	11.	Collin Wareham	2018	38
11.	AJ Reed	2016-19	71	11.	Brent Garber	2000-03	66	12.	Tom Cochran	1993-94	35
12	Rrent Garher	2000-03	60		J. 5 541 DOI			13	Kon Harnor	1983-85	3/

1993-94 1983-85

34

13.

Ken Harper

60

2000-03

12.

Brent Garber

Most Field Goals, Game

1.	Vince Fusco	6 vs. Clemson, 1976
2.	Doug Peterson	5 vs. Maryland, 1987
	Will Snyderwine	5 vs. Virginia, 2009
4.	David Wright	4 vs. Florida, 1971
	John Tolish	4 vs. Wake Forest, 1982
	Doug Peterson	4 vs. Vanderbilt, 1986
	Tom Cochran	4 vs. Maryland, 1993
	Sims Lenhardt	4 vs. Navy, 1997
	Sims Lenhardt	4 vs. Wake Forest, 1998
	Sims Lenhardt	4 vs. Vanderbilt, 1998
	Sims Lenhardt	4 vs. Northwestern, 1999
	Will Snyderwine	4 vs. Virginia Tech, 2009
	Ross Martin	4 vs. North Carolina, 2012

Most Field Goals, Season

1.	Ross Martin	2015	26
2.	Will Snyderwine	2010	21
3.	Ross Martin	2012	20
4.	Ross Martin	2014	19
5.	Will Snyderwine	2009	17
	Austin Parker	2017	17
7.	Sims Lenhardt	1997	16
	Sims Lenhardt	1998	16
9.	Doug Peterson	1987	15
	AJ Reed	2019	15
11.	Tom Cochran	1995	14
	Sims Lenhardt	1999	14
	Brent Garber	2002	14
	Charlie Ham	2021	14

Most Field Goals, Career

MOS	ot i iciu Guais, Gaicci		
1.	Ross Martin	2012-15	78
2.	Sims Lenhardt	1996-99	55
3.	Will Snyderwine	2009-11	46
<u>4.</u> 5.	Doug Peterson	1986-88	37
5.	Tom Cochran	1993-95	36
	Charlie Ham	2019-pres.	36
7.	Brent Garber	2000-03	34
8.	Randy Gardner	1989-92	33
9.	Scott McKinney	1978-81	32
10.	Ken Harper	1982-85	31
11.	Vince Fusco	1975-76	21
12.	Matt Brooks	2001-04	19
13.	AJ Reed	2016-19	18
14.	Austin Parker	2016-19	17
15.	William Reynolds	1960-62	15
	Nick Maggio	2007-10	15

Highest Field Goal Percentage, Season (16 att.)

1.	Ross Martin (19-21)	2014	.905
2.	Will Snyderwine (21-24)	2010	.875
3.	Ross Martin (20-23)	2012	.870
4.	Ross Martin (26-30)	2015	.867
5.	Will Snyderwine (17-20)	2009	.850
6.	AJ Reed (15-18)	2019	.833
7.	Ken Harper (13-16)	1984	.813
8.	Austin Parker (17-21)	2017	.810
9.	Sims Lenhardt (16-20)	1997	.800
10.	Tom Cochran (14-18)	1995	.778
	Sims Lenhardt (14-18)	1999	.778

Highest Field Goal Percentage, Career (25 att.)

1.	Ross Martin (78-93)	2012-15	.839
2.	Will Snyderwine (46-61)	2009-11	.754
3.	Sims Lenhardt (55-75)	1996-99	.733
4.	Doug Peterson (37-51)	1986-88	.726
5.	Charlie Ham (36-50)	2019-pres.	.720
6.	Matt Brooks (19-28)	2001-04	.679
7.	AJ Reed (18-28)	2016-19	.643
8.	Tom Cochran (36-57)	1993-95	.632
9.	Scott McKinney (32-52)	1978-81	.615
10.	William Reynolds (15-25)	1960-62	.600
11.	Vince Fusco (21-36)	1975-76	.583

Most Field Goals Attempted, Game

1.	Vince Fusco	ce Fusco 7 vs. Clemson, 19	
	Tom Cochran	7 vs. N.C. State, 1994	
3.	Doug Peterson	6 vs. Maryland, 1987	
	Charlie Ham	6 vs. Temple, 2022	
5.	David Wright	5 vs. Florida, 1971	
	Sims Lenhardt	5 vs. Wake Forest, 1998	
	Will Snyderwine	5 vs. Virginia, 2009	
	Ross Martin	5 vs. Virginia Tech, 2014	
	Ross Martin	5 vs. Virginia Tech, 2015	

Most Field Goals Attempted, Season

1.	Ross Martin	2015	30
2.	Brent Garber	2002	26
3.	Will Snyderwine	2010	24
4.	Ross Martin	2012	23
5.	Doug Peterson	1987	22
	Tom Cochran	1994	22
	Sims Lenhardt	1998	22
8.	Ross Martin	2014	21
	Austin Parker	2017	21
10.	Vince Fusco	1976	20
	Scott McKinney	1981	20
	Sims Lenhardt	1997	20
	Will Snyderwine	2009	20
	Charlie Ham	2021	20

Most Field Goals Attempted, Career

1110	most i icia oodis Attempted, odi eei				
1.	Ross Martin	2012-15	93		
2.	Sims Lenhardt	1996-99	75		
3.	Will Snyderwine	2009-11	61		
4.	Brent Garber	2000-03	59		
5.	Randy Gardner	1989-92	57		
	Tom Cochran	1993-95	57		
7.	Ken Harper	1982-85	56		
8.	Scott McKinney	1978-81	52		
9.	Doug Peterson	1986-88	51		
10.	Charlie Ham	2019-pres.	50		
11.	Vince Fusco	1975-76	36		
12.	Matt Brooks	2001-04	28		
	AJ Reed	2016-19	28		
14.	William Reynolds	1960-62	25		
15.	Nick Maggio	2007-10	23		

Most Consecutive Field Goals Made

1.	Will Snyderwine	2010	18
2.	Sims Lenhardt	1998-99	15
	Ross Martin	2014	15
	Ross Martin	2014-15	15
5.	Ross Martin	2012	13
6.	Will Snyderwine	2009	12

Most 50+ Field Goals, Game

1. Sims Lenhardt 2 vs. Vander		2 vs. Vanderbilt, 1998
	Ross Martin	2 vs. Virginia Tech. 2013

Most 50+ Field Goals, Season

1.	Sims Lenhardt	1998	4
	Ross Martin	2015	4
3.	Brent Garber	2002	3
4.	Matt Brooks	2004	2
	Joe Surgan	2008	2
	Ross Martin	2012	2
	Ross Martin	2013	2
	AJ Reed	2019	2
9.	Nine tied with		1
	last by Charlie Ham	2021	

Most 50+ Field Goals, Career

1	Ross Martin	2012-15	8
2.	Sims Lenhardt	1996-99	6
3.	Brent Garber	2000-03	4
4.	Matt Brooks	2001-04	2
	Joe Surgan	2005-08	2
	Will Snyderwine	2009-11	2
	AJ Reed	2016-19	2

50-Yard Field Goals, Date

JU-	tatu Fielu Gvais, i	vale
1.	David Wright	51 vs. N.C. State, 1970
2.	Vince Fusco	57 vs. Clemson, 1976
3.	Doug Peterson	55 vs. North Carolina, 1987
4.	Sims Lenhardt	50 vs. Navy, 1997
5.	Sims Lenhardt	51 vs. Florida State, 1998
6.	Sims Lenhardt	50 vs. Georgia Tech, 1998
7.	Sims Lenhardt (20)	54 vs. Vanderbilt, 1998
8.	Sims Lenhardt (30)	53 vs. Vanderbilt, 1998
9.	Sims Lenhardt	50 vs. N.C. State, 1999
10.	Brent Garber	56 vs. East Carolina, 2002
11.	Brent Garber	52 vs. N.C. State, 2002
12.	Brent Garber	50 vs. Navy, 2002
13.	Brent Garber	54 vs. Tennessee, 2003
14.	Matt Brooks	53 vs. Clemson, 2004
15.	Matt Brooks	51 vs. North Carolina, 2004
16.	Joe Surgan	52 vs. Navy, 2008
17.	Joe Surgan	53 vs. North Carolina, 2008
18.	Will Snyderwine	51 vs. Wake Forest, 2009
19.	Will Snyderwine	52 vs. Georgia Tech, 2010
20.	Ross Martin	50 vs. Georgia Tech, 2012
21.	Ross Martin	52 vs. Cincinnati, 2012
22.	Ross Martin (20)	51 vs. Virginia Tech, 2013
23.	Ross Martin (20)	53 vs. Virginia Tech, 2013
24.	Ross Martin	53 vs. Boston College, 2015
25.	Ross Martin	51 vs. Pittsburgh, 2015
26.	Ross Martin	51 vs. Wake Forest, 2015
27.	Ross Martin	52 vs. Indiana, 2015
28.	AJ Reed	50 vs. North Carolina A&T, 2019
29.	AJ Reed	51 vs. Syracuse, 2019
30.	Charlie Ham	50 vs. Northwestern, 2021
	·	

50-Yard Field Goals, Length

50-Yard Field Goals, Length			
Vince Fusco	57 vs. Clemson, 1976		
Brent Garber	56 vs. East Carolina, 2002		
Doug Peterson	55 vs. North Carolina, 1987		
Sims Lenhardt	54 vs. Vanderbilt, 1998		
Brent Garber	54 vs. Tennessee, 2003		
Sims Lenhardt	53 vs. Vanderbilt, 1998		
Matt Brooks	53 vs. Clemson, 2004		
Joe Surgan	53 vs. North Carolina, 2008		
Ross Martin	53 vs. Virginia Tech, 2013		
Ross Martin	53 vs. Boston College, 2015		
Brent Garber	52 vs. N.C. State, 2002		
Joe Surgan	52 vs. Navy, 2008		
Will Snyderwine	52 vs. Georgia Tech, 2010		
Ross Martin	52 vs. Cincinnati, 2012		
Ross Martin	52 vs. Indiana, 2015		
David Wright	51 vs. N.C. State, 1970		
	51 vs. Florida State, 1998		
	51 vs. North Carolina, 2004		
	51 vs. Wake Forest, 2009		
	51 vs. Virginia Tech, 2013		
	51 vs. Pittsburgh, 2015		
	51 vs. Wake Forest, 2015		
	51 vs. Syracuse, 2019		
	50 vs. Navy, 1997		
	50 vs. Georgia Tech, 1998		
	50 vs. N.C. State, 1999		
	50 vs. Navy, 2002		
	50 vs. Georgia Tech, 2012		
AJ Reed	50 vs. North Carolina A&T, 2019		
Charlie Ham	50 vs. Northwestern, 2021		
	Vince Fusco Brent Garber Doug Peterson Sims Lenhardt Brent Garber Sims Lenhardt Matt Brooks Joe Surgan Ross Martin Ross Martin Brent Garber Joe Surgan Will Snyderwine Ross Martin David Wright Sims Lenhardt Matt Brooks Will Snyderwine Ross Martin Ross Martin Ross Martin Auf Reed Sims Lenhardt		

SCORING RETURN RECORDS

1.	NCAA Damond Philyaw-Johnso	on ^{1,2}	7
	98 8	6 97 vs. Wake Fore	st, 2019
2.	31 tied with		
	last by Jaylen Stinson	94 vs. Miar	ni, 202
Mo	st Kickoff Returns for TD	, Season	
1	DeVon Edwards	2015	:
2.	Randy Jones	1990	
	DeVon Edwards	2013	i
	Damond Philyaw-Johnson	2019	
	Jaylen Stinson	2021	
Mo	st Kickoff Returns for TD	, Career	
1.	DeVon Edwards	2013-16	
1. 2. 3.	Randy Jones	1987-90	:
3.	Leroy Gallman	1990-93	
	Shaun Wilson	2014-17	
	Damond Philyaw-Johnson	2018-21	
	Jaylen Stinson	2020-pres.	

MUSI Pulli Returns for TD, Gaine			
	1.	53 tied with	
		last by Sahmir Hagans 81 vds vs. Georgia Tech	2022

MO	MOST PUNT RETURNS FOR TD, Season				
1.	Elmore Hackney	1937	2		
	Jay Wilkinson	1961	2		
	Jamison Crowder	2013	2		
	Jamison Crowder	2014	2		

Most Punt Returns for TD, Career 1. Jamison Crowder 201

1.	Jamison Crowder	2011-14	4
2.	Elmore Hackney	1935-37	3
	Jay Wilkinson	1961-63	3
4.	Ernie Jackson	1969-71	2
	Rodney Dickerson	1984-87	2
	Ronnie Hamilton	1998-01	2

Notes:

CAA	NCAA	sing	le-game	record

^{1.} Tied with 24 others with two touchdowns from kickoff returns in the same game

Мо	st Fumble Returns Fo	or TD, Game	
1.	21 tied with		1
	last by Dewayne Carte	r vs. N.C. A&T, 2022	
Мо	st Fumble Returns fo	r TD, Season	
1.	John Zuanich	1994	2
_	Vincent Rey	2008	2
Мо	st Fumble Returns fo	r TD, Career	
1.	Vincent Rey	2006-09	3

2.	John Zuanich	1992-95	2
Mo	st Blocked FG Returns	For TD, Game	
1.	Kenneth Stanford (70)	1 vs. North Carolina.	2004

1 vs. FIU, 2012

Мо	st Blocked FG Returns	For TD, Season
1.	Kenneth Stanford	2004
	Ross Cockrell	2012

Ross Cockrell (75)

Most Blocked FG Returns For TD, Career			
1.	Kenneth Stanford	2001-04	1
	Ross Cockrell	2010-13	1

Most Interception R	eturns For TD, Game
1. Leon Wright	2 vs. Army West Point, 2009
DeVon Edwards	2 vs. N.C. State, 2013

Most	Interception Return	s for TD, Season	
1.	Gordon Carver	1945	2
	Ernie Jackson	1971	2
	Wyatt Smith	1989	2
	John Talley	2004	2
	Leon Wright	2009	2
	DeVon Edwards	2013	2
	Bryon Fields Jr.	2017	2

Mo	Most Interception Returns for TD, Career			
1.	Bryon Fields Jr.	2014-17	4	
2.	Wyatt Smith	1988-91	3	
	John Talley	2003-06	3	
4.	Jack Alexander	1933-35	2	
	Gordon Carver	1942-45	2	
	Jack Wilson	1959-61	2	
	Ernie Jackson	1969-71	2	
	Dennis Tabron	1978-81	2	
	Leon Wright	2006-09	2	
	DeVon Edwards	2013-16	2	

Most Defensive PAT Returns, Game		
1.	Tawambi Settles (Blocked PAT; 60)	1 vs. Florida St., 1995
	Lamar Grant (Interception; 100)	1 vs. Maryland, 1996
	Kyler Brown (Interception; 98)	1 vs. FIU, 2012

Most Defensive PAT Returns, Season			
1.	Tawambi Settles	1995	1
	Lamar Grant	1996	1
	Kyler Brown	2012	1
	Jeremiah Lewis	2020	1

Мо	Most Defensive PAT Returns, Career		
1.	Tawambi Settles	1995	1
	Lamar Grant	1996	1
	Kyler Brown	2012	1
	.leremiah l ewis	2020	1

^{2.} Tied with Clemson's Justin Miller when he scored 2 against Florida State in 2004 to be the only ACC players to score two touchdowns off of kickoff returns

RETURNS FOR TOUCHDOWNS

Kickoff Returns for TDs, Date

KICK	TOTE RELUITIS TOT 1 DS,	Date
1	Lowell Mason	88 vs. Washington & Lee, 1931
2.	Harwood Smith	95 vs. Wake Forest, 1935
3.	Elmore Hackney	61 vs. South Carolina, 1935
4.	Ed West	67 vs. Clemson, 1935
5.	Ace Parker	105 vs. North Carolina, 1936
6.	Tom Powers	93 vs. North Carolina, 1949
7.	Herbert Field	92 vs. Virginia Tech, 1950
8.	Bernie Blaney	97 vs. Pittsburgh, 1956
9.	Troy Slade	94 vs. North Carolina, 1973
10.	Cedric Jones	97 vs. Wake Forest, 1979
11.	Greg Boone	100 vs. Tennessee, 1982
12.	Quinton McCracken	96 vs. Clemson, 1988
13.	Randy Jones	93 vs. Georgia Tech, 1988
14.	Leroy Gallman	78 vs. Clemson, 1990
15.	Randy Jones	88 vs. Western Carolina, 1990
16.	Randy Jones	97 vs. Wake Forest, 1990
17.	Leroy Gallman	100 vs. Tennessee, 1993
18.	Scottie Montgomery	99 vs. Wake Forest, 1999
19.	Chris Davis	94 vs. Maryland, 2004
20.	Ronnie Drummer	100 vs. East Carolina, 2005
21.	Jabari Marshall	94 vs. Connecticut, 2007
22.	DeVon Edwards	100 vs. N.C. State, 2013
23.	DeVon Edwards	99 vs. North Carolina, 2013
24.	DeVon Edwards	99 vs. Pittsburgh, 2014
25.	DeVon Edwards	95 vs. Tulane, 2015
26.	DeVon Edwards	100 vs. Georgia Tech, 2015
27.	DeVon Edwards	94 vs. Virginia, 2015
28.	Shaun Wilson	98 vs. Indiana, 2015
29.	Shaun Wilson	96 vs. Notre Dame, 2016
30.	Damond Philyaw-Johnso	on 97 vs. Wake Forest, 2019
31.	Damond Philyaw-Johnso	
32.	Jaylen Stinson	86 vs. Pittsburgh, 2021
33.	Jaylen Stinson	94 vs. Miami, 2021
		-

Kickoff Returns for TDs, Length

ILICI	ton Actums for 103,	Length
<u>1.</u> 2.	Ace Parker	105 vs. North Carolina, 1936
2.	Greg Boone	100 vs. Tennessee, 1982
	Leroy Gallman	100 vs. Tennessee, 1993
	Ronnie Drummer	100 vs. East Carolina, 2005
	DeVon Edwards	100 vs. N.C. State, 2013
	DeVon Edwards	100 vs. Georgia Tech, 2015
7.	Scottie Montgomery	99 vs. Wake Forest, 1999
	DeVon Edwards	99 vs. North Carolina, 2013
	DeVon Edwards	99 vs. Pittsburgh, 2014
10.	Shaun Wilson	98 vs. Indiana, 2015
	Damond Philyaw-Johnso	on 98 vs. Wake Forest, 2019
12.	Bernie Blaney	97 vs. Pittsburgh, 1956
	Cedric Jones	97 vs. Wake Forest, 1979
	Randy Jones	97 vs. Wake Forest, 1990
	Damond Philyaw-Johnso	on 97 vs. Wake Forest, 2019
16.	Quinton McCracken	96 vs. Clemson, 1988
	Shaun Wilson	96 vs. Notre Dame, 2016
18.	Harwood Smith	95 vs. Wake Forest, 1935
	DeVon Edwards	95 vs. Tulane, 2015
20.	Troy Slade	94 vs. North Carolina, 1973
	Chris Davis	94 vs. Maryland, 2004
	Jabari Marshall	94 vs. Connecticut, 2007
	DeVon Edwards	94 vs. Virginia, 2015
	Jaylen Stinson	94 vs. Miami, 2021
25.	Tom Powers	93 vs. North Carolina, 1949
	Randy Jones	93 vs. Georgia Tech, 1988
27.	Herbert Field	92 vs. Virginia Tech, 1950
28.	Lowell Mason	88 vs. Washington & Lee, 1931
	Randy Jones 8	38 vs. Western Carolina, 1990
30.	Jaylen Stinson	86 vs. Pittsburgh, 2021
31.	Leroy Gallman	78 vs. Clemson, 1990
32.	Ed West	67 vs. Clemson, 1935
33.	Elmore Hackney	61 vs. South Carolina, 1935

Fumble Returns for TDs, Date

1.	Clyde Redding	0 vs. Tennessee, 1941
2.	Lawrence Karl	0 vs. Tennessee, 1947
3.	Ed Rushton	78 vs. Pittsburgh, 1956
4.	Donald Weisley	21 vs. West Virginia, 1966
5.	Greg Stroud	25 vs. Richmond, 1979
6.	Ray Farmer	0 vs. Vanderbilt, 1992
7.	Duane Marks	15 vs. Georgia Tech, 1992
8.	Scott Youmans	2 vs. Clemson, 1993
9.	Curtiss Bunch	0 vs. Wake Forest, 1994
10.	John Zuanich	62 vs. Wake Forest, 1994
<u>11.</u>	Tijan Redmon	7 vs. Florida State, 1994
12.	John Zuanich	21 vs. N.C. State, 1994
13.	Darius Clark	5 vs. Clemson, 1997
14.	Leon Wright	24 vs. Georgia Tech, 2007
<u>15.</u>	Vincent Rey	37 vs. Navy, 2008
16.	Vincent Rey	36 vs. North Carolina, 2008
<u>17.</u>	Vincent Rey	16 vs. N.C. Central, 2009
18.	Adam Banks	0 vs. N.C. State, 2009
19.	Charlie Hatcher	7 vs. Virginia, 2009
20.	August Campbell	95 vs. Boston College, 2010
21.	Jaylen Stinson	0 vs. Virginia Tech, 2020
22.	Shaka Heyward	0 at Georgia Tech, 2020
23.	Dewayne Carter	35 vs. N.C. A&T, 2022

Fumble Returns for TDs, Length

1.	August Campbell	95 vs. Boston College, 2010
2.	Ed Rushton	78 vs. Pittsburgh, 1956
3.	John Zuanich	62 vs. Wake Forest, 1994
4.	Vincent Rey	37 vs. Navy, 2008
	Vincent Rey	36 vs. North Carolina, 2008
5. 6. 7.	DeWayne Carter	35 vs. N.C. A&T, 2022
7.	Greg Stroud	25 vs. Richmond, 1979
8.	Leon Wright	24 vs. Georgia Tech, 2007
9.	Donald Weisley	21 vs. West Virginia, 1966
	John Zuanich	21 vs. N.C. State, 1994
11.	Vincent Rey	16 vs. N.C. Central, 2009
12.	Duane Marks	15 vs. Georgia Tech, 1992
13.	Tijan Redmon	7 vs. Florida State, 1994
	Charlie Hatcher	7 vs. Virginia, 2009
15.	Darius Clark	5 vs. Clemson, 1997
16.	Scott Youmans	2 vs. Clemson, 1993
17.	Clyde Redding	0 vs. Tennessee, 1941
	Lawrence Karl	0 vs. Tennessee, 1947
	Ray Farmer	0 vs. Vanderbilt, 1992
	Curtiss Bunch	0 vs. Wake Forest, 1994
	Adam Banks	0 vs. N.C. State, 2009
	Jaylen Stinson	0 vs. Virginia Tech, 2020
	Shaka Heyward	0 at Georgia Tech, 2020

Pun	t Returns for TDs,	Date ^Blocked punt
1.	Earle Wentz	^26 vs. VMI, 1934
2.	B.O. Cornelius	68 vs. Clemson, 1934
3.	Elmer Tarrall	^14 vs. Tennessee, 1934
4.	John Johnston	66 vs. Wake Forest, 1934
5.	Woodrow Lipscomb	0^ vs. Clemson, 1936
	Elmore Hackney	52 vs. Tennessee, 1936
<u>6.</u>		70 vs. N.C. State 1036
7	Ace Parker	70 vs. N.C. State, 1936 ^0 vs. Virginia Tech, 1937
8	Bob Baskervill	0 VS. VII GIIIId TECII, 1937
9	Joe Brunansky	^0 vs. Colgate, 1937
10.	George McAfee	92 vs. Washington & Lee, 1937
11.	Elmore Hackney	72 vs. North Carolina, 1937
12.	Elmore Hackney	55 vs. N.C. State, 1937
13.	Willard Perdue	^0 vs. Pittsburgh, 1938
14.	Mike Karmazin	^28 vs. VMI, 1939
15.	Bill Bailey	^0 vs. North Carolina, 1939
16.	Tommy Prothro	^16 vs. Wake Forest, 1940
17.	Herman Smith	^2 vs. Colgate, 1942
18.	Buddy Luper	72 vs. Colgate, 1942
19.	Robert Rute	58 vs. Pittsburgh, 1942
<u>20.</u>	Bob Nanni	^11 vs. Richmond, 1943
21.	Pat Preston	^0 vs. Navy, 1943
22.	Ernie Knotts	^12 vs. N.C. State, 1943
23.	George Clark	46 vs. Richmond, 1944
24.	George Clark	95 vs. Wake Forest, 1944
25.	Bill Duncan	^16 vs. South Carolina, 1945
26.	George Clark	55 vs. Navy, 1946
27.	Bill Duncan	^0 vs. Navy, 1948
28.	Richard Sommers	52 vs. Washington & Lee, 1952
29.	Dave Lerps	75 vs. N.C. State, 1953
30.	Floyd Bell	65 vs. N.C. State, 1958
31.	Jay Wilkinson	63 vs. Virginia, 1961
32.	Jay Wilkinson	82 vs. N.C. State, 1961
33.	John Gutekunst	76 vs. Maryland, 1963
34.	Stan Crisson	^0 vs. Wake Forest, 1963
35.	Jay Wilkinson	72 vs. Wake Forest, 1963
36.	Andy Beath	49 vs. Pittsburgh, 1966
37.	Ernie Jackson	82 vs. Pittsburgh, 1969
38.	Ernie Jackson	74 vs. South Carolina, 1971
39.	Troy Slade	85 vs. Tulane, 1973
40.	Earl Cook	35 vs. Navy, 1977
41.	George Gawdun	47 vs. Navy, 1977
42.	Dennis Tabron	^0 vs. Georgia Tech, 1981
43.	Rodney Dickerson	^0 vs. Wake Forest, 1986
44.	Rodney Dickerson	24 vs. N.C. State, 1987
45.	Derrick Jackson	38 vs. Virginia, 1992
46.	Brad Breedlove	43 vs. Army West Point, 1993
47.	Ray Farmer	^0 vs. Clemson, 1994
48.	Brian Krenzel	^2 vs. North Carolina, 1997
49.	Ronnie Hamilton	84 vs. Florida State, 2000
50.	Ronnie Hamilton	68 vs. Florida State, 2001
		65 vs. N.C. Central, 2012
<u>51.</u>	Lee Butler	
<u>52.</u>	Tony Foster	^26 vs. Cincinnati, 2012
<u>53.</u>	Jamison Crowder	76 vs. N.C. Central, 2013
54.	Jamison Crowder	82 vs. Pittsburgh, 2013
<u>55.</u>	Jamison Crowder	52 vs. Syracuse, 2014
<u>56.</u>	Jamison Crowder	68 vs. Arizona State, 2014
<u>57.</u>	Javon Jackson	^14 vs. Georgia Tech, 2019
58.	Dorian Mausi	^32 at NC State, 2020
<u>59.</u>	Sahmir Hagans	81 at Georgia Tech, 2022

Punt Returns for TDs, Length

1	George Clark	95 vs. Wake Forest, 1944
2.	George McAfee	92 vs. Washington & Lee, 1937
3.	Troy Slade	85 vs. Tulane, 1973
4.	Ronnie Hamilton	84 vs. Florida State, 2000
5.	Jay Wilkinson	82 vs. N.C. State, 1961
	Ernie Jackson	82 vs. Pittsburgh, 1969
	Jamison Crowder	82 vs. Pittsburgh, 2013
8.	Sahmir Hagans	81 at Georgia Tech,2022
9.	John Gutekunst	76 vs. Maryland, 1963
	Jamison Crowder	76 vs. N.C. Central, 2013
11.	Dave Lerps	75 vs. N.C. State, 1953

Interception Returns for TDs, Date

	rception Returns	for TDs, Date
1.	James Harton	25 vs. Kentucky, 1931
<u>2.</u> 3.	Fred Crawford Paul Whitener	72 vs. Tennessee, 1932 25 vs. VMI, 1934
<u>3.</u> 4.	Jack Alexander	37 vs. Wake Forest, 1934
5.	Jack Alexander	90 vs. North Carolina, 1935
6.	Bob Spangler	45 vs. Washington & Lee, 1936
7.	Carl Deane	30 vs. Columbia, 1939
8.	Steve Lach	36 vs. N.C. State, 1940
9. 10.	George Bokinsky Benny Cittadino	43 vs. Wake Forest, 1941 16 vs. Colgate, 1942
11.	Jim Wolfe	31 vs. Colgate, 1942
12.	Al Hoover	42 vs. N.C. State, 1942
13.	Lloyd Blount	42 vs. Camp Lejune, 1943
14.	Howard Hartley	46 vs. North Carolina, 1943
<u>15.</u> 16.	Ed Sharkey Gordon Carver	12 vs. Wake Forest, 1944 88 vs. Bogue Field, 1945
17.	Howard Christner	22 vs. Bogue Field, 1945
18.	Gordon Carver	47 vs. N.C. State, 1945
19.	Benny Cittadino	15 vs. South Carolina, 1946
20.	Louis Allen	40 vs. N.C. State, 1947
21.	Thomas Hughes	15 vs. Maryland, 1947
<u>22.</u> 23.	Bill Duncan George Skipworth	85 vs. George Washington, 1948 39 vs. Richmond, 1949
24.	Thomas Harris	34 vs. Tennessee, 1949
25.	Louis Viau	30 vs. Virginia Tech, 1949
26.	Robert Bickel	59 vs. Pittsburgh, 1950
27.	John Carey	49 vs. N.C. State, 1952
28. 29.	Bill Conner Ed Rushton	46 vs. Pennsylvania, 1954 38 vs. N.C. State, 1955
30.	Johnny Long	27 vs. Virginia, 1956
31.	Bert Lattimore	36 vs. Virginia, 1956
32.	Jack Wilson	61 vs. N.C. State, 1959
33.	Jack Wilson	54 vs. Navy, 1961
34. 35.	William Reynolds William Baird	16 vs. Wake Forest, 1962 52 vs. Wake Forest, 1962
36.	William Simpson	1 vs. Virginia, 1964
37.	John Gutekunst	83 vs. N.C. State, 1964
38.	Bob Matheson	35 vs. North Carolina, 1965
<u>39.</u>	Robert Foyle	33 vs. North Carolina, 1966
<u>40.</u> 41.	Larry Dempsey Ernie Jackson	26 vs. North Carolina, 1966 30 vs. South Carolina, 1971
42.	Ernie Jackson	54 vs. Stanford, 1971
43.	Carl McGee	68 vs. Army West Point, 1975
44.	Bill King	44 vs. Navy, 1977
<u>45.</u>	Earl Cook	30 vs. South Carolina, 1977
<u>46.</u>	Dennis Tabron	87 vs. Clemson, 1980
47. 48.	Dennis Tabron Brick Johnstone	10 vs. Virginia Tech, 1981 33 vs. South Carolina, 1982
49.	Wyatt Smith	16 vs. Maryland, 1989
50.	Wyatt Smith	64 vs. N.C. State, 1989
<u>51.</u>	Derrick Jackson	57 vs. Rutgers, 1991
<u>52.</u>	Wyatt Smith	55 vs. Rutgers, 1991 84 vs. East Carolina, 1992
53. 54.	Sean Thomas Sidney Wells	25 vs. Wake Forest, 1994
55.	Alonzo Moyer	40 vs. Wake Forest, 1995
56.	Anthony Roberts	20 vs. Wake Forest, 2001
57.	Brendan Dewan	28 vs. East Carolina, 2002
58.	Malcolm Ruff	42 vs. Georgia Tech, 2003
<u>59.</u> 60.	John Talley John Talley	62 vs.Connecticut, 2004 85 vs. Maryland, 2004
61.	John Talley	50 vs. Florida State, 2006
62.	Patrick Bailey	21 vs. North Carolina, 2006
63.	Jabari Marshall	42 vs. Virginia, 2008
64.	Leon Wright	51 vs. Army West Point, 2009
<u>65.</u>	Leon Wright	33 vs. Army West Point, 2009
66. 67.	Lee Butler Ross Cockrell	76 vs. Stanford, 2011 32 vs. N.C. Central, 2012
68.	Jordon Byas	20 vs. Virginia Tech, 2012
69.	DeVon Edwards	25 vs. N.C. State, 2013
70.	DeVon Edwards	45 vs. N.C. State, 2013
71.	Bryon Fields Jr.	22 vs. Tulane, 2014
72.	Joseph Ajeigbe	23 vs. Tulane, 2014
73.	Bryon Fields Jr.	36 vs. Pittsburgh, 2016

74.	Bryon Fields Jr.	28 vs. N.C. Central, 2017
75.	Ben Humphreys	22 vs. Baylor, 2017
76.	Bryon Fields Jr.	61 vs. North Carolina, 2017
77.	Jeremy McDuffie	42 vs. Virginia, 2017
78.	Leonard Johnson	53 vs. Baylor, 2018
79.	Brandon Johnson	29 at Miami, 2022

Interception Returns for TDs, Length

1	Jack Alexander	90 vs. North Carolina, 1935
2.	Gordon Carver	88 vs. Bogue Field, 1945
3.	Dennis Tabron	87 vs. Clemson, 1980
4.	Bill Duncan	85 vs. George Washington, 1948
	John Talley	85 vs. Maryland, 2004
6.	Sean Thomas	84 vs. East Carolina, 1992
7.	John Gutekunst	83 vs. N.C. State, 1964
8.	Lee Butler	76 vs. Stanford, 2011
9.	Fred Crawford	72 vs. Tennessee, 1932
10.	Carl McGee	68 vs. Army West Point, 1975
11.	Wyatt Smith	64 vs. N.C. State, 1989
12.	John Talley	62 vs.Connecticut, 2004
13.	Jack Wilson	61 vs. N.C. State, 1959
	Bryon Fields Jr.	61 vs. North Carolina, 2017
15.	Robert Bickel	59 vs. Pittsburgh, 1950
16.	Derrick Jackson	57 vs. Rutgers, 1991
17.	Wyatt Smith	55 vs. Rutgers, 1991
18.	Jack Wilson	54 vs. Navy, 1961
	Ernie Jackson	54 vs. Stanford, 1971
20.	Leonard Johnson	53 vs. Baylor, 2018
21.	William Baird	52 vs. Wake Forest, 1962

Blocked Field Goal Returns for TD, Date

1.	Kenneth Stanford	70 vs. North Carolina, 2004
2.	Ross Cockrell	75 vs. FIU, 2012

Blocked Field Goal Returns for TD, Length

1.	Ross Cockrell	75 vs. FIU, 2012
2.	Kenneth Stanford	70 vs. North Carolina, 2004

KICKOFF RETURN RECORDS

Most Kickoff Returns, Game

1.	Chris Douglas	8 vs. Florida State, 2001
	Jabari Marshall	8 vs. Wake Forest, 2007
	Shaun Wilson	8 vs. Pittsburgh, 2016
4.	Ed Hicklin	7 vs. Clemson, 1968
	Randy Jones	7 vs. Virginia, 1990
	Jabari Marshall	7 vs. Virginia Tech, 2007
	Desmond Scott	7 vs. Wake Forest, 2009
	Javlen Stinson	7 vs. Pittsburgh, 2021

Most Kickoff Returns, Season

1.	Tijan Redmon	1995	45
2.	Jabari Marshall	2006	38
	Jabari Marshall	2007	38
	Jamison Crowder	2011	38
5.	Chris Douglas	2001	37
	Shaun Wilson	2016	37
7.	Chris Douglas	2000	35
8.	Jaylen Stinson	2021	34
9.	Troy Slade	1975	31
	Jabari Marshall	2008	31

Most Kickoff Returns, Career

most monon neturns, ourcer			
1.	Jabari Marshall	2006-08	107
2.	Chris Douglas	2000-03	84
3.	Troy Slade	1973-75	83
4.	Randy Jones	1987-90	81
5.	DeVon Edwards	2013-16	74
6.	Shaun Wilson	2014-17	67
7.	Scottie Montgomery	1996-99	63
8.	Stanley Monk	1984-87	59
	Desmond Scott	2009-12	59
10.	Quinton McCracken	1988-91	54
	Tijan Redmon	1991-95	54
	Richmond Flowers	1996-99	54
	·		

Most Kickoff Return Yards, Game

l.	Damong Philyaw-Johnson	251 VS. Wake Forest, 2019
2.	Leroy Gallman	231 vs. N.C. State, 1992
3.	Chris Davis	218 vs. Maryland, 2004
4.	Desmond Scott	211 vs. Wake Forest, 2009
5.	Jaylen Stinson	195 vs. Pittsburgh, 2021
6.	Senterrio Landrum	192 vs. Florida State, 2003
7.	Jabari Marshall	191 vs. Connecticut, 2007
8.	Chris Douglas	188 vs. Florida State, 2001
9.	Tijan Redmon	182 vs. Georgia Tech, 1995
10.	Shaun Wilson	181 vs. Pittsburgh, 2016

Most Kickoff Return Yards, Season

1.	Tijan Redmon	1995	1,065
2.	Jabari Marshall	2006	953
3.	Jabari Marshall	2007	933
4.	Shaun Wilson	2016	924
5.	Jaylen Stinson	2021	818
6.	Jamison Crowder	2011	814
7.	Chris Douglas	2001	775
8.	Chris Douglas	2000	766
9.	DeVon Edwards	2014	745
10.	Jabari Marshall	2008	744
10.	Senterrio Landrum	2003	709

Most Kickoff Return Yards, Career

1.	Jabari Marshall	2006-08	2,630
2.	DeVon Edwards	2013-16	2,060
3.	Randy Jones	1987-90	1,890
4.	Chris Douglas	2000-03	1,759
5.	Troy Slade	1973-75	1,757
6.	Shaun Wilson	2014-17	1,697
7.	Scottie Montgomery	1996-99	1,515
8.	Tijan Redmon	1991-95	1,330
9.	Leroy Gallman	1990-93	1,284
10.	Quinton McCracken	1988-91	1,230

Highest Kickoff Return Avg., Game (3 att.)

1.	Damond Philyaw-Johnson (5-251)	
		50.20 vs. Wake Forest, 2019
2.	Cedric Jones (3-149)	49.67 vs. Wake Forest, 1979
3.	DeVon Edwards (3-148)	49.33 vs. N.C. State, 2013
4.	Quinton McCracken (3-1	42) 47.33 vs. Clemson, 1988
	Randy Jones (3-142)	47.33 vs. Wake Forest, 1990
6.	DeVon Edwards (3-138)	46.00 vs. N. Carolina, 2013
7.	Troy Slade (3-134)	44.67 vs. North Carolina, 1973
8	Shaun Wilson (4-164)	41 00 vs. Indiana 2015

40.75 vs. Notre Dame, 2016

40.00 vs. Pittsburgh, 2014

Highest Kickoff Return Avg., Season (18 att.)

Shaun Wilson (4-163)

DeVon Edwards (4-160)

1.	DeVon Edwards (19-574)	2013	30.2
2.	DeVon Edwards (24-700)	2015	29.17
3.	Senterrio Landrum (25-709)	2003	28.36
4.	Randy Jones (24-678)	1990	28.25
5.	Scottie Montgomery (21-587)	1999	27.95
6.	Cedric Jones (20-542)	1979	27.10
7.	Chris Davis (20-516)	2004	25.80
8.	DeVon Edwards (29-745)	2014	25.69
9.	Art Gore (22-563)	1976	25.59
10.	Quinton McCracken (19-483)	1988	25.42
11.	Desmond Scott (18-452)	2009	25.1

Highest Kickoff Return Avg., Career (50 att.)

		,	/
1.	DeVon Edwards (74-2,060)	2013-16	27.84
2.	Shaun Wilson (67-1,697)	2014-17	25.33
3.	Leroy Gallman (52-1,284)	1990-93	24.69
4.	Tijan Redmon (54-1,330)	1991-95	24.63
5.	Jabari Marshall (107-2,630)	2006-08	24.58
6.	Scottie Montgomery (63-1,515)	1996-99	24.05
7.	Randy Jones (81-1,890)	1987-90	23.33
8.	Jaylen Stinson (51-1,173)	2020-Pres.	23.00
9.	Quinton McCracken (54-1,230)	1988-91	22.78
10.	Troy Slade (83-1,757)	1973-75	21.17
11.	Desmond Scott (59-1,242)	2009-12	21.05

PUNT RETURN RECORDS

Most Punt Returns, Game

1	Elmore Hackney	11 vs. Colgate, 1936
2.	Bob Spangler	10 vs. Colgate, 1938

Most Punt Returns, Season

1.	Troy Slade	1973	39
	Troy Slade	1974	39
3.	George McAfee	1939	37
4.	Bill Hanenberg	1972	35
5.	Bob Spangler	1938	34
6.	Fred Folger	1947	33
7.	Richard Sommers	1952	31
8.	Ryan Smith	2015	29
9.	Jay Wilkinson	1962	28
10.	Rich Searl	1970	27
	Keith DuBose	1992	27

Most Punt Returns, Career

1.	Troy Slade	1973-75	101
2.	Jay Wilkinson	1961-63	65
	Jamison Crowder	2011-14	65
4.	Rich Searl	1969-71	55
5.	Ronnie Hamilton	1998-01	54
6.	Adam Geis	1994-97	51
	Ryan Smith	2013-16	51
8.	John Gutekunst	1963-65	49
9.	Fred Folger	1946-48	48
10.	Buddy Luper	1942-46	46
	Lee Butler	2008-12	46

Most Punt Return Yards, Game

Law Wilkinson

ı.	Jay Wilkilisoli	100 VS. N.C. State, 1701
2.	Elmore Hackney	136 vs. Colgate, 1936
3.	George Clark	119 vs. Wake Forest, 1944
4.	Jamison Crowder	113 vs. N.C. Central, 2013
5.	Bob Spangler	111 vs. Colgate, 1938
6.	Jamison Crowder	109 vs. Pittsburgh, 2013
7.	Troy Slade	107 vs. Tulane, 1973
8.	Lee Butler	106 vs. N.C. Central, 2012
	Jamison Crowder	106 vs. Syracuse, 2014

160 vs. N.C. State 1061

Most Punt Return Yards, Season

1	Iroy Slade	1973	440
2.	Buddy Luper	1942	426
3.	Jamison Crowder	2013	401
4.	Bill Hanenberg	1972	392
5.	George McAfee	1939	365
6.	George Clark	1944	335
7.	Jay Wilkinson	1961	328
8.	Ronnie Hamilton	2001	311
9.	Keith DuBose	1992	301
10.	Bob Spangler	1938	299

Most Punt Return Yards, Career

1.	Troy Slade	1973-75	1,021
2.	Jamison Crowder	2011-14	869
3.	Jay Wilkinson	1961-63	761
4.	Buddy Luper	1942-46	664
5.	George Clark	1944-47	630
6.	Ronnie Hamilton	1998-01	557
7.	Lee Butler	2008-12	487
8.	Rich Searl	1969-71	479
9.	Ryan Smith	2013-16	430
10.	George McAfee	1937-39	428

Highest Punt Return Avg., Game (3 att.)

l.	George Clark (3-119)	39.67 vs. Wake Forest, 1944
2.	Jamison Crowder (3-109)	36.33 vs. Pittsburgh, 2013
3.	Lee Butler (3-106)	35.33 vs. N.C. Central, 2012
4.	Ronnie Hamilton (3-92)	30.57 vs. Florida State, 2000
5.	Jay Wilkinson (6-160)	26.67 vs. N.C. State, 1961
6.	George Clark (4-104)	26.00 vs. Richmond, 1944
7.	Ryan Smith (3-75)	25.00 vs. Georgia Tech, 2015
8.	Ronnie Hamilton (4-92)	23.00 vs. Florida State, 2001
9.	Jamison Crowder (5-113)	22.60 vs. N.C. Central, 2013

Highest Punt Return Average, Season (12 att.)

1.	George Clark (17-335)	1944	19.71
2.	Buddy Luper (25-426)	1942	17.04
3.	Robert Rute (15-248)	1942	16.53
4.	Jamison Crowder (25-401)	2013	16.04
5.	Ronnie Hamilton (20-311)	2001	15.55
6.	Jay Wilkinson (22-328)	1961	14.91
7.	George Clark (19-269)	1946	14.16
8.	Howard Hartley (15-205)	1943	13.67
9.	Jamison Crowder (22-280)	2014	12.73
10.	Trov Slade (23-283)	1975	12.30

Highest Punt Return Average, Career (45 att.)

1.	Buddy Luper (46-664)	1942-46	14.43
2.	Jamison Crowder (65-869)	2011-14	13.37
3.	Jay Wilkinson (65-761)	1961-63	11.71
4.	Lee Butler (46-487)	2008-12	10.59
5.	Ronnie Hamilton (54-557)	1998-01	10.31
6.	Troy Slade (101-1,021)	1973-75	10.11
7.	Rich Searl (55-479)	1969-71	8.71
8.	Fred Folger (48-411)	1946-48	8.56
9.	Ryan Smith (51-430)	2013-16	8.43
10.	Adam Geis (51-389)	1994-97	7.63

PUNTING RECORDS

Mos	st Punts, Game	
1.	Eric Tipton	20 vs. Pittsburgh, 1938
<u>2.</u> 3.	Ace Parker	17 vs. Georgia Tech, 1936
3.	Ace Parker	15 vs. Tennessee, 1934
	Eric Tipton	15 vs. Southern California, 1938
5.	Nick Laney	14 vs. Kentucky, 1931
	Eric Tipton	14 vs. Tennessee, 1937
7.	Nick Laney	12 vs. North Carolina, 1931
	Harry Rossiter	12 vs. Auburn, 1933
	Gordon Carver	12 vs. Navy, 1945
	Fred Folger	12 vs. North Carolina, 1947
	Ricky Brummitt	12 vs. Maryland, 1979
	Chris Sprague	12 vs. Miami, 2005
	Kevin Jones	12 vs. Georgia Tech, 2007
	Will Monday	12 vs. Florida State, 2012

1.	Ricky Brummitt	1979	82
2.	Brian Morton	2000	77
3.	Chris Sprague	2005	76
4. 5.	Kevin Jones	2007	75
5.	Brian Morton	1998	73
	Brian Morton	1999	73
7.	Kevin Jones	2008	71
8.	Will Monday	2013	69
9.	Fred Folger	1947	68
10.	Will Monday	2012	67
	Austin Parker	2018	67
12.	Austin Parker	2019	66
13.	Dave Dunaway	1966	65
	Steve Jones	1972	65
	Ricky Brummitt	1980	65
	Will Monday	2015	65

1.	Brian Morton	1997-00	282
2.	Will Monday	2012-15	260
3.	Ricky Brummitt	1977-80	241
4.	Austin Parker	2016-19	232
5.	John Krueger	1993-96	228
	Trey McDonald	2001-04	228
7.	John Tolish	1981-84	203
8.	Kevin Jones	2007-10	202
9.	Anthony Dilweg	1985-88	199
10.	Robert Grupp	1973-76	179
11.	Porter Wilson	2019-pres.	160

Most	Punting	Yards,	Game
1.	Ace Parke	r	

1.	Ace Parker	804 vs. Georgia Tech, 1936
2.	Eric Tipton	788 vs. Pittsburgh, 1938
3.	Will Monday	605 vs. Northwestern, 2015
4.	Eric Tipton	595 vs. Southern California, 1938
5.	Ace Parker	570 vs. Tennessee, 1934
6.	Fred Folger	550 vs. Wake Forest, 1947
7.	Eric Tipton	549 vs. Tennessee, 1937
8.	Nick Laney	522 vs. Kentucky, 1931
9.	Fred Folger	520 vs. North Carolina, 1947

Most Punting Yards, Season

11103	ot I untilly fulus, scuson		
1.	Brian Morton	2000	3,478
2.	Chris Sprague	2005	3,144
<u>2.</u> 3.	Brian Morton	1999	3,125
4. 5.	Ricky Brummitt	1979	3,064
5.	Austin Parker	2019	3,018
6.	Will Monday	2012	2,991
7.	Brian Morton	1998	2,952
8.	Will Monday	2013	2,945
9.	Fred Folger	1947	2,913
10.	Kevin Jones	2008	2,899
11.	Kevin Jones	2007	2,871
12.	Will Monday	2015	2,826
13.	Austin Parker	2018	2,772
14.	Porter Wilson	2021	2,732
15.	Ricky Brummitt	1980	2,685

Most Punting Yards, Career 1. Brian Morton

<u>l</u>	Brian Morton	1997-00	12,000
2.	Will Monday	2012-15	11,299
3.	Austin Parker	2016-19	9,911
4.	John Krueger	1993-96	9,532
5.	Ricky Brummitt	1977-80	9,315
6.	Trey McDonald	2001-04	9,004
7.	John Tolish	1981-84	8,200
8.	Kevin Jones	2007-10	7,954
9.	Anthony Dilweg	1985-88	7,889
10.	Robert Grupp	1973-76	7,232
11.	Porter Wilson	2019-pres.	6,992

Highest Punting Average, Game (3)

1.	Will Monday (11-605)	55.00 vs. Northwestern, 2015
2.	Kevin Jones (4-214)	53.50 vs. James Madison, 2008
3.	Porter Wilson (3-160)	53.33 vs. North Carolina A&T, 2021
4.	Alex King (5-266)	53.20 vs. Florida State, 2011
5.	Brian Morton (6-312)	52.00 vs. Maryland 1999
6.	Porter Wilson (3-154)	51.33 vs. Kansas 2022
7.	Red Smith (4-203)	50.75 vs. North Carolina, 1951
8.	Fred Folger (6-304)	50.67 vs. Missouri, 1947
9.	Austin Parker (4-201)	50.25 vs. Georgia Tech, 2019
10.	Austin Parker (5-251)	50.20 vs. Wake Forest, 2019
11.	Austin Parker (8-401)	50.13 vs. Miami, 2019
12.	Fred Folger (11-550)	50.00 vs. Wake Forest, 1947
	Anthony Dilweg (3-150	50.00 vs. Clemson, 1987
	Brian Morton (3-150)	50.00 vs. Navy, 1997
	Austin Parker (3-150)	50.00 vs. Georgia Tech, 2018
	Austin Parker (9-450)	50.00 vs. Notre Dame, 2019

Highest Punting Average, Season (25)

1.	Steve Lach (28-1,285)	1941	45.89
2.	Austin Parker (66-3,018)	2019	45.73
3.	Brian Morton (77-3,478)	2000	45.17
4.	John Krueger (58-2,619)	1996	45.16
5.	Porter Wilson (61-2,732)	2021	44.79
6.	Will Monday (67-2,991)	2012	44.64
7.	Will Monday (65-2,826)	2015	43.48
8.	John Tolish (53-2,299)	1983	43.38
9.	Porter Wilson (46-1,984)	2022	43.13
10.	Robert Grupp (40-1,722)	1975	43.05
11.	Will Monday (59-2,537)	2014	43.00
12.	Porter Wilson (53-2,276)	2020	42.94
13.	Fred Folger (68-2,913)	1947	42.84
14.	Brian Morton (73-3,125)	1999	42.81
15.	Will Monday (69-2,945)	2013	42.68
16.	Rodney Stewart (41-1,743)	1965	42.51
17.	Alex King (50-2,104)	2011	42.08
18.	Austin Parker (61-2,565)	2017	42.05

Highest Punting Average, Career (75)

1.	Will Monday (260-11,299)	2012-15	43.46
2.	Austin Parker (232-9,911)	2016-19	42.72
3.	Brian Morton (282-12,000)	1997-00	42.55
4.	Fred Folger (135-5,655)	1946-48	41.89
5.	Porter Wilson (160-6,992)	2019-pres.	41.82
6.	John Krueger (228-9,532)	1993-96	41.81
7.	Alex King (105-4,366)	2010-11	41.58
8.	Chris Sprague (76-3,144)	2005	41.37
9.	Steve Lach (85-3,492)	1939-41	41.08
10.	Steve Jones (105-4,259)	1970-72	40.56
11.	Robert Grupp (179-7,232)	1973-76	40.40
12.	John Tolish (203-8,200)	1981-84	40.39
13.	Tim Davis (94-3,734)	1990-92	39.72
14.	Anthony Dilweg (199-7,889)	1985-88	39.64
15.	Trey McDonald (228-9,004)	2001-04	39.49
16.	Kevin Jones (202-7,954)	2007-10	39.38
17.	Ricky Brummitt (241-9,315)	1977-80	38.65
18.	Rodney Stewart (134-4,962)	1963-65	37.03

7 000-VARD DIINTERS

7,00	<u> </u>	<u>RD PU</u>	NTER:	<u>S</u>
1. Brian N				
Year	No.	Yards	Avg.	Lg
1997	59	2,445	41.44	58
1998	73	2,952	40.44	65
1999	73	3,125	42.81	80
2000	77	3,478	45.17	63
Total	282	12,000	42.55	80
2. Will Mo	onday			
Year	No.	Yards	Avg.	Lg
2012	67	2,991	44.64	79
2013	69	2,945	42.68	72
2014	59	2,537	43.00	65
2015	65	2,826	43.48	71
Total	260	11,299	43.46	79
3. Austin		V1-		
Year	No.	Yards	Avg.	Lg
2016	38	1,556	40.95	68
2017	61	2,565	42.05	59
2018	67	2,772	41.37	57
2019	66	2,619	45.73	72
Total	232	9,911	42.72	72
4. John F	•	V1-		
Year	No.	Yards	Avg.	Lg
1993	50	1,966	39.32	60
1994	58	2,430	41.90	60
1995	62	2,517	40.60	66
1996	58	2,619	45.16	67
Total	228	9,532	41.81	67
	Brummitt		_	
Year	No.	Yards	Avg.	Lg
1977	30	1,072	35.73	54
1978	64	2,494	38.97	73
1979	82	3,064	37.37	65
1980	65	2,685	41.31	56
Total	241	9,315	38.65	73
6. Trey M Year	cDonald No.	Vande	Asse	l a
	NO.	Yards	Avg.	Lg 53
2001		2,304	38.40	53
2002	49	1,923	39.25	64
2003	55	2,236	40.66	56
2004 Total	64 228	2,541 9,004	39.70 39.49	66 66
		7,00		
7. John T Year	olish No.	Yards	Avg.	Lg
1981	60	2,280	38.00	57
1982	46	1,899	41.28	60
1983	53	2,299	43.38	64
1984	44	1,722	39.14	55
Total	203	8,200	40.39	64
8. Kevin	Jones			
Year	No.	Yards	Avg.	Lg
2007	75	2,871	38.28	64
2008	71	2,899	40.83	68
2009	54	2,120	39.26	59
2010	2	64	32.00	35
Total	202	7,954	39.38	68
9. Anthor	ny Dilwea			
Year	No.	Yards	Avg.	Lg
1985	54	2,178	40.33	56
1986	56	2,253	40.23	59
1987	50	1,909	38.18	64
1988	39	1,549	39.72	54
Total	199	7,889	39.12 39.64	64
10. Rober	t Grupp			
Year	No.	Yards	Avg.	Lg
1973	37	1,399	37.81	57
1974	57	2,317	40.65	60
1975	40	1,722	43.05	59
1976	45	1,794	39.87	63
Total	179	7.232	40.40	63

7,232

40.40

63

Total

DEFENSIVE RECORDS

Most	t Tackles, Game	
1.	Dick Biddle	31 vs. South Carolina, 1968
2.	Dick Biddle	25 vs. North Carolina, 1968
_	Mike Junkin	25 vs. Northwestern, 1986
4.	Keith Stoneback	23 vs. N.C. State, 1973
5.	John McNabb Keith Stoneback	22 vs. Wake Forest, 1964 22 vs. Virginia, 1973
	Emmett Tilley	22 vs. East Carolina, 1980
	Mike Junkin	22 vs. Clemson, 1986
	Erwin Sampson	22 vs. Army West Point, 1990
	Chike Egbuniwe	22 vs. N.C. State, 1997
	Terrell Smith	22 vs. Rice, 2003
12.	Keith Stoneback	21 vs. Wake Forest, 1973
	Darrell Spells	21 vs. Northwestern, 1990
15	Ray Farmer	21 vs. Army West Point, 1995
15.	Emmett Tilley Erwin Sampson	20 vs. Tennessee, 1982 20 vs. N.C. State, 1988
	Chike Egbuniwe	20 vs. N.C. State, 1997
	Jamyon Small	20 vs. Wake Forest, 2001
	Michael Tauiliili	20 vs. North Carolina, 2008
	Abraham Kromah	20 vs. North Carolina, 2010
21.	Keith Stoneback	19 vs. Washington, 1973
	Keith Stoneback	19 vs. Tulane, 1973
	Dave Meier	19 vs. Maryland, 1974
	Jimmy Tyson	19 vs. N.C. State, 1979
	Jimmy Tyson Mike Junkin	19 vs. Clemson, 1981 19 vs. Virginia, 1985
	Erwin Sampson	19 vs. Clemson, 1988
	Erwin Sampson	19 vs. Army West Point, 1989
	Mark Allen	19 vs. Army West Point, 1990
	Darrell Spells	19 vs. Vanderbilt, 1992
	Chike Egbuniwe	19 vs. Maryland, 1996
	Chike Egbuniwe	19 vs. Northwestern, 1997
	David Helton	19 vs. Virginia Tech, 2013
34.	Rich Searl	18 vs. West Virginia, 1970
	Dave Meier Keith Stoneback	18 vs. Purdue, 1974 18 vs. Purdue, 1974
	Jim Reilly	18 vs. Tennessee, 1976
	Jimmy Tyson	18 vs. North Carolina, 1980
	Emmett Tilley	18 vs. Virginia Tech, 1981
	Nick Buoniconti	18 vs. Georgia Tech, 1982
	Mike Junkin	18 vs. N.C. State, 1983
	Mike Junkin	18 vs. Georgia Tech, 1985
	Pete Stubbs Mike Junkin	18 vs. Wake Forest, 1985
	Mike Julikili Mike Diminick	18 vs. Georgia, 1986 18 vs. Georgia, 1986
	Mike Junkin	18 vs. Virginia, 1986
	Dave Demore	18 vs. Georgia Tech, 1986
	Jim Godfrey	18 vs. Wake Forest, 1987
	Erwin Sampson	18 vs. The Citadel, 1988
	Billy Granville	18 vs. Army West Point, 1994
	Carlos Bagley	18 vs. North Carolina, 1994
	Ryan Fowler Michael Tauiliili	18 vs. Rice, 2001 18 vs. N.C. State, 2008
	Matt Daniels	18 vs. North Carolina, 2011
	David Helton	18 vs. Pittsburgh, 2014
56.	Dave Meier	17 vs. Georgia Tech, 1973
	Keith Stoneback	17 vs. Army West Point, 1974
	Greg Pritchard	17 vs. South Carolina, 1978
	Derrick Mashore	17 vs. Georgia Tech, 1978
	F.A. Martin	17 vs. Clemson, 1979
	Jimmy Tyson	17 vs. East Carolina, 1980 17 vs. South Carolina, 1982
	Emmett Tilley Emmett Tilley	17 vs. South Carolina, 1982 17 vs. Virginia Tech, 1982
	Mike Junkin	17 vs. virginia iečii, 1962 17 vs. Ohio, 1985
	Mike Junkin	17 vs. Maryland, 1986
	Andy Andreasik	17 vs. Georgia Tech, 1986
	Mike Junkin	17 vs. Wake Forest, 1986
	Jim Godfrey	17 vs. Vanderbilt, 1987
	Erwin Sampson	17 vs. Wake Forest, 1988
	Randy Sally	17 vs. North Carolina, 1988

	Darrell Spells	17 vs. Army West Point, 1989
	Tawambi Settles	17 vs. Northwestern, 1996
	Tawambi Settles	17 vs. Army West Point, 1996
	Billy Granville	17 vs. Maryland, 1996
	Darius Clark	17 vs. N.C. State, 1998
	Ryan Fowler	17 vs. Georgia Tech, 2001
	Vincent Rey	17 vs. Connecticut, 2007
	Kelby Brown	17 vs. Georgia Tech, 2013
	Kelby Brown	17 vs. Miami, 2013
	David Helton	17 vs. North Carolina, 2014
81.	Blaine Earon	16 vs. Georgia Tech, 1949
	Keith Stoneback	16 vs. Alabama, 1972
	Ernest Clark	16 vs. Purdue, 1973
	Craig Stephenson	16 vs. Army West Point, 1974
	Dave Meier	16 vs. Georgia Tech, 1975
	Dave Meier	16 vs. Southern Cal, 1975
	Joe Rowe	16 vs. N.C. State, 1980
	Jimmy Tyson	16 vs. Maryland, 1980
	Jimmy Tyson	16 vs. Ohio State, 1981
	Jimmy Tyson	16 vs. North Carolina, 1981
	Ralph Alderman	16 vs. South Carolina, 1982
	Nick Buoniconti	16 vs. Georgia Tech, 1982
	Emmett Tilley	16 vs. Navy, 1982
	Nick Buoniconti	16 vs. Indiana, 1984
	Mike Junkin	16 vs. Georgia Tech, 1986
	Jim Godfrey	16 vs. Georgia Tech, 1986
	Mike Junkin	16 vs. N.C. State, 1986
	Anthony Allen	16 vs. Rutgers, 1987
	Jim Godfrey	16 vs. Maryland, 1987
	John Howell	16 vs. Virginia, 1988
	Erwin Sampson	16 vs. Clemson, 1989
	Kurt Ligos	16 vs. Georgia Tech, 1990
	Brad Sherrod	16 vs. Rutgers, 1993
	Brad Sherrod	16 vs. Virginia, 1993
	Chike Egbuniwe	16 vs. Wake Forest, 1995
	Billy Granville	16 vs. Navy, 1996
	Billy Granville	16 vs. Clemson, 1996
	Todd DeLamielleure	16 vs. Georgia Tech, 1998
	Darius Clark	16 vs. Vanderbilt, 1999
	Lamar Grant	16 vs. Georgia Tech, 1999
	Michael Tauiliili	16 vs. Virginia, 2008
	Ben Humphreys	16 vs. Virginia Tech, 2016
	Joe Giles-Harris	16 vs. North Carolina, 2016
	Shaka Heyward	16 vs. North Carolina A&T, 2021

	st Tackles, Season	4004	400
<u>1.</u> 2.	Mike Junkin Rich Searl	1986 1970	188
۷.	Keith Stoneback	1970	173 173
4.	Emmett Tilley	1981	164
5.	Mike Junkin	1985	162
6.	Dave Meier	1975	150
	Erwin Sampson	1988	150
8.	Ryan Fowler	2002	145
9.	Jim Godfrey	1987	144
10.	Terrell Smith	2003	140
12.	Michael Tauiliili Jim Reilly	2008 1976	140 137
13.	Ryan Fowler	2003	136
14.	Jimmy Tyson	1981	135
15.	Keith Stoneback	1974	134
	Carl McGee	1977	134
	Carl McGee	1978	134
	Billy Granville	1996	134
	David Helton	2014	134
20.	David Helton	2013	133
22	DeVon Edwards	2014	133
<u>22.</u> 23.	Chike Egbuniwe Carl McGee	1997 1976	132 130
LJ.	Hank Rossell	1976	130
25.	Abraham Kromah	2010	129
26.	Ryan Stallmeyer	1997	128
27.	Ryan Fowler	2001	127
28.	Matt Daniels	2011	126
29.	Jimmy Tyson	1980	125
	Joe Giles-Harris	2017	125
31.	Darrell Spells	1991	124
32.	Mark Allen	1990	121
34.	Jeremy Cash Darrell Spells	2013 1992	121 119
35.	Pete Stubbs	1985	117
55.	John Howell	1988	117
37.	Emmett Tilley	1982	116
	George Edwards	1989	116
	Mark Allen	1991	116
40.	Billy Granville	1994	115
41.	Kelby Brown	2013	114
43.	Dwayne Norman Carl McGee	2015 1975	114 113
43.	Brad Sherrod	1993	113
45.	Ray Farmer	1995	111
	Vincent Rey	2007	111
	Jeremy Cash	2014	111
48.	Ryan Stallmeyer	1999	110
49.	Vincent Rey	2008	109
	Walt Canty	2012	109
51.	Darrell Spells	1990	108
	Scott Berdan Michael Tauiliili	1992 2007	108 108
54.	Joe Giles-Harris	2007	107
55.	Tawambi Settles	1996	106
-5.	Ben Humphreys	2016	106
57.	Mike Junkin	1984	105
	Terrell Smith	2002	105
	Koby Quansah	2019	105
59.	F.A. Martin	1980	104
	Erwin Sampson	1989	104
61.	Mike Diminick Chike Egbuniwe	1986 1996	103 103
	Todd DeLamielleure	1996	103
64.	Derrick Mashore	1978	102
65.	Andy Schoenhoft	1976	101
	Erwin Sampson	1990	101
	Jeremy Cash	2015	101
	DeVon Edwards	2015	101
69.	Lewis King	1977	100
	Emmett Tilley	1980	100
	Jim Godfrey	1986	100
_	John Zuanich	1994	100

Mos	t Tackles, Career		
1.	Mike Junkin	1983-86	513
2.	Carl McGee	1975-78	511
3.	Ryan Fowler	2000-03	495
4.	Michael Tauiliili	2005-08	434
2. 3. 4. 5.	Darrell Spells	1989-92	419
6.	Erwin Sampson	1988-91	415
7.	Emmett Tilley	1979-82	405
8.	Dave Meier	1973-75	375
9.	Billy Granville	1992-96	374
10.	Keith Stoneback	1972-74	365
11.	Ryan Stallmeyer	1996-99	348
12.	David Helton	2011-14	347
13.	Shaka Heyward	2018-22	339
14.	Jim Tyson	1979-81	338
15.	Jeremy Cash	2013-15	333
16.	Vincent Rey	2006-09	330
17.	Chike Egbuniwe	1994-97	328
18.	DeVon Edwards	2013-16	327
19.	Matt Daniels	2008-11	324
20.	Joe Giles-Harris	2016-18	312

Most Games, 16+ Tackles, Season

	•	•	
1.	Mike Junkin	1986	8
2.	Keith Stoneback	1973	5
3.	Emmett Tilley	1982	4
	Erwin Sampson	1988	4
5.	Jimmy Tyson	1980	3
	Jimmy Tyson	1981	3
	Mike Junkin	1985	3
	Jim Godfrey	1987	3
	Billy Granville	1996	3
	Michael Tauiliili	2008	3
11.	Keith Stoneback	1974	3 2
	Dave Meier	1974	2
	Dave Meier	1975	2
	Erwin Sampson	1988	2
	Brad Sherrod	1993	2
	Tawambi Settles	1996	2
	Chike Egbuniwe	1997	2
	Ryan Fowler	2001	2
	Kelby Brown	2013	2
	David Helton	2014	2

Most Games, 16+ Tackles, Career

1.	Mike Junkin	1983-86	12
2.	Keith Stoneback	1972-74	8
3.	Jimmy Tyson	1978-81	7
	Erwin Sampson	1988-91	7
5.	Emmett Tilley	1979-81	6
6.	Dave Meier	1973-75	5
7.	Jim Godfrey	1984-87	4
	Billy Granville	1993-96	4
	Chike Egbuniwe	1994-97	4
10.	Darrell Spells	1989-92	3
	Michael Tauiliili	2005-08	3
	David Helton	2011-14	3

Most Seasons, 100 Tackles

1.	Carl McGee	1975-76-77-78	4
2.	Dave Meier	1973-74-75	3
	Emmett Tilley	1980-81-82	3
	Mike Junkin	1984-85-86	3
	Erwin Sampson	1988-89-91	3
	Darrell Spells	1990-91-92	3
	Ryan Fowler	2001-02-03	3
	Jeremy Cash	2013-14-15	3
9.	Keith Stoneback	1973-74	2
	Jimmy Tyson	1980-81	2
	Jim Godfrey	1986-87	2
	Mark Allen	1990-91	2
	Billy Granville	1994, 96	2
	Chike Egbuniwe	1996-97	2
	Ryan Stallmeyer	1997, 99	2
	Terrell Smith	2002-03	2
	Michael Tauiliili	2007-08	2
	Vincent Rey	2007-08	2
	David Helton	2013-14	2
	DeVon Edwards	2014-15	2
	Joe Giles-Harris	2016-17	2

Most Interceptions, Game

Fred Folger 3 vs. Maryland, 1947 John Friedlund 3 vs. George Washington, 1948 George Skipworth 3 vs. Tennessee, 1949 George Skipworth 3 vs. George Washington, 1949 3 vs. North Carolina, 1954 Jerry Barger Mike Davies 3 vs. West Virginia, 1971 Dennis Tabron 3 vs. Clemson, 1980

Most Interceptions, Season

1	George Skipworth	1949	9
2.	Jerry Barger	1954	7
	Rich Searl	1970	7
	John Talley	2006	7
5.	John Friedlund	1948	6
	Jerry Barger	1953	6
	Dale Boyd	1955	6
	Craig Hoskins	1979	6
	Bill Obremsky	1981	6
	Wyatt Smith	1989	6
	Mark Gilbert	2017	6

Most Interceptions, Career

1.	John Talley	2003-06	18
2.	Rich Searl	1969-71	16
3.	Fred Folger	1946-48	13
	Jerry Barger	1952-54	13
	Wyatt Smith	1988-91	13
6.	Ross Cockrell	2010-13	12
	Breon Borders	2013-16	12
8.	Robert Brodhead	1956-58	10
	Erwin Sampson	1988-91	10
	Leon Wright	2006-09	10
11.	George Skipworth	1947-49	9
	Jack Wilson	1959-61	9
	Mike Davies	1969-71	9
	William Hanenberg	1970-72	9
	Craig Hoskins	1977-79	9
	Dennis Tabron	1978-81	9

Most Interception Return Yards, Game

1. Dennis Tabron 128 vs. Clemson, 1980

Most Interception Return Yards, Season

1.	John Talley	2004	172
2.	Fred Folger	1947	165
3.	John Talley	2006	150
4.	Leon Wright	2009	146
5.	Gordon Carver	1945	135
6.	Dennis Tabron	1980	132
7.	Robert Bickel	1950	118
	Jack Wilson	1959	118
9.	Sean Thomas	1992	113
10.	Wyatt Smith	1989	110

Most Interception Return Yards, Career

1.	John Talley	2003-06	395
2.	Fred Folger	1946-48	283
3.	Jack Wilson	1959-61	223
4.	Rich Searl	1969-71	197
5.	Wyatt Smith	1988-91	189
6.	Dennis Tabron	1978-81	177
7.	Gordon Carver	1942-45	160
8.	Sean Thomas	1990-93	157
9.	Leon Wright	2006-09	155
10.	Bob Bickel	1950-51	148
11.	Bryon Fields Jr.	2013-17	139

Most Tackles For Loss, Game

<u>1. </u>	Blaine Earon	9.0 vs. Georgia Tech, 1949
2.	David Dusek	5.0 vs. Clemson, 1975
	Emmett Tilley	5.0 vs. Virginia Tech, 1981
	Scott Youmans	5.0 vs. South Carolina, 1990
	Phillip Alexander	5.0 vs. Northwestern, 2003
	Phillip Alexander	5.0 vs. Florida State, 2003
7.	Greg Blackwell	4.0 vs. South Carolina, 1984
	Chris Combs	4.0 vs. Wake Forest, 1998
	Chris Combs	4.0 vs. Northwestern, 1999
	Shawn Johnson	4.0 vs. Northwestern, 2002
	Vincent Rey	4.0 vs. Navy, 2008
	Chris Rumph II	4.0 vs. Georgia Tech, 2018
	Chris Rumph II	4.0 vs. Middle Tennessee, 2019

Most Tackles For Loss, Season

1.	Reggie Andrews	1985	21.5
2.	Shawn Johnson	2002	19.5
3.	Charles Bowser	1981	18.5
	Matt Zielinski	2002	18.5
	Phillip Alexander	2003	18.5
6.	Matt Zielinski	2003	18.0
	Jeremy Cash	2015	18.0
8.	David Wafle	1992	17.0
	Chris Combs	1997	17.0
10.	John Zuanich	1994	16.0
	Joe Giles-Harris	2017	16.0
12.	Mike Junkin	1986	15.0
	Chris Combs	1999	15.0
	Ryan Fowler	2002	15.0

Most Tackles For Loss, Career

1.	Chris Combs	1996-99	57.5
2.	Ryan Fowler	2000-03	47.5
3.	Michael Tauiliili	2005-08	46.0
4.	Matt Zielinski	2000-03	41.5
5.	James Kirkland	1992-95	41.0
6.	Jeremy Cash	2013-15	38.0
7.	Vince Oghobaase	2006-09	36.5
8.	Mike Junkin	1983-86	36.0
	Victor Dimukeje	2017-20	36.0
10.	Reggie Andrews	1983-85	34.5
11.	Chris Rumph II	2018-20	34.0
12.	Shaka Heyward	2018-22	32.5
13.	Joe Giles-Harris	2016-18	32.0
14.	David Wafle	1990-93	31.0
15.	Kevin Lewis	1996-99	30.5
16.	Scott Youmans	1989-93	30.0

	Wyatt Smith			
٠.		1988	1	
5.	Richard Sommers	1978	1	
3.	John Talley Matt Daniels	2004 2011	1	
	Mark Gilbert	2017	1	
1.	Erwin Sampson	1989	1	
Mos	st Pass Breakups, Se	ason		
		1 13. 16111	,	
	Josh Blakwell	4 vs. Tem		
	Jeremy McDuffie	4 vs. Northweste 4 vs. Bay		
	Vincent Rey Breon Borders	4 vs. Northweste 4 vs. Northweste		
5.	John Talley	4 vs. Marylar		
_	Ross Cockrell	5 vs. Mia		
3.	Ronnie Hamilton	5 vs. Northweste		
	Matt Daniels	6 vs. Richmo	ond, 20	
1.	Quinton McCracken	6 vs. N.C. Sta	ate, 198	
Mos	st Pass Breakups, Ga	me		
	Jiiana ricywalu	LUIU-LL	11.	
	Shaka Heyward	1990-93 2018-22	11. 11.	
	Scott Youmans Travis Pearson	1989-93 1990-93	11.	
14.	Dan Yellott	1978-81	11.	
1.4	Matt Zielinski	2000-03	12	
	David Wafle	1990-93	12	
11.	Ernie Clark	1972-75	12.	
	Ryan Fowler	2000-03	13	
<u>0.</u> 9.	James Kirkland	1992-95	13	
8.	Vince Oghobaase	2006-09	14.	
6.	Shawn Johnson Kenny Anunike	2000-02 2009-13	15. 15.	
<u>5.</u>	Reggie Andrews Shawn Johnson	1983-85	16. 15	
<u>4.</u>	Chris Rumph II	2018-20	17.	
3	Chris Combs	1996-99	20.	
2.	Victor Dimukeje	2017-20	21	
1.	Charles Bowser	1978-81	22	
Mos	st Sacks, Career			
	Acting Anunike	2013	U	
	Kenny Anunike	2013	6	
	Ayanga Okpokowuruk	2008	6.	
	Greg Akinbiyi	2008	6.	
	Chris Combs Vince Oghobaase	1997 2008	6 6	
	David Hawkins	1994	6.	
14.	Duane Marks	1991	6.	
	Chris Rumph II	2019	6.	
12.	Phillip Alexander	2003	6.	
	Matt Zielinski	2003	7.	
	Ryan Fowler	2000	7.	
9.	James Kirkland	1993	7.	
8.	Victor Dimukeje	2020	7.	
6.	Chris Combs Chris Rumph II	1996 2020	8. 8.	
<u>5.</u>	Victor Dimukeje	2019	8.	
4.	Reggie Andrews	1985	10.	
	Shawn Johnson	2002	12.	
2.	Ernie Clark	1973	12.	
1.	Charles Bowser	1981	17	
Mar	st Sacks, Season			
	Chris Rumph II	3.0 vs. Charlot	te, 202	
	A.J. Wolf	3.0 vs. N.C. Cent		
	Phillip Alexander	3.0 vs. Florida Sta		
	Shawn Johnson	3.0 vs. Clemso	n, 200	
	Ryan Stallmeyer	3.0 vs. Clemson, 199		
4.	Travis Pearson	3.0 vs. Vander		
4.	Scott Youmans	3.5 vs. Boston College, 2020 3.0 vs. South Carolina, 1990		
2.	Chris Rumph II Victor Dimukeje	3.5 vs. Mia		

10.	Kenneth Stanford	2002	12
11.	Brandon Pollock	1984	11
	Fonda Williams	1985	11
	Tawambi Settles	1997	11
	Ronnie Hamilton	1999	11
	Kenneth Stanford	2003	11
	Breon Borders	2016	11
Mos	st Pass Breakups, Care	er	
1.	Ross Cockrell	2010-13	42
2.	Breon Borders	2013-16	34
3.	John Talley	2003-06	33
4.	Erwin Sampson	1988-91	32
	Wyatt Smith	1988-91	32
6.	Ronnie Hamilton	1998-01	30
	Kenneth Stanford	2001-04	30
8.	Lamar Grant	1996-99	28
9.	Matt Daniels	2008-11	27
10.	Quinton McCracken	1988-91	24
	Michael Carter II	2017-20	24
12.	Fonda Williams	1985-89	22
	DeVon Edwards	2013-16	22
14.	Bryon Fields Jr.	2013-17	21
	st Total Passes Defende	-	
1	Mark Gilbert (6-15)	2017	21
2.	Erwin Sampson (4-15)	1989	19
3.	John Talley (4-14)	2004	18
_	Ross Cockrell (5-13)	2012	18
<u>5.</u>	Richard Sommers (4-13)	1978	17
6.	Wyatt Smith (3-13)	1988	16
	Matt Daniels (2-14)	2011	16
9.	Ross Cockrell (3-13) Quinton McCracken (2-13)	2013 1989	16 15
7.	John Talley (7-8)	2006	15
	Joini lailey (7-0)	2000	13
Mos	st Total Passes Defende	ed. Career (INT-PBL	I)
1.	Ross Cockrell (12-42)	2010-13	54
2.	John Talley (18-33)	2003-06	51
3.	Breon Borders (12-34)	2013-16	46
4.	Wyatt Smith (13-32)	1988-91	45
5.	Erwin Sampson (10-32)	1988-91	42
Mos	st QB Pressures, Game		
1.	Wesley Oglesby	4 vs. Northwester	
	Jeremy Cash	4 vs. Georgia Te	ch, 2015
3.	Many times		3
	last R.J. Oben at Boston (College, 2022	
N4	4 OD Duc	_	
	st QB Pressures, Seaso		
1	David Hawkins	1994	26
2.	Chris Combs	1997	23
3.	Johannes Brugger	1994	19
_	Matt Zielinski	2002	19
5.	James Kirkland	1994	18
_	Chris Combs	1998	18
7.	James Kirkland	1995	12
	Shawn Johnson	2002	12
_	Matt Zielinski	2003	12
Ma-	of OD Dunggungs Course	-	
	st QB Pressures, Caree		E7
<u>1.</u> 2.	Chris Combs	1996-99	57
	Matt Zielinski	2000-03	31
3.	Victor Dimukeje	2017-20	28
4	David Hawkins	1991-94	26

9	Matt Daniels	2008-11	27
10.	Quinton McCracken	1988-91	24
	Michael Carter II	2017-20	24
12.	Fonda Williams	1985-89	22
	DeVon Edwards	2013-16	22
14.	Bryon Fields Jr.	2013-17	21
Mos	st Total Passes Defende	ed, Season (INT-PB	U)
	Mark Gilbert (6-15)	2017	21
2.	Erwin Sampson (4-15)	1989	19
3.	John Talley (4-14)	2004	18
	Ross Cockrell (5-13)	2012	18
5.	Richard Sommers (4-13)	1978	17
5.	Wyatt Smith (3-13)	1988	16
	Matt Daniels (2-14)	2011	16
	Ross Cockrell (3-13)	2013	16
9.	Quinton McCracken (2-13)	1989	15
	John Talley (7-8)	2006	15
Mos	st Total Passes Defende	d Carper (WT no)	
MU:	Ross Cockrell (12-42)	2010-13	" 54
<u>.</u>	John Talley (18-33)	2003-06	<u>54</u>
	Breon Borders (12-34)		
3 4.	Wyatt Smith (13-32)	2013-16 1988-91	46 45
+. 5.	Erwin Sampson (10-32)	1988-91	42
).	EI WIII Sallipsoli (10-32)	1900-91	42
do:	st QB Pressures, Game		
	Wesley Oglesby	4 vs. Northwester	n, 2007
	Jeremy Cash	4 vs. Georgia Te	ch, 2015
3.	Many times		3
	last R.J. Oben at Boston (College, 2022	
Mns	st QB Pressures, Seaso	n	
	David Hawkins	1994	26
2.	Chris Combs	1997	23
 3.	Johannes Brugger	1994	19
٠.	Matt Zielinski	2002	19
5.	James Kirkland	1994	18
٠.	Chris Combs	1998	18
7.	James Kirkland	1995	12
	Shawn Johnson	2002	12
	Matt Zielinski	2002	12
	st QB Pressures, Career		F7
<u>. </u>	Chris Combs	1996-99	57
2	Matt Zielinski	2000-03	31
3	Victor Dimukeje	2017-20	28
4	David Hawkins	1991-94	26
5.	Ryan Stallmeyer	1996-99	25
Mar	et Caucad Eumblas, Can		
MOS I.	st Caused Fumbles, Gan Charles Bowser	n e 3 vs. Virgiı	nia 1081
2.	Blaine Earon	2 vs. Georgia Te	
	Carlos Bagley	2 vs. Georgia Te	
	David Hawkins	2 vs. Wake Fore	
	Patrick Bailey	2 vs. East Carolin	
	•		IU, 2011
	Walt Canty) \/r L	

DeVon Edwards

		2023 MEDIA GUIDE		
	Jeremy Cash	2 vs. Miam	i 201/	
	Jeremy Cash	2 vs. Georgia Tecl		
	Koby Quansah	2 vs. Wake Fores		
	Trevon McSwain	2 vs. Miam		
	DeWayne Carter	2 vs. Northwester		
	be mayine durier	2 vo. Northwester	1, 2021	
	st Caused Fumbles, S		_	
	Bob Grupp	1975	6	
_	David Hawkins	1994	6	
3.	Jeffrey Green	1976	5	
	Charles Bowser Mike Junkin	1981 1986	5 5	
	DeVon Edwards	2014	5 5	
7.	Ernie Clark	1973	4	
	Pete Stubbs	1985	4	
	Carlos Bagley	1995	4	
	Kevin Lewis	1997	4	
	Jeremy Cash	2014	4	
	DeWayne Carter	2021	4	
_				
	st Caused Fumbles, (Jeremy Cash		0	
l 2.	Jeremy Casn Matt Zielinski	2013-15 2000-03	<u>9</u> 8	
۷.		2005-08		
4.	Michael Tauiliili Bob Grupp	1973-76	<u>8</u> 7	
٦.	Matt Daniels	2008-11	7	
	DeWayne Carter	2019-pres.	7	
6.	Jim Reilly	1975-77	6	
٠.	Charles Bowser	1978-81	6	
	Mike Junkin	1983-86	6	
	Carlos Bagley	1992-95	6	
	Deondre Singleton	2013-16	6	
	DeVon Edwards	2013-16	6	
	st Fumble Recoveries	-	. 1072	
l. 2.	Don Shannon Joseph Compitello	3 vs. Tennesse 2 vs. Wake Fores		
۲.	Dave Demore	2 vs. Clemson		
	Greg Akinbiyi	2 vs. James Madison		
	Dwayne Norman	2 vs. Florida State		
	Ben Humphreys	2 vs. Miam		
	Ben Frye	2 vs. Northwester		
		_		
Mos 1.	st Fumble Recoveries Dan Brooks	s , Season 1976	,	
1.	George Gawdun	1979	6 6	
	Warren Scoville	1991	6	
4.	Dave Demore	1986	5	
7. 5.	Ernie Clark	1972	4	
٥.	John Howell	1987	4	
	John Zuanich	1994	4	
	Terrell Smith	2003	4	
	Kelby Brown	2010	4	
		_		
MOS 1.	st Fumble Recoveries Dan Brooks		9	
ı. 2.	George Gawdun	1975-78 1976-79		
<u>2. </u>	Ernie Clark	1972-75	<u>8</u>	
3. 4.	Warren Scoville	1989-92	6	
т.	John Zuanich	1992-95	6	
	Terrell Smith	2000-03	6	
	Kelby Brown	2010-03	6	
8.	Dave Demore	1984-87	5	
٠.	- 410 20111010	1707 01		
	Darius Clark	1996-99	5	
	Darius Clark Ben Humphreys	1996-99 2015-18	5 5	

5

2018-22

Shaka Heyward

2 vs. Troy, 2014

300-TACKLE PLAYERS

1. Mike	Junkin				
Year	UT	AT	TT	TFL	QBS
1983	34	24	58	0.0	0.0
1984	49	56	105	6.0	3.0
1985	105	57	162	12.0	1.0
1986	110	78	188	13.0	2.0
Total	298	215	513	31.0	6.0

2. Carl	McGee						
Year	UT	AT	TT	TFL	INT	CF	FR
1975	_	-	113	6.0	2	2	0
1976	-	-	130	5.0	1	2	1
1977	59	75	134	9.0	0	1	0
1978	49	85	134	1.0	3	0	3

3. Ryai	n Fowler	r				
Year	UT	AT	TT	TFL	QBS	INT
2000	59	28	87	13.0-85	7.0-59	1
2001	70	57	127	7.0-24	3.0-16	1
2002	78	67	145	15.0-43	2.0-16	0
2003	79	57	136	12.5-30	0.5-1	0
Total	286	209	495	47.5-182	12.5-92	2

4. Michael Tauiliili						
Year	UT	AT	TT	TFL	QBS	INT
2005	56	36	92	10.0-26	1.0-2	0
2006	32	62	94	10.0-31	0.5-3	0
2007	53	55	108	13.0-47	4.0-22	3
2008	63	77	140	13.0-28	0.5-3	4
Total	204	230	434	46.0-132	6.0-30	7

5. Darrell Spells							
Year	UT	AT	TT	TFL	QBS	INT	
1989	32	36	68	1.0-3	0.0	0	
1990	52	56	108	2.0-5	1.0-1	2	
1991	73	51	124	1.0-4	0.0	0	
1992	71	48	119	6.0-40	3.0-33	1	
Total	228	191	419	10.0-52	4.0-34	3	

6. Erwin Sampson								
Year	UT	AT	TT	INT	PBU	CF	FR	
1988	88	62	150	2	8	1	0	
1989	52	52	104	4	15	1	0	
1990	55	46	101	3	4	1	1	
1991	36	24	60	1	5	-	1	
Total	231	184	415	10	32	3	2	

7. Emmett Tilley									
Year	UT	AT	TT	TFL	QBS	INT			
1979	7	18	25	0.0	0.0	0			
1980	58	42	100	0.0	0.0	0			
1981	91	73	164	7.0	0.0	0			
1982	88	28	116	2.0	2.0	1			
Total	244	161	405	9.0	2.0	1			

8. Dave Meier							
Year	UT	AT	TT	INT			
1973	-	-	124	0			
1974	-	-	101	3			
1975	-	-	150	3			
Total	-	-	375	6			

9. Billy	Granvil	le					
Year	UT	AT	TT	INT	PBU	CF	FR
1992	1	0	1	0	0	0	0
1993	27	27	54	0	1	0	0
1994	69	45	115	2	7	2	1
1995	49	21	70	1	3	2	2
1996	61	73	134	0	1	3	0
Total	207	166	374	3	12	7	3

10. Keith Stoneback							
Year	UT	AT	TT	INT			
1972	-	-	58	1			
1973	-	-	173	1			
1974	71	63	134	0			
Total	-	-	365	2			

11. Ryan Stallmeyer								
Year	UT	AT	TT	TFL	QBS	INT		
1996	14	11	25	1.0-1	0.0-0	0		
1997	75	53	128	8.0-25	3.0-12	1		
1998	45	40	85	9.5-43	3.0-33	0		
1999	70	40	110	9.0-58	2.0-25	2		
Total	204	144	348	27.5-127	8.0-70	3		

12. David Helton									
Year	UT	AT	TT	TFL	PBU	FR			
2011	11	14	25	2.5-6	0	0			
2012	19	36	55	2.5-5	0	0			
2013	46	87	133	4.0-7	2	0			
2014	50	84	134	5.0-15	1	1			
Total	126	221	347	14.0-33	3	1			

13. Shaka Heyward							
Year	UT	AT	TT	TFL	QBS	FR	
2018	0	0	0	0.0-0	0.0-0	0	
2019	39	29	68	6.5-26	3.5-21	2	
2020	49	31	80	8.5-25	3.0-11	1	
2021	38	60	98	11.5-27	3.0-11	0	
2022	48	45	93	6.0-30	2.0-18	2	
Total	174	165	339	32.5-108	11.5-61	5	

14. Jim Tyson										
Year	UT	AT	TT	TFL	QBS	INT				
1979	30	48	78	2.0	0.0	0				
1980	73	52	125	7.0	0.0	0				
1981	76	59	135	7.0	1.0	1				
Total	179	159	338	16.0	1.0	1				

13. Jeremy Cash						
Year	UT	AT	TT	TFL	QBS	INT
2013	64	57	121	9.5-25	0.0-0	4
2014	68	43	111	10.5-55	5.5-43	2
2015	57	44	101	18.0-80	2.5-26	0
Total	192	144	333	38.0-160	8.0-69	6

16. Vincent Rey						
Year	UT	AT	TT	TFL	QBS	INT
2006	5	7	12	0.5-1	0.0-0	0
2007	49	62	111	8.5-40	2.5-23	0
2008	65	44	109	10.5-24	2.0-12	1
2009	44	54	98	8.5-20	1.0-5	2
Total	163	167	330	28.0-85	5.5-40	3

17. Chike Egbuniwe						
Year	UT	AT	TT	TFL	QBS	INT
1994	0	9	9	0.0-0	0.0-0	0
1995	55	29	84	0.0-0	0.0-0	1
1996	52	51	103	2.0-2	0.0-0	1
1997	82	50	132	9.5-46	4.5-40	1
Total	189	139	328	11.5-48	4.5-40	3

18. De\	18. DeVon Edwards						
Year	UT	AT	TT	INT	PBU	CF	TFL
2013	37	27	64	3	6	0	0.5
2014	77	56	133	1	9	5	7.5
2015	50	51	101	1	6	0	2.0
2016	18	11	29	0	1	1	3.0
Total	182	145	327	5	22	6	13.0

19. Matt Daniels							
Year	UT	AT	TT	INT	PBU	CF	FR
2008	15	7	22	1	0	0	1
2009	56	27	83	0	6	3	0
2010	46	47	93	1	7	3	2
2011	65	61	126	2	14	1	0
Total	182	142	324	4	27	7	3

20. Jo							
Year	UT	AT	TT	TFL	QBH	CF	FR
2016	55	52	107	9.5	4	0	1
2017	54	71	125	16.0	9	1	0
2018	34	46	80	6.5	2	0	0
Total	143	169	312	32.0	15	1	1

21. Mai	rk Allen						
Year	UT	AT	TT	INT	PBU	CF	FR
1988	12	23	35	0	0	0	1
1989	17	21	38	0	0	0	2
1990	54	67	121	1	0	0	1
1991	61	55	116	2	2	-	2
Total	144	166	310	3	2	0	6

FRESHMAN PASSING RECORDS

Most Passing Yards, Quarter

1.	Dave Brown (2nd)	167 vs. N.C. State, 1989
2.	Ben Bennett (1st)	166 vs. Wake Forest, 1980
3.	Dave Brown (2nd)	157 vs. North Carolina, 1989

Most Passing Yards, Half

1.	Dave Brown (1st)	291 vs. North Carolina, 1989
2.	Dave Brown (1st)	282 vs. N.C. State, 1989
3.	Ben Bennett (1st)	276 vs. Wake Forest, 1980

Most Passing Yards, Game

1980 1989
1989
1989
2016
2005
2016
2016
2006
2016

Most Passing Yards, Season

2,134
2,050
1,505
1,479
1,229
1,220
966
925

Highest Pass Completion Pct., Game (15 att.)

1.	Dave Brown (15-20)	.750 vs. Virginia, 1989
	Zack Asack (12-16)	.750 vs. Navy, 2005
	Daniel Jones (24-32)	.750 vs. Notre Dame, 2016
4.	Spence Fischer (20-29)	.690 vs. East Carolina, 1992
5.	Thaddeus Lewis (15-22)	.682 vs. Navy, 2006
6.	Daniel Jones (34-50)	.680 vs. Miami, 2016
7.	Ben Bennett (21-31)	.677 vs. Clemson, 1980
	Daniel Jones (10-15)	.677 vs. N.C. Central, 2016
	Daniel Jones (14-21)	.677 vs. Louisville, 2016

Highest Pass Completion Pct., Season (200 att.)

1.	Daniel Jones	2016	.628
2.	Steve Slayden	1984	.559
3.	Thaddeus Lewis	2006	.529
4.	Ben Bennett	1980	.527
5.	Mike Schneider	2003	.466

Most Touchdown Passes, Game

1.	Dave Brown	4 vs. Wake Forest, 1989
	Dave Brown	4 vs. North Carolina, 1989
	Thaddeus Lewis	4 vs. North Carolina 2006
4.	Spence Fischer	3 vs. East Carolina, 1992
	Daniel Jones	3 vs. Notre Dame, 2016
	Daniel Jones	3 vs. Miami. 2016

Most Touchdown Passes, Season

1.	Daniel Jones	2016	16
2.	Dave Brown	1989	14
3.	Ben Bennett	1980	11
	Thaddeus Lewis	2006	11
5.	Spence Fischer	1992	8
6.	Zack Asack	2005	5
7.	Steve Slayden	1984	4
	Mike Schneider	2003	4
	Sean Renfree	2009	4

Touchdown-to-Interception Ratio, Season (10 TD)

Mos	Most Games, 20+ Pass Completions, Season			
1.	Daniel Jones	2016	8	
2.	Thaddeus Lewis	2006	4	
3.	Dave Brown	1989	3	
4.	Ben Bennett	1980	2	

Most Games, 30+ Pass Completions, Season

1.	Daniel Jones	2016	3
2.	Ben Bennett	1980	1
	Dave Brown	1989	1

Most Pass Completions, Quarter

Dave Brown (14-6)

1.	Ben Bennett (2nd)	14 vs. Wake Forest, 1980
	Thaddeus Lewis (4th)	14 vs. Miami, 2006
3.	Dave Brown (1st)	12 vs. North Carolina, 1989
	Daniel Jones (3rd)	12 vs. Miami, 2016
5.	Dave Brown (2nd)	10 vs. N.C. State, 1989
	Riley Leonard (3rd)	10 vs. Louisville, 2021

Most Pass Completions, Half

1.	Ben Bennett (1st)	23 vs. Wake Forest, 1980
	Dave Brown (1st)	23 vs. North Carolina, 1989
3.	Daniel Jones (2nd)	22 vs. Miami, 2016

Most Pass Attempts, Quarter

1.	Thaddeus Lewis (4th)	22 vs. Miami, 2006
2.	Ben Bennett (2nd)	20 vs. Wake Forest, 1980
	Dave Brown (1st)	20 vs. North Carolina, 1989
	Mike Schneider (4th)	20 vs. Maryland, 2003
5.	Dave Brown (2nd)	19 vs. North Carolina, 1989

Most Pass Attempts, Half

1.	Dave Brown (1st)	39 vs. North Carolina, 1989
2.	Daniel Jones (2nd)	33 vs. Miami, 2016
3.	Ben Bennett (1st)	31 vs. Wake Forest, 1980
	Ben Bennett (2nd)	31 vs. Wake Forest, 1980

Most Pass Attempts, Game

1.	Ben Bennett	62 vs. Wake Forest, 1980
2.	Dave Brown	54 vs. North Carolina, 1989
	Daniel Jones	54 vs. Virginia, 2016
4.	Daniel Jones	50 vs. Miami, 2016
5.	Daniel Jones	48 vs. Wake Forest, 2016
	Daniel Jones	48 vs. Northwestern, 2016
7.	Mike Schneider	47 vs. Maryland, 2003
8.	Daniel Jones	46 vs. Pittsburgh, 2016
9.	Zack Asack	43 vs. Clemson, 2005

Most Pass Attempts, Season

1.	Daniel Jones	2016	430
2.	Thaddeus Lewis	2006	340
3.	Ben Bennett	1980	330
4.	Mike Schneider	2003	208
5.	Steve Slayden	1984	202

Most Pass Completions, Game

1.	Ben Bennett	38 vs. Wake Forest, 1980
2.	Daniel Jones	34 vs. Miami, 2016
3.	Dave Brown	33 vs. North Carolina, 1989
	Daniel Jones	33 vs. Virginia, 2016
5.	Daniel Jones	31 vs. Wake Forest, 2016
6.	Daniel Jones	28 vs. Pittsburgh, 2016
7.	Steve Slayden	27 vs. North Carolina, 1984
	Dave Brown	27 vs. N.C. State, 1984
	Daniel Jones	27 vs. Northwestern, 2016
10.	Zack Asack	26 vs. Clemson, 2005

Most Pass Completions, Season

1.	Daniel Jones	2016	270
2.	Thaddeus Lewis	2006	180
3.	Ben Bennett	1980	174
4.	Steve Slayden	1984	113
	Spence Fischer	1992	113

Most Pass Attempts Without An INT, Game

	Daniel Jones	50 vs. Miami, 2016
2.	Daniel Jones	46 vs. Pittsburgh, 2016
3.	Thaddeus Lewis	41 vs. Florida State, 2006

Average Yards Per Attempt, Game

1.	Daniel Jones (15-189)	12.60 vs. N.C. Central, 2016
2.	Dave Brown (36-444)	12.33 vs. Wake Forest, 1989

Average Yards Per Attempt, Season (200 att.)

	. ugo . u. uo . o. /		
1.	Daniel Jones (430-2,836)	2016	6.60
2.	Thaddeus Lewis (340-2,134)	2006	6.28
3.	Ben Bennett (330-2,050)	1980	6.21
4.	Steve Slavden (202-1,229)	1984	6.08

Average Yards Per Completion, Game

1.	Daniel Jones (10-189)	18.90 vs. N.C. Central, 2016
2.	Dave Brown (24-444)	18.50 vs. Wake Forest, 1989
3.	Spence Fischer (10-175)	17.50 vs. Maryland, 1992
4.	Steve Slayden (8-133)	16.63 vs. Maryland, 1984
5.	Spence Fischer (11-179)	16.27 vs. Florida St., 1992

Average Yards Per Completion, Season

1.	Mike Schneider (97-1,220)	2003	12.58	
2.	Thaddeus Lewis (180-2,134)	2006	12.02	
3.	Ben Bennett (174-2,050)	1980	11.78	
4.	Steve Slayden (113-1,229)	1984	10.88	

Highest Pass Efficiency, Game (15 att.)

9	icat i usa Elliciciic	y, outile (15 att.)
1.	Daniel Jones	216.51 vs. N.C. Central, 2016
	(10-15, 189 yards, 2 TD, 0 IN	T)
2.	Dave Brown	201.38 vs. Wake Forest, 1989
	(24-36, 444 yards, 4 TD, 1 IN	T)
3.	Daniel Jones	175.81 vs. Notre Dame, 2016
	(24-32, 290 yards, 3 TD, 1 II	NT)
4.	Dave Brown	171.20 vs. Virginia, 1989
	(15-20, 135 yards, 3 TD, 1 IN	T)
5.	Dave Brown	165.75 vs. N.C. State, 1989
	(27-42, 374 yards, 4 TD, 1 IN)	T)
6.	Spence Fischer	153.61 vs. East Carolina, 1992
	(20-29, 222 yards, 3 TD, 2 II	NT)
7.	Thaddeus Lewis	152.29 vs. Navy, 2006
	(15-22, 181 yards, 1 TD, 0 IN)	n)
8.	Thaddeus Lewis	151.83 vs. North Carolina, 2006
	(20-35, 285 yards, 4 TD, 2 I	NT)
9.	Daniel Jones	149.70 vs. No. 7 Louisville, 2016
	(14-21, 129 yards, 2 TD)	
10.	Dave Brown	146.55 vs. North Carolina, 1989
	(33-54, 479 yards, 3 TD, 1 II	VT)
		·

Highest Pass Efficiency, Season (200 att.)

1.	Daniel Jones	2016	126.28
	(270-430, 2,836 yards, 16 TD, 9 INT)		
2.	Thaddeus Lewis	2006	106.93
	(180-340, 2,134 yards, 11 TD, 16 INT)		
3.	Steve Slayden	1984	104.67
	(113-202, 1,229 yards, 4 TD, 9 INT)		
4.	Ben Bennett	1980	100.76
	(174-330, 2,050 yards, 11 TD, 25 INT)		
5.	Mike Schneider	2003	98.30
	(97-208, 1,220 yards, 4 TD, 6 INT)		

Most 100-Yard Passing Games, Season

1.	Daniel Jones	2016	11
2.	Ben Bennett	1980	10
	Thaddeus Lewis	2006	10

Most 200-Yard Passing Games, Season

1.	Daniel Jones	2016	8		
2.	Thaddeus Lewis	2006	5		

Most 300-Yard Passing Games, Season

1.	Daniel Jones	2016	4
2.	Dave Brown	1989	3

Most 400-Yard Passing Games, Season 1. Dave Brown 1989

Longest Pass 1. Dave Brown (Clarkston Hines) 97 vs. Wake Forest, 1989

2

FRESHMAN RUSHING RECORDS

Mos	t Rushing Yards, G	ame
1.	Shaun Wilson	245 vs. Kansas, 2014
2.	Tony Benjamin	186 vs. Wake Forest, 1973
3.	Tony Benjamin	181 vs. Georgia Tech, 1973
4.	Tony Benjamin	144 vs. Clemson, 1973
2. 3. 4. 5. 6.	George Clark	140 vs. Georgia Tech, 1944
6.	Letavious Wilks	137 vs. Maryland, 1996
7.	Tom Davis	130 vs. Maryland, 1941
8.	Bob Brower	124 vs. North Carolina, 1978
	B.J. Hill	124 vs. Maryland, 1998
10.	Re'quan Boyette	123 vs. Florida State, 2005
<u>11.</u>	B.J. Hill	121 vs. Western Carolina, 1998
12.	Brittain Brown	120 vs. N.C. Central, 2017
13.	Brittain Brown	116 vs. Georgia Tech, 2017
14.	Jordan Moore	113 vs. Virginia Tech, 2021
15.	Stanley Broadie	106 vs. Navy, 1977
16.	Mike Grayson	105 vs. Georgia Tech, 1980
17.	Desmond Scott	100 vs. N.C. Central, 2009
18.	Daniel Jones	99 vs. Virginia Tech, 2016
19.	Justin Boyle	98 vs. The Citadel, 2004
20.	Letavious Wilks	95 vs. Wake Forest, 1996
21.	Daniel Jones	94 vs. North Carolina, 2016
22.	Patrick Kurunwune	93 vs. N.C. Central, 2009

Mos	t Rushing Yards, Season		
1.	B.J. Hill	1998	798
2.	Brittain Brown	2017	701
3.	Shaun Wilson	2014	598
4.	Stanley Broadie	1977	579
5.	Tony Benjamin	1973	572
6.	Tom Davis	1941	568
7.	Letavious Wilks	1996	554
8.	Jela Duncan	2012	553
9.	George Clark	1944	528
10.	Chris Douglas	2000	503
11.	Daniel Jones	2016	486

1.	Tony Benjamin	41 vs. Wake Forest, 1973
2.	Tony Benjamin	32 vs. Georgia Tech, 1973
3.	B.J. Hill	27 vs. Maryland, 1998
4.	B.J. Hill	26 vs. Wake Forest, 1998
5.	Mike Dunn	24 vs. N.C. State, 1975
	Mike Grayson	24 vs. Georgia Tech, 1980
7.	B.J. Hill	23 vs. Western Carolina, 1998
	B.J. Hill	23 vs. North Carolina, 1998
9.	Bob Brower	22 vs. North Carolina, 1978
	Jela Duncan	22 vs. North Carolina, 2012
11.	Daniel Jones	21 vs. Army West Point, 2016
12.	B.J. Hill	20 vs. Vanderbilt, 1998

Mos	t Rushing Attempts, Se	ason	
1.	B.J. Hill	1998	192
2.	Daniel Jones	2016	141
3.	Stanley Broadie	1977	132
4.	Brittain Brown	2017	130
5.	Letavious Wilks	1996	116
6.	Tony Benjamin	1973	114
7.	Chris Douglas	2000	110
8.	Jela Duncan	2012	109
9.	Tom Davis	1941	108
10.	Jay Hollingsworth	2008	107
11.	Mike Dunn	1975	103
12.	Buddy Luper	1942	101

	hest Average Per Rusi		
1	Tony Benjamin (16-144)		
2.	George Clark (16-140)	8.75 vs. Georgia Te	ch, 194
	to at Vanda Ban Bant A		
-	hest Yards Per Rush A		
1	Shaun Wilson (78-598)	2014	7.6
2.	George Clark (89-528)	1944	5.9
3.	Brittain Brown (130-701)	2017	5.3
4	Tom Davis (108-569)	1941	5.2
5.	Jela Duncan (109-553)	2012	5.0
6.	Tony Benjamin (114-572)	1973	5.0
7	Letavious Wilks (116-554)	1996	4.7
8.	Chris Douglas (110-503)	2000	4.5
9.	Buddy Luper (101-454)	1942	4.5
10.	Stanley Broadie (132-579)	1977	4.4
11. Mo:	B.J. Hill (192-798) st Rushing Touchdown	1998 s, Season	4.1
11. Mo:	B.J. Hill (192-798) st Rushing Touchdown	1998 s, Season	4.1
11.	B.J. Hill (192-798)	1998	4.1
11. Mo :	B.J. Hill (192-798) st Rushing Touchdown Brandon Connette	1998 s , Season 2010	4.1
11. Mo :	B.J. Hill (192-798) st Rushing Touchdown Brandon Connette Daniel Jones Brittain Brown	1998 s, Season 2010 2016	4.1
11. Mo: 1. 2.	B.J. Hill (192-798) st Rushing Touchdown Brandon Connette Daniel Jones	1998 s, Season 2010 2016 2017	4.4
11. Mo: 1. 2.	B.J. Hill (192-798) st Rushing Touchdown Brandon Connette Daniel Jones Brittain Brown Chris Douglas	1998 s, Season 2010 2016 2017 2000	4.1
11. Mo: 1. 2.	B.J. Hill (192-798) st Rushing Touchdown Brandon Connette Daniel Jones Brittain Brown Chris Douglas George Clark	1998 s, Season 2010 2016 2017 2000 1944	4.1
11. Mo: 1. 2.	B.J. Hill (192-798) st Rushing Touchdown Brandon Connette Daniel Jones Brittain Brown Chris Douglas George Clark Stanley Broadie	1998 5, Season 2010 2016 2017 2000 1944 1977	4.1
11. Mo: 1. 2. 4. 5.	B.J. Hill (192-798) st Rushing Touchdown Brandon Connette Daniel Jones Brittain Brown Chris Douglas George Clark Stanley Broadie Shaun Wilson Jela Duncan	1998 5, Season 2010 2016 2017 2000 1944 1977 2014	4.1
Mo: 1. 2. 4. 5.	B.J. Hill (192-798) st Rushing Touchdown Brandon Connette Daniel Jones Brittain Brown Chris Douglas George Clark Stanley Broadie Shaun Wilson	1998 5, Season 2010 2016 2017 2000 1944 1977 2014 2012	4.1
Mo: 1. 2. 4. 5.	B.J. Hill (192-798) st Rushing Touchdown Brandon Connette Daniel Jones Brittain Brown Chris Douglas George Clark Stanley Broadie Shaun Wilson Jela Duncan Mike Grayson	1998 5, Season 2010 2016 2017 2000 1944 1977 2014 2012 1980	4.1
11. Mo: 1. 2. 4. 5.	B.J. Hill (192-798) st Rushing Touchdown Brandon Connette Daniel Jones Brittain Brown Chris Douglas George Clark Stanley Broadie Shaun Wilson Jela Duncan Mike Grayson Jordan Moore	1998 5, Season 2010 2016 2017 2000 1944 1977 2014 2012 1980 2021	4.1
11. Mo: 1. 2. 4. 5. 8. 9.	B.J. Hill (192-798) st Rushing Touchdown Brandon Connette Daniel Jones Brittain Brown Chris Douglas George Clark Stanley Broadie Shaun Wilson Jela Duncan Mike Grayson Jordan Moore	1998 s, Season 2010 2016 2017 2000 1944 1977 2014 2012 1980 2021 ammes, Season	4.1
11. Mo: 1. 2. 4. 5.	B.J. Hill (192-798) st Rushing Touchdown Brandon Connette Daniel Jones Brittain Brown Chris Douglas George Clark Stanley Broadie Shaun Wilson Jela Duncan Mike Grayson Jordan Moore	1998 5, Season 2010 2016 2017 2000 1944 1977 2014 2012 1980 2021	4.1

FRESHMAN RECEIVING RECORDS

Mos	Most Pass Receptions, Game			
1.	T.J. Rahming	12 vs. Virginia, 2015		
2.	Johnny Williams	11 vs. Northwestern, 2008		
3.	Donovan Varner	10 vs. North Carolina, 2008		
	Conner Vernon	10 vs. N.C. State, 2009		
5.	Jalon Calhoun	8 vs. North Carolina A&T, 2019		
6.	Walter Jones	7 vs. The Citadel, 1988		
	Jay Hollingsworth	7 vs. N.C. State, 2008		
	Conner Vernon	7 vs. Virginia, 2009		
	T.J. Rahming	7 vs. Wake Forest, 2015		

MU:	si rass neceptiviis, sea	12011	
1.	Conner Vernon	2009	55
2.	Jalon Calhoun	2019	46
3.	T.J. Rahming	2015	43
4.	Corey Thomas	1994	37
5.	Walter Jones	1988	36
6.	Johnny Williams	2008	30
7.	Julius Grantham	1983	27
8.	Jay Hollingsworth	2008	25
9.	Reco Owens	1995	24

Most Receiving Yards, Game			
1.	T.J. Rahming	190 vs. Virginia, 2015	
2.	Walter Jones	139 vs. The Citadel, 1988	
3.	Johnny Williams	137 vs. Northwestern, 2008	
4.	Eron Riley	130 vs. Clemson, 2005	
5.	Conner Vernon	128 vs. Virginia Tech, 2009	
6.	Jalon Calhoun	105 vs. North Carolina A&T, 2019	
7.	Conner Vernon	103 vs. Virginia, 2009	
8.	Conner Vernon	102 vs. Maryland, 2009	

Mos	st Receiving Yards, Season		
1.	Conner Vernon	2009	746
2.	Walter Jones	1988	578
3.	T.J. Rahming	2015	571
4.	Corey Thomas	1994	558
5.	Keith Ewell	1988	428
6.	Jalon Calhoun	2019	420
7.	Johnny Williams	2008	327
8.	Jomar Wright	2004	323
9.	Mike Hart	1998	289
10.	Khary Sharpe	2001	274
11.	Julius Grantham	1983	259
12.	Eron Riley	2005	247
13.	Reco Owens	1995	239

High	est Yards Per Reception,	Season (15)	
1.	Keith Ewell (18-428)	1988	23.78
2.	Jomar Wright (18-323)	2004	17.94
3.	Walter Jones (36-578)	1988	16.06
4.	Corey Thomas (37-558)	1994	15.08
5.	Johnell Barnes (15-217)	2013	14.47
6.	Mike Hart (21-289)	1998	13.76
7.	Conner Vernon (55-746)	2009	13.56
8.	T.J. Rahming (43-571)	2015	13.28
9.	Ben Patrick (17-218)	2003	12.82
10.	Austin Kelly (15-186)	2007	12.40
11.	Khary Sharpe (23-274)	2001	11.91

	Corey Thomas	2 vs. Wake Forest, 1994		
	Corey Thomas Khary Sharpe	2 vs. North Carolina, 1994		
		2 vs. Clemson, 2001 2 vs. North Carolina A&T, 2019		
	Jalon Calhoun			
Mo	st Touchdown Rec	eptions, Season		
1.	Corey Thomas	1994	8	
2.	Keith Ewell	1988	7	
3.	Stanley Dorsey	1990	4	
<u>4.</u> 5.	Jalon Calhoun	2019	3	
5.	Walter Jones	1988	3	
	Conner Vernon	2009	3	
	David Reeves	2012	3	
	Eli Pancol	2019	3	
Mo	st 100-Yard Recei	ving Games, Season		
1.	Conner Vernon	2009	3	
2.	Walter Jones	1988	1	

78 vs. Florida State, 2005

2 vs. North Carolina, 1988

2 vs. Western Carolina, 1990

Re'quan Boyette

Keith Ewell

Stanley Dorsey

Most Touchdown Receptions, Game

1.	Conner Vernon	2009	3
2.	Walter Jones	1988	1
	Eron Riley	2005	1
,	Johnny Williams	2008	1
	T.J. Rahming	2015	1
	Jalon Calhoun	2019	1

FRESHMAN SCORING RECORDS

Mo	st Points, Game	
1.	DeVon Edwards vs. N.C. State, 2013	18
	Shaun Wilson vs. Kansas, 2014	18
3.	Ross Martin vs. North Carolina, 2012	15
4.	Brandon Connette vs. Virginia, 2010	14
5.	Many with	12
	last Todd Pelino vs. UCF, 2022	

Most Points, Season			
1.	Ross Martin (20 FG, 46 PAT)	2012	106
2.	Charlie Ham (13 FG, 30 PAT)	2020	69
3.	Corey Thomas (9 TD)	1994	54
4.	Brandon Connette (8 TD, 1 PAT ²)	2010	50
5.	Todd Pelino (8 FG, 23 PAT)	2022	47
6.	AJ Reed (3 FG, 37 PAT)	2016	46
7.	Keith Ewell (7 TD)	1988	42
	Sims Lenhardt (9 FG, 15 PAT)	1996	42
	Chris Douglas (7 TD)	2000	42
	Daniel Jones (7 TD)	2016	42
	Brittain Brown (7 TD)	2017	42

Touchdown Responsibility, Game (Rush-Pass)			
1.	Dave Brown (1-4)	5 vs. Wake Forest, 1989	
2.	Dave Brown (0-4)	4 vs. N.C. State, 1989	
	Thaddeus Lewis (0-4)	4 vs. North Carolina, 2006	

Touchdown Responsibility, Season (Rush-Pass) 1. Daniel Jones (7-16) 2016 23 2. Dave Brown (r-14) 1989 15 3. Ben Bennett (r-11) 1980 12 Thaddeus Lewis (r-11) 2006 12

FRESHMAN TOTAL OFFENSE RECORDS

st Total Offensive \	/ards, Game
Dave Brown	470 vs. North Carolina, 1989
(479 pass, -9 rush)	
Ben Bennett	447 vs. Wake Forest, 1980
(469 pass, -22 rush)	
Dave Brown	446 vs. Wake Forest, 1989
(444 pass, 2 rush)	
Daniel Jones	378 at Georgia Tech, 2016
(305 pass, 73 rush)	
Dave Brown	358 vs. N.C. State, 1989
(374 pass, -16 rush)	
Zack Asack	355 vs. Clemson, 2005
(328 pass, 27 rush)	
Daniel Jones	348 vs. Virginia, 2016
(324 pass, 24 rush)	
Daniel Jones	338 vs. Wake Forest, 2016
(332 pass, 6 rush)	
Daniel Jones	334 vs. North Carolina, 2016
(240 pass, 94 rush)	
	Dave Brown (479 pass, -9 rush) Ben Bennett (469 pass, -22 rush) Dave Brown (444 pass, 2 rush) Daniel Jones (305 pass, 73 rush) Dave Brown (374 pass, -16 rush) Zack Asack (328 pass, 27 rush) Daniel Jones (324 pass, 24 rush) Daniel Jones (332 pass, 6 rush) Daniel Jones

Most Total Offensive Yards, Season			
1.	Daniel Jones	2016	3,322
	(2,836 pass, 486 rush)		
2.	Thaddeus Lewis	2006	2,060
	(2,134 pass, -74 rush)		
3.	Ben Bennett	1980	1,840
	(2,050 pass, -210 rush)		
4.	Spence Fischer	1992	1,447
	(1,505 pass, -58 rush)		
5.	Mike Schneider	2003	1,401
	(1,220 pass, 181 rush)		
6.	Steve Slayden	1984	1,151
	(1,229 pass, -78 rush)		

Most	Total Offensive Plays	, Game (Rush-Pass)
1.	Daniel Jones (19-48)	67 vs. Wake Forest, 2016
2.	Ben Bennett (3-62)	65 vs. Wake Forest, 1980
3.	Daniel Jones (14-50)	64 vs. Miami, 2016
4.	Daniel Jones (8-54)	62 vs. Virginia, 2016
5.	Mike Schneider (12-47)	59 vs. Maryland, 2003
6.	Daniel Jones (10-48)	58 vs. Northwestern, 2016
7.	Daniel Jones (11-46)	57 vs. Pittsburgh, 2016
8.	Dave Brown (2-54)	56 vs. North Carolina, 1989
9.	Zack Asack (10-43)	53 vs. Clemson, 2005
10.	Mike Schneider (14-38)	52 vs. Wake Forest, 2003

Most	t Total Offensive Plays,	Season (Rush-Pass)	
1.	Daniel Jones (141-430)	2016	571
2.	Thaddeus Lewis (99-340)	2006	439
3.	Ben Bennett (51-330)	1980	381
4.	Mike Schneider (84-208)	2003	292
5.	Spence Fischer (69-197)	1992	266
6.	Steve Slayden (61-202)	1984	263

FRESHMAN ALL-PURPOSE RECORDS

Mos	t All-Purpose Yards,	, Game
1.	Desmond Scott	259 vs. Wake Forest, 2009
	(41 rushing, 7 receiving, 211 kic	koff return, 0 punt return)
2.	Shaun Wilson	252 vs. Kansas, 2014
	(245 rushing, 7 receiving, 0 kid	ckoff return, 0 punt return)
3.	DeVon Edwards	218 vs. N.C. State, 2013
	(O rushing, O receiving, 148 kic	ckoff return, 0 punt return, 70 INT return)
4.	George Clark	207 vs. Georgia Tech, 1944
	(140 rushing, 0 receiving, 24 ki	ickoff return, 43 punt return)
5.	George Clark	201 vs. South Carolina, 1944
	(99 rushing, 0 receiving, 80 ki	ckoff return, 22 punt return)
6.	Tony Benjamin	197 vs. Wake Forest, 1973
	(186 rushing, 0 receiving, 11 kic	
7.	Chris Douglas	192 vs. N.C. State, 2000
	(77 rushing, 26 receiving, 84 k	ickoff return, 5 punt return)
	Conner Vernon	192 vs. Virginia Tech, 2009
	(0 rushing, 128 receiving, 64 ki	ickoff return, 0 punt return)
9.	Jamison Crowder	190 vs. Stanford, 2011
	(9 rushing, 47 receiving, 134 ki	
	T.J. Rahming	190 vs. Virginia, 2015
	(0 rushing, 190 receiving, 0 kid	koff return, 0 punt return)
11.	Chris Douglas	188 vs. Florida State, 2000
	(88 rushing, 2 receiving, 98 kid	ckoff return, 0 punt return)
12.	Josh Snead	186 vs. Alabama, 2010
	(83 rushing, 0 receiving, 103 ki	ickoff return, 0 punt return)
13.	Tony Benjamin	181 vs. Georgia Tech, 1973
	(181 rushing, 0 receiving, 0 kic	koff return, 0 punt return)
14.	Jamison Crowder	180 vs. North Carolina, 2011
	(5 rushing, 61 receiving, 73 kic	
15.	Chris Douglas	179 vs. Clemson, 2000
_	(51 rushing, 24 receiving, 104 k	
16.	Conner Vernon	173 vs. N.C. State, 2009
	(0 rushing, 86 receiving, 87 kid	ckoff return, 0 punt return)

Mos	t All-Purpose Yards, Seaso	n	
1.	Chris Douglas	2000	1,442
	(503 rushing, 168 receiving, 766 kickoff r	eturn, 5 punt returi	1)
2.	Julius Grantham	1983	1,257
	(556 rushing, 259 receiving, 442 kickoff r	return, 0 punt retur	n)
3.	George Clark	1944	1,159
	(528 rushing, 0 receiving, 296 kickoff ret	urn, 335 punt retur	n)
4.	Jamison Crowder	2011	1,141
	(42 rushing, 163 receiving, 814 kickoff ret	turn, 122 punt returi	n)
5.	Conner Vernon	2009	1,041
	(0 rushing, 746 receiving, 295 kickoff ret	urn, 0 punt return)	
6.	Brittain Brown	2017	900
	(701 rushing, 161 receiving, 38 kickoff reta	urn, 0 punt return)	
7.	B.J. Hill	1998	898
	(798 rushing, 70 receiving, 30 kickoff ret	urn, 0 punt return)	
8.	Desmond Scott	2009	861
	(262 rushing, 147 receiving, 452 kickoff r	eturn, 0 punt returi	1)
9.	Jela Duncan	2012	789
	(553 rushing, 89 receiving, 147 kickoff re	turn, 0 punt return)	
10.	Stanley Broadie	1977	778
	(579 rushing, 84 receiving, 115 kickoff ret	urn, 0 punt return)	
11.	Shaun Wilson	2014	777
	(598 rushing, 179 receiving, 0 kickoff retu	ırn, 0 punt return)	
12.	Josh Snead	2010	704
	(221 rushing, 0 receiving, 483 kickoff retu	urn, 0 punt return)	
13.	Jay Hollingsworth	2008	681
	(399 rushing, 188 receiving, 94 kickoff re	turn, 0 punt return))
14.	DeVon Edwards	2013	652
	(0 rushing, 0 receiving, 574 kickoff return	n, 0 punt return, 78	INT return)
15.	Tony Benjamin	1973	628
	(572 rushing, 25 receiving, 31 kickoff retu	ırn, 0 punt return)	
16.	Latavius Wilks	1996	621
	(554 rushing, 67 receiving, 0 kickoff retu	rn, 0 punt return)	

FRESHMAN PLACEKICKING RECORDS

Most PATs, Game			
1.	Randy Gardner	7 vs. Wake Forest, 1989	
	AJ Reed	7 vs. N.C. Central, 2016	
3.	Ross Martin	6 vs. N.C. Central, 2012	
	Ross Martin	6 vs. Virginia, 2012	
	Ross Martin	6 vs. Miami, 2012	
	Charlie Ham	6 vs. Charlotte, 2020	
	Todd Pelino	6 vs. Miami, 2022	
8.	Randy Gardner	5 vs. Army West Point, 1989	
	Randy Gardner	5 vs. N.C. State, 1989	
	Ross Martin	5 vs. FIU, 2012	
	Ross Martin	5 vs. Memphis, 2012	
	AJ Reed	5 vs. Notre Dame, 2016	
	AJ Reed	5 vs. Georgia Tech, 2016	
	Charlie Ham	5 vs. Florida State, 2020	
	Todd Pelino	5 vs. Boston College, 2022	
16.	Randy Gardner	4 vs. North Carolina, 1989	
	Brent Garber	4 vs. N.C. State, 2000	
	Ross Martin	4 vs. Wake Forest, 2012	
	AJ Reed	4 vs. North Carolina, 2016	
	Charlie Ham	4 vs. Virginia Tech, 2020	
	Charlie Ham	4 vs. Georgia Tech, 2020	
	Todd Pelino	4 vs. Wake Forest, 2022	

Most	PATs,	Season
------	-------	--------

1110	at i Aia, acuavii		
1.	Ross Martin	2012	46
2.	AJ Reed	2016	37
3.	Randy Gardner	1989	36
2. 3. 4. 5.	Charlie Ham	2020	30
5.	Todd Pelino	2022	23
6.	Brent Garber	2000	16
7.	Sims Lenhardt	1996	15
	Joe Surgan	2005	15
9.	Dave Malechek	1973	13
	Nick Maggio	2007	13

Most PAT Attempts, Game

1.	Randy Gardner	7 vs. Wake Forest, 1989
	AJ Reed	7 vs. N.C. Central, 2016
	Charlie Ham	7 vs. Charlotte, 2020
4.	Ross Martin	6 vs. N.C. Central, 2012
	Ross Martin	6 vs. Virginia, 2012
	Ross Martin	6 vs. Miami, 2012
	Todd Pelino	6 vs. Miami, 2022
8.	Randy Gardner	5 vs. Army West Point, 1989
	Randy Gardner	5 vs. N.C. State, 1989
	Ross Martin	5 vs. FIU, 2012

	Ross Martin	5 vs. Memphis, 2012
	AJ Reed	5 vs. Notre Dame, 2016
	AJ Reed	5 vs. Georgia Tech, 2016
	Charlie Ham	5 vs. Florida State, 2020
	Todd Pelino	5 vs. Boston College, 2022
16.	Dave Malechek	4 vs. North Carolina, 1973
	Randy Gardner	4 vs. Northwestern, 1989
	Randy Gardner	4 vs. North Carolina, 1989
	Brent Garber	4 vs. N.C. State, 2000
	Ross Martin	4 vs. Wake Forest, 2012
	AJ Reed	4 vs. North Carolina, 2016
	Charlie Ham	4 vs. Virginia Tech, 2020
	Charlie Ham	4 vs. Georgia Tech, 2020
	Todd Pelino	4 vs. Wake Forest, 2022

Most PAT Attempts, Season

1.	Ross Martin	2012	47
2.	Randy Gardner	1989	39
3.	AJ Reed	2016	38
4.	Charlie Ham	2020	32
5.	Todd Pelino	2022	23
6.	Sims Lenhardt	1996	18
	Brent Garber	2000	18
8.	Joe Surgan	2005	16
9.	Dave Malechek	1973	14
10.	Nick Maggio	2007	13

Highest PAT Percentage, Season (15 att.)

1.	Todd Pelino (23-23)	2022	1.000
2.	Ross Martin (46-47)	2012	.979
3.	AJ Reed (37-38)	2016	.974
4.	Joe Surgan (15-16)	2005	.938
<u>4.</u> 5.	Charlie Ham (30-32)	2020	.938
6.	Randy Gardner (36-39)	1989	.923
7.	Brent Garber (16-18)	2000	.889
8.	Sims Lenhardt (15-18)	1996	.833

Most Field Goals, Game

1.	Ross Martin	4 vs. North Carolina, 2012
2.	Charlie Ham	3 vs. Syracuse, 2020
	Todd Pelino	3 vs. UCF, 2022
4.	Randy Gardner	2 vs. Tennessee, 1989
	Sims Lenhardt	2 vs. Northwestern, 1996
	Sims Lenhardt	2 vs. Clemson, 1996
	Brent Garber	2 vs. Wake Forest, 2000
	Ross Martin	2 vs. Stanford, 2012
	Ross Martin	2 vs. N.C. Central, 2012

Ross Martin	2 vs. Wake Forest, 2012
Ross Martin	2 vs. Virginia Tech, 2012
Ross Martin	2 vs. Clemson, 2012
Ross Martin	2 vs. Cincinnati, 2012
AJ Reed	2 vs. Virginia, 2016
Charlie Ham	2 vs. Notre Dame, 2020
Charlie Ham	2 vs. Virginia, 2020
Charlie Ham	2 vs. NC State, 2020
Todd Pelino	2 vs. Wake Forest, 2022
	· · · · · · · · · · · · · · · · · · ·

Most Field Goals, Season

1.	Ross Martin	2012	20
2.	Charlie Ham	2020	13
3.	Randy Gardner	1989	9
	Sims Lenhardt	1996	9
5.	Todd Pelino	2022	8
6.	Dave Malechek	1973	7
	Scott McKinney	1978	7
	Brent Garber	2000	7
9.	Joe Surgan	2005	6

Most Field Goal Attempts, Game

1.	Brent Garber	4 vs. Wake Forest, 2000
	Ross Martin	4 vs. North Carolina, 2012
3.	Sims Lenhardt	3 vs. Northwestern, 1996
	Sims Lenhardt	3 vs. Clemson, 1996
	Charlie Ham	3 vs. Syracuse, 2020
	Charlie Ham	3 vs. NC State, 2020
	Todd Pelino	3 vs. UCF, 2022

Most Field Goal Attempts, Season

1.	Ross Martin	2012	23
2.	Dave Malechek	1973	18
3.	Randy Gardner	1989	16
4.	Sims Lenhardt	1996	15
	Charlie Ham	2020	15
6.	Brent Garber	2000	12

Highest Field Goal Percentage, Season (15 att.)

3	,	.90, 00000 ,	,
1.	Ross Martin (20-23)	2012	.870
2.	Charlie Ham (13-15)	2020	.867
3.	Sims Lenhardt (9-15)	1996	.600
4.	Randy Gardner (9-16)	1989	.563

Longest Field Goal

1.	Ross Martin	52 vs. Cincinnati,	2012
2.	Ross Martin	50 vs. Georgia Tech.	2012

FRESHMAN PUNTING RECORDS

Mos	st Punts, Game	
1.	Kevin Jones	12 vs. Georgia Tech, 2007
	Will Monday	12 vs. Florida State, 2012
3.	John Tolish	9 vs. Ohio State, 1981
	John Krueger	9 vs. Florida State, 1993
	Trey McDonald	9 vs. Florida State, 2001
	Trey McDonald	9 vs. Georgia Tech, 2001
	Kevin Jones	9 vs. Virginia Tech, 2007
	Will Monday	9 vs. Virginia, 2012
	Will Monday	9 vs. Clemson, 2012
	Austin Parker	9 vs. Army West Point, 2016
	Porter Wilson	9 vs. Virginia Tech, 2020
12.	John Tolish	8 vs. Maryland, 1981
	Brian Morton	8 vs. North Carolina, 1997
	Kevin Jones	8 vs. Clemson, 2007
	Austin Parker	8 vs. Northwestern, 2016

Most Punts, Season

1.	Kevin Jones	2007	75
2.	Will Monday	2012	67
3.	John Tolish	1981	60
	Trey McDonald	2001	60
5.	Brian Morton	1997	59
6.	Anthony Dilweg	1985	54

Most Punting Yards, Game

1.	Will Monday	486 vs. Florida State, 2012
2.	Kevin Jones	450 vs. Georgia Tech, 2007
3.	Will Monday	423 vs. Virginia, 2012
<u>4.</u> 5.	Porter Wilson	409 vs. Virginia Tech, 2020
5.	John Tolish	374 vs. Ohio State, 1981
6.	Austin Parker	368 vs. Northwestern, 2016
7.	Brian Morton	364 vs. North Carolina, 1997
8.	Will Monday	359 vs. Clemson, 2012
9.	John Tolish	352 vs. Maryland, 1981
10.	John Krueger	347 vs. Florida State, 1993

Most Punting Yards, Season

1.	Will Monday	2012	2,991
2.	Kevin Jones	2007	2,871
<u>2.</u> 3.	Brian Morton	1997	2,445
4.	Trey McDonald	2001	2,304
<u>4.</u> 5.	John Tolish	1981	2,280
6.	Porter Wilson	2020	2,276
7.	Anthony Dilweg	1985	2,178

Highest Yards Per Punt Average, Game (3)

1.	Austin Parker (3-154)	51.30 vs. Louisville, 2016
2.	Brian Morton (3-150)	50.00 vs. Navy, 1997
3.	Will Monday (7-330)	47.14 vs. Stanford, 2012
4.	Brian Morton (6-282)	47.00 vs. Wake Forest, 1997
	Will Monday (9-423)	47.00 vs. Virginia, 2012
6.	Will Monday (4-187)	46.75 vs. Virginia Tech, 2012
7.	John Krueger (7-323)	46.14 vs. Wake Forest, 1993
8.	Austin Parker (8-368)	46.00 vs. Northwestern, 2016
9.	Anthony Dilweg (5-229)	45.80 vs. South Carolina, 1985
10	Brian Morton (7-320)	45 71 vs. Northwestern 1997

Highest Yards Per Punt Average, Season (25)

1.	Will Monday (67-2,991)	2012	44.64
2.	Porter Wilson (53-2,276)	2020	42.94
3.	Brian Morton (59-2,445)	1997	41.44
4.	Austin Parker (38-1,556)	2016	40.90
5.	Anthony Dilweg (54-2,178)	1985	40.33
6.	John Krueger (50-1,966)	1993	39.32

Longest Punt

	Will Monday	79 vs. Cincinnati	, 2012
--	-------------	-------------------	--------

FRESHMAN KICKOFF & PUNT RETURN RECORDS

6 vs. Georgia Tech, 2020

Mos	Most Kickoff Returns, Game		
1.	Desmond Scott	7 vs. Wake Forest, 2009	
2.	Chris Davis	6 vs. Maryland, 2004	
	Juwan Thompson	6 vs. Wake Forest, 2010	
	Jamison Crowder	6 vs. Stanford, 2011	
	Jamison Crowder	6 vs. FIU, 2011	

Most Kickoff Returns, Season

Jaylen Stinson

1.	Jamison Crowder	2011	38
2.	Chris Douglas	2000	35
3.	Richmond Flowers	1996	27

Most Kickoff Return Yards, Game

1.	Chris Davis	218 vs. Maryland, 2004
2.	Desmond Scott	211 vs. Wake Forest, 2009

Most Kickoff Return Yards, Season

1.	Jamison Crowder	2011	814
2.	Chris Douglas	2000	766

Highest Kickoff Return Average, Game (3)

<u>1. </u>	DeVon Edwards (3-148)	49.33 vs. N.C. State, 2013
2.	Quinton McCracken (3-142)	47.33 vs. Clemson, 1988
3.	DeVon Edwards (3-138)	46.00 vs. N. Carolina, 2013
4.	Chris Davis (6-218)	36.33 vs. Maryland, 2004

Highest Kickoff Return Average, Season (18)

1.	DeVon Edwards (19-574)	2013	30.21
2.	Chris Davis (20-516)	2004	25.80
3.	Quinton McCracken (19-483)	1988	25.42
4.	Desmond Scott (18-452)	2009	25.11
5.	Josh Snead (22-483)	2010	21.95
6.	Jamison Crowder (38-814)	2011	21.42

Longest Kickoff Return

1.	DeVon Edwards	100 vs. N.C. State, 2013
2.	DeVon Edwards	99 vs. North Carolina, 2013
3.	Chris Davis	94 vs. Maryland, 2004

Most Punt Returns, Game

Adam Geis	5	VS.	Army	West	Point,	1994

Most Punt Returns, Season

Adam Geis	1994	20

Most Punt Return Yards, Game

. (George Clark	119 vs. Wake Forest, 1944

Most Punt Return Yards, Season

. George Clark	1944	335
----------------	------	-----

Highest Punt Ret. Average, Game (3)

George Clark (3-119) 39.67 vs. Wake Forest, 1944

Highest Punt Return Average, Season (12)

1.	George Clark (17-335)	1944	19.71
2.	Brad Breedlove (12-140)	1990	11.67

Longest Punt Return

. George Clark 95 vs. Wake Forest, 1944

FRESHMAN DEFENSIVE RECORDS

13 vs. Virginia Tech, 2016

13 vs. Miami, 2016

Mos	st Tackles, Game	
1.	Erwin Sampson	20 vs. N.C. State, 1988
<u>2.</u> 3.	Erwin Sampson	19 vs. Clemson, 1988
3.	Mike Junkin	18 vs. N.C. State, 1983
	Erwin Sampson	18 vs. The Citadel, 1988
5.	Erwin Sampson	17 vs. Wake Forest, 1988
	Darrell Spells	17 vs. Army West Point, 1989
7.	Erwin Sampson	16 vs. Tennessee, 1988
	Darrell Spells	16 vs. Tennessee, 1989
	Todd DeLamielleure	16 vs. Georgia Tech, 1998
	Joe Giles-Harris	16 vs. North Carolina, 2016
11.	Michael Tauiliili	15 vs. Wake Forest, 2005
	Joe Giles-Harris	15 vs. Wake Forest, 2016
	Shaka Heyward	15 vs. North Carolina, 2019
14.	Erwin Sampson	14 vs. North Carolina, 1988
	Billy Granville	14 vs. Clemson, 1993
	Michael Tauiliili	14 vs. North Carolina, 2005
	Kyler Brown	14 vs. Georgia Tech, 2012
18.	Erwin Sampson	13 vs. Maryland, 1988
	Billy Granville	13 vs. North Carolina, 1993
	Todd DeLamielleure	13 vs. Wake Forest, 1998
	Michael Tauiliili	13 vs. Florida State, 2005
	Dwayne Norman	13 vs. Florida State, 2012

Most Tackles, Season

Joe Giles-Harris

Joe Giles-Harris

1.	Erwin Sampson	1988	150
2.	Carl McGee	1975	113
3.	Joe Giles-Harris	2016	107
4.	Michael Tauiliili	2005	92
4. 5. 6.	Ryan Fowler	2000	87
6.	Todd DeLamielleure	1998	75
7.	Jim Scharrer	2001	69
8.	Darrell Spells	1989	68
	Shaka Heyward	2019	68
10.	DeVon Edwards	2013	64
11.	Kelby Brown	2010	63
	Deondre Singleton	2013	63
13.	Ross Cockrell	2010	60
	Dwayne Norman	2012	60
15.	Brendan Dewan	2002	59
	Leonard Johnson	2018	59
17.	Mike Junkin	1983	58
	Tinashe Bere	2015	58
19.	Duane Marks	1990	56
20.	Billy Granville	1993	54

Most Tackles, Playing Debut

1.	Brendan Dewan	12 vs. East Carolina, 2002
2.	Todd DeLamielleure	10 vs. Western Carolina, 1998
	Jim Scharrer	10 vs. Florida State, 2001

Most Tackles For Loss, Game

1.	lodd DeLamielleure	4.0 vs. Wake Forest, 1998
	Chris Rumph II	4.0 vs. Georgia Tech, 2018
3.	Chris Combs	3.0 vs. Wake Forest, 1996
	Ryan Fowler	3.0 vs. Florida State, 2000
	Ryan Fowler	3.0 vs. Maryland, 2000
	Jim Scharrer	3.0 vs. North Carolina, 2001
	Brendan Dewan	3.0 vs. East Carolina, 2003
	Michael Tauiliili	3.0 vs. North Carolina, 2005
	Tinashe Bere	3.0 vs. Virginia, 2015

Most Tackles For Loss, Season

1.	Ryan Fowler	2000	13.0
2.	Travis Pearson	1990	12.0
3.	Chris Combs	1996	11.0
4.	Michael Tauiliili	2005	10.0
5.	Joe Giles-Harris	2016	9.5
6.	Todd DeLamielleure	1998	8.0
	Vince Oghobaase	2006	8.0
	Chris Rumph II	2018	8.0
9.	Victor Dimukeje	2017	7.5
10.	Jim Scharrer	2001	7.0
11.	Brendan Dewan	2002	6.5
	Wesley Oglesby	2007	6.5
	Shaka Hevward	2019	6.5

Most Sacks, Game

Travis Pearson	2.0 vs. Maryland, 1990
Chris Combs	2.0 vs. Georgia Tech, 1996
Chris Combs	2.0 vs. N.C. State, 1996
Chris Combs	2.0 vs. Wake Forest, 1996
Todd DeLamielleure	2.0 vs. Wake Forest, 1998
Ryan Fowler	2.0 vs. Florida State, 2000

Most Sacks, Season

<u>I. </u>	CHIS COMDS	1996	0.0
2.	Ryan Fowler	2000	7.0

Most QB Pressures, Game

1.	Wesley Oglesby	4 vs. Northwestern, 2007
2.	Kelby Brown	3 vs. Navy, 2010

Most QB Pressures, Season

<u>1. </u>	Todd DeLamielleure	1998	11
2.	Wesley Oglesby	2007	7
3.	Chris Combs	1996	6
4.	Kelby Brown	2010	5
	Ben Humphrevs	2015	5

Most Interceptions, Game

1.	John Talley	2 vs. Clemson, 2007
	Ross Cockrell	2 vs. Virginia, 2010
	DeVon Edwards	2 vs. N.C. State, 2013
	Breon Borders	2 vs. Florida State, 2013

Most Interceptions, Season

1.	Breon Borders	2013	4
2.	Wyatt Smith	1988	3
	Ross Cockrell	2010	3

Most Pass Breakups, Game

1.	Fonda Williams	4 vs. N.C. State, 1985
2.	Quinton McCracken	3 vs. Maryland, 1988
	Bryon Fields Jr.	3 vs. Virginia Tech, 2013

Most Pass Breakups, Season

 Wyatt Smith 	1900	13
2. Fonda William	s 1985	11

Most Total Passes Defended, Game (INT-PBU)

1.	Fonda Williams (0-4)	4 vs. N	.C.	State,	1985

Most Total Passes Defended, Season (INT-PBU)

1	Wyatt Smith (3-13)	1988	16
2.	Fonda Williams (1-11)	1985	12
	Breon Borders (4-8)	2013	12
4.	Ross Cockrell (3-7)	2010	10

Most Caused Fumbles, Season

1	Michael	Tauiliili	2005	3
ı.	MILLIIGEI	Iduilliii	2003	J

Most Fumble Recoveries, Game

 Dwayne Norman 	2 vs. Florida State, 2012
-----------------------------------	---------------------------

Most Fumble Recoveries, Season

. 1	elby Brown	2010	4
-----	------------	------	---

TEAM SINGLE-GAME RECORDS

Most Offensive Plays

104 vs. Northwestern, 2017

Most Offensive Yards

1.	728 vs. Davidson, 1941
2.	706 vs. Wake Forest, 1982
3.	661 vs. Texas A&M, 2013
4.	656 vs. North Carolina, 1989
5.	655 vs. N.C. Central, 2015
6.	653 vs. Western Carolina, 1990
7.	645 vs. Syracuse, 2020
8.	629 vs. North Carolina, 2018
9.	621 vs. Virginia, 1982
10.	619 vs. Pittsburgh, 2018

Highest Yards Per Play Average

1. 9.39 (54-507) vs. Richmond, 1944

Most Total First Downs

1. 38 vs. Georgia Tech, 1987

Most First Downs By Rush

25 vs. Virginia, 1957

Most First Downs By Pass

23 vs. N.C. State, 1987
 23 vs. Georgia Tech, 1997

Most First Downs By Penalty

1. 10 vs. Northwestern, 2021
 2. 9 vs. North Carolina A&T, 2019

Most Pass Attempts

1. 63 vs. Wake Forest, 1980 63 vs. Stanford, 2012

Most Pass Completions

 1.
 43 vs. Boston College, 2011

 2.
 42 vs. Stanford, 2012

 3.
 41 vs. Georgia Tech, 1997

Most Passing Yards

1.	489 vs. Georgia Tech, 1997
2.	482 vs. Wake Forest, 1980
3.	479 vs. North Carolina, 1989
4.	475 vs. Wake Forest, 1988
5.	459 vs. N.C. State, 2009

Highest Pass Completion Pct. (15 att.)

1. .938 (15-16) vs. Georgia Tech, 1960

Highest Yards Per Completion Avg. (15 att.)

1. 21.58 (19-410) vs. The Citadel, 1988

Most Rushing Attempts

. 84 vs. N.C. State, 1956

Most Rushing Yards

1.	614 vs. Davidson, 1941
2.	521 vs. N.C. State, 1943
3.	448 vs. Davidson, 1940
4.	445 vs. South Carolina, 1935
5.	444 vs. Richmond, 1943

Highest Yards Per Rushing Attempt Average

1. 9.48 (29-275) vs. Wake Forest, 1945

Most Passing Touchdowns

1. 6 vs. Georgia Tech, 1987

Most Rushing Touchdowns

I. 11 vs. N.C. State, 1943

Most PATs

1. 9 vs. N.C. State, 1943

Most PAT Attempts

1. 11 vs. N.C. State, 1943

Most Field Goals

6 vs. Clemson, 1976

Most Field Goal Attempts

7 vs. Clemson, 1976 7 vs. N.C. State, 1994

Most Pass Interceptions Thrown

1. 7 vs. Navy, 1954 7 vs. Maryland, 1998

Most Fumbles

1. 9 vs. N.C. State, 1986

Most Fumbles Lost

1. 6 vs. SMU, 1956 6 vs. Clemson, 1965 6 vs. Clemson, 1968 6 vs. N.C. State, 1986

Most Penalties

20 vs. Clemson, 1969

Most Penalty Yards

1. 201 vs. Clemson, 1969

Most Punts

1. 21 vs. Pittsburgh, 1938

Most Punting Yards

1. 788 vs. Pittsburgh, 1938

Most Punt Returns

1. 10 vs. Colgate, 1938 10 vs. Georgia Tech, 1938

Most Punt Return Yards

1. 194 vs. Richmond, 1946

Highest Punt Return Average

I. 27.71 (7-194) vs. Richmond, 1946

Most Kickoff Returns

1. 10 vs. Georgia Tech, 1966 10 vs. Notre Dame, 1966

Most Kickoff Return Yards

MOST KICKOTT KETURN YARDS I. 276 vs. N.C. State, 1992

Highest Kickoff Return Average

. 57.67 (3-173) vs. Wake Forest, 1999

Fewest Total Yards Allowed

1. -6 (-49 r, 43 p) vs. N.C. State, 1943 -6 (-16 r, 10 p) vs. South Carolina, 1945

Fewest Rushing Attempts Allowed

1. 13 vs. Richmond, 1944

Fewest Rushing Yards Allowed

-49 vs. N.C. State, 1943

Fewest Pass Completions Allowed

1. O, many times; last vs. Ga. Tech, 1977

Fewest Passing Yards Allowed

-1 vs. Wake Forest, 1973

Most Interceptions

1. 8 vs. North Carolina, 1933

Most Interception Return Yards

158 vs. Clemson, 1980

Most Fumbles Recovered

8 vs. Wake Forest, 1956

Most Points, Game

1.	96 vs. Furman, 1891
2.	76 vs. Bogue Field, 1945
3.	75 vs. N.C. State, 1943
4.	72 vs. Richmond, 1927
5.	70 vs. Tennessee, 1893
6.	68 vs. Wofford, 1921
	68 vs. Guilford, 1923

Most Points, Quarter

1.	34 vs. Wake Forest, 1937
	34 vs. Wake Forest, 1999
3.	32 vs. Pennsylvania, 1954
4.	30 vs. FIU, 2012
5.	28 vs. Wake Forest, 1941
	28 vs. Virginia, 1961
	28 vs. Wake Forest, 2001
	28 vs. N.C. Central, 2016

Most Points, Half

1.	49 vs. N.C. Central, 2016
2.	47 vs. N.C. Central, 2017
3.	46 vs. Bogue Field, 1945
	46 vs. Richmond, 1949
5.	45 vs. Pennsylvania,1954
6.	43 vs. N.C. State, 1952
7.	41 vs. N.C. State, 1943
	41 vs. Wake Forest, 1999

Most Points Allowed, Game

1.	70 by Florida State, 1995
2.	66 by North Carolina, 2015
3.	64 by Notre Dame, 1966
	64 by Navy, 1996
5.	63 by Florida State, 2000
6.	62 by Florida State, 1998
	62 by Louisville, 2021
8.	59 seven times; last
	by Wake Forest, 2018

Most Points Allowed, Quarter

1.	35 by North Carolina, 2000
2.	32 by Florida State, 1994
3.	31 by Florida State, 2001
4.	29 by Maryland, 1982
5.	28, nine times
	last by Florida State, 2020

Most Points Allowed, Half

1.	54 by Florida State, 1995
2.	52 by North Carolina, 2000
3.	49 by N.C. State, 2001
4.	45 by Alabama, 2010
5.	44 by Florida State, 1999

SCORING SUPERLATIVES

Duke

Most Points, Loss

1.	55 vs. Pittsburgh (58), 2013
<u>1.</u> 2.	48 vs. Wake Forest (54), 2010
	48 vs. Texas A&M (52), 2013
4.	45 vs. N.C. State (47), 1987
	45 vs. Miami (52), 2012
	45 vs. Pittsburgh (54), 2018
7.	44 vs. North Carolina (45), 2006
8.	43 vs. Navy (46), 2007
9.	40 vs. North Carolina (41), 1994

Most Points, Loss, Home

1.	55 vs. Pittsburgh (58), 2013
2.	45 vs. N.C. State (47), 1987
	45 vs. Miami (52), 2012
4.	44 vs. North Carolina (45), 2006
5.	40 vs. North Carolina (41), 1994

Most Points, Loss, Away

1.	48 vs. Wake Forest (54), 2010
2.	45 vs. Pittsburgh (54), 2018
3.	43 vs. Navy (46), 2007
4.	38 vs. North Carolina (39), 1976
	38 vs. Rutgers (39), 1993

Fewest Points, Win

1.	3 vs. Wake Forest (0), 1922
	3 vs. Wake Forest (0), 1978
3.	6 twelve times;
	last vs. Army West Point, 1964

Fewest Points, Win, Home

1. 3 vs. Wake Forest (0), 1978 2. 6, seven times, last vs. NC, 1961

Fewest Points, Win, Away

6 vs. North Carolina (4), 1891 6 vs. Elon (0), 1925 6 vs. Wofford (0), 1925 6 vs. Washington & Lee (0), 1931 6 vs. Army West Point (0), 1964

Opponent Most Points, Loss

1.	48 by Virginia (55), 2010
	48 by Pittsburgh ^{20T} (51), 2014
3.	41 by Indiana (44), 2015
4.	38 by South Carolina (42), 1970
5.	36 by Wake Forest (38), 1986
6.	35 by Wake Forest (52), 1989
	35 by Wake Forest (48), 1999
	35 by North Carolina (42) 2018

Most Points, Loss, Home

MOSE	i dilita, Edaa, Hollic
1.	48 by Pittsburgh ^{20T} (51), 2014
2.	36 by Wake Forest (38), 1986
3.	35 by Wake Forest (48), 1999
	35 by North Carolina (38), 2022
5.	34 by Virginia (38), 1988

Most Points, Loss, Away

1.	48 by Virginia (55), 2010
2.	38 by South Carolina (42), 1970
3.	35 by Wake Forest (52), 1989
	35 by North Carolina (42), 2018

Fewest Points, Win

1. 3 by Clemson (2), 1965 3 by Clemson (0), 1971 3. 6, nine times, last by Clemson (0), 1959

Fewest Points, Win, Home

3 by Clemson (2), 1965

Fewest Points, Win, Away

1. 6, nine times, last by Clemson (0), 1959

ANNUAL LEADERS

	ing Yards							ning Yards						Receptions	_			
Year	Name Frie Tinton (Cr.)	Cmp	Att		TD_	Yards	Year 1938	Name Robert O'Mara (Sr.)	Att	Yds	TD	Avg	Year	Name	Rec 7	Yds	TD	Avg
1938 1939	Eric Tipton (Sr.) Wes McAfee (Jr.)	22	51 46	0		269 306	1938	George McAfee (Sr.)	162 96	703 596	-	4.34 6.21	1938 1939	James Marion (Sr.) George McAfee (Sr.)	10	62 229		8.86 22.90
1940	Frank Swiger (Sr.)	22	38	0		357	1940	Jasper Davis (Sr.)	90	591	-	6.57	1940	Steve Lach (Jr.)	26	335	-	12.89
1941	Tom Davis (So.)	37	74	0		506	1941	Tom Davis (So.)	108	569	-	5.27	1941	Steve Lach (Sr.)	22	366	-	16.64
1942	Tom Davis (Jr.)	15	42	0		179	1942	Buddy Luper (Jr.)	101	454	-	4.50	1942	Gordon Carver (So.)	7	152	-	21.71
1943	Buddy Luper (Jr.)	14	36	3		351	1943	Buddy Luper ((Sr.)	76	520	-	6.84	1943	Lamar Blount (Sr.)	6	227	-	37.83
1944	Tom Davis (Sr.)	10	21	3		153	1944	George Clark (Fr.)	89	528	-	6.93	1944	Gordon Carver (Jr.)	13 7	252	-	19.39
1945 1946	George Clark (So.) George Clark (Jr.)	15 13	20 38	6		275 190	1945 1946	George Clark (So.) Leo Long (Sr.)	64 129	530 371	÷	8.28 2.88	1945 1946	Gordon Carver (Sr.) Buddy Mulligan (Jr.)	8	140 156		20.00 19.50
1947	Fred Folger (Jr.)	28	65	9		383	1947	Fred Folger (Jr.)	93	304	-	3.27	1947	Buddy Mulligan (Sr.)	13	176	0	13.54
1948	Fred Folger (Sr.)	27	70	4		457	1948	Jack Mounie (So.)	91	322	3	3.54	1948	Tom Hughes (Jr.)	15	237	2	15.80
1949	Billy Cox (Jr.)	59	118	7		779	1949	Billy Cox (Jr.)	154	489	10	3.18	1949	Tom Hughes (Sr.)	25	329	0	13.16
1950	Billy Cox (Sr.)	108	206	15		1,428	1950	Billy Cox (Sr.)	191	567	3	2.97	1950	Corren Youmans (Sr.)	40	446	1_	11.15
1951	Jerry Barger (Fr.)	31	64	10		366	1951	Charlie Smith (Jr.)	95	493	7	5.19	1951	Howard Pitt (So.)	17	187	0	11.00
1952 1953	Worth Lutz (So.) Jerry Barger (Jr.)	42 21	79 38	2 5		533 353	1952 1953	Red Smith (Jr.) Lloyd Caudle (Sr.)	79 104	414 510	<u>5</u> 	5.24 4.90	1952 1953	Howard Pitt (Jr.) Howard Pitt (Sr.)	20 14	277 189	<u>6</u> 0	13.85 13.50
1954	Jerry Barger (Sr.)	39	67	9		603	1954	Bob Pascal (Jr.)	107	561	9	5.24	1954	Buddy Bass (So.)	10	152	1	15.20
1955	Sonny Jurgensen (Jr.)	37	69	7		536	1955	Bob Pascal (Sr.)	156	750	8	4.81	1955	Sonny Sorrell (Sr.)	12	153	1	12.75
1956	Sonny Jurgensen (Sr.)	28	59	6		371	1956	Hal McElhaney (Jr.)	90	449	1	4.99	1956	Buddy Bass (Sr.)	9	136	1	15.11
1957	Bob Brodhead (Jr.)	30	62	7		392	1957	Wray Carlton (Jr.)	158	833	8	5.27	1957	George Dutrow (Jr.)	10	100	2	10.00
1958	Bob Brodhead (Sr.)	53	111	9		651	1958	Wray Carlton (Sr.)	164	636	6	3.88	1958 1959	Wray Carlton (Sr.)	17	189	2	11.12
1959 1960	George Harris (Sr.) Don Altman (Jr.)	27 80	65 119	5 6		381 635	1959 1960	Joel Arrington (So.) Mark Leggett (So.)	92 92	444	3	4.83 4.83	1960	Joel Arrington (So.) ACC Tee Moorman (Sr.)	13 54	124 476	1 3	9.54 8.82
1961	Walt Rappold (Jr.)	54	96	5		657	1961	Mark Leggett (Jr.)	86	318	1	3.70	1961	Stan Crisson (So.)	20	241	2	12.05
1962	Walt Rappold (Sr.)	57	113	11		696	1962	Mark Leggett (Sr.)	114	478	4	4.19	1962	Stan Crisson (Jr.)	30	307	1	10.23
1963	Scotty Glacken (So.)	101	201	8		1,265	1963	Jay Wilkinson (Sr.)	117	631	7	5.39	1963	ACC Stan Crisson (Sr.)	48	559	7	11.65
1964	ACC Scotty Glacken (Jr.)	104	192	9		1,178	1964	Mike Curtis (Sr.)	121	497	4	4.11	1964	James Scott (Sr.)	29	388	1_	13.38
1965	Todd Orvald (Jr.)	63	105	7		850	1965	Jay Calabrese (So.)	154	658	9	4.27	1965	Chuck Drulis (Sr.)	39	390	2	10.00
1966 1967	Al Woodall (Jr.) Al Woodall (Sr.)	39 79	71 150	9		482 1,019	1966 1967	Jay Calabrese (Jr.) Jay Calabrese (Sr.)	175 136	580 563	10 5	3.31 4.14	1966 1967	Dave Dunaway (Sr.) Jim Dearth (So.)	43 20	614 284	<u>3</u>	14.28 14.20
1968	ACCLeo Hart (So.)	162	301	11		2,238	1968	Phil Asack (So.)	168	690	8	4.11	1968	ACCHenley Carter (Sr.)	65	892	2	13.72
1969	ACCLeo Hart (Jr.)	145	268	9		1,642	1969	Bob Zwirko (So.)	94	504	4	5.36	1969	Marcel Courtillet (Sr.)	45	489	2	10.87
1970	ACCLeo Hart (Sr.)	179	308	12	7	2,236	1970	Steve Jones (So.)	203	854	8	4.21	1970	ACC Wes Chesson (Sr.)	74	1,080	3	14.60
1971	Dennis Satyshur (Sr.)	41	84	8		631	1971	Steve Jones (Jr.)	193	861	6	4.46	1971	Dan Phelan (Sr.)	17	273	0	16.06
1972	Mark Johnson (So.)	30	69	7		380	1972	ACC Steve Jones (Sr.)	287	1,236	6	4.31	1972	Mark Landon (So.)	16	206	1	12.80
1973 1974	Mark Johnson (Jr.) Hal Spears (Jr.)	38 79	91 141	11		497 1,132	1973 1974	Tony Benjamin (Fr.) Art Gore (So.)	114 125	572 627	4	5.02 5.02	1973 1974	Ben Fordham (Jr.) Troy Slade (Jr.)	30 31	438 489	2	14.60 15.77
1975	Bob Corbett (Sr.)	81	131	6		1,063	1975	Tony Benjamin (Jr.)	136	674	6	5.96	1975	Troy Slade (Sr.)	43	654	0	15.21
1976	Mike Dunn (So.)	90	168	11		1,078	1976	Mike Dunn (So.)	176	757	12	4.30	1976	ACCTOM Hall (Jr.)	44	594	1	13.50
1977	Mike Dunn (Jr.)	102	191	9	7	1,239	1977	Stanley Broadie (Fr.)	132	579	5	4.39	1977	Tom Hall (Sr.)	33	418	1	12.67
1978	Mike Dunn (Sr.)	65	144	8		668	1978	Greg Rhett (Jr.)	85	453	5	5.33	1978	Derrick Lewis (So.)	20	365	1	18.25
1979	Stanley Driskell (Sr.)	54	145	11		721	1979	Greg Rhett (Sr.)	121	427	2	3.53	1979	Ron Fredrick (So.)	28	395	3	14.11
1980 1981	Ben Bennett (Fr.) Ben Bennett (So.)	174 110	330 202	25 8		2,050 1,445	1980 1981	Greg Boone (So.) Mike Grayson (So.)	94 179	380 744	1	4.04 4.16	1980 1981	Marvin Brown (Sr.) Cedric Jones (Sr.)	34 42	451 832	10	13.27 19.81
1982	ACC Ben Bennett (Jr.)	236	374	12		3,033	1982	Mike Grayson (Jr.)	136	693	5	5.10	1982	ACC Mark Militello (Jr.)	52	725	2	13.94
1983	Ben Bennett (Sr.)	300	469	12		3,086	1983	Mike Grayson (Sr.)	181	785	8	4.34	1983	ACC Mike Grayson (Sr.)	66	582	2	8.82
1984	Steve Slayden (Fr.)	113	202	9		1,229	1984	Julius Grantham (So.)	110	395	1	3.59	1984	Chuck Herring (Jr.)	37	627	0	16.95
1985	Steve Slayden (So.)	173	294	13		1,937	1985	Tracy Smith (Jr.)	122	455	5	3.73	1985	Doug Green (So.)	51	804	8	15.77
1986	Steve Slayden (Jr.)	183	313	15		1,914	1986	Julius Grantham (Sr.)	158	677	1	4.29	1986	Doug Green (Jr.)	46	608	6	13.23
1987 1988	Steve Slayden (Sr.) ACC Anthony Dilweg (Sr.)	230 287	395 484	16 18		2,924 3,824	1987 1988	Roger Boone (So.) Roger Boone (Jr.)	137 185	550 836	7	4.02 4.52	1987 1988	ACC Roger Boone (So.) ACC Roger Boone (Jr.)	62 73	587 630	2	9.47 8.63
1989	Billy Ray (Jr.)	174	274	14		2,035	1989	Randy Cuthbert (So.)	187	1,023	10	5.47	1989	Clarkston Hines (Sr.)	61	1,149	17	18.84
1990	Dave Brown (Jr.)	129	245	12		1,444	1990	Randy Cuthbert (Jr.)	136	595	4	4.38	1990	Randy Cuthbert (So.)	46	374	1	8.13
1991	Dave Brown (Sr.)	230	437	15	20	2,794	1991	Chris Brown (Sr.)	83	320	0	3.86	1991	Chris Brown (Sr.)	38	302	3	7.95
1992	Spence Fischer (Fr.)	113	197	10		1,505	1992	Randy Cuthbert (Sr.)	227	1,031	6	4.54	1992	Randy Cuthbert (Sr.)	37	345	1	9.32
1993	Spence Fischer (So.)	213	388	14		2,561	1993	David Lowman (Jr.)	110	439	5	3.99	1993	Stanley Dorsey (Sr.)	44	678	4	15.41
1994 1995	Spence Fischer (Jr.) Spence Fischer (Sr.)	204 256	346 438	8 14		2,285 2,668	1994 1995	ACC Robert Baldwin (Sr.) Laymarr Marshall (So.)	276 188	1,187 708	12 13	4.30 3.77	1994 1995	Bill Khayat (Jr.) Marc Wilson (Jr.)	49 47	562 531	2	11.47 11.30
1996	David Green (Jr.)	88	165	3		958	1996	Letavious Wilks (Fr.)	116	554	2	4.78	1996	Corey Thomas (Jr.)	38	527	4	13.87
1997	Bobby Campbell (Fr.)	85	176	10		925	1997	Laymarr Marshall (Sr.)	70	359	3	5.13	1997	Scottie Montgomery (So.)	51	633	4	12.41
1998	Bobby Campbell (So.)	101	206	8		1,199	1998	B.J. Hill (Fr.)	192	798	2	4.16	1998	Scottie Montgomery (Jr.)	60	793	3	13.22
1999	Spencer Romine (Jr.)	123	243	13		1,638	1999	Letavious Wilks (Sr.)	95	334	3	3.52	1999	Scottie Montgomery (Sr.)	51	819	5	16.06
2000 2001	D. Bryant (So.)	129 187	258	10		1,448	2000 2001	Chris Douglas (Fr.) Chris Douglas (So.)	110 218	503	6 7	4.57	2000 2001	Mike Hart (Jr.) Ben Erdeljac (Sr.)	31 42	540	0	17.42 16.29
2002	D. Bryant (Jr.) Adam Smith (So.)	174	384 308	17 9		2,454 2,031	2002	Alex Wade (Jr.)	201	841 979	4	3.86 4.87	2002	Khary Sharpe (So.)	30	684 458	6	15.27
2003	Mike Schneider (Fr.)	97	208	6		1,220	2003	Chris Douglas (Sr.)	236	1,138	6	4.82	2003	Reggie Love (Sr.)	27	290	4	10.74
2004	Mike Schneider (So.)	150	253	7		1,527	2004	Cedric Dargan (Jr.)	125	462	1	3.70	2004	Ben Patrick (So.)	32	311	1	9.72
2005	Zack Asack (Fr.)	90	180	8		966	2005	Justin Boyle (So.)	134	458	9	3.42	2005	Ben Patrick (Jr.)	30	252	0	8.40
2006	Thaddeus Lewis (Fr.)	180	340	16		2,134	2006	Re'quan Boyette (So.)	87	388	2	4.46	2006	Jomar Wright (Jr.)	40	561	2	14.03
2007	Thaddeus Lewis (So.)	190	360	10		2,430	2007	Re'quan Boyette (Jr.)	104	432	2	4.15	2007	Jomar Wright (Sr.)	56	599	5	10.70
2008 2009	Thaddeus Lewis (Jr.) ACC Thaddeus Lewis (Sr.)	224 274	361 449	6 8		2,171 3,330	2008 2009	Jay Hollingsworth (Fr.) Desmond Scott (Fr.)	108 70	399 262	1	3.69	2008 2009	Eron Riley (Sr.) ACC Donovan Varner (So.)	61 65	693 1,047	<u>8</u> 8	11.36 16.11
2010	Sean Renfree (So.)	285	464	17		3,131	2010	Desmond Scott (So.)	120	530	3	4.42	2010	ACC Conner Vernon (So.)	73	973	4	13.33
2011	Sean Renfree (Jr.)	282	434	11		2,891	2011	Juwan Thompson (So.)	110	472	7	4.29	2011	Conner Vernon (Jr.)	70	956	6	13.66
2012	Sean Renfree (Sr.)	297	441	10	19	3,113	2012	Jela Duncan (Fr.)	109	553	4	5.07	2012	Conner Vernon (Sr.)	85	1,074	8	12.64
2013	Anthony Boone (Jr.)	206	322	13	13	2,260	2013	Josh Snead (Jr.)	107	651	2	6.08	2013	Jamison Crowder (Jr.)	108	1,360	8	12.59
2014	Anthony Boone (Sr.)	255	453	8		2,700	2014	Shaquille Powell (Jr.)	134	618	2	4.61	2014	Jamison Crowder (Sr.)	85	1,044	6	12.28
2015	Thomas Sirk (Jr.)	241	427	8		2,625	2015	Thomas Sirk (Jr.)	163	803	8	4.93	2015	Max McCafrey (Sr.)	52	643	5	12.37
2016 2017	Daniel Jones (Fr.) Daniel Jones (So.)	270 257	430 453	9		2,836 2,691	2016 2017	Shaun Wilson (Jr.) Shaun Wilson (Sr.)	151 162	623 818	6	<u>4.13</u> 5.05	2016 2017	T.J. Rahming (So.) T.J. Rahming (Jr.)	70 65	742 795	2	10.60
2018	Daniel Jones (Jr.)	237	392	9		2,674	2018	Deon Jackson (So.)	161	847	7	5.26	2018	T.J. Rahming (Sr.)	75	811	8	10.81
2019	Quentin Harris (Sr.)	209	357	11		2,078	2019	Deon Jackson (Jr.)	172	641	6	3.73	2019	Noah Gray (Jr.)	51	392	3	7.69
2020	Chase Brice (Jr.)	193	352	15		2,170	2020	Mataeo Durant (Jr.)	120	817	8	6.80	2020	Jalon Calhoun (So.)	39	349	2	8.95
2021	Gunnar Holmberg (Gr.)	217	324	8		2,358	2021	Mataeo Durant (Sr.)	255	1,241	9	4.87	2021	Jake Bobo (Sr.)	74	794	1_4	10.73
2022	Riley Leonard (So.)	250	392	6	20	2,967	2022	Riley Leonard (So.)	124	699	13	5.63	2022	Jalon Calhoun (Sr.)	62	873	4	14.08

Year	iving Yards Name	Rec	Yds	TD	Av
1938	James Marion (Sr.)	7	62	-	8.8
939	George McAfee (Sr.) Steve Lach (Jr.)	10 26	229 335	-	22.9 12.8
941	Steve Lach (Sr.)	22	366	-	16.6
942	Gordon Carver (So.)	7	152	-	21.7
943	Lamar Blount (Sr.)	6	227	-	37.8
944	Gordon Carver (Jr.)	13	252	-	19.3
945	Gordon Carver (Sr.)	7	140	-	20.0
946 947	Buddy Mulligan (Jr.)	8	156	-	19.5
947	Buddy Mulligan (Sr.) Tom Hughes (Jr.)	13 15	176 237	2	13.5 15.8
949	Tom Hughes (Sr.)	25	329	0	13.1
950	Corren Youmans (Sr.)	40	446	1	11.1
951	Blaine Earon (Sr.)	11	193	2	17.5
952	Howard Pitt (Jr.)	20	277	6	13.8
953	Howard Pitt (Sr.)	14	189	0	13.5
954	Ed Post (Jr.)	8	203	2	25.3
955 956	Bernie Blaney (Jr.) Buddy Bass (Sr.)	<u>8</u> 9	169 136	<u>3</u>	21.1 15.
957	Wray Carlton (Jr.)	8	174	2	21.7
958	Wray Carlton (Sr.)	17	189	2	11.1
959	Joel Arrington (So.)	13	124	1	9.5
960	ACC Tee Moorman (Sr.)	54	476	3	8.8
961	Stan Crisson (So.)	20	241	2	12.0
962	Stan Crisson (Jr.)	30	307	1_	10.2
963	ACC Stan Crisson (Sr.)	48	559	7	11.6
964 965	James Scott (Sr.)	29	388 393	1 5	13.3
965 966	Dave Dunaway (Jr.) ACC Dave Dunaway (Sr.)	21 43	614	3	18.7
967	Jim Dearth (So.)	20	284	0	14.2
968	ACCHenley Carter (Sr.)	65	892	2	13.7
969	Wes Chesson (Jr.)	43	525	3	12.2
970	ACCWes Chesson (Sr.)	74	1,080	3	14.6
971	Dan Phelan (Sr.)	17	273	0	16.0
972	Mark Landon (So.)	16	206	1_	12.8
973	Ben Fordham (Jr.)	30	438	0	14.6
974 975	Troy Slade (Jr.) ACC Troy Slade (Sr.)	31 43	489 654	0	15.7 15.2
976	ACCTom Hall (Jr.)	44	594	1	13.5
977	Tom Hall (Sr.)	33	418	1	12.6
978	Derrick Lewis (So.)	20	365	1	18.2
979	Ron Fredrick (So.)	28	395	3	14.
980	Marvin Brown (Sr.)	34	451	1	13.2
981	ACC Cedric Jones (Sr.)	42	832	10	19.8
982	ACC Chris Castor (Sr.)	46	952	13	20.7
983 984	Mark Militello (Sr.) Chuck Herring (Jr.)	63 37	682 627	0	10.8
985	ACC Doug Green (So.)	51	804	8	15.7
986	Doug Green (Jr.)	46	608	6	13.2
987	ACC Clarkston Hines (So.)	57	1,093	11	19.1
988	ACC Clarkston Hines (Jr.)	68	1,067	10	15.6
989	ACC Clarkston Hines (Sr.)	61	1,149	17	18.8
990	Marc Mays (Jr.)	35	457	2	13.0
991	Walter Jones (Sr.)	31	518	6	16.7
992 993	Brad Breedlove (Jr.) Stanley Dorsey (Sr.)	29 44	479 678	<u>2</u> 4	16.5 15.4
994	Bill Khayat (Jr.)	49	562	2	11.4
995	Marc Wilson (Jr.)	47	531	2	11.3
996	Corey Thomas (Jr.)	38	527	4	13.8
997	Corey Thomas (Sr.)	45	707	7	15.7
998	Scottie Montgomery (Jr.)	60	793	3	13.2
999	Scottie Montgomery (Sr.)	51	819	5	16.0
2000	Mike Hart (Jr.)	31	540	0	17.4
2001	Ben Erdeljac (Sr.) Khary Sharpe (So.)	42 30	684 458	1 6	16.2 15.2
2003	Reggie Love (Sr.)	27	290	4	10.7
2004	Jomar Wright (Fr.)	18	323	1	17.9
2005	Ben Patrick (Jr.)	30	252	0	8.4
2006	Eron Riley (So.)	32	643	3	20.0
2007	Eron Riley (Jr.)	40	830	9	20.7
2008	Eron Riley (Sr.)	61	693	8	11.3
2009	Donovan Varner (So.)	65	1,047	8	16.
2010 2011	Conner Vernon (So.) Conner Vernon (Jr.)	73 70	973 956	6	13.3
2012	Jamison Crowder (So.)	76	1,074	8	14.1
	Conner Vernon (Sr.)	85	1,074	8	12.6
2013	Jamison Crowder (Jr.)	108	1,360	8	12.5
2014	Jamison Crowder (Sr.)	85	1,044	6	12.2
2015	Max McCafrey (Sr.)	52	643	5	12.3
2016	T.J. Rahming (So.)	70	742	1	10.6
2017	T.J. Rahming (Jr.)	65	795	2	12.2
2018	T.J. Rahming (Sr.)	75	811	8	10.8
2019	Jalon Calhoun (Fr.)	46	420	41	9.1
2020 2021	Jake Bobo (Jr.) Jake Bobo (Sr.)	32	358 794	1	11.1
	Jake DUUU (31.)	74	794	1	10./

Total	Offensive Yards			
Year	Name	Rush	Pass	Total
1938	Robert O'Mara (Sr.)	703	0	703
1939	George McAfee (Sr.)	596	138	734
1940	Frank Swiger (Sr.)	256	357	613
1941	Tom Davis (So.)	569	506	1,075
1942	Tom Davis (Jr.)	417	179	596
1943	Buddy Luper (Jr.)	520	351	871
1944	George Clark (Fr.)	528	137	665
1945 1946	George Clark (So.)	530 190	275 190	805 380
1946	George Clark (Jr.) Fred Folger (Jr.)	304	383	687
1948	Fred Folger (Sr.)	232	457	689
1949	Billy Cox (Jr.)	489	779	1,268
1950	Billy Cox (Sr.)	567	1,428	1,995
1951	Jerry Barger (Fr.)	247	366	613
1952	Worth Lutz (So.)	269	533	802
1953	Lloyd Caudle (Sr.)	510	0	510
1954	Jerry Barger (Sr.)	100	603	703
1955	ACC Bob Pascal (Sr.)	750	54	804
1956	Hal McElhaney (Jr.)	449	0	449
1957	Wray Carlton (Jr.)	833	0	833
1958	Bob Brodhead (Sr.)	39	651	690
1959	Joel Arrington (So.)	444	0	444
1960	Don Altman (Jr.)	0	635	635
1961	Gilroy Garner (Jr.)	41	549	590
1962	Walter Rappold (Sr.)	64	696	760
1963	Scotty Glacken (So.)	85	1,265	1,350
1964	Scotty Glacken (Jr.)	31	1,178	1,209
1965	Todd Orvald (Jr.)	36	850	886
1966	Jay Calabrese (Jr.)	580	1 010	580
1967 1968	Al Woodall (Sr.) ACCLeo Hart (So.)	169 102	1,019 2,238	1,188 2,340
1969	ACCLeo Hart (Jr.)	-30	1,642	1612
1970	ACCLeo Hart (Sr.)	79	2,236	2,315
1971	Steve Jones (Jr.)	861	44	905
1972	Steve Jones (Sr.)	1,236	0	1,236
1973	Mark Johnson (Jr.)	253	497	750
1974	Hal Spears (Jr.)	107	1,132	1,239
1975	Bob Corbett (Sr.)	50	1,063	1,113
1976	ACC Mike Dunn (So.)	757	1,078	1,835
1977	Mike Dunn (Jr.)	576	1,239	1,815
1978	Mike Dunn (Sr.)	193	668	861
1979	Stanley Driskell (Sr.)	190	721	911
1980	Ben Bennett (Fr.)	-210	2,050	1,840
1981	Ben Bennett (So.)	-59	1,445	1,386
1982	ACC Ben Bennett (Jr.)	-148	3,033	2,885
1983	ACC Ben Bennett (Sr.)	-136	3,086	2,950
1984	Steve Slayden (Fr.)	-78	1,229	1,151
1985	Steve Slayden (So.)	82	1,937	2,019
1986	Steve Slayden (Jr.)	77	1,914	1,991
1987	ACC Steve Slayden (Sr.)	44	2,924	2,968
1988	Acc Anthony Dilweg (Sr.)	-111	3,824	3,713
1989 1990	Billy Ray (Jr.)	115 123	2,035	2,150
	Dave Brown (Jr.) ACC Dave Brown (Sr.)	<u>123</u> 57	1,444 2,794	1,567 2,851
1991 1992	Spence Fischer (Fr.)	-58	1,505	1,447
1993	Spence Fischer (So.)	17	2,561	2,578
1994	Spence Fischer (Jr.)	26	2,285	2,311
1995	Spence Fischer (Sr.)	104	2,668	2,772
1996	Matt Rader (So.)	-6	905	899
1997	Bobby Campbell (Fr.)	82	925	1,007
1998	Bobby Campbell (So.)	61	1,199	1,260
1999	Spencer Romine (Jr.)	-97	1,638	1,541
2000	D. Bryant (So.)	-96	1,448	1,352
2001	D. Bryant (Jr.)	15	2,454	2,469
2002	Adam Smith (So.)	-119	2,031	1,912
2003	Mike Schneider (Fr.)	181	1,220	1,401
2004	Mike Schneider (So.)	-59	1,527	1,468
2005	Zack Asack (Fr.)	95	966	1,061
2006	Thaddeus Lewis (Fr.)	-74	2,134	2,060
2007	Thaddeus Lewis (So.)	-148	2,430	2,282
2008	Thaddeus Lewis (Jr.)	96	2,171	2,267
2009	Thaddeus Lewis (Sr.)	48	3,330	3,378
2010	Sean Renfree (So.)	-47	3,131	3,084
2011	Sean Renfree (Jr.)	-58	2,891	2,833
2012	Sean Renfree (Sr.)	-50 214	3,113	3,063
2013	Anthony Boone (Jr.)	214	2,260	2,474
2014	Anthony Boone (Sr.)	375	2,700	3,075
2015	Thomas Sirk (Jr.) Daniel Jones (Fr.)	803 486	2,625	3,428
2016 2017	Daniel Jones (So.)	518	2,836 2,691	3,322
2017	Daniel Jones (Jr.)	319	2,674	3,209 2,993
2019	Quentin Harris (Sr.)	510	2,078	2,588
2020	Chase Brice (Jr.)	93	2,170	2,263
2021	Gunnar Holmberg (Gr.)	167	2,358	2,525
2022	Riley Leonard (So.)	699	2,967	3,666
	,			.,

	All-F Year	Purpose Yards Name	Rush	Rec	PR	KOR	Total
1990							*703
1940							*1,357
1942 Buddy Luper (Jr.) 520 0 221 70 1943 Buddy Luper (Jr.) 520 0 221 70 1944 George Clark (Fr.) 528 0 335 296 1,15 1945 George Clark (So.) 530 7 34 132 70 1946 George Clark (Jr.) 190 0 269 164 62 1947 Fred Folger (Jr.) 304 0 296 105 *87 1948 Fred Folger (Jr.) 304 0 296 105 *87 1948 Fred Folger (Jr.) 304 0 296 105 *87 1949 Ton Powers (Jr.) 151 90 205 818 *66 1950 Tom Powers (Jr.) 151 90 205 818 *66 1950 Tom Powers (Jr.) 192 443 41 100 *79 1951 Jack Kistler (So.) 485 6 0 176 66 1952 Charlie Smith (Sr.) 380 139 0 18 53 1953 Lloyd Caudle (Sr.) 510 94 0 76 *69 1954 Bob Pascal (Jr.) 561 58 33 49 71 1955 Bob Pascal (Sr.) 750 124 59 87 1,02 1956 Hal McElhaney (Sr.) 449 36 0 39 *85 1957 Wray Carlton (Jr.) 636 189 43 332 *1,22 1958 Wray Carlton (Jr.) 636 189 43 332 *1,22 1959 Joel Arrington (So.) 444 124 771 158 79 1961 Jay Wilkinson (Jr.) 279 65 259 219 82 1962 Jay Wilkinson (Jr.) 279 65 259 219 82 1963 Jay Wilkinson (Jr.) 35 42 95 458 *71 1965 Jay Calabrese (So.) 658 45 0 0 0 79 1966 Andy Beath (Jr.) 0 67 169 47 *71 1967 Frank Ryan (Sr.) 525 127 0 99 7.0 1970 Wes Chesson (So.) 504 20 62 407 *99 1971 Stade (So.) 150 794 0 90 1,0 1971 Stade (So.) 150 794 0 90 1,0 1972 Steve Jones (Sr.) 1,236 18 0 149 1,40 1973 Tony Slade (So.) 160 191 40 119 179 1976 Art Gore (Sr.) 308 31 300 0 0 1,6 1977 Stanle (Sr.) 0 654 283 618 1,5 1978 Art Gore (Sr.) 0 67 67 0 0 0 1,6 1998 Roger Boone (Sr.) 30 30 30 30 30 1999 Bond Dawirko (So.) 40 30 30 30 30 1999 Rod Charle							
1943 Buddy Luper (Jr.) 520 0 221 70 8 1944 George Clark (Fr.) 528 0 335 296 1,1 1945 George Clark (Go.) 530 7 34 132 70 1946 George Clark (Go.) 530 7 34 132 70 1946 Fred Folger (Jr.) 304 0 296 105 *87 1948 Fred Folger (Jr.) 304 0 296 105 *87 1948 Fred Folger (Jr.) 304 0 296 105 *87 1949 Tom Powers (Jr.) 151 90 205 188 *66 1950 Tom Powers (Jr.) 151 90 205 188 *66 1950 Tom Powers (Jr.) 192 443 41 00 *79 1951 Jack Kistler (So.) 485 6 0 176 66 1952 Charlie Smith (Sr.) 380 139 0 18 53 1953 Lloyd Caudle (Sr.) 510 94 0 76 *69 1954 Bob Pascal (Jr.) 561 58 33 49 77 1955 Bob Pascal (Jr.) 561 58 33 49 77 1955 Bob Pascal (Sr.) 750 124 59 87 105 1956 Hall McElhaney (Sr.) 449 36 0 39 *58 1957 Wray Cartton (Jr.) 636 189 43 332 *1,22 1959 Joel Arrington (So.) 444 124 71 158 79 1960 Mark Leggett (So.) 444 124 71 158 79 1961 Jay Wilkinson (Sr.) 631 256 74 260 1,33 1963 Jay Wilkinson (Jr.) 279 65 259 219 82 1963 Jay Wilkinson (Sr.) 631 256 74 260 1,35 1964 John Gutekunst (Jr.) 35 42 95 448 *71 1966 Andy Beath (Jr.) 0 67 169 447 *77 1967 Frank Ryan (Sr.) 525 127 0 99 77 1968 Wes Chesson (So.) 150 794 0 0 0 1,6 1971 Ernie Jackson (Sr.) 630 130 10 0 0 1,6 1971 Ernie Jackson (Sr.) 630 137 64 0 0 0 1,6 1971 Tory Slade (So.) 16 19 440 61 1,2 1973 Troy Slade (So.) 16 19 440 61 1,2 1973 Troy Slade (So.) 16 19 440 61 1,2 1974 Troy Slade (So.) 47 489 298 528 1,5 1976 Art Gore (Sr.) 742 26 0 563 1,3 1977 Slade (So.) 49 362 0 542 1,9 1978 Greg Rhett (Jr.) 412 53 0 85 55							
1944 George Clark (Fr.) 528 0 335 296 1,15 1945 George Clark (Fr.) 528 0 335 296 1,15 1946 George Clark (Jr.) 190 0 269 164 62 1947 Fred Folger (Jr.) 304 0 296 105 87 1948 Fred Folger (Sr.) 232 0 115 59 85 1948 Fred Folger (Sr.) 232 0 115 59 85 1949 Tom Powers (Jr.) 151 90 205 188 866 1950 Tom Powers (Jr.) 190 243 41 100 79 1951 Jack Kitter (So.) 485 6 0 176 66 1952 Charlie Smith (Sr.) 380 139 0 18 53 1953 Lloyd Caudle (Sr.) 510 94 0 76 86 1954 Bob Pascal (Jr.) 561 58 33 49 77 1955 Bob Pascal (Sr.) 750 124 59 87 1,02 1956 Hal McElhaney (Sr.) 449 36 0 379 81 1958 Wray Cartton (Jr.) 633 174 27 122 1958 Wray Cartton (Sr.) 636 189 43 332 *1,22 1958 Wray Cartton (So.) 444 124 771 158 79 1960 Mark Leggett (So.) 444 124 771 158 79 1960 Mark Leggett (So.) 444 124 771 158 79 1961 Jay Wilkinson (So.) 0 210 328 72 61 1962 Jay Wilkinson (Sr.) 631 256 174 260 1,3 1963 Jay Wilkinson (Sr.) 631 256 174 260 1,3 1964 John Gutekunst (Jr.) 35 42 95 458 *71 1967 Frank Ryan (Sr.) 525 127 0 99 77 1968 Wes Chesson (So.) 504 20 62 407 99 1970 Wes Chesson (So.) 504 20 62 407 99 1971 Ernie Jackson (Sr.) 360 21 175 356 91 1972 Steve Jones (Sr.) 1,236 18 0 149 149 1973 Troy Slade (Sr.) 16 191 440 611 1,22 1974 Troy Slade (Sr.) 0 654 283 618 1,2 1977 Troy Slade (Sr.) 0 654 283 618 1,2 1977 Stanley Broadie (Fr.) 579 84 0 16 1,2 1978 Roper Boone (Jr.) 412 53 0 85 2,5 1979 Sanley Monk (So.) 413 79 0 455 1,0 1989 Ropart Boone (So.) 50 587 587 0 60 1,4 1980 Sanley Monk (So.) 337 19 0							*1,103
1945 George Clark (So.) 530 7 34 132 70 7946 George Clark (Jr.) 190 0 269 164 62 62 64 62 62 64 62 62							811
1946 George Clark (Jr.) 190							
1948							
1948 Fred Folger (Sr.) 232 0 115 59 *51 1949 Tom Powers (Cr.) 151 90 205 188 *66 1950 Tom Powers (Sr.) 192 443 41 100 *79 1951 Jack Kistler (So.) 485 6 0 176 66 1952 Charlis Smith (Sr.) 380 139 0 18 53 1953 Lloyd Caudle (Sr.) 510 94 0 76 *69 1954 Bob Pascal (Jr.) 561 58 33 49 77 1955 Bob Pascal (Sr.) 750 124 59 87 1,02 1956 Hal McElhaney (Sr.) 449 36 0 39 *58 1957 Wray Carlton (Jr.) 833 174 27 192 1,22 1959 Wray Carlton (Jr.) 833 174 27 192 1,22 1959 Joel Arrington (So.) 444 124 71 158 79 1960 Mark Leggert (So.) 444 124 71 158 79 1960 Mark Leggert (So.) 444 124 71 158 79 1961 Jay Wilkinson (So.) 0 210 328 72 61 1962 Jay Wilkinson (Sr.) 636 89 43 332 *1,22 1959 Joel Arrington (So.) 0 210 328 72 61 1964 John Gutekunst (Jr.) 35 42 95 458 47 1965 Jay Calabrese (So.) 658 45 0 0 70 1966 Andy Beath (Jr.) 0 67 169 447 71 1967 Frank Ryan (Sr.) 525 127 0 99 71 1968 Wes Chesson (So.) 504 20 62 407 99 71 1969 Bob Zwirko (So.) 504 20 62 407 99 71 1971 Ernie Jackson (Sr.) 36 21 175 356 91 1971 Troy Slade (Sr.) 174 489 298 528 1,29 1973 Troy Slade (Sr.) 0 654 283 618 1,59 1974 Troy Slade (Sr.) 0 654 283 618 1,59 1977 Stanley Broadie (Fr.) 579 84 0 115 77 1978 Greg Rhett (Jr.) 412 53 0 85 1,29 1979 Rore (Gr.) 174 174 175							*870
1949 10m Powers (Jr.) 15 90 205 188 *66 1950 10m Powers (Gr.) 192 443 41 100 76 1951 Jack Kistler (So.) 485 6 0 176 76 1952 Charlie Smith (Sr.) 380 139 0 18 53 1953 Lloyd Caudle (Sr.) 510 94 0 76 *69 1954 Bob Pascal (Jr.) 56 58 33 49 77 1955 Bob Pascal (Jr.) 56 58 33 49 77 1955 Bob Pascal (Jr.) 56 58 33 49 77 1955 Bob Pascal (Jr.) 333 174 27 192 1,22 1958 Wray Carlton (Jr.) 333 174 27 192 1,22 1958 Wray Carlton (Jr.) 333 174 27 192 1,22 1959 Joel Arrington (So.) 444 124 77 158 77 1960 Mark Leggett (So.) 444 124 77 109 479 1961 Jay Wilkinson (So.) 0 210 328 72 61 1962 Jay Wilkinson (Jr.) 279 65 259 219 82 1963 Jay Wilkinson (Jr.) 35 42 95 458 *71 1964 John Gutekunst (Jr.) 35 42 95 458 *71 1965 Jay Calabrese (So.) 631 256 174 260 1,33 1964 John Gutekunst (Jr.) 35 42 95 458 *71 1967 Frank Ryan (Sr.) 525 127 0 99 77 1968 Mary Carlson (So.) 50 794 0 90 70 1969 Bob Zwirko (So.) 50 794 0 90 70 1970 Wes Chesson (Sr.) 83 1,080 0 0 1,16 1971 Ernie Jackson (Sr.) 360 21 175 356 91 1972 Steve Jones (Sr.) 1,236 18 0 149 1,40 1973 Troy Slade (Sr.) 174 26 0 563 1,33 1979 Stanley Broadie (Fr.) 779 84 0 115 77 1970 Ror Federick (Jr.) 174 489 298 528 1,29 1971 Troy Slade (Sr.) 16 191 440 611 1,22 1978 Greg Broadie (Fr.) 179 430 0 15 15 1979 Cedric Jones (So.) 49 382 0 542 97 1980 Mark Grayson (So.) 49 382 0 542 97 1981 Mike Grayson (Sr.) 693 372 0 152 1,21 1983 Mike Grayson (Sr.) 693 372 0 10 40 40 1999 Randy Cuthbert (Tr.) 11 667 0 0 94 1999 Randy Cuthbert (So.) 1,34							*513
1951	1949			90			*664
1952	1950	Tom Powers (Sr.)	192	443	41	100	*790
1953							667
1954 Bob Pascal (Jr.) 561 58 33 49 7. 1955 Bob Pascal (Jr.) 750 124 59 87 1,02 1956 Halk (Elhaney (Sr.) 449 36 0 39 *58 1957 Wray Carlton (Jr.) 833 174 27 192 1,22 1958 Wray Carlton (Sr.) 636 189 43 332 *1,22 1959 Joel Arrington (So.) 444 79 109 149 *79 1960 Mark Leggett (So.) 444 79 109 149 *79 1961 Jay Wilkinson (So.) 0 210 328 72 61 1962 Jay Wilkinson (Jr.) 279 65 259 219 82 1963 Jay Wilkinson (Jr.) 279 65 259 219 82 1964 John Gutekunst (Jr.) 35 42 95 458 *71 1965 Jay Calabrese (So.) 658 45 0 0 70 1966 Andy Beath (Jr.) 0 67 169 447 *71 1967 Frank Ryan (Sr.) 525 127 0 99 7. 1968 Wes Chesson (So.) 504 20 62 407 99 1970 Wes Chesson (Sr.) 83 1,080 0 0 1,16 1971 Ernie Jackson (Sr.) 360 21 175 356 91 1972 Steve Jones (Sr.) 1,236 18 0 149 1,40 1973 Troy Slade (So.) 16 191 440 611 1,22 1974 Troy Slade (So.) 16 191 440 611 1,22 1975 Troy Slade (Sr.) 0 654 283 618 1,55 1976 Art Gore (Sr.) 742 26 0 563 1,35 1977 Stanley Broadie (Fr.) 579 84 0 115 77 1978 Greg Rhett (Jr.) 412 53 0 85 55 1979 Cedric Jones (So.) 49 382 0 542 97 1980 Ron Frederick (Jr.) 412 53 0 85 55 1981 Mike Grayson (Sr.) 677 218 0 0 49 1982 Mike Grayson (Sr.) 785 582 110 22 1,49 1983 Mike Grayson (Sr.) 785 582 110 22 1,49 1984 Andy Cuthbert (Sr.) 1,33 45 0 0 0 41 1985 Stanley Monk (So.) 431 179 0 455 1,06 1998 Roape Boone (Jr.) 36 63 0 0 0 44 1999 Randy Cuthbert (Sr.) 1,03 345 0 0 0 34 1999 Randy Cuthbert (Sr.) 1,03 345 0 0 0 44 1999 Randy Cuthbert (Sr.) 1,03 345 0 0 0 0 1991 Stanley Borose							537
1955							
1956 Hal McElhaney (Sr.) 449 36 0 39 *58 1957 Wray Carlton (Jr.) 633 174 27 192 1,22 1958 Wray Carlton (Jr.) 633 174 27 192 1,22 1959 Joel Arrington (So.) 444 124 71 158 79 1960 Mark Leggett (So.) 444 79 109 149 *79 1961 Jay Wilkinson (So.) 0 210 328 72 61 1962 Jay Wilkinson (Sr.) 279 65 259 219 82 1963 Jay Wilkinson (Sr.) 279 65 259 219 82 1963 Jay Wilkinson (Sr.) 631 256 174 260 1,33 1964 John Gutekunst (Jr.) 35 42 95 458 *71 1965 Jay Calabrese (So.) 658 45 0 0 70 1966 Andy Beath (Jr.) 0 67 169 447 *71 1967 Frank Ryan (Sr.) 525 127 0 99 72 1968 Wes Chesson (So.) 504 20 62 407 99 1970 Wes Chesson (Sr.) 360 21 175 356 99 1971 Ernie Jackson (Sr.) 360 21 175 356 99 1972 Steve Jones (Sr.) 1,236 18 0 149 1,40 1973 Troy Slade (Go.) -16 191 440 611 1,22 1974 Troy Slade (Gr.) 0 654 283 618 1,55 1976 Art Gore (Sr.) 742 26 0 563 1,33 1977 Stanley Broadie (Fr.) 579 84 0 115 77 1978 Greg Rhett (Jr.) 412 53 0 85 55 1979 Cedric Jones (So.) 49 382 0 542 97 1980 Mike Grayson (Sr.) 693 372 0 152 1,21 1981 Mike Grayson (Sr.) 677 218 0 0 44 1985 Stanley Monk (So.) 431 179 0 455 1,06 1988 Ronger Boone (Jr.) 36 630 0 0 1,4 1999 Randy Cuthbert (So.) 1,023 470 0 54 1,54 1991 Rand Breedlove (So.) 0 399 105 420 92 1992 Randy Cuthbert (Sr.) 1,031 345 0 0 1,3 1993 Stanley Douglas (Fr.) 575 54 67 0 0 67 1994 Robert Baldwin (Sr.) 1,187 258 0 0 1,4 1995 Troy Bade (Jr.) 979 159 0 0 1,3 1996 Scottie Montgomery (Sr.) 15 819 144 587 1,56 1997 Scottie Montgomery (Sr.) 15 819 144 587 1,56 199							
1957 Wray Carlton (Jr.)							*580
1958 Wray Carlton (Sr.) 636 189 43 332 *1,22 1959 Joel Arrington (So.) 444 124 71 158 79 1960 Mark Leggett (So.) 444 79 109 149 *79 1961 Jay Wilkinson (So.) 0 210 328 72 61 1962 Jay Wilkinson (Jr.) 279 65 259 219 82 1963 Jay Wilkinson (Sr.) 631 256 174 260 1.37 1964 John Gutekunst (Jr.) 35 42 95 458 *71 1965 Jay Calabrese (So.) 658 45 0 0 70 1966 Andy Beath (Jr.) 0 67 169 447 *71 1965 Jay Calabrese (So.) 658 45 0 0 70 1966 Andy Beath (Jr.) 525 127 0 99 7.3 1968 Wes Chesson (So.) 150 794 0 90 1,03 1969 Bob Zwirko (So.) 504 20 62 407 99 1970 Wes Chesson (Sr.) 83 1,080 0 0 1,61 1971 Ernie Jackson (Sr.) 360 21 175 356 91 1972 Steve Jones (Sr.) 1,236 18 0 149 1,40 1973 Troy Slade (Jr.) -17 489 298 528 1,29 1975 Troy Slade (Jr.) -17 489 298 528 1,29 1976 Art Gore (Sr.) 742 26 0 563 1,3 1977 Stander (So.) -16 191 440 611 1,22 1977 Stander (So.) -16 91 440 611 1,22 1978 Greg Rhett (Jr.) 412 53 0 85 55 1979 Greg Rhett (Jr.) 412 53 0 85 55 1979 Greg Rhett (Jr.) 412 53 0 85 55 1979 Cedric Jones (So.) 49 382 0 542 97 1980 Ron Frederick (Ir.) 0 413 78 0 449 1981 Mike Grayson (Jr.) 693 372 0 152 1,21 1982 Mike Grayson (Jr.) 693 372 0 152 1,21 1983 Mike Grayson (Jr.) 693 372 0 52 1,21 1988 Roger Boone (So.) 550 587 0 86 1,22 1988 Roger Boone (So.) 550 587 0 86 1,22 1988 Roger Boone (So.) 550 587 0 86 1,20 1999 Randy Cuthbert (Jr.) 136 630 0 0 1,46 1999 Randy Cuthbert (Jr.) 198 73 0 286 1,20 1999 Scottie Montgomery (Sr.) 1,38 212 0 93 1,44 2001 Albari Marshall (Sr.) 50							1,226
1960 Mark Leggett (So.) 444 79 109 149 *79 1961 Jay Wilkinson (So.) 0 210 328 72 61 61 61 61 62 62 62 6							*1,229
1961	1959	Joel Arrington (So.)	444	124	71	158	797
1962	1960	Mark Leggett (So.)	444	79	109	149	*792
1963							610
							822
1965							
1966							
1967							*713
1968 Wes Chesson (So.) 150 794 0 90 1,03 1969 Bob Zwirko (So.) 504 20 62 407 99 1970 Wes Chesson (Sr.) 83 1,080 0 0 1,16 1971 Ernie Jackson (Sr.) 360 21 175 356 99 1972 Steve Jones (Sr.) 1,236 18 0 149 1,40 1973 Troy Slade (So.) -16 191 440 611 1,22 1974 Troy Slade (Sr.) 0 654 283 618 1,55 1976 Art Gore (Sr.) 742 26 0 563 1,33 1977 Stanley Broadie (Fr.) 579 84 0 115 77 1978 Greg Rhett (Jr.) 412 53 0 85 55 1979 Cedric Jones (So.) 49 382 0 542 97 1980 Ron Frederick (Jr.) 0 413 78 0 45 1981 Mike Grayson (So.) 744 156 0 214 1,11 1982 Mike Grayson (Sr.) 785 582 110 22 1,49 1983 Mike Grayson (Sr.) 785 582 110 22 1,49 1984 Chuck Herring (Jr.) 11 627 0 205 84 1985 Stanley Monk (So.) 431 179 0 455 1,06 1986 August Grantham (Sr.) 677 218 0 0 89 1987 Roger Boone (So.) 550 587 0 86 1,22 1988 Roger Boone (So.) 550 587 0 86 1,22 1988 Roger Boone (So.) 550 587 0 86 1,22 1999 Randy Cuthbert (Sr.) 1,031 345 0 0 1,46 1999 Randy Cuthbert (Sr.) 1,031 345 0 0 1,37 1999 Rodert Baldwin (Sr.) 1,187 258 0 0 1,44 1999 Randy Cuthbert (Sr.) 1,031 345 0 0 3,40 1999 Romit Redmon (Sr.) 374 0 0 56 1,23 1999 Scottie Montgomery (Sr.) 50 678 0 0 67 1999 Romit Marshall (Sr.) 62 0 0 933 1,01 2000 Alex Wade (Jr.) 979 159 0 0 1,3 2001 Alex Wade (Jr.) 979 159 0 0 1,3 2001 Alex Wade (Jr.) 979 159 0 0 1,3 2001 Alex Wade (Jr.) 979 159 0 0 1,44 2001 Chris Douglas (Sr.) 1,18 258 0 0 0 744 2001 Chris Douglas (Sr.) 1,18 212 0 93 1,01 2001 Alex Wade (Jr.) 979 159 0 0 1,3 2001 Alex Wade (Jr.) 979 159							75
1970 Wes Chesson (Sr.) 83 1,080 0 0 1,166 1971 Ernie Jackson (Sr.) 360 21 175 356 91 1972 Steve Jones (Sr.) 1,236 18 0 149 1,40 1973 Troy Slade (So.) -16 191 440 611 1,22 1974 Troy Slade (Jr.) -17 489 298 528 1,29 1975 Troy Slade (Sr.) 0 654 283 618 1,55 1976 Art Gore (Sr.) 742 26 0 563 1,33 1977 Stanley Broadie (Fr.) 579 84 0 115 77 1978 Greg Rhett (Jr.) 412 53 0 85 55 1979 Cedric Jones (So.) 49 382 0 542 97 1980 Ron Frederick (Jr.) 0 413 78 0 45 1981 Mike Grayson (Jr.) 693 372 0 152 1,21 1982 Mike Grayson (Jr.) 693 372 0 152 1,21 1983 Mike Grayson (Jr.) 693 372 0 152 1,21 1984 Chuck Herring (Jr.) 11 627 0 205 84 1986 Julius Grantham (Sr.) 677 218 0 0 89 1987 Roger Boone (Jr.) 836 630 0 0 1,46 1989 Randy Cuthbert (Jr.) 336 630 0 0 1,46 1989 Randy Cuthbert (Jr.) 595 374 0 0 54 1999 Randy Cuthbert (Jr.) 595 374 0 0 0 1991 Brad Breedlove (So.) 0 678 0 0 67 1992 Randy Cuthbert (Sr.) 1,031 345 0 0 1,37 1993 Stanley Dorsey (Sr.) 0 678 0 0 67 1994 Robert Baldwin (Sr.) 1,187 258 0 0 1,44 1995 Tijan Redmon (Sr.) 3 65 0 1,065 1,33 1996 Letavious Wilks (Fr.) 554 67 0 0 6 1997 Scottie Montgomery (So.) 7 633 0 596 1,23 1999 Romie Drummer (Fr.) 1,187 258 0 0 1,44 1999 Romie Drummer (Fr.) 1,187 258 0 0 1,44 1999 Romie Drummer (Fr.) 1,187 258 0 0 1,44 1999 Romie Drummer (Fr.) 1,187 258 0 0 1,44 1991 130 140 140 140 140 140 140 140 1991 130 140					0		1,034
	1969	Bob Zwirko (So.)	504		62	407	993
1972 Steve Jones (Sr.) 1,236 18							1,163
1973 Troy Slade (So.) -16 191 440 611 1,22 1974 Troy Slade (Jr.) -17 489 298 528 1,29 1975 Troy Slade (Jr.) 0 654 283 618 1,59 1976 Art Gore (Sr.) 742 26 0 563 1,33 1977 Stanley Broadie (Fr.) 579 84 0 115 77 1978 Greg Rhett (Jr.) 412 53 0 85 55 1979 Cedric Jones (So.) 49 382 0 542 97 1980 Ron Frederick (Jr.) 0 413 78 0 41 1981 Mike Grayson (So.) 744 156 0 214 1,11 1982 Mike Grayson (So.) 744 156 0 214 1,11 1982 Mike Grayson (So.) 785 582 110 22 1,49 1983 Mike Grayson (So.) 431 179 0 455 1,06 1984 Chuck Herring (Jr.) 11 627 0 205 84 1985 Stanley Monk (So.) 431 179 0 455 1,06 1986 Julius Grantham (Sr.) 677 218 0 0 89 1987 Roger Boone (Jr.) 836 630 0 0 1,46 1988 Roger Boone (Jr.) 836 630 0 0 4,4 1989 Randy Cuthbert (So.) 1,031 345 0 0 3,37 1999 Randy Cuthbert (So.) 0 399 105 420 92 1991 Brad Breedlove (So.) 0 399 105 420 92 1992 Randy Cuthbert (Sr.) 1,031 345 0 0 1,37 1993 Stanley Dorsey (Sr.) 0 678 0 0 678 1994 Robert Baldwin (Sr.) 1,87 258 0 0 1,44 1995 Tijan Redmon (Sr.) 3 65 0 1,065 1,13 1998 Rottie Montgomery (So.) 7 633 0 596 1,23 1999 Scottie Montgomery (So.) 7 633 0 596 1,23 1999 Scottie Montgomery (So.) 7 633 0 596 1,23 1999 Scottie Montgomery (So.) 40 973 0 362 73 2000 Chris Douglas (Fr.) 503 168 5 766 1,44 2001 Alex Wade (Jr.) 979 159 0 0 0 1,3 2002 Alex Wade (Jr.) 979 159 0 0 0 1,3 2003 Chris Douglas (Sr.) 1,38 212 0 93 1,44 2014 Jamison Crowder (Fr.) 42 163 122 814 1,1 2015 Jabari Marshall (Sr.) 0 0 0 744 85 2016 Shaun Wilson (Sr.) 818 263 7 609 1,69							912
1974 Troy Slade (Jr.)							
1975 Troy Slade (Sr.) 0 654 283 618 1,55 1976 Art Gore (Sr.) 742 26 0 563 1,3 1977 Stanley Broadie (Fr.) 579 84 0 115 77 1978 Greq Rhett (Jr.) 412 53 0 85 55 1979 Cedric Jones (So.) 49 382 0 542 97 1980 Ron Frederick (Jr.) 0 413 78 0 44 1981 Mike Grayson (So.) 744 156 0 214 1,1 1982 Mike Grayson (Jr.) 693 372 0 152 1,2 1983 Mike Grayson (Jr.) 693 372 0 152 1,2 1983 Mike Grayson (Jr.) 693 372 0 152 1,2 1984 Chuck Herring (Jr.) 11 627 0 205 84 1985 Stanley Monk (So.) 431 179 0 455 1,06 1986 Julius Grantham (Sr.) 677 218 0 0 89 1987 Roger Boone (So.) 550 587 0 86 1,22 1988 Roger Boone (Jr.) 836 630 0 0 1,46 1989 Randy Cuthbert (So.) 1,023 470 0 54 1,54 1990 Randy Cuthbert (So.) 0 399 105 420 92 1991 Brad Breedlove (So.) 0 399 105 420 92 1992 Randy Cuthbert (Sr.) 1,31 345 0 0 1,37 1993 Stanley Dorsey (Sr.) 0 678 0 0 67 1994 Robert Baldwin (Sr.) 1,187 258 0 0 1,46 1995 Tijan Redmon (Sr.) 3 65 0 1,055 1,3 1996 Letavious Wilks (Fr.) 554 67 0 0 67 1997 Scottie Montgomery (So.) 7 633 0 596 1,23 1998 Scottie Montgomery (So.) 7 633 0 596 1,23 1999 Scottie Montgomery (So.) 7 633 0 596 1,23 1990 Robert Baldwin (Sr.) 1,187 258 0 0 1,46 1997 Scottie Montgomery (So.) 7 633 0 596 1,23 1998 Scottie Montgomery (So.) 7 633 0 596 1,23 1999 Scottie Montgomery (So.) 7 633 0 596 1,23 1990 Robert Baldwin (Sr.) 1,187 258 0 0 1,44 1990 Robert Baldwin (Sr.) 1,187 258 0 0 1,44 1990 Robert Baldwin (So.) 3 65 0 0 0 1990 Robert Baldwin (So.) 3 65 0 0 0 1990 Robert Baldwin (So.) 3 65 0 0 0 19							
1976							
							1,33
1979 Cedric Jones (So.) 49 382 0 542 97 1980 Ron Frederick (Jr.) 0 413 78 0 45 1981 Mike Grayson (So.) 744 156 0 214 1,11 1982 Mike Grayson (Jr.) 693 372 0 152 1,21 1983 Mike Grayson (Sr.) 785 582 110 22 1,49 1984 Chuck Herring (Jr.) 11 627 0 205 84 1985 Stanley Monk (So.) 431 179 0 455 1,06 1986 Julius Grantham (Sr.) 677 218 0 0 89 1987 Roger Boone (Jr.) 836 630 0 0 1,46 1988 Roger Boone (Jr.) 836 630 0 0 1,46 1989 Randy Cuthbert (So.) 1,023 470 0 54 1,54 1999 Randy Cuthbert (Jr.) 595 374 0 0 96 1999 Brad Breedlove (So.) 0 399 105 420 92 1992 Randy Cuthbert (Sr.) 1,031 345 0 0 1,37 1993 Stanley Dorsey (Sr.) 0 678 0 0 67 1994 Robert Baldwin (Sr.) 1,187 258 0 0 1,46 1995 Tijan Redmon (Sr.) 3 65 0 1,065 1,3 1996 Letavious Wilks (Fr.) 554 67 0 0 67 1997 Scottie Montgomery (So.) 7 633 0 596 1,23 1998 Scottie Montgomery (So.) 7 633 0 596 1,23 1999 Scottie Montgomery (Sr.) 15 819 144 587 1,56 2000 Chris Douglas (So.) 841 233 0 775 1,84 2001 Chris Douglas (Sr.) 1,138 212 0 93 1,44 2002 Alex Wade (Jr.) 979 159 0 0 1,13 2003 Chris Douglas (Sr.) 1,138 212 0 93 1,44 2004 Ronnie Drummer (So.) 337 19 0 382 73 2005 Jabari Marshall (Jr.) 0 0 0 933 93 2006 Jabari Marshall (Jr.) 0 0 0 933 93 2007 Jabari Marshall (Jr.) 0 0 0 933 93 2008 Jabari Marshall (Jr.) 0 0 0 933 93 2009 Donovan Varner (So.) 1,136 401 0 1,83 2010 Jamison Crowder (Fr.) 42 163 122 814 1,15 2011 Jamison Crowder (So.) 847 253 0 502 1,60 2016 Shaun Wilson (Jr.) 623 76 -3 924 1,62 2017 Shaun Wilson (Jr.) 643 792 70 90							778
1980 Ron Frederick (Jr.) 0 413 78 0 49981 Mike Grayson (So.) 744 156 0 214 1,11982 1,11982 1,11982 1,11982 1,11982 1,11982 1,11982 1,11982 1,11982 1,11982 1,11982 1,11982 1,11982 1,1982	1978	Greg Rhett (Jr.)	412	53	0	85	550
							973
1982 Mike Grayson (Jr.) 693 372 0 152 1,21 1983 Mike Grayson (Sr.) 785 582 110 22 1,49 1984 Chuck Herring (Jr.) 11 627 0 205 84 1985 Stanley Monk (So.) 431 179 0 455 1,06 1986 Julius Grantham (Sr.) 677 218 0 0 89 1987 Roger Boone (So.) 550 587 0 86 1,22 1988 Roger Boone (Jr.) 836 630 0 0 1,46 1989 Randy Cuthbert (So.) 1,023 470 0 54 1,54 1990 Randy Cuthbert (Jr.) 595 374 0 0 96 1991 Brad Breedlove (So.) 0 399 105 420 92 1992 Randy Cuthbert (Jr.) 1,031 345 0 0 1,37 1994 Robert Baldwin (Sr.) 1,87 258 0 0 1,44 1995 Tijan Redmon (Sr.) 3 65 0 1,065 1,13 1996 Letavious Wilks (Fr.) 554 67 0 0 66 1997 Scottie Montgomery (So.) 7 633 0 596 1,23 1998 Scottie Montgomery (So.) 7 633 0 596 1,23 1999 Scottie Montgomery (Sr.) 15 819 144 587 1,56 2000 Chris Douglas (Fr.) 503 168 5 766 1,44 2001 Chris Douglas (Sr.) 1,138 212 0 93 1,44 2002 Alex Wade (Jr.) 979 159 0 0 1,3 2003 Alex Made (Jr.) 979 159 0 0 0 1,3 2004 Ronnie Drummer (Fr.) 114 72 0 386 57 2005 Ronnie Drummer (So.) 337 19 0 382 73 2006 Jabari Marshall (Sr.) 0 0 0 933 93 2007 Jabari Marshall (Sr.) 0 0 0 744 *85 2008 Jabari Marshall (Sr.) 0 0 0 744 *85 2010 Conner Vernon (So.) 0 1,047 0 0 1,04 2011 Jamison Crowder (Fr.) 42 163 122 814 1,14 2012 Jamison Crowder (So.) 13 1,074 66 90 1,24 2013 Jamison Crowder (So.) 13 1,074 66 90 1,24 2014 Jamison Crowder (So.) 13 1,074 66 90 1,24 2015 Thomas Sirk (Jr.) 818 263 7 609 1,69 2016 Shaun Wilson (Jr.) 623 76 -3 924 1,62 2017 Shaun Wilson (Jr.) 623 76 -3 924 1,62 2018 Deon Jackson (Jr.) 8							491
1983 Mike Grayson (Sr.) 785 582 110 22 1,49 1984 Chuck Herring (Jr.) 11 627 0 205 84 1985 Stanley Monk (So.) 431 179 0 455 1,06 1986 Julius Grantham (Sr.) 677 218 0 0 89 1987 Roger Boone (So.) 550 587 0 86 1,22 1988 Roger Boone (Jr.) 836 630 0 0 1,46 1989 Randy Cuthbert (So.) 1,023 470 0 54 1,54 1999 Randy Cuthbert (Jr.) 595 374 0 0 54 1999 Randy Cuthbert (Jr.) 595 374 0 0 56 1991 Brad Breedlove (So.) 0 399 105 420 92 1992 Randy Cuthbert (Sr.) 1,031 345 0 0 1,37 1993 Stanley Dorsey (Sr.) 0 678 0 0 67 1994 Robert Baldwin (Sr.) 1,187 258 0 0 1,44 1995 Tijan Redmon (Sr.) 3 65 0 1,055 1,33 1996 Letavious Wilks (Fr.) 554 67 0 0 67 1997 Scottie Montgomery (So.) 7 633 0 596 1,23 1998 Scottie Montgomery (So.) 7 633 0 596 1,23 1999 Scottie Montgomery (So.) 7 633 0 596 1,23 1999 Scottie Montgomery (So.) 7 633 0 596 1,23 1999 Scottie Montgomery (So.) 7 633 0 596 1,23 1999 Scottie Montgomery (So.) 7 633 0 596 1,23 1999 Scottie Montgomery (So.) 7 633 0 596 1,23 1990 Scottie Montgomery (So.) 7 819 144 587 1,56 2000 Chris Douglas (So.) 841 233 0 775 1,84 2001 Chris Douglas (So.) 841 233 0 775 1,84 2002 Alex Wade (Jr.) 979 159 0 0 1,13 2003 Chris Douglas (So.) 337 19 0 382 73 2004 Ronnie Drummer (So.) 337 19 0 382 73 2005 Jabari Marshall (Jr.) 0 0 0 933 39 2006 Jabari Marshall (Sr.) 0 0 0 744 85 2007 Albari Marshall (Sr.) 0 0 0 744 85 2010 Jamison Crowder (Fr.) 42 163 122 814 1,15 2011 Jamison Crowder (So.) 31 1,074 66 90 1,24 2011 Jamison Crowder (So.) 31 1,074 66 90 1,24 2012 Jamison Cro							1,114
1984 Chuck Herring (Jr.) 11 627 0 205 84 1985 Stanley Monk (So.) 431 179 0 455 1,06 1986 Julius Grantham (Sr.) 677 218 0 0 89 1987 Roger Boone (So.) 550 587 0 86 1,22 1988 Roger Boone (Jr.) 836 630 0 0 1,46 1989 Randy Cuthbert (Go.) 1,023 470 0 54 1,54 1990 Randy Cuthbert (Jr.) 595 374 0 0 96 1991 Brad Breedlove (So.) 0 399 105 420 1992 Randy Cuthbert (Sr.) 1,031 345 0 0 1,37 1993 Stanley Dorsey (Sr.) 0 678 0 0 67 1994 Robert Baldwin (Sr.) 1,187 258 0 0 1,44 1995 Tijan Redmon (Sr.) 3 65 0 1,065 1,38 1996 Letavious Wilks (Fr.) 554 67 0 0 66 1997 Scottie Montgomery (So.) 7 633 0 596 1,23 1998 Scottie Montgomery (Sr.) 15 819 144 587 1,56 1999 Scottie Montgomery (Sr.) 15 819 144 587 1,56 2000 Chris Douglas (Fr.) 503 168 5 766 1,44 2001 Chris Douglas (Sr.) 1,38 212 0 33 1,44 2003 Alex Wade (Jr.) 979 159 0 0 1,3 2004 Ronnie Drummer (Fr.) 114 72 0 386 57 2005 Ronnie Drummer (Fr.) 114 72 0 386 57 2006 Jabari Marshall (Sr.) 0 0 0 744 88 2007 Jabari Marshall (Sr.) 0 0 0 744 88 2008 Jabari Marshall (Sr.) 0 0 0 744 88 2009 Donovan Varner (So.) 31 1,074 66 90 1,24 2011 Jamison Crowder (Sr.) 9 1,044 280 26 1,35 2015 Shaun Wilson (Jr.) 623 76 -3 924 1,62 2016 Shaun Wilson (Jr.) 623 76 -3 924 1,62 2017 Shaun Wilson (Jr.) 641 192 0 70 90 2020 Mataeo Durant (Jr.) 817 107 0 0 92 2020 Mataeo Durant (Jr.) 817 107 0 0 92 2020 Mataeo Durant (Jr.) 817 107 0 0 1,49 2021 Mataeo Durant (Jr.) 1,241 256 0 0 1,49 2021 Mataeo Durant (Jr.) 1,241 256 0 0 1,49 2021 Mataeo Durant (Sr.) 1,241 256 0 0							
1985 Stanley Monk (So.) 431 179 0 455 1,06 1986 Julius Grantham (Sr.) 677 218 0 0 89 1987 Roger Boone (So.) 550 587 0 86 1,22 1988 Roger Boone (Jr.) 836 630 0 0 1,46 1989 Randy Cuthbert (So.) 1,023 470 0 54 1,54 1990 Randy Cuthbert (Jr.) 595 374 0 0 96 1991 Brad Breedlove (So.) 0 399 105 420 92 1992 Randy Cuthbert (Sr.) 1,031 345 0 0 67 1993 Stanley Dorsey (Sr.) 0 678 0 0 67 1994 Robert Baldwin (Sr.) 1,187 258 0 0 1,44 1995 Tijan Redmon (Sr.) 3 65 0 1,065 1,13 1996 Letavious Wilks (Fr.) 554 67 0 0 66 1997 Scottie Montgomery (So.) 7 633 0 596 1,23 1998 Scottie Montgomery (Sr.) 15 819 144 587 1,56 1999 Scottie Montgomery (Sr.) 15 819 144 587 1,56 2000 Chris Douglas (Fr.) 503 168 5 766 1,44 2001 Chris Douglas (So.) 841 233 0 775 1,84 2002 Alex Wade (Jr.) 979 159 0 0 1,3 2003 Chris Douglas (Sr.) 1,138 212 0 93 1,44 2004 Ronnie Drummer (Fr.) 114 72 0 386 57 2005 Ronnie Drummer (So.) 337 19 0 382 73 2006 Jabari Marshall (Jr.) 0 0 0 933 39 2008 Jabari Marshall (Sr.) 0 0 0 744 *85 2010 Jamison Crowder (Fr.) 42 163 122 814 1,14 2011 Jamison Crowder (Fr.) 42 163 122 814 1,14 2012 Jamison Crowder (Fr.) 42 163 122 814 1,14 2013 Jamison Crowder (Fr.) 42 163 122 814 1,14 2014 Jamison Crowder (Fr.) 42 163 122 814 1,14 2015 Shaun Wilson (Jr.) 623 76 -3 924 1,62 2016 Shaun Wilson (Jr.) 623 76 -3 924 1,62 2017 Shaun Wilson (Jr.) 641 192 0 70 90 2020 Mataeo Durant (Jr.) 817 107 0 0 92 2021 Mataeo Durant (Jr.) 817 107 0 0 92 2021 Mataeo Durant (Jr.) 817 107 0 0 1,49 2021 Mataeo Durant (Jr.)							843
1986 Julius Grantham (Sr.) 677 218 0 0 89 1987 Roger Boone (So.) 550 587 0 86 1,22 1988 Roger Boone (Jr.) 836 630 0 0 1,46 1989 Randy Cuthbert (Jr.) 595 374 0 0 96 1990 Randy Cuthbert (Jr.) 595 374 0 0 96 1991 Brad Breedlove (So.) 0 399 105 420 92 1992 Randy Cuthbert (Sr.) 1,031 345 0 0 1,37 1994 Robert Baldwin (Sr.) 1,87 258 0 0 1,44 1995 Tijan Redmon (Sr.) 3 65 0 1,065 1,13 1996 Letavious Wilks (Fr.) 554 67 0 0 6.6 1997 Scottie Montgomery (So.) 7 633 0 596 1,23 1998 Scottie Montgomery (Jr.) 128 793 0 286 1,20 1999 Scottie Montgomery (So.) 5 819 144 587 1,56 1999 Scottie Montgomery (So.) 5 819 144 587 1,56 1900 Chris Douglas (Fr.) 503 168 5 766 1,44 2001 Chris Douglas (So.) 841 233 0 775 1,84 2002 Alex Wade (Jr.) 979 159 0 0 1,13 2003 Chris Douglas (So.) 337 19 0 382 73 2004 Ronnie Drummer (Fr.) 114 72 0 386 57 2005 Ronnie Drummer (So.) 337 19 0 382 73 2006 Jabari Marshall (Sr.) 0 0 0 744 *85 2007 Jabari Marshall (Sr.) 0 0 0 744 *85 2010 Jamison Crowder (Fr.) 42 163 122 814 1,14 2011 Jamison Crowder (Fr.) 42 163 122 814 1,14 2012 Jamison Crowder (Fr.) 42 163 122 814 1,14 2013 Jamison Crowder (So.) 13 1,074 66 90 1,24 2015 Thomas Sirk (Jr.) 803 3 0 0 80 2016 Shaun Wilson (Jr.) 623 76 -3 924 1,62 2017 Shaun Wilson (Jr.) 623 76 -3 924 1,62 2018 Deon Jackson (Jr.) 641 192 0 70 90 2020 Mataeo Durant (Jr.) 817 107 0 0 92 2021 Mataeo Durant (Jr.) 817 107 0 0 92 2021 Mataeo Durant (Jr.) 1,241 256 0 0 1,49 2021 Mataeo Durant (Jr.) 1,241 256 0 0 1,49 2021 Mataeo Durant (Jr.) 1,241							1,065
1988 Roger Boone (Jr.) 836 630 0 0 1,46 1989 Randy Cuthbert (So.) 1,023 470 0 54 1,54 1990 Randy Cuthbert (Jr.) 595 374 0 0 96 1991 Brad Breedlove (So.) 0 399 105 420 1992 Randy Cuthbert (Sr.) 1,031 345 0 0 1,37 1993 Stanley Dorsey (Sr.) 0 678 0 0 67 1994 Robert Baldwin (Sr.) 1,187 258 0 0 1,44 1995 Tijan Redmon (Sr.) 3 65 0 1,065 1,3 1996 Letavious Wilks (Fr.) 554 67 0 0 66 1997 Scottie Montgomery (So.) 7 633 0 596 1,23 1998 Scottie Montgomery (Sr.) 15 819 144 587 1,56 1999 Scottie Montgomery (Sr.) 15 819 144 587 1,56 2000 Chris Douglas (So.) 841 233 0 775 1,84 2001 Chris Douglas (So.) 841 233 0 775 1,84 2002 Alex Wade (Jr.) 979 159 0 0 1,3 2003 Chris Douglas (Sr.) 1,38 212 0 33 1,44 2004 Ronnie Drummer (Fr.) 114 72 0 386 57 2005 Ronnie Drummer (So.) 337 19 0 382 73 2006 Jabari Marshall (Sr.) 0 0 0 933 1,01 2007 Jabari Marshall (Sr.) 0 0 0 744 *85 2009 Donovan Varner (So.) 0 1,047 0 0 1,04 2010 Jamison Crowder (So.) 31 1,074 66 90 1,24 2011 Jamison Crowder (So.) 31 1,074 66 90 1,24 2012 Jamison Crowder (So.) 31 1,074 66 90 1,24 2013 Jamison Crowder (So.) 31 1,074 66 90 1,24 2014 Jamison Crowder (So.) 31 1,074 66 90 1,24 2015 Thomas Sirk (Jr.) 803 3 0 0 80 2016 Shaun Wilson (Jr.) 623 76 -3 924 1,62 2017 Shaun Wilson (Jr.) 641 192 0 70 90 2020 Mataeo Durant (Jr.) 817 107 0 0 92 2020 Mataeo Durant (Jr.) 817 107 0 0 92 2020 Mataeo Durant (Jr.) 817 107 0 0 1,49 2021 Mataeo Durant (Sr.) 1,241 256 0 0 1,49 2021 Mataeo Durant (Sr.) 1,241 256 0 0 1,49 2021 Mataeo Durant (Sr.) 1,241			677		0		895
							1,223
		•					1,466
							1,547
							969
1993 Stanley Dorsey (Sr.) 0 678 0 0 679 1994 Robert Baldwin (Sr.) 1,187 258 0 0 1,44 1995 Tijan Redmon (Sr.) 3 65 0 1,065 1,13 1996 Letavious Wilks (Fr.) 554 67 0 0 6.6 1997 Scottie Montgomery (So.) 7 633 0 596 1,23 1998 Scottie Montgomery (Jr.) 128 793 0 286 1,20 1999 Scottie Montgomery (Sr.) 5 819 144 587 1,56 2000 Chris Douglas (Fr.) 503 168 5 766 1,44 2001 Chris Douglas (Sr.) 503 168 5 766 1,44 2001 Chris Douglas (Sr.) 841 233 0 775 1,84 2002 Alex Wade (Jr.) 979 159 0 0 1,13 2003 Chris Douglas (Sr.) 1,138 212 0 93 1,44 2004 Ronnie Drummer (Fr.) 114 72 0 386 57 2005 Ronnie Drummer (So.) 337 19 0 382 73 2006 Jabari Marshall (Sr.) 0 0 0 953 1,01 2007 Jabari Marshall (Sr.) 0 0 0 744 *85 2009 Donovan Varner (So.) 0 1,047 0 0 1,04 2010 Conner Vernon (So.) 40 973 0 143 1,15 2011 Jamison Crowder (So.) 13 1,074 66 90 1,24 2012 Jamison Crowder (So.) 13 1,074 66 90 1,24 2013 Jamison Crowder (So.) 13 1,074 66 90 1,24 2014 Jamison Crowder (So.) 13 1,074 66 90 1,24 2015 Thomas Sirk (Jr.) 803 3 0 0 0 2016 Shaun Wilson (Jr.) 623 76 -3 924 1,62 2017 Shaun Wilson (Sr.) 818 263 7 609 1,69 2019 Deon Jackson (So.) 847 253 0 502 1,60 2020 Mataeo Durant (Jr.) 817 107 0 0 92 2021 Mataeo Durant (Jr.) 817 107 0 0 92 2021 Mataeo Durant (Jr.) 1,241 256 0 0 1,49 2021 Mataeo Durant (Sr.) 1,241 256 0 0 1,49 2021 Mataeo Durant (Sr.) 1,241 256 0 0 1,49 2021 2021 2021 2021 2021 2021 2021 2022 2021 2022 2021 2022 2022 2022 2022 2022 2022 2022 2022 2022 2022 2022 2022 2022 2022 2022 2022 2022 2022							
1994 Robert Baldwin (Sr.) 1,187 258 0 0 1,44 1995 Tijan Redmon (Sr.) 3 65 0 1,065 1,13 1996 Letavious Wilks (Fr.) 554 67 0 0 66 1997 Scottie Montgomery (So.) 7 633 0 596 1,23 1998 Scottie Montgomery (Jr.) 128 793 0 286 1,20 1999 Scottie Montgomery (Sr.) 15 819 144 587 1,56 1999 Scottie Montgomery (Sr.) 15 819 144 587 1,56 1990 Scottie Montgomery (Sr.) 15 819 144 587 1,56 1990 Scottie Montgomery (Sr.) 15 819 144 587 1,56 1900 Chris Douglas (Fr.) 503 168 5 766 1,44 2001 Chris Douglas (So.) 841 233 0 775 1,84 2002 Alex Wade (Jr.) 979 159 0 0 1,3 2003 Chris Douglas (Sr.) 1,138 212 0 93 1,44 2004 Ronnie Drummer (Fr.) 114 72 0 386 57 2005 Ronnie Drummer (Fr.) 114 72 0 386 57 2006 Jabari Marshall (So.) 62 0 0 953 1,01 2007 Jabari Marshall (Sr.) 0 0 0 933 33 2008 Jabari Marshall (Sr.) 0 0 0 744 *85 2010 Conner Vernon (So.) 0 1,047 0 0 1,04 2011 Jamison Crowder (Fr.) 42 163 122 814 1,14 2012 Jamison Crowder (So.) 13 1,074 66 90 1,24 2013 Jamison Crowder (Sr.) 9 1,044 280 26 1,35 2014 Jamison Crowder (Sr.) 9 1,044 280 26 1,35 2015 Thomas Sirk (Jr.) 818 263 7 609 1,69 2016 Shaun Wilson (Sr.) 818 263 7 609 1,69 2017 Shaun Wilson (Sr.) 818 263 7 609 1,69 2019 Deon Jackson (So.) 847 253 0 502 1,60 2020 Mataeo Durant (Jr.) 817 107 0 0 92 2021 Mataeo Durant (Jr.) 817 107 0 0 92 2021 Mataeo Durant (Sr.) 1,241 256 0 0 1,49 2021 Mataeo Durant (Sr.) 1,241 256 0 0 1,49 2021 20							
1995 Tijan Redmon (Sr.) 3 65 0 1,065 1,13 1996 Letavious Wilks (Fr.) 554 67 0 0 6,6 1997 Scottie Montgomery (So.) 7 633 0 596 1,23 1998 Scottie Montgomery (Jr.) 128 793 0 286 1,20 1999 Scottie Montgomery (Sr.) 15 819 144 587 1,56 1999 Scottie Montgomery (Sr.) 15 819 144 587 1,56 1999 Scottie Montgomery (Sr.) 15 819 144 587 1,56 1990 Scottie Montgomery (Sr.) 15 819 144 587 1,56 1900 Chris Douglas (Fr.) 503 168 5 766 1,44 2001 Chris Douglas (Sr.) 841 233 0 775 1,84 2002 Alex Wade (Jr.) 979 159 0 0 1,13 2003 Chris Douglas (Sr.) 1,138 212 0 93 1,44 2004 Ronnie Drummer (Fr.) 114 72 0 386 57 2005 Ronnie Drummer (So.) 337 19 0 382 73 2006 Jabari Marshall (Sr.) 62 0 0 953 1,01 2007 Jabari Marshall (Jr.) 0 0 0 933 93 2008 Jabari Marshall (Sr.) 0 0 0 744 *85 2009 Donovan Varner (So.) 0 1,047 0 0 1,04 2010 Conner Vernon (So.) 40 973 0 143 1,15 2011 Jamison Crowder (Fr.) 42 163 122 814 1,14 2012 Jamison Crowder (So.) 13 1,074 66 90 1,24 2013 Jamison Crowder (Fr.) 42 163 122 814 1,14 2014 Jamison Crowder (So.) 13 1,074 66 90 1,24 2015 Thomas Sirk (Jr.) 803 3 0 0 80 2016 Shaun Wilson (Jr.) 623 76 -3 924 1,62 2017 Shaun Wilson (Sr.) 818 263 7 609 1,69 2019 Deon Jackson (So.) 847 253 0 502 1,60 2020 Mataeo Durant (Jr.) 817 107 0 0 92 2021 Mataeo Durant (Jr.) 817 107 0 0 92 2021 Mataeo Durant (Sr.) 1,241 256 0 0 1,49 2021 Mataeo Durant (Sr.) 1,241 256 0 0 1,49 2021							1,445
1996							1,133
1998 Scottie Montgomery (Jr.) 128 793 0 286 1,20 1999 Scottie Montgomery (Sr.) 15 819 144 587 1,56 2000 Chris Douglas (Fr.) 503 168 5 766 1,44 2001 Chris Douglas (Sr.) 841 233 0 775 1,84 2002 Alex Wade (Jr.) 979 159 0 0 1,13 2003 Chris Douglas (Sr.) 1,138 212 0 93 1,44 2004 Ronnie Drummer (Fr.) 114 72 0 386 57 2005 Ronnie Drummer (Fr.) 114 72 0 386 57 2005 Ronnie Drummer (So.) 337 19 0 382 73 2006 Jabari Marshall (So.) 62 0 0 953 1,01 2007 Jabari Marshall (Sr.) 0 0 0 933 93 2008 Jabari Marshall (Sr.) 0 0 0 744 *85 2009 Donovan Varner (So.) 0 1,047 0 0 1,04 2010 Conner Vernon (So.) 40 973 0 143 1,15 2011 Jamison Crowder (Fr.) 42 163 122 814 1,14 2012 Jamison Crowder (So.) 13 1,074 66 90 1,24 2013 Jamison Crowder (Sr.) 9 1,044 280 26 1,35 2014 Jamison Crowder (Sr.) 9 1,044 280 26 1,35 2015 Thomas Sirk (Jr.) 803 3 0 0 80 2016 Shaun Wilson (Sr.) 818 263 7 609 1,69 2017 Shaun Wilson (Sr.) 818 263 7 609 1,69 2020 Mataeo Durant (Jr.) 817 107 0 0 92 2021 Mataeo Durant (Jr.) 817 107 0 0 92 2021 Mataeo Durant (Sr.) 1,241 256 0 0 1,49 2021 Mataeo Durant (Sr.) 1,241 256 0 0 1,49 2021	1996	Letavious Wilks (Fr.)	554	67	0	0	62
1,56							1,236
2000 Chris Douglas (Fr.) 503 168 5 766 1,44 2001 Chris Douglas (So.) 841 233 0 775 1,84 2002 Alex Wade (Jr.) 979 159 0 0 1,13 2003 Chris Douglas (Gr.) 1,138 212 0 93 1,44 2004 Ronnie Drummer (Fr.) 114 72 0 386 57 2005 Ronnie Drummer (So.) 337 19 0 382 73 2006 Jabari Marshall (Jr.) 0 0 0 953 1,01 2007 Jabari Marshall (Sr.) 0 0 0 744 *85 2008 Jabari Marshall (Sr.) 0 0 0 744 *85 2009 Donovan Varner (So.) 0 1,047 0 0 1,04 2010 Conner Vernon (So.) 40 973 0 143 1,15 2011 Jamison Crowder (F							1,207
2001 Chris Douglas (So.) 841 233 0 775 1,84 2002 Alex Wade (Jr.) 979 159 0 0 1,13 2003 Chris Douglas (Sr.) 1,138 212 0 93 1,44 2004 Ronnie Drummer (Fr.) 114 72 0 386 57 2005 Ronnie Drummer (So.) 337 19 0 382 73 2006 Jabari Marshall (So.) 62 0 0 953 1,01 2007 Jabari Marshall (Sr.) 0 0 0 744 *85 2009 Jabari Marshall (Sr.) 0 0 0 744 *85 2009 Donovan Varner (So.) 0 1,047 0 0 1,04 2010 Conner Vernon (So.) 40 973 0 143 1,15 2011 Jamison Crowder (So.) 13 1,074 66 90 1,24 2012 Jamison Crowde							
2002 Alex Wade (Jr.) 979 159 0 0 1,13 2003 Chris Douglas (Sr.) 1,138 212 0 93 1,44 2004 Ronnie Drummer (Fr.) 114 72 0 386 57 2005 Ronnie Drummer (So.) 337 19 0 382 73 2006 Jabari Marshall (So.) 62 0 0 953 1,01 2007 Jabari Marshall (Jr.) 0 0 0 734 *85 2009 Donovan Varner (So.) 0 1,047 0 0 744 *85 2010 Conner Vernon (So.) 40 973 0 13 1,15 2011 Jamison Crowder (Fr.) 42 163 122 814 1,1 2012 Jamison Crowder (So.) 13 1,074 66 90 1,24 2013 Jamison Crowder (Sr.) 9 1,044 280 26 1,35 2015							
2003 Chris Douglas (Sr.) 1,138 212 0 93 1,44 2004 Ronnie Drummer (Fr.) 114 72 0 386 57 2005 Ronnie Drummer (So.) 337 19 0 382 73 2006 Jabari Marshall (So.) 62 0 0 953 1,01 2007 Jabari Marshall (Jr.) 0 0 0 933 93 2008 Jabari Marshall (Sr.) 0 0 0 744 *85 2009 Donovan Varner (So.) 0 1,047 0 0 1,04 2010 Conner Vernon (So.) 40 973 0 143 1,15 2011 Jamison Crowder (Fr.) 42 163 122 814 1,1 2012 Jamison Crowder (So.) 13 1,074 66 90 1,24 2013 Jamison Crowder (Sr.) 9 1,044 280 26 1,35 2014 Jami							
2004 Ronnie Drummer (Fr.) 114 72 0 386 57 2005 Ronnie Drummer (So.) 337 19 0 382 73 2006 Jabari Marshall (Sr.) 62 0 0 953 1,01 2007 Jabari Marshall (Jr.) 0 0 0 933 93 2008 Jabari Marshall (Sr.) 0 0 0 744 *85 2009 Donovan Varner (So.) 0 1,047 0 0 1,04 2010 Conner Vernon (So.) 40 973 0 143 1,15 2011 Jamison Crowder (Fr.) 42 163 122 814 1,1 2012 Jamison Crowder (So.) 13 1,074 66 90 1,24 2013 Jamison Crowder (So.) 13 1,074 66 90 1,24 2014 Jamison Crowder (Sr.) 9 1,044 280 26 1,35 2015 Th							
2005 Ronnie Drummer (So.) 337 19 0 382 73 2006 Jabari Marshall (So.) 62 0 0 953 1,01 2007 Jabari Marshall (Jr.) 0 0 0 744 *85 2008 Jabari Marshall (Sr.) 0 0 0 744 *85 2009 Donovan Varner (So.) 0 1,047 0 0 1,04 2010 Conner Vernon (So.) 40 973 0 143 1,15 2011 Jamison Crowder (So.) 13 1,074 66 90 1,24 2012 Jamison Crowder (So.) 13 1,074 66 90 1,24 2013 Jamison Crowder (Sr.) 71 1,360 401 0 1,83 2014 Jamison Crowder (Sr.) 9 1,044 280 26 1,35 2015 Thomas Sirk (Jr.) 803 3 0 0 80 2016 Shaun							572
2006 Jabari Marshall (So.) 62 0 953 1,01 2007 Jabari Marshall (Jr.) 0 0 0 933 93 2008 Jabari Marshall (Sr.) 0 0 0 744 *85 2009 Donovan Varner (So.) 0 1,047 0 0 1,04 2010 Conner Vernon (So.) 40 973 0 143 1,15 2011 Jamison Crowder (Fr.) 42 163 122 814 1,14 2012 Jamison Crowder (So.) 13 1,074 66 90 1,24 2013 Jamison Crowder (Jr.) 71 1,360 401 0 1,83 2014 Jamison Crowder (Sr.) 9 1,044 280 26 1,35 2015 Thomas Sirk (Jr.) 803 3 0 0 80 2016 Shaun Wilson (Jr.) 623 76 -3 924 1,62 2017 Shaun Wilson (Sr.)							738
2008 Jabari Marshall (Sr.) 0 0 0 744 *85 2009 Donovan Varner (So.) 0 1,047 0 0 1,04 2010 Conner Vernon (So.) 40 973 0 143 1,15 2011 Jamison Crowder (Fr.) 42 163 122 814 1,1 2012 Jamison Crowder (Gr.) 13 1,074 66 90 1,24 2013 Jamison Crowder (Jr.) 71 1,360 401 0 1,83 2014 Jamison Crowder (Sr.) 9 1,044 280 26 1,35 2015 Thomas Sirk (Jr.) 803 3 0 0 80 2016 Shaun Wilson (Jr.) 623 76 -3 924 1,62 2017 Shaun Wilson (Sr.) 818 263 7 609 1,69 2018 Deon Jackson (So.) 847 253 0 502 1,60 2019 Deon	2006		62	0	0	953	1,015
2009 Donovan Varner (So.) 0 1,047 0 0 1,042 2010 Conner Vernon (So.) 40 973 0 143 1,15 2011 Jamison Crowder (Fr.) 42 163 122 814 1,1 2012 Jamison Crowder (So.) 13 1,074 66 90 1,24 2013 Jamison Crowder (Sr.) 71 1,360 401 0 1,83 2014 Jamison Crowder (Sr.) 9 1,044 280 26 1,35 2015 Thomas Sirk (Jr.) 803 3 0 0 80 2016 Shaun Wilson (Jr.) 623 76 -3 924 1,62 2017 Shaun Wilson (Sr.) 818 263 7 609 1,69 2018 Deon Jackson (So.) 847 253 0 502 1,60 2019 Deon Jackson (Jr.) 641 192 0 70 90 2020 Mata							933
2010 Conner Vernon (So.) 40 973 0 143 1,15 2011 Jamison Crowder (Fr.) 42 163 122 814 1,1 2012 Jamison Crowder (So.) 13 1,074 66 90 1,24 2013 Jamison Crowder (Jr.) 71 1,360 401 0 1,83 2014 Jamison Crowder (Sr.) 9 1,044 280 26 1,35 2015 Thomas Sirk (Jr.) 803 3 0 0 80 2016 Shaun Wilson (Jr.) 623 76 -3 924 1,62 2017 Shaun Wilson (Sr.) 818 263 7 609 1,69 2018 Deon Jackson (So.) 847 253 0 502 1,60 2019 Deon Jackson (Jr.) 641 192 0 70 90 2020 Mataeo Durant (Jr.) 817 107 0 0 92 2021 Mataeo D							*853
2011 Jamison Crowder (Fr.) 42 163 122 814 1,12 2012 Jamison Crowder (So.) 13 1,074 66 90 1,24 2013 Jamison Crowder (Jr.) 71 1,360 401 0 1,83 2014 Jamison Crowder (Sr.) 9 1,044 280 26 1,35 2015 Thomas Sirk (Jr.) 803 3 0 0 80 2016 Shaun Wilson (Jr.) 623 76 -3 924 1,62 2017 Shaun Wilson (Sr.) 818 263 7 609 1,69 2018 Deon Jackson (So.) 847 253 0 502 1,60 2019 Deon Jackson (Jr.) 641 192 0 70 90 2020 Mataeo Durant (Jr.) 817 107 0 0 92 2021 Mataeo Durant (Sr.) 1,241 256 0 0 1,49							1,047
2012 Jamison Crowder (So.) 13 1,074 66 90 1,24 2013 Jamison Crowder (Jr.) 71 1,360 401 0 1,83 2014 Jamison Crowder (Sr.) 9 1,044 280 26 1,35 2015 Thomas Sirk (Jr.) 803 3 0 0 80 2016 Shaun Wilson (Jr.) 623 76 -3 924 1,62 2017 Shaun Wilson (Sr.) 818 263 7 609 1,69 2018 Deon Jackson (So.) 847 253 0 502 1,60 2019 Deon Jackson (Jr.) 641 192 0 70 90 2020 Mataeo Durant (Jr.) 817 107 0 0 92 2021 Mataeo Durant (Sr.) 1,241 256 0 0 1,49							1,156
2013 Jamison Crowder (Jr.) 71 1,360 401 0 1,83 2014 Jamison Crowder (Sr.) 9 1,044 280 26 1,35 2015 Thomas Sirk (Jr.) 803 3 0 0 80 2016 Shaun Wilson (Jr.) 623 76 -3 924 1,62 2017 Shaun Wilson (Sr.) 818 263 7 609 1,69 2018 Deon Jackson (So.) 847 253 0 502 1,60 2019 Deon Jackson (Jr.) 641 192 0 70 90 2020 Mataeo Durant (Jr.) 817 107 0 0 92 2021 Mataeo Durant (Sr.) 1,241 256 0 0 1,49							1,14
2014 Jamison Crowder (Sr.) 9 1,044 280 26 1,35 2015 Thomas Sirk (Jr.) 803 3 0 0 80 2016 Shaun Wilson (Jr.) 623 76 -3 924 1,62 2017 Shaun Wilson (Sr.) 818 263 7 609 1,69 2018 Deon Jackson (So.) 847 253 0 502 1,60 2019 Deon Jackson (Jr.) 641 192 0 70 90 2020 Mataeo Durant (Jr.) 817 107 0 0 92 2021 Mataeo Durant (Sr.) 1,241 256 0 0 1,49							
2015 Thomas Sirk (Jr.) 803 3 0 0 80 2016 Shaun Wilson (Jr.) 623 76 -3 924 1,62 2017 Shaun Wilson (Sr.) 818 263 7 609 1,69 2018 Deon Jackson (So.) 847 253 0 502 1,60 2019 Deon Jackson (Jr.) 641 192 0 70 90 2020 Mataeo Durant (Jr.) 817 107 0 0 92 2021 Mataeo Durant (Sr.) 1,241 256 0 0 1,49							
2016 Shaun Wilson (Jr.) 623 76 -3 924 1,62 2017 Shaun Wilson (Sr.) 818 263 7 609 1,69 2018 Deon Jackson (So.) 847 253 0 502 1,60 2019 Deon Jackson (Jr.) 641 192 0 70 90 2020 Mataeo Durant (Jr.) 817 107 0 0 92 2021 Mataeo Durant (Sr.) 1,241 256 0 0 1,49							803
2017 Shaun Wilson (Sr.) 818 263 7 609 1,69 2018 Deon Jackson (So.) 847 253 0 502 1,60 2019 Deon Jackson (Jr.) 641 192 0 70 90 2020 Mataeo Durant (Jr.) 817 107 0 0 92 2021 Mataeo Durant (Sr.) 1,241 256 0 0 1,49							1,620
2018 Deon Jackson (So.) 847 253 0 502 1,60 2019 Deon Jackson (Jr.) 641 192 0 70 90 2020 Mataeo Durant (Jr.) 817 107 0 0 92 2021 Mataeo Durant (Sr.) 1,241 256 0 0 1,49							1,697
2019 Deon Jackson (Jr.) 641 192 0 70 90 2020 Mataeo Durant (Jr.) 817 107 0 0 92 2021 Mataeo Durant (Sr.) 1,241 256 0 0 1,49							1,602
2020 Mataeo Durant (Jr.) 817 107 0 0 92 2021 Mataeo Durant (Sr.) 1,241 256 0 0 1,49							903
	2020	Mataeo Durant (Jr.)	817	107	0	0	924
2022 Jalon Calhoun (Sr.) 0 873 113 26 1,01							1,497
	2022	Jalon Calhoun (Sr.)	0	873	113	26	1,012

Scor Year	Name	TD	FG	XP1	XP2	Pts
1938	Robert O'Mara (Sr.)	5	0	0	0	30
1939	George McAfee (Sr.) Roger Robinson (Sr.)	7 7	0	0	0	42 42
1940	Steve Lach (Jr.)	5	0	0	0	30
1941	Winston Siegfried (Sr.)	14	0	2	0	86
1942	Tom Davis (Jr.)	9	0	0	0	54
1943	Bob Gantt (Jr.)	1	0	41	0	47
1944	Tom Davis (Sr.)	8	0	0	0	48
1945 1946	George Clark (So.) Leo Long (Sr.)	7 7	0	0	0	42 42
1947	George Clark (Sr.)	3	0	0	0	18
1948	Five tied with	3	0	0	0	18
1949	Billy Cox (Jr.)	10	0	0	0	60
1950	Tom Powers (Sr.)	9	0	0	0	54
1951	Charlie Smith (Jr.)	7	0	0	0	42
1952	Red Smith (Jr.)	<u>5</u> 9	0	20 0	0	50 54
1953 1954	ACC Lloyd Caudle (Sr.) ACC Bob Pascal (Jr.)	10	0	0	0	60
1955	Bob Pascal (Sr.)	8	0	0	0	48
1956	Ed Rushton (Jr.)	5	0	0	0	30
1957	Wray Carlton (Jr.)	10	0	14	0	74
1958	ACCWray Carlton (Sr.)	8	0	4	2	56
1959	Jack Wilson (So.)	4	0	0	0	24
1070	Joel Arrington (So.)	4	0	0	0	24
1960 1961	Dean Wright (Jr.)	5 0	<u>0</u> 5	0 16	0	34 31
1962	Billy Reynolds (Jr.) Mike Curtis (So.)	8	0	0	1	50
1963	ACC Jay Wilkinson (Sr.)	12	0	0	0	72
1964	Mike Curtis (Sr.)	4	0	0	0	24
	Chuck Drulis (Jr.)	4	0	0	0	24
1965	Jay Calabrese (So.)	9	0	0	0	54
1966	Jay Calabrese (Jr.)	10	0	0	0	60
1967	Jay Calabrese (Sr.)	5	0	0	0	30
1968	Phil Asack (So.)	8	0	0	1_	50
1969 1970	Leo Hart (Jr.)	<u>7</u>	0	0	0	42
1971	Steve Jones (So.) Ernie Jackson (Sr.)	8	0	0	0	36 48
1972	Steve Jones (Sr.)	6	0	0	0	36
1973	Dave Malechek (Fr.)	0	7	13	0	34
1974	Larry Martinez (Jr.)	8	0	0	0	48
1975	Vince Fusco (Jr.)	0	9	20	0	47
1976	Mike Dunn (So.)	12	0	0	4	80
1977	Scott Wolcott (Sr.)	0	10	19	0	49
1978 1979	Greg Rhett (Jr.)	5 0	7	17	0	30
1980	Scott McKinney (So.) Scott McKinney (Jr.)	0	6	17 28	0	38 46
1981	Cedric Jones (Sr.)	10	0	0	0	60
1982	Chris Castor (Sr.)	13	0	0	0	78
1983	Mike Grayson (Sr.)	10	0	0	0	60
1984	Ken Harper (Jr.)	0	13	9	0	48
1985	Doug Green (So.)	8	0	0	0	48
1986	Doug Peterson (So.)	0	10	14	0	44
1987	Doug Peterson (Jr.)	0	15	34	0	79 70
1988 1989	Doug Peterson (Sr.) ACC Clarkston Hines (Sr.)	17	12	0	<u>0</u> 1	104
1990	Randy Gardner (So.)	0	10	26	0	56
1991	Randy Gardner (Jr.)	0	7	28	0	49
1992	Randy Gardner (Sr.)	0	7	32	0	53
1993	Tom Cochran (So.)	0	9	21	0	48
1994	Robert Baldwin (Sr.)	13	0	0	0	78
1995	Laymarr Marshall (So.)	13	0	0	0	78
1996	Sims Lenhardt (Fr.) Sims Lenhardt (So.)	0	9 16	15	0	42
1997 1998	Sims Lennardt (So.)	0	16	22	0	70 69
1999	Sims Lenhardt (Sr.)	0	14	17	0	59
2000	Chris Douglas (Fr.)	7	0	0	0	42
2001	Chris Douglas (So.)	8	0	0	0	48
2002	Brent Garber (Jr.)	0	14	21	0	63
2003	Chris Douglas (Sr.)	6	0	0	0	36
2004	Matt Brooks (Sr.)	0	13	18	0	57
2005	Justin Boyle (So.)	9	0	0	0	54
2006 2007	Justin Boyle (Jr.)	<u>5</u>	0	0	0	30 54
2008	Eron Riley (Jr.) Nick Maggio (So.)	0	11	28	0	61
2009	Will Snyderwine (So.)	0	17	24	0	75
2010	Will Snyderwine (Jr.)	0	21	32	0	95
2011	Will Snyderwine (Sr.)	0	8	28	0	52
2012	Ross Martin (Fr.)	0	20	46	0	106
2013	Ross Martin (So.)	0	13	58	0	97
2014	Ross Martin (Jr.)	0	19	50	0	107
2015	Ross Martin (Sr.)	0	26	42	0	120
2016	AJ Reed (Fr.)	0	17	37	0	46
2017	Austin Parker (So.)	0	17	33	0	84 76
2018 2019	Collin Wareham (Sr.) AJ Reed (Sr.)	0	9 15	49 34	0	76 79
ムロリブ			13	30	0	69
	Charlie Ham (Fr)	(1)				
2020 2021	Charlie Ham (Fr.) Charlie Ham (So.)	0	14	32	0	74

Place	ekicking			
Year	Name	PAT	FG	Lg
1941	Thompson Prothro (Sr.)	17	-	-,
1942	Bob Gantt (So.)	24	-	-
1943	Bob Gantt (Jr.)	41-46	-	
1944	Harold Raether (Sr.)	18-27	-	
1945	Bert Sutton (Sr.)	23-33	-	
1946	Bob Gantt (Sr.)	13	-	
1947	Paul Stephanz (So.)	6-9	-	
1948	Mike Souchak (So.)	18-21	-	
1949	Mike Souchak (Jr.)	32-38		
1950 1951	Mike Souchak (Sr.) Ray Green (Jr.)	26-29		-
1952	Red Smith (Jr.)	21-30 20-23		<u> </u>
1953	Bernie Jack (Sr.)	7-8	1	
1954	Jim Nelson (Jr.)	25-30	<u> </u>	
1955	Jim Nelson (Sr.)	21-25	0-1	
1956	Bernie Blaney (Sr.)	10-11	0-0	-
1957	Wray Carlton (Jr.)	14-17	0-0	-
1958	Wray Carlton (Sr.)	4-7	0-1	-
1959	Arthur Browning (Sr.)	8-9	2-3	28
1960	William Reynolds (So.)	8-10	3-7	35
1961	William Reynolds (Jr.)	16-19	5-7	39
1962	William Reynolds (Sr.)	18-23	7-11	45
1963	Mike Curtis (Jr.)	11-16	2-6	
1964	Mark Caldwell (Jr.)	10-12	4-9	-
1965	Mark Caldwell (Sr.)	19-24	1-5 3-4	40
1966 1967	Bob Matheson (Sr.) Robert Riesenfeld (Sr.)	15-19	4-13	33 47
1968	David Pugh (So.)	17-18 13-18	2-4	42
1969	David Pugh (Jr.)	15-18	4-9	46
1970	David Pugh (Sr.)	18-20	6-10	-
1971	David Wright (Jr.)	20-22	6-13	44
1972	Hugh Bayless (So.)	8-11	1-3	18
1973	Dave Malechek (Fr.)	13-14	7-18	34
1974	Rich McInturff (Sr.)	8-12	3-8	-
1975	Vince Fusco (Jr.)	20-21	9-16	44
1976	Vince Fusco (Sr.)	16-18	12-20	57
1977	Scott Wolcott (Sr.)	19-20	10-16	43
1978	Scott McKinney (Fr.)	5-7	7-11	45
1979	Scott McKinney (So.)	17-17	7-12	42
1980	Scott McKinney (Jr.)	28-28	6-9	43
1981	Scott McKinney (Sr.)	22-23	12-20	42
1982	John Tolish (So.)	26-27	9-16	43
1983 1984	Ken Harper (So.) Ken Harper (Jr.)	26-28 9-9	10-18 13-16	45 49
1985	Ken Harper (Sr.)	19-23	6-16	29
1986	Doug Peterson (So.)	14-18	10-13	45
1987	Doug Peterson (Jr.)	34-36	15-22	55
1988	Doug Peterson (Sr.)	34-35	12-16	44
1989	Randy Gardner (Fr.)	36-39	9-16	42
1990	Randy Gardner (So.)	26-27	10-13	47
1991	Randy Gardner (Jr.)	28-29	7-12	45
1992	Randy Gardner (Sr.)	32-32	7-16	46
1993	Tom Cochran (So.)	21-23	9-17	43
1994	Tom Cochran (Jr.)	37-40	13-22	44
1995	Tom Cochran (Sr.)	32-33	14-18	45
1996	Sims Lenhardt (Fr.)	15-18	9-15	47
1997	Sims Lenhardt (So.)	22-22	16-20	50
1998	Sims Lenhardt (Jr.)	21-21	16-22	54
1999	Sims Lenhardt (Sr.)	17-17	14-18	50
2000	Brent Garber (Fr.)	16-18	7-12	47
2001	Brent Garber (So.)	18-20	6-9	48
2002 2003	Brent Garber (Jr.) Matt Brooks (Jr.)	21-23 15-17	14-26 6-9	63 44
2003	Brent Garber (Sr.)	5-5	7-12	54
2004	Matt Brooks (Sr.)	18-19	13-19	53
2005	Joe Surgan (Fr.)	15-16	6-8	49
2006	Joe Surgan (So.)	9-12	3-10	40
2007	Nick Maggio (Fr.)	13-13	2-5	40
2008	Nick Maggio (So.)	28-28	11-14	46
	Joe Surgan (Sr.)	0-0	2-4	55
2009	Will Snyderwine (So.)	24-24	17-20	51
	Nick Maggio (Jr.)	9-9	2-4	26
2010	Will Snyderwine (Jr.)	32-32	21-24	52
2011	Will Snyderwine (Sr.)	28-28	8-17	40
2012	Ross Martin (Fr.)	46-47	20-23	52
2013	Ross Martin (So.)	58-58	13-19	53
2014	Ross Martin (Jr.)	50-50	19-21	49
2015	Ross Martin (Sr.)	42-42	26-30	53
2016	AJ Reed (Fr.)	37-38	3-10	46
2017	Austin Parker (So.)	33-35	17-21	84
2018 2019	Collin Wareham (Sr.) AJ Reed (Sr.)	49-51 34-34	9-13 15-18	<u>76</u> 51
2020	Charlie Ham (Fr.)	30-32	13-15	47
2021	Charlie Ham (So.)	32-32	14-20	50
2022	Charlie Ham (So.)	29-29	9-15	56
	******	. =-		

	ing Name	M-	V.d.	A
Year 1939	Name George McAfee (Sr.)	No 40	Yds 1,531	38.28
1940	Steve Lach (Jr.)	43	1,662	38.65
1941	Steve Lach (Sr.)	28	1,285	45.89
1942	Moffat Storer (Sr.)	31	1,108	35.74
1943	Tom Davis (Jr.)	26	882	33.92
1944	Tom Davis (Sr.)	36	1,350	37.50
1945	Gordon Carver (Sr.)	51	1,839	36.06
1946	Buddy Mulligan (Jr.)	49	1,694	34.57
1947	Fred Folger (Jr.)	68	2,913	42.84
1948	Fred Folger (Sr.)	49	1,980	40.41
1949	Billy Cox (Jr.)	51	1,865	36.57
1950	Billy Cox (Sr.)	50	1,802	36.04
1951	Red Smith (So.)	47	1,911	40.66
1952	Worth Lutz (So.)	39	1,501	38.49
1953	Jerry Barger (Jr.)	34	1,210	35.59
1954	Jerry Barger (Sr.)	19	559	29.42
1955	Bob Pascal (Sr.)	33	1,098	33.27
1956	George Dutrow (So.)	14	473	33.79
1957	George Dutrow (Jr.)	45	1,629	36.20
1958	George Dutrow (Sr.)	34	1,116	32.82
1959	Joel Arrington (So.)	44	1,403	31.89
1960	Randy Clark (Jr.)	42	1,520	36.19
1961	Randy Clark (Sr.)	47	1,727	36.75
1962	Robert Hawn (Sr.)	42	1,498	35.67
1963	Rodney Stewart (So.)	53	1,771	33.42
1964	Rodney Stewart (Jr.)	40	1,448	36.20 42.51
1965 1966	Dave Dunaway (Sr.)	41 65	1,743 2,338	35.97
1967	Dave Dunaway (Sr.) Don Baglien (So.)	65 51	1,846	36.20
1968	Wes Chesson (So.)	53	1,795	33.87
1969	Wes Chesson (Jr.)	64	2,405	37.58
1970	Wes Chesson (Sr.)	36	1,353	37.58
1971	Steve Jones (Jr.)	25	932	37.28
1972	Steve Jones (Sr.)	65	2,684	41.29
1973	Robert Grupp (Fr.)	37	1,399	37.81
1974	Robert Grupp (So.)	57	2,317	40.65
1975	Robert Grupp (Jr.)	40	1,722	43.05
1976	Robert Grupp (Sr.)	45	1,794	39.87
1977	Ricky Brummitt (Fr.)	30	1,072	35.73
1978	Ricky Brummitt (So.)	64	2,494	38.97
1979	Ricky Brummitt (Jr.)	82	3,064	37.37
1980	Ricky Brummitt (Sr.)	65	2,685	41.31
1981	John Tolish (Fr.)	60	2,280	38.00
1982	John Tolish (So.)	46	1,899	41.28
1983	John Tolish (Jr.)	53	2,299	43.38
1984	John Tolish (Sr.)	44	1,722	39.14
1985	Anthony Dilweg (Fr.)	54	2,178	40.33
1986	Anthony Dilweg (So.)	56	2,253	40.23
1987	Anthony Dilweg (Jr.)	50	1,909	38.18
1988	Anthony Dilweg (Sr.)	39	1,549	39.72
1989	Randy Gardner (Fr.)	21	708	33.71
1990	Randy Gardner (So.)	36	1,309	36.36
1991	Tim Davis (Jr.)	29	1,098	37.86
1992	Tim Davis (Sr.)	51	2,101	41.20
1993	John Krueger (Fr.)	50	1,966	39.32
1994	John Krueger (So.)	58	2,430	41.90
1995	John Krueger (Jr.)	62	2,517	40.60
1996	Acc John Krueger (Sr.)	58	2,619	45.16
1997	Brian Morton (Fr.) Brian Morton (So.)	59 73	2,445	41.44
1998 1999	Brian Morton (Jr.)	73 73	2,952 3,125	40.44
2000	ACC Brian Morton (Sr.)	77	3,478	45.17
	Trey McDonald (Fr.)	60		38.40
2001 2002	Trey McDonald (Fr.)	49	2,304 1,923	39.25
2002 2003	Trey McDonald (Jr.)	55	2,236	40.66
2003	Trey McDonald (Sr.)	64	2,236	39.70
2004	Chris Sprague (Sr.)	76	3,144	41.37
2005	Alex Feinberg (Sr.)	63	2,366	37.56
2007	Kevin Jones (Fr.)	75	2,871	38.28
2008	Kevin Jones (So.)	71	2,899	40.83
2009	Kevin Jones (Jr.)	54	2,120	39.26
2010	Alex King (Jr.)	55	2,262	41.13
2011	Alex King (Sr.)	50	2,104	42.08
2012	ACCWILL Monday (Fr.)	67	2,991	44.64
2013	Will Monday (So.)	69	2,945	42.68
2014	Will Monday (Jr.)	59	2,537	43.00
2015	Will Monday (Sr.)	65	2,826	43.48
2016	Austin Parker (Fr.)	38	1,556	40.95
2017	Austin Parker (So.)	61	2,565	42.05
2018	Austin Parker (Jr.)	67	2,772	41.37
2019	Austin Parker (Sr.)	66	3,018	45.04
2020	Porter Wilson (Fr.)	53	2,276	42.94
2021	Porter Wilson (So.)	61	2,732	44.79

Year	Name	No	Yds	Avg	TD
1938	Bob Spangler (Sr.)	34	299	8.79	0
1939 1940	George McAfee (Sr.)	37	365	9.87	0
1941					
1942	Buddy Luper (So.)	25	426	17.04	1
1943	Buddy Luper (Jr.)	19	221	11.63	0
1944	George Clark (Fr.)	17	335	19.71	1
1945	Olask (Is)	10	240	1111	•
1946 1947	George Clark (Jr.) Fred Folger (Jr.)	19 33	269 296	14.16 8.97	0
1948	Billy Cox (So.)		120	10.91	0
1949	Noyes Powers (Jr.)	16	205	12.81	0
1950	George Grune (Jr.)	21	136	6.48	0
1951	George Grune (Sr.)	22	158	7.18	0
1952	Richard Sommers (Sr.)	31	228	7.36	1
1953	Jerry Barger (Jr.)	19	222	11.68	0
<u>1954</u> 1955	Bob Pascal (Jr.) Dale Boyd (Sr.)	6 11	33 52	5.50 4.73	0
1956	Robert Brodhead (Jr.)	5	41	8.20	0
1957	George Dutrow (Jr.)	6	45	7.50	0
1958	Floyd Bell (Jr.)	11	127	11.55	1
1959	Joel Arrington (So.)	6	71	11.83	0
1960	Mark Leggett (So.)	10	136	13.60	0
1961	ACC Jay Wilkinson (So.)	22	328	14.91	2
1962 1963	ACC Jay Wilkinson (Jr.) Jay Wilkinson (Sr.)	28 15	259 174	9.25	<u>0</u> 1
1964	John Gutekunst (Jr.)	20	95	4.75	0
1965	John Gutekunst (Sr.)	22	145	6.59	0
1966	Andy Beath (Jr.)	18	169	9.39	1
1967	Robert Hepler (So.)	16	152	9.50	0
1968	Larry Davis (Sr.)	8	77	9.63	0
1969	Rich Searl (So.)	13	115	8.85	0
1970	Rich Searl (Jr.)	27 18	222	8.22 9.72	0
1971 1972	Ernie Jackson (Sr.) Bill Hanenberg (Sr.)	35	175 392	11.20	0
1973	ACC Troy Slade (So.)	39	440	11.28	1
1974	Troy Slade (Jr.)	39	298	7.64	0
1975	ACCTroy Slade (Sr.)	23	283	12.30	0
1976	Earl Cook (Sr.)	17	91	5.35	0
1977	ACC George Gawdun (So.)	14	164	11.71	1
1978	George Gawdun (Jr.)	22 9	166	7.55	0
1979 1980	George Gawdun (Sr.) Dennis Tabron (Jr.)	21	45 159	5.00 7.57	0
1981	Mark Militello (So.)	20	89	4.45	0
1982	Chip Anderson (So.)	1	27	27.00	0
1983	Mike Grayson (Sr.)	12	110	9.17	0
1984	Joby Branion (Sr.)	20	180	9.00	0
1985	ACC Doug Green (Jr.)	15	155	10.33	0
1986	Mike Diminick (So.)	13	59	4.54	0
1987 1988	Mike Diminick (Jr.) Wyatt Smith (Fr.)	23 21	91 142	3.96 6.76	0
1989	Wyatt Smith (So.)	13	147	11.31	0
1990	Brad Breedlove (Fr.)	12	140	11.67	0
1991	Brad Breedlove (So.)	15	105	7.00	0
1992	Keith DuBose (Sr.)	27	301	11.15	0
1993	Brad Breedlove (Sr.)	16	120	7.50	1
1994	Adam Geis (Fr.)	20	188	9.40	0
1995 1996	Reco Owens (Fr.) Adam Geis (Jr.)	12 15	115 95	9.58 6.33	0
1997	Ben Erdeljac (Fr.)	10	95	9.50	0
1998	Ronnie Hamilton (Fr.)	14	94	6.71	0
1999	Scottie Montgomery (Sr.)	8	144	18.00	0
2000	Ronnie Hamilton (Jr.)	18	151	8.39	1
2001	ACC Ronnie Hamilton (Sr.)	20	311	15.55	1
2002	Khary Sharpe (So.)	26	162	6.23	0
2003 2004	Lance Johnson (Jr.) Chris Davis (Fr.)	21 9	105 26	5.00 2.89	0
2005	Chris Davis (FI.)	22	167	7.59	0
2006	Leon Wright (Fr.)	15	91	6.07	0
2007	Leon Wright (So.)	15	85	5.67	0
2008	Lee Butler (Fr.)	7	53	7.57	0
2009	Johnny Williams (So.)	13	108	8.31	0
2010	Lee Butler (Jr.)	21	181	8.62	0
2011	Jamison Crowder (Fr.)	13 11	122	9.39	0
2012 2013	Lee Butler (Sr.) Jamison Crowder (Jr.)	25	187 401	17.00 16.01	2
2014	ACC Jamison Crowder (Sr.)	22	280	12.73	2
2015	Ryan Smith (Jr.)	29	207	7.14	0
2016	Ryan Smith (Sr.)	20	178	8.90	0
2017	T.J. Rahming (Jr.)	13	91	7.00	0
2018	T.J. Rahming (Sr.)	25	146	5.84	0
2019	Josh Blackwell (So.)	13	142	10.92	0
2020	Jontavis Robertson (Fr.)	7	55	7.86	0
2021	Scott Boylan (Gr.) Sahmir Hagans (R-So.)	8 4	73 146	9.13 36.50	1
2022					

Kick	off Return Yards				
Year	Name	No	Yds	Avg	TD
1938	George McAfee (Jr.)	2	58	29.00	0
1939 1940	George McAfee (Sr.)	5	111	22.20	0
1941					
1942	Buddy Luper (So.)	5	119	23.80	0
1943 1944	Tom Davis (Jr.) George Clark (Fr.)	10	113 296	37.67 29.60	0
1945	Gordon Carver (So.)	5	133	26.60	0
1946	George Clark (Jr.)	6	164	27.33	-
1947 1948	Fred Folger (Jr.)	7 12	105 257	15.00	0
1949	John Friedlund (So.) Noyes Powers (Jr.)	6	188	21.42 31.33	<u> </u>
1950	Noyes Powers (Sr.)	5	100	20.00	-
1951 1952	Jack Kistler (So.)	8	176	22.00	0
1952	Jack Kistler (Jr.) Jerry Barger (Jr.)	7 6	109 149	15.57 24.83	0
1954	Jerry Barger (Sr.)	7	139	19.86	0
1955	Bob Pascal (Sr.)	4	87	21.75	0
1956 1957	Bernie Blaney (Sr.) Wray Carlton (Jr.)	<u>5</u> 8	197 192	39.40 24.00	1
1958	Wray Carlton (Sr.)	13	332	25.54	0
1959	Joel Arrington (So.)	7	158	22.57	0
1960 1961	Mark Leggett (So.) Mark Leggett (Jr.)	<u>8</u> 11	149 231	18.63 21.00	0
1962	Jay Wilkinson (Jr.)	10	219	21.90	0
1963	Jay Wilkinson (Sr.)	9	260	28.89	0
1964 1965	John Gutekunst (Jr.) Donald Brannon (So.)	21 9	458 164	21.81 18.22	0
1966	Andy Beath (Jr.)	25	447	17.88	0
1967	Andy Beath (Sr.)	6	156	26.00	0
1968	Ed Hicklin (Sr.)	27	553	20.48	0
1969 1970	Bob Zwirko (So.) Steve Jones (So.)	22 15	407 366	18.50 24.40	0
1971	Ernie Jackson (Sr.)	15	356	23.73	0
1972	Thomas Maloney (Fr.)	9	185	20.56	0
1973 1974	Troy Slade (So.) Troy Slade (Jr.)	25 27	611 528	24.44 19.56	0
1975	Troy Slade (Sr.)	31	618	19.94	0
1976	ACC Art Gore (Sr.)	22	563	25.59	0
1977 1978	Craig Hoskins (So.) Craig Hoskins (Jr.)	21 17	477 380	22.71	0
1979	ACC Cedric Jones (So.)	20	542	27.10	1
1980	ACC Dennis Tabron (Jr.)	11	251	22.82	0
1981 1982	Cedric Jones (Sr.) Greg Boone (Sr.)	12	214	17.83 35.33	<u>0</u>
1983	Julius Grantham (Fr.)	20	442	22.10	0
1984	Mike Atkinson (Sr.)	26	579	22.27	0
1985	Stanley Monk (So.)	22	455	20.68	0
1986 1987	Stanley Monk (Jr.) Randy Jones (Fr.)	14 20	258 395	18.43 19.75	0
1988	Quinton McCracken (Fr.)	19	483	25.42	1
1989	Randy Jones (Jr.)	23	477	20.74	0
1990 1991	ACCRandy Jones (Sr.) Brad Breedlove (So.)	24 17	678 420	28.25	<u>2</u>
1992	² Brad Breedlove (Jr.)	15	438	29.20	0
1993	Leroy Gallman (Jr.)	29	674	23.24	1
1994 1995	Tijan Redmon (Jr.) Tijan Redmon (Sr.)	11 45	265 1065	24.09	0
1996	Richmond Flowers (Fr.)	27	512	19.96	0
1997	Scottie Montgomery (So.)	26	596	22.92	0
1998 1999	Richmond Flowers (Jr.) Scottie Montgomery (Sr.)	20	457 587	22.85 27.95	0 1
2000	3Chris Douglas (Fr.)	35	766	21.89	0
2001	Chris Douglas (So.)	37	775	20.95	0
2002	Ronnie Elliott (Fr.)	17	294	17.29	0
2003 2004	Senterrio Landrum (Jr.) Chris Davis (Fr.)	25 20	709 516	28.36 25.80	<u>0</u>
2005	Chris Davis (So.)	20	425	21.25	0
2006	Jabari Marshall (So.)	38	953	25.08	0
2007 2008	Jabari Marshall (Jr.) Jabari Marshall (Sr.)	38 31	933 744	24.55 24.00	1
2009	Desmond Scott (Fr.)	18	452	25.11	0
2010	Josh Snead (Fr.)	22	483	22.96	0
2011	Jamison Crowder (Fr.)	38	814	21.42	0
2012 2013	Lee Butler (Sr.) DeVon Edwards (Fr.)	17 19	342 574	20.12 30.21	2
2014	DeVon Edwards (So.)	29	745	25.69	1
2015	^{ACC} DeVon Edwards (Jr.)	24	700	29.17	3
2016	Shaun Wilson (Jr.)	37	924	24.97	1
2017 2018	Shaun Wilson (Sr.) Deon Jackson (So.)	26 23	609 502	23.42	0
2019	Damond Philyaw-Johnson (So.)	17	549	32.29	2
2020	Damond Philyaw-Johnson (Jr.)	18	349	19.39	0
2021 2022	Jaylen Stinson (So.) Jaylen Stinson (Jr.)	34 15	818 380	24.06 25.33	<u>2</u>
	,				

	Tackles	Cala	8.4	Tatal
Year	Name	Solo	Ast	Total
1973	ACC Keith Stoneback (Jr.)	- 71	- (2	173
1974	Keith Stoneback (Sr.)	71 82	63	134
1975 1976	Dave Meier (Sr.) Jim Reilly (Jr.)	8 <u>2</u> 76	68 61	150 137
1977	Carl McGee (Jr.)		75	134
1978	Carl McGee (Sr.)	49	85	134
1979	Greg Stroud (Jr.)	64	19	83
1980	Jim Tyson (Jr.)	73	52	125
1981		91	73	164
1982	Emmett Tilley (Jr.) Emmett Tilley (Sr.)	88	28	116
1983	Nick Buonoconti (So.)	54	43	97
1984	Mike Junkin (So.)	49	56	105
1985	ACC Mike Junkin (Jr.)	105	57	162
1986	ACC Mike Junkin (Sr.)	110	78	188
1987		77		144
1988	Jim Godfrey (Sr.)	88	67 62	150
	ACCErwin Sampson (Fr.)			
1989	George Edwards (Sr.)	62	54	116
1990	Mark Allen (Jr.)	54	67	121
1991	Darrell Spells (Jr.)	73	51	124
1992	Darrell Spells (Sr.)	71	48	119
1993	Brad Sherrod (Sr.)	71	42	113
1994	Billy Granville (So.)	69	46	115
1995	Ray Farmer (Sr.)	72	39	111
1996	Billy Granville (Sr.)	61	73	134
1997	Chike Egbuniwe (Sr.)	82	50	132
1998	Ryan Stallmeyer (Jr.)	45	40	85
1999	Ryan Stallmeyer (Sr.)	70	40	110
2000	Ryan Fowler (Fr.)	59	28	87
2001	Ryan Fowler (So.)	70	57	127
2002	Ryan Fowler (Jr.)	78	67	145
2003	Terrell Smith (Sr.)	75	65	140
2004	Giuseppe Aguanno (Sr.)	58	36	94
2005	Michael Tauiliili (Fr.)	56	36	92
2006	Michael Tauiliili (So.)	32	62	94
2007	Vincent Rey (So.)	49	62	111
2008	ACC Michael Tauiliili (Sr.)	63	77	140
2009	Vincent Rey (Sr.)	44	54	98
2010	Abraham Kromah (Sr.)	47	82	129
2011	Matt Daniels (Sr.)	65	61	126
2012	Walt Canty (Sr.)	53	56	109
2013	ACC David Helton (Jr.)	46	87	133
2014	ACC David Helton (Sr.)	50	84	134
2015	Dwayne Norman (Sr.)	63	51	114
2016	Joe Giles-Harris (Fr.)	55	52	107
2017	Joe Giles-Harris (So.)	54	71	125
2018	Joe Giles-Harris (Jr.)	34	46	80
2019	Koby Quansah (Sr.)	42	63	105
2020	Shaka Heyward (So.)	49	31	80
2021	Shaka Heyward (Jr.)	38	60	98
2022	Darius Joiner (Gr.)	62	35	97
Tackl	os For Loss			

Tackles For Loss Name TFL Jeffrey Green (Jr.) 9.0 Carl McGee (Jr.) 9.0 Andy Schoenhoft (Sr.) & Eric Drescher (Jr.) 7.0 1979 Charles Bowser (So.) 8.5 Jimmy Tyson (So.) 7.0 1981 Charles Bowser (Sr.) 18.5 1982 Chris Arendt (Sr.) 8.0 1983 Harry Ward (So.) 8.0 Reggie Andrews (Jr.) 10.0 1985 ACC Reggie Andrews (Sr.) 21.5 Mike Junkin (So.) 15.0 1987 Dave Demore (Sr.) 12.0 1988 Anthony Allen (Jr.) 14.5 1989 John McDonald (Sr.) 10.0 Scott Youmans (So.) 13.0 Duane Marks (So.) & David Wafle (So.) 1991 8.0 1992 David Wafle (Jr.) 17.0 James Kirkland (So.) ACC John Zuanich (Jr.) 1993 13.0 1994 16.0 1995 James Kirkland (Sr.) 14.0 1996 Chris Combs (Fr.) 11.0 1997 Chris Combs (So.) 17.0 1998 Chris Combs (Jr.) 14.5 1999 Chris Combs (Sr.) 15.0 2000 Ryan Fowler (Fr.) 13.0 Ryan Fowler (So.) & Nate Krill (Sr.) ACC Shawn Johnson (Jr.) 2001 7.0 2002 19.5 Phillip Alexander (Jr.) 18.5 2003 2004 Justin Kitchen (Jr.) 8.0 2005 Michael Tauiliili (Fr.) 10.0 2006 Codey Lowe (Sr.) 14.0 2007 Michael Tauiliili (Jr.) 13.0 2008 Greg Akinbiyi (Sr.) 14.5 Ayanga Okpokowuruk (Sr.) 9.5 9.5 2009

2010

Abraham Kromah (Sr.)

011 012	Kallan Bassing (Ca.)	7.0		Dan Albaran (In)	2 0		^	
JIZ	Kelby Brown (So.) Jordon Byas (Sr.)	7.0		Don Altman (Jr.) Bob Garda (Sr.)	3 0 3 22		0	Leonard Johnson (Fr.) 1 53 53.00 Marquis Waters (So.) 1 10 10.00
013	Kenny Anunike (Sr.6)	13.5	1961	Jack Wilson (Sr.)	4 105		1 2019	
014	Jeremy Cash (Jr.)	10.5	1962	Paul Bengel (Sr.)	3 73	24.33	0	Leonard Johnson (So.) 2 0 0.00
015	Jeremy Cash (Sr.)	18.0		Mike Curtis (Jr.)	3 41	13.67	0	Marquis Waters (Sr.) 2 17 8.50
016	Corbin McCarthy (Sr.)	12.0	1963	Stan Crisson (Sr.)	3 44		1 202	20 Jeremiah Lewis (So.) 2 0 0.00
)17	Joe Giles-Harris (So.)	16.0	1964	Mike Shasby (So.)	3 26		0	Michael Carter II (Sr.) 2 33 16.50
)18	Victor Dimukeje (So.)	7.5	1965	Andy Beath (So.)	4 6		0 202	
119	Chris Rumph II (So.)	12.5	1966	Art Vann (Jr.)	3 24		0	Jeremiah Lewis (Jr.) 2 35 17.5
20	Chris Rumph II (Jr.)	12.5	1967	ACC Andy Beath (Sr.)	6 4		0 202	
21	Shaka Heyward (Jr.)	11.5	1968	Dick Biddle (So.)	2 36		0	Darius Joiner (Gr.) 2 3 1.50
22	DeWayne Carter (R-Jr.)	11.0		Ed Hicklin (Sr.)	2 38		0	Shaka Heyward (R-Sr.) 2 8 4.00
	tankash Casha			David Trice (So.)	2 36		0	Jaylen Stinson (Jr.) 2 28 14.00
	terback Sacks		1969	Ernie Jackson (So.)	4 2		0	an Danafaran
ar	Name	QBS		Rich Searl (So.)	4 92			iss Breakups
8	Eric Drescher (Jr.)	5.0	1970	Rich Searl (Jr.)	7 78		0 Yea	
9	Charles Bowser (So.)	4.5	1971	Michael Davies (Sr.)	5 36		0 1976	
0	Greg Blackwell (Fr.)	4.0		William Hanenberg (Jr.)	5 75		0 1977	
1	ACC Charles Bowser (Sr.)	17.5		Rich Searl (Sr.)	5 27		0 1978	
2	Glen Barner (Sr.)	4.0	1972	Ben Fordham (So.)	4 29	7.25	0 1979	
3	Jerome Ley (Sr.), Murray Youmans (Fr.) & Harry Ward (So.)	2.0	1973	Jeff Christopher (Jr.)	2 6		0 1980	
4	Reggie Andrews (Jr.)	4.0		Charles Cox (Sr.)	2 3		0 1981	
5	Acc Reggie Andrews (Sr.)	10.5	1974	Jeff Christopher (Sr.)	4 74	18.50	0 1982	,
6	Brian Bernard (Jr.), James Godfrey (Jr.), Mike Junkin (S		1975	ACC Robert Grupp (Jr.)	4 72		0 1983	* *
	Jeffrey Patten (So.) & Murray Youmans (Sr.)	2.0	1976	Kirk May (Sr.)	2 3		0 1984	
7	David Demore (Sr.)	5.0	1977	Earl Cook (Sr.)	2 63	31.50	1 1985	
B	John McDonald (Jr.)	5.0		Bill King (Jr.)	2 44		1 1986	
9	Tom Corpus (Jr.)	5.5		Richard Sommers (Jr.)	2 23		0 1987	
)	Tom Corpus (Sr.)	5.0	1978	Richard Sommers (Sr.)	4 38		0 1988	
	Duane Marks (So.)	6.0	1979	Craig Hoskins (Sr.)	6 25		0 1989	
2	David Wafle (Jr.)	4.0	1980	ACC Dennis Tabron (Jr.)	5 132		1 1990	
3	James Kirkland (So.)	7.0	1981	Bill Obremskey (So.)	6 44		0 1991	
4	David Hawkins (Sr.)	6.0	1982	Johnny Hill (So.)	4 42		0 1992	
5	James Kirkland (Sr.) & Brian McCormack (Fr.)	2.0	1983	Chet Gee (Sr.)	4 44		0 1993	
5	Chris Combs (Fr.)	8.0	1984	Johnny Hill (Sr.)	4 0		0 1994	
7	Chris Combs (So.)	6.0	1985	Bob Calamari (So.)	2 3		0 1995	
3	Chris Combs (Jr.) & Kendral Knight (Jr.)	4.0		Mark Moseley (Sr.)	2 44		0 1996	
)	Kendral Knight (Sr.)	4.0		Allen Scales (Sr.)	2 0		0 1997	
0	Ryan Fowler (Fr.)	7.0	1986	Mike Junkin (Sr.)	3 2	0.67	0 1998	
1	Ryan Fowler (So.)	3.0	1987	Dewayne Terry (Sr.)	5 19		0 1999	<u> </u>
2	ACC Shawn Johnson (Jr.)	12.0	1988	Wyatt Smith (Fr.)	3 -1		0 200	
3	Matt Zielinski (Sr.)	7.0	1989	Wyatt Smith (So.)	6 110	18.33	2 200	11 Ronnie Hamilton (Sr.)
4	Eli Nichols (So.) & Justin Kitchen (Jr.)	3.0	1990	Erwin Sampson (Jr.)	3 14	4.67	0 200	2 Kenneth Stanford (So.)
)5	Eli Nichols (Jr.)	3.0	1991	Keith DuBose (Jr.)	3 21	7.00	0 200	
)6	Patrick Bailey (Jr.)	3.5		Derrick Jackson (Jr.)	3 70	23.33	1 200)4 John Talley (So.)
)7	Patrick Bailey (Sr.) & Vince Oghobaase (So.)	4.5		Wyatt Smith (Sr.)	3 80		1 200	
08	Greg Akinbiyi (Sr.) & Vince Oghobaase (Jr.)	6.0	1992	Tee Edwards (Fr.)	2 24		0 200	
)9	Ayanga Okpokowuruk (Sr.)	6.0		Sean Thomas (Jr.)	2 113	56.50	1 200	7 Leon Wright (So.)
10	Patrick Egboh (Sr.)	4.5	1993	Sean Thomas (Sr.)	4 44		0 200	
11	Kenny Anunike (Jr.)	4.0	1994	Brandon Pollock (So.)	3 55		0 200	
2	Kenny Anunike (Sr.)	6.0		Zaid Abdul-Aleem (Sr.)	3 0		0 2010	* *
3	Kenny Anunike (Sr. ⁶)	6.0	1995	Alonzo Moyer (Fr.)	1 40		1 2011	
4	Jeremy Cash (Jr.)	5.5	1996	Tawambi Settles (Jr.)	1 14		0 2012	
5	Jeremy Cash (Sr.)	2.5	1997	Eric Jones (So.)	4 64		0 2013	
6	A.J. Wolf (Sr.)	5.5	1998	Kenan Holley (Sr.)	3 44	14.67	0 2014	4 DeVon Edwards (So.)
7	Mike Ramsay (Sr.)	5.5	1999	Darius Clark (Sr.)	5 102	20.40	0 2015	5 Breon Borders (Jr.)
8	Victor Dimukeje (So.)	3.5	2000	Ronnie Hamilton (Jr.)	2 0	-	0 2016	
9	Victor Dimukeje (Jr.)	8.5		Fred Harris (Sr.)	2 21	10.50	0 2017	
0	Chris Rumph II (Sr.)	8.0		Jeff Phillips (So.)	2 0	-	0 2018	
1	R.J. Oben (So.)	5.0	2001	Alex Green (Fr.)	1 0	-	0 2019	
22	DeWayne Carter (R-Jr.)	5.5		Ryan Fowler (So.)	1 0	-	0 202	
	Brandon Johnson (So.)	5.5		Ronnie Hamilton (Sr.)	1 0	-	0 202	
				Micah Harris (Fr.)	1 0	-	0	Josh Blackwell (Gr.)
ter	ceptions			Anthony Roberts (So.)	1 20	20.00	1 202	
Г	Name No Yds Ave	g TD		Jamyon Small (Jr.)	1 13		0	Datrone Young (Gr.)
	Bob Spangler (Sr.) 5 48 9.60			Kenneth Stanford (Fr.)	1 0		0	Joshua Pickett (So.)
3	George McAfee (Sr.) 4 56 14.00		2002	Alex Green (So.)	3 31		0	
				Terrell Smith (Jr.)	3 17		0 To	tal Passes Defended
)	-			Kenneth Stanford (So.)	3 -7		0 Yea	
)	<u>-</u>			Temo George (Sr.)	2 2		0 1976	
)		0 0	2003		L L		0 1977	
)	-		2003	Alex Green (Jr.)	2 4	2.00		
) !	- Buddy Luper (So.) 4 104 26.00	0 0	2003				0 1978	8 Richard Sommers (Sr.) 4 13
:	- Buddy Luper (So.) 4 104 26.00 R.J. McDougal (Sr.) 3 54 18.00	0 0 7 1	2003	Alex Green (Jr.)	2 4			
	Buddy Luper (So.) 4 104 26.00 R.J. McDougal (Sr.) 3 54 18.00 Ed Sharkey (Fr.) 3 41 13.6	0 0 7 1		Alex Green (Jr.) John Talley (Fr.)	2 4 2 0	43.00		9 Craig Hoskins (Sr.) 6 6
	Buddy Luper (So.) 4 104 26.00 R.J. McDougal (Sr.) 3 54 18.00 Ed Sharkey (Fr.) 3 41 13.6 Gordon Carver (Sr.) 3 135 45.00	0 0 7 1 0 2	2004	Alex Green (Jr.) John Talley (Fr.) John Talley (So.)	2 4 2 0 4 172	43.00	2 0 1980	9 Craig Hoskins (Sr.) 6 6 0 Dennis Tabron (Jr) 5 4
	Buddy Luper (So.) 4 104 26.00 R.J. McDougal (Sr.) 3 54 18.00 Ed Sharkey (Fr.) 3 41 13.60 Gordon Carver (Sr.) 3 135 45.00	0 0 7 1 0 2	2004 2005	Alex Green (Jr.) John Talley (Fr.) John Talley (So.) John Talley (Jr.)	2 4 2 0 4 172 5 73	43.00 14.60 21.43	2 0 1980	9 Craig Hoskins (Sr.) 6 6 0 Dennis Tabron (Jr) 5 4 1 Bill Obremskey (So.) 6 7
	Buddy Luper (So.)	$\begin{array}{cccc} 0 & 0 \\ 7 & 1 \\ 0 & 2 \end{array}$ $\begin{array}{cccc} 0 & 0 \\ 0 & 1 \end{array}$	2004 2005 2006	Alex Green (Jr.) John Talley (Fr.) John Talley (So.) John Talley (Jr.) ACC John Talley (Sr.) Michael Tauiliili (Jr.)	2 4 2 0 4 172 5 73 7 150	- 43.00 14.60 21.43 12.67	2 1979 0 1980 1 1981 0 1982	9
3		$\begin{array}{cccc} 0 & 0 \\ 7 & 1 \\ 0 & 2 \end{array}$ $\begin{array}{cccc} 0 & 0 \\ 0 & 1 \end{array}$	2004 2005 2006	Alex Green (Jr.) John Talley (Fr.) John Talley (So.) John Talley (Jr.) ACC John Talley (Sr.)	2 4 2 0 4 172 5 73 7 150 3 38	43.00 14.60 21.43 12.67 3.00	2 1979 0 1980 1 1981 0 1983 0 1983	9
22 33 44 55 55 55 77	Buddy Luper (So.)	0 0 7 1 0 2 0 0 0 1 3 - 8 -	2004 2005 2006 2007	Alex Green (Jr.) John Talley (Fr.) John Talley (So.) John Talley (Sr.) ACC John Talley (Sr.) Michael Tauiliiii (Jr.) Leon Wright (So.) Michael Tauiliiii (Sr.)	2 4 2 0 4 172 5 73 7 150 3 38 3 9 4 15	- 43.00 14.60 21.43 12.67 3.00 3.75	2 1979 0 1980 1 1981 0 1983 0 1983	9
9 0 2 3 4 5 6 7	Buddy Luper (So.)	0 0 7 1 0 2 0 0 0 1 3 - 8 -	2004 2005 2006 2007 2008 2009	Alex Green (Jr.) John Talley (Fr.) John Talley (So.) John Talley (Jr.) Acc John Talley (Sr.) Michael Tauiliiii (Jr.) Leon Wright (So.) Michael Tauiliiii (Sr.) Leon Wright (Sr.)	2 4 2 0 4 172 5 73 7 150 3 38 3 9 4 15 5 146	- 43.00 14.60 21.43 12.67 3.00 3.75 29.20	2 1979 0 1980 1 1981 0 1983 0 1983 0 1984 2 1985	9
9 9 9 2 2 3 3 4 4 5 5 5 7 7	Buddy Luper (So.)	0 0 7 1 0 2 0 0 0 1 3 - 8 - 0 -	2004 2005 2006 2007 2008 2009 2010	Alex Green (Jr.) John Talley (Fr.) John Talley (So.) John Talley (Jr.) ACC John Talley (Sr.) Michael Tauiliili (Jr.) Leon Wright (So.) Michael Tauiliili (Sr.) Leon Wright (Fr.) Ross Cockrell (Fr.)	2 4 2 0 4 172 5 73 7 150 3 38 3 9 4 15 5 146 3 15	43.00 14.60 21.43 12.67 3.00 3.75 29.20 5.00	2 1979 0 1980 1 1981 0 1982 0 1983 0 1984 2 1985 0 1986	9
9 9 9 2 2 3 3 4 4 5 5 6 6 7 7	Buddy Luper (So.)	0 0 7 1 0 2 0 0 0 1 3 - 8 - 0 - 0 0	2004 2005 2006 2007 2008 2009 2010 2011	Alex Green (Jr.) John Talley (Fr.) John Talley (So.) John Talley (Jr.) ***CJohn Talley (Sr.) Michael Tauiliili (Jr.) Leon Wright (So.) Michael Tauiliili (Sr.) Leon Wright (Sr.) Ross Cockrell (Fr.) Matt Daniels (Sr.)	2 4 2 0 4 172 5 73 7 150 3 38 3 9 4 15 5 146 3 15 2 43	43.00 14.60 21.43 12.67 3.00 3.75 29.20 5.00 21.50	2 1979 0 1980 1 1 1981 0 1983 0 1983 0 1984 2 1989 0 1986	9
9 00 1 22 23 33 44 55 66 77 88 99 00	Buddy Luper (So.)	0 0 0 7 1 0 2 0 0 0 0 0 1 3 - 0 0 0 0 0 0 0 0 0 0 0 0 0 0 0 0 0 0	2004 2005 2006 2007 2008 2009 2010 2011 2012	Alex Green (Jr.) John Talley (Fr.) John Talley (So.) John Talley (Jr.) ACC John Talley (Sr.) Michael Tauilliil (Jr.) Leon Wright (So.) Michael Tauilliil (Sr.) Leon Wright (Fr.) Mat Daniels (Sr.) ACC Ross Cockrell (Fr.)	2 4 2 0 4 172 5 73 7 150 3 38 3 9 4 15 5 146 3 15 2 43 5 46	43.00 14.60 21.43 12.67 3.00 3.75 29.20 5.00 21.50 9.20	2 1979 0 1980 1 1981 0 1983 0 1983 0 1984 2 1989 0 1986 0 1986	9
9 00 1 22 33 44 55 66 7 7	Buddy Luper (So.)	0 0 0 7 1 1 0 2 2 0 0 0 1 3 3 - 0 0 0 0 0 0 0 0 0 0 0 0 0 0 0 0 0	2004 2005 2006 2007 2008 2009 2010 2011	Alex Green (Jr.) John Talley (Fr.) John Talley (So.) John Talley (Jr.) ****Cohn Talley (Sr.) Michael Tauiliiii (Jr.) Leon Wright (So.) Michael Tauiliiii (Sr.) Leon Wright (Sr.) Ross Cockrell (Fr.) Matt Daniels (Sr.) ***	2 4 2 0 4 172 5 73 7 150 3 38 3 9 4 15 5 146 3 15 2 43 5 46 4 51	43.00 14.60 21.43 12.67 3.00 3.75 29.20 5.00 21.50 9.20 12.75	2 1979 0 1980 1 1981 0 1983 0 1983 0 1983 0 1984 0 1986 0 1986 0 1988	9
9 0 1 1 2 2 3 3 4 4 5 5 6 6 7 7	Buddy Luper (So.)	0 0 0 7 1 1 0 2 2 0 0 0 1 3 3 - 0 0 0 0 0 0 0 0 0 0 0 0 0 0 0 0 0	2004 2005 2006 2007 2008 2009 2010 2011 2012 2013	Alex Green (Jr.) John Talley (Fr.) John Talley (So.) John Talley (Jr.) ***********************************	2 4 2 0 4 172 5 73 7 150 3 38 3 9 4 15 5 146 3 15 2 43 5 46 4 51 4 18	43.00 14.60 21.43 12.67 3.00 3.75 29.20 5.00 21.50 9.20 12.75 4.50	2 1979 0 1980 1 1981 0 1983 0 1983 0 1984 2 1985 0 1986 0 1988 0 1988 0 1988	9
9 0 1 1 2 2 3 3 4 4 5 6 6 7 7 8 8 9 9 0 0	Buddy Luper (So.)	0 0 0 7 1 0 2 0 0 0 0 1 3 0 0 0 0 0 0 0 0 0 0 0 0 0 0	2004 2005 2006 2007 2008 2009 2010 2011 2012 2013	Alex Green (Jr.) John Talley (Fr.) John Talley (So.) John Talley (Jr.) Acc John Talley (Sr.) Michael Tauiliili (Jr.) Leon Wright (So.) Michael Tauiliili (Sr.) Leon Wright (Fr.) Ross Cockrell (Fr.) Matt Daniels (Sr.) Acc Ross Cockrell (Jr.) Breon Borders (Fr.) Jeremy Cash (So.) Breon Borders (So.)	2 4 2 0 4 172 5 73 7 150 3 38 3 9 4 15 5 146 3 15 2 43 5 46 4 51 4 18 3 15	43.00 14.60 21.43 12.67 3.00 3.75 29.20 5.00 21.50 9.20 12.75 4.50 5.00	2 1979 0 1980 1 1981 0 1982 0 1983 0 1984 2 1986 0 1986 0 1986 0 1986 0 1986 0 1986 0 1986	9
9 0 1 1 2 3 3 4 5 5 6 6 7 7 8 9 9 0	Buddy Luper (So.)	0 0 0 7 1 0 2 0 0 0 1 3 - 0 0 0 0 0 0 1 0 0 0 0 0 0 0 1 0 0 0 0	2004 2005 2006 2007 2008 2009 2010 2011 2012 2013	Alex Green (Jr.) John Talley (Fr.) John Talley (So.) John Talley (Jr.) ACC John Talley (Jr.) ACC John Talley (Sr.) Michael Tauiliili (Jr.) Leon Wright (So.) Michael Tauiliilii (Sr.) Leon Wright (Sr.) Ross Cockrell (Fr.) Matt Daniels (Sr.) ACC Ross Cockrell (Jr.) Breon Borders (Fr.) Jeremy Cash (So.) Breon Borders (So.) Breon Borders (Jr.)	2 4 2 0 4 172 5 73 7 150 3 38 3 9 4 15 5 146 3 15 2 43 5 46 4 51 4 18 3 15 3 6	43.00 14.60 21.43 12.67 3.00 3.75 29.20 21.50 9.20 12.75 4.50 2.00	2 1975 0 1980 1 1981 0 1983 0 1983 0 1984 0 1984 0 1986 0 1986 0 1986 0 1986 0 1988 0 1988 0 1988	9
8 9 0 1 1 2 3 3 4 4 5 5 6 6 7 7 5 6 6 7 7 9 9 9 9 9 9 9 9 9 9 9 9 9 9 9 9	Buddy Luper (So.)	0 0 0 7 1 0 2 0 0 0 0 0 0 0 0 0 0 0 0 0 0 0 0 0	2004 2005 2006 2007 2008 2009 2010 2011 2012 2013 2014 2015 2016	Alex Green (Jr.) John Talley (Fr.) John Talley (So.) John Talley (Sr.) Michael Tauiliiii (Jr.) Leon Wright (So.) Michael Tauiliiii (Jr.) Leon Wright (Sr.) Ross Cockrell (Fr.) Matt Daniels (Sr.) AccRoss Cockrell (Jr.) Breon Borders (Fr.) Jeremy Cash (So.) Breon Borders (So.) Breon Borders (Jr.) Deondre Singleton (Sr.)	2 4 2 0 4 172 5 73 7 150 3 38 3 9 4 15 5 146 3 15 2 43 5 46 4 51 4 18 3 15 3 6 3 0	43.00 14.60 21.43 12.67 3.00 3.75 29.20 5.00 21.50 9.20 12.75 4.50 5.00 0.00	2 1975 0 1980 1 1981 0 1983 0 1983 0 1983 2 1983 2 1983 0 1980 0 1980 0 1980 0 1980 0 1980 0 1980 0 1980	9
9 0 1 1 2 3 3 4 5 5 6 6 7 7 8 9 9 0	Buddy Luper (So.)	0 0 0 7 1 1 0 2 2 0 0 0 1 3 3 - 0 0 0 0 0 1 7 0 0 0 0 1 1 0 0 0 1 1 0 0 0 0	2004 2005 2006 2007 2008 2009 2010 2011 2012 2013	Alex Green (Jr.) John Talley (Fr.) John Talley (So.) John Talley (Jr.) ACC John Talley (Jr.) ACC John Talley (Sr.) Michael Tauiliili (Jr.) Leon Wright (So.) Michael Tauiliilii (Sr.) Leon Wright (Sr.) Ross Cockrell (Fr.) Matt Daniels (Sr.) ACC Ross Cockrell (Jr.) Breon Borders (Fr.) Jeremy Cash (So.) Breon Borders (So.) Breon Borders (Jr.)	2 4 2 0 4 172 5 73 7 150 3 38 3 9 4 15 5 146 3 15 2 43 5 46 4 51 4 18 3 15 3 6	43.00 14.60 21.43 12.67 3.00 3.75 29.20 21.50 9.20 12.75 4.50 2.00 0.00	2 1975 0 1980 1 1981 0 1983 0 1983 0 1984 0 1984 0 1986 0 1986 0 1986 0 1986 0 1988 0 1988 0 1988	9

1993	Sean Thomas (Sr.)	4	4	8
1994	Brandon Pollock (So.)	3	11	14
1995	Sidney Wells (Sr.)	2	8	10
1996	Darius Clark (Fr.)	1	5	6
	Lamar Grant (Fr.)	1	5	6
	Tawambi Settles (Jr.)	1	5	6
1997	Tawambi Settles (Sr.)	1	11	12
1998	Darius Clark (Jr.)	1	10	11
1999	Darius Clark (Sr.)	5	8	13
2000	Ronnie Hamilton (Jr.)	2	6	8
2001	Ronnie Hamilton (Sr.)	1	9	10
2002	Kenneth Stanford (So.)	3	11	14
2003	Kenneth Stanford (Jr.)	1	12	13
2004	John Talley (So.)	4	14	18
2005	John Talley (Jr.)	5	8	13
2006	John Talley (Sr.)	7	8	15
2007	Leon Wright (So.)	3	8	11
2008	Michael Tauiliili (Sr.)	4	5	9
2009	Leon Wright (Sr.)	5	8	13
2010	Ross Cockrell (Fr.)	3	7	10
2011	Matt Daniels (Sr.)	2	14	16
2012	Ross Cockrell (Jr.)	5	13	18
2013	Ross Cockrell (Sr.)	3	13	16
2014	DeVon Edwards (So.)	1	9	10
2015	Breon Borders (Jr.)	3	9	12
2016	Breon Borders (Sr.)	2	11	13
2017	ACC Mark Gilbert (So.)	6	15	21
2018	Michael Carter II (So.)	1	6	7
2019	Michael Carter II (Jr.)	1	8	9
	Leonard Johnson (So.)	2	7	9
	Marquis Waters (Sr.)	2	7	9
2020	Jeremiah Lewis (So.)	2	10	12
2021	Lummie Young IV (Sr.)	1	7	8
2022	Brandon Johnson (So.)	2	7	9

QB Pressures

Year	Name	No
1994	David Hawkins (Sr.)	26
1995	James Kirkland (Sr.)	12
1996	Chris Combs (Fr.)	6
1997	Chris Combs (So.)	23
1998	Chris Combs (Jr.)	18
1999	Chris Combs (Sr.)	10
2000		
2001	Charles Porter (Sr.)	5
2002	Matt Zielinski (Jr.)	19
2003	Matt Zielinski (Sr.)	12
2004	Casey Camero (So.)	9
2005	Eli Nichols (Jr.)	5
2006	Patrick Bailey (Jr.) & Jeramy Edwards (Sr.)	5
2007	Wesley Oglesby (Fr.)	7
2008	Vince Oghobaase (Jr.) & Michael Tauiliili (Sr.)	5
2009	Patrick Egboh (Jr.)	6
2010	Kelby Brown (Fr.)	5
2011	Austin Gamble (Jr.) & Charlie Hatcher (Sr.)	3
2012	Dezmond Johnson (So.)	3
2013	Kelby Brown (Jr.)	8
2014	Jeremy Cash (Jr.)	5
	David Helton (Sr.)	5
2015	Jeremy Cash (Sr.)	8
2016	A.J. Wolf (Sr.)	7
2017	Joe Giles-Harris (So.)	9
	Mike Ramsay (Sr.)	9
2018	Victor Dimukeje (So.)	9
2019	Chris Rumph II (So.)	11
2020	Victor Dimukeje (Sr.) & Chris Rumph II (Jr.)	5
2021	R.J. Oben (R-So.)	8
2022	R.J. Oben (R-Jr.)	10

Fumble Recoveries

Year	Name	No
1969	Curt Rawley (Jr.)	3
1970	John Cappellano (Sr.)	2
	Ernie Jackson (Jr.)	2
1971	Mike Davies (Sr.)	2 3 4
1972	Ernest Clark (So.)	4
1973		
1974		
1975		
1976	Dan Brooks (So.)	6
1977	Jack Algor (Jr.), George Gawdun (So.),	
	Derrick Mashore (Jr.) & Lyman Smith (Sr.)	2
1978	Carl McGee (Sr.)	3
1979	George Gawdun (Sr.)	6
1980	Ed Brown (Sr.)	3
1981	Charles Bowser (Sr.)	2
1982	Jay Foxworthy (So.) & Bill Obremskey (Jr.)	2
1983	Ralph Alderman (Jr.) & Darryl Brunson (Jr.)	2
1984	David Adams (Jr.), Johnny Hill (Sr.) & Mike Junkin (So.)	2 3 6 3 2 2 2 2 2 3
1985	Fonda Williams (Fr.)	3
1985	ronda Williams (Fr.)	

1004	Dayo Domoro (Ir.)	_
1986 1987	Dave Demore (Jr.) John Howell (So.)	<u>5</u>
1988	John McDonald (Jr.)	
1989	Mark Allen (So.) & Carey Metts (Sr.)	2
1990	Mark Allen (Jr.), Keith DuBose (So.),	
1770	Duane Marks (Fr.) & Erwin Sampson (Jr.)	1
1991	Warren Scoville (Jr.)	6
1992	Duane Marks (Jr.), Sean Thomas (Jr.) & Scott Youmans (Jr.)	2
1993	Brad Sherrod (Sr.)	2
1773	Scott Youmans (Sr.)	2
1994	John Zuanich (Jr.)	4
1995	Orlando Adwaters (Sr.), Billy Granville (Jr.),	-
1773	Eric Scheidt (Sr.) & John Zuanich (Sr.)	2
1996	Darius Clark (Fr.)	2
1997	Eleven players with	1
1998	Darius Clark (Jr.)	2
1999	Ryan Stallmeyer (Sr.)	2
2000	Randy Ament (Sr.), Ryan Fowler (Fr.), Tyran Grissom (Sr.),	
2000	Kendral Knight (Sr.), Jamyon Small (So.) & Matt Zielinski (Fr.)	1
2001	Nate Krill (Sr.), Charles Porter (Sr.) & Jaymon Small (Jr.)	2
2002	Terrell Smith (Jr.)	4
2002	Phillip Alexander (Jr.), Brendan Dewan (So.),	_
2003	Ryan Fowler (Sr.), Terrell Smith (Sr.) & Orrin Thompson (Sr.)	2
2004	Giuseppe Aguanno (Sr.)	2
2005	Deonto McCormick (Jr.)	2
2006	Codey Lowe (Sr.)	3
2007	Adam Banks (Fr.), Chris Davis (Sr.), Marcus Jones (Jr.),	
2001	Wesley Oglesby (Fr.), Vincent Rey (So.), Michael Tauiliili (Jr.)	&
	Leon Wright (So.)	1
2008	Greg Akinbiyi (Sr.), Catron Gainey (Jr.) & Vincent Rey (Jr.)	2
2009	Ten tied with	1
2010	Acc Kelby Brown (Fr.)	4
2011	Zach Greene (Jr.), Charlie Hatcher (Sr.), Sydney Sarmiento (Jr.)	_
2011	Conner Vernon (Jr.) & Anthony Young-Wiseman (So.)	1
2012	Dwayne Norman (Fr.) & Jonathan Woodruff (So.)	2
2013	Kelby Brown (Jr.), Jeremy Cash (So.) &	Ť
	Dezmond Johnson (Jr.)	2
2014	Breon Borders (So.), Jeremy Cash (Jr.), Jordan DeWalt-Ondijo	
	(Sr.), Bryon Fields Jr. (So.), C.J. France (Sr.), David Helton	
	(Sr.), Jonathan Jones (Sr.), Deondre Singleton (So.), David	
	Reeves (Jr.) & A.J. Wolf (So.)	1
2015	Deondre Singleton (Jr.)	2
2016	Ben Humphreys (So.) & Alonzo Saxton II (Jr.)	2
2017	Victor Dimukeje (Fr.), Drew Jordan (Fr.), Koby Quansah (So.)	_
	& Alonzo Saxton II (Sr.)	1
2018	Ben Humphreys (Sr.)	2
2019	Shaka Heyward (Fr.) & Koby Quansah (Sr.)	2
2020	Drew Jordan (Sr.)	3
2021	Ben Frye (Gr.)	2 3 2
2022	DeWayne Carter (R-Jr.)	3
_		
Cauca	ad Fumblac	

Caused Fumbles

Year	Name	No
1976	Jeffrey Green (Jr.)	5
1977	Jim Reilly (Sr.)	2
1978	Dan Brooks (Sr.), George Gawdun (Jr.), Paul Heinsohn (So.),
	Derrick Mashore (Sr.) & Richard Sommers (Sr.)	1
1979	Larry LeNoir (So.), F.A. Martin (So.) & Greg Stroud (Sr.)	2
1980	Jimmy Tyson (Jr.)	3
1981	Charles Bowser (Sr.)	1 2 3 5 2 1 2 4 5 2 2 2 2 3
1982	Joby Branion (So.)	2
1983	Nick Buoniconti (So.) & Johnny Hill (Jr.)	1
1984	Howard Woods (Jr.)	2
1985	Pete Stubbs (Sr.)	4
1986	Mike Junkin (Sr.)	5
1987	Andy Andreasik (Sr.), Dave Demore (Sr.)	2
	Rodney Dickerson (So.) & Jeff Patten (Jr.)	2
1988	John Howell (Jr.)	3
1989	Derrick Jackson (Fr.)	2
1990	Scott Berdan (Fr.), Erwin Sampson (Jr.),	
	Travis Pearson (Fr.) & Brad Sherrod (So.)	1
1991		
1992	Jamal Ellis (So.)	2
1993	Tee Edwards (So.)	3
1994	David Hawkins (Sr.)	<u>3</u>
1995	Carlos Bagley (Sr.)	
1996	Billy Granville (Sr.) & Tawambi Settles (Jr.)	3
1997	Kevin Lewis (So.)	4
1998	Darius Clark (Jr.), Chris Combs (Jr.) & Kenan Holley (Sr.)	2
1999	Kevin Lewis (Sr.)	2
2000	J.T. Cape (Fr.) & Ryan Fowler (Fr.)	2
2001	Ryan Fowler (So.)	3
2002	Matt Zielinski (Jr.)	3
2003	Matt Zielinski (Sr.)	3
2004	Casey Camero (So.) & Alex Green (Sr.)	2
2005	Patrick Bailey (So.) & Michael Tauiliili (Fr.)	3
2006	Adrian Aye-Darko (So.), Jeramy Edwards (Sr.) & John Talley (Sr.)	2
2007	Chris Davis (Sr.) & Vincent Rey (So.)	3
2008	Michael Tauiliili (Sr.) & Glenn Williams (Sr.)	4 3 4 2 2 2 3 3 3 2 2 3 2 3 3 3 3
2009	Matt Daniels (So.)	3
	· · · · · · · · · · · · · · · · · · ·	_

2010	Matt Daniels (Jr.)	3
2011	Walt Canty (Jr.)	3
2012	Lee Butler (Sr.)	2
2013	Kelby Brown (Jr.), Jeremy Cash (So.) &	
	Deondre Singleton (Fr.)	2
2014	DeVon Edwards (So.)	5
2015	Jeremy Cash (Sr.)	3
2016	Deondre Singleton (Sr.) & Bryon Fields Jr. (Jr.)	2
2017	Koby Quansah (So.)	2
2018	Victor Dimukeje (So.) Dylan Singleton (Jr.)	
	& Derrick Tangelo (So.)	2
2019	Trevon McSwain (Sr.)	3
2020	Derrick Tangelo (Sr.)	3
2021	DeWayne Carter (R-So.)	4
2022	DeWayne Carter (R-Jr.)	3

NOTES ACC ACC leader

¹ Dave Brown led the ACC in passing efficiency in 1989 (104-of-163,

1,479 yards, 14 TD, 6 INT)

Leroy Gallman led the ACC in kickoff return average in 1992 (14-433; 30.9)

Klee Moore led the ACC in kickoff return average in 2000 (13-335;

ACC leaders based on:

ACC ICUUCIS BUSCU	on.
Passing	1953-69: Yardage
	1970-78: Completions per game average
	1979-present: Passing efficiency
Rushing	1953-69: Yardage
	1970-present: Yards per game average
Pass Receptions	1953-68: Receptions
	1969-present: Receptions per game average
Receiving	1953-69: Yardage
	1970-present: Yards per game average
Total Offense	1953-69: Yardage
	1970-present: Yards per game average
Scoring	1953-79: Points
	1980-present: Points per game average
Punt Returns	1953-69: Yardage
	1970-present: Yards per return average
Kickoff Returns	1953-69: Yardage
	1970-present: Yards per return average
Interceptions	1953-69: Interception total
	1970-present: Interceptions per game average
Tackles	Tackles per game average
Fumble Recoveries	Fumble recoveries per game average

ANNUAL TEAM STATISTICS

		UA				1 31	<u> </u>	110															
				USHIN					PASSIN					AL OFF				CORIN			1st Downs	Fumbles-	Penalties-
Year 1938	G 10	Att. 434	Yards 1,828	Avg. 4.21		YPG 182.80	C-A-I 34-86-6	Pct.	Yards 400	TD –	YPG 40.00	Rating	Plays 520	Yards 2,228	YPG 222.80	TD 17	PAT-A 10	FG-A	Pts. 117	PPG 11.70	R-P-Pen=Tot 79-20-6=105	Lost 30-15	Yards 39-325
1939	9	384	1,824	4.21			51-107-3		648	_	72.00		491	2,472	274.67	27	18	1	183	20.33	74-25-1=100	32-20	40-350
1940	9	257	1,965	7.65			67-126-7		673	-	74.78	_	383	2,638	293.11	28	21	4	203	22.56	75-33-2=110	28-12	24-257
1941	10	482	2,541	5.27	-		66-137-11		1,104	-	110.40	-	619	3,645	364.50	48	35	0	327	32.70	107-37-6=162	17-6	37-335
1942	10 9	404	1,636	4.05			41-117-12		429	_	42.90		521	2,065	206.50	31	25	0	211	21.10	102-12-6-121		N/A-403
1943 1944	10	480 455	2,659 2,109	5.60 4.64			33-78-7 34-81-12		664 485	-	66.40 48.50		558 536	3,323 2,594	332.30 259.40	34	22-34		335 230	33.50 23.00	102-13-6=121		
1945	8	358	1,769	4.94			33-70-8		585	-	73.13	_	428	2,354	294.25	34	23-34	0	227	28.38	59-21-5=85	_	_
1946	9	418	868	2.08	_	, , , , ,	35-104-8		497	-	55.22	-	522	1,365	151.67	20	14-20	0	134	14.89	59-13-3=75	28-10	36-339
1947	9	344	740	2.15			51-110-14		676	-	75.11	-	454	1,416	157.33	12	7	0	79	8.78	46-27-4=77	29-13	382
1948 1949	9	400 409	1,304 1,492	3.26			53-151-10 86-166-9		798 1,185	8	88.67 131.67	74.99 116.83	551 575	2,102 2,677	233.56 297.44	38	18-21 32-38	0	144 260	16.00 28.89	55-32-6=93 68-41-3=112	21-14 13-9	32-334 42-401
1950	10	423	1,357	2.97			121-235-20		1,639	10	163.90	107.10	658	2,996	299.60	29	26-29	0	202	20.20	71-69-5=147	18-9	40-366
1951	10	591	2,272	3.84			50-119-18		640	3	64.00	65.26	710	2,912	291.20	30	21-30	0	201	20.10	109-26-3=138	40-25	64-597
1952	10	533	2,265	4.25			48-96-14		699	10	69.90	116.37	649	2,964	296.40	33	27-33	0	222	22.20	107-24-4=135	34-20	61-602
1953	10	547	2,219	4.06			43-100-8		644	5	64.40	97.60	647	2,863	286.30	32	20-31	1	227	22.70	107-29-8=144	43-19	62-654
1954 1955	11	552 560	2,401 2,165	4.35 3.87			62-130-15 48-102-10		999 642	10 4	90.82	93.26	682 662	3,400 2,807	309.09 280.70	29	30-40 22-29	0 1	270 196	24.55 19.60	134-44-9=187 108-33-5=146	41-20 33-19	58-611 42-337
1956	10	569	2,544	4.47			48-105-11		599	5	59.90	88.40	674	3,143	314.30	27	22-27	1	184	18.40	136-34-3=173	35-23	66-616
1957	11	647	2,597	4.01	21	236.09	47-101-10	.470	613	6	55.73	97.32	748	3,210	291.82	27	20-27	1	182	16.55	149-28-6=183	24-14	47-472
1958	10	559	1,886	3.37	14		73-150-9		859	5	85.90	95.77	709	2,745	274.50	19	4-8	0-1	128	12.80	107-45-7=159	34-17	56-577
1959 1960	10 11	485 530	1,532 1,966	3.16 3.71			53-111-7 120-192-11		665 1,042	4	66.50 94.73	97.35 103.50	596 722	2,197 3,008	219.70 273.45	24	11-12 14-20	3-4 3-7	104 173	10.40 15.73	82-32-6=120 103-62-5=170	26-17 27-18	47-381 31-321
1961	10	445	1,574	3.54	9		111-187-9		1,409	12	140.90	134.20	632	2,983	298.30	24	16-19	5-7	183	18.30	94-62-8=164	24-14	38-325
1962	10	461	1,808	3.92			110-201-14		1,221	4	122.10	98.39	662	3,029	302.90	26	18-23	7-11	199	19.90	115-57-8=160	21-11	41-307
1963	10	454	1,749	3.85			120-238-11		1,416	11	141.60	106.41	692	3,165	316.50	33	18-29	2-8	230	23.00	94-67-13=174	21-13	40-376
1964	10	419	1,439	3.43	10		110-204-9		1,227	7	122.70	106.95	623	2,796	279.60	19	13-16	5-12	148	14.80	86-56-7=149	19-11	40-417
1965 1966	10	500 485	1,887 1,406	3.77 2.90			113-193-14 89-186-16		1,577 1,102	12 3	157.70 110.20	133.20 85.74	693 671	3,464 2,508	346.40 250.80	23	21-28 15-19	1-6 3-6	216 164	21.60 16.40	101-67-7=175 86-58-7=151	29-20 31-16	45-400 43-448
1967	10	510	1,835	3.60			93-183-12	.510	1,204	5	120.40	101.99	693	3,039	303.90	19	17-18	4-13	143	14.30	109-53-9=171	25-13	49-479
1968	10	454	1,580	3.48			186-346-14		2,653	11	265.30	120.56	800	4,233	423.30	30	13-20	3-5	214	21.40	96-125-11=232	31-21	40-340
1969	10	440	1,310	2.98			153-283-10		1,725	6	172.50	105.19	723	3,035	303.50	22	15-18	4-9	161	16.10	79-90-12=181	20-10	50-508
1970 1971	<u>11</u> 11	546 598	1,884 2,492	3.45 4.17	18 17		184-317-14 61-138-13		2,265 907	10	205.91 82.45	119.64 85.35	863 736	4,149 3,081	377.18 280.09	28	20-22	11-25 6-13	229 170	20.82 15.45	103-113-19=235 106-44-6=156	27-16 29-15	42-410 54-443
1972	11	611	2,616	4.28			68-161-17		867	6	78.82	78.65	772	3,188	289.82	19	9-14	1-6	132	12.00	114-49-11=174	31-17	56-539
1973	11	560	2,219	3.96			84-182-18		1,147	5	104.27	88.38	742	2,971	270.09	16	13-15	7-18	132	12.00	89-56-21=166	38-19	58-542
1974	11	595	1,953	3.28			113-219-13		1,684	7	153.09	114.87	814	3,637	330.64	28	13-20	4-13	201	18.27	120-84-22=226	33-17	43-487
1975	11	547	2,359	4.31			122-216-13		1,715	3	155.91	115.72	763	4,074	370.36	25	20-21	9-18	197	17.91	134-81-10=225	30-20	52-554
1976 1977	<u>11</u> 11	592 567	2,589 2,185	4.37 3.85			90-170-12 112-211-10		1,078 1,376	7	98.00 125.09	95.97 109.33	762 778	3,667 3,561	333.36 323.73	28	16-19 19-20	12-20 10-16	234	21.27	138-54-19=211 122-70-18=210	23-15 35-20	51-569 52-503
1978	11	503	1,635	3.25			111-244-20		1,252	4	113.82	77.61	747	2,887	262.45	13	5-7	7-11	108	9.82	90-60-14=164	36-16	47-392
1979	11	513	1,558	3.04	8	141.64	94-236-21		1,183	9	107.55	76.73	749	2,741	249.18	19	17-18	7-12	152	13.82	90-47-17=154	37-13	57-538
1980	11	345	748	2.17	9		213-401-31		2,508	18	228.00	105.01	746	3,256	296.00	28	28-28	6-10	214	19.45	65-108-23=196	31-12	57-560
1981 1982	<u>11</u> 11	469 431	1,703 1,641	3.63			176-342-21 258-414-16		2,368 3,349	15 23	215.27 304.45	111.82 140.87	811 845	4,071 4,990	370.09 453.64	40	22-23 30-35	12-21 11-22	210 307	19.01 27.91	104-106-19=229 102-149-18=269	21-14 19-11	78-709
1983	11	401	1,380	3.44			305-480-13		3,132	17	284.73	124.62	881	4,512	410.18	31	26-28	10-18	246	22.36	106-141-19=266	16-11	48-460
1984	11	487	1,106	2.27	6		183-325-19		2,020	6	183.64	102.92	812	3,126	284.18	13	9-9	13-16	128	11.64	95-87-9=191	28-14	55-543
1985	11	477	1,459	3.06			198-338-18		2,232	10	202.91	113.16	815	3,691	335.55	26	19-23	6-16	193	17.55	102-104-19=225	21-11	57-529
1986	11	442	1,554	3.52			189-325-15		1,979	14	179.91	114.29	767	3,533	321.18	25	14-19	10-13	200	18.18	108-85-17=210	33-16	68-598
1987 1988	<u>11</u> 11	403 382	1,186 1,243	2.94 3.25	13 15		266-470-20 292-496-20		3,443 3,868	23 24	313.00 351.64	125.77 132.28	873 867	4,609 5,107	419.00 464.27	37 41	34-36 34-35	15-22 12-16	301 324	27.36 29.45	82-150-31=263 92-170-16=278	15-6 31-15	71-623 88-684
1989	12	427	1,966	4.60			279-439-20		3,553	29	296.08	144.23	866	5,519	459.92	48	37-40	9-16	356	29.67	128-160-18=306	16-8	60-520
1990	11	367	1,362	3.71	11	123.82	233-416-19	.560	2,746	16	249.64	115.02	783	4,108	373.45	30	26-28	10-13	240	21.82	82-126-9=217	23-10	74-583
1991	11	334	919	2.75			236-450-16		2,887	20	262.45	113.89	784	3,806	346.00	30	28-29	7-12	231	21.00	72-128-11=211	21-15	49-423
1992	11 11	412	1,315	3.19			209-395-19 250-478-19		2,670	15 14	242.73 273.73	112.60	807 821	3,985	362.27	35 27	32-32 21-23	7-16 9-17	265 214	24.09	79-122-16=217	26-14 17-9	59-516
1993 1994	12	343 435	1,167 1,636	3.76			216-367-9		3,011 2,468	19	205.67	106.93 127.52	802	4,178 4,104	379.82 342.00	46	41-45	13-22	360	19.45 30.00	74-151-12=237 92-123-13=228	13-4	75-671 87-694
1995	11	341	1,181	3.46			261-448-14		2,718	12	247.09	111.81	789	3,899	354.45	34	32-33	14-18	282	25.64	77-120-12=209	15-11	65-549
1996	11	400	1,144	2.86			186-349-12		2,061	11	187.36	106.43	749	3,899	354.45	19	15-18	9-15	162	14.73	79-94-19=192	29-20	50-423
1997	11	401	1,387	3.46			164-332-19		1,992	13	181.09	101.27	733	3,379	307.18	25	23-23	16-20	223	20.27	76-85-12=173	17-9	59-487
1998 1999	<u>11</u> 11	481 366	1,615 810				177-365-14 196-421-22		2,119 2,584	9	192.64 234.91	97.72 96.28	847 787	3,728 3,394	338.91 308.55	25	23-23 23-24	20-27 14-21	229	20.82 19.73	91-96-12=199 53-119-12=184	28-12 20-8	80-738 76-637
2000	11	375	906				195-401-22		2,183	8	198.45	89.97	776	3,089	280.82	19	16-19	7-12	155	14.09	61-96-24=181	22-6	104-817
2001	11	418	1,243	2.97			195-406-19		2,543	12	231.18	101.04	824	3,786	344.18	28	24-26	6-9	212	19.27	80-109-18=207	21-11	73-584
2002	12	487	1,901	3.90			206-385-13		2,399	18	199.92	114.52	872	4,300	358.33	27	21-24	14-27	227	18.92	106-99-14=220	21-10	65-532
2003	12	546	2,065	3.78			176-359-8		2,051	8	170.92	99.91	905	4,116	343.00	25	20-22	13-21	211	17.58	123-99-17=239	17-9	72-535
2004 2005	11 11	386 435	1,035 1,398	2.68 3.21			180-314-11 134-284-17		1,885 1,331	10 5	171.36 121.00	111.25 80.39	700 719	2,920 2,729	265.45 248.09	21	18-19 20-21	13-19 7-10	183 177	16.64 16.09	56-87-15=158 79-60-15=154	20-13 22-9	57-411 81-701
2006	12	412	1,179	2.86			189-358-17		2,222	12	185.17	106.49	770	3,401	283.42	24	15-20	4-11	179	14.92	72-97-26=195	33-14	72-564
2007	12	376	768	2.04			210-383-10		2,485	21	207.08	122.20	759	3,253	271.08	29	20-22	3-11	215	17.92	61-88-23=172	24-11	73-635
2008	12	419	1,274				248-410-12		2,372	17	197.67	116.91	829	3,646	303.83	29	28-28	13-18	241	20.08	81-118-14=213	23-9	56-526
2009	12	339	762	2.25			308-501-10		3,660	24	305.00	134.66	840	4,422	368.50	35	33-33	19-24	302	25.17	58-155-16=229	14-6	59-530
2010 2011	12	383 365	1,320 1,129	3.45			295-489-19 315-493-12		3,256 3,266	14 15	271.33 272.17	117.94 124.71	872 858	4,576 4,395	381.33 366.25	34	32-32 33-33	21-24 9-20	303 270	25.25 22.50	73-153-13=239 67-144-24=235	22-9 15-9	55-487 56-467
2012	13	439	1,628	3.71			352-551-12		3,691	27	283.92	131.97	990	5,319	409.15	50		20-23	410	31.54	92-167-29=288	17-9	76-637
2013	14	544	2,492	4.58			298-472-19		3,474	26	248.14	135.09	1,016	5,966	426.14	60	58-58	13-19	459	32.79	138-151-9=298	16-6	64-570
2014	13	492	2,364	4.81			268-471-8		2,814	23	216.46	119.80	963	5,178	398.31	52	50-50	19-21	421	32.38	133-130-23=286	22-7	64-503
2015	13	524	2,508	4.79			297-509-10		3,204	18	246.46	118.38	1,033	5,712	439.38	47		26-30	410	31.54	120-156-34=310	15-11	71-615
2016 2017	12	474 547	1,843 2,228	3.89 4.07			277-430-9 266-469-12		2,877 2,774	18 16	239.75 213.38	126.43 112.54	917	4,720 5,002	393.33 384.77	39 42	37-38 37-40	3-10 18-22	280 345	23.33 26.54	95-143-20=258 141-136-22=299	18-14 18-7	62-485 62-541
2017	13	480	2,075	4.07			278-476-10		3,199	31	246.08	132.15	956	5,002	405.69	51	49-51	9-13	382	29.38	113-137-17=267	17-10	54-452
2019	12	495	1,804	3.64			213-378-14		2,152	18	179.33	112.48	873	3,956	329.67	37	34-34	15-18	303	25.25	101-102-21=224	23-14	63-544
2020	11	438	1,728	3.95			220-391-19		2,449	11	222.64	108.44	829	4,177	379.73	33	30-32	13-15	273	24.82	93-118-26=237	26-20	62-566
2021	12	524	2,163	4.13			265-410-9		2,855	9	237.92	125.98	934	5,018	418.17	33	32-32	14-20	274	22.83	111-131-21=263	20-12	78-740
2022	13	484	2,394	4.95	31	184.15	255-400-6	.637	3,010	20	231.50	96.98	884	5,404	415.70	54	52-52	17-24	427	32.85	128-128-27=283	12-4	68-657 243

ANNUAL OPPONENT STATISTICS

			R	USHING	G				PASSII	NG			TOT	AL OFFE	ENSE		:	SCORIN	G		1st Downs	Fumbles-	Penalties-
Year	G	Att.	Yards	Avg.	TD	YPG	C-A-I	Pct.	Yards	TD	YPG	Rating	Plays	Yards	YPG	TD	PAT-A	FG-A	Pts.	PPG	R-P-Pen=Tot	Lost	Yards
1938	10	_	697	_	0	69.70	52-128-21	.406	563	1	56.30	47.34	342	1,260	126.00	1	1-1	0	7	0.70	37-22-3=62	24-12	27-225
1939	9	_	679	_	_	75.44	55-141-19	.390	607	-	67.44	_	429	1,286	142.89	6	3	1	42	4.67	42-24-4=70	16-7	15-135
1940	9		1,031	_		114.56	52-123-15	.423	548	_	60.89		-	1,579	175.44	8	4	0	52	5.78	44-37-0=71	13-8	24-165
			995							_			_			9	7	0			60-22-7=89		
1941	10					99.50	61-139-18	.439	719		71.90			1,714	171.40				61	6.10		23-16	31-214
1942	10	_	1,063	-	_	106.30	60-163-22	.368	808	-	80.80	-	-	1,871	187.10	15	8	0	98	9.80	85	_	N/A-257
1943	9				_		-						-			5	4	0	34	3.78	28-28-8=64		
1944	10	-	1,147	-	-	114.70	_	-	908	-	90.80	-	-	2,055	205.50	_	-	-	118	11.80	55-23-7=85	-	_
1945	8	_	-	_	-	_	_	-	_	-	-	-	_	_	_	_	-	-	114	14.25	41-17-3=61	_	_
1946	9	_	902	_	-	100.22	62-168-16	.369	896	-	99.56	_	-	1,798	199.78	13	6	0	86	9.56	57-26-4=87	37-22	43-358
1947	9		1,341	_	_	149.00	75-177-16	.424	878	_	97.56		_	2,219	246.56	13	9	1	90	10.00	74-37-4=115	26-18	N/A-523
	9	375	1,204	3.21	_					7	132.00	94.61	EE 4		217.45		8-14	0	92	10.22			50-481
1948					_		77-169-20	.456	1,188				554	2,392		14					61-40-3=104	27-19	
1949	9	355	980	2.76		108.89	82-189-9	.434	1,153	8	128.11	99.08	544	2,133	237.00	17	13-17		117	13.00	67-33-2=102	26-11	59-438
1950	10	447	1,411	3.16	_	141.10	66-144-17	.458	664	3	66.40	67.83	591	2,075	207.50	16	12-16		108	10.80	89-29-8=126	27-15	58-509
1951	10	461	1,523	3.30	-	152.30	63-158-24	.399	903	8	90.30	74.21	619	2,426	242.60	23	17-23	-	157	15.70	83-24-8=126	39-21	57-475
1952	10	498	1,605	3.22	-	160.50	44-125-4	.352	528	1	52.80	66.92	623	2,133	213.30	10	10-10	-	72	7.20	90-24-9=123	35-23	60-554
1953	10	426	1,443	3.39	-	144.30	52-154-18	.338	791	3	79.10	59.96	580	2,234	223.40	12	9-12	-	81	8.10	69-31-8=108	28-11	52-538
1954	11	534	2,248	4.21	_	204.36	62-152-26	.408	751	3	68.27	54.59	686	2,999	272.64	24	17-24	_	161	14.64	114-37-12=163	24-12	53-517
1955	10	423	1,212	2.87	_	121.20	53-129-17	.411	765	4	76.50	74.78	552	1,977	197.70	14	11-14	0-0	95	9.50	82-33-3=118	37-27	31-362
1956	10	467	1,692	3.62		169.20	54-121-24	.446	822	4	82.20	72.93	588	2,514	251.40	15	10-15	0-1	100	10.00	89-36-10=135	30-20	49-476
	11	461	1,683	3.65	_		72-171-10	.421	932	8	84.73	91.63	632	2,615	237.73	20	15-20	0-1	135	12.27	85-32-12=129	23-13	56-599
1957			_		_																		
1958	10	461	1,669	3.62		166.90	71-169-15	.420	1,009	5	100.90	84.18	630	2,678	267.80	18	6-8	3-8	131	13.10	77-48-7=132	29-17	59-616
1959	10	461	1,509	3.27	_	150.90	81-185-12	.438	1,115	5	111.50	90.36	646	2,624	262.40	23	14-16	1-5	159	15.90	80-61-4=145	22-12	45-402
1960	11	432	1,587	3.67	-		104-222-18	.469	1,277	5	116.09	86.38	654	2,864	260.36	17	7-14	1-2	114	10.36	83-62-4=139	19-14	36-390
1961	10	403	1,320	3.28	_	132.00	77-174-16	.443	921	4	92.10	77.91	577	2,241	224.10	13	8-8	7-9	106	10.60	69-46-8=123	15-6	42-370
1962	10	435	1,240	2.85	-	124.00	115-209-15	.550	1,407	7	140.70	108.27	644	2,647	264.70	14	13-13	2-6	105	10.50	66-74-5=145	17-10	45-425
1963	10	403	1,570	3.90	-	157.00	97-233-17	.416	1,646	9	164.60	99.13	636	3,216	321.60	26	18-21	6-9	198	19.80	82-66-3=151	24-15	55-554
1964	10	447	1,569	3.51	_	156.90	105-205-15	.512	1,161	4	116.10	90.60	652	2,730	273.00	17	15-17	6-12	135	13.50	86-65-7=158	20-7	53-482
1965	10	404	1,330	3.29	_	133.00	111-234-16	.474	1,334	7	133.40	91.52	638	2,664	266.40	22	20-20	1-4	157	15.70	67-66-5=138	12-10	36-343
	10		1,485	3.59	_		117-241-14	.486		7	143.60		655	2,921	292.10	31	24-26	7-13	237	23.70	68-73-9=150		
1966		414	_						1,436			96.57										16-11	37-391
1967	10	452	1,433	3.17		143.30	89-190-16	.468	1,163	6	116.30	91.84	642	2,596	259.60	21	15-18	4-11	153	15.30	84-59-7=150	17-6	49-616
1968	10	537	2,590	4.82	_	259.00	110-221-11	.498	1,651	8	165.10	114.52	758	4,241	424.10	40	24-30	3-5	287	28.70	118-73-4=195	16-11	52-497
1969	10	597	2,910	4.87	-	291.00	71-159-10	.447	1,112	11	111.20	113.65	756	4,022	402.20	28	21-24	11-14	224	22.40	136-53-8=197	25-15	61-634
1970	11	578	2,595	4.49	24	235.91	105-225-21	.467	1,443	6	131.18	90.67	803	3,901	354.64	32	30-32	6-13	252	22.91	126-67-8=201	18-9	56-582
1971	11	537	2,135	3.98	11	194.09	133-263-20	.506	1,665	7	151.36	97.32	800	3,413	310.27	18	11-13	6-13	149	13.55	101-84-9=194	29-15	42-435
1972	11	511	2,120	4.15	12	192.73	113-217-16	.521	1,443	9	131.18	106.87	728	3,257	296.09	21	18-19	4-10	156	14.18	110-66-9=185	19-12	61-553
1973	11	588	2,344	3.99	14		74-156-8	.474	1,091	11	99.18	119.19	744	3,182	289.27	26	25-25	7-19	204	18.55	114-49-9=172	31-23	54-617
1974	11	544	2,216	4.07	21	201.45	82-176-14	.466	1,195	7	108.64	100.84	720	3,411	310.09	29	25-27	1-14	208	18.91	115-50-9=174	27-11	64-586
																_							
1975	11	589	2,731	4.64	23	248.27	98-179-18	.548	1,318	5	119.82	105.71	768	4,049	368.09	28	20-23	6-15	212	19.27	148-65-12=225	31-9	47-435
1976	11	588	2,534	4.31	19	230.36	91-176-8	.517	1,213	13	110.27	124.88	764	3,747	340.64	32	26-28	7-14	245	22.27	143-57-16=216	31-21	64-584
1977	11	580	2,343	4.04	23	213.00	97-179-9	.542	1,434	4	130.36	118.80	759	3,777	343.36	28	26-26	8-17	221	20.09	131-54-9=194	20-14	80-776
1978	11	594	2,478	4.17	21	225.27	113-215-14	.526	1,465	9	133.18	110.59	809	3,943	358.45	30	27-28	12-23	247	22.45	142-62-3=207	17-12	73-633
1979	11	671	3,079	4.59	29	279.91	92-208-15	.442	1,152	4	104.73	82.68	879	4,231	384.64	34	32-33	8-12	264	24.00	170-59-8=237	38-25	61-539
1980	11	640	2,803	4.38	27	254.82	115-232-13	.496	1,391	7	126.45	98.68	872	4,194	381.27	37	32-33	12-17	296	26.91	148-69-9=226	27-14	85-745
1981	11	527	2,210	4.19	24	200.91	108-217-19	.498	1,357	4	123.36	90.87	744	3,567	324.27	30	25-26	7-11	230	20.91	116-60-10=186	25-10	75-757
1982	11	535	2,369	4.43	23	215.36	175-305-13	.574	2,254	14	204.91	126.08	840	4,623	420.27	38	34-34	8-16	290	26.36	127-107-20=254	20-14	87-736
1983	11	534	2,702	5.06	28	245.64	133-243-13	.547	2,104	16	191.27	138.49	777	4,806	436.91	46	40-43	10-14	350	31.82	136-86-6=228	20-7	79-677
1984	11	498	2,275	4.57	17		138-243-11	.568	2,037	18	185.18	142.60	741	4,312	392.00	37	34-36	15-25	301	27.36	112-92-7=211	20-11	62-529
1985	11	476	1,820	3.82	12	165.45	159-292-13	.545	2,020	17	183.64	122.87	768	3,840	349.09	31	28-29	14-18	252	22.91	101-97-10=208	16-9	72-661
1986	11	488	2,187	4.48	16	198.82	170-290-6	.586	2,220	14	201.82	134.72	778	4,183	380.27	34	31-32	15-19	284	25.82	97-104-16=217	29-22	77-656
1987	11	461	1,507	3.27	16	137.00	208-367-16	.567	2,911	12	264.64	125.37	828	4,418	401.64	31	24-28	9-15	243	22.09	90-124-13=227	21-14	96-874
1988	11	513	2,416	4.71	29	219.64	128-254-11	.504	2,010	15	182.73	127.69	767	4,426	402.36	45	35-35	5-10	324	29.45	118-88-10=216	22-8	72-655
1989	12	478	1,953	4.09	23	162.75	176-339-17	.519	2,529	13	210.75	117.21	817	4.482	373.50	36	31-31	11-15	286	23.83	113-108-12=233	16-9	64-554
1990	11	559	2,576	4.61	23	234.18	133-242-14	.550	1,565	12	142.27	114.07	801	4,141	376.45	36	31-33	16-21	295	26.82	133-63-10=206	14-4	58-458
1991	11	498	2,077	4.17	20	188.82		.571	2,137	13	194.27	120.27	796	4,214	383.09	35	27-29	13-18	280	25.45	106-98-7=211	21-15	57-514
							170-298-17																
1992	11	503	2,136	4.25	22	194.18	175-296-10	.591	2,360	17	214.55	138.29	799	4,496	408.73	46	41-42	8-15	343	31.18	114-95-8=217	21-11	80-621
1993	11	487	2,235	4.59	23	203.18	194-291-13	.667	2,624	22	238.55	158.42	778	4,859	441.72	48	31-42	7-12	349	31.73	122-122-7=251	17-11	84-681
1994	12	412	1,410	3.42	15	117.50	199-376-17		2,798	17	233.17	121.31	788	4,208	350.67	32	22-25	9-13	281	23.47	94-108-20=222	31-12	80-630
1995	11	543	2,956	5.44	28	268.73	200-326-12	.613	2,392	21	217.45	136.88	869	5,348	486.18	51	35-42	13-18	386	35.09	147-105-11=263	23-15	66-530
1996	11	511	2,280	4.46	22	207.27	148-262-5	.565	2,188	16	198.91	142.97	773	4,468	406.18	47	38-43	19-25	379	34.45	116-88-10=214	18-10	89-731
1997	11	492	2,088	4.24	23	189.82	164-275-10	.596	2,414	15	219.45	144.10	772	4,502	409.27	42	36-40	17-26	341	31.00	110-96-7=213	20-11	88-686
1998	11	404	1,716	4.25	20	156.00	163-329-8	.495	2,116	17	192.36	115.76	661	3,832	348.36	40	37-38	14-20	319	29.00	81-89-14=184	26-8	72-673
1999	11	467	1,992	4.27	19	181.09	212-374-16	.567	2,653	21	241.18	126.24	841	4,645	422.27	43	40-41	21-28	363	33.00	110-109-16=235	15-8	73-667
2000	11	439	2,039	4.64	30	185.36	219-344-8	.637	2,996	21	272.36	152.32	783	5,035	457.73	55	54-55	15-18	430	39.09	99-131-15=245	18-7	104-916
2001	11	494	2,702	5.47	36	245.64	201-329-7	.611	2,710	25	246.36	151.11	823	5,412	492.00	65	62-64	13-15	491	44.64	128-108-13=249	16-9	83-756
2002	11	425	1,446	3.40	20	131.45	245-407-12	.602	3,056	18	277.82	131.97	832	4,502	409.27	44	39-42	16-22	353	32.09	85-125-25=235	23-13	87-726
2003	12	430	1,896	4.41	24		207-351-11		2,603	15	216.92	129.10	781	4,499	374.92	43	41-42	14-17	343	28.58	97-117-9=223	18-10	80-718
2004	12	496	2,483	5.01	21		162-277-15		2,208	13	184.00	130.10	773	4,691	390.92	37	34-37	22-26	322	26.83	123-96-8=227	21-11	71-662
2005	11	444	2,280	5.14	30		176-296-9	.595	2,244	22	204.00	141.59	740	4,524	411.27	54	54-54	10-15	408	37.09	108-103-21=232	25-9	75-630
2006	12	441	2,016	4.57	21	168.00	206-343-10	.601	2,728	27	227.33	147.01	784	4,744	395.33	54	50-53	10-15	406	33.83	99-118-18=235	25-13	92-798
2007	12	504	2,163	4.29	24		242-376-11		2,929	21	244.08	142.38	880	5,092	424.33	48	42-45	20-27	398	33.17	118-128-15=261	13-7	87-824
2008	12	475	1,818	3.83	16	151.50	179-315-15	.568	2,465	17	205.42	130.84	790	4,283	356.92	35	34-34	11-15	281	23.42	85-113-14=212	20-11	56-490
2009	12	458	1,834	4.00	18		197-341-8	.578	2,589	18	215.75	134.27	799	4,423	368.58	42	40-41	16-18	340	28.33	109-106-10=225	22-10	63-626
		519			26					25			848			56				35.42		23-9	
2010	12		2,499	4.82			180-329-8	.547	2,902		241.83	149.02		5,401	450.08		50-50	11-14	425		130-116-15=261		80-662
2011	12	441	2,168	4.92	22	180.67	194-338-6	.574	2,937	23	244.75	149.29	779	5,105	425.42	47	44-47	16-18	374	31.17	112-118-12=242	16-5	68-644
2012	13	524	2,902	5.35	26		224-389-11	.576	3,474	29	267.23	151.55	913	6,099	469.15	60	57-58	17-24	468	36.00	139-123-14=276	20-12	80-710
2013	14	573	2,438	4.25	17	174.14	264-460-18	.574	3,414	25	243.86	129.84	1,033	5,852	418.00	48	45-46	12-23	373	26.64	141-150-20=311	15-8	86-750
2014	13	564	2,508	4.45	19	192.92	235-421-11	.558	2,688	14	206.77	115.20	985	5,196	399.69	34	28-30	17-22	283	21.77	152-118-15=285	22-10	89-785
2015	13	553	1,999	3.61	17	153.77	223-403-11		3,132	23	240.92	133.99	956	5,131	394.69	42	37-38	13-18	330	25.38	118-125-19=262	11-8	86-695
2016	12	469	2,099	4.48	19	174.92	177-322-10	.550	2,877	21	239.75	145.33	791	4,976	414.67	43	41-41	13-17	338	28.17	103-102-11=216	15-9	72-585
2017	13	498	1,992	4.00	16	153.23	167-330-15	.506	2,332	16	179.38	116.88	828	4,324	332.62	34	32-34	9-13	263	20.23	103-87-22=212	10-4	74-695
	13			4.00						17									356			23-9	69-669
2018		546	2,721		27		229-418-4		2,593		199.46	118.40	964	5,314	408.77	48	41-45	7-15		27.38	134-124-14=272		
2019	12	499	2,167	4.34	19	180.58	185-353-9	.524	2,388	21	199.00	123.77	852	4,555	379.58	43	39-40	17-20	350	29.17	110-101-21=232	15-8	68-619
2020	11	462	2,345	5.08	31	213.18	184-321-9	.583	2,548	22	231.64	141.01	783	4,893	444.82	56	53-54	10-13	419	38.09	121-111-15=247	16-11	59-589
2021	12	468	2,461	5.26	26	205.08	241-405-8	.595	3,741	32	311.75	159.22	873	6,202	516.83	60	57-58	20-23	477	39.75	114-155-24=293	22-6	77-643
2022	13	426	1,581	3.71	10	121.60	283-465-10	.608	3,345	25	257.30	91.73	891	4,926	378.90	36	33-33	12-15	287	22.10	99-153-18=270	24-16	65-645
																					-		

2016

2021

2013

OPPONENT 300-YARD PASSING GAMES 339 Drew Weatherford

U	PPUNEN	<u> 1 300</u>
Alab	ama (1)	
336	Tua Tagovailoa	2019
Bost	on College (2)	
330	Emmett Morehead	2022
300	Phil Jurkovec	2020
Char	lotte (1)	
324	Chris Reynolds	2021
Cinc	innati (1)	
332	Brendon Kay	BOWL 2012
	nson (3)	
420		2002
344		2012
331	Charlie Whitehurst	2003
FIU		
348		2011
348	Jake Medlock	2012
	ida State (4)	
536		2000
394	Danny Kanell	1994

330	Jameis Winston	ACCCG2013
Geoi	rgia Tech (2)	
416	Darrell Gast	1987
324	Joe Hamilton	1999
India	ana (1)	
389	Nate Sudfeld	BOWL 2015
Kan	sas (3)	
338	Todd Reesing	2009
324	Jalon Daniels	2022
323	Jason Bean	2021
Loui	sville (1)	
303	Malik Cunningham	2021
Mary	yland (6)	
414	Scott Milanovich	1993
378	John Kaleo	1992
362	Joel Statham	2004
323	Shaun Hill	2001
314	Bob Avellini	1972
314	Stan Gelbaugh	1985

2007

1994

1995

1999 2004

1997 2007

1994 ACCCG2013

2012

2002

1995

2006

2008

1987

1999

1978

1968

1996

2000

1995

1997

1993

1984

Miami (5)

396 Brad Kaaya 381

Tyler Van Dyke

Stephen Morris

369	Stephen Morris	2012
348	Jacory Harris	2009
Nort	h Carolina (4)	
494	Marquise Williams	2015
380	Drake Maye	2022
321	Sam Howell	2021
319	Mark Maye	1986
N.C.	State (6)	
535	Shane Montgomery	1989
468	Shane Montgomery	1987
413	Philip Rivers	2000
379	Jamie Barnette	1998
369	Philip Rivers	2003
364	Philip Rivers	2002
Nort	hwestern (5)	
435	Ryan Hilinski	2022
368	C.J. Bacher	2007
330	Tim O'Brien	1989

320	Clayton Thorson	2016
318	Zac Kustok	2001
Notr	e Dame (1)	
381	DeShone Kizer	2016
Pitt:	sburgh (3)	
424	Tom Savage	2013
416	Kenny Pickett	2021
339	Matt Cavanaugh	1976
Texa	s A&M (1)	
382	Johnny Manziel	BOWL 2013
Troy	(1)	
354	Corey Robinson	2013
Vand	lerbilt (1)	
		1007
342	Eric Jones	1987
Vira	inia (8)	
417		2010
364	Brennan Armstrong	2021
346		1995
344	Matt Johns	2015

Northwestern (10)

336	Kurt Benkert	2016
333	Dan Ellis	2000
325	Matt Johns	2014
315	Matt Schaub	2002
Virgi	inia Tech (3)	
332	Ryan Willis	2018
227	Town of Tarollera	2009
327	Tyrod Taylor	2009
301	Sean Glennon	2006
301		
301	Sean Glennon	2006
301 Wak	Sean Glennon e Forest (7)	
301 Wak 478	Sean Glennon e Forest (7) Rusty LaRue	2006 1995 202
301 Wak 478 402	Sean Glennon e Forest (7) Rusty LaRue Sam Hartman	1995 2021 2009
301 Wak 478 402 372	Sean Glennon e Forest (7) Rusty LaRue Sam Hartman Riley Skinner	1995 2021 2009 2022
301 Wake 478 402 372 347	Sean Glennon e Forest (7) Rusty LaRue Sam Hartman Riley Skinner Sam Hartman	2006

Virginia (14)

PONENT 100-YARD RECEIVI **Wayne Times**

T.Y. Hilton

Florida State (12)

207 Kez McCorvey

141

138 134

134

122

119

103

190

154

Andre Cooper

Peter Warrick

De'Cody Fagg

O'Mar Ellison

Kelvin Benjamin

Rodney Smith

Anquan Boldin

E.G. Green

Georgia Tech (15) 230 Demaryius Thomas

Greg Lester

Drew Hill

John Sias

Kelly Campbell

Harvey Middleton

Harvey Middleton

Derrick Steagall

Charlie Simmons

Ken Whisenhunt

Kelly Campbell

100 Greg Carr

Chauncey Stovall

Ron Dugans

0	<u>PPONEN</u>	<u>T 100</u>
Alab	ama (4)	
137	Jerry Jeudy	2019
136	Jerry Jeudy Ralph Jones	BOWL1944
124	D.J. Hall	2006
106	Julio Jones	2010
Δriz	ona State (1)	
103	Jaelen Strong	BOWL 2014
Arm	y West Point (3)	
108	Howie Williams Bill Carpenter	1975
103	Bill Carpenter	1959
101	Ron Thomas	1996
Baví	or (1)	
	Chris Platt	2017
	ton College (2)	
162	Zay Flowers	2020
103	Joseph Griffin Jr.	2022
Calif	fornia (1)	
	Jerry Mosher	1963
Chai	rlotte (2)	
122	Victor Tucker	2021
110	Grant DuBose	2021
110	Grafit Dubuse	2021
Cinc	innati (2)	
123	Travis Kelce	BOWL 2012
110	Anthony McClung	BOWL 2012
Clen	nson (14)	
139	Roscoe Crosby	2001
133	Derrick Hamilton	2003
129	Terrance Rouhlac	1984
	DeAndre Hopkins	2012
122	Rod Gardner	
120	Tony Horne	1996
119	Tony Horne	1997
	Brad O'Neal	1970
		1963
112	Chansi Stuckey	2005
108	C.J. Spiller	2008
103	J.J. McKelvey	2002
101	Jim Sursavage	
101	Derrick Hamilton	2002
East	Carolina (2)	
	Aundra Allison	2005
	Keith Stokes	2000
Elon		
111	Sean Jeffcoat	2010

FIU (3)

115 Kedrick Rhodes

2012

1112	Neil WillSchlidit	1707
110	Dez White	1998
106	Harvey Middleton	1997
104	Jonathan Smith	2003
101	Nate McCollum	2022
155	ana (2) Leonard Kenebrew	1984
121	Simmie Cobbs	BOWL 2015
Kan s	sas (2) Trevor Wilson	2021
117	Dezmon Briscoe	2009
	/land (11)	
218	Marcus Badgett	1992
205	Jermaine Lewis	1995
138	Art Seymore	1970
129	Jason Hatala	1997
126	Jermaine Lewis	1993
124	Geroy Simon	1994
122	Greg Hill	1984
113	Frank Russell	1972
104	Billy Van Heusen	1966
103	Latrez Harrison	2002
101	Vernon Davis	2004
Mian 143	ni (10) Leonard Hankerson	2009

NG	GAMES	
134	David Njoku	2016
131	Lance Leggett	2006
127	Colbie Young	2022
118	Stacy Coley	2016
116	Herb Waters	2013
107	Allen Hurns	2013
106	Ahmmon Richards	2017
105	Mike Harley	2020
101	Charleston Rambo	2021
Michi	gan (1)	
	Jerry Imsland	1968
Navy		
134	Greg Jones	2010
125	Phil McConkey	1977
113	Bert Calland	1972
113	Tyree Barnes	2008
Norti	n Carolina (21)	
185	Bucky Brooks	1992
168	Josh Downs	2021
165	Octavus Barnes	1994
165	Mack Hollins	2015
156	Sam Aiken	2001
142	Bud Phillips	1966
135	L.C. Stevens	1996
126	Bob Lacey	1962
126	Josh Downs	2022
125	Anthony Ratliff	2017
121	Dwight Jones	2010
121	Eric Ebron	2013
117	Hakeem Nicks	2006
116	Randy Marriott	1986
112	Antonie Green	2022
109	Ryan Switzer	2014
107	Ryan Switzer	2015
105	Art Weiner	1949
103	Dazz Newsome	2019
101	Bosley Allen	2000
101	Dwight Jones	2011
N.C.	State (13)	
175	Torry Holt	1998
174	Jerricho Cotchery	2002
165	Todd Varn	1987
156	Koren Robinson	2000

103	ALL HUILUI	1777
103	Dazz Newsome	2019
101	Bosley Allen	2000
101	Dwight Jones	2011
	State (13)	
175	Torry Holt	1998
174	Jerricho Cotchery	2002
165	Todd Varn	1987
156	Koren Robinson	2000
142	Tramain Hall	2003
140	Nasrallah Worthen	1988
129	Reggie Lawrence	1989
129	Koren Robinson	1999
126	Al Byrd	1989
117	Jerricho Cotchery	2003
114	Adrian Hill	1994
112	Steve Lester	1971
107	Sterling Hicks	2002

147

138

Dan Stricker

Sean Walker

Gerald Mitchell

Tavaras Hogans

Anthony Jones

Dan Stricker

Clarence Sevillian

2000

1988

2008

1999 1998

1992

2001

1401	ilimezrei II (10)	
213	Evan Hull	2022
183	Brian Musso	1997
175	Richard Buchanan	1989
147	Richard Buchanan	
135	Austin Carr	2016
133	Flynn Nagel	2018
128	Ross Lane	2007
127	George Jones	1987
108	Richard Buchanan	1990
104	Jon Schweighardt	2002
Nort	thern Illinois (1)	
109	Jauan Wesley	BOWL 2017
	e Dame (1)	
116	Equanimeous St. Brown	n 2016
D:44		
	sburgh (7)	2024
171		
166	Devin Street	2013
165	Jim Corbett	1976
154	Tyler Boyd	2013
140	Tyler Boyd	
132	Eric Crabtree	
102	Willie Taylor	1976
Rich	mond (1)	
129	Tre Gray	2011
Ruto	jers (1)	
	Jim Guarantono	1991
	11. O 1' 1'O	
	th Carolina (2)	1071
103	Jackie Brown	
102	Eugene Wilson	1977
	icuse (1)	
138	Taj Harris	2020
	iessee (2)	
128	Thomas Woods	
107	Jeff Moore	1978
Texa	ıs A&M (1)	
113	Derel Walker	BOWL 2013
Vand	derbilt (9)	
184		2006
177		1987
1/7	Dan Chrisker	2000

viig	IIIId (14 <i>)</i>	
239	Dontrelle Inman	2010
189	Billy McMullen	2000
163	John Ford	1987
160	Demetrius Allen	1995
145	Quentin Walker	1983
134	Herman Moore	1989
129	Miles Gooch	2014
125	Dontayvion Wicks	2021
112	David Eldridge	2016
110	John Pincavage	1965
107	Tyrone Davis	1994
105	Herman Moore	1990
101	Lavel Davis Jr.	2020
100	Tavon Mason	2001
Vira	inia Tech (4)	
144	Jarrett Boykin	2009
144	Marcus Davis	2013
120	David Clowney	2006
101	Bucky Hodges	2015
Wak	e Forest (19)	
230	John Henry Mills	1990
189	Kendall Hinton	2019
185	James Brim	1986
185	Ricky Proehl	1989
159	Chris Givens	2010
150	Todd Dixon	1992
147	Chris Givens	2011
137	Desmond Clark	1996
135	Cam Serigne	2015
134	Duane Owens	1984
133	Marlon Estes	1995
124	Greg Dortch	2018
119	Marshall Williams	2009
116	A.T. Perry	2021
111	Phil Denfield	1982
109	Kenny Duckett	1980
107	Tom Smith	1977
100	Kenneth Moore	2007
100	Terence Davis	2012
Was	hington (1)	
107	Scott Phillips	1973
	· ·	

OPPONENT 100-

Alab			
	ama (2)		12
151	Mark Ingram	2010	12
115	Kenneth Darby	2006	11
A	. West Daint (10)		11 11
A FIII) 162	/ West Point (10) Mike Mayweather	1989	11
160	Willie McMillan	1990	11
150	Tommy Bell	1954	11
136	Akili King	1994	11
128	Charlie Jarvis	1968	11
126	Doug Black	1984	10
122	Doc Blanchard	1946	10
122 120	Akili King Andy Davidson	1993 2016	10
117	Mike Mayweather	1990	10
111	mike mayweather	1770	10
Bost	on College (3)		10
118	L.V. Whitworth	2006	10
109	Montel Harris	2010	10
105	Andre Callender	2006	10
The f	Citadel (1)		10
111 e (Adrian Johnson	1988	10
137	Adrian Johnson	1700	-
Clem	son (23)		I
263	Raymond Priester	1995	11
260	Cliff Austin	1982	_
178	Cliff Austin	1981	I
163	Rodney Blunt	1991	2
150	Kevin Mack	1983	2
143	Terry Allen	1989	
141	Ray Yauger	1969	ı
141	Travis Zachery	1999	1
135	Woodrow Dantzler	2001	L
134	Terry Allen	1988	
134	Woodrow Dantzler	2000	1
126 121	Rudy Harris	1991 1985	1
120	Kenny Flowers Chuck McSwain	1979	N
119	Kenny Flowers	1984	2
118	James Davis	2007	2
115	Travis Zachery	2001	1
			_
	Buddy Gore		- 1
112	Buddy Gore Kenny Flowers	1968 1983	
112 112	Buddy Gore Kenny Flowers Rudy Hayes	1968 1983	1
112 112 108	Kenny Flowers	1968	1:
112 112 108 104 104	Rudy Hayes Louis Solomon Reggie Merriweather	1968 1983 1957 1992 2005	19
112 112 108 104 104	Kenny Flowers Rudy Hayes Louis Solomon	1968 1983 1957 1992	1: 1: 1: 1: 1:
112 112 108 104 104 102	Kenny Flowers Rudy Hayes Louis Solomon Reggie Merriweather Terrence Flagler	1968 1983 1957 1992 2005	
112 112 108 104 104 102 Colg a	Kenny Flowers Rudy Hayes Louis Solomon Reggie Merriweather Terrence Flagler	1968 1983 1957 1992 2005 1986	19 14 15 15 15 15 15
112 112 108 104 104 102 Colg a	Kenny Flowers Rudy Hayes Louis Solomon Reggie Merriweather Terrence Flagler	1968 1983 1957 1992 2005	19 14 14 15 16 17 11 11
112 112 108 104 104 102 Colg a	Kenny Flowers Rudy Hayes Louis Solomon Reggie Merriweather Terrence Flagler	1968 1983 1957 1992 2005 1986	11 19 14 14 15 16 16 16 16 16
112 112 108 104 104 102 Colg i	Kenny Flowers Rudy Hayes Louis Solomon Reggie Merriweather Terrence Flagler ate (1) Kenny Gamble	1968 1983 1957 1992 2005 1986	19 14 14 15 16 16 16 16 16 16 16 16 16 16 16 16 16
112 112 108 104 104 102 Colg a 103 East	Kenny Flowers Rudy Hayes Louis Solomon Reggie Merriweather Terrence Flagler ate (1) Kenny Gamble Carolina (1) Tony Collins	1968 1983 1957 1992 2005 1986	19 14 14 15 16 16 16 16 16 16 16 16 16 16 16 16 16
112 112 108 104 104 102 Colga 103 East 133	Kenny Flowers Rudy Hayes Louis Solomon Reggie Merriweather Terrence Flagler ate (1) Kenny Gamble Carolina (1) Tony Collins da (2)	1968 1983 1957 1992 2005 1986	19 14 14 15 16 16 16 16 16 16 16 16 16 16 16 16 16
112 112 108 104 104 102 Colga 103 East 133	Kenny Flowers Rudy Hayes Louis Solomon Reggie Merriweather Terrence Flagler ate (1) Kenny Gamble Carolina (1) Tony Collins da (2) Jimmy DuBose	1968 1983 1957 1992 2005 1986 1987	19 14 14 15 16 16 16 16
112 112 108 104 104 102 Colga 103 East 133	Kenny Flowers Rudy Hayes Louis Solomon Reggie Merriweather Terrence Flagler ate (1) Kenny Gamble Carolina (1) Tony Collins da (2)	1968 1983 1957 1992 2005 1986	19 14 14 15 16 16 16 16 16 16 16
112 112 108 104 104 102 Colg a 103 East	Kenny Flowers Rudy Hayes Louis Solomon Reggie Merriweather Terrence Flagler ate (1) Kenny Gamble Carolina (1) Tony Collins da (2) Jimmy DuBose Lawrence DuPree	1968 1983 1957 1992 2005 1986 1987	1! 14 11 11 11 11 11 11 11 11 11 11 11 11
112 112 108 104 104 102 Colga 103 East 133 Flori 141 104	Kenny Flowers Rudy Hayes Louis Solomon Reggie Merriweather Terrence Flagler ate (1) Kenny Gamble Carolina (1) Tony Collins da (2) Jimmy DuBose Lawrence DuPree	1968 1983 1957 1992 2005 1986 1987	19 14 14 11 11 11 11 11 11 11 11 11 11 11
112 112 108 104 104 102 Colga 103 East 133 Flori 141 104	Kenny Flowers Rudy Hayes Louis Solomon Reggie Merriweather Terrence Flagler ate (1) Kenny Gamble Carolina (1) Tony Collins da (2) Jimmy DuBose Lawrence DuPree	1968 1983 1957 1992 2005 1986 1987 1979	19 14 11 11 11 11 11 11 11 11 11 11 11 11
112 112 108 104 104 102 Colga 103 East 133 Flori 141 104 FIU (130 102	Kenny Flowers Rudy Hayes Louis Solomon Reggie Merriweather Terrence Flagler ate (1) Kenny Gamble Carolina (1) Tony Collins da (2) Jimmy DuBose Lawrence DuPree (22) Kedrick Rhodes Darriet Perry	1968 1983 1957 1992 2005 1986 1987 1979 1975 1962	19 14 14 14 14 14 14 14 14 14 14 14 14 14
112 112 108 104 104 102 Colgi 103 East 133 Flori 141 1104 FIU (130 102	Kenny Flowers Rudy Hayes Louis Solomon Reggie Merriweather Terrence Flagler ate (1) Kenny Gamble Carolina (1) Tony Collins da (2) Jimmy DuBose Lawrence DuPree (2) Kedrick Rhodes Darriet Perry da State (8)	1968 1983 1957 1992 2005 1986 1987 1979 1979 1975 1962 2012 2011	19 14 14 14 14 14 14 14 14 14 14 14 14 14
112 112 108 104 104 102 Colgi 103 East 133 Flori 141 104 FIU (130 102 Flori 146	Kenny Flowers Rudy Hayes Louis Solomon Reggie Merriweather Terrence Flagler ate (1) Kenny Gamble Carolina (1) Tony Collins da (2) Jimmy DuBose Lawrence DuPree (2) Kedrick Rhodes Darriet Perry da State (8) Antone Smith	1968 1983 1957 1992 2005 1986 1987 1979 1975 1962 2012 2011	19 14 14 14 14 14 14 14 14 14 14 14 14 14
112 112 108 104 104 102 Colga 103 East 133 Flori 141 104 FIU (130 102 Flori 146 130	Kenny Flowers Rudy Hayes Louis Solomon Reggie Merriweather Terrence Flagler ate (1) Kenny Gamble Carolina (1) Tony Collins da (2) Jimmy DuBose Lawrence DuPree 2) Kedrick Rhodes Darriet Perry da State (8) Antone Smith Lorenzo Booker	1968 1983 1957 1992 2005 1986 1987 1979 1975 1962 2012 2011 2007 2004	15 11 11 11 11 11 11 11 11 11 11 11 11 1
112 112 108 104 102 Colg : 103 East 133 Flori 141 104 FIU (130 102 Flori 146 130 126	Kenny Flowers Rudy Hayes Louis Solomon Reggie Merriweather Terrence Flagler ate (1) Kenny Gamble Carolina (1) Tony Collins da (2) Jimmy DuBose Lawrence DuPree 2) Kedrick Rhodes Darriet Perry da State (8) Antone Smith Lorenzo Booker Rock Preston	1968 1983 1957 1992 2005 1986 1987 1979 1975 1962 2012 2011 2007 2004 1995	15 11 11 11 11 11 11 11 11 11 11 11 11 1
1112 1112 1008 1004 1004 1002 Colgri 103 103 East 133 Flori 141 1004 102 Flori 130 102 Flori 130 126 124	Kenny Flowers Rudy Hayes Louis Solomon Reggie Merriweather Terrence Flagler ate (1) Kenny Gamble Carolina (1) Tony Collins da (2) Jimmy DuBose Lawrence DuPree (2) Kedrick Rhodes Darriet Perry da State (8) Antone Smith Lorenzo Booker Rock Preston Warrick Dunn	1968 1983 1957 1992 2005 1986 1987 1979 1979 1975 1962 2011 2007 2004 1995 1995	11 11 11 11 11 11 11 11 11 11 11 11 11
112 112 108 104 102 Colgi 103 East 133 Flori 141 104 FIU (130 102 Flori 146 130 126 124 117	Kenny Flowers Rudy Hayes Louis Solomon Reggie Merriweather Terrence Flagler ate (1) Kenny Gamble Carolina (1) Tony Collins da (2) Jimmy DuBose Lawrence DuPree (2) Kedrick Rhodes Darriet Perry da State (8) Antone Smith Lorenzo Booker Rock Preston Warrick Dunn Lawrence Toafili	1968 1983 1957 1992 2005 1986 1987 1979 1975 1962 2012 2011 2007 2004 1995 1995 2020	11 11 11 11 11 11 11 11 11 11 11 11 11
112 112 108 104 102 Colgii 103 East 133 Flori 141 104 FIU (130 102 Flori 146 130 126 126 127 127 128	Kenny Flowers Rudy Hayes Louis Solomon Reggie Merriweather Terrence Flagler ate (1) Kenny Gamble Carolina (1) Tony Collins da (2) Jimmy DuBose Lawrence DuPree (2) Kedrick Rhodes Darriet Perry da State (8) Antone Smith Lorenzo Booker Rock Preston Warrick Dunn Lawrence Toafili Devonta Freeman	1968 1983 1957 1992 2005 1986 1987 1979 1975 1962 2012 2011 2007 2004 1995 1995 1995 1995 2020 2011	11 11 11 11 11 11 11 11 11 11 11 11 11
112 112 108 104 104 102 Colg ; 103 East 133 Flori 141 104 102 Flori 146 130 126 124 117 109	Kenny Flowers Rudy Hayes Louis Solomon Reggie Merriweather Terrence Flagler ate (1) Kenny Gamble Carolina (1) Tony Collins da (2) Jimmy DuBose Lawrence DuPree 2) Kedrick Rhodes Darriet Perry da State (8) Antone Smith Lorenzo Booker Rock Preston Warrick Dunn Lawrence Toafili Devonta Freeman Sean Jackson	1968 1983 1957 1992 2005 1986 1987 1979 1975 1962 2012 2011 2007 2004 1995 1995 2020 2011 1993	11 11 11 11 11 11 11 11 11 11 11 11 11
112 112 108 104 102 Colgii 103 East 133 Flori 141 104 FIU (130 102 Flori 146 130 126 126 127 127 128	Kenny Flowers Rudy Hayes Louis Solomon Reggie Merriweather Terrence Flagler ate (1) Kenny Gamble Carolina (1) Tony Collins da (2) Jimmy DuBose Lawrence DuPree (2) Kedrick Rhodes Darriet Perry da State (8) Antone Smith Lorenzo Booker Rock Preston Warrick Dunn Lawrence Toafili Devonta Freeman	1968 1983 1957 1992 2005 1986 1987 1979 1975 1962 2012 2011 2007 2004 1995 1995 1995 1995 2020 2011	11 11 11 11 11 11 11 11 11 11 11 11 11
112 112 108 104 104 102 Colga 103 East 133 Flori 141 104 FIU (130 102 126 124 117 109 107	Kenny Flowers Rudy Hayes Louis Solomon Reggie Merriweather Terrence Flagler ate (1) Kenny Gamble Carolina (1) Tony Collins da (2) Jimmy DuBose Lawrence DuPree 2) Kedrick Rhodes Darriet Perry da State (8) Antone Smith Lorenzo Booker Rock Preston Warrick Dunn Lawrence Toafili Devonta Freeman Sean Jackson	1968 1983 1957 1992 2005 1986 1987 1979 1975 1962 2012 2011 2007 2004 1995 1995 2020 2011 1993	11 11 11 11 11 11 11 11 11 11 11 11 11
112 112 112 108 104 104 102 Colga 103 East 133 Flori 141 104 FIU (130 102 Flori 146 130 126 124 117 109 107 104	Kenny Flowers Rudy Hayes Louis Solomon Reggie Merriweather Terrence Flagler ate (1) Kenny Gamble Carolina (1) Tony Collins da (2) Jimmy DuBose Lawrence DuPree 2) Kedrick Rhodes Darriet Perry da State (8) Antone Smith Lorenzo Booker Rock Preston Warrick Dunn Lawrence Toafili Devonta Freeman Sean Jackson Devonta Freeman gia Tech (35) Justin Thomas	1968 1983 1957 1992 2005 1986 1987 1979 1975 1962 2012 2011 2007 2004 1995 1995 1995 1995 2020 2010 2010 2010 2010	
112 112 1108 1004 1004 1002 Colga 103 East 133 Flori 141 104 FIU (130 102 Flori 146 130 126 124 117 109 107 104	Kenny Flowers Rudy Hayes Louis Solomon Reggie Merriweather Terrence Flagler ate (1) Kenny Gamble Carolina (1) Tony Collins da (2) Jimmy DuBose Lawrence DuPree 2) Kedrick Rhodes Darriet Perry da State (8) Antone Smith Lorenzo Booker Rock Preston Warrick Dunn Lawrence Toafili Devonta Freeman Sean Jackson Devonta Freeman gia Tech (35) Justin Thomas Brent Cunningham	1968 1983 1953 1952 2005 1986 1987 1979 1975 1962 2012 2011 2007 2004 1995 1995 2020 2011 1993 2012	
112 112 1108 1004 1004 1002 Colgai 103 East 133 Flori 141 1004 FIU (130 102 Flori 146 130 102 Flori 146 130 102 Flori 147 109 109 109 109 109 109 109 109 109 109	Kenny Flowers Rudy Hayes Louis Solomon Reggie Merriweather Terrence Flagler ate (1) Kenny Gamble Carolina (1) Tony Collins da (2) Jimmy DuBose Lawrence DuPree 2) Kedrick Rhodes Darriet Perry da State (8) Antone Smith Lorenzo Booker Rock Preston Warrick Dunn Lawrence Toafili Devonta Freeman Sean Jackson Devonta Freeman gia Tech (35) Justin Thomas Brent Cunningham C.J. Williams	1968 1983 1957 1992 2005 1986 1987 1979 1979 1975 1962 2011 2007 2004 1995 1995 2020 2011 1993 2012	
112 112 112 108 104 104 102 Colgi 103 East 133 Flori 141 104 FIU (130 102 Flori 146 130 102 Flori 146 130 102 Flori 109 107 109 107 109 109 109 109 109 109 109 109 109 109	Kenny Flowers Rudy Hayes Louis Solomon Reggie Merriweather Terrence Flagler ate (1) Kenny Gamble Carolina (1) Tony Collins da (2) Jimmy DuBose Lawrence DuPree (2) Kedrick Rhodes Darriet Perry da State (8) Antone Smith Lorenzo Booker Rock Preston Warrick Dunn Lawrence Toafili Devonta Freeman Sean Jackson Devonta Freeman gia Tech (35) Justin Thomas Brent Cunningham C.J. Williams Rodney Lee	1968 1983 1957 1992 2005 1986 1987 1979 1975 1962 2012 2011 2007 2004 1995 2020 2011 1993 2012 2016 1969 1995 1977	
112 112 112 108 104 104 102 Colga 103 East 133 Flori 141 104 FIU (130 102 Flori 146 130 126 130 107 107 109 107 109 107 109 107 109 107 107 107 107 107 107 107 107 107 107	Kenny Flowers Rudy Hayes Louis Solomon Reggie Merriweather Terrence Flagler ate (1) Kenny Gamble Carolina (1) Tony Collins da (2) Jimmy DuBose Lawrence DuPree (2) Kedrick Rhodes Darriet Perry da State (8) Antone Smith Lorenzo Booker Rock Preston Warrick Dunn Lawrence Toafili Devonta Freeman Sean Jackson Devonta Freeman gia Tech (35) Justin Thomas Brent Cunningham C.J. Williams Rodney Lee Tashard Choice	1968 1983 1957 1992 2005 1986 1987 1979 1975 1962 2012 2011 2007 2004 1995 1995 1995 2020 2010 1993 2012 2016 1969 1977 2007	
112 112 108 104 104 102 Colga 103 East 133 Flori 141 104 FIU (130 102 Flori 146 130 126 124 117 109 107 104 Geor 195 190 185 177 177 177 170 166	Kenny Flowers Rudy Hayes Louis Solomon Reggie Merriweather Terrence Flagler ate (1) Kenny Gamble Carolina (1) Tony Collins da (2) Jimmy DuBose Lawrence DuPree 2) Kedrick Rhodes Darriet Perry da State (8) Antone Smith Lorenzo Booker Rock Preston Warrick Dunn Lawrence Toafili Devonta Freeman Sean Jackson Devonta Freeman gia Tech (35) Justin Thomas Brent Cunningham C.J. Williams Rodney Lee Tashard Choice William Bell	1968 1983 1953 1952 2005 1986 1987 1979 1975 1962 2012 2011 2007 2004 1995 1995 2020 2011 1993 2012 2016 1969 1995 1975 1975 1975 1975 2077 1979	
112 112 1108 1004 1004 102 Colga 103 East 133 Flori 141 1004 FFIU (130 102 FFIOTI 146 130 102 FFIOTI 146 130 102 FFIOTI 147 109 107 104 FFIOTI 107 107 107 107 107 107 107 107 107 107	Kenny Flowers Rudy Hayes Louis Solomon Reggie Merriweather Terrence Flagler ate (1) Kenny Gamble Carolina (1) Tony Collins da (2) Jimmy DuBose Lawrence DuPree 2) Kedrick Rhodes Darriet Perry da State (8) Antone Smith Lorenzo Booker Rock Preston Warrick Dunn Lawrence Toafili Devonta Freeman Sean Jackson Devonta Freeman gia Tech (35) Justin Thomas Brent Cunningham C.J. Williams Rodney Lee Tashard Choice William Bell Anthony Allen	1968 1983 1957 1992 2005 1986 1987 1979 1979 1975 1962 2011 2007 2004 1995 1995 2020 2011 1993 2012 2016 1969 1995 1977 2006 1990 1990 2010	
112 112 112 108 104 104 102 Colgi 103 East 133 Flori 141 104 FIU (130 102 Flori 146 130 102 Flori 146 130 102 Flori 147 109 107 104 107 107 107 108 108 108 109 109 109 109 109 109 109 109 109 109	Kenny Flowers Rudy Hayes Louis Solomon Reggie Merriweather Terrence Flagler ate (1) Kenny Gamble Carolina (1) Tony Collins da (2) Jimmy DuBose Lawrence DuPree (2) Kedrick Rhodes Darriet Perry da State (8) Antone Smith Lorenzo Booker Rock Preston Warrick Dunn Lawrence Toafili Devonta Freeman Sean Jackson Devonta Freeman gia Tech (35) Justin Thomas Brent Cunningham C.J. Williams Rodney Lee Tashard Choice William Bell Anthony Allen Jonathan Dwyer	1968 1983 1957 1992 2005 1986 1987 1979 1975 1962 2012 2011 2007 2004 1995 2020 2011 1993 2012 2016 1969 1977 2007 1995 1977 2007 1995 1977 2007 1995	
112 112 112 108 104 104 102 Colga 103 East 133 Flori 141 104 FIU (130 102 Flori 146 130 126 130 127 107 109 107 107 107 107 107 107 107 107 107 107	Kenny Flowers Rudy Hayes Louis Solomon Reggie Merriweather Terrence Flagler ate (1) Kenny Gamble Carolina (1) Tony Collins da (2) Jimmy DuBose Lawrence DuPree (2) Kedrick Rhodes Darriet Perry da State (8) Antone Smith Lorenzo Booker Rock Preston Warrick Dunn Lawrence Toafili Devonta Freeman Sean Jackson Devonta Freeman gia Tech (35) Justin Thomas Brent Cunningham C.J. Williams Rodney Lee Tashard Choice William Bell Anthony Allen Jonathan Dwyer Taquon Marshall	1968 1983 1957 1992 2005 1986 1987 1979 1975 1962 2012 2011 2007 2004 1995 2020 2011 1993 2012 2016 1969 1977 2007 1990 2010 2010 2010 2010 2011 2011	
112 112 112 108 104 104 102 Colga 103 East 133 Flori 141 104 FIU (130 102 Flori 146 130 126 124 117 109 107 107 104 Geor 177 170 166 165 159 140 136	Kenny Flowers Rudy Hayes Louis Solomon Reggie Merriweather Terrence Flagler ate (1) Kenny Gamble Carolina (1) Tony Collins da (2) Jimmy DuBose Lawrence DuPree 2) Kedrick Rhodes Darriet Perry da State (8) Antone Smith Lorenzo Booker Rock Preston Warrick Dunn Lawrence Toafili Devonta Freeman Sean Jackson Devonta Freeman gia Tech (35) Justin Thomas Brent Cunningham C.J. Williams Rodney Lee Tashard Choice William Bell Anthony Allen Jonathan Dwyer Taquon Marshall Tevin Washington	1968 1983 1953 1957 1992 2005 1986 1987 1979 1975 1962 2012 2011 2007 2004 1995 1995 1995 1995 2012 2010 2010 1990 2010 2010 2010 2010	
112 112 112 108 104 104 102 Colga 103 East 133 Flori 141 104 FIU (130 102 Flori 146 130 126 130 127 107 109 107 107 107 107 107 107 107 107 107 107	Kenny Flowers Rudy Hayes Louis Solomon Reggie Merriweather Terrence Flagler ate (1) Kenny Gamble Carolina (1) Tony Collins da (2) Jimmy DuBose Lawrence DuPree (2) Kedrick Rhodes Darriet Perry da State (8) Antone Smith Lorenzo Booker Rock Preston Warrick Dunn Lawrence Toafili Devonta Freeman Sean Jackson Devonta Freeman gia Tech (35) Justin Thomas Brent Cunningham C.J. Williams Rodney Lee Tashard Choice William Bell Anthony Allen Jonathan Dwyer Taquon Marshall	1968 1983 1957 1992 2005 1986 1987 1979 1975 1962 2012 2011 2007 2004 1995 2020 2011 1993 2012 2016 1969 1977 2007 1990 2010 2010 2010 2010 2011 2011	

-Y/	ARD RUS	HIN
	Joe Burns	2001
120 119	Michael Smith Justin Thomas	1991 2014
118	Tashard Choice	2006
114	Greg Horne	1971
114	Robert Lavette	1984
114 112	P.J. Daniels	2004
111	Charlie Rogers Eddie Lee Ivery	1996 1978
110	Jonathan Dwyer	2009
108	Leon Hardman	1952
108	P.J. Daniels	2003
108 107	Jeff Sims Jimmy Thompson	2020 1954
107	Tashard Choice	2005
106	Jerry Mays	1989
106	Jordan Mason	2019
105 105	Brent Cunningham	1970 2020
103	Jordan Mason G.L. Edwards	1935
103	Donnie Davis	1995
103	C.J. Williams	1996
102	Eddie Lee Ivery	1977
Illinoi 113	s (1) Cyril Pinder	1965
Indiar 227		BOWL 2015
	Lonnie Johnson	1980
Kansa 109	ns (1) Devin Neal	2021
	ville (2) Malik Cunningham	2021
144	Lamar Jackson	2016
	and (18) LaMont Jordan	1999
216	Charlie Wysocki	1980
176	Buddy Rodgers	1996
170	Al Thomas	1969
158 143	LaMont Jordan Charlie Wysocki	2000
140	Billy Lovett	1981 1968
136	Wayne Wingfield	1979
124	Ed Modzelewski	1950
122	Tommy Neal	1984
116 115	Steve Atkins Randall Jones	1977 1998
105	Ricky Jennings	1974
105	Rick Johnson	1988
105	Shaun Hill	2001
104	Tim Whittie	1979
103 101	Buddy Rodgers Tom Miller	1995 1969
Miami	i (8)	1707
181	Duke Johnson	2012
155 147	Duke Johnson Lamar Miller	2014 2011
133	Travis Homer	2018
124	Deejay Dallas	2018
115	Damien Berry	2010
115 101	Dallas Crawford Graig Cooper	2013 2007
Michi 205	gan (3) Ron Johnson	1968
116	Dave Raimey	1961
114	Dave Raimey	1960
Navy 211	(13) Napoleon McCallum	1982
155	Cleveland Cooper	1972
144	Chris McCoy	1995
141	John Sai	1963
130	Aaron Polanco	2003
119 118	Kaipo-Noa Kaheaku-Enhada Omar Nelson	2006 1996
115	Fred Franco	1952
112	Shun White	2008
107	Richard Scott	1945
106	Lamar Owens	2005

G	AMES	
North	Carolina (44)	4000
291	Kennard Martin	1988
279	Don McCauley	1970
261 256	Mike Voight Natrone Means	1976 1990
247	Kelvin Bryant	1981
232	Tyrone Anthony	1983
199	Kelvin Bryant	1980
199	Jonathan Linton	1997
184	Eric Starr	1981
181	Natrone Means	1991
172	Eddie Kesler	1964
167	Amos Lawrence	1978
167 165	Leon Johnson Amos Lawrence	1996 1979
165	Giovani Bernard	2011
164	Ryan Houston	2009
160	Kelvin Bryant	1982
159	Lewis Jolley	1971
154	Greg Little	2007
151	Javonte Williams	2020
148	Michael Carter	2018
146	Ronnie McGill	2005
144	Chad Scott	2004
143	Amos Lawrence Giovani Bernard	1980 2012
142	Leon Johnson	1993
140	Leon Johnson	1994
138	Don McCauley	1969
138	Amos Lawrence	1977
131	Ed Sutton	1956
131	Ed Sutton	1958
120	Charlie Justice	1948
116	Billy Hayes	1949
116 116	Anthony Elzy T.J. Logan	2010 2014
111	Javonte Williams	2019
110	Shaun Draughn	2008
108	Randy Jordan	1991
107	Ken Willard	1964
107	Ethan Horton	1983
105	Hosea Rodgers	1948
105	Ronald Curry	2000
104	Marquise Williams	2013
102	Jacque Lewis	2002
NC A	&T (1)	
133	Bhayshul Tuten	2022
	Diayonai iaton	
N.C.	State (13)	
146	Joe McIntosh	1983
141	Rahshon Spikes	1999
137	Ted Brown	1977
133	Stan Fritts	1972
133 119	Joe McIntosh Dwight Sullivan	1982 1979
117	Rod Brown	1994
108	Tremayne Stephens	1996
107	Charlie Bowers	1969
106	Don DeArment	1966
104	Ray Robinson	2001
103	Shadrach Thornton	2013
100	Mike Miller	1982
No-44	workern (10)	
NOTTI 189	Iwestern (10) Damien Anderson	2001
187	Damien Anderson	2000
157	Darnell Autry	1996
149	Jason Wright	2003
139	Bob Christian	1989
121	Jeremy Larkin	2018
120	Justin Jackson	2015
117	Darnell Autry	1997
107	Jason Wright	2002
100	Noah Herron	2003
Notre	Dame (4)	2012

Pitts	burgh (9)	
263	James Conner	2014
254	Darrin Hall	2017
173	James Conner	2013
149	Justin Sliwoski	2018
137	Shocky Jacques-Louis	2018
129	Tony Dorsett	1976
113	Isreal Abanikanda	2022
111	Qadree Ollison	2015
101	James Conner	2016
Purdu		
122	Scott Dierking	1974
D1	***	
Rice		2002
101	Thomas Lott	2003
Duta	ne (2)	
	ers (2)	1002
149	Bruce Presley Terrell Willis	1993 1995
140	ierren wiiis	1995
Cauti	ı Carolina (12)	
224	George Rogers	1980
162	Johnnie Wright	1980
161	George Rogers	1979
160	Harold Green	1989
150		1978
139	George Rogers Tommy Simmons	1970
114	Clarence Williams	1975
113	Rudy Holloman	1969
113	Johnnie Wright	1981
113	Mike Dingle	1990
104	Jay Lynn Hodgin	1974
103	Earl Clary	1931
103	Luii Giui y	1731
	nern California (1) Ricky Bell	1975
SMU 101	(1) Charles Jackson	1956
Curac	use (2)	
	Jarveon Howard	2019
115	Moe Neal	2019
113	moc recui	2017
Tenne	essee (7)	
182	Reggie Cobb	1988
129	Charlie Garner	1993
113	Jabari Davis	2003
109	Johnny Majors	1954
109	Reggie Cobb	1989
105	Johnny Majors	1956
104	Haskel Stanback	1973
	Tech (1) James Gray	BOWL 1989
Tulan 124	e (1) Lazedrick Thompson	2014
UCLA 147	(1) Billy Kilmer	1960
	,	.,,,,
Vand	erbilt (8)	
155	Rodney Williams	2001
150	Chris Nickson	2006
138	Gerald Mitchell	1988
125	Tony Jackson	1992
123	Lew Thomas	
		1986
111	Jared McGrath	1999
106	Rodney Williams	
Virgi	nia (18)	
	Alvin Pearman	2004
185	Tiki Barber	1995
185	Thomas Iones	1999

rgh (9)		119	Antwoine Womack	1998
ames Conner	2014	114	Howard Petty	1984
arrin Hall	2017	112	Terry Kirby	1990
ames Conner	2013	107	Greg Taylor	1979
ustin Sliwoski	2018	107	Barry Word	1984
hocky Jacques-Louis	2018	Virci	nia Tech (10)	
ony Dorsett real Abanikanda	1976 2022	217	Khalil Herbert	2020
adree Ollison	2015	183	JC Coleman	2012
ames Conner	2015	177	Cyrus Lawrence	1981
anies conner	2010	148	David Wilson	2011
(1)		142	Travon McMillian	2015
cott Dierking	1974	117	Raheem Blackshear	2021
	.,,,,	111	Darren Evans	2008
)		105	Ken Edwards	1969
nomas Lott	2003	102	Deshawn McClease	2019
		101	Logan Thomas	2013
s (2)				
ruce Presley	1993		Forest (30)	
errell Willis	1995	223	Cade Carney	2018
		213	James McDouglad	1979
Carolina (12)		204	Chris Barclay	2005
eorge Rogers	1980	171	John Leach	1993
ohnnie Wright	1980	164	Darryl McGill	1986
eorge Rogers	1979	163 160	Chris Barclay Herman Lewis	2003 1997
arold Green	1989	154	Tarence Williams	2000
eorge Rogers ommy Simmons	1978 1970	146	Morgan Kane	1997
arence Williams	1975	144	Michael Ramseur	1985
udy Holloman	1969	144	Jamie Newman	2019
ohnnie Wright	1981	142	James McDougald	1976
ike Dingle	1990	141	Ken Garrett	1970
ay Lynn Hodgin	1974	135	Mark Young	1987
arl Clary	1931	134	Chris Barclay	2004
,		133	Bill Barnes	1956
rn California (1)		131	Ken Garrett	1971
icky Bell	1975	124	Frank Harsh	1972
		122	Nick Maravic	1954
)		122	Topper Clemons	1982
harles Jackson	1956	121	Tarence Williams	2001
		115	Brian Piccolo	1964
se (2)		113	Kenneth Walker III	2019
arveon Howard	2019	112	Larry Russell	1971
oe Neal	2019	109	Larry Spencer	1952
(7)		108 106	Cade Carney Larry Russell	2016 1970
see (7)	1988	105	Charles Mayberry	1939
eggie Cobb harlie Garner	1993	103	Larry Hopkins	1970
abari Davis	2003	103	Larry Hopkins	1971
ohnny Majors	1954	103	Lurry Hopkins	1711
eggie Cobb	1989	West	ern Carolina (2)	
ohnny Majors	1956	181	Brad Hoover	1998
askel Stanback	1973	148	Carlton Terry	1990
		Wica	onein (1)	
ech (1)	R0WI 1000	WISC 241	onsin (1)	BOWL 1994
ames Gray	BOWL 1989	241	Terrell Fletcher	30111994
(1)				

101	C!- C	2007
101	Graig Cooper	2007
Mich	igan (3)	
205	Ron Johnson	1968
116	Dave Raimey	1961
114	Dave Raimey	1960
Navy	<i>(</i> (13)	
211	Napoleon McCallum	1982
155	Cleveland Cooper	1972
144	Chris McCoy	1995
141	John Sai	1963
130	Aaron Polanco	2003
119	Kaipo-Noa Kaheaku-Enhada	2006
118	Omar Nelson	1996
115	Fred Franco	1952
112	Shun White	2008
107	Richard Scott	1945
106	Lamar Owens	2005
103	Adam Ballard	2006
100	Kyle Eckel	2003

120	Justili Jacksoli	2013
117	Darnell Autry	1997
107	Jason Wright	2002
100	Noah Herron	2003
Noti	e Dame (4)	
139	lan Book	2019
112	Kyren Williams	2020
110	Robert Hughes	2007
106	Bill Mack	1958
Ohio	State (4)	
172	Jim Spencer	1981
165	Leophus Hayden	1970
117	John Brockington	1970
113	Rex Kern	1970

111	Jared McGrath	1999
106	Rodney Williams	1998
Virgi	inia (18)	
223	Alvin Pearman	2004
185	Tiki Barber	1995
185	Thomas Jones	1999
183	Jeff Anderson	1968
182	Frank Quayle	1968
158	Gary Helman	1969
137	Cedric Peerman	2007
128	Kevin Morgan	1985
128	Tiki Barber	1996
127	Kevin Morgan	1987
127	Perry Jones	2012
126	Tommy Vigorito	1979
121	Keith Payne	2010

BOWL GAME RECORDS • TEAM

Most Points, Quarter

1.	24 (2nd)	vs. Texas A&M, CFA, 2013
2.	21 (3rd)	vs. Temple, WOI, 2018
3.	16 (1st)	vs. Cincinnati, Belk, 2012
4.	14 (2nd)	vs. Nebraska, Orange, 1954
	14 (4th)	vs. Nebraska, Orange, 1954
	14 (2nd)	vs. Texas Tech, AA, 1989
	14 (1st)	vs. Texas A&M, CFA, 2013
	14 (2nd)	vs. Arizona State, HSun, 2014
	14 (4th)	vs. Arizona State, HSun, 2014
	14 (4th)	vs. Indiana, NEP, 2015
	14 (1st)	vs. No. Illinois, QL, 2017
	14 (2nd)	vs. Temple, WOI, 2018
	14 (4th)	vs. Temple, WOI, 2018

Most Points, Half

1.	38 (1st)	vs. Texas A&M, CFA, 2013
2.	35 (2nd)	vs. Temple, WOI, 2018
3.	26 (1st)	vs. No. Illinois, QL, 2017
4.	24 (2nd)	vs. Indiana, NEP, 2015
5.	21 (1st)	vs. Temple, WOI, 2018
6.	20 (2nd)	vs. Nebraska, Orange, 1954
7.	20 (1st)	vs. UCF, Military, 2022
8.	18 (2nd)	vs. Cincinnati, Belk, 2012

Most Points, Game

1.	56	vs. Temple, WOI, 2018
2.	48	vs. Texas A&M, CFA, 2013
3.	44	vs. Indiana, NEP, 2015
4.	36	vs. No. Illinois, QL, 2017
5.	34	vs. Nebraska, Orange, 1954
	34	vs. Cincinnati, Belk, 2012
7.	31	vs. Arizona State, HSun, 2014
8.	30	vs. UCF, Military, 2022
9.	29	vs. Alabama, Sugar, 1944
10.	21	vs. Oklahoma, Orange, 1957
	21	vs. Texas Tech, AA, 1989

Most Touchdowns, Game

<u>I.</u>	ď	vs. iempie, wui, zui8
2.	6	vs. Texas A&M, CFA, 2013
3.	5	vs. Nebraska, Orange, 1954
	5	vs. Indiana, NEP, 2015
	5	vs. No. Illinois, QL, 2017
6.	4	vs. Alabama, Sugar, 1944
	4	vs. Cincinnati, Belk, 2012
	4	vs. Arizona State, HSun, 2014

Most PATs, Game

1.	8	vs. Temple, WOI, 2018
2.	6	vs. Texas A&M, CFA, 2013
3.	5	vs. Indiana, NEP, 2015
4.	4	vs. Nebraska, Orange, 1954
	4	vs. Arizona State, HSun, 2014

Most Field Goals, Game

3	vs. Indiana, NEP, 2015
3	vs. UCF, Military, 2022
2	vs. Wisconsin, HOF, 1994
2	vs. Cincinnati, Belk, 2012
2	vs. Texas A&M, CFA, 2013
	-

Most Offensive Plays, Game

1.	92	vs. No. Illinois, QL, 2017
2.	89	vs. Cincinnati, Belk, 2012
3.	86	vs. Indiana, NEP, 2015
4.	82	vs. Oklahoma, Cotton, 1957
	82	vs. Texas A&M, CFA, 2013
6.	78	vs. Nebraska, Orange, 1954
7.	77	vs. Arizona State, HSun, 2014

8.	75	vs. Wisconsin, HOF, 199
	75	vs. Temple, WOI, 2018
10.	71	vs. Alabama, Sugar, 1944

Most First Downs, Game

1.	36	vs. Cincinnati, Belk, 2012
2.	29	vs. Texas A&M, CFA, 2013
3.	27	vs. No. Illinois, QL, 2017
4.	24	vs. Wisconsin, HOF, 1994
5.	23	vs. Nebraska, Orange, 1954
	23	vs. Indiana, NEP, 2015
7.	22	vs. Temple, WOI, 2018
	22	vs. UCF, Military, 2022
9.	21	vs. Arizona State, HSun, 2014
10.	20	vs. Alabama, Sugar, 1944
11.	19	vs. Texas Tech, AA, 1989

Most Third Down Conversions, Game

MIC	12 L	i iiii u Duwii Guiivei Siviis, Gaiile
1.	10	vs. Arizona State, HSun, 2014
	10	vs. No. Illinois, QL, 2017
	10	vs. Temple, WOI, 2018
4.	9	vs. Texas A&M, CFA, 2013
5.	8	vs. Nebraska, Orange, 1954
6.	7	vs. Alabama, Sugar, 1944
	7	vs. Cincinnati, Belk, 2012
	7	vs. Indiana, NEP, 2015
	7	vs. UCF, Military, 2022
9.	6	vs. Oregon State, Rose, 1941
	6	vs. Wisconsin, HOF, 1994

Highest Third Down Conversion Pct., Game

illy	iicət i iiii u i	Jowii Collect Stoll F ct., Gallic
1.	.600 (9-15)	vs. Texas A&M, CFA, 2013
2.	.588 (10-17)	vs. Temple, WOI, 2018
3.	.583 (7-12)	vs. Alabama, Sugar, 1944
4.	.545 (6-11)	vs. Oregon State, Rose, 1941
5.	.539 (7-13)	vs. Cincinnati, Belk, 2012
6.	.526 (10-19)	vs. No. Illinois, QL, 2017
7.	.500 (10-20)	vs. Arizona State, HSun, 2014
	.500 (7-14)	vs. UCF, Military, 2022
9.	.429 (6-14)	vs. Wisconsin, HOF, 1994
10.	.368 (7-19)	vs. Indiana, NEP, 2015

Most Fourth Down Conversions. Game

1.	4	vs. Arizona State, HSun, 2014
2.	3	vs. Arkansas, Cotton, 1960
	3	vs. Texas A&M, CFA, 2013
4.	2	vs. No. Illinois, QL, 2017
	2	vs Temple WOI 2018

Highest Fourth Down Conversion Pct.,

Vai	Gaille (L)				
1.	1.000 (3-3)	vs. Arkansas, Cotton, 1960			
	1.000 (4-4)	vs. Arizona State, HSun, 2014			
3.	.750 (3-4)	vs. Texas A&M, CFA, 2013			
4.	.667 (2-3)	vs. No. Illinois, QL, 2017			
	.667 (2-3)	vs. Temple, WOI, 2018			

Most Time of Possession, Quarter

1.	13:40 (3rd)	vs. Alabama, Sugar, 1944
2.	13:12 (4th)	vs. No. Illinois, QL, 2017
3.	13:09 (4th)	vs. Arizona State, HSun, 2014
4.	11:50 (4th)	vs. Alabama, Sugar, 1944
5.	11:31 (3rd)	vs. UCF, Military, 2022
6.	11:00 (4th)	vs. Arkansas, Cotton, 1960
7.	10:59 (2nd)	vs. Wisconsin, HOF, 1994
8.	10:51 (4th)	vs. Cincinnati, Belk, 2012
9.	10:27 (4th)	vs. Texas A&M, CFA, 2013
10.	10:15 (2nd)	vs. UCF, Military, 2022
11.	10:14 (4th)	vs. Temple, WOI, 2018
12.	10:11 (3rd)	vs. Texas A&M, CFA, 2013

Most Time of Possession, Half

1.	25:30 (2nd)	vs. Alabama, Sugar, 1944
2.	21:34 (2nd)	vs. Arizona State, HSun, 2014
3.	21:13 (2nd)	vs. No. Illinois, QL, 2017
4.	20:38 (2nd)	vs. Texas A&M, CFA, 2013
5.	19:11 (2nd)	vs. Temple, WOI, 2018
6.	17:52 (2nd)	vs. Cincinnati, Belk, 2012
7.	17:25 (2nd)	vs. Arkansas, Cotton, 1960
<u>7.</u> 8.	17:25 (2nd) 17:17 (2nd)	vs. Arkansas, Cotton, 1960 vs. UCF, Military, 2022
8.	17:17 (2nd)	vs. UCF, Military, 2022

Most Time of Possession, Game

1.	42:30	vs. Alabama, Sugar, 1944
2.	38:21	vs. No. Illinois, QL, 2017
3.	35:07	vs. Arizona State, HSun, 2014
4.	35:02	vs. Texas A&M, CFA, 2013
5.	34:28	vs. UCF, Military, 2022
6.	34:07	vs. Temple, WOI, 2018
7.	33:42	vs. Cincinnati, Belk, 2012
8.	29:14	vs. Wisconsin, HOF, 1994
9.	28:33	vs. Indiana, NEP, 2015

Most Offensive Yards, Quarter

1.	218 (2nd)	vs. Texas A&M, CFA, 2013
2.	216 (3rd)	vs. Temple, WOI, 2018
3.	170 (4th)	vs. Cincinnati, Belk, 2012
4.	166 (4th)	vs. Arizona State, HSun, 2014
	166 (1st)	vs. Indiana, NEP, 2015
6.	165 (2nd)	vs. Texas Tech, AA, 1989
	165 (1st)	vs. Cincinnati, Belk, 2012
8.	160 (2nd)	vs. No. Illinois, QL, 2017
9.	158 (4th)	vs. Wisconsin, HOF, 1994
10.	157 (2nd)	vs. Temple, WOI, 2018

Most Offensive Yards, Half

365 (1st)	vs. Texas A&M, CFA, 2013
299 (2nd)	vs. Temple, WOI, 2018
298 (2nd)	vs. Cincinnati, Belk, 2012
298 (2nd)	vs. Indiana, NEP, 2015
296 (2nd)	vs. Texas A&M, CFA, 2013
264 (1st)	vs. Temple, WOI, 2018
262 (1st)	vs. Cincinnati, Belk, 2012
256 (2nd)	vs. Arizona State, HSun, 2014
	299 (2nd) 298 (2nd) 298 (2nd) 296 (2nd) 264 (1st) 262 (1st)

Most Offensive Yards, Game

1.	661	vs. Texas A&M, CFA, 2013
2.	563	vs. Temple, WOI, 2018
3.	560	vs. Cincinnati, Belk, 2012
4.	536	vs. Indiana, NEP, 201
5.	465	vs. No. Illinois, QL, 2017
6.	414	vs. Texas Tech, AA, 1989
7.	400	vs. Arizona State, HSun, 2014
8.	399	vs. Wisconsin, HOF, 1994
9.	379	vs. Nebraska, Orange, 1954
10.	373	vs. Alabama, Sugar, 1944

Highest Offensive Yards Per Play Average, Game

AV	riaye, vaiii	C
1.	8.06 (82-661)	vs. Texas A&M, CFA, 2013
2.	7.02 (59-414)	vs. Texas Tech, AA, 1989
3.	6.78 (83-563)	vs. Temple, WOI, 2018
4.	6.29 (89-560)	vs. Cincinnati, Belk, 2012
5.	6.23 (86-536)	vs. Indiana, NEP, 2015
6.	5.45 (58-316) V	s. Oregon State, Rose, 1941
7.	5.32 (75-399)	vs. Wisconsin, HOF, 1994
8.	5.25 (71-373)	vs. Alabama, Sugar, 1944
9.	5.19 (77-400)	vs. Arizona State, HSun, 2014
10.	5.10 (69-350)	vs. UCF, Military, 2022
11.	5.05 (92-465)	vs. No. Illinois, QL, 2017

Most Pass Completions, Game

1.	38	vs. Cincinnati, Belk, 2012
2.	32	vs. Temple, WOI, 2018
3.	29	vs. Texas A&M, CFA, 2013
4.	28	vs. Wisconsin, HOF, 1994
5.	27	vs. No. Illinois, QL, 2017
6.	25	vs. Texas Tech, AA, 1989
7.	19	vs. UCF, Military, 2022
8.	17	vs. Arizona State, HSun, 2014
	17	vs. Indiana, NEP, 2015
10.	13	vs. Arkansas, Cotton, 1960
11.	8	vs. Oklahoma, Orange, 1957

Most Pass Attempts, Game

1.	50	vs. Cincinnati, Belk, 2012
2.	46	vs. Wisconsin, HOF, 1994
3.	45	vs. Texas A&M, CFA, 2013
4.	44	vs. Temple, WOI, 2018
5.	42	vs. Texas Tech, AA, 1989
6.	40	vs. Indiana, NEP, 2015
	40	vs. No. Illinois, QL, 2017
8.	33	vs. Arizona State, HSun, 2014
9.	29	vs. UCF, Military, 2022
10.	17	vs. Arkansas, Cotton, 1960
11.	16	vs. Oregon State, Rose, 1941

lighest Pass Completion Pct., Game

піц	liie2f La22	Completion PCL., Game
1.	.765 (13-17)	vs. Arkansas, Cotton, 1960
2.	.760 (38-50)	vs. Cincinnati, Belk, 2012
3.	.727 (32-44)	vs. Temple, WOI, 2018
4.	.675 (27-40)	vs. No. Illinois, QL, 2017
5.	.655 (19-29)	vs. UCF, Military, 2022
6.	.644 (29-45)	vs. Texas A&M, CFA, 2013
7.	.615 (8-13)	vs. Oklahoma, Orange, 1957
8.	.609 (28-46)	vs. Wisconsin, HOF, 1994
9.	.595 (25-42)	vs. Texas Tech, AA, 1989
10.	.556 (5-9)	vs. Alabama, Sugar, 1944
11.	.538 (7-13)	vs. Nebraska, Orange, 1954

Most Passing Yards, Game

1.	440	vs. Temple, WOI, 2018
2.	427	vs. Texas A&M, CFA, 2013
3.	360	vs. Cincinnati, Belk, 2012
4.	349	vs. Texas Tech, AA, 1989
5.	314	vs. Wisconsin, HOF, 1994
6.	252	vs. No. Illinois, QL, 2017
7.	235	vs. Arizona State, HSun, 2014
8.	173	vs. UCF, Military, 2022
9.	163	vs. Indiana, NEP, 2015
10.	109	vs. Oregon State, Rose, 1941
11.	89	vs. Arkansas, Cotton, 1960

Most Rushing Attempts, Game

1.	69	vs. Oklahoma, Orange, 1957
2.	65	vs. Nebraska, Orange, 1954
3.	62	vs. Alabama, Sugar, 1944
4.	52	vs. No. Illinois, QL, 2017
5.	46	vs. Indiana, NEP, 2015
6.	44	vs. Arkansas, Cotton, 1960
	44	vs. Arizona State, HSun, 2014
8.	42	vs. Oregon State, Rose, 194
9.	40	vs. UCF, Military, 2022
10.	39	vs. Cincinnati, Belk, 2012
	39	vs. Temple, WOL 2018

Most Rushing Yards, Game

1.	373	vs. Indiana, NEP, 2015
2.	327	vs. Alabama, Sugar, 1944
3.	297	vs. Nebraska, Orange, 1954
4.	234	vs. Texas A&M, CFA, 2013
5.	233	vs. Oklahoma, Orange, 1957
6.	213	vs. No. Illinois, QL, 2017
7.	207	vs. Oregon State, Rose, 1941
8.	200	vs. Cincinnati, Belk, 2012
9.	177	vs. UCF, Military, 2022
10.	165	vs. Arizona State, HSun, 2014

Fewest Turnovers Committed, Game (INT-FR)

1.	0 (0-0)	vs. UCF, Military, 2022
2.	1 (0-1)	vs. Nebraska, Orange, 1954
	1 (0-1)	vs. No. Illinois, QL, 2017
4.	2 (1-1)	vs. Alabama, Sugar, 1944
	2 (1-1)	vs. Arkansas, Cotton, 1960
	2 (2-0)	vs. Texas A&M, CFA, 2013
	2 (1-1)	vs. Arizona State, HSun, 2014
8.	3 (3-0)	vs. Indiana, NEP, 2015
	3 (3-0)	vs. Temple, WOI, 2018
10.	4 (2-2)	vs. Southern California, Rose, 1938
	4 (2-2)	vs. Oklahoma, Orange, 1957
	4 (2-2)	vs. Texas Tech, AA, 1989
	4 (4-0)	vs. Wisconsin, HOF, 1994
	4 (2-2)	vs. Cincinnati, Belk, 2012

Fewest Penalties Committed. Game

	Temest i charties committed, came				
1.	1	vs. Alabama, Sugar, 1944			
	1	vs. UCF, Military, 2022			
3.	2	vs. Nebraska, Orange, 1954			
	2	vs. No. Illinois, QL, 2017			
5.	3	vs. Oregon State, Rose, 1941			
	3	vs. Oklahoma, Orange, 1957			
	3	vs. Arkansas, Cotton, 1960			
	3	vs. Texas A&M, CFA, 2013			
9.	4	vs. Southern California, Rose, 1938			
	4	vs. Texas Tech, AA, 1989			
	4	vs. Arizona State, HSun, 2014			
	4	vs. Temple, WOI, 2018			

Fewest Points Allowed, Half

1.	0 (1st)	vs. Southern California, Rose, 1938
	0 (1st)	vs. Nebraska, Orange, 1954
	0 (1st)	vs. Arkansas, Cotton, 1960
	0 (2nd)	vs. No. Illinois, QL, 2017
	0 (2nd)	vs. Temple, WOI, 2018
6.	6 (2nd)	vs. Arkansas, Cotton, 1960
	6 (2nd)	vs. UCF, Military, 2022
8.	7 (2nd)	vs. Southern California, Rose, 1938
	7 (1st)	vs. Oregon State, Rose, 1941
	7 (2nd)	vs. Alabama, Sugar, 1944
	7 (2nd)	vs. Nebraska, Orange, 1954
	7 (1st)	vs. UCF, Military, 2022

Fewest Points Allowed, Game

rondot ronnes rinonda, danie			
1.	6	vs. Arkansas, Cotton, 1960	
2.	7	vs. Southern California, Rose, 1938	
	7	vs. Nebraska, Orange, 1954	
4.	13	vs. UCF, Military, 2022	
5.	14	vs. No. Illinois, QL, 2017	
6.	20	vs. Oregon State, Rose, 1941	
7.	26	vs. Alabama, Sugar, 1944	
8.	27	vs. Temple, WOI, 2018	
9.	34	vs. Wisconsin, HOF, 1994	
10.	36	vs. Arizona State, HSun, 2014	
11.	41	vs. Indiana, NEP, 2015	

Fewest Total Yards Allowed, Game

1.	114	vs. Nebraska, Orange, 1954
2.	223	vs. Southern California, Rose, 1938
	223	vs. Arkansas, Cotton, 1960
4.	244	vs. Alabama, Sugar, 1944
5.	281	vs. Temple, WOI, 2018
6.	285	vs. Oklahoma, Orange, 1957
7.	299	vs. No. Illinois, QL, 2017
8.	323	vs. Oregon State, Rose, 1941
9.	326	vs. UCF, Military, 2022
10.	392	vs. Arizona State, HSun, 2014
11.	446	vs. Wisconsin, HOF, 1994

Fewest Offensive Yards Per Play Average Allowed, Game

	riuge Allen	cuj cuinc
1.	3.75 (75-281)	vs. Temple, WOI, 2018
2.	4.59 (71-326)	vs. UCF, Military, 2022
3.	4.68 (69-323)	vs. Oregon State, Rose, 194
4.	5.25 (57-299)	vs. No. Illinois, QL, 2017
5.	5.68 (69-392)	vs. Arizona State, HSun, 2014
6.	6.10 (40-244)	vs. Alabama, Sugar, 1944
7.	6.27 (83-520)	vs. Texas Tech, AA, 1989
8.	6.56 (68-446)	vs. Wisconsin, HOF, 1994
9.	6.74 (99-667)	vs. Indiana, NEP, 2015
10.	7.96 (68-541)	vs. Texas A&M, CFA, 2013
11.	10.45 (53-554)	vs. Cincinnati, Belk, 2012

Fewest Rushing Yards Allowed, Game

1.	53	vs. Temple, WOI, 2018
2.	65	vs. No. Illinois, QL, 2017
3.	87	vs. Nebraska, Orange, 1954
4.	109	vs. Alabama, Sugar, 1944
5.	128	vs. UCF, Military, 2022
6.	130	vs. Southern California, Rose, 1938
7.	152	vs. Arkansas, Cotton, 1960
	152	vs. Arizona State, HSun, 2014
9.	159	vs. Texas A&M, CFA, 2013
10.	171	vs. Oklahoma, Orange, 1957
11.	174	vs. Oregon State, Rose, 1941

Fewest Passing Yards Allowed, Game

1	27	vs. Nebraska, Orange, 1954
2.	71	vs. Arkansas, Cotton, 1960
3.	93	vs. Southern California, Rose, 1938
4.	114	vs. Oklahoma, Orange, 1957
5.	135	vs. Alabama, Sugar, 1944
6.	149	vs. Oregon State, Rose, 1941
7.	161	vs. Wisconsin, HOF, 1994
8.	171	vs. Texas Tech, AA, 1989
9.	198	vs. UCF, Military, 2022
10.	228	vs. Temple, WOI, 2018
11.	234	vs. No. Illinois, QL, 2017

Fewest First Downs Allowed, Game

1.	6	vs. Nebraska, Orange, 1954
2.	10	vs. Alabama, Sugar, 1944
3.	11	vs. Oklahoma, Orange, 1957
4.	13	vs. Arkansas, Cotton, 1960
	13	vs. No. Illinois, QL, 2017
6.	14	vs. Southern California, Rose, 1938
7.	17	vs. Oregon State, Rose, 1941
8.	18	vs. Cincinnati, Belk, 2012
9.	19	vs. Temple, WOI, 2018
10.	20	vs. Wisconsin, HOF, 1994
11.	21	vs. UCF, Military, 2022

Fewest Third Down Conversions Allowed, Game

1.	1	vs. Oregon State, Rose, 1941
	1	vs. Nebraska, Orange, 1954
	1	vs. No. Illinois, QL, 2017
4.	3	vs. Southern California, Rose, 1938
	3	vs. Cincinnati, Belk, 2012
6.	4	vs. Oklahoma, Orange, 1957
	4	vs. Texas A&M, CFA, 2013
	4	vs. Arizona State, HSun, 2014
9.	5	vs. UCF, Military, 2022
10.	6	vs. Alabama, Sugar, 1944
	6	vs. Temple, WOI, 2018

Lowest Third Down Conversion Pct. Allowed, Game

1.	.083 (1-12)	vs. No. Illinois, QL, 2017
2.	.111 (1-9)	vs. Oregon State, Rose, 1941
3.	.308 (4-13)	vs. Arizona State, HSun, 2014
4.	.429 (6-14)	vs. Temple, WOI, 2018
5.	.444 (4-9)	vs. Texas A&M, CFA, 2013
6.	.300 (3-10)	vs. Cincinnati, Belk, 2012
7.	.357 (5-14)	vs. UCF, Military, 2022
8.	.500 (10-20)	vs. Texas Tech, AA, 1989
	.500 (10-20)	vs. Indiana, NEP, 2015
10.	.583 (7-12)	vs. Wisconsin, HOF, 1994
11.	.750 (6-8)	vs. Alabama, Sugar, 1944

Most Tackles For Loss, Game

1.	8.0	vs. Texas Tech, AA, 1989
	8.0	vs. No. Illinois, QL, 2017
	8.0	vs. UCF, Military, 2022
4.	7.0	vs. So. California, Rose, 1938
5.	6.0	vs. Temple, WOI, 2018
6.	5.0	vs. Oregon State, Rose, 1941
	5.0	vs. Nebraska, Orange, 1954
8.	4.0	vs. Cincinnati, Belk, 2012
	4.0	vs. Arizona State, HSun, 2014
10.	3.0	vs. Alabama, Sugar, 1944
	3.0	vs. Oklahoma, Orange, 1957
	3.0	vs. Arkansas, Cotton, 1960
	3.0	vs. Texas A&M, CFA, 2013
	3.0	vs. Indiana, NEP, 2015

Most Sacks, Game

<u>1.</u>	6.0	vs. UCF, Military, 2022
2.	4.0	vs. Texas Tech, AA, 1989
3.	3.0	vs. Arizona State, HSun, 2014
	3.0	vs. Temple, WOI, 2018
5.	2.0	vs. Nebraska, Orange, 1954
	2.0	vs. Cincinnati, Belk, 2012
	2.0	vs. No. Illinois, QL, 2017

Most Interceptions, Game

1.	3	vs. Southern California, Rose, 1938
	3	vs. Oklahoma, Orange, 1957
3.	2	vs. Oregon State, Rose, 1941
	2	vs. Nebraska, Orange, 1954
	2	vs. Indiana, NEP, 2015
6.	1	vs. Arkansas, Cotton, 1960
	1	vs. Wisconsin, HOF, 1994
	1	vs. Temple, WOI, 2018
	1	vs. UCF, Military, 2022

Most Fumble Recoveries, Game

1.	2	vs. Arkansas, Cotton, 1960
	2	vs. Wisconsin, HOF, 1994
3.	1	vs. Oregon State, Rose, 1941
	1	vs. Alabama, Sugar, 1944
	1	vs. Oklahoma, Orange, 1957
	1	vs. Indiana, NEP, 2015
	1	vs. Temple, WOI, 2018
	1	vs. UCF, Military, 2022

Most Total Turnovers Forced, Game (IMT-FR) 1. 4 (3-1) vs. Southern California, Rose, 1938 4 (3-1) vs. Oklahoma, Orange, 1957 3. (2-1) vs. Oregon State, Rose, 1941

3.	3 (2-1)	vs. Oregon State, Rose, 1941
	3 (2-1)	vs. Arkansas, Cotton, 1960
	3 (1-2)	vs. Wisconsin, HOF, 1994
	3 (2-1)	vs. Indiana, NEP, 2015
7.	2 (2-0)	vs. Nebraska, Orange, 1954
	2 (1-1)	vs. Temple, WOI, 2018
	2 (1-1)	vs. UCF, Military, 2022
10.	1 (0-1)	vs. Alabama, Sugar, 1944

Most PBUs, Game

1110		Dospoulic
1.	8	vs. Temple, WOI, 2018
2.	4	vs. Indiana, NEP, 2015
	4	vs. UCF, Military, 2022
4.	3	vs. Oregon State, Rose, 1941
	3	vs. Nebraska, Orange, 1954
	3	vs. Oklahoma, Orange, 1957
	3	vs. Cincinnati, Belk, 2012
	3	vs. No. Illinois, QL, 2017
9.	2	vs. Texas Tech, AA, 1989
	2	vs. Arizona State, HSun, 2014
11.	1	vs. Southern California, Rose, 1938
	1	vs. Arkansas, Cotton, 1960
	1	vs. Wisconsin, HOF, 1994
	1	vs. Texas A&M, CFA, 2013

Most QB Pressures, Game

1.	6	vs. No. Illinois, QL, 2017
2.	5	vs. Indiana, NEP, 2015

BOWL GAME RECORDS • INDIVIDUAL

Most Passing Yards, Quarter

1.	Daniel Jones (3rd)	180 vs. Temple, WOI, 2018
2.	Spence Fischer (4th)	154 vs. Wisconsin, HOF, 1994
3.	Sean Renfree (3rd)	152 vs. Cincinnati, Belk, 2012
4.	Dave Brown (2nd)	136 vs. Texas Tech, AA, 1989
5.	Daniel Jones (2nd)	128 vs. Temple, WOI, 2018
6.	Dave Brown (4th)	121 vs. Texas Tech, AA, 1989
	Anthony Boone (4th)	121 vs. Texas A&M, CFA, 2013
8.	Daniel Jones (2nd)	117 vs. No. Illinois, QL, 2017
9.	Anthony Boone (2nd)	116 vs. Texas A&M, CFA, 2013
10.	Anthony Boone (1st)	114 vs. Texas A&M, CFA, 2013

Most Passing Yards, Half

1	Sean Renfree (2nd)	241 vs. Cincinnati, Belk, 2012
2.	Anthony Boone (1st)	230 vs. Texas A&M, CFA, 2013
3.	Daniel Jones (2nd)	224 vs. Temple, WOI, 2018
4.	Daniel Jones (1st)	199 vs. Temple, WOI, 2018
5.	Anthony Boone (2nd)	197 vs. Texas A&M, CFA, 2013
6.	Spence Fischer (2nd)	181 vs. Wisconsin, HOF, 1994
7.	Daniel Jones (1st)	178 vs. No. Illinois, QL, 2017
8.	Sean Renfree (1st)	161 vs. Cincinnati, Belk, 2012
9.	Dave Brown (1st)	136 vs. Texas Tech, AA, 1989
10.	Spence Fischer (1st)	133 vs. Wisconsin, HOF, 1994

Most Passing Yards, Game

1.	Anthony Boone	427 vs. Texas A&M, CFA, 2013
2.	Daniel Jones	423 vs. Temple, WOI, 2018
3.	Sean Renfree	358 vs. Cincinnati, Belk, 2012
4.	Spence Fischer	314 vs. Wisconsin, HOF, 1994
5.	Dave Brown	268 vs. Texas Tech, AA, 1989
6.	Daniel Jones	252 vs. No. Illinois, QL, 2017
7.	Anthony Boone	193 vs. Arizona State, HSun, 2014
8.	Riley Leonard	173 vs. UCF, Military, 2022
9.	Thomas Sirk	163 vs. Indiana, NEP, 2015
10.	Don Altman	89 vs. Arkansas, Cotton, 1960

Highest Pass Completion Pct., Quarter (10 att.)

3		
1.	Sean Renfree (11-12; 3rd)	.917 vs. Cincinnati, Belk, 2012
2.	Daniel Jones (12-14; 3rd)	.857 vs. Temple, WOI, 2018
3.	Daniel Jones (10-12; 2nd)	.833 vs. No. Illinois, QL, 2017
4.	Sean Renfree (9-11; 2nd)	.818 vs. Cincinnati, Belk, 2012
5.	Anthony Boone (8-10; 2nd)	.800 vs. Texas A&M, CFA, 2013
6.	Riley Leonard (10-13; 2nd)	.769 vs. UCF, Military, 2022
7.	Daniel Jones (9-12; 2nd)	.750 vs. Temple, WOI, 2018
8.	Dave Brown (8-12; 2nd)	.667 vs. Texas Tech, AA, 1989

Highest Pass Completion Pct., Half (12 att.)

	,	(
1.	Daniel Jones (17-21; 2nd)	.810 vs. Temple, WOI, 2018
2.	Sean Renfree (20-25; 2nd)	.800 vs. Cincinnati, Belk, 2012
3.	Anthony Boone (13-17; 1st)	.765 vs. Texas A&M, CFA, 2013
4.	Riley Leonard (12-16; 1st)	.750 vs. UCF, Military, 2022
5.	Daniel Jones (17-23; 1st)	.739 vs. No. Illinois, QL, 2017
6.	Sean Renfree (17-24; 1st)	.708 vs. Cincinnati, Belk, 2012
7.	Dave Brown (8-12: 1st)	.667 vs. Texas Tech. AA. 1989

Highest Pass Completion Pct., Game (15 att.)

1.	Don Altman (13-16)	.812 vs. Arkansas, Cotton, 1960
2.	Sean Renfree (37-49)	.755 vs. Cincinnati, Belk, 2012
3.	Daniel Jones (30-41)	.732 vs. Temple, WOI, 2018
4.	Riley Leonard (19-28)	.679 vs. UCF, Military, 2022
5.	Daniel Jones (27-40)	.675 vs. No. Illinois, QL, 2017
6.	Anthony Boone (29-45)	.644 vs. Texas A&M, CFA, 2013
7.	Spence Fischer (28-46)	.609 vs. Wisconsin, HOF, 1994
8.	Dave Brown (17-30)	.567 vs. Texas Tech, AA, 1989
9.	Anthony Boone (15-31)	.484 vs. Arizona State, HSun, 2014
10.	Thomas Sirk (17-37)	.459 vs. Indiana, NEP, 2015

Highest Pass Efficiency, Game (15 att.)

1.	Daniel Jones	190.32 vs. Temple, WOI, 2018
2.	Dave Brown	158.04 vs. Texas Tech, AA, 1989
3.	Anthony Boone	157.26 vs. Texas A&M, CFA, 2013
4.	Don Altman	148.48 vs. Arkansas, Cotton, 1960
5.	Daniel Jones	136.92 vs. No. Illinois, QL, 2017
6.	Sean Renfree	135.45 vs. Cincinnati, Belk, 2012
7.	Riley Leonard	119.76 vs. UCF, Military, 2022
8.	Anthony Boone	115.52 vs. Arizona State, HSun, 2014
9.	Spence Fischer	100.82 vs. Wisconsin, H0F, 1994
10.	Thomas Sirk	81.06 vs. Indiana, NEP, 2015

Most Pass Completions, Quarter

Spence Fischer (4th)	13 vs. Wisconsin, HOF, 1994
Daniel Jones (3rd)	12 vs. Temple, WOI, 2018
Sean Renfree (3rd)	11 vs. Cincinnati, Belk, 2012
Anthony Boone (4th)	11 vs. Texas A&M, CFA, 2013
Daniel Jones (2nd)	10 vs. No. Illinois, QL, 2017
Riley Leonard (2nd)	10 vs. UCF, Military, 2022
Sean Renfree (2nd)	9 vs. Cincinnati, Belk, 2012
Sean Renfree (4th)	9 vs. Cincinnati, Belk, 2012
Daniel Jones (2nd)	9 vs. Temple, WOI, 2018
	Daniel Jones (3rd) Sean Renfree (3rd) Anthony Boone (4th) Daniel Jones (2nd) Riley Leonard (2nd) Sean Renfree (2nd) Sean Renfree (4th)

Most Pass Completions, Half

1	Sean Renfree (2nd)	20 vs. Cincinnati, Belk, 2012
2.	Sean Renfree (1st)	17 vs. Cincinnati, Belk, 2012
	Daniel Jones (1st)	17 vs. No. Illinois, QL, 2017
	Daniel Jones (2nd)	17 vs. Temple, WOI, 2018
5.	Spence Fischer (2nd)	16 vs. Wisconsin, HOF, 1994
	Anthony Boone (2nd)	16 vs. Texas A&M, CFA, 2013

Most Pass Completions, Game

1	Sean Renfree	37 vs. Cincinnati, Belk, 2012
2.	Daniel Jones	30 vs. Temple, WOI, 2018
3.	Anthony Boone	29 vs. Texas A&M, CFA, 2013
4.	Spence Fischer	28 vs. Wisconsin, HOF, 1994
5.	Daniel Jones	27 vs. No. Illinois, QL, 2017
6.	Riley Leonard	19 vs. UCF, Military, 2022
7.	Dave Brown	17 vs. Texas Tech, AA, 1989
	Thomas Sirk	17 vs. Indiana, NEP, 2015
9.	Anthony Boone	15 vs. Arizona State, HSun, 2014
10.	Don Altman	13 vs. Arkansas, Cotton, 1960
11.	Jerry Barger	7 vs. Nebraska, Orange, 1954
	Billy Ray	7 vs. Texas Tech, AA, 1989

Most Pass Completions of 20+ Yards, Game

1.	Anthony Boone	9 vs. Texas A&M, CFA, 2013
2.	Daniel Jones	7 vs. Temple, WOI, 2018
3.	Dave Brown	5 vs. Texas Tech, AA, 1989
4.	Spence Fischer	3 vs. Wisconsin, HOF, 1994
	Sean Renfree	3 vs. Cincinnati, Belk, 2012
	Daniel Jones	3 vs. No. Illinois, QL, 2017

Most Pass Attempts, Quarter

١	Anthony Boone (4th)	ZI VS. IEXAS A&M, CFA, ZUI3
2.	Spence Fischer (4th)	19 vs. Wisconsin, HOF, 1994
3.	Dave Brown (4th)	16 vs. Texas Tech, AA, 1989
4.	Daniel Jones (3rd)	14 vs. Temple, WOI, 2018
5.	Sean Renfree (1st)	13 vs. Cincinnati, Belk, 2012
	Sean Renfree (4th)	13 vs. Cincinnati, Belk, 2012
	Anthony Boone (4th)	13 vs. Arizona State, HSun, 2014
	Riley Leonard (2nd)	13 vs. UCF, Military, 2022
9.	Dave Brown (2nd)	12 vs. Texas Tech, AA, 1989
	Sean Renfree (3rd)	12 vs. Cincinnati, Belk, 2012
	Thomas Sirk (4th)	12 vs. Indiana, NEP, 2015
	Daniel Jones (2nd)	12 vs. No. Illinois, QL, 2017
	Daniel Jones (3rd)	12 vs. No. Illinois, QL, 2017
	Daniel Jones (2nd)	12 vs. Temple, WOI, 2018

Most Pass Attempts, Half

1	Anthony Boone (2nd)	28 vs. Texas A&M, CFA, 2013
2.	Spence Fischer (2nd)	27 vs. Wisconsin, HOF, 1994
3.	Sean Renfree (2nd)	25 vs. Cincinnati, Belk, 2012
4.	Sean Renfree (1st)	24 vs. Cincinnati, Belk, 2012
5.	Daniel Jones (1st)	23 vs. No. Illinois, QL, 2017
6.	Daniel Jones (2nd)	21 vs. Temple, WOI, 2018
7.	Thomas Sirk (2nd)	20 vs. Indiana, NEP, 2015
	Daniel Jones (1st)	20 vs. Temple, WOI, 2018
9.	Dave Brown (2nd)	18 vs. Texas Tech, AA, 1989

Most Pass Attempts, Game

1.	Sean Renfree	49 vs. Cincinnati, Belk, 2012
2.	Spence Fischer	46 vs. Wisconsin, HOF, 1994
3.	Anthony Boone	45 vs. Texas A&M, CFA, 2013
4.	Daniel Jones	41 vs. Temple, WOI, 2018
5.	Daniel Jones	40 vs. No. Illinois, QL, 2017
6.	Thomas Sirk	37 vs. Indiana, NEP, 2015
7.	Anthony Boone	31 vs. Arizona State, HSun, 2014
8.	Dave Brown	30 vs. Texas Tech, AA, 1989
9.	Riley Leonard	28 vs. UCF, Military, 2022
10.	Don Altman	16 vs. Arkansas, Cotton, 1960
11.	Eric Tipton	13 vs. Southern California, Rose, 1938

Most Pass Attempts Without An INT, Game

1	Daniel Jones	40 vs. No. Illinois, QL, 2017
2.	Riley Leonard	28 vs. UCF, Military, 2022
3.	Don Altman	15 vs. Arkansas, Cotton, 1960
4.	Jerry Barger	9 vs. Nebraska, Orange, 1954

Average Yards Per Completion, Game (15 att.)

1.	Dave Brown (17-268)	15.77 vs. Texas Tech, AA, 1989
2.	Anthony Boone (29-427)	14.72 vs. Texas A&M, CFA, 2013
3.	Daniel Jones (30-423)	14.10 vs. Temple, WOI, 2018
4.	Anthony Boone (15-193)	12.87 vs. Arizona State, HSun, 2014
5.	Spence Fischer (28-314)	11.21 vs. Wisconsin, HOF, 1994
6.	Sean Renfree (37-358)	9.68 vs. Cincinnati, Belk, 2012
7.	Thomas Sirk (17-163)	9.59 vs. Indiana, NEP, 2015
8.	Daniel Jones (27-252)	9.33 vs. No. Illinois, QL, 2017
9.	Riley Leonard (19-173)	9.10 vs. UCF, Military, 2022
10.	Don Altman (12-83)	6.92 vs. Arkansas, Cotton, 1960

Average Yards Per Attempt, Game (15 att.)

1	Daniel Jones (41-423)	10.32 vs. Temple, WOI, 2018
2.	Anthony Boone (45-427)	9.49 vs. Texas A&M, CFA, 2013
3.	Dave Brown (30-268)	8.93 vs. Texas Tech, AA, 1989
4.	Sean Renfree (49-358)	7.31 vs. Cincinnati, Belk, 2012
5.	Spence Fischer (46-314)	6.83 vs. Wisconsin, HOF, 1994
6.	Daniel Jones (40-252)	6.30 vs. No. Illinois, QL, 2017
7.	Anthony Boone (31-193)	6.23 vs. Arizona State, HSun, 2014
8.	Riley Leonard (28-173)	6.18 vs. UCF, Military, 2022
9.	Don Altman (15-83)	5.53 vs. Arkansas, Cotton, 1960
10.	Thomas Sirk (37-163)	4.41 vs. Indiana. NEP. 2015

Most Touchdown Passes, Quarter

1.	Dave Brown (2nd)	2 vs. Texas Tech, AA, 1989
	Daniel Jones (2nd)	2 vs. No. Illinois, QL, 2017
	Daniel Jones (2nd)	2 vs. Temple, WOI, 2018
	Daniel Jones (3rd)	2 vs. Temple, WOI, 2018
5.	Jerry Barger (2nd)	1 vs. Nebraska, Orange, 1954
	Jerry Barger (3rd)	1 vs. Nebraska, Orange, 1954
	Don Altman (4th)	1 vs. Arkansas, Cotton, 1960
	Dave Brown (4th)	1 vs. Texas Tech, AA, 1989
	Brandon Connette	1 vs. Cincinnati, Belk, 2012
	Sean Renfree (4th)	1 vs. Cincinnati, Belk, 2012
	Anthony Boone (1st)	1 vs. Texas A&M, CFA, 2013
	Anthony Boone (2nd)	1 vs. Texas A&M, CFA, 2013
	Anthony Boone (4th)	1 vs. Texas A&M, CFA, 2013
	Anthony Boone (2nd)	1 vs. Arizona State, HSun, 2014
	Anthony Boone (4th)	1 vs. Arizona State, HSun, 2014

Jamison Crowder (4th)	1 vs. Arizona State, HSun, 2014
Thomas Sirk (3rd)	1 vs. Indiana, NEP, 2015
Daniel Jones (4th)	1 vs. Temple, WOI, 2018

Most Touchdown Passes, Half

1.	Daniel Jones (2nd)	3 vs. Temple, WOI, 2018
2.	Dave Brown (1st)	2 vs. Texas Tech, AA, 1989
	Anthony Boone (1st)	2 vs. Texas A&M, CFA, 2013
	Daniel Jones (1st)	2 vs. No. Illinois, QL, 2017
	Daniel Jones (1st)	2 vs. Temple, WOI, 2018
6.	Jerry Barger (1st)	1 vs. Nebraska, Orange, 1954
	Jerry Barger (2nd)	1 vs. Nebraska, Orange, 1954
	Don Altman (2nd)	1 vs. Arkansas, Cotton, 1960
	Dave Brown (2nd)	1 vs. Texas Tech, AA, 1989
	Brandon Connette (2nd)	1 vs. Cincinnati, Belk, 2012
	Sean Renfree (2nd)	1 vs. Cincinnati, Belk, 2012
	Anthony Boone (2nd)	1 vs. Texas A&M, CFA, 2013
	Anthony Boone (1st)	1 vs. Arizona State, HSun, 2014
	Anthony Boone (2nd)	1 vs. Arizona State, HSun, 2014
	Jamison Crowder (2nd)	1 vs. Arizona State, HSun, 2014
	Thomas Sirk (2nd)	1 vs. Indiana, NEP, 2015

Most Touchdown Passes, Game

1.	Daniel Jones	5 vs. Temple, WOI, 2018
2.	Dave Brown	3 vs. Texas Tech, AA, 1989
	Anthony Boone	3 vs. Texas A&M, CFA, 2013
4.	Jerry Barger	2 vs. Nebraska, Orange, 1954
	Anthony Boone	2 vs. Arizona State, HSun, 2014
	Daniel Jones	2 vs. No. Illinois, QL, 2017
7.	Don Altman	1 vs. Arkansas, Cotton, 1960
	Brandon Connette	1 vs. Cincinnati, Belk, 2012
	Sean Renfree	1 vs. Cincinnati, Belk, 2012
	Jamison Crowder	1 vs. Arizona State, HSun, 2014
	Thomas Sirk	1 vs. Indiana, NEP, 2015

Most Rushing Yards, Quarter

MO	most Rushing raius, waarter		
1.	Thomas Sirk (2nd)	97 vs. Indiana, NEP, 2015	
2.	Shaun Wilson (1st)	88 vs. Indiana, NEP, 2015	
<u>2.</u> 3.	George Clark (1st)	73 vs. Alabama, Sugar, 1944	
4.	Steve Lach (3rd)	63 vs. Oregon State, Rose, 1941	
5.	Josh Snead (4th)	58 vs. Cincinnati, Belk, 2012	
6.	Daniel Jones (3rd)	56 vs. No. Illinois, QL, 2017	
7.	Eric Tipton (2nd)	55 vs. So. California, Rose, 1938	
8.	Josh Snead (2nd)	52 vs. Texas A&M, CFA, 2013	
9.	Tom Davis (3rd)	50 vs. Alabama, Sugar, 1944	
10.	Tom Davis (4th)	48 vs. Alabama, Sugar, 1944	
11.	Cliff Lewis (2nd)	46 vs. Alabama, Sugar, 1944	
	Bob Pascal (3rd)	46 vs. Nebraska, Orange, 1954	
13.	Tom Davis (2nd)	45 vs. Oregon State, Rose, 1941	
14.	Jela Duncan (3rd)	42 vs. Indiana, NEP, 2015	
15.	Steve Lach (4th)	40 vs. Oregon State, Rose, 1941	
	Robert Baldwin (2nd)	40 vs. Wisconsin, HOF, 1994	
	Shaquille Powell (3rd)	40 vs. Arizona State, HSun, 2014	

Most Rushing Yards, Half

1.	Steve Lach (2nd)	103 vs. Oregon State, Rose, 1941
••		
	Thomas Sirk (1st)	103 vs. Indiana, NEP, 2015
3.	Tom Davis (2nd)	98 vs. Alabama, Sugar, 1944
4.	Shaun Wilson (1st)	89 vs. Indiana, NEP, 2015
5.	George Clark (1st)	68 vs. Alabama, Sugar, 1944
6.	Shaquille Powell (2nd)	67 vs. Arizona State, HSun, 2014
7.	Eric Tipton (1st)	62 vs. So. California, Rose, 1938
	Josh Snead (2nd)	62 vs. Cincinnati, Belk, 2012
9.	Josh Snead (1st)	61 vs. Texas A&M, CFA, 2013
10.	George Clark (2nd)	54 vs. Alabama, Sugar, 1944
11.	Tom Davis (2nd)	53 vs. Oregon State, Rose, 1941
	Cliff Lewis (1st)	53 vs. Alabama, Sugar, 1944

Most Rushing Yards, Game

1.	Thomas Sirk	155 vs. Indiana, NEP, 2015
2.	Steve Lach	124 vs. Oregon State, Rose, 1941
3.	George Clark	122 vs. Alabama, Sugar, 1944
4.	Shaquille Powel	I 117 vs. Arizona State, HSun, 2014
5.	Jela Duncan	109 vs. Indiana, NEP, 2015
6.	Josh Snead	107 vs. Cincinnati, Belk, 2012
7.	Tom Davis	105 vs. Alabama, Sugar, 1944
8.	Josh Snead	104 vs. Texas A&M, CFA, 2013
9.	Shaun Wilson	103 vs. Indiana, NEP, 2015
10.	Bob Pascal	92 vs. Nebraska, Orange, 1954
	Juwan Thompso	n 92 vs. Texas A&M, CFA, 2013
12.	Daniel Jones	86 vs. No. Illinois, QL, 2017
13.	Wray Carlton	83 vs. Oklahoma, Orange, 1957
14.	Shaun Wilson	75 vs. No. Illinois, QL, 2017
15.	George Dutrow	70 vs. Oklahoma, Orange, 1957
	Robert Baldwin	70 vs. Wisconsin, HOF, 1994
17.	Riley Leonard	63 vs. UCF, Military, 2022
18.	Cliff Lewis	54 vs. Alabama, Sugar, 1944
19.	Jaylen Coleman	53 vs. UCF, Military, 2022
20.	Eric Tipton	52 vs. Southern California, Rose, 1938

Most Rushes of 15+ Yards, Game

1.	Steve Lach	3 vs. Oregon State, Rose, 1941
	Bob Pascal	3 vs. Nebraska, Orange, 1954
3.	Eric Tipton	2 vs. Southern California, Rose, 1938
	George Clark	2 vs. Alabama, Sugar, 1944
	Wray Carlton	2 vs. Oklahoma, Orange, 1957
	George Dutrow	2 vs. Oklahoma, Orange, 1957
	Josh Snead	2 vs. Texas A&M, CFA, 2013
	Jela Duncan	2 vs. Indiana, NEP, 2015
	Thomas Sirk	2 vs. Indiana, NEP, 2015
	Daniel Jones	2 vs. No. Illinois, QL, 2017

Most Rushing Attempts, Quarter

1.	Tom Davis (3rd)	11 vs. Alabama, Sugar, 1944
	Tom Davis (4th)	11 vs. Alabama, Sugar, 1944
3.	Shaquille Powell (3rd)	10 vs. Arizona State, HSun, 2014
4.	Robert Baldwin (2nd)	9 vs. Wisconsin, HOF, 1994
	Shaquille Powell (4th)	9 vs. Arizona State, HSun, 2014
6.	Josh Snead (4th)	8 vs. Cincinnati, Belk, 2012
7.	Cliff Lewis (2nd)	7 vs. Alabama, Sugar, 1944
	Thomas Sirk (2nd)	7 vs. Indiana, NEP, 2015
	Thomas Sirk (4th)	7 vs. Indiana, NEP, 2015
	Shaun Wilson (1st)	7 vs. No. Illinois, QL, 2017

Most Rushing Attempts, Half

<u>l.</u>	IOIII Davis (2nd)	ZI VS. Aldudilid, Suydi, 1944
2.	Shaquille Powell (2nd)	19 vs. Arizona State, HSun, 2014
3.	Robert Baldwin (1st)	12 vs. Wisconsin, HOF, 1994
4.	Thomas Sirk (2nd)	11 vs. Indiana, NEP, 2015
5.	Josh Snead (2nd)	10 vs. Cincinnati, Belk, 2012
	Shaun Wilson (1st)	10 vs. No. Illinois, QL, 2017
	Daniel Jones (2nd)	10 vs. No. Illinois, QL, 2017

Most Rushing Attempts, Game

1.	Shaquille Powell	29 vs. Arizona State, HSun, 2014
2.	Tom Davis	27 vs. Alabama, Sugar, 1944
3.	Robert Baldwin	21 vs. Wisconsin, HOF, 1994
4.	Thomas Sirk	20 vs. Indiana, NEP, 2015
5.	Josh Snead	17 vs. Cincinnati, Belk, 2012
	Josh Snead	17 vs. Texas A&M, CFA, 2013
7.	Eric Tipton	16 vs. So. California, Rose, 1938
	Daniel Jones	16 vs. No. Illinois, QL, 2017
	Shaun Wilson	16 vs. No. Illinois, QL, 2017
10.	Wray Carlton	15 vs. Oklahoma, Orange, 1957
11.	Tom Davis	14 vs. Oregon State, Rose, 1941
	George Clark	14 vs. Alabama, Sugar, 1944
	George Dutrow	14 vs. Oklahoma, Orange, 1957

Highest Rushing Yards Per Attempt, Game (15)

1	Thomas Sirk (20-155)	7.75 vs. Indiana, NEP, 2015
2.	Josh Snead (17-107)	6.29 vs. Cincinnati, Belk, 2012
3.	Josh Snead (17-104)	6.12 vs. Texas A&M, CFA, 2013
4.	Wray Carlton (15-83)	5.53 vs. Oklahoma, Orange, 1957
5.	Daniel Jones (16-86)	5.38 vs. No. Illinois, QL, 2017
6.	Shaun Wilson (16-75)	4.69 vs. No. Illinois, QL, 2017
7.	Shaquille Powell (29-117)	4.03 vs. Arizona State, HSun, 2014
8.	Tom Davis (27-105)	3.89 vs. Alabama, Sugar, 1944
9.	Robert Baldwin (21-70)	3.33 vs. Wisconsin, HOF, 1994

Most Rushing Touchdowns, Game

	,	
1.	George Clark	2 vs. Alabama, Sugar, 1944
	Tom Davis	2 vs. Alabama, Sugar, 1944
	Hal McElhaney	2 vs. Oklahoma, Orange, 1957
	Robert Baldwin	2 vs. Wisconsin, HOF, 1994
	Thomas Sirk	2 vs. Indiana, NEP, 2015
	Riley Leonard	2 vs. UCF, Military, 2022
7.	Steve Lach	1 vs. Oregon State, Rose, 1941
	Winston Siegfried	1 vs. Oregon State, Rose, 1941
	Sam Eberdt	1 vs. Nebraska, Orange, 1954
	Nick McKeithan	1 vs. Nebraska, Orange, 1954
	Bob Pascal	1 vs. Nebraska, Orange, 1954
	George Dutrow	1 vs. Oklahoma, Orange, 1957
	Brandon Connette	1 vs. Cincinnati, Belk, 2012
	Anthony Boone	1 vs. Texas A&M, CFA, 2013
	Brandon Connette	1 vs. Texas A&M, CFA, 2013
	Josh Snead	1 vs. Texas A&M, CFA, 2013
	Shaun Wilson	1 vs. Indiana, NEP, 2015
	Brittain Brown	1 vs. No. Illinois, QL, 2017
	Daniel Jones	1 vs. No. Illinois, QL, 2017
	Shaun Wilson	1 vs. No. Illinois, QL, 2017
	Brittain Brown	1 vs. Temple, WOI, 2018
_	Quentin Harris	1 vs. Temple, WOI, 2018

Most Pass Receptions, Quarter

1.	lee Moorman (4th)	6 vs. Arkansas, Cotton, 1960
	Jon Jensen (4th)	6 vs. Wisconsin, 1994
	Bill Khayat (2nd)	6 vs. Wisconsin, HOF, 1994
	T.J. Rahming (3rd)	6 vs. Temple, WOI, 2018
5.	Jamison Crowder (2nd)	5 vs. Texas A&M, CFA, 2013
6.	Conner Vernon (4th)	4 vs. Cincinnati, Belk, 2012
	Jamison Crowder (4th)	4 vs. Texas A&M, CFA, 2013
	Jamsion Crowder (4th)	4 vs. Arizona State, HSun, 2014
	T.J. Rahming (2nd)	4 vs. No. Illinois, QL, 2017

Most Pass Receptions, Half

1	T.J. Rahming (2nd)	8 vs. Temple, WOI, 2018
2.	Bill Khayat (1st)	7 vs. Wisconsin, HOF, 1994
3.	Jon Jensen (2nd)	6 vs. Wisconsin, 1994
	Conner Vernon (2nd)	6 vs. Cincinnati, Belk, 2012
	Jamison Crowder (1st)	6 vs. Texas A&M, CFA, 2013
	Jamison Crowder (2nd)	6 vs. Texas A&M, CFA, 2013
7.	Jamsion Crowder (2nd)	5 vs. Arizona State, HSun, 2014
	Jalon Calhoun (1st)	5 vs. UCF, Military, 2022

Most Pass Receptions, Game

1.	Jamison Crowder	12 vs. Texas A&M, CFA, 2013
	T.J. Rahming	12 vs. Temple, WOI, 2018
3.	Bill Khayat	11 vs. Wisconsin, HOF, 1994
4.	Conner Vernon	10 vs. Cincinnati, Belk, 2012
5.	Tee Moorman	8 vs. Alabama, Sugar, 1944
6.	Jamison Crowder	7 vs. Arizona State, HSun, 2014
7.	Clarkston Hines	6 vs. Texas Tech, AA, 1989
	Jon Jensen	6 vs. Wisconsin, HOF, 1994
	Jamison Crowder	6 vs. Cincinnati, Belk, 2012
	Braxton Deaver	6 vs. Texas A&M, CFA, 2013
	Jalon Calhoun	6 vs. UCF, Military, 2022
12.	Dave Colonna	5 vs. Texas Tech, AA, 1989
	Jela Duncan	5 vs. Cincinnati, Belk, 2012
	Desmond Scott	5 vs. Cincinnati, Belk, 2012
	Daniel Helm	5 vs. No. Illinois, QL, 2017
	Chris Taylor	5 vs. No. Illinois, QL, 2017

DUKE FOOTBALL 2023 MEDIA GUIDE

Most Pass Receptions of 20+ Yards, Game

1.	T.J. Rahming	4 vs. Temple, WOI, 2018
2.	Jamison Crowder	3 vs. Texas A&M, CFA, 2013
	Braxton Deaver	3 vs. Texas A&M, CFA, 2014
4.	Bob Gantt	2 vs. Oregon State, Rose, 1941
	Clarkston Hines	2 vs. Texas Tech, AA, 1989

Most Receiving Yards, Quarter

1	T.J. Rahming (3rd)	140 vs. Temple, WOI, 2018
2.	Jon Jensen (4th)	97 vs. Wisconsin, HOF, 1994
3.	Jamison Crowder (2nd)	89 vs. Texas A&M, CFA, 2013
4.	Bill Khayat (2nd)	71 vs. Wisconsin, HOF, 1994
5.	Braxton Deaver (1st)	69 vs. Texas A&M, CFA, 2013
6.	Jamison Crowder (4th)	65 vs. Arizona State, HSun, 2014
7.	T.J. Rahming (2nd)	62 vs. No. Illinois, QL, 2017
	T.J. Rahming (1st)	62 vs. Temple, WOI, 2018
9.	Bob Gantt (2nd)	53 vs. Oregon State, Rose, 1941
10.	Desmond Scott (3rd)	50 vs. Cincinnati, Belk, 2012

Most Receiving Yards, Half

1.	T.J. Rahming (2nd)	150 vs. Temple, WOI, 2018
2.	Jamison Crowder (1st)	114 vs. Texas A&M, CFA, 2013
3.	Jon Jensen (2nd)	97 vs. Wisconsin, HOF, 1994
4.	T.J. Rahming (1st)	90 vs. Temple, WOI, 2018
5.	Bill Khayat (1st)	76 vs. Wisconsin, HOF, 1994
	Jamison Crowder (2nd)	76 vs. Arizona State, HSun, 2014
7.	Braxton Deaver (1st)	69 vs. Texas A&M, CFA, 2013
8.	Clarkston Hines (2nd)	61 vs. Texas Tech, AA, 1989
	Jalon Calhoun (1st)	61 vs. UCF, Military, 2022

Most Receiving Yards, Game

1.	T.J. Rahming	240 vs. Temple, WOI, 2018
2.	Jamison Crowder	163 vs. Texas A&M, CFA, 2013
3.	Conner Vernon	119 vs. Cincinnati, Belk, 2012
4.	Braxton Deaver	116 vs. Texas A&M, CFA, 2013
5.	Clarkston Hines	112 vs. Texas Tech, AA, 1989
6.	Bill Khayat	109 vs. Wisconsin, H0F, 1994
7.	Jamison Crowder	102 vs. Arizona State, HSun, 2014
8.	Jon Jensen	97 vs. Wisconsin, H0F, 1994
9.	Bob Gantt	91 vs. Oregon State, Rose, 1941
10.	Daniel Helm	73 vs. No. Illinois, QL, 2017
11.	Dave Colonna	63 vs. Texas Tech, AA, 1989
12.	T.J. Rahming	62 vs. No. Illinois, QL, 2017
	Jalon Calhoun	62 vs. UCF, Military, 2022
14.	Desmond Scott	60 vs. Cincinnati, Belk, 2012
15.	Chris Taylor	56 vs. Temple, WOI, 2018
	CIII IS IAYIUI	30 V3. ICITIPIE, WOI, 2010
16.	Sonny Sorrell	54 vs. Nebraska, Orange, 1954

Highest Yards Per Reception, Game (5 rec.)

1.	T.J. Rahming (12-240)	20.00 vs. Temple, WOI, 2018
2.	Braxton Deaver (6-116)	19.33 vs. Texas A&M, CFA, 2013
3.	Clarkston Hines (6-112)	18.67 vs. Texas Tech, AA, 1989
4.	Jon Jensen (6-97)	16.17 vs. Wisconsin, HOF, 1994
5.	Daniel Helm (5-73)	14.60 vs. No. Illinois, QL, 2017
6.	Jamison Crowder (7-102) 14.57 vs. Arizona State, HSun, 2014
7.	Jamison Crowder (12-16.	3) 13.58 vs. Texas A&M, CFA, 2013
8.	Dave Colonna (5-63)	12.60 vs. Texas Tech, AA, 1989
9.	Desmond Scott (5-60)	12.00 vs. Cincinnati, Belk, 2012
10.	Conner Vernon (10-119)	11.90 vs. Cincinnati, Belk, 2012

Most Touchdown Receptions, Game

1.	Dave Colonna	2 vs. Texas Tech, AA, 1989
	T.J. Rahming	2 vs. Temple, WOI, 2018
3.	Jerry Kocourek	1 vs. Nebraska, Orange, 1954
	Sonny Sorrell	1 vs. Nebraska, Orange, 1954
	Tee Moorman	1 vs. Arkansas, Cotton, 1960
	Bud Zuberer	1 vs. Texas Tech, AA, 1989
	David Reeves	1 vs. Cincinnati, Belk, 2012
	Conner Vernon	1 vs. Cincinnati, Belk, 2012
	Jamison Crowder	1 vs. Texas A&M, CFA, 2013
	David Reeves	1 vs. Texas A&M, CFA, 2013
	Josh Snead	1 vs. Texas A&M, CFA, 2013
	Johnell Barnes	1 vs. Arizona State, HSun, 2014

Issac Blakeney	1 vs. Arizona State, HSun, 2014
Shaquille Powell	1 vs. Arizona State, HSun, 2014
Braxton Deaver	1 vs. Indiana, NEP, 2015
T.J. Rahming	1 vs. No. Illinois, QL, 2017
Shaun Wilson	1 vs. No. Illinois, QL, 2017
Jake Bobo	1 vs. Temple, WOI, 2018
Davis Koppenhaver	1 vs. Temple, WOI, 2018
Chris Taylor	1 vs. Temple, WOI, 2018

Most Total Offensive Yards, Game (Rush-Pass)

1.	Anthony Boone (27-427)	454 vs. Texas A&M, CFA, 2013
2.	Daniel Jones (-6-423)	417 vs. Temple, WOI, 2018
3.	Sean Renfree (6-358)	364 vs. Cincinnati, Belk, 2012
4.	Daniel Jones (86-252)	338 vs. No. Illinois, QL, 2017
5.	Spence Fischer (15-314)	329 vs. Wisconsin, HOF, 1994
6.	Thomas Sirk (115-163)	318 vs. Indiana, NEP, 2015

Most Total Offensive Plays, Game (Rush-Pass)

Thomas Sirk (20-37)	57 vs. Indiana, NEP, 2015
Daniel Jones (16-40)	56 vs. No. Illinois, QL, 2017
Spence Fischer (6-46)	52 vs. Wisconsin, HOF, 1994
Sean Renfree (2-49)	51 vs. Cincinnati, Belk, 2012
Anthony Boone (5-45)	50 vs. Texas A&M, CFA, 2013
	Daniel Jones (16-40) Spence Fischer (6-46) Sean Renfree (2-49)

206 vs. Tomple, WOL 2010

Most All-Purpose Yards, Game

T I Dahming

ı.	i.J. Kallilling	200 vs. lelliple, wol, 2010
	(17 rushing, 240 rece	eiving, 0 KOR, 29 PR)
2.	Shaun Wilson	282 vs. Indiana, NEP, 2015
	(103 rushing, 15 rece	iving, 164 KOR, O PR)
3.	Tom Davis	202 vs. Alabama, Sugar, 1944
	(105 rushing, -1 recei	iving, 98 KOR, 0 PR)
4.	George Clark	173 vs. Alabama, Sugar, 1944
	(122 rushing, 0 recei	ving, 44 KOR, 7 PR)
	Jamison Crowder	173 vs. Arizona State, HSun, 2014
	(3 rushing, 102 recei	ving, 0 KOR, 68 PR)
_	Chamilla Damall	100 Animone Chale IIC 2014

6. Shaquille Powell 169 vs. Arizona State, HSun, 2014 (117 rushing, 52 receiving, 0 KOR, 0 PR)

7. Jamison Crowder 163 vs. Texas A&M, CFA, 2013 (O rushing, 163 receiving, O KOR, O PR)s

Most Points, Game

1.	Ross Martin (3 FG, 5 PAT)	14 vs. Indiana, NEP, 2015
2.	George Clark (2 TD)	12 vs. Alabama, Sugar, 1944
	Tom Davis (2 TD)	12 vs. Alabama, Sugar, 1944
	Hal McElhaney (2 TD)	12 vs. Oklahoma, Orange, 1957
	Dave Colonna (2 TD)	12 vs. Texas Tech, AA, 1989
	Robert Baldwin (2 TD)	12 vs. Wisconsin, HOF, 1994
	Ross Martin (2 FG, 6 PAT)	12 vs. Texas A&M, CFA, 2013
	Josh Snead (2 TD)	12 vs. Texas A&M, CFA, 2013
	Thomas Sirk (2 TD)	12 vs. Indiana, NEP, 2015
	Shaun Wilson (2 TD)	12 vs. Indiana, NEP, 2015
	Shaun Wilson (2 TD)	12 vs. No. Illinois, QL, 2017
	T.J. Rahming (2 TD)	12 vs. Temple, WOI, 2018
	Riley Leonard (2 TD)	12 vs. UCF, Military, 2022
	Todd Pelino (3 FG, 3 PAT)	12 vs. UCF, Military, 2022

Total TD Responsibility, Game (Rush-Pass)

1	Daniel Jones (1-5)	6 vs. Temple, WOI, 2018
2.	Anthony Boone (1-3)	4 vs. Texas A&M, CFA, 2013
3.	Dave Brown (0-3)	3 vs. Texas Tech, AA, 1989
	Thomas Sirk (1-2)	3 vs. Indiana, NEP, 2015
	Daniel Jones (1-2)	3 vs. No. Illinois, QL, 2017

Most PATs Made, Game

1.	Collin Wareham	8 vs. Temple, WOI, 2018
2.	Ross Martin	6 vs. Texas A&M, CFA, 2013
3.	Ross Martin	5 vs. Indiana, NEP, 2015
4.	Jim Nelson	4 vs. Nebraska, Orange, 1954
	Ross Martin	4 vs. Arizona State, HSun, 2014
6.	Harold Raether	3 vs. Alabama, Sugar, 1944
	Wray Carlton	3 vs. Oklahoma, Orange, 1957
	Randy Gardner	3 vs. Texas Tech, AA, 1989
	William Holmquist	3 vs. No. Illinois, QL, 2017
	Todd Pelino	3 vs. UCF, Military, 2022

Most PATs Attempted, Game

1.	Collin Wareham	8 vs. Temple, WOI, 2018
2.	Ross Martin	6 vs. Texas A&M, CFA, 2013
3.	Jim Nelson	5 vs. Nebraska, Orange, 1954
	Ross Martin	5 vs. Indiana, NEP, 2015
5.	Harold Raether	4 vs. Alabama, Sugar, 1944
	Ross Martin	4 vs. Arizona State, HSun, 2014
	William Holmquist	4 vs. No. Illinois, QL, 2017

Most Field Goals Made, Game

1.	Ross Martin	3 vs. Indiana, NEP, 2015
	Todd Pelino	3 vs. UCF, Military, 2022
3.	Tom Cochran	2 vs. Wisconsin, HOF, 1994
	Ross Martin	2 vs. Cincinnati, Belk, 2012
	Ross Martin	2 vs. Texas A&M, CFA, 2013

Most Field Goals Attempted, Game

1.	Ross Martin	3 vs. Cincinnati, Belk, 2012
	Ross Martin	3 vs. Texas A&M, CFA, 2013
	Ross Martin	3 vs. Indiana, NEP, 2015
	Todd Pelino	3 vs. UCF, Military, 2022
5.	Tom Cochran	2 vs. Wisconsin, HOF, 1994

Most Kickoff Returns, Game

1.	DeVon Edwards	5 vs. Arizona State, HSun, 2014
2.	Tom Davis	4 vs. Alabama, Sugar, 1944
	Quinton McCracken	4 vs. Texas Tech, AA, 1989
	Desmond Scott	4 vs. Cincinnati, Belk, 2012
	Shaun Wilson	4 vs. Indiana, NEP, 2015

Most Kickoff Return Yards, Game

1.	Shaun Wilson	164 vs. Indiana, NEP, 2015
2.	DeVon Edwards	135 vs. Arizona State, HSun, 2014
3.	Tom Davis	98 vs. Alabama, Sugar, 1944
4.	Desmond Scott	75 vs. Cincinnati, Belk, 2012

Highest Kickoff Return Average, Game (3)

<u>1. </u>	Shaun Wilson (4-164)	41.00 vs. Indiana, NEP, 2015
2.	DeVon Edwards (5-13)	5) 27.00 vs. Arizona State, HSun, 2014
3.	Tom Davis (2-49)	24.50 vs. Oregon State, Rose, 1942
	Tom Davis (4-98)	24.50 vs. Alabama, Sugar, 1944
5.	Deon Jackson (3-59)	19.67 vs. Temple, WOI, 2018

Most Punt Returns, Game

1.	Bob Spangler	4 vs. Southern California, Rose, 1938
2.	Jamison Crowder	3 vs. Cincinnati, Belk, 2012
	Ryan Smith	3 vs. Indiana, NEP, 2015
	T.J. Rahming	3 vs. Temple, WOI, 2018

Most Punt Return Yards, Game

1.	Jamison Crowder	68 vs. Arizona State, HSun, 2014
2.	Jamison Crowder	45 vs. Cincinnati, Belk, 2012

Highest Punt Return Average, Game (3)

1. Jamison Crowder (3-45) 15.00 vs. Cincinnati, Belk, 2012

Most Punts, Game

1	Eric Tipton	<u>15 vs. Southern California, Rose, 1938</u>
2.	Steve Lach	8 vs. Oregon State, Rose, 1941
	Randy Clark	8 vs. Arkansas, Cotton, 1960
4.	Randy Gardner	5 vs. Texas Tech, AA, 1989
	Will Monday	5 vs. Indiana, NEP, 2015
	William Holmquis	st 5 vs. No. Illinois, QL, 2017
7.	John Krueger	4 vs. Wisconsin, HOF, 1994
	Porter Wilson	4 vs. UCF, Military, 2022
9.	Jerry Barger	3 vs. Nebraska, Orange, 1954
	Andy Cottingham	3 vs. Oklahoma, Orange, 1957
	George Dutrow	3 vs. Oklahoma, Orange, 1957
	Will Monday	3 vs. Arizona State, HSun, 2014

Most Punts of 50+ Yards, Game

1.	Steve Lach	3 vs. Oregon State, Rose, 1941
2.	Eric Tipton	2 vs. Southern California, Rose, 1938
	Porter Wilson	2 vs. UCF, Military, 2022

DUKE FOOTBALL 2023 MEDIA GUIDE

Most Punting Yards, Game

1.	Eric Tipton	<u>595 vs. Southern California, Rose, 1938</u>
2.	Steve Lach	371 vs. Oregon State, Rose, 1941
3.	Randy Clark	293 vs. Arkansas, Cotton, 1960
4.	Will Monday	210 vs. Indiana, NEP, 2015
5.	Randy Gardner	182 vs. Texas Tech, AA, 1989
6.	William Holmqu	ist 177 vs. No. Illinois, QL, 2017
7.	Porter Wilson	171 vs. UCF, Military, 2022
8.	John Krueger	170 vs. Wisconsin, HOF, 1994
9.	Andy Cottingha	m 122 vs. Oklahoma, Orange, 1957
10.	Will Monday	109 vs. Arizona State, HSun, 2014

Highest Punting Average, Game (3)

1.	Steve Lach (8-371) 40	6.38 vs. Oregon State, Rose, 1941
2.	Porter Wilson (4-171)	42.75 vs UCF, Military, 2022
3.	John Krueger (4-170)	42.50 vs. Wisconsin, HOF, 1994
4.	Will Monday (5-210)	42.00 vs. Indiana, NEP, 2015
5.	Andy Cottingham (3-12)	2) 40.67 vs. Oklahoma, Orange, 1957
6.	Eric Tipton (15-595) 39.0	67 vs. Southern California, Rose, 1938
7.	Randy Clark (8-293)	36.63 vs. Arkansas, Cotton, 1960
8.	Randy Gardner (5-182)	36.40 vs. Texas Tech, AA, 1989
9.	Will Monday (3-109) 3	36.33 vs. Arizona State, HSun, 2014
10.	William Holmquist (5-17	7) 35.40 vs. No. Illinois, QL, 2017

Most Tackles, Game

IVIO	or lackies, ballic	
1.	DeVon Edwards	14 vs. Arizona State, HSun, 2014
2.	Deondre Singleton	12 vs. Indiana, NEP, 2015
3.	David Helton	11 vs. Texas A&M, CFA, 2013
	Ben Humphreys	11 vs. Indiana, NEP, 2015
5.	Erwin Sampson	10 vs. Texas Tech, AA, 1989
	Brandon Pollock	10 vs. Wisconsin, HOF, 1994
	Deondre Singleton	10 vs. Arizona State, HSun, 2014
	Dwayne Norman	10 vs. Indiana, NEP, 2015
	Dylan Singleton	10 vs. No. Illinois, QL, 2017
10.	Ray Farmer	9 vs. Wisconsin, HOF, 1994
	DeVon Edwards	9 vs. Texas A&M, CFA, 2013
	David Helton	9 vs. Arizona State, HSun, 2014
	Cam Dillon	9 vs. UCF, Military, 2022
14.	Chris Rising	8 vs. Texas Tech, AA, 1989
	Ross Cockrell	8 vs. Cincinnati, Belk, 2012
	Kelby Brown	8 vs. Texas A&M, CFA, 2013
	Jeremy Cash	8 vs. Arizona State, HSun, 2014
	DeVon Edwards	8 vs. Indiana, NEP, 2015
	Carlos Wray	8 vs. Indiana, NEP, 2015
	Joe Giles-Harris	8 vs. No. Illinois, QL, 2017
	Leonard Johnson	8 vs. Temple, WOI, 2018
	Damani Neal	8 vs. Temple, WOI, 2018

Most Tackles For Loss, Game

1	John Howell	3.0 vs. Texas Tech, AA, 1989
2.	Tom Maloney	2.0 vs. Southern California, Rose, 1938
	Mike Karmazin	2.0 vs. Oregon State, Rose, 1941
	Cam Dillon	2.0 vs. UCF, Military, 2022
5.	James Smith	1.5 vs. Oregon State, Rose, 1941
	Kelby Brown	1.5 vs. Texas A&M, CFA, 2013
	Jeremy Cash	1.5 vs. Texas A&M, CFA, 2013
	Michael Carter	II 1.5 vs. No. Illinois, QL, 2017

Most Sacks, Game

1.	John Howell	2.0 vs. Texas Tech, AA, 1989
	Cam Dillon	2.0 vs. UCF, Military, 2022
3.	Tom Maloney 1.0	vs. Southern California, Rose, 1938
	Fred Hardison	1.0 vs. Alabama, Sugar, 1944
	Robert Benson	1.0 vs. Nebraska, Orange, 1954
	Dwight Bumgarner	1.0 vs. Arkansas, Cotton, 1960
	Tom Corpus	1.0 vs. Texas Tech, AA, 1989
	Randy Sally	1.0 vs. Texas Tech, AA, 1989
	LeVance McQueen	1.0 vs. Wisconsin, HOF, 1994
	Justin Foxx	1.0 vs. Cincinnati, Belk, 2012
	Anthony Young-Wise	man 1.0 vs. Cincinnati, Belk, 2012
	Jordan DeWalt-Ondij	o 1.0 vs. Arizona State, HSun, 2014
	DeVon Edwards	1.0 vs. Arizona State, HSun, 2014
	Trevon McSwain	1.0 vs. No. Illinois, QL, 2017
	Derrick Tangelo	1.0 vs. No. Illinois, QL, 2017
	Victor Dimukeje	1.0 vs. Temple, WOI, 2018
	Drew Jordan	1.0 vs. Temple, WOI, 2018
	Damani Neal	1.0 vs. Temple, WOI, 2018
	Darius Joiner	1.0 vs. UCF, Military, 2022
	Tre Freeman	1.0 vs. UCF, Military, 2022
	Ryan Smith	1.0 vs. UCF, Military, 2022
	R.J. Oben	1.0 vs. UCF, Military, 2022

Most Caused Fumbles, Game

1.	Dave Unser	1 vs. Arkansas, Cotton, 1960
	Tee Edwards	1 vs. Wisconsin, HOF, 1994
	LeVance McQueen	1 vs. Wisconsin, HOF, 1994
	Jordan DeWalt-Ondijo	1 vs. Arizona State, HSun, 2014
	DeVon Edwards	1 vs. Arizona State, HSun, 2014
	Shaquille Powell	1 vs. Indiana, NEP, 2015
	Drew Jordan	1 vs. Temple, WOI, 2018
	Darius Joiner	1 vs. UCF, Military, 2022
	Brandon Johnson	1 vs. UCF, Military, 2022
	Ryan Smith	1 vs. UCF, Military, 2022

Most Fumble Recoveries, Game

1.	Jimmy Lipscomb	1 vs. Oregon State, Rose, 1941			
	Paul Stephanz	1 vs. Alabama, Sugar, 1944			
	Tom Topping	1 vs. Oklahoma, Orange, 1957			
	Jean Berry	1 vs. Arkansas, Cotton, 1960			
	Jerry McGee	1 vs. Arkansas, Cotton, 1960			
	David Hawkins	1 vs. Wisconsin, HOF, 1994			
	Mike Stallmeyer	1 vs. Wisconsin, HOF, 1994			
	David Reeves	1 vs. Indiana, NEP, 2015			
	Victor Dimukeje	1 vs. Temple, WOI, 2018			
	Darius Joiner	1 vs. UCF, Military, 2022			

Most Interceptions, Game

.,		,
1.	Dan Hill	1 vs. Southern California, Rose, 1938
	Robert O'Mara	1 vs. Southern California, Rose, 1938
	Eric Tipton	1 vs. Southern California, Rose, 1938
	George Bokinsky	1 vs. Oregon State, Rose, 1941
	Mike Karmazin	1 vs. Oregon State, Rose, 1941
	Bryant Aldridge	1 vs. Nebraska, Orange, 1954
	Nick McKeithan	1 vs. Nebraska, Orange, 1954
	Robert Brodhead	1 vs. Oklahoma, Orange, 1957
	Hal McElhaney	1 vs. Oklahoma, Orange, 1957
	Ed Rushton	1 vs. Oklahoma, Orange, 1957
	Butch Allie	1 vs. Arkansas, Cotton, 1960
	Billy Granville	1 vs. Wisconsin, HOF, 1994
	Phillip Carter	1 vs. Indiana, NEP, 2015
	Dwayne Norman	1 vs. Indiana, NEP, 2015
	Brandon Feamste	r 1 vs. Temple, WOI, 2018
	Chandler Rivers	1 vs. UCF, Military, 2022

Most PBUs, Game

1.	Josh Blackwell	4 vs. Temple, WOI, 2018
2.	Robert Brodhead	2 vs. Oklahoma, Orange, 1957
	Quinton McCracke	n 2 vs. Texas Tech, AA, 1989
	DeVon Edwards	2 vs. Indiana, NEP, 2015
	Mark Gilbert	2 vs. No. Illinois, QL, 2017
	Javon Jackson	2 vs. Temple, WOI, 2018
	DeWayne Carter	2 vs. UCF, Military, 2022
8.	Dan Hill	1 vs. Southern California, Rose, 1938
	Tom Davis	1 vs. Oregon State, Rose, 1941
	Tommy Prothro	1 vs. Oregon State, Rose, 1941
	Winston Siegfried	1 vs. Oregon State, Rose, 1941
	Jerry Barger	1 vs. Nebraska, Orange, 1954
	Bernie Blaney	1 vs. Nebraska, Orange, 1954
	Sonny Jurgensen	1 vs. Nebraska, Orange, 1954
	Dave Hurm	1 vs. Oklahoma, Orange, 1957
	Don Altman	1 vs. Arkansas, Cotton, 1960
	Ray Farmer	1 vs. Wisconsin, HOF, 1994
	Walt Canty	1 vs. Cincinnati, Belk, 2012
	Ross Cockrell	1 vs. Cincinnati, Belk, 2012
	Tony Foster	1 vs. Cincinnati, Belk, 2012
	Ross Cockrell	1 vs. Texas A&M, CFA, 2013
	Breon Borders	1 vs. Arizona State, HSun, 2014
	Evertt Edwards	1 vs. Arizona State, HSun, 2014
	Breon Borders	1 vs. Indiana, NEP, 2015
	Deondre Singletor	n 1 vs. Indiana, NEP, 2015
	Michael Carter II	1 vs. No. Illinois, QL, 2017
	Brandon Feamster	1 vs. Temple, WOI, 2018
	Antone Williams	1 vs. Temple, WOI, 2018

Most QB Pressures, Game

1.	Ben Humphreys	2 vs. Indiana, NEP, 2015
	Deion Williams	2 vs. Indiana, NEP, 2015
	Joe Giles-Harris	2 vs. No. Illinois, QL, 2017
4.	Bob McDonough	1 vs. Oregon State, Rose, 1941
	Carlos Wray	1 vs. Indiana, NEP, 2015
	Michael Carter II	1 vs. No. Illinois, QL, 2017
	Xander Gagnon	1 vs. No. Illinois, QL, 2017
	Ben Humphreys	1 vs. No. Illinois, QL, 2017
	Mike Ramsay	1 vs. No. Illinois, QL, 2017
	Victor Dimukeje	1 vs. Temple, WOI, 2018
	Darius Joiner	1 vs. UCF, Military, 2022
	R.J. Oben	1 vs. UCF, Military, 2022

Most Blocked Kicks, Game

1.	Tom Maloney	1 (punt) vs. So. California, Rose, 1938
	Fred Yorke	1 (punt) vs. So. California, Rose, 1938
	Dave Unser	1 (PAT) vs. Arkansas, Cotton, 1960
	Doug Atkinson	1 (PAT) vs. Texas Tech, AA, 1989
	Ray Farmer	1 (PAT) vs. Wisconsin, HOF, 1994
	Tony Foster	1 (punt) vs. Cincinnati, Belk, 2012
	Josh Snead	1 (punt) vs. Texas A&M, CFA, 2013

DUKE FOOTBALL 2023 MEDIA GUIDE

INDIVIDUAL CAREER BOWL GAME STATISTICS

Passing (Yards)					
Name (Years)	G	C-A-I	Pct.	Yds	TD
Daniel Jones (2017-18)	2	57-81-2	.704	675	7
Anthony Boone (2012-13-14)	3	44-76-3	.579	620	5
Sean Renfree (2012)	1	37-49-2	.755	358	1
Spence Fischer (1994)	1	28-46-4	.609	314	0
Dave Brown (1989)	1	17-30-1	.567	268	3
Riley Leonard (2022)	1	19-28-0	.678	173	<u>0</u> 1
Thomas Sirk (2014-15)	2	17-37-2	.459	163	
Don Altman (1960)	1_	13-16-0	.812	89	1
Jerry Barger (1954)	1_	7-10-0	.700	82	2
Robert Rute (1941)	1_	3-8-1	.375	71	0
Billy Ray (1989)	1_	7-11-1	.636	69	0
Eric Tipton (1938)	1	5-13-2	.385	49	0
Tom Davis (1941-44)	2	3-9-3	.333	45	0
Robert Brodhead (1957)	1_	4-6-1	.667	39	0
Cliff Lewis (1944)	1_	4-8-1	.500	39	0
Pryor Millner (1957)	1	3-4-0	.750	33	0
Will Monday (2012-13-14-15)	4	1-2-0	.500	30	0
Quentin Harris (2017-18)	2	2-3-1	.667	17	0
Darryl Clements (1989)	1_	1-1-0	1.000	12	0
Jamison Crowder (2012-13-14)	3	1-1-0	1.000	12	1
George Dutrow (1957)	1	1-1-0	1.000	4	0
Brandon Connette (2012-13)	2	1-1-0	1.000	2	1
Ernest Bass (1954)	1	0-1-0	.000	0	0
Sonny Jurgensen (1954)	1	0-1-0	.000	0	0
Bob Pascal (1954)	1	0-1-0	.000	0	0
Wray Carlton (1957)	1	0-1-0	.000	0	0
George Harris (1957)	1	0-1-1	.000	0	0
Walt Rappold (1960)	1	0-1-1	.000	0	0
Shaun Wilson (2014-15-17)	3	0-1-1	.000	0	0
Parker Boehme (2015-17)	2	0-1-0	.000	0	0

Rushing (Yards)					
Name (Years)	G	Att.	Yards	Avg.	TD
Josh Snead (2012-13-14)	3	36	213	5.92	1_
Shaun Wilson (2014-15-17)	3	29	186	6.41	2
Thomas Sirk (2014-15)	2	22	161	7.32	2
Tom Davis (1941-44)	2	41	152	3.71	2
Jela Duncan (2012-15)	2	23	146	6.35	0
Shaquille Powell (2012-13-14-15)	4	34	132	3.88	0
Steve Lach (1941)	1	12	124	10.33	1_
George Clark (1944)	1	14	122	8.71	2
Juwan Thompson (2012-13)	2	15	122	8.13	0
Bob Pascal (1954)	1	9	92	10.22	1_
Wray Carlton (1957)	1	15	83	5.53	0
Daniel Jones (2017-18)	2	22	80	3.64	2
George Dutrow (1957)	1	14	70	5.00	1_
Robert Baldwin (1994)	1	21	70	3.33	2
Riley Leonard (2022)	1	10	63	6.30	2
Brittain Brown (2017-18)	2	18	60	3.33	2
Anthony Boone (2012-13-14)	3	11	56	5.09	1_
Cliff Lewis (1944)	1	11	54	4.91	0
Jaylen Coleman (2022)	1	7	53	7.57	0
Eric Tipton (1938)	1	16	52	3.25	0
Nick McKeithan (1954)	1	9	50	5.56	1_
Bryant Aldridge (1954)	1	11	47	4.27	0
Deon Jackson (2017-18)	2	14	47	3.36	0
Jaquez Moore (2022)	1	12	43	3.58	1_
Jack Wilson (1960)	1	13	43	3.31	0
Ed Rushton (1957)	1	10	37	3.70	0
Robert Fetsko (1957)	1	10	32	3.20	0
Randy Cuthbert (1989)	1	5	31	6.20	0
Gordon Carver (1944)	1	2	30	15.00	0
Leo Long (1941)	1	4	28	7.00	0
Dean Wright (1960)	1	9	26	2.89	0
Roger Boone (1989)	1	2	24	12.00	0
Quentin Harris (2017-18)	2	8	23	2.88	1_
Worth Lutz (1954)	1	4	22	5.50	0
Ernest Bass (1954)	1	7	21	3.00	0
Jim LaRue (1944)	1	1	19	19.00	0
Sam Eberdt (1954)	1	5	19	3.80	1_
Joel Arrington (1960)	1	5	19	3.80	0
Billy Ray (1989)	1	3	19	6.33	0
Gunnar Holmberg (2018)	1	1	19	19.00	0
Wes McAfee (1938)	1	2	18	9.00	0
·					

Winston Siegfried (1941)	1	9	18	2.00	1
T.J. Rahming (2015-17-18)	3	2	17	8.50	0
Terry Moore (2022)	1	6	16	2.66	0
Robert O'Mara (1938)	1	7	15	2.14	0
Spence Fischer (1994)	1	6	15	2.50	0
Jamison Crowder (2012-13-14)	3	2	15	7.50	0
Jerry Barger (1954)	1	5	14	2.80	0
Hal McElhaney (1957)	1	3	13	4.33	2
Brandon Connette (2012-13)	2	7	12	1.71	2
Jerry McGee (1957-60)	2	3	10	3.33	0
Fred Beasley (1954)	1	1	9	9.00	0
Sonny Jurgensen (1954)	1	3	9	3.00	0
George Harris (1957)	1	3	9	3.00	0
John David Lee (1957)	1	3	8	2.67	0
Mark Leggett (1960)	1	5	8	1.60	0
John Trinnell (1960)	1	5	8	1.60	0
Chris Brown (1989)	1	1	7	7.00	0
Elijah Deveaux (2018)	1	3	7	2.33	0
Bill Conner (1954)	1	2	6	3.00	0
Sean Renfree (2012)	1	2	6	3.00	0
Roger Robinson (1938)	1	1	5	5.00	0
Ed Post (1954)	1	2	5	2.50	0
Jordan Waters (2022)	1	3	5	1.66	0
William Murray (1954)	1	2	4	2.00	0
Walt Rappold (1960)	1	2	4	2.00	0
Mataeo Durant (2018)	1	3	4	1.33	0
Lee Spears (1944)	1	5	3	0.60	0
Griffin Carter (2018)	1	2	3	1.50	0
Ryan Wolitzer (2018)	1	1	3	3.00	0
Leonard Darnell (1938)	1	1	2	2.00	0
Robert Rute (1941)	1	2	2	1.00	0
Floyd Bell (1957)	1	1	2	2.00	0
Richard Cutler (1957)	1	2	2	1.00	0
Phil Dupler (1957)	1	1	0	0.00	0
Dave Burch (1960)	1	1	0	0.00	0
David Lowman (1994)	1	1	0	0.00	0
T.C. White (1994)	1	1	0	0.00	0
Clarke Jones (1944)	1	1	-1	-1.00	0
Bernie Blaney (1954)	1	5	-1	-1.00	0
Don Altman (1960)	1	1	-1	-1.00	0
Randy Jones (1989)	1	1	-2	-2.00	0
Mike Verona (1989)	1	1	-4	-4.00	0
George McAfee (1938)	1	2	-5	-2.50	0
Clifford Haggerty (1944)	1	1	-5	-5.00	0
Bob Spangler (1938)	1	2	-8	-4.00	0
Dave Brown (1989)	<u>i</u>	4	-10	-2.50	0
Robert Brodhead (1957)	1	6	-11	-1.83	0
James Smith (1941)	-	1	-12	-12.00	0
Andrew Cottingham (1957)	1	1	-12	-12.00	0
Andrew Cottingiani (1931)			14	12.00	U

Receiving (Receptions)

Name (Years)	G	No.	Yards	Avg.	TD
Jamison Crowder (2012-13-14)	3	25	314	12.56	1
T.J. Rahming (2015-17-18)	3	19	251	13.21	3
Bill Khayat (1994)	1_	11	109	9.91	0
Conner Vernon (2012)	1_	10	119	11.90	1
Daniel Helm (2017-18)	2	9	96	10.67	0
Tee Moorman (1960)	1_	8	44	5.50	1
Issac Blakeney (2012-13-14)	3	8	87	10.88	1
Braxton Deaver (2013-15)	2	8	131	16.38	1
Chris Taylor (2015-17-18)	3	8	104	13.00	1
Johnathan Lloyd (2015-17-18)	3	7	50	7.14	0
Clarkston Hines (1989)	1_	6	112	18.67	0
Jon Jensen (1994)	1_	6	97	16.17	0
Jela Duncan (2012-15)	2	6	31	5.17	0
Shaquille Powell (2012-13-14-15)	4	6	69	11.50	1
Shaun Wilson (2014-15-17)	3	6	37	6.17	1
Jalon Calhoun (2022)	1_	6	62	10.33	0
Dave Colonna (1989)	1_	5	63	12.60	2
Desmond Scott (2012)	1_	5	60	12.00	0
Max McCaffrey (2012-13-14-15)	4	5	41	8.20	0
Davis Koppenhaver (2017-18)	2	5	39	7.80	1
Bob Gantt (1941)	1	4	91	22.75	0
Randy Cuthbert (1989)	1	4	49	12.25	0
Brandon Connette (2012-13)	2	4	31	7.75	0
Josh Snead (2012-13-14)	3	4	26	6.50	1

Johnell Barnes (2013-14)	2	4	92	23.00	1
Sahmir Hagans (2022)	1	4	32	8.00	0
George McAfee (1938)	1	3	39	13.00	0
Gordon Carver (1944)	1	3	34	11.33	0
Sonny Sorrell (1954)	1	3	54	18.00	1
Bert Lattimore (1957)	1	3	33	11.00	0
Jack Wilson (1960)	1	3	28	9.33	0
Walter Jones (1989)	1	3	46	15.33	0
John Farquhar (1994)	1	3	41	13.67	0
Corey Thomas (1994)	1	3	30	10.00	0
Juwan Thompson (2012-13)	2	3	53	17.67	0
Brandon Braxton (2012-13)	2	3	17	5.67	0
David Reeves (2012-13-14-15)	4	3	29	9.67	2
Jordan Moore (2022)	1	3	13	4.30	0
Bob Spangler (1938)	1	2	10	5.00	0
Bud Zuberer (1989)	1	2	47	23.50	1
Roger Boone (1989)	1	2	9	4.50	0
Dominique Flemming (1994)	1	2	13	6.50	0
Brittain Brown (2017-18)	1	2	3	1.50	0
Deon Jackson (2017-18)	2	2	7	3.50	0
Eli Pancol (2022)	1	2	12	6.00	0
Tom Davis (1941-44)	2	1	-1	-1.00	0
James Smith (1941)	1	1	18	18.00	0
	1	1	13	13.00	0
Harold Raether (1944)	1	1			
Bryant Aldridge (1954)	1	1	10	10.00	0
Ernest Bass (1954)			5	5.00	0
Bernie Blaney (1954)	1	<u>1</u> 1	11	11.00	0
Jerry Kocourek (1954)			2	2.00	1
Wray Carlton (1957)	1	1	10	4.00	0
George Dutrow (1957)	1	1	19	19.00	0
Robert Fetsko (1957)	_	11	-10	-10.00	0
Hal McElhaney (1957)	1	1	17	17.00	0
John Thompson (1957)	1	1	13	13.00	0
Bob Spada (1960)	1	1	6	6.00	0
Dean Wright (1960)	1	1	11	11.00	0
Chris Brown (1989)	1	1	9	9.00	0
Marc Mays (1989)	1	1	2	2.00	0
Billy Ray (1989)	1	1	12	12.00	0
Robert Baldwin (1994)	1	1	9	9.00	0
David Lowman (1994)	1	1	10	10.00	0
Joe Opalenick (1994)	1	11	5	5.00	0
Erich Schneider (2013-14-15)	3	1	17	17.00	0
Anthony Nash (2014-15)	2	1	4	4.00	0
Quentin Harris (2017-18)	2	1	24	24.00	0
Noah Gray (2017-18)	2	1	6	6.00	0
Daniel Jones (2017-18)	2	1	6	6.00	0
Aaron Young (2017)	1	1	6	6.00	0
Damond Philyaw-Johnson (2018)	1	1	20	20.00	0
Jake Bobo (2018)	1	11	7	7.00	1
Jaquez Moore (2022)	1	1	32	32.00	0
Cole Finney (2022)	1	1	12	12.00	0
Terry Moore (2022)	1	11	8	8.00	0
Jaylen Coleman (2022)	1	1	2	2.00	0

Total Offense (Yards)

Iotal Officiac (falus)					
Name (Years)	G	Plays	Rush	Pass	Total
Daniel Jones (2017-18)	2	103	80	675	755
Anthony Boone (2012-13-14)	3	87	56	620	676
Sean Renfree (2012)	1	51	6	358	364
Spence Fischer (1994)	1	52	15	314	329
Thomas Sirk (2014-15)	2	59	161	163	324
Dave Brown (1989)	1	34	-10	268	258
Riley Leonard (2022)	1	38	63	173	236
Josh Snead (2012-13-14)	3	36	213	0	213
Tom Davis (1941-44)	2	50	152	45	197
Shaun Wilson (2014-15-17)	3	30	186	0	186
Jela Duncan (2012-15)	2	23	146	0	146
Shaquille Powell (2012-13-14-15)	4	34	132	0	132
Steve Lach (1941)	1	12	124	0	124
George Clark (1944)	1	14	122	0	122
Juwan Thompson (2012-13)	2	15	122	0	122
Eric Tipton (1938)	1	29	52	49	101
Jerry Barger (1954)	1	15	14	82	96
Cliff Lewis (1944)	1	19	54	39	93
Bob Pascal (1954)	1	10	92	0	92
Don Altman (1960)	1	17	-1	89	88

DUKE FOOTBALL 2023 MEDIA GUIDE

Rilly Pay (1090)	1	14	19	69	88
Billy Ray (1989) Wray Carlton (1957)	1	16	83	09	83
George Dutrow (1957)	1	15	70	4	74
Robert Rute (1941)	1	10	2	71	73
Robert Baldwin (1994)	1	21	70	0	70
Brittain Brown (2017-18)	2	18	60	0	60
Jaylen Coleman (2022)	1	7	53	0	53
Nick McKeithan (1954)	_1_	9	50	0	50
Bryant Aldridge (1954)	1	11	47	0	47
Deon Jackson (2017-18)	1	14	47 43	0	47 43
Jack Wilson (1960) Jaquez Moore (2022)	1	12	43	0	43
Quentin Harris (2017-18)	2	11	23	17	40
Ed Rushton (1957)	1	10	37	0	37
Pryor Millner (1957)	1	4	0	33	33
Robert Fetsko (1957)	1	10	32	0	32
Randy Cuthbert (1989)	1	5	31	0	31
Gordon Carver (1944)	1	2	30	0	30
Will Monday (2012-13-14-15)	4	2	0	30	30
Leo Long (1941)	_1_	4	28	0	28
Robert Brodhead (1957)	1	12	-11	39	28
Jamison Crowder (2012-13-14)	3	3	15	12	27
Dean Wright (1960)	<u>1</u> 1	9	26 24	0	26 24
Roger Boone (1989) Worth Lutz (1954)	1	2 4	22	0	22
Ernest Bass (1954)	1	8	21	0	21
Jim LaRue (1944)	1	1	19	0	19
Sam Eberdt (1954)	1	5	19	0	19
Joel Arrington (1960)	1	5	19	0	19
Gunnar Holmberg (2018)	1	1	19	0	19
Wes McAfee (1938)	1	2	18	0	18
Winston Siegfried (1941)	1	9	18	0	18
T.J.Rahming (2015-17-18)	3	2	17	0	17
Terry Moore (2022)	_1_	6	16	0	16
Robert O'Mara (1938)	1	7	15	0	15
Brandon Connette (2012-13)	2 1	<u>8</u> 3	12	<u>2</u> 0	14 13
Hal McElhaney (1957) Darryl Clements (1989)	1	<u>3</u> 1	0	12	12
Jerry McGee (1957-60)	2	3	10	0	10
Fred Beasley (1954)	1	1	9	0	9
Sonny Jurgensen (1954)	1	4	9	0	9
George Harris (1957)	1	4	9	0	9
John David Lee (1957)	1	3	8	0	8
Mark Leggett (1960)	1	5	8	0	8
John Trinnell (1960)	1	5	8	0	8
Chris Brown (1989)	1	1	7_	0	
Elijah Deveaux (2018)	1_	3	7	0	7
Bill Conner (1954)	<u>1</u> 1	2	6	0	6_
Roger Robinson (1938) Ed Post (1954)	1	1 2	<u>5</u> 5	0	<u>5</u> 5
Jordan Waters (2022)	1	3	5	0	<u>5</u>
William Murray (1954)	1	2	4	0	4
Walt Rappold (1960)	1	3	4	0	4
Mataeo Durant (2018)	1	3	4	0	4
Lee Spears (1944)	1	5	3	0	3
Griffin Carter (2018)	1	2	3	0	3
Ryan Wolitzer (2018)	1	1	3	0	3
Leonard Darnell (1938)	1	1	2	0	2
Floyd Bell (1957)	1	1	2	0	2_
Richard Cutler (1957)	1	2	2	0	2_
Phil Dupler (1957)	1_	1	0	0	0
Dave Burch (1960)	<u>1</u> 1	1	<u>0</u> -1	0	0 -1
Clarke Jones (1944) Bernie Blaney (1954)	1	<u></u>	-1 -1	0	-1 -1
Randy Jones (1989)	1	1	-2	0	-2
Mike Verona (1989)	1	1	-4	0	-4
George McAfee (1938)	1	2	-5	0	-5
Clifford Haggerty (1944)	1	1	-5	0	-5
Bob Spangler (1938)	1	2	-8	0	-8
James Smith (1941)	1	1	-12	0	-12
Andrew Cottingham (1957)	1	1	-12	0	-12

AII-	Purpos	e Yards

Name (Years)	G	Ru	Re	PR	KR	Tot
Jamison Crowder (2012-13-14)	3	15	314	113	21	463
Shaun Wilson (2014-15-17)	3	186	37	0	183	406
T.J. Rahming (2015-17-18)	3	17	351	32	0	400
Tom Davis (1941-44)	2	152	-1	5	147	303
Josh Snead (2012-13-14)	3	213	26	15	0	254

Shaquille Powell (2012-13-14-15)	4	132	69	0	0	201
DeVon Edwards (2013-14-15)	3	0	0	0	187	187
Jela Duncan (2012-15) Juwan Thompson (2012-13)	2	146 122	31 53	0	0	177 175
George Clark (1944)	1	122	0	7	44	173
Thomas Sirk (2014-15)	2	161	0	0	0	161
Desmond Scott (2012)	2	0	60 131	0	75 0	135 131
Braxton Deaver (2013-15) Steve Lach (1941)	1	124	0	0	0	124
Conner Vernon (2012)	1	0	119	0	0	119
Deon Jackson (2017-18)	2	47	7	0	59	113
Clarkston Hines (1989) Johnell Barnes (2013-14)	2	0	112 92	0	20	112 112
Bill Khayat (1994)	1	0	109	0	0	109
Wray Carlton (1957)	1	83	4	0	21	108
Daniel Helm (2017-18)	2	0	96	0	9	105
Chris Taylor (2015-17-18) Jon Jensen (1994)	3 1	0	104 97	0	0	104 97
Bob Pascal (1954)	1	92	0	0	0	92
Bob Gantt (1941)	1	0	91	0	0	91
George Dutrow (1957)	1	70	19	0	0	89
Issac Blakeney (2012-13-14) Daniel Jones (2017-18)	2	0 80	87 6	0	0	87 86
Leo Long (1941)	1	28	0	0	57	85
Bryant Aldridge (1954)	1	47	10	0	20	^80
Randy Cuthbert (1989)	1	31	49	0	0	80
Robert Baldwin (1994) Cliff Lewis (1944)	<u>1</u> 1	70 54	9	<u>0</u> 24	0	79 78
Nick McKeithan (1954)	1	50	0	0	0	^75
Jaquez Moore (2022)	1	43	32	0	0	75
George McAfee (1938)	<u>1</u> 1	-5 42	39	38	0	72
Jack Wilson (1960) Sonny Sorrell (1954)	1	43	28 54	0	14	71 68
Eric Tipton (1938)	1	52	0	15	0	67
Gordon Carver (1944)	1	30	34	0	0	64
Quinton McCracken (1989) Dave Colonna (1989)	<u>1</u> 1	0	63	0	64	64 63
Riley Leonard (2022)	1	63	03	0	0	63
Jalon Calhoun (2022)	1	0	62	0	0	62
Ed Rushton (1957)	1	37	0	0	23	60
Hal McElhaney (1957-60) Anthony Boone (2012-13-14)	3	13 56	<u>17</u> 0	0	15 0	^57 56
Jaylen Coleman (2022)	1	53	2	0	0	55
Bob Spangler (1938)	1	-8	10	31	21	54
Johnathan Lloyd (2015-17-18)	3	0	50	0	0	50
Bud Zuberer (1989) Quentin Harris (2017-18)	2	23	47 24	0	0	47 47
Walter Jones (1989)	1	0	46	0	0	46
Tee Moorman (1960)	1	0	44	0	0	44
Brittain Brown (2017)	2	41	3	0	0	44
Brandon Connette (2012-13) John Farquhar (1994)	1	12 0	31 41	0	0	43 41
Max McCaffrey (2012-13-14-15)	4	0	41	0	0	41
Robert Fetsko (1957)	1	32	-10	17	0	39
Randy Jones (1989)	2	<u>-2</u> 0	0	0	41 0	39
Davis Koppenhaver (2017-18) Dean Wright (1960)	1	26	39 11	0	0	39 37
Tijan Redmon (1994)	1	0	0	0	34	34
Bert Lattimore (1957)	1	0	33	0	0	33
Roger Boone (1989) John David Lee (1957)	1 1	24	9	0	22	33 31
Billy Ray (1989)	1	<u>8</u> 19	0 12	0	23 0	31
Corey Thomas (1994)	1	0	30	0	0	30
David Reeves (2012-13-14-15)	4	0	29	0	0	29
Adam Geis (1994)	1	<u>0</u> 21	<u>0</u> 5	0	27 0	27 26
Ernest Bass (1954) Tony Foster (2012)	1	0	0	26	0	26
Dan Hill (1938)	1	0	0	0	0	^25
Mark Leggett (1960)	1	8	0	0	17	25
Worth Lutz (1954) Robert Brodhead (1957)	1	22 -11	0	0 11	0 21	22 21
Robert Brodhead (1957) Buddy Bell (1957)	1	2	0	0	18	20
Damond Philyaw-Johnson (2018)	1	0	20	0	0	20
Jim LaRue (1944)	1	19	0	0	0	19
Sam Eberdt (1954)	1 1	19 19	0	0	0	19 19
Joel Arrington (1960) Gunnar Holmberg (2018)	1	19	0	0	0	19
Wes McAfee (1938)	1	18	0	0	0	18
Winston Siegfried (1941)	1	18	0	0	0	18

		_	_	_	_	
George Bokinsky (1941)	1	0	0	0	0	^17
Robert Rute (1941)	1	2	0	15	0	17
Bernie Blaney (1954)	1	-1	11	7	0	17
Brandon Braxton (2012)	1	0	17	0	0	17
Erich Schneider (2012-14-15)	3	0	17	0	0	17
Chris Brown (1989)	1	7	9	0	0	16
Ryan Smith (2015)	1	0	0	16	0	16
Robert O'Mara (1938)	1	15	0	0	0	15
Bob Spada (1960)	1	0	6	0	9	15
Spence Fischer (1994)	1	15	0	0	0	15
Paul Stephanz (1944)	1	0	0	0	14	14
Jerry Barger (1954)	1	14	0	0	0	14
Corey Gattis (2012)	1	0	0	0	14	14
Patrick Kurunwune (2012)	1	0	0	0	14	14
Harold Raether (1944)	1	0	13	0	0	13
John Thompson (1957)	1	0	13	0	0	13
Dominique Flemming (1994)	1	0	13	0	0	13
Fred Yorke (1938)	1	0	0	11	0	11
Butch Allie (1960)	1	0	0	0	0	^11
Jerry McGee (1957-60)	2	10	0	0	0	10
David Lowman (1994)	1	0	10	0	0	10
Bill Bailey (1938)	1	0	0	0	9	9
Fred Beasley (1954)	1	9	0	0	0	9
Sonny Jurgensen (1954)	1	9	0	0	0	9
George Harris (1957)	1	9	0	0	0	9
Don Altman (1960)	1	-1	0	9	0	8
John Tinnell (1960)	1	8	0	0	0	8
Brandon Feamster (2017-18)	2	0	0	0	0	^8
Jake Bobo (2018)	1	0	7	0	0	7
Elijah Deveaux (2018)	1	7	0	0	0	7
James Smith (1941)	1	-12	18	0	0	6
Bill Conner (1954)	1	6	0	0	0	6
Sean Renfree (2012)	1	6	0	0	0	6
Aaron Young (2017)	1	0	6	0	0	6
Noah Gray (2017-18)	2	0	6	0	0	6
Roger Robinson (1938)	1	5	0	0	0	5
Ed Post (1954)	1	5	0	0	0	5
Joe Opalenick (1994)	1	0	5	0	0	5
William Murray (1954)	1	4	0	0	0	4
Walt Rappold (1960)	1	4	0	0	0	4
Anthony Nash (2014-15)	2	0	4	0	0	4
Mataeo Durant (2018)	1	4	0	0	0	4
Tom Maloney (1938)	1	0	0	3	0	3
Lee Spears (1944)	1	3	0	0	0	3
Griffin Carter (2018)	1	3	0	0	0	3
Ryan Wolitzer (2018)	1	3	0	0	0	3
Leonard Darnell (1938)	1	2	0	0	0	2
Jerry Kocourek (1954)	1	0	2	0	0	2
Richard Cutler (1954)	1	2	0	0	0	2
Marc Mays (1989)	1	0	2	0	0	2
Billy Granville (1994)	1	0	0	0	0	^2
Dwayne Norman (2012-13-14-15)	4	01	0	0	0	^2
Clarke Jones (1944)	1	-1	0	0	0	<u>-1</u>
Mike Verona (1989)	1	-4	0	0	0	-4
Clifford Haggerty (1944)	1	-5	0	0	0	-5
Dave Brown (1989)	1	-10	0	0	0	-10
Andrew Cottingham (1957)	1	-12	0	0	0	-12
^ Interception return vardage	IIIC	unea				

^ Interception return yardage included

Punt Returns

Name (Years)	G	Att.	Yards	Avg.	TD
Bob Spangler (1938)	1	4	31	7.75	0
Jamison Crowder (2012-13-14)	3	4	113	28.25	1
T.J. Rahming (2015-17-18)	3	4	32	8.00	0
Ryan Smith (2015)	1	3	16	5.33	0
George McAfee (1938)	1	2	38	19.00	0
Eric Tipton (1938)	1	2	15	7.50	0
Cliff Lewis (1944)	1	2	24	12.00	0
Don Altman (1960)	1	2	9	4.50	0
Tom Maloney (1938)	1	1	3	3.00	0
Fred Yorke (1938)	1	1	11	11.00	0
Tom Davis (1941-44)	2	1	5	5.00	0
Robert Rute (1941)	1	1	15	15.00	0
George Clark (1944)	1	1	7	7.00	0
Bernie Blaney (1954)	1	1	7	7.00	0
Bill Conner (1954)	1	1	0	0.00	0
Sonny Jurgensen (1954)	1	1	0	0.00	0
Robert Brodhead (1957)	1	1	11	11.00	0
Robert Fetsko (1957)	1	1	17	17.00	0

DUKE FOOTBALL 2023 MEDIA GUIDE

Roger Boone (1989)	1	1	0	0.00	0
Tony Foster (2012)	1	1	26	26.00	1
Josh Snead (2012-13-14)	3	1	15	15.00	0

Kickoff Returns

Name (Years)	G	No.	Yards	Avg.	TD
DeVon Edwards (2013-14-15)	3	8	187	23.38	0
Tom Davis (1941-44)	2	6	147	24.50	0
Shaun Wilson (2014-15-17)	3	6	183	30.50	1
Quinton McCracken (1989)	1	4	64	16.00	0
Desmond Scott (2012)	1	4	75	18.75	0
Leo Long (1941)	1	3	57	19.00	0
Randy Jones (1989)	1	3	41	13.67	0
Deon Jackson (2017-18)	2	3	59	19.67	0
George Clark (1944)	1	2	44	22.00	0
Bryant Aldridge (1954)	1	2	20	10.00	0
John David Lee (1957)	1	2	23	11.50	0
Adam Geis (1994)	1	2	27	13.50	0
Tijan Redmon (1994)	1	2	34	17.00	0
Bill Bailey (1938)	1	1	9	9.00	0
Bob Spangler (1938)	1	1	21	21.00	0
Paul Stephanz (1944)	1	1	14	14.00	0
Sonny Sorrell (1954)	1	1	14	14.00	0
Ed Rushton (1957)	1_	1_	23	23.00	0
Robert Brodhead (1957)	1_	1_	21	21.00	0
Wray Carlton (1957)	1_	1_	21	21.00	0
Floyd Bell (1957)	1_	1	18	18.00	0
Hal McElhaney (1957)	1_	1	15	15.00	0
Mark Leggett (1960)	1_	1	17	17.00	0
Bob Spada (1960)	1_	1	9	9.00	0
Corey Gattis (2012)	1_	1	14	14.00	0
Patrick Kurunwune (2012)	1_	1	14	14.00	0
Jamison Crowder (2012-13-14)	3	1	21	21.00	0
Johnell Barnes (2013-14)	2	1	20	20.00	0
Braxton Deaver (2013-15)	2	1	0	0.00	0
Daniel Helm (2017-18)	2	1	9	9.00	0
Terry Moore (2022)	1	1	22	22.00	0

Tackles				
Name (Years)	G	Solo	Ast.	Total
DeVon Edwards (2013-14-15)	3	20	11	31
Deondre Singleton (2013-14-15)	3	13	11	24
David Helton (2012-13-14)	3	13	8	21
Ben Humphreys (2015-17)	2	9	8	17
Ross Cockrell (2012-13)	2	13	1	14
Dwight Bumgarner (1960)	1	4	9	13
Dwayne Norman (2012-13-14-15)	4	7	6	13
Carlos Wray (2012-13-14-15)	4	5	7	12
Jeremy Cash (2013-14)	2	7	5	12
Kyler Brown (2012-13-14-15)	4	2	9	11_
C.J. France (2012-13-14)	3	4	7	11_
Erwin Sampson (1989)	1	8	2	10
Brandon Pollock (1994)	1	9	1	10
Dylan Singleton (2017)	1	9	1	10
Roy Hord (1954-57)	2	5	4	9
Jean Berry (1960)	1	1	8	9
Art Browning (1960)	1	1	8	9
Ray Farmer (1994)	1	8	1	9
Brandon Hill (2017-18)	2	4	5	9
Cam Dillon (2022)	1	6	3	9
Jerry McGee (1957-60)	2	0	8	8
Art Gregory (1960)	1	1	7	8
Chris Rising (1989)	1	8	0	8
Justin Foxx (2012-13)	2	3	5	8
Kelby Brown (2013)	1	6	2	8
Bryon Fields Jr. (2013-14-17)	3	6	2	8
Alonzo Saxton II (2015-17)	2	4	4	8
Joe Giles-Harris (2017)	1	3	5	8
Leonard Johnson (2018)	1	5	3	8
Damani Neal (2018)	1	7	1	8
Dave Unser (1960)	1	1	6	7
George Edwards (1989)	1	4	3	7
John Howell (1989)	1	6	1	7
Derrick Jackson (1989)	1	6	1	7
Walt Canty (2012)	1	2	5	7
Breon Borders (2013-14-15)	3	6	1	7
A.J. Wolf (2013-14-15)	3	4	3	7
Koby Quansah (2017-18)	2	6	1	7

Lummie Young IV (2018)	1	6	1	7
Darius Joiner (2022)	1	4	3	7
Hal McElhaney (1957)	1	4	2	6
Bill Recinella (1957)	1	5	1	6
Tom Topping (1957)	1	3	3	6
Tom Corpus (1989)	1	5	1	6
Scott Youmans (1989)	1	5 4	2	6
Billy Granville (1994) James Kirkland (1994)	1	6	0	6 6
Jordan DeWalt-Ondijo (2012-13-14)	3	4	2	6
Shaquille Powell (2012-13-14-15)	4	2	4	6
Corbin McCarthy (2013-14-15)	3	4	2	6
Mike Ramsay (2014-15-17)	3	0	6	6
Phillip Carter (2015)	1	5	1	6
Brandon Feamster (2017-18)	2	5	1	6
Drew Jordan (2017-18) Brandon Johnson (2022)	<u>2</u> 1	5 4	2	6 6
Chandler Rivers (2022)	1	5	1	6
Wade Byrd (1957)	1	1	4	5
George Dutrow (1957)	1	3	2	5
Mike McGee (1957)	1	1	4	5
Bill Thompson (1957)	1	11	4	5
Carlos Bagley (1994)	1	4	1	5
Anthony Young-Wiseman (2012) Marquis Waters (2017-18)	2	2 4	<u>3</u>	5 5
Josh Blackwell (2018)	1	4	1	5
Datrone Young (2022)	1	4	1	5
Tre Freeman (2022)	1	3	2	5
Tom Davis (1941-44)	2	4	0	4
Bryant Aldridge (1954)	1	2	2	4
Wray Carlton (1957)	1	2	2	4
Zaid Abdul-Aleem (1994)	1	4	0	4
Tee Edwards (1994)	1	4	0	4
Jamal Ellis (1994) Deion Williams (2012-13-14-15)	4	3	1	4
Mark Gilbert (2017)	1	3	1	4
Trevon McSwain (2017-18)	2	3	1	4
Vincent Anthony Jr. (2022)	1	2	2	4
Dorian Mausi (2022)	1	1	3	4
Mike Karmazin (1941)	1	1	2	3
Ronnie Falls (1954)	1	<u>2</u> 1	2	3
Tracy Moon (1954) Ralph Torrance (1954)	1	2	1	3
James Culp (1957)	1	1	2	3
Pryor Millner (1957)	1	2	1	3
Butch Allie (1960)	1	0	3	3
Dave Bosson (1960)	1	0	3	3
Tee Mooman (1960)	1	0	3	3
Bob Spada (1960)	1	<u>3</u>	2	3
Joe Wuchina (1960) Doug Kley (1989)	1	3	0	3
Quinton McCracken (1989)	1	3	0	3
Wyatt Smith (1989)	1	2	1	3
Bernard Holsey (1994)	1	3	0	3
John Zuanich (1994)	1	3	0	3
Brandon Braxton (2012)	1	1	2	3
Jordon Byas (2012) Kenny Anunike (2012-13)	2	2	0 1	3
Jamal Bruce (2012-13-14)	3	2	1	3
Edgar Cerenord (2015-17)	2	2	1	3
Michael Carter II (2017-18)	2	2	1	3
Derrick Tangelo (2017-18)	2	2	1	3
Ryan Smith (2022)	11	1	2	3
Placide Djungu-Sungu (2022)	1	1	2	3
Robert Alabaster (1938)	<u>1</u> 1	2	0	2
Leonard Darnell (1938) Tom Maloney (1938)	1	2	0	2
Eric Tipton (1938)	1	2	0	2
Steve Lach (1941)	1	1	1	2
Winston Siegfried (1941)	1	2	0	2
James Smith (1941)	1	1	1	2
Fred Hardison (1944)	1	2	0	2
Robert Benson (1954)	1	1	1	2
Bernie Blaney (1954)	1	2	0	2
Daniel Cox (1954) San Eberdt (1954)	1	1	1	2
W.D. Fesperman (1954)	1	1	1	2
Charlie Klinger (1954)	1	0	2	2
Doug Knotts (1954)	1	1	1	2

Jerry Kocourek (1954)	1	1	1	2
Johnny Palmer (1954)	1	0	2	2
Sonny Sorrell (1954)	1	1	1	2
George Atherholt (1957)	1	0	2	2
Robert Fetsko (1957)	1	2	0	2
Buzz Guy (1957)	1	1	1	2
Bert Lattimore (1957)	1	2	0	2
Dave Burch (1960)	1	0	2	2
Roderick Kotchin (1960)	1	0	2	2
Mark Leggett (1960)	1	1	1	2
John Tinnell (1960)	1	1	1	2
Mark Allen (1989)	1	11	11	2
Rodney Dickerson (1989)	1	2	0	2
Keith DuBose (1989)	1	2	0	2
Randy Sally (1989)	1	2	0	2
David Hawkins (1994)	1	1	1	2
J.D. Lewis (1994)	1	2	0	2
Tijan Redmon (1994)	1	2	0	2
Jonathan Jones (2012-13-14)	3	1	1	2
	2	2		
Sydney Sarmiento (2012-13)			0	2
Jamal Wallace (2012-14)	2	2	0	2
Christian Conway (2013-14)	2	0	2	2
Quaven Ferguson (2017)	1	1	1	2
Victor Dimukeje (2017-18)	2	2	0	2
Tre Hornbuckle (2017-18)	2	0	2	2
Javon Jackson (2017-18)	2	2	0	2
Aeneas Peebles (2022)	1	1	1	2
Willard Eaves (1938)	1	1	0	1
Dan Hill (1938)	1	1	0	
				1
Allen Johnson (1938)	1	1	0	1
Mack Johnston (1938)	1	11	0	1
Frank Ribar (1938)	1	1	0	1
Alex Winterson (1938)	1	1	0	1
Bob Barnett (1941)	1	0	1	1
Bob McDonough (1941)	1	0	1	1
Alex Piasecky (1941)	1	1	0	1
George Clark (1944)	1	1	0	1
		1		1
Reese Harry (1944)	1		0	
Jesse Birchfield (1954)	1	1	0	1
Fred Campbell (1954)	1	0	1	1
Sidney Deloatch (1954)	1	1	0	1
Sonny Jurgensen (1954)	1	1	0	1
Milt Konicek (1954)	1	1	0	1
Jim Nelson (1954)	1	1	0	1
Riley Stallings (1954)	1	1	0	1
Jim Bartal (1957)	1	0	1	1
Robert Brodhead (1957)	1	0	1	1
	1	1		1
Andy Cottingham (1957)			0	
Jim Gardner (1957)	1	1	0	1
Jim Harris (1957)	1	0	11	1
Bill Hoch (1957)	1	1	0	1
Dave Hurm (1957)	1	1	0	1
James Keyser III (1957)	1	0	1	1
John Kersey (1957)	1	1	0	1
Ted Royal (1957)	1	0	1	1
Paul Bengel (1960)	1	0	1	1
Bob Garda (1960)	1	1	0	1
Walt Rappold (1960)	1	0	1	1
Pete Widener (1960)	1	0	1	1
Jack Wilson (1960)	1	0	1	1
Keith Ewell (1989)	1	11	0	1
Mike Urso (1989)	1	1	0	1
Dave Clark (1989)	1	1	0	1
Darrell Spells (1989)	1	1	0	1
Eric Volk (1989)	1	1	0	1
Gregg McConnell (1989)	1	1	0	1
Doug Atkinson (1989)	1	0	1	1
Charles London (1994)	1	1	0	1
	1			
LeVance McQueen (1994)		11	0	1
Bill Khayat (1994)	1	1	0	1
Tony Foster (2012)	1	0	1	1
Austin Gamble (2012)	1	1	0	1
Brandon Connette (2012-13)	2	1	0	1
Garett Patterson (2012-13)	2	0	1	1
Britton Grier (2012-15)	2	0	1	1
Juwan Thompson (2012-13)	2	1	0	1
Dezmond Johnson (2012-13-14)	3	0	1	1
Ross Martin (2012-13-14-15)	4	0	1	1
Keilin Rayner (2013)	1	1	0	1
nemiii nayiici (2013)	- 1		U	

DUKE FOOTBALL 2023 MEDIA GUIDE

Matt Skura (2013-14-15)	3	1	Λ	1
Joseph Ajeigbe (2014)	1	0	1	1
Terrance Alls (2014)	1	1	0	
Casey Blaser (2014-15)	2	1	0	
Everett Edwards (2014-15)	2	0	1	1
Shaun Wilson (2014-15-17)	3	0	1	1
Zach Boden (2017)	1	0	1	1
Jack Driggers (2017)	1	1	0	1
Brittain Brown (2017-18)	2	1	0	1
Keyston Fuller (2017-18)	2	1	0	1
Scott Jones (2018)	1	1	0	1
Jeremiah Lewis (2018)	1	1	0	1
AJ Reed (2018)	1	1	0	1
Chris Rumph II (2018)	1	0	1	1
Noah Waddell (2018)	1	1	0	1
Antone Williams (2018)	1	1	0	1
Sayyid Stevens (2022)	1	1	0	1
DeWayne Carter (2022)	1	1	0	1
R.J. Oben (2022)	1	0	1	1
Joshua Pickett (2022)	1	0	1	1

Name (Years)	G	TFL	Yards
John Howell (1989)	1	3.0	14
Tom Maloney (1938)	1	2.0	11
Mike Karmazin (1941)	1	2.0	9
Cam Dillon (2022)	1	2.0	20
James Smith (1941)	1	1.5	9
Kelby Brown (2013)	1	1.5	6
Jeremy Cash (2013-14)	2	1.5	2
Michael Carter II (2017-18)	2	1.5	5
Robert Alabaster (1938)	1	1.0	2
Leonard Darnell (1938)	1	1.0	4
Mack Johnston (1938)	1	1.0	4
Frank Ribar (1938)	1	1.0	2
Eric Tipton (1938)	1	1.0	7
Tom Davis (1941-44)	2	1.0	2
Alex Piasecky (1941)	1	1.0	13
Fred Hardison (1944)	1	1.0	15
Reece Harry (1944)	1	1.0	5
Fred Hardison (1947)	1	1.0	15
Robert Benson (1954)	1	1.0	11
Roy Hord (1954-57)	2	1.0	3
Jerry Kocourek (1954)	1	1.0	2
Jim Nelson (1954)	1	1.0	2
Robert Fetsko (1957)	1	1.0	4
Bert Lattimore (1957)	1	1.0	11
Dwight Bumgarner (1960)	1	1.0	6
	1	1.0	1
Art Gregory (1960) Mark Allen (1989)	1	1.0	1
	1	1.0	7
Tom Corpus (1989)	1		7
Doug Kley (1989)	1	1.0 1.0	
Chris Rising (1989)			1
Randy Sally (1989)	11	1.0	7
LeVance McQueen (1994)	11	1.0	7
Jordon Byas (2012)	1	1.0	1
Walt Canty (2012)	1	1.0	5
Anthony Young-Wiseman (2012)	1	1.0	4
Justin Foxx (2012-13)	2	1.0	8
Jordan DeWalt-Ondijo (2012-13-14)	3	1.0	9
Jamal Bruce (2012-13-14)	3	1.0	1
Breon Borders (2013-14-15)	3	1.0	2
DeVon Edwards (2013-14-15)	3	1.0	12
A.J. Wolf (2013-14-15)	3	1.0	1
Phillip Carter (2015)	1	1.0	2
Alonzo Saxton II (2015-17)	2	1.0	2
Mark Gilbert (2017)	1	1.0	11
Joe Giles-Harris (2017)	1	1.0	2
Dylan Singleton (2017)	1	1.0	4
Victor Dimukeje (2017-18)	2	1.0	10
Brandon Feamster (2017-18)	2	1.0	2
Drew Jordan (2017-18)	2	1.0	9
Trevon McSwain (2017-18)	2	1.0	9
Koby Quansah (2017-18)	2	1.0	1
Derrick Tangelo (2017-18)	2	1.0	9
Leonard Johnson (2018)	1	1.0	2
Damani Neal (2018)	1	1.0	1
	_	1.0	9

Tre Freeman (2022)	1	1.0	7_
Ryan Smith (2022)	1	1.0	6
R.J. Oben (2022)	1	1.0	3
Chandler Rivers (2022)	1	1.0	2
Dorian Mausi (2022)	1	1.0	1
Bob McDonough (1941)	1	0.5	1
Bernie Blaney (1954)	1	0.5	1
Charlie Klinger (1954)	1	0.5	2
Tracy Moon (1954)	1	0.5	2
Mike McGee (1957)	1	0.5	1
Jerry McGee (1957-60)	2	0.5	1
Joe Wuchina (1960)	1	0.5	0
Britton Grier (2012-15)	2	0.5	0
Carlos Wray (2012-13-14-15)	4	0.5	1
Ben Humphreys (2015-17)	2	0.5	0

Sacks

Name (Years)	G	Sacks	Yards
John Howell (1989)	1	2.0	13
Cam Dillon (2022)	1	2.0	20
Tom Maloney (1938)	1	1.0	6
Fred Hardison (1944)	1	1.0	15
Robert Benson (1954)	1	1.0	11_
Dwight Bumgarner (1960)	1	1.0	6
Tom Corpus (1989)	1	1.0	7
Randy Sally (1989)	1	1.0	7
LeVance McQueen (1994)	1	1.0	7
Anthony Young-Wiseman (2012)	1	1.0	4
Justin Foxx (2012-13)	2	1.0	8
Jordan DeWalt-Ondijo (2012-13-14)	3	1.0	9
DeVon Edwards (2013-14-15)	3	1.0	12
Victor Dimukeje (2017-18)	1	1.0	10
Drew Jordan (2017-18)	1	1.0	9
Trevon McSwain (2017-18)	2	1.0	9
Derrick Tangelo (2017-18)	2	1.0	9
Damani Neal (2018)	1	1.0	1
Darius Joiner (2022)	1	1.0	9
Tre Freeman (2022)	1	1.0	7
Ryan Smith (2022)	1	1.0	6
R.J. Oben (2022)	1	1.0	3
Charlie Klinger (1954)	1	0.5	2
Roy Hord (1954-57)	2	0.5	2

Pass Breakups

Pass breakups		
Name (Years)	G	PBU
Josh Blackwell (2018)	1	4
Robert Brodhead (1957)	1	2
Jack Wilson (1960)	1	2
Quinton McCracken (1989)	1	2
Ross Cockrell (2012-13)	2	2
Breon Borders (2013-14-15)	3	2
DeVon Edwards (2013-14-15)	3	2
Mark Gilbert (2017)	1	2 2
Javon Jackson (2017-18)	2	
DeWayne Carter (2022)	1	2
Dan Hill (1938)	1	1
Tom Davis (1941-44)	2	1
Tommy Prothro (1941)	1	1
Winston Siegfried (1941)	1	1
Jerry Barger (1954)	1	1
Bernie Blaney (1954)	1	1
Sonny Jurgensen (1954)	1	1
Dave Hurm (1957)	1	1
Don Altman (1960)	1	1
Ray Farmer (1994)	1	1
Walt Canty (2012)	1	1
Tony Foster (2012)	1	1
Deondre Singleton (2013-14-15)	3	1
Everett Edwards (2014-15)	2	1
Michael Carter II (2017-18)	2	1
Brandon Feamster (2017-18)	2	1
Antone Williams (2018)	1	1
Darius Joiner (2022)	1	1
Aeneas Peebles (2022)	1	1

QB Pressures

Name (Years)	G	QBP
Ben Humphreys (2015-17)	2	3
Deion Williams (2012-13-14-15)	4	2
Joe Giles-Harris (2017)	1	2
Bob McDonough (1941)	1	1
Carlos Wray (2012-13-14-15)	4	1
Mike Ramsay (2014-15-17)	3	1
Michael Carter II (2017-18)	2	1
Victor Dimukeje (2017-18)	2	1
Xander Gagnon (2017)	1	1
Darius Joiner (2022)	1	1
R.J. Oben (2022)	1	1

Caused Fumbles

Name (Years)	G	CF
Dave Unser (1960)	1	1
Tee Edwards (1994)	1	1
LeVance McQueen (1994)	1	1
Jordan DeWalt-Ondijo (2012-13-14)	3	1
Shaquille Powell (2012-13-14-15)	4	1
DeVon Edwards (2013-14-15)	3	1
Drew Jordan (2017-18)	2	1
Darius Joiner (2022)	1	1
Brandon Johnson (2022)	1	1
Ryan Smith (2022)	1	1

Fumble Recoveries

Name (Years)	G	FR
Jimmy Lipscomb (1941)	1	1
Paul Stephanz (1944)	1	1
Tom Topping (1957)	1	1
Jerry McGee (1957-60)	2	1
Jean Berry (1960)	1	1
David Hawkins (1994)	1	1
Mike Stallmeyer (1994)	1	1
David Reeves (2012-13-14-15)	4	1
Victor Dimukeje (2017-18)	2	1
Darius Joiner (2022)	1	1

Interceptions

Name (Years)	G	No.	Yards	Avg.	TD
Dan Hill (1938)	1	1	25	25.00	0
Robert O'Mara (1938)	1	1	0	0.00	0
Eric Tipton (1938)	1	1	0	0.00	0
George Bokinsky (1941)	1	1	17	17.00	0
Mike Karmazin (1941)	1	1	0	0.00	0
Bryant Aldridge (1954)	1	1	3	3.00	0
Nick McKeithan (1954)	1	1	25	25.00	0
Robert Brodhead (1957)	1	1	0	0.00	0
Hal McElhaney (1957)	1	1	12	12.00	0
Ed Rushton (1957)	1	1	0	0.00	0
Butch Allie (1960)	1	1	11	11.00	0
Billy Granville (1994)	1	1	2	2.00	0
Dwayne Norman (2012-13-14-15)	4	1	2	2.00	0
Phillip Carter (2015)	1	1	0	0.00	0
Brandon Feamster (2017-18)	2	1	8	8.00	0
Chandler Rivers (2022)	1	1	0	0.00	0

Fumble Returns

Name (Years)	G	No.	Yards	Avg.	TD
Mike Stallmeyer (1994)	1	1	3	3.00	0
David Hawkins (1994)	1	1	-3	_	0
Darius Joiner (2022)	1	1	٥	0.00	Λ

Field Goals

Name (Years)	G	FG-A	Pct.	Lg	Blk
Ross Martin (2012-13-14-15)	4	8-10	.800	52	0
Made: 33, 52, 18,	20, 40	, 52, 34,	36; Miss	ed: 4	8, 48
Todd Pelino (2022)	1	3-3	1.000	48	0
	N	/lade: 22	, 48, 38;	Misse	d: -
Tom Cochran (1994)	1	2-2	1.000	30	0
		Made	: 30, 30;	Misse	ed: -
Tony Ruffa (1938)	1	1-1	1.000	24	0
		M	lade: 24;	Misse	ed: -
William Holmquist (2017)	1	1-1	1.000	24	0
		M	lade: 24;	Misse	ed: -

DUKE FOOTBALL 2023 MEDIA GUIDE

PATs			
Name (Years)	G	PAT-A	Pct.
Ross Martin (2012-13-14-15)	4	17-18	.944
Collin Wareham (2018)	1	8-8	1.000
Jim Nelson (1954)	1	4-5	.800
Wray Carlton (1957)	1	3-3	1.000
Randy Gardner (1989)	1	3-3	1.000
Harold Raether (1944)	1	3-4	.750
William Holmquist (2017)	1	3-4	.750
Todd Pelino (2022)	1	3-3	1.000
Tom Cochran (1994)	1	2-2	1.000
Art Browning (1960)	1	1-1	1.000
Bob Gantt (1941)	1	1-1	1.000
Tommy Prothro (1941)	1	1-1	1.000

P	u	n	t	i	n	O

Name (Years)	G	No.	Yds	Avg.	Lg	120
Eric Tipton (1938)	1	15	595	39.67	54	2
Will Monday (2012-13-14-15)	4	9	398	44.22	79	3
Steve Lach (1941)	1	8	371	46.38	60	2
Randy Clark (1960)	1	8	293	36.63	48	1
Randy Gardner (1989)	1	5	182	36.40	43	0
William Holmquist (2017)	1	5	177	35.40	48	2
John Krueger (1994)	1	4	170	42.50	53	1
Porter Wilson (2022)	1	4	171	42.75	57	3
Jerry Barger (1954)	1	3	42	14.00	44	0
Andy Cottingham (1957)	1	3	122	40.67	48	0
George Dutrow (1957)	1	3	92	30.67	35	0
Tom Davis (1944)	2	2	88	44.00	48	0
Worth Lutz (1954)	1	2	71	35.50	44	2
Pryor Millner (1957)	1	2	60	30.00	35	0
Gordon Carver (1944)	1	2	48	24.00	28	0
Austin Parker (2018)	1	2	83	41.50	43	1
Wes McAfee (1938)	1	1	24	24.00	24	0
Jackson Hubbard (2018)	1	1	39	39.00	39	0
·						

Kickoffs

Name (Years)	G	No.	Yds	Avg.	TB	0B
Ross Martin (2012-13-14-15)	4	14	869	62.07	4	0
Jack Willoughby (2014-15)	2	13	833	64.08	6	1
Jack Driggers (2017)	1	7	432	61.71	0	0
Charlie Ham	1	6	357	59.50	3	0
Tom Cochran (1994)	1	5	282	56.40	0	0
Jim Nelson (1954)	1	4	219	54.75	0	0
Bob Gantt (1941)	1	3	205	68.33	0	0
Lee Spears (1944)	1	3	144	48.00	0	1
Randy Gardner (1989)	1	3	149	49.67	0	0
Wray Carlton (1957)	1	2	92	46.00	0	0
Art Browning (1960)	1	2	105	52.50	0	0
Anthony Ruffa (1938)	1	1	55	55.00	0	0
John Krisza (1944)	1	1	45	45.00	0	1
W.D. Fesperman (1954)	1	1	40	40.00	0	0
Art Eberdt (1957)	1	1	46	46.00	0	0

Scoring

Name (Years)	G	TD	PAT ¹	PAT ²	FG	P
Ross Martin (2012-13-14-15)	4	0	17-18	0-0	8-10	41
Shaun Wilson (2014-15-17)	3	4	0-0	0-0	0-0	24
T.J. Rahming (2015-17-18)	3	3	0-0	0-0	0-0	18
George Clark (1944)	1	2	0-0	0-0	0-0	12
Tom Davis (1941-44)	2	2	0-0	0-0	0-0	12
Hal McElhaney (1957)	1	2	0-0	0-0	0-0	12
Dave Colonna (1989)	1	2	0-0	0-0	0-0	12
Robert Baldwin (1994)	1	2	0-0	0-0	0-0	12
Brandon Connette (2012-13)	2	2	0-0	0-0	0-0	12
Jamison Crowder (2012-13-14)	3	2	0-0	0-0	0-0	12
David Reeves (2012-13-14)	3	2	0-0	0-0	0-0	12
Josh Snead (2012-13-14)	3	2	0-0	0-0	0-0	12
Thomas Sirk (2014-15)	2	2	0-0	0-0	0-0	12
Brittain Brown (2017-18)	2	2	0-0	0-0	0-0	12
Daniel Jones (2017-18)	2	2	0-0	0-1	0-0	12
Riley Leonard (2022)	1	2	0-0	0-0	0-0	12
Todd Pelino (2022)	1	0	3-3	0-0	3-3	12
Tom Cochran (1994)	1	0	2-2	0-0	2-2	8
Issac Blakeney (2012-13-14)	3	1	0-0	1-1	0-0	8
Steve Lach (1941)	1	1	0-0	0-0	0-0	6
Winston Siegfried (1941)	1	1	0-0	0-0	0-0	6
Sam Eberdt (1954)	1	1	0-0	0-0	0-0	6

Jerry Kocourek (1954)	1	1	0-0	0-0	0-0	6
Nick McKeithan (1954)	1	1	0-0	0-0	0-0	6
Bob Pascal (1954)	1	1	0-0	0-0	0-0	6
Sonny Sorrell (1954)	1	1	0-0	0-0	0-0	6
George Dutrow (1957)	1	1	0-0	0-0	0-0	6
Tee Moorman (1960)	1	1	0-0	0-0	0-0	6
Bud Zuberer (1989)	1	1	0-0	0-0	0-0	6
Tony Foster (2012)	1	1	0-0	0-0	0-0	6
Conner Vernon (2012)	1	1	0-0	0-0	0-0	6
Anthony Boone (2012-13-14)	1	1	0-0	0-0	0-0	6
Shaquille Powell (2012-13-14-15)	1	1	0-0	0-0	0-0	6
Johnell Barnes (2013-14)	2	1	0-0	0-0	0-0	6
Braxton Deaver (2013-15)	2	1	0-0	0-0	0-0	6
Chris Taylor (2015-17-18)	3	1	0-0	0-0	0-0	6
William Holmquist (2017)	1	0	3-4	0-0	1-1	6
Quentin Harris (2017-18)	2	1	0-0	0-0	0-0	6
Davis Koppenhaver (2017-18)	2	1	0-0	0-0	0-0	6
Jake Bobo (2018)	1	1	0-0	0-0	0-0	6
Jaquez Moore (2022)	1	1	0-0	0-0	0-0	6
Jim Nelson (1954)	1	0	4-5	0-0	0-0	4
Tony Ruffa (1938)	1	0	0-0	0-0	1-1	3
Harold Raether (1944)	1	0	3-4	0-0	0-0	3
Wray Carlton (1954)	1	0	3-3	0-0	0-0	3 3 3
Randy Gardner (1989)	1	0	3-3	0-0	0-0	3
Bob Gantt (1941)	1	0	1-1	0-0	0-0	1
Tommy Prothro (1941)	1	0	1-1	0-0	0-0	_1
Art Browning (1960)	1	0	1-1	0-0	0-0	1
Sean Renfree (2012)						

TD Responsibility

I D INCOPOLICIBILITY				
Name (Years)	G	Rush	Pass	Total
Daniel Jones (2017-18)	2	2	7	9
Anthony Boone (2012-13-14)	3	1	5	6
Dave Brown (1989)	1	0	3	3
Brandon Connette (2012-13)	2	2	1	3 3 2 2 2 2 2 2 2 2 2 2 2 2 2 2 2 2 2 2
Thomas Sirk (2014-15)	2	2	1	3
Tom Davis (1941-44)	2	2	0	2
George Clark (1944)	1	2	0	2
Jerry Barger (1954)	1	0	2	2
Hal McElhaney (1957)	1	2	0	2
Robert Baldwin (1994)	1	2	0	2
David Reeves (2012-13-14)	3	0	2	2
Shaun Wilson (2014-15-17)	3	2	0	2
Brittain Brown (2017-18)	2	2	0	2
Riley Leonard (2022)	1	2	0	2
Steve Lach (1941)	1	1	0	1
Winston Siegfried (1941)	1	1	0	1
Sam Eberdt (1954)	1	1	0	1
Nick McKeithan (1954)	1	1	0	1
Bob Pascal (1954)	1	1	0	1
George Dutrow (1957)	1	1	0	1
Don Altman (1960)	1	0	1	1
Sean Renfree (2012)	1	0	1	1
Jamison Crowder (2012-13-14)	3	0	1	1
Josh Snead (2012-13-14)	3	1	0	1
Quentin Harris (2017-18)	1	1	0	1
Jaquez Moore (2022)	1	1	0	1

BOWL GAME LONG PLAYS

Pas	SS	
1.	85 ^{TD}	Daniel Jones to T.J. Rahming
2.	62	vs. Temple, WOI, 2018 Daniel Jones to T.J. Rahming
۷.	02	vs. Temple, WOI, 2018
3.	59 ^{TD}	Anthony Boone to Jamison Crowder
J.	3)	vs. Texas A&M, CFA, 2013
4.	46	Dave Brown to Clarkston Hines
٦.	-10	vs. Texas Tech, AA, 1989
5.	43	Anthony Boone to Jamison Crowder
		vs. Arizona State, HSun, 2014
6.	39	Sean Renfree to Desmond Scott
		vs. Cincinnati, Belk, 2012
7.	38	Robert Rute to Bob Gantt
		vs. Oregon State, Rose, 1941
8.	37	Anthony Boone to Braxton Deaver
		vs. Texas A&M, CFA, 2013
9.	34 ^{TD}	Daniel Jones to Chris Taylor
_		vs. Temple, WOI, 2018
10.	33	Anthony Boone to Johnell Barnes
	2270	vs. Texas A&M, CFA, 2013
	33 ^{TD}	Daniel Jones to T.J. Rahming
12.	32	vs. No. Illinois, QL, 2017 Anthony Boone to Braxton Deaver
12.	32	vs. Texas A&M, CFA, 2013
	32	Anthony Boone to Shaquille Powell
	JL	vs. Arizona State, HSun, 2014
	32	Riley Leonard to Jaquez Moore
	JL	vs. UCF, Military, 2022
15.	30 ^{TD}	Dave Brown to Bud Zuberer
		vs. Texas Tech, AA, 1989
	30	Spence Fischer to Jon Jensen
		vs. Wisconsin, HOF, 1994
	30	Will Monday to Johnell Barnes
		vs. Arizona State, HSun, 2014
18.	29	Daniel Jones to Johnathan Lloyd
		vs. Temple, WOI, 2018
19.	28	Dave Brown to Clarkston Hines
_		vs. Texas Tech, AA, 1989
20.	27	Spence Fischer to Bill Khayat
	26	vs. Wisconsin, HOF, 1994
21.	26	Spence Fischer to John Farquhar
	26	vs. Wisconsin, HOF, 1994
	26	Anthony Boone to Braxton Deaver vs. Texas A&M, CFA, 2013
	26	Daniel Jones to T.J. Rahming
	20	vs. Temple, WOI, 2018
24.	25	Dave Brown to Walter Jones
_ 7.		vs. Texas Tech, AA, 1989
	25 ^{TD}	Dave Brown to Dave Colonna
	-	vs. Texas Tech, AA, 1989
	25	Anthony Boone to Jamison Crowder
		vs. Texas A&M, CFA, 2013
27.	22	Riley Leonard to Jalon Calhoun
		vs. UCF, Military, 2022

Ru	sh	
1.	85 ^{TD}	Shaun Wilson vs. Indiana, NEP, 2015
2.	73 ^{TD}	Thomas Sirk vs. Indiana, NEP, 2015
3.	52	George Clark vs. Alabama, Sugar, 1944
4.	41	Juwan Thompson vs. Texas A&M, CFA, 2013
5.	39	Steve Lach vs. Oregon State, Rose, 1941
6.	37	Jaylen Coleman vs. UCF, Military, 2022
7.	32	Jela Duncan vs. Indiana, NEP, 2015
8.	31	Shaun Wilson vs. No. Illinois, QL, 2017
9.	29	Tom Davis vs. Oregon State, Rose, 1941
	29	Bob Pascal vs. Nebraska, Orange, 1954
<u>11.</u>	27	Billy Ray vs. Texas Tech, AA, 1989
12.	26	Cliff Lewis vs. Alabama, Sugar, 1944
13.	25	Steve Lach vs. Oregon State, Rose, 1941
	25 ^{TD}	Josh Snead vs. Texas A&M, CFA, 2013
<u>15.</u>	23	Josh Snead vs. Texas A&M, CFA, 2013
16.	22	Steve Lach vs. Oregon State, Rose, 1941
	22	Steve Lach vs. Oregon State, Rose, 1941
	22	George Dutrow vs. Oklahoma, Orange, 1957
	22	Josh Snead vs. Cincinnati, Belk, 2012
20.	21	Tom Davis vs. Alabama, Sugar, 1944
21.	20 ^{TD}	George Clark vs. Alabama, Sugar, 1944
	20	Wray Carlton vs. Oklahoma, Orange, 1957
	20	Randy Cuthbert vs. Texas Tech, AA, 1989
24.	19	Wes McAfee vs. Southern California, Rose, 1938
	19	Leo Long vs. Oregon State, Rose, 1941
	19	Jim LaRue vs. Alabama, Sugar, 1944
	19	Gunnar Holmberg vs. Temple, WOI, 2018
28.	18	Robert Baldwin vs. Wisconsin, HOF, 1994
	18	Jela Duncan vs. Indiana, NEP, 2015
30.	17	Eric Tipton vs. Southern California, Rose, 1938
	17	Bryant Aldridge vs. Nebraska, Orange, 1954
_	17	George Dutrow vs. Oklahoma, Orange, 1957
33.	16	Gordon Carver vs. Alabama, Sugar, 1944
	16	Bob Pascal vs. Nebraska, Orange, 1954
	16	Spence Fischer vs. Wisconsin, HOF, 1994
	16	Anthony Boone vs. Texas A&M, CFA, 2013
	16	Thomas Sirk vs. Indiana, NEP, 2015
	16	Daniel Jones vs. No. Illinois, QL, 2017
	16	Daniel Jones vs. No. Illinois, QL, 2017
40.		Eric Tipton vs. Southern California, Rose, 1938
	15	Bob Pascal vs. Nebraska, Orange, 1954
_	15	Wray Carlton vs. Oklahoma, Orange, 1957
v:-	leaff !	Defuse
		Return
1	98™ 2E	Shaun Wilson vs. Indiana, NEP, 2015
2.	35	DeVon Edwards vs. Arizona State, HS, 2014

١.	70	Silduli Wilsoli VS. Iliulalia, NEF, 2013
2.	35	DeVon Edwards vs. Arizona State, HS, 2014
3.	29	Deon Jackson vs. Temple, WOI, 2018
4.	26	Tom Davis vs. Oregon State, Rose, 1941
	26	Tom Davis vs. Alabama, Sugar, 1944
	26	Desmond Scott vs. Cincinnati, Belk, 2012
7.	23	Terry Moore vs. UCF. Military, 2022

Punt Return

1.	68 ^{TD}	Jamison Crowder vs. Arizona State, HS, 2014
2.	28	George McAfee vs. Southern California, Rose, 1938
3.	26 ^{TD*}	Tony Foster vs. Cincinnati, Belk, 2012
4.	19	Jamison Crowder vs. Cincinnati, Belk, 2012
5.	18	Cliff Lewis vs. Alabama, Sugar, 1944
6.	17	Bob Fessko vs. Oklahoma, Orange, 1957
	17	Ryan Smith vs. Indiana, NEP, 2015
8.	15	Robert Rute vs. Oregon State, Rose, 1941
	15*	Josh Snead vs. Texas A&M, CFA, 2013

^{*}Blocked punt

Interception Return

1.	25	Dan Hill vs. Southern California, Rose, 1938
	25	Nick McKeithan vs. Nebraska, Orange, 1954
3.	17	George Bokinsky vs. Oregon State, Rose, 1941
4.	12	Hal McElhaney vs. Oklahoma, Orange, 1957
5.	11	Butch Allie vs. Arkansas, Cotton, 1960
6.	8	Brandon Feamster vs. Temple, WOI, 2018
7.	3	Bryant Aldridge vs. Nebraska, Orange, 1954
8.	2	Billy Granville vs. Wisconsin, HOF, 1994
	2	Dwayne Norman vs. Indiana, NEP, 2015
10.	0	Mike Karmazin vs. Oregon State, Rose, 1941
	0	Robert Brodhead vs. Oklahoma, Orange, 1957
	0	Chandler Rivers vs. UCF, Military, 2022

Fumble Return

1. 3 Mike Stallmeyer vs. Wisconsin, HOF, 1994

Field Goal

LIG	rielu doai				
1.	52	Ross Martin vs. Cincinnati, Belk, 2012			
	52	Ross Martin vs. Indiana, NEP, 2015			
3.	48	Todd Pelino vs. UCF, Military, 2022			
4.	40	Ross Martin vs. Arizona State, HSun, 2014			
5.	38	Todd Pelino vs. UCF, Military, 2022			
6.	36	Ross Martin vs. Indiana, NEP, 2015			
7.	34	Ross Martin vs. Indiana, NEP, 2015			
8.	33	Ross Martin vs. Cincinnati, Belk, 2012			
9.	30	Tom Cochran vs. Wisconsin, HOF, 1994			
	30	Tom Cochran vs. Wisconsin, HOF, 1994			
11.	24	Tony Ruffa vs. Southern California, Rose, 1938			
	24	William Holmquist vs. No. Illinois, QL, 2017			
13.	22	Todd Pelino vs. UCF, Military, 2022			
14.	20	Ross Martin vs. Texas A&M, CFA, 2013			
15.	18	Ross Martin vs. Texas A&M, CFA, 2013			

Punt				
1.	79	Will Monday vs. Cincinnati, Belk, 2012		
2.	60	Steve Lach vs. Oregon State, Rose, 1941		
3.	57	Porter Wilson vs. UCF, Military, 2022		
4.	54	Eric Tipton vs. Southern California, Rose, 1938		
	54	Steve Lach vs. Oregon State, Rose, 1941		
6.	53	John Krueger vs. Wisconsin, HOF, 1994		
7.	51	Will Monday vs. Indiana, NEP, 2015		
8.	50	Steve Lach vs. Oregon State, Rose, 1941		
	50	Will Monday vs. Arizona State, HSun, 2014		

2023 MEDIA GUIDE DUKE FOOTBALL

LONG PLAYS

_		, , <u> </u>
Rus	h	
1.	85™	Charlie Smith vs. Virginia Tech, 1951
	85 [™]	Shaun Wilson vs. Indiana, 2015
3.	83 ^{TD}	Joel Arrington vs. Georgia Tech, 1959
	83	Ernie Jackson vs. Navy, 1971
	83 ^{TD}	Justin Boyle vs. The Citadel, 2004
6.	82 ^{TD}	Billy Cox vs. Maryland, 1948
7.	81 ^{TD}	Ronnie Drummer vs. Miami, 2005
8.	80 ^{TD}	Moffat Storer vs. Colgate, 1940
	80 ^{TD}	Buddy Luper vs. North Carolina, 1943
	80 ^{TD}	Bernie Blaney vs. Tennessee, 1955
11.	79™	Jasper Davis vs. Georgia Tech, 1940
12.	78™	Jack Alexander vs. North Carolina, 1935
	78™	Billy Cox vs. North Carolina, 1949
	78™	Re'quan Boyette vs. Florida State, 2005
15.	77	Parker Boehme vs. Pittsburgh, 2015
16.	76	Leroy Gallman vs. Virginia, 1991
17.	75 ^{TD}	Herbert Field vs. Virginia Tech, 1951
	75 ^{TD}	Deon Jackson vs. Miami, 2018
19.	74 ^{TD}	Riley Leonard vs. North Carolina, 2022
20.	73 ^{TD}	Buddy Mulligan vs. Richmond, 1946
	73	Red Smith vs. Army West Point, 1953
	73 ^{TD}	Bill Thompson vs. Georgia Tech, 1970
	73 ^{TD}	Thomas Sirk vs. Indiana, 2015
24.	72 ^{TD}	Gordon Carver vs. Virginia, 1943
25.	70 ^{TD}	George Clark vs. Georgia Tech, 1944
	70 ^{TD}	Mark Leggett vs. Clemson, 1960
	70	Jordan Waters vs. Charlotte, 2020
28.	69™	George Clark vs. Wake Forest, 1945
	69™	Mark Johnson vs. Maryland, 1972
	69™	Chris Douglas vs. North Carolina, 2000
	69™	Senterrio Landrum vs. Navy, 2002
	69™	Shaun Wilson vs. Kansas, 2014
_		
Pas	-	
1.	99™	Sean Renfree to Jamison Crowder
	0 = TD	vs. Miami, 2012
2.	97 [™]	Dave Brown to Clarkston Hines
_	27.00	vs. Wake Forest, 1989
3.	89™	Thomas Sirk to Shaun Wilson
_		vs. N.C. Central, 2015
4.	88 ^{TD}	Ben Bennett to Chris Castor
		vs. Tennessee, 1982

_		
Pas	-	
1.	99™	Sean Renfree to Jamison Crowder
		vs. Miami, 2012
2.	97 ™	Dave Brown to Clarkston Hines
		vs. Wake Forest, 1989
3.	89™	Thomas Sirk to Shaun Wilson
		vs. N.C. Central, 2015
4.	88 ^{TD}	Ben Bennett to Chris Castor
		vs. Tennessee, 1982
	88 ^{TD}	Bobby Campbell to Scottie Montgomery
		vs. Vanderbilt, 1998
6.	85™	Daniel Jones to T.J. Rahming
		vs. Temple, 2018
7.	81 ™	Leo Hart to Wes Chesson
		vs. Wake Forest, 1968
	81	Riley Leonard to Eli Pancol
		vs. Northwestern, 2022
9.	80 ^{TD}	Craig Browning to Cedric Jones
		vs. Wake Forest, 1979
	80 ^{TD}	Spence Fischer to Jon Jensen
		vs. North Carolina, 1993
	80 ^{TD}	Gunnar Holmberg to Jalon Calhoun
		vs. North Carolina, 2021
12.	78™	D. Bryant to Chris Douglas
		vs. Florida State, 2001
13.	77 ^{TD}	Walt Rappold to Jay Wilkinson
		vs. Navy, 1961
	77 ^{TD}	Sean Renfree to Jamison Crowder
		01 0040

vs. Clemson, 2012

Kickoff Return

1	105™	Ace Parker vs. North Carolina, 1936
2.	100 ^{TD}	Greg Boone vs. Tennessee, 1982
	100 ^{TD}	Leroy Gallman vs. Tennessee, 1993
	100 ^{TD}	Ronnie Drummer vs. East Carolina, 2005
	100 ^{TD}	DeVon Edwards vs. N.C. State, 2013
	100 ^{TD}	DeVon Edwards vs. Georgia Tech, 2015
7.	99 ^{TD}	Scottie Montgomery vs. Wake Forest, 1999
	99 ^{TD}	DeVon Edwards vs. North Carolina, 2013
	99 ^{TD}	DeVon Edwards vs. Pittsburgh, 2014
10.	98™	Shaun Wilson vs. Indiana, 2015
	98™	Damond Philyaw-Johnson vs. Wake Forest, 2019
12.	97™	Bernie Blaney vs. Pittsburgh, 1956
	97™	Cedric Jones vs. Wake Forest, 1979
	97 ^{TD}	Randy Jones vs. Wake Forest, 1990
	97 ^{TD}	Damond Philyaw-Johnson vs. Wake Forest, 2019
16.	96™	Quinton McCracken vs. Clemson, 1988
	96™	Shaun Wilson vs. Notre Dame, 2016
18.	95™	Harwood Smith vs. Wake Forest, 1935
	95™	DeVon Edwards vs. Tulane, 2015
20.	94 ^{TD}	Troy Slade vs. North Carolina, 1973
	94 ^{TD}	Chris Davis vs. Maryland, 2004
	94 ^{TD}	Jabari Marshall vs. Connecticut, 2007
	94 ^{TD}	DeVon Edwards vs. Virginia, 2015
	94 ^{TD}	Jaylen Stinson vs. Miami, 2021

Punt Return

1.	95™	George Clark vs. Wake Forest, 1944
2.	92 ^{TD}	George McAfee vs. Wash. & Lee, 1937
3.	85™	Troy Slade vs. Tulane, 1973
4.	84 ^{TD}	Ronnie Hamilton vs. Florida State, 2000
5.	82 ^{TD}	Jay Wilkinson vs. N.C. State, 1961
	82 ^{TD}	Ernie Jackson vs. Pittsburgh, 1969
	82 ^{TD}	Jamison Crowder vs. Pittsburgh, 2013
8.	81 ^{TD}	Sahmir Hagans vs. Georgia Tech, 2022
9.	76™	John Gutekunst vs. Maryland, 1963
	76™	Jamison Crowder vs. N.C. Central, 2013
11.	75 ^{TD}	Dave Lerps vs. N.C. State, 1953

Interception Return

1.	90 [™]	Jack Alexander vs. North Carolina, 1935
2.	88 ^{TD}	Gordon Carver vs. Bogue Field, 1945
3.	87 ^{TD}	Dennis Tabron vs. Clemson, 1980
4.	85 [™]	Bill Duncan vs. George Washington, 1948
	85 [™]	John Talley vs. Maryland, 2004
6.	84 ^{TD}	Sean Thomas vs. East Carolina, 1992
7.	83 ^{TD}	John Gutekunst vs. N.C. State, 1964
8.	76™	Lee Butler vs. Stanford, 2011
9.	72 ^{TD}	Fred Crawford vs. Tennessee, 1932
10.	68™	Carl McGee vs. Army West Point, 1975

Fumble Return

1.	95™	August Campbell vs. Boston College, 2010
2.	78 ^{TD}	Ed Rushton vs. Pittsburgh, 1956

Blocked Field Goal Return

1.	75 ^{TD}	Ross Cockrell vs. FIU, 2012
2.	70 ^{TD}	Kenneth Stanford vs. North Carolina, 2004

Defensive PAT Return

1.	100	Lamar Grant vs. Maryland, 1996 (INT)
2.	98	Kyler Brown vs. N.C. Central, 2012 (INT)
3.	60	Tawambi Settles vs. Florida St, 1995 (BLK PAT)

Field Goal

I ICI	u ovai	
1.	57	Vince Fusco vs. Clemson, 1976
1. 2. 3.	56	Brent Garber vs. East Carolina, 2002
3.	55	Doug Peterson vs. North Carolina, 1987
	55	Joe Surgan vs. North Carolina, 2008
5.	54	Sims Lenhardt vs. Vanderbilt, 1998
	54	Brent Garber vs. Tennessee, 2003
7.	53	Sims Lenhardt vs. Vanderbilt, 1998
	53	Matt Brooks vs. Clemson, 2004
	53	Ross Martin vs. Virginia Tech, 2013
	53	Ross Martin vs. Boston College, 2015
11.	52	Brent Garber vs. N.C. State, 2002
	52	Joe Surgan vs. Navy, 2008
	52	Will Snyderwine vs. Georgia Tech, 2010
	52	Ross Martin vs. Cincinnati, 2012
	52	Ross Martin vs. Indiana, 2015
16.	51	David Wright vs. N.C. State, 1970
	51	Sims Lenhardt vs. Florida State, 1998
	51	Matt Brooks vs. North Carolina, 2004
	51	Will Snyderwine vs. Wake Forest, 2009
	51	Ross Martin vs. Virginia Tech, 2013
	51	Ross Martin vs. Pittsburgh, 2015
	51	Ross Martin vs. Wake Forest, 2015
	51	AJ Reed vs. Syracuse, 2019
24.	50	Sims Lenhardt vs. Navy, 1997
	50	Sims Lenhardt vs. Georgia Tech, 1998
	50	Sims Lenhardt vs. N.C. State, 1999
	50	Brent Garber vs. Navy, 2002
	50	Ross Martin vs. Georgia Tech, 2012
	50	AJ Reed vs. North Carolina A&T, 2019
	50	Charlie Ham vs. Northwestern, 2021

Punt

1.	81	Billy Cox vs. Navy, 1949
2.	80	Brian Morton vs. Clemson, 1999
3.	79	Tom Davis vs. N.C. Pre-Flight, 1943
	79	Will Monday vs. Cincinnati, 2012
5.	76	Harry Rossiter vs. Tennessee, 1932
6.	75	Ace Parker vs. Georgia Tech, 1934
7.	74	Spence Fischer vs. Georgia Tech, 1994
8.	73	Rodney Stewart vs. North Carolina, 1965
	73	Ricky Brummitt vs. Georgia Tech, 1978
10.	72	Eric Tipton vs. North Carolina, 1938
	72	Worth Lutz vs. Wake Forest, 1947
	72	Will Monday vs. Georgia Tech, 2013
	72	Austin Parker vs. Syracuse, 2019



Overall Record: 5-3-2 SC: 3-3-1 (8th)

Head Coach: Wallace Wade

Assistant Coaches: Eddie Cameron (Backfield), Dumpy Hagler (Line), Carl Voyles (End)
Starting Lineup: E Fred Crawford, E Don Hyatt, T James Harton, T W.J. Bryan, G Carl Schock, G Bert Friedman, C Emery Atkins, B Arthur Ershler, B Kidd Brewer, B Lowell Mason

Captain: Kidd Brewer | Team MVP: -

All-SC: -

All-America: - | Academic All-America: -

Miscellaneous Awards: -

S 26	South Carolina	Α	L	0-7	-	1st game for HC Wallace Wade; SCAR RB Clary GW 24-yard rush TD
0 3	VMI	Н	W	13-0	-	Brewer 13-81 rushing & 2 TDs; Brownlee 14-97 rushing; Halftime: Duke, 6-0
0 10	Villanova	Н	W	18-0	-	Brewer 20-80 rushing & 2 TDs; Punts: Duke 13, VILL 12; Fumbles lost: Duke 3, VILL 5
0 17	Davidson	Α	T	0-0	-	Brewer 41 rushing yards; Brownlee 39 rushing yards; DAV FB McQueen 42 rushing yards; TOs: Duke 4, DAV 2
0 23	Wake Forest	Н	W	28-0	-	Brewer 31-186 rushing & 4 TDs; Laney 16-49 rushing; WF 86 total yards; Duke defense 4 INTs; 1st downs: Duke 17, WF 7
0 31	Tennessee	Α	L	2-25	-	TENN HB McEver 18-66 rushing & 1 TD; Laney 9-41 rushing; Total offense: Duke 123, TENN 337
N 7	Kentucky	Α	W	7-0	-	Harton 25-yard INT return for TD; Laney 14-522 punting; Total offense: Duke 60, KENT 257; 1st downs: Duke 3, KENT 12; Duke defense 4 INTs
N 14	N.C. State	Н	L	0-14	-	NCS QB McQuage 6-70 rushing & 1 TD + 2 PATs; Laney 11-65 rushing; Halftime: NCS, 14-0
N 21	North Carolina	Н	T	0-0	-	Brewer 22-41 rushing; UNC HB Phipps 10-58 rushing; Sink INT ends UNC drive at Duke 16 (4th); 1st downs: Duke 7, UNC 7
N 28	Washington & Lee	Α	W	6-0	-	Mason 88-yard KOR for TD to open 3rd quarter; TOs: Duke 4, W&L 3; W&L P F.R. Bailey 15-546 punting

1	st	2nd	3rd	4th	<u> 0T</u>	Total
Duke	-	-	-	-	-	74
Opponents	-	-	-	-	-	46
TEAM STATISTI	cs			Duke	Opp	onents
SCORING				74		46
Points Per Ga	me			7.4		4.6
FIRST DOWNS				_		_
Rushing				_		_
Passing				_		_
Penalty				_		
RUSHING YARD	AGE			-		_
Yards gained		na		_		_
Yards lost rus				_		_
Rushing Atten				_		_
Average Per R				_		_
Average Per G				_		
TDs Rushing				9		_
PASSING YARD	AGE					_
Comp-Att-Int				_		_
Average Per P	226					
Average Per C						_
Average Per G				_		
TDs Passing	, unit					
TOTAL OFFENS	F			-		
Total Plays	_			_		_
Average Per	Plav			-		_
Average Per				_		-
KICK RETURNS: \$						
PUNT RETURNS:						
INT RETURNS: #-						
KICK RETURN AV						
PUNT RETURN A						_
INT RETURN AVE						
FUMBLES-LOST	INAUL					
PENALTIES-Yards						
Average Per G						
PUNTS-Yards	anic					
Average Per P	lunt					
Net punt aver						
KICKOFFS-Yards	aye					
Average Per K	ick					
Net kick avera						
TIME OF POSSESS		Camo				
3RD-DOWN Conv						
3rd-Down Conv		113				
		20				
4TH-DOWN Conve		15				
4th-Down Pct SACKS BY-Yards						
	יחפרי	`				
TOUCHDOWNS SO				11		6
FIELD GOALS-ATT	EMP1	12				
ON-SIDE KICKS						
RED-ZONE SCORE						
RED-ZONE TOUCH	IDOW	NS		_		-
PAT-ATTEMPTS				_		_

RUSHING									
Player	G	Att	Gain		Net	Avg		Lg	Avg/G
K. Brewer		154	_	_	568	3.7	8	_	
N. Laney		66			274	4.2	0		
J. Brownlee		53				3.9	1	_	
L. Mason	_	64	_		201	3.1			
K. Abbott	_	27	-	_	105	3.9	0	-	
H. Hendrickson	_	16	-	-	58	3.6	0	-	
W. Belue	_	9	_	-	18		0	_	
J. Sink	-	4	-	-	14	3.5	0	-	_
N. James		1			4	4.0	0	-	
PASSING Player	G	Effi	c	C-A-I	Pc	t Yo	ls TD	La	Avg/G
-			•	•				9	
RECEIVING Player	c	No.	v	/de	Δνα	TD		l a	Avg/G
Player -		NO.		us	Avy	עו		Ly	AV9/G
SCORING					_	_	_	_	
Player	TD	FG	Kick			Pas	s D	xp S	af Pts
K. Brewer	8	-	3	-	-		-	-	- 51
J. Brownlee	1	-	-	-	-		-	-	- 6
J. Harton	1	-	-	_	-		-	-	- 6
L. Mason	1	-	-	-	-		-	-	- 6
J. Mullen	0	-	1	-	-		-	-	- 1
PUNTING									
	No	Vrls	Δνα		TR	FC	120	50	+ Bik
i idyei	140.	ius	Avy	, Ly	- 10		120		· DIK
KICKOFF RETUI Player L. Mason	RNS No.		Yds -		Avg –		TD		Lg –
PUNT RETURNS									
Player -	No.		Yds		Avg		TD		Lg
INTERCEPTION	S								
Player	No.		Yds		Avg		TD		Lg
J. Harton	_		-		-		1		
FIELD GOALS Player F	см-а	Pct	1-10	20-29	30-30	240-4	19 5	0+	In Rik
ridyei F	om*A	rct	1-19	20-29	30-35	40-4	., 3	UŦ	Ly DIK
TOTAL OFFENS	-	FDC							
TOTAL OFFENS Player			ys	Rush	P	ass	To	tal	Avg/G
ALL PURPOSE	/ARDA	GE LE4	DERS						
				c PI	S R	OR	IR ·	Total	Avg/G
- 14701		nusii	ne	. r		v II	···	.0.01	Avg/0
TACKLE LEADE	RS								
Player		UA	A	Tot	TFL	/Yds	Saci	cs/Yd	s PBU
								.,	
CAUSED FUMBI	LES								
-									
FUMBLE RECOV	ERIES								
-									

DUKE FOOTBALL 2023 MEDIA GUIDE

Overall Record: 7-3 SC: 5-3 (9th)

Head Coach: Wallace Wade

Assistant Coaches: Eddie Cameron (Backfield), Dumpy Hagler (Line), Carl Voyles (End)

Starting Lineup: E Earle Wentz or Harry Rossiter, E Tom Rogers, T Nick Porreca, T Roy Phipps or Fred Crawford, G Jack Dunlap, G Carl Schock or Howard Andrews, C E.B. Dunlap, QB Lowell Mason, HB Kenneth Abbott, HB Nick Laney, FB Arthur Ershler

All-SC: -

All-America: Fred Crawford² | Academic All-America: -

Miscellaneous Awards: -

S 24	Davidson	Н	W	13-0	-	Mason 15-68 rushing & 1 TD; Cox 7-36 rushing & 1 TD; Punting: Duke 14-540, DAV 20-642; Passing: Duke 0-1, DAV 0-2
01	VMI	Α	W	44-0	-	Laney 2 rushing TDs; Halftime: Duke, 19-0
0 8	Auburn	Α	L	7-18	_	AUB HB Kimbrell 3 TDs; AUB converts 2 Duke fumbles into TDs in first 10 minutes; Cox 24-67 rushing; Laney DNP (injury)
0 15	Maryland	Н	W	34-0	-	Laney 15-80 rushing; Cox 20-76 rushing & 2 TDs; Rushing yards: Duke 244, MD -15; Crawford 1 FR; Halftime: Duke, 7-0
0 21	Wake Forest	Н	W	9-0	-	Laney 60-yard TD rush (1st); WF HB Wall tackled by Crawford in EZ for safety (2nd)
0 29	Tennessee	Α	L	13-16	-	TENN HB Wynn GW FG (4th); TENN HB Feathers 2 TDs; Crawford 72-yard INT return for TD
N 5	Kentucky	Н	W	13-0	-	-
N 12	N.C. State	Α	L	0-6	-	NCS FB Chumiskey 1-yard TD rush (3rd); Duke offense failed to cross midfield; Rushing yards: Duke 54, NCS 133
N 19	North Carolina	Α	W	7-0	-	Laney 2-yard TD rush (1st); Wentz blocked punt; Punts: Duke 14, UNC 14
N 25	Washington & Lee	Н	W	13-0	-	Abbott 2 TDs; 1st downs: Duke 13, W&L 0; Total offense: Duke 271, W&L 37

	<u>st</u>	2nd	3rd	4th	OT_	Total
Duke	-	_	_	-	_	153
Opponents .	-	_	-	-	-	40
TEAM STATISTI	CS			Duke	Орр	onents
SCORING				153		40
Points Per Gar	me			15.3		4.0
FIRST DOWNS				_		_
Rushing				_		_
Passing				-		_
Penalty				_		_
RUSHING YARD	AGE			-		_
Yards gained i	_	na				
Yards lost rus		19				
Rushing Atten						
Average Per R						
Average Per G						
TDs Rushing	anne					
PASSING YARD	AGF					
Comp-Att-Int	JUL					
Average Per P	200					
Average Per C						
Average Per G	anne					
TDs Passing						
TOTAL OFFENSI						
Total Plays	D1					
Average Per						
Average Per				-		-
KICK RETURNS: ‡						_
PUNT RETURNS:						
INT RETURNS: #-						
KICK RETURN AV						
PUNT RETURN AV						
INT RETURN AVE	RAGE			-		
FUMBLES-LOST						
PENALTIES-Yards				-		_
Average Per G	ame			_		_
PUNTS-Yards						
Average Per P	unt			-		_
Net punt aver	age					_
KICKOFFS-Yards				-		
Average Per K	ick			-		-
Net kick avera	ige			-		-
TIME OF POSSESS	SION/	Game		-		_
3RD-DOWN Conve	ersio	15		-		_
3rd-Down Pct				-		_
4TH-DOWN Conve	ersion	15		-		_
4th-Down Pct				-		-
SACKS BY-Yards				-		_
TOUCHDOWNS SC	OREI)		23		5
FIELD GOALS-ATT						
ON-SIDE KICKS				_		
RED-ZONE SCORE	ς					_
RED-ZONE TOUCH		NS.				
PAT-ATTEMPTS		113				

RUSHING										
Player	G	Att	Gain	Loss	Net	Avg	TD	L	g A	vg/G
N. Laney	-	114	-	-	472	4.1	5		_	_
L. Mason	_	116	_	-	304	2.6	4	-	_	-
R. Cox	_	82		_	283	3.5	4	_	_	_
K. Abbott		52			145	2.8	4	_	_	_
J. Brownlee	_	31	_		139	4.5	1		_	
		15			52		0		_	
B.O. Cornelius						3.5			_	
H. Hendrickson		5	_		13	2.6	0	_		
PASSING										
Player	G	Effic		C-A-I	De	. Vd	e TN		a A	un/G
-		LIIIC		<u> </u>			3 10	_	.y .n	19/0
RECEIVING										
Player	G	No.	V	le	Ava	TD		la	Δ.	un/G
- riayei	- 0	NO.		13	Avy	עו		Ly	- A	vy/0
SCORING										
Player	TD	FG	Kick	Rush	Rcv	Pas	s D	Υn	Saf	Pts
	5	-	- Arrest	Rusii	ncv	: 43	_	~h	Jul	30
N. Laney		-						÷	-	
K. Abbott	4		4					_		28
R. Cox	4	-	3					_		27
L. Mason	4						-	-	_	24
J. Brownlee	1	_						_		6
F. Crawford	1	-		-	_			-	_	6
N. James	1	-	_	_	_			-	_	6
E. Tarrall	<u> </u>	_						_		6
E. Wentz	1						_	_		6
H. Rossiter	1							_		6
							_	÷	÷	
B.O. Cornelius	0		3					_		3
A. Ershler	0		3					_		3
PUNTING										
		Yds	Avg	Lg	IR	FC	120) 5	10+	RIK
Player	NO.									DIK
Player –	NO.									Din
_			_							DIK
KICKOFF RETUR	NS									
KICKOFF RETUR			Yds		Avg		TD			Lg
KICKOFF RETUR	NS				Avg		TD			
KICKOFF RETUR Player –	NS				Avg		TD			
KICKOFF RETUR Player - PUNT RETURNS	NS No.		Yds							Lg
KICKOFF RETUR Player - PUNT RETURNS	NS				Avg Avg		TD TD			
KICKOFF RETUR Player - PUNT RETURNS	NS No.		Yds							Lg
KICKOFF RETUR Player - PUNT RETURNS Player -	NS No.		Yds							Lg
KICKOFF RETUR Player – PUNT RETURNS Player – INTERCEPTIONS	No.		Yds Yds		Avg		TD			Lg Lg
- KICKOFF RETUR Player - PUNT RETURNS Player - INTERCEPTIONS Player	NS No.		Yds				TD			Lg
KICKOFF RETUR Player - PUNT RETURNS Player - INTERCEPTIONS	No.		Yds Yds		Avg		TD			Lg Lg
KICKOFF RETUR Player PUNT RETURNS Player INTERCEPTIONS Player F. Crawford	No.		Yds Yds		Avg		TD			Lg Lg
- KICKOFF RETUR Player - PUNT RETURNS Player - INTERCEPTIONS Player	No.		Yds Yds		Avg		TD			Lg Lg
KICKOFF RETUR Player PUNT RETURNS Player INTERCEPTIONS Player F. Crawford	No.		Yds Yds -		Avg Avg	940-4	TD			Lg Lg Lg
KICKOFF RETUR Player PUNT RETURNS Player INTERCEPTIONS Player F. Crawford FIELD GOALS	No.		Yds Yds -		Avg Avg	9 40-4	TD			Lg Lg Lg
KICKOFF RETUR Player PUNT RETURNS Player INTERCEPTIONS Player F. Crawford FIELD GOALS	No.		Yds Yds -		Avg Avg	0 40-4	TD			Lg Lg Lg
KICKOFF RETUR Player PUNT RETURNS Player INTERCEPTIONS Player F. Crawford FIELD GOALS Player F. GOALS	No.	Pct	Yds Yds -		Avg Avg	0 40-4	TD			Lg Lg Lg
KICKOFF RETUR Player PUNT RETURNS Player INTERCEPTIONS Player F. Crawford FIELD GOALS Player FO TOTAL OFFENSE	No.	Pct	Yds Yds - 1-19 2	20-29	Avg - 30-39		TD 1	0+	Lg	Lg Lg - Blk
KICKOFF RETUR Player PUNT RETURNS Player INTERCEPTIONS Player F. Crawford FIELD GOALS Player FG TOTAL OFFENSE	No.	Pct	Yds Yds - 1-19 2	20-29	Avg - 30-39		TD 1	0+	Lg	Lg Lg - Blk
KICKOFF RETUR Player PUNT RETURNS Player INTERCEPTIONS Player F. Crawford FIELD GOALS Player FG TOTAL OFFENSE	No.	Pct	Yds Yds - 1-19 2	20-29	Avg - 30-39		TD 1	0+	Lg	Lg Lg - Blk
KICKOFF RETUR Player PUNT RETURNS Player INTERCEPTIONS Player F. Crawford FIELD GOALS Player TOTAL OFFENSE Player TOTAL OFFENSE	No. No.	Pct PERS Play	Yds	20-29	Avg - 30-39		TD 1	0+	Lg	Lg Lg - Blk
KICKOFF RETUR Player PUNT RETURNS Player INTERCEPTIONS Player E. Crawford FIELD GOALS Player TOTAL OFFENSE Player ALL PURPOSE Y	No. No.	Pct PERS Play	Yds	20-29 Rush	Avg - 30-39	ass	TD 1	0+	Lg A	Lg Lg - Blk
KICKOFF RETUR Player PUNT RETURNS Player INTERCEPTIONS Player E. Crawford FIELD GOALS Player TOTAL OFFENSE Player ALL PURPOSE Y	No. No.	Pct PERS Play	Yds	20-29 Rush	Avg - 30-39	ass	TD 1	0+	Lg A	Lg Lg - Blk
KICKOFF RETUR Player PUNT RETURNS Player INTERCEPTIONS Player E. Crawford FIELD GOALS Player TOTAL OFFENSE Player ALL PURPOSE Y	No. No.	Pct PERS Play	Yds	20-29 Rush	Avg - 30-39	ass	TD 1	0+	Lg A	Lg Lg - Blk
KICKOFF RETUR Player PUNT RETURNS Player INTERCEPTIONS Player F. Crawford FIELD GOALS Player TOTAL OFFENSE Player ALL PURPOSE Y Player	No. No. LEAD G ARDAG	Pct PERS Play	Yds	20-29 Rush	Avg - 30-39	ass	TD 1	0+	Lg A	Lg Lg - Blk
KICKOFF RETUR Player PUNT RETURNS Player INTERCEPTIONS Player F. Crawford FIELD GOALS Player FG TOTAL OFFENSE Player ALL PURPOSE Y Player TACKLE LEADER	No. No. No. ARDAG	Pct PERS Play GGE LEAI Rush	Yds Yds Yds 1-19 2	20-29 Rush	Avg	ass DR	TD 19 5	0+ tal	Lg A	Lg Lg - Blk wg/G
KICKOFF RETUR Player PUNT RETURNS Player INTERCEPTIONS Player F. Crawford FIELD GOALS Player TOTAL OFFENSE Player ALL PURPOSE Y Player	No. No. LEAD G ARDAG	Pct PERS Play GGE LEAI Rush	Yds	20-29 Rush	Avg	ass DR	TD 19 5	0+ tal	Lg A	Lg Lg - Blk wg/G
KICKOFF RETUR Player PUNT RETURNS Player INTERCEPTIONS Player F. Crawford FIELD GOALS Player TOTAL OFFENSE Player ALL PURPOSE Y Player TACKLE LEADER	No. No. No. ARDAG	Pct PERS Play GGE LEAI Rush	Yds Yds Yds 1-19 2	20-29 Rush	Avg	ass DR	TD 19 5	0+ tal	Lg A	Lg Lg - Blk wg/G

CAUSED FUMBLES

Overall Record: 9-1 SC: 4-0 (1st)

Southern Conference Champions

Head Coach: Wallace Wade

Assistant Coaches: Eddie Cameron (Backfield), Dumpy Hagler (Line), Carl Voyles (End), Herschel Caldwell (Freshman), Freddie Sington (Freshman Line), Alex Waite (Freshman Line)

Starting Lineup: E Earle Wentz, E Tom Rogers, T Gus Durner, T Fred Crawford, G Jack Dunlap, G Carl Schock, C E.B. Dunlap, QB Horace Hendrickson, LHB B.O. Cornelius, RHB Harry Rossiter, FB Robert Cox

Captains: Carl Schook | Team MVP: Fred Crawford

All-SC: Fred Crawford, Tom Rogers, Horace Hendrickson, Robert Cox

All-America: Fred Crawford¹ | Academic All-America: -

Miscellaneous Awards: -

S 30	VMI	N ¹	W	37-6	10,000	Cox 3 TD rushes (8, 2 & 1); McAninch 65-yard TD pass from Rossiter; Total offense: Duke 564, VMI 51
0 7	Wake Forest	Н	W	22-0	-	<u>-</u>
0 14	Tennessee	Н	W	10-2	22,000	Cornelius 18-yard FG, 15-yard TD rush & PAT; Cox 15-49 rushing
0 21	Davidson	Α	W	19-7	-	Cox 8-28 rushing & 2 TDs; Cornelius 7-70 rushing
0 28	Kentucky	Α	W	14-7	15,000	Cox GW 1-yard TD rush (1st play of 4th); Cox 2 TD rushes; Duke TO on downs at KENT 1 (3rd)
N 4	Auburn	Н	W	13-7	-	Cox 20-49 rushing & 1 TD; Rogers 2-38 receiving & 1 TD; Punting: Duke 13-518, AUB 13-544
N 11	Maryland	Α	W	38-7	10,000	Ward 3 total TDs (2 rush); Alexander 20-93 rushing & 1 TD; Laney 16-58 rushing + 2 TD passes
N 18	North Carolina	Н	W	21-0	32,000	Cornelius 10-43 rushing; Hendrickson 4-21 rushing & 2 TDs; UNC HB McDonald 15-41 rushing; Duke defense 8 INTs
N 25	N.C. State	Н	W	7-0	10,000	Alexander GW 2-yard TD rush (4th); Alexander 15-47 rushing; E.B. Dunlap INT of HB McQuage ends NCS final drive (4th)
D 2	Georgia Tech	Α	L	0-6	16,000	GT E Davis 7-yard TD rush (2nd); Duke TO on downs ends final drive at GT 27 (4th); GT defense 6 INTs
N¹ Gr	eensboro, N.C.					

	1st	2nd	3rd	4th	OT.	Total
Duke	-	-	-	-	-	181
Opponents	-	-	-	-	-	42
TEAM STATIST	ICS			Duke	Орр	onents
SCORING				181		42
Points Per G	ame			18.1		4.2
FIRST DOWNS				-		-
Rushing				-		-
Passing				-		-
Penalty				-		-
RUSHING YAR	DAGE			-		-
Yards gained		าต		_		_
Yards lost ru		.9		_		_
Rushing Atte				_		_
Average Per						
Average Per						
TDs Rushing	ounic			_		_
PASSING YARD	DAGE					-
Comp-Att-Int						
Average Per						
Average Per						_
Average Per						
	Gaille					
TDs Passing TOTAL OFFENS	20					-
	DE					
Total Plays	Dian					
Average Per						
Average Per						
KICK RETURNS:						
PUNT RETURNS						
INT RETURNS: #						
KICK RETURN A						
PUNT RETURN A						
INT RETURN AVI	ERAGE					
FUMBLES-LOST						_
PENALTIES-Yard						
Average Per	Game					
PUNTS-Yards						_
Average Per				-		-
Net punt ave				-		-
KICKOFFS-Yards	;			_		_
Average Per	Kick			_		_
Net kick aver	rage			_		
TIME OF POSSES	SSION/	Game		-		-
3RD-DOWN Con	versio	1S		-		-
3rd-Down Pc	t			-		-
4TH-DOWN Conv	version	15		-		-
4th-Down Pc				-		-
SACKS BY-Yards				_		-
TOUCHDOWNS S)		27		6
FIELD GOALS-AT						
ON-SIDE KICKS	. =			_		_
RED-ZONE SCOR	?FS					
		NS				
PAT-ATTEMPTS	,,,,,,,,,,,,,,,,,,,,,,,,,,,,,,,,,,,,,,,			_		_

Player	G	Att	Gain	Loss	Net	Avg	TD	Lg	Avg/G
R. Cox	-	152	-	-	467	3.1	-		
B.O. Cornelius	-	62	-	-	357	5.8	-	-	_
N. Laney	-	102	-	-	337	3.3	-	-	_
J. Alexander	-	59	-	-	257	4.4	-	-	_
J. Ward	-	21	-	-	114	5.4	-	-	_
H. Hendrickson	-	24	-	-	85	3.5	-	-	-
H. Rossiter	-	15	-	-	67	4.5	-	-	_
R. McAninch	-	25	-	-	62	2.5	-	-	-
A. Kelly	-	8	-	-	30	3.8	-	-	_
E. Tarrall	-	4	-	-	18	4.5	-	-	-
Nordstrom	-	1	-	-	4	4.0	-	-	-
W. Brumbach	-	2	-	-	2	1.0	-	-	-
A. Keller	_	3	-	-	0	0.0	-	_	
PASSING Player	G	Effi	c	C-A-I	Pc	t Yo	ls TD	Lg	Avg/G
RECEIVING Player	G	No.		/ds	Avg	TD	1	Lg	Avg/G
SCORING	TD	EC	Viel	Duch	Day	Day	. n	wn C	of Die
Player R. Cox	11	FG_	AICK 3	Rush -				vh 2	af Pts - 69
J. Alexander	5							_	- 30
B.O. Cornelius	1	1	9				_	_	- 18
T. Rogers	3						_	_	- 18
H. Hendrickson	2		2					_	- 14
J. Ward	2	_					_	_	- 12
Jones	1						_	_	- 6
N. Laney	1	_		_	_		_	-	- 6
R. McAninch	1	-	-	-	-		-	-	- 6
DUNTING									
PUNTING	No	Vde	A.,,		то	EC	:20		- DIF
Player	NO.	Yus	AV	j Lg	10	ru	120) 30	+ DIK
	No.		Yds		Avg		TD		Lg
PUNT RETURNS Player	No.		Yds		Avg		TD		Lq
- iuyei	110.		143		AVY				- £y
INTERCEPTIONS									
Player			Yds		Avg		TD		Lg
-			. 45		4				
FIELD GOALS Player FO	GM-A	Pct	1-19	20-29	30-39	9 40-4	19 5	0+	Lg Bik
TOTAL OFFENSE Player -			ys	Rush	P	ass	To	tal	Avg/G

TACKLE LEADERS							
Player	G	UA	Α	Tot	TFL/Yds	Sacks/Yds	PBU
-							
CAUSED FUMBLES							

DUKE FOOTBALL 2023 MEDIA GUIDE

Overall Record: 7-2 SC: 3-1 (t3rd)

Head Coach: Wallace Wade

Assistant Coaches: Eddie Cameron (Backfield), Dumpy Hagler (Line), Carl Voyles (End)

Starting Lineup: LE Earle Wentz, LT Gus Durner, LG James Johnston, C E.B. Dunlap, RG Jack Dunlap, RT Joe Cardwell or Thomas Power, RE Elmer Tarrall, QB Ace Parker, LHB B.O. Cornelius, RHB Jule Ward, FB Jack Alexander

Captain: Jack Dunlap | Team MVP: Earle Wentz

All-SC: Earle Wentz, Gus Durner, Jack Dunlap, Ace Parker, B.O. Cornelius All-America: Earle Wentz², Jack Dunlap³ | Academic All-America: -

Miscellaneous Awards: -

S 29	VMI	Α	W	46-0	-	Alexander 3 TD rushes (13, 6 & 1); Wentz 26-yard blocked punt return for TD; Whitener 25-yard INT return for TD; Halftime: Duke, 6-0
0 6	Clemson	Н	W	20-6	7,000	Cornelius 3-yard TD rush & 68-yard PR for TD; Parker 8-34 rushing & 1 TD; Alexander 14-58 rushing; Duke passing 0-2 & 1 INT
0 13	Georgia Tech	Н	W	20-0	30,000	Parker 18-yard TD pass to Wentz & 35-yard TD pass to Cornelius; Alexander 1-yard TD rush; Total offense: Duke 187, GT 114
0 20	Davidson	Α	W	20-0	10,000	Parker 14-92 rushing & 1 TD; Whitener 11-30 rushing & 1 TD; Duke defense 4 INTs; Duke passing 0-2
0 27	Tennessee	Α	L	6-14	20,000	TENN HB Vaughan 41 rushing yards & 1 TD; TENN HB Palmer 1 TD rush; Tarrell 14-yard blocked punt return for TD; Parker 15 punts
N 3	Auburn	Α	W	13-6	3,000	Cornelius GW PAT following own 21-yard TD pass from Parker (4th); Alexander 40-yard TD rush (4th); Duke defense 4 FRs
N 10	Wake Forest	Н	W	28-7	-	Cornelius 4-34 rushing & 1 TD; Alexander 37-yard INT return for TD; Johnston 66-yard PR return for TD; Duke defense 4 INTs
N 17	North Carolina	Α	L	0-7	30,000	UNC E Buck GW 12-yard TD pass from HB Jackson (4th); Duke incomplete pass ends final drive from UNC 35 (:00; 4th)
D 1	N.C. State	Н	W	32-0	9,000	Parker 2 total TDs (1 rush & 1 pass); Cornelius 11-54 rushing & 1 TD; NCS FB Rex 4-41 rushing; TOs: Duke 1, NCS 4

	1st	2nd	3rd	4th	OT_	Total
Duke	-	-	-	-	-	185
Opponents	-	-	-	-	-	40
TEAM STATIST	ICS			Duke	Орр	onents
SCORING				185		40
Points Per Ga	ıme			20.6		4.4
FIRST DOWNS				-		_
Rushing				-		_
Passing				-		-
Penalty				-		_
RUSHING YARD	DAGE			-		_
Yards gained	rushi	na		-		_
Yards lost rus				-		_
Rushing Atter				-		-
Average Per I				-		_
Average Per (-		-
TDs Rushing				-		-
PASSING YARD	AGE			-		-
Comp-Att-Int				-		-
Average Per I	Pass			-		-
Average Per (-		_
Average Per (Game			-		_
TDs Passing				-		_
TOTAL OFFENS	E			-		-
Total Plays				-		-
Average Per	Play			-		_
Average Per				-		-
KICK RETURNS:				-		-
PUNT RETURNS:	#-Yaı	rds		-		-
INT RETURNS: #	-Yard	S		-		_
KICK RETURN AV	/ERAG	E		-		-
PUNT RETURN A	VERA	GE		-		-
INT RETURN AVE	RAGE			-		_
FUMBLES-LOST				-		_
PENALTIES-Yards	s			-		_
Average Per (-		_
PUNTS-Yards				-		_
Average Per I	Punt			-		_
Net punt aver				-		-
KICKOFFS-Yards				-		_
Average Per I				-		_
Net kick aver				-		_
TIME OF POSSES		Game		-		_
3RD-DOWN Conv				-		_
3rd-Down Pct				-		_
4TH-DOWN Conv		ns		-		_
4th-Down Pct				-		_
SACKS BY-Yards				_		_
TOUCHDOWNS S	CORE)		28		6
FIELD GOALS-AT						_
ON-SIDE KICKS				_		_
RED-ZONE SCOR	ES			_		_
RED-ZONE TOUC		NS		_		

RUSHING										
Player	G	Att	Gain	lnee	Not	Avg	TD	l a	۸۰	/q/G
J. Alexander	-	112		_	429	3.8	-	-		-
B.O. Cornelius		79		_	355	4.5	_	_		
A. Parker		86			325	3.8	_	_		
P. Whitener		49			183	3.7		_		
		7			71			=		-
E. Wentz Jo. Johnston		12			43	10.1 3.6	-	_		
R. McAninch		29			33	1.1	_	=		-
S. Leven	— <u> </u>	4			8	2.0	_	_		-
		2			5	2.5		_		-
J. Ward					3		_	_		
S. McCaskill		<u>2</u> 1				1.5	_	-		
F. Liana					2	1.0		_		
PASSING										
Player	c	Effi.	:	C-A-I	De	. va	. TD	1.		ın /C
- riayei		EIII		C-A-I	PC	. ru	עו פ	Ly	A	/4/0
RECEIVING										
Player	G	No.	V	1s	Ava	TD			۸۰	ın/G
- Idyer		110.	- "	13	Avy	עו		y		19/0
SCORING										
Player	TD	FC	Kick	Duch	Dev	Dace	e Dv	n (Saf	Die
B.O. Cornelius	7	-	AICK	Rusii -	ncv	ras:	. עש	_ <u>_</u>	<u>-</u>	42
J. Alexander	6							_	÷	36
E. Wentz	3		-					_	÷	18
	3							_	-	18
A. Parker							_	_	-	-
P. Whitener	3							_	÷	18
Jo. Johnston	2							_	_	12_
S. Leven	1								_	6
R. McAninch	1	-	-	-	-	-	-		-	6
E. Tarrall	1							_	_	6_
J. Ward	1	-	_	_	_			-	-	6_
PUNTING										
Player	No.	Yds	Avg	Lg	TB	FC	i20	50)+	Blk
-										
KICKOFF RETU										
Player			Yds		Avg		TD			Lg
	No.		TUS							
-	NO.		Tus							
-			Tus							
	s									
Player			Yds		Avg		TD			Lg
Player B.O. Cornelius	s				Avg –		1			Lg -
Player B.O. Cornelius Jo. Johnston	S No. –		Yds - -		-		1			=
Player B.O. Cornelius Jo. Johnston E. Tarrall	s		Yds - - -		<u>-</u> -		1 1 1			<u>-</u>
Player B.O. Cornelius Jo. Johnston	S No. –		Yds - -		-		1			=
Jo. Johnston E. Tarrall E. Wentz	S No. - - -		Yds - - -		<u>-</u> -		1 1 1			<u>-</u>
Player B.O. Cornelius Jo. Johnston E. Tarrall E. Wentz INTERCEPTION	S No		Yds		<u>-</u> -		1 1 1			<u>-</u>
Player B.O. Cornelius Jo. Johnston E. Tarrall E. Wentz INTERCEPTION Player	S No		Yds - - - - Yds		_ _ _ _ Avg		1 1 1 1			<u>-</u>
Player B.O. Cornelius Jo. Johnston E. Tarrall E. Wentz INTERCEPTION Player J. Alexander	S No		Yds		-		1 1 1 1			<u>-</u> -
Player B.O. Cornelius Jo. Johnston E. Tarrall E. Wentz INTERCEPTION Player	S No		Yds - - - - Yds		_ _ _ _ Avg		1 1 1 1			<u>-</u> -
Player B.O. Cornelius Jo. Johnston E. Tarrall E. Wentz INTERCEPTION Player J. Alexander P. Whitener	S No		Yds - - - - Yds		_ _ _ _ Avg		1 1 1 1			<u>-</u> -
Player B.O. Cornelius Jo. Johnston E. Tarrall E. Wentz INTERCEPTION Player J. Alexander P. Whitener FIELD GOALS	S No		Yds				1 1 1 1 1 TD			
Player B.O. Cornelius Jo. Johnston E. Tarrall E. Wentz INTERCEPTION Player J. Alexander P. Whitener FIELD GOALS	S No		Yds			9 40-4	1 1 1 1 1 TD	•	Lg	
Player B.O. Cornelius Jo. Johnston E. Tarrall E. Wentz INTERCEPTION Player J. Alexander P. Whitener FIELD GOALS	S No		Yds			940-4	1 1 1 1 1 TD	+	Lg	
Player B.O. Cornelius Jo. Johnston E. Tarrall E. Wentz INTERCEPTION Player J. Alexander P. Whitener FIELD GOALS Player F	S No	Pct	Yds			<i>4</i> 0-4	1 1 1 1 1 TD	•	Lg	
Player B.O. Cornelius Jo. Johnston E. Tarrall E. Wentz INTERCEPTION Player J. Alexander P. Whitener FIELD GOALS	S No	Pct	Yds			<i>•</i> 40-4	1 1 1 1 1 TD	•	Lg	
Player B.O. Cornelius Jo. Johnston E. Tarrall E. Wentz INTERCEPTION Player J. Alexander P. Whitener FIELD GOALS Player F	S No.	Pct	Yds	20-29	Avg - - - 30-39		1 1 1 1 TD 1 1			Lg -
Player B.O. Cornelius Jo. Johnston E. Tarrall E. Wentz INTERCEPTION Player J. Alexander P. Whitener FIELD GOALS Player TOTAL OFFENS	S No.	Pct	Yds	20-29	Avg - - - 30-39		1 1 1 1 TD 1 1			Lg -
Player B.O. Cornelius Jo. Johnston E. Tarrall E. Wentz INTERCEPTION Player J. Alexander P. Whitener FIELD GOALS Player TOTAL OFFENS	S No.	Pct	Yds	20-29	Avg - - - 30-39		1 1 1 1 TD 1 1			Lg -
Player B.O. Cornelius Jo. Johnston E. Tarrall E. Wentz INTERCEPTION Player J. Alexander P. Whitener FIELD GOALS Player TOTAL OFFENS	S No. — — — — — — — — — — — — — — — — — — —	Pct PERS Play	Yds	20-29	Avg - - - 30-39		1 1 1 1 TD 1 1			Lg -
Player B.O. Cornelius Jo. Johnston E. Tarrall E. Wentz INTERCEPTION Player J. Alexander P. Whitener FIELD GOALS Player FOTAL OFFENS Player ALL PURPOSE	S No	Pct PERS Play	Yds	20-29 Rush	Avg	ass	1 1 1 1 1 TD 1 1 1 1 1 1 1 1 1 1 1 1 1 1	al_	A	Lg
Player B.O. Cornelius Jo. Johnston E. Tarrall E. Wentz INTERCEPTION Player J. Alexander P. Whitener FIELD GOALS Player TOTAL OFFENS Player	S No	Pct PERS Play	Yds	20-29 Rush	Avg	ass	1 1 1 1 1 TD 1 1 1 1 1 1 1 1 1 1 1 1 1 1	al_	A	Lg -

TACKLE LEADERS G UA A Tot TFL/Yds Sacks/Yds PBU Player CAUSED FUMBLES

Overall Record: 8-2 SC: 5-0 (1st)

Southern Conference Champions

Head Coach: Wallace Wade

Assistant Coaches: Eddie Cameron (Backfield), Dumpy Hagler (Line), Carl Voyles (End)

Starting Lineup: LE Ed West, LT Joe Brunansky, LG James Johnston, C Jack Hennemier, RG Joe Cardwell, RT Gus Durner, RE Richard Taliaferro, QB Ace Parker, LHB Sam McCaskill, RHB Jule Ward, FB Jack Alexander

Captain: James Johnston | Team MVP: Jack Hennemier All-SC: Ace Parker, Gus Durner, James Johnston

All-America: Ace Parker² | Academic All-America: -

Miscellaneous Awards: -

S 21	Wake Forest	N^1	W	26-7	13,000	Parker 13-140 rushing & 3 TDs (56, 3 & 1); Smith 95-yard KOR for TD; Duke passing 0-0; WF passing 4-4, 116 yards; Halftime: 0-0
S 28	South Carolina	Н	W	47-0	8,000	Parker 11-142 rushing & 2 TDs (54 & 39); Duke 6 players with 50+ rushing yards; Hackney 61-yard KOR for TD
0 5	Washington & Lee	N^2	W	26-0	15,000	Ward 10-101 rushing & 1 TD (58); Parker 18-91 rushing & 3 TDs (8, 21 & 16); TOs: Duke 1, W&L 7
0 12	Clemson	Н	W	38-12	9,000	Hackney 18-108 rushing & 1 TD; Ward 4-83 rushing & 1 TD; Rushing yards: Duke 318, CLEM 102; Halftime: Duke, 26-6; Parker DNP (injury)
0 19	Georgia Tech	Α	L	0-6	12,000	GT HB Jones GW 4-yard TD rush (4th); GT HB Edwards 19-103 rushing; Ward 72 rushing yards; Total offense: Duke 135, GT 277
0 25	Auburn	Н	L	0-7	8,000	AUB G Gantt 18-yard blocked punt return for TD (1st); Parker 20-80 rushing; Duke TO on downs ends final drive at AUB 39 (4th)
N 2	Tennessee	Н	W	19-6	15,000	Hackney 14-123 rushing & 2 TDs (10 & 8); Parker 12-79 rushing + 5-239 punting; TOs: Duke 0, TENN 6; Halftime: 6-6
N 9	Davidson	Α	W	26-7	7,000	Hackney 8-144 rushing & 1 TD (65) + 1 TD pass; Rushing yards: Duke 304, DAV 65; Halftime: Duke, 13-0
N 16	North Carolina	Н	W	25-0	46,880	Alexander 11-193 rushing & 1 TD + 90-yard INT return for TD; Ward 15-104 rushing & 1 TD (47); Duke 408 rushing yards
N 23	N. C. State	Α	W	7-0	10,000	Parker 13-94 rushing & 1 TD (40); Total offense: Duke 150, NCS 184; NCS passing 2-16, 41 yards & 3 INTs

N¹ Greensboro, N.C. N² Richmond, Va.

	1st	2nd	3rd	4th	OT.	Total
Duke	-	-	-	-	-	214
Opponents	-	-	-	-	-	45
TEAM STATIST	TICS			Duke	Орр	<u>onents</u>
SCORING				214		45
Points Per G	ame			21.4		4.5
FIRST DOWNS				108		85
Rushing				-		_
Passing				-		_
Penalty				-		
RUSHING YAR	DAGE			2,614		1,515
Yards gained	l rushi	ng		-		_
Yards lost ru	shing			-		-
Rushing Atte	mpts			-		-
Average Per	Rush			-		_
Average Per	Game			261.4		151.5
TDs Rushing				-		_
PASSING YARI	DAGE			458		646
Comp-Att-Int	t			24-87-4	44	-126-23
Average Per	Pass			5.3		5.1
Average Per	Catch			19.1		14.7
Average Per				45.8		64.6
TDs Passing				-		-
TOTAL OFFENS	SE			3,072		2,161
Total Plays				-		_
Average Per	Play			-		-
Average Per		•		307.2		216.1
KICK RETURNS:	#-Yar	ds		-		_
PUNT RETURNS	: #-Yaı	rds		-		-
INT RETURNS: ‡	‡-Yard:	S		-		-
KICK RETURN A	VERAG	E		-		-
PUNT RETURN A	AVERA	GE		7.3		4.6
INT RETURN AV	ERAGE			-		-
FUMBLES-LOST				36-15		29-22
PENALTIES-Yard	ls			52-365		36-290
Average Per	Game			36.5		29.0
PUNTS-Yards			9(6-3,880	10	4-3,792
Average Per	Punt			40.4		36.5
Net punt ave	erage			-		_
KICKOFFS-Yards				-		_
Average Per				-		_
Net kick ave				-		-
TIME OF POSSES		'Game		-		_
3RD-DOWN Con				-		-
3rd-Down Po				-		_
4TH-DOWN Con		ns		_		_
4th-Down Po				_		
SACKS BY-Yards				_		_
TOUCHDOWNS S)		33		7
FIELD GOALS-AT						<u>-</u>
ON-SIDE KICKS	= !!!!			_		
RED-ZONE SCOR	RES			_		_
RED-ZONE TOUG		NS		_		_
PATS				14		3

RUSHING									
Player	G	Att	Gain	Loss	Net	Avg	TD	Lg	Avg/G
A. Parker	-	119	-	-	884	7.4	10	_	_
J. Ward	-	87	-	-	594	6.8	4	-	-
E. Hackney	-	70	-	-	521	7.4	5	-	-
J. Alexander		61	-	_	424	7.0	4	_	
H. Hudgins	_	37	-	-	200	5.4	2	-	-
H. Smith	-	47	-	-	176	3.7	1	-	-
M. Clark	-	10	-	-	27	2.7	0	-	-
E. West	-	11	-	-	54	4.9	0	-	-
F. Liana	-	11	-	-	35	3.2	1_	-	_
PASSING									
Player	G	Effic	C	C-A-I	Pc	Yd	Is TE) <u>Lg</u>	Avg/G
-									
RECEIVING	_								. /-
Player	G	No.	Y	ds	Avg	10	1	Lg	Avg/G
_									
CCODING									
SCORING			W1.4	D6	D	ъ.			- 6 Bt-
Player A Parker	TD 10		RICK		KCV	ras	<u> </u>	yxp S	af Pts
A. Parker	10								- 60 - 36
E. Hackney	6								30
J. Alexander	5							_	- 30
J. Ward	4		6					_	- 30
S. Gardner	1		8						17
H. Smith	2								- 12 - 12
H. Hudgins	2								IL
R. Taliaferro	1								- 6
E. West	1							_	- 6 - 6
F. Liana	1							_	- 0
TEAM									1 2
PUNTING									
Player	No	Vde	Ave	la.	тр	EC	120	50	+ Blk
-	140.	ius	Avy	Ly	- 10	- 10	121	<i>3</i> 30	· DIK
KICKOFF RET	URNS								
Player	No.		Yds		Avg		TE)	Lg
E. Hackney	-		-		_			1	
H. Smith	-		_		_			1	_
E. West	_		_		-			1	_
PUNT RETUR	NS								
Player	No.		Yds		Avg		TE)	Lg
_									_
INTERCEPTIO									
Player	No.		Yds		Avg		TE)	Lg
J. Alexander	_		-		-			1	_
FIELD GOALS									
Player	FGM-A	Pct	1-19	20-29	30-39	40-4	19 5	i0÷	Lg Blk
-									
TOTAL OFFEN									
Player	G	Pla	ys	Rush	P	ass	To	tal	Avg/G
-									
ALL PURPOSI	E YARDA	GE LEA	DERS						
Player	G	Rush	Re	c PI	R KO)R	IR	Total	Avg/G
-									

TACKLE LEADERS							
Player	G	UA	Α	Tot	TFL/Yds	Sacks/Yds	PBU
-							
CAUSED FUMBLES							

Overall Record: 9-1 SC: 7-0 (1st) Final National Ranking: 11th (AP)

Southern Conference Champions

Head Coach: Wallace Wade

Assistant Coaches: Eddie Cameron (Backfield), Dumpy Hagler (Line), Carl Voyles (End)

Starting Lineup: LE Frank Liana, LT Joe Brunansky, LG Fred Yorke or Clarence Badgett, C Dan Hill, RG Woodrow Lipscomb or Robert Alabaster, RT Joe Cardwell or Thomas Power, RE Richard Taliaferro,

QB Elmore Hackney, LHB Ace Parker, RHB Eric Tipton, FB Sam Gardner

Captain: Ace Parker | Team MVP: Ace Parker

All-SC: Joe Brunansky, Joe Cardwell, Dan Hill, Elmore Hackney, Ace Parker

All-America: Ace Parker¹, Joe Brunansky³ | Academic All-America: –

Miscellaneous Awards: -

S 19	Davidson	N^1	W	13-0	9,101	Parker 8-83 rushing; Tipton 12-61 rushing; Smith 11-33 rushing & 1 TD; Rushing yards: Duke 234, DAV 85; Halftime: Duke, 6-0
S 26	Colgate	Н	W	6-0	22,360	Tipton 17-84 rushing & 1 TD; Parker 13-60 rushing; Rushing yards: Duke 211, COL 25; Duke defense 4 INTs
0 3	South Carolina	Α	W	21-0	6,382	Parker 18-98 rushing & 1 TD; Hackney 13-64 rushing & 1 TD; Rushing yards: Duke 218, SCAR 13; Halftime: Duke, 7-0
0 10	Clemson	Н	W	25-0	4,127	Tipton 12-56 rushing & 1 TD; Lipscomb blocked punt recovery in EZ for TD; Rushing yards: Duke 196, CLEM 38; Halftime: 0-0
0 17	Georgia Tech	Н	W	19-6	29,953	Tipton 15-37 rushing & 1 TD; Johnston 20-yard TD pass from Parker; Total offense: Duke 169, GT 191; Duke defense 3 INTs
0 24	Tennessee (2/-)	Α	L	13-15	13,263	TENN HB Harp GW 70-yard punt return for TD (4th); Harp INT of Parker ends final Duke drive (4th); Hackney 52-yard PR for TD
0 31	Washington & Lee (13/-)	N^2	W	51-0	6,691	Johnston 14-112 rushing & 1 TD (60); O'Mara 2 rushing TDs; Spangler 45-yard INT return for TD; Rushing yards: Duke 261, W&L 2
N 7	Wake Forest (15/-)	Α	W	20-0	3,546	Parker 14-154 rushing & 1 TD (55); Tipton 15-55 rushing & 1 TD; Rushing yards: Duke 366, WF 5; Halftime: Duke, 6-0
N 14	North Carolina (13/-)	Α	W	27-7	32,000	Parker 105-yard KOR for TD after UNC tied game 7-7 (3rd); Rushing yards: Duke 269, UNC 72; Duke defense 3 INTs
N 26	N.C. State (11/-)	Н	W	13-0	17,320	Parker GW 8-yard TD rush (4th) + 70-yard PR for TD (4th); O'Mara 20-101 rushing; Rushing yards: Duke 217, NCS 20

N¹ Greensboro, N.C.

1	lst	2nd	3rd	4th	OT	Total
Duke	_	-	-	-	-	208
Opponents	-	-	-	-	-	28
TEAM STATISTI	CS			Duke	Орр	onents
SCORING				208		28
Points Per Ga	me			20.8		2.8
FIRST DOWNS				117		65
Rushing				-		_
Passing				-		-
Penalty				-		_
RUSHING YARD	AGE			2,218		488
Yards gained	rushi	ng		2,361		735
Yards lost rus	hing			143		247
Rushing Atter	npts			517		_
Average Per F	Rush			4.3		_
Average Per (Same			221.8		48.8
TDs Rushing				_		_
PASSING YARD	AGE			627		540
Comp-Att-Int			40)-114-14	46	-132-22
Average Per F	ass			5.5		4.1
Average Per (Catch			15.7		11.7
Average Per (Same			62.7		54.0
TDs Passing				-		-
TOTAL OFFENS	E			2,845		1,028
Total Plays				-		-
Average Per	Play			-		-
Average Per	Gam	e		284.5		102.8
KICK RETURNS:	#-Yar	ds		-		
PUNT RETURN Y				895		401
INT RETURNS: #				_		
KICK RETURN AV				-		
PUNT RETURN A						
INT RETURN AVE	RAGE			-		
FUMBLES-LOST				20-14		20-12
PENALTIES-Yards				49-373		25-184
Average Per (Same			37.3		18.4
PUNTS				95		117
Average Per F				38.5		37.3
Net punt aver	age					
KICKOFFS-Yards						
Average Per I						
Net kick aver						
TIME OF POSSES				-		
3RD-DOWN Conv		ns				
3rd-Down Pct						
4TH-DOWN Conv		ns				
4th-Down Pct						
SACKS BY-Yards				-		
TOUCHDOWNS SO				32		4
FIELD GOALS-ATT	I EMP	12				
ON-SIDE KICKS						
RED-ZONE SCOR		(NIC		_		
				_		_
RED-ZONE TOUCI PATs	HDOW	INS		16		2

RUSHING									
Player	G	Att	Gain	Loss	Net	Avg	TD	Lg	Avg/G
A. Parker	-	111	-	-	647	5.8	-	-	
E. Tipton	-	112	-	-	415	3.7	-	-	_
E. Hackney	-	77	-	-	348	4.5	-	-	_
R. O'Mara	-	69	-	-	303	4.4	-	-	
J. Johnston	-	40	-	-	246	6.2	-	-	
H. Smith	-	78	-	-	199	1.5	-	-	
H. Hudgins	-	28	-	-	73	2.6	-	-	_
S. Gardner	-	1	-	-	8	8.0	-	-	-
F. Liana	-	1	-	-	5	5.0	-	-	
PASSING									
Player	G	Effi	C	C-A-I	Pc	Yd	s TD) Lg	Avg/G
-									
RECEIVING									
Player	G	No.	Y	ds	Avg	TD		Lg	Avg/G
-									
SCORING									
Player	TD	FG	Kick	Rush	Rcv	Pas	s E)xp S	af Pts
A. Parker	8	-	-	_	_		-	-	- 52
H. Smith	6	-			_			_	- 40
E. Tipton	6								- 36
E. Hackney	5	-	-	_	-			-	- 30
R. O'Mara	3	-	-	_	-		_	-	- 18
J. Johnston	2	-	-	-	-		_	-	- 14
W. Lipscomb	1	-						-	- 6
R. Spangler	1	-	-	_	-			-	- 6
PUNTING									
PUNTING Player	No.	Yds	Avg	Lg .	ТВ	FC	i2(50	+ Blk
	No.	Yds	Avg	<u>Lg</u>	ТВ	FC	i2(50	+ Blk
<u>Player</u> –		Yds	Avg	<u>Lg</u>	ТВ	FC	i20	50	+ Blk
Player – KICKOFF RETUR	NS	Yds				FC			
Player KICKOFF RETUR Player	NS No.	Yds	Yds	<u>Lg</u>		FC	TD)	Lg
Player – KICKOFF RETUR	NS	Yds				FC)	
Player - KICKOFF RETUR Player A. Parker	NS No.	Yds	Yds			FC	TD)	Lg
Player - KICKOFF RETUR Player A. Parker PUNT RETURNS	NS No.	Yds	Yds -		Avg –	FC	TD) I	Lg 105
Player KICKOFF RETUR Player A. Parker PUNT RETURNS Player	NS No.	Yds	Yds - Yds		Avg –	FC	TD)	Lg 105
Player KICKOFF RETUR Player A. Parker PUNT RETURNS Player E. Hackney	NS No.	Yds	Yds - Yds		Avg - Avg	FC	TD 1) 	Lg 105 Lg
Player KICKOFF RETUR Player A. Parker PUNT RETURNS Player E. Hackney W. Lipscomb	NS No. – No. –	Yds	Yds - Yds -		Avg - Avg - -	FC	TD 1) 	Lg 105
Player KICKOFF RETUR Player A. Parker PUNT RETURNS Player E. Hackney	NS No.	Yds	Yds - Yds		Avg - Avg	FC	TD 1) 	Lg 105 Lg
Player - KICKOFF RETUR Player A. Parker PUNT RETURNS Player E. Hackney W. Lipscomb A. Parker	NS No. - No. - -	Yds	Yds - Yds -		Avg - Avg - -	FC	TD 1) 	Lg 105
Player KICKOFF RETUR Player A. Parker PUNT RETURNS Player E. Hackney W. Lipscomb A. Parker INTERCEPTIONS	NS No.	Yds	Yds - Yds - -		Avg - Avg - -	FC	TD 1) 	Lg 105 Lg - -
Player KICKOFF RETUR Player A. Parker PUNT RETURNS Player E. Hackney W. Lipscomb A. Parker INTERCEPTIONS Player	NS No.	Yds	Yds - Yds -		Avg - Avg - -	FC	TO TO) 	Lg 105
Player KICKOFF RETUR Player A. Parker PUNT RETURNS Player E. Hackney W. Lipscomb A. Parker INTERCEPTIONS	NS No.	Yds	Yds - Yds - -		Avg - Avg - -	FC	TD 1) 	Lg 105 Lg - -
Player KICKOFF RETUR Player A. Parker PUNT RETURNS Player E. Hackney W. Lipscomb A. Parker INTERCEPTIONS Player R. Spangler	NS No.	Yds	Yds - Yds - -		Avg - Avg - -	FC	TO TO) 	Lg 105 Lg - -
Player KICKOFF RETUR Player A. Parker PUNT RETURNS Player E. Hackney W. Lipscomb A. Parker INTERCEPTIONS Player R. Spangler FIELD GOALS	No.		Yds - - - - - - Yds		Avg		TD 1		
Player KICKOFF RETUR Player A. Parker PUNT RETURNS Player E. Hackney W. Lipscomb A. Parker INTERCEPTIONS Player R. Spangler FIELD GOALS	No.		Yds - - - - - - Yds		Avg		TD 1		Lg 105 Lg - -
Player KICKOFF RETUR Player A. Parker PUNT RETURNS Player E. Hackney W. Lipscomb A. Parker INTERCEPTIONS Player R. Spangler FIELD GOALS	No.		Yds - - - - - - Yds		Avg		TD 1		
Player KICKOFF RETUR Player A. Parker PUNT RETURNS Player E. Hackney W. Lipscomb A. Parker INTERCEPTIONS Player R. Spangler FIELD GOALS Player FG	No.	Pct	Yds - - - - - - Yds		Avg		TD 1		
Player KICKOFF RETUR Player A. Parker PUNT RETURNS Player E. Hackney W. Lipscomb A. Parker INTERCEPTIONS Player R. Spangler FIELD GOALS Player TOTAL OFFENSE	No.	Pct	Yds	20-29	Avg	0 40-4	TD 1)	
Player KICKOFF RETUR Player A. Parker PUNT RETURNS Player E. Hackney W. Lipscomb A. Parker INTERCEPTIONS Player R. Spangler FIELD GOALS Player FG	No.	Pct	Yds		Avg	0 40-4	TD 1)	
Player KICKOFF RETUR Player A. Parker PUNT RETURNS Player E. Hackney W. Lipscomb A. Parker INTERCEPTIONS Player R. Spangler FIELD GOALS Player TOTAL OFFENSE	No.	Pct	Yds	20-29	Avg	0 40-4	TD 1)	
Player KICKOFF RETUR Player A. Parker PUNT RETURNS Player E. Hackney W. Lipscomb A. Parker INTERCEPTIONS Player R. Spangler FIELD GOALS Player TOTAL OFFENSE Player -	No	Pct PERS Pia	Yds	20-29	Avg	0 40-4	TD 1)	
Player KICKOFF RETUR Player A. Parker PUNT RETURNS Player E. Hackney W. Lipscomb A. Parker INTERCEPTIONS Player R. Spangler FIELD GOALS Player TOTAL OFFENSE Player ALL PURPOSE Y. ALL PURPOSE Y.	NO	Pct PERS Pla	Yds	20-29 Rush	Avg	0 40-4	TD 1 1 1 1 1 1 1 1 1 1 1 1 1 1 1 1 1 1 1) 	
Player KICKOFF RETUR Player A. Parker PUNT RETURNS Player E. Hackney W. Lipscomb A. Parker INTERCEPTIONS Player R. Spangler FIELD GOALS Player TOTAL OFFENSE Player ALL PURPOSE Y.	NO	Pct PERS Pla	Yds	20-29 Rush	Avg	0 40-4	TD 1 1 1 1 1 1 1 1 1 1 1 1 1 1 1 1 1 1 1) 	
Player KICKOFF RETUR Player A. Parker PUNT RETURNS Player E. Hackney W. Lipscomb A. Parker INTERCEPTIONS Player R. Spangler FIELD GOALS Player TOTAL OFFENSE Player ALL PURPOSE Y. ALL PURPOSE Y.	NO	Pct PERS Pla	Yds	20-29 Rush	Avg	0 40-4	TD 1 1 1 1 1 1 1 1 1 1 1 1 1 1 1 1 1 1 1) 	
Player KICKOFF RETUR Player A. Parker PUNT RETURNS Player E. Hackney W. Lipscomb A. Parker INTERCEPTIONS Player R. Spangler FIELD GOALS Player TOTAL OFFENSE Player ALL PURPOSE Y. Player -	No No	Pct PERS Pla	Yds	20-29 Rush	Avg	0 40-4	TD 1 1 1 1 1 1 1 1 1 1 1 1 1 1 1 1 1 1 1) 	
Player KICKOFF RETUR Player A. Parker PUNT RETURNS Player E. Hackney W. Lipscomb A. Parker INTERCEPTIONS Player R. Spangler FIELD GOALS Player TOTAL OFFENSE Player ALL PURPOSE Y. Player TACKLE LEADER	No No	Pct Pla GE LEA Rush	Yds Yds 1-19 DERS Re	20-29 Rush c Pi	Avg	0 40-4 ass	TD 1 1 1 1 1 1 1 1 1 1 1 1 1 1 1 1 1 1 1) 	Lg 105 Lg Lg Lg Avg/G
Player KICKOFF RETUR Player A. Parker PUNT RETURNS Player E. Hackney W. Lipscomb A. Parker INTERCEPTIONS Player R. Spangler FIELD GOALS Player TOTAL OFFENSE Player ALL PURPOSE Y. Player -	No No	Pct Pla GE LEA Rush	Yds Yds 1-19 DERS Re	20-29 Rush c Pi	Avg	0 40-4 ass	TD 1 1 1 1 1 1 1 1 1 1 1 1 1 1 1 1 1 1 1) 	

CAUSED FUMBLES

N² Richmond, Va.

Overall Record: 7-2-1 SC: 5-1 (4th) Final National Ranking: 20th (AP)

Head Coach: Wallace Wade

Assistant Coaches: Eddie Cameron (Backfield), Dumpy Hagler (Line), Carl Voyles (End)

Starting Lineup: LE Herbert Hudgins, LT Joe Brunansky, LG Clarence Badgett, C Dan Hill, RG Woodrow Lipscomb, RT Fred Yorke, RE Charles Fischer or Fred Edwards, QB Elmore Hackney, LHB Robert Spangler,

RHB Eric Tipton, FB Robert O'Mara

Captain: Woodrow Lipscomb | Team MVP: Elmore Hackney

All-SC: Elmore Hackney, Joe Brunansky, Herbert Hudgins, Woodrow Lipscomb All-America: Elmore Hackney², Joe Brunansky² | Academic All-America: —

Miscellaneous Awards: -

S 25	Virginia Tech	N^1	W	25-0	7,768	Tipton 25-110 rushing & 1 TD; Hackney 7-58 rushing & 1 TD; Baskerville blocked punt recovery in EZ for TD
0 2	Davidson	Α	W	34-6	5,128	Tipton 16-106 rushing & 2 TDs (34 & 5); O'Mara 15-56 rushing & 3 TDs; Duke 370 rushing yards; Duke defense 5 INTs
0 9	Tennessee	Н	T	0-0	31,683	Hackney 9-53 rushing; Tipton 10-41 rushing; Total offense: Duke 203, TENN 177; Punting: Duke 15-600, TENN 18-610
0 16	Georgia Tech	Α	W	20-19	24,344	Tipton GW 5-yard TD rush (4th); Hackney 17-79 rushing & 1 TD; GT TO on downs ends final drive at Duke 38 (4th); Rushing yards: Duke 220, GT 80
0 23	Colgate (10/-)	Α	W	13-0	7,606	Brunansky blocked punt recovery in EZ for TD; Duke 2 blocked punts; 1st downs: Duke 3, COL 5; Halftime: Duke, 7-0
0 30	Washington & Lee (13/-)	N ²	W	43-0	6,426	Tipton 13-119 rushing; Smith 4 total TDs (2 rush & 2 pass); McAfee 92-yard PR for TD; Carpenter 2 TD receptions
N 6	Wake Forest (11/-)	Н	W	67-0	1,735	McAfee 13-174 rushing & 1 TD + 56-yard TD reception; Tipton 2 TD rushes; O'Mara 3 TD rushes; Duke 34 points in 2nd quarter
N 13	North Carolina (8/-)	Н	L	6-14	35,854	UNC 179 rushing yards; Hackney 13-yard TD rush; Punts: Duke 13, UNC 13; Halftime: UNC, 7-6
N 20	N.C. State	Α	W	20-7	6,110	Tipton 2 total TDs (1 rush & 1 pass); O'Mara 8-48 rushing; Hackney 53-yard TD rush; NCS passing 6-25 & 4 INTs
N 27	Pittsburgh (18/1)	Н	L	0-10	36,165	PITT HB Cassiano 8-60 rushing & 1 TD; Rushing yards: Duke 58, PITT 208; Duke passing 6-21, 62 yards; TOs: Duke 4, PITT 0

N¹ Greensboro, N.C.

	1st	2nd	3rd	4th	OT_	Total
Duke	-	-	-	-	-	228
Opponents	-	-	-	-	-	56
TEAM STATIST	ICS			Duke	Орр	onents
SCORING				228		56
Points Per Ga	ıme			22.8		5.6
FIRST DOWNS				102		86
Rushing				-		_
Passing				-		-
Penalty				-		_
RUSHING YARD	AGE			1,878		1,099
Yards gained	rushii	ng		2,047		1,317
Yards lost rus	shing			169		218
Rushing Atter	mpts			311		-
Average Per I	Rush			6.0		_
Average Per (Game			187.8		109.9
TDs Rushing				-		_
PASSING YARD	AGE			729		570
Comp-Att-Int			4	7-126-8	5	1-143-16
Average Per I	Pass			5.8		4.0
Average Per (Catch			15.5		11.2
Average Per (Game			72.9		57.0
TDs Passing				-		_
TOTAL OFFENS	Ε			2,607		1,669
Total Plays				437		_
Average Per	Play			6.0		-
Average Per	Game)		260.7		166.9
KICK RETURNS:	#-Yar	ds		-		-
PUNT RETURN Y	ARDS			701		182
INT RETURNS: #	-Yards	5		-		_
KICK RETURN AV	/ERAG	E		-		
PUNT RETURN A	VERA	GE		9.3		3.0
INT RETURN AVE	RAGE			-		_
FUMBLES-LOST				21-14		21-7
PENALTIES-Yards	S			35-285		25-225
Average Per (Game			28.5		22.5
PUNTS				106		131
Average Per I	Punt			40.3		35.3
Net punt aver	rage			-		-
KICKOFFS-Yards				-		-
Average Per I	Kick			-		_
Net kick aver	age			-		_
TIME OF POSSES	SION/	Game		-		-
3RD-DOWN Conv	ersio	ns		-		_
3rd-Down Pct				-		_
4TH-DOWN Conv	ersion	ıs		-		_
4th-Down Pct	:			-		_
SACKS BY-Yards				-		-
TOUCHDOWNS SO	CORE)		35		8
FIELD GOALS-AT				-		-
ON-SIDE KICKS				-		_
	F.C.			_		_
RED-ZONE SCOR	E۵					
		NS		-		_

RUSHING									
Player	G	Att	Gain	Loce	Net	Avg	TD	Lg	Avg/G
E. Hackeney		85	- Call	LU33	890	10.5	-	47	Avg/o
E. Tipton		125			594	4.8	_	49	
		102			350	3.4		47	
R. O'Mara			-	-			_		
G. McAfee		48			287	6.0		42	
H. Smith		57			178	3.1	-		
H. Hendrickson	_	7	-	-	19	2.7	-	-	-
R. Robinson	-	2	-	-	9	4.5	-	-	-
H. Stephens	_	4	-	-	6	1.5	-	-	_
H. Hudgins		5	_	_	4	0.8	_	_	_
J. Hudson		1	_		0	0.0	_	_	
011100001						0.0			
PASSING									
Player	G	Effic		C-A-I	Pc	t Yo	s TD	Lg	Avg/G
RECEIVING Player	G	No.	Y	′ds	Avg	TD		Lg	Avg/G
-									
SCORING									
Player	TD	FG	Kick	Rush	Rcv	Dag	e Dy	n 6	af Pts
	9	-		Rusii	NCV	_ ras			64
E. Hackney			10				_	-	
E. Tipton	7	_	3						45
R. O'Mara	7	-	-	-	-	_	-	-	42
H. Smith	4	-	1	-	-	-	-	-	25
G. McAfee	3	-	3	-	-	-	-	-	21
R. Carpenter	3	-	-	-	-	-	-	-	18
J. Brunansky	1	_	_		_	_	_	_	6
B. Baskervill		_	_		_	_	_	_	6
D. Dusker viii									
PUNTING									
Player -	NO.	Yds	AVG	<u>Lg</u>	18	· FC	120	50-	F BIK
PUNTING									
Player	No.	Yds	Avg	ı Lg	TB	FC	i20	50-	► Blk
E. Tipton	-	-	_	- 54	-	_	-		
G. McAfee		_	_	- 53	_	_	_		
01 111071100				- 50					
KICKOFF RETU	DNC								
			Vde		Ave		TP		1.5
Player	No.		TUS		Avg		TD		Lg
-									
PUNT RETURNS	6								
Player	No.		Yds		Avg		TD		Lg
E. Hackney	-		-		_		2		55
B. Baskervill							1		
J. Brunansky							1		
			_		-				
G. McAfee							1		92
	_								
INTERCEPTION									
Player	No.		Yds		Avg		TD		Lg
-									
FIELD GOALS									
	GM-A	Pct	1-19	20-29	30-39	40-4	9 50)+ I	a Blk
-								•	
TOTAL OFFENS	E LEAD	ERS							
Player	G	Play	s	Rush	P	ass	Tot	al	Avg/G
		,							

Player	G	Rush	Rec	PR	KOR	IR Total Avg/G
-						
TACKLE LEADEI	RS					
Player	G	UA	Α	Tot	TFL/Yds	Sacks/Yds PBU
-						
CAUSED FUMBL	.ES					
-						
FUMBLE RECOV	ERIES					

N² Richmond, Va.

Overall Record: 9-1-0 SC: 5-0 (1st) Final National Ranking: 3rd (AP)

Southern Conference Champions • Rose Bowl

Head Coach: Wallace Wade

Assistant Coaches: Eddie Cameron (Backfield), Dumpy Hagler (Line), Carl Voyles (End)

Starting Lineup: LE Willard Perdue, LT Frank Ribar, LG Fred Yorke, C Dan Hill, RG Allen Johnson, RT Robert Haas, RE Bill Bailey, QB Robert Spangler, LHB Willard Eaves, RHB Eric Tipton, FB Robert O'Mara

Captains: Dan Hill & Eric Tipton | Team MVP: Eric Tipton

All-SC: Dan Hill, Eric Tipton, Willard Perdue, Fred Yorke, Robert O'Mara, Frank Ribar, Allen Johnson, George McAfee

All-America: Dan Hill¹, Eric Tipton² | Academic All-America: -

Miscellaneous Awards: -

S 24	Virginia Tech	N^1	W	18-0	-	O'Mara 20-180 rushing & 2 TDs (56 &1); Rushing yards: Duke 282, VT 23; Punting: Duke 14-507, VT 15-574; Halftime: Duke, 6-0
01	Davidson	Н	W	27-0	-	Tipton 14-149 rushing + 3-4, 25 yards & 1 TD; OʻMara 15-63 rushing & 1 TD; Rushing yards: Duke 311, DAV 37; Duke defense 4 INTs
0 8	Colgate	N^2	W	7-0	23,950	O'Mara 16-75 rushing; Tipton 2-yard TD rush (3rd); Passing: Duke 1-11, 7 yards & 2 INTs, COL 7-11, 126 yards & 3 INTs
0 15	Georgia Tech	Н	W	6-0	30,000	O'Mara 18-53 rushing; W. McAfee 7-yard TD rush (3rd); GT TO on downs ends final drive at Duke 45 (4th); GT passing 6-20, 76 yards & 1 INT
0 22	Wake Forest (9/-)	N^3	W	7-0	-	O'Mara 19-67 rushing; W. McAfee 21-47 rushing; Darnell 10-yard TD rush (1st); Rushing yards: Duke 189, WF 58; Duke passing 0-2
0 29	North Carolina (11/-)	Α	W	14-0	35,000	O'Mara 21-39 rushing & 1 TD; Spangler 5-61 rushing; Tipton 6-9, 86 yards, 11-482 punting + 1 TD rush; Duke defense 5 INTs
N 12	Syracuse (7/-)	Α	W	21-0	-	Tipton 23-100 rushing & 1 TD + 8-13, 121 yards & 1 TD; O'Mara 21-109 rushing & 1 TD; SYR HB Sidat-Singh 1st Duke African-American foe
N 19	N.C. State (4/-)	Н	W	7-0	15,000	Tipton 16-78 rushing & 1 TD + 2-6, 22 yards; O'Mara 10-58 rushing; Total offense: Duke 206, NCS 73; 1st downs: Duke 13, NCS 4
N 26	Pittsburgh (3/4)	Н	W	7-0	49,138	Perdue blocked punt recovery in EZ for TD (3rd); Total offense: Duke 58, PITT 143; 1st downs: Duke 1, PITT 9; Punting: Duke 20-788, PITT 17-631
J 2	+Southern California (3/7	7) N ⁴	L	3-7	93,000	SOCAL E Krueger GW 18-yard TD pass from QB Nave (0:40; 4th); Tipton 14-56 rushing + 5-12, 54 yards; Total offense: Duke 136, SOCAL 226

- N¹ Greensboro, N.C.
- N² Buffalo, N.Y.
- N³ Winston-Salem, N.C.
- N⁴ Pasadena, Calif.
- Rose Bowl

1:	st 2nd	3rd 4th	OT Total
Duke			- 117
Opponents			- 7
TEAM STATISTIC	cs	Duke	Opponents
SCORING		117	7
Points Per Gan	ne	11.7	0.7
FIRST DOWNS		105	62
Rushing		79	37
Passing		20	22
Penalty		6	3
RUSHING YARDA	AGE	1.828	697
Yards gained r	ushina	2,001	918
Yards lost rush		173	221
Rushing Attem		434	-
Average Per Ri		4.2	_
Average Per G		182.8	69.7
TDs Rushing	unic	-	-
PASSING YARDA	GF	400	563
Comp-Att-Int		34-86-6	52-128-21
Average Per Pa	200	4.7	4.4
Average Per Ca		11.8	10.8
Average Per G		40.0	56.3
TDs Passing	allic	40.0	J0.3 -
TOTAL OFFENSE		2,228	1,260
Total Plays	1	520	342
Average Per F	Dlav	4.3	3.7
Average Per G		222.8	126.0
KICK RETURNS: #		13-276	120.0
PUNT RETURNS: #		60-599	46-344
INT RETURNS: #-		00-377	40 344
KICK RETURN AVE		21.2	
PUNT RETURN AV			7.5
		9.9	7.5
INT RETURN AVER	RAGE	30-15	24-12
FUMBLES-LOST			
PENALTIES-Yards		39-325	27-225
Average Per G	ame	32.5	22.5
PUNTS-Yards		109-4,385	120-4,619
Average Per Pi		40.2	38.5
Net punt avera	ige	<u>-</u>	<u>-</u>
KICKOFFS-Yards			
Average Per Ki			
Net kick avera			
TIME OF POSSESS			
3RD-DOWN Conve	rsions		-
3rd-Down Pct			
4TH-DOWN Conve	rsions		_
4th-Down Pct			
SACKS BY-Yards			
		17	1
TOUCHDOWNS SC			
TOUCHDOWNS SC FIELD GOALS-ATT			
TOUCHDOWNS SC FIELD GOALS-ATTI ON-SIDE KICKS	EMPTS		-
TOUCHDOWNS SC FIELD GOALS-ATT	EMPTS	- - -	- -
TOUCHDOWNS SC FIELD GOALS-ATTI ON-SIDE KICKS	EMPTS S	- - -	-

RUSHING	•	***	0 1				-			- 10
Player	G		Gain	Loss			ΓD	Lg	A۱	g/G
R. O'Mara		162 129			703 577	4.3	-	-		-
E. Tipton		46	-		219	4.8	-	÷		-
R. Spangler		39	-	-	173	4.6	-	-	_	-
R. Robinson		55				2.8	=	-	_	-
W. McAfee F. Killian		18	-		153 56	3.1	-	÷		-
L. Darnell		3			23	7.7	-	÷		-
G. McAfee	— <u> </u>	17	_		22	1.3	_	÷		
H. Welch		8	_		18	2.3	_	_	_	
W. Perdue	_	2	-		12	6.0	-	_	_	-
S. Bragg		5	_	_	10	2.0	_	_		_
C. Hennis		2	_		3	1.5	_	-		
J. Lange		1	_		1	1.0	_	_		
o. Lunge						1.0		_	_	
PASSING										
Player	G	Effic		C-A-I	Pct	Yds	TD	Lg	A۱	g/G
E. Tipton	_	_		22-51-2	43.1	269	_	-		26.9
W. McAfee	-	-		3-9-0	33.3	35	-	-		3.5
R. O'Mara				2-6-0	33.3	22				2.2
F. Killian	-	_		1-7-0	14.3	12	-	-		1.2
G. McAfee	-	_		1-1-0	1.000	6	-	-		0.6
RECEIVING										
Player	G	No.	γ	'ds	Avg	TD	L	g	A۱	rg/G
J. Marion	-	7		62	8.9	-		-		-
R. Spangler	-	5		49	9.8	-		-		_
J. Davis	-	4			20.8	-		-		
G. McAfee	-	4		59	14.8	-				
L. Darnell	-	2		20	10.0	-				
R. O'Mara	-	2		16	8.0	-				
E. Bailey	-	2		15	7.5	-		-		_
W. Perdue	_	1		13	13.0	_	1			
W. Eaves		1		11	11.0		1	11		
E. Tipton	-	1		6	6.0	-		6		
SCORING										
Player	TD	FG	Kick	Rush	Rcv	Pass	Dx	p S	af	Pts
R. O'Mara	5							_	_	30
E. Tipton	4							_	_	24
W. McAfee	2			-				_	_	12_
T. Ruffa		1	8				-	_	_	11_
L. Darnell	1							_	-	6_
J. Davis	1							_	_	6
J. Marion	1							_	-	6
W. Perdue	1							_	_	6
R. Robinson	1							_	_	6
R. Spangler	1							-	-	6
E. Bailey			2					_	-	2
PUNTING	N.	V4c	Arre		TD	FC	:20	FC		DIL
Player F. Tinton	No.	Yds	Avg		TB	FC	i20	50	_	Bik
E. Tipton				- 72			_		_	_
KICKOFF RETUI	RNS									
Player	No.		Yds		Avg		TD			Lg
G. McAfee	2		58		29.0		0			_
R. O'Mara	2		57		28.5		0			-
E. Tipton	2		45		22.5		0			-
W M - M	-		44	-	22.0		0		_	-
W. McAfee	2		44		12.0		-		_	

35 19

18

R. Spangler E. Bailey W. Eaves

No. 34 5 4	Yds 299 63 39	8.8 12.6 9.8	0 0 0	
5 4	63	12.6	0	
4				
	39	9.8	0	
4				
	28	7.0	0	-
3	42	14.0	0	-
3	32	10.7	0	-
1	17	17.0	0	1
1	0	0.0	1	-
1	(-2)	-2.0	0	-
NS				
No.	Yds	Avg	TD	L
5	48	9.6	0	
3	22	7.3	0	
2	36	18.0	0	
2	35	17.5	0	
1	16	16.0	0	1
1	5	5.0	0	
1	0	0.0	0	
ISE LEAD	ERS			
G	Plavs	Rush Pas	s Total	Avg/
G DERS	Rush Rec			
	UA A	IUL IFL/I	us Jacks/ 1	us PD
BLES				
	3 1 1 1 1 1 1 1 1 1 1 1 1 1 1 1 1 1 1 1	3 32 1 17 1 0 1 (-2) NS No. Yds 5 48 3 22 2 36 2 35 1 16 1 5 1 0 FGM-A Pct 1-19 2 ISE LEADERS G Plays E YARDAGE LEADERS G Rush Recorders G Rush Recorders G Rush Recorders G UA A	3 32 10.7 1 17 17.0 1 0 0.0 1 0.0 1 (-2) -2.0 NS No. Yds Avg 5 48 9.6 3 22 7.3 2 36 18.0 2 35 17.5 1 16 16.0 1 5 5.0 1 1 5 5.0 1 0 0.0 FGM-A Pct 1-19 20-29 30-39 4 ISE LEADERS G Plays Rush Pas: E YARDAGE LEADERS G Rush Rec PR KOR DERS G Rush Rec PR KOR	3 32 10.7 0 1 17 17.0 0 1 0 0.0 1 1 0 0.0 1 1 (-2) -2.0 0 NNS No. Yds Avg TD 5 48 9.6 0 3 22 7.3 0 2 36 18.0 0 2 35 17.5 0 1 16 16.0 0 1 5 5.0 0 1 0 0.0 0 1 5 5.0 0 1 5 5.0 0 1 6 7.0 0 1 5 5.0 0 1 6 7.0 0 1 7 5 7.0 0 1 8 7 7.0 0 1 8 7 7.0 0 1 9 7 7.0 0 1 9 7 7.0 0 1 1 1 1 1 1 1 1 1 1 1 1 1 1 1 1 1 1

Overall Record: 8-1 SC: 5-0 (1st) Final National Ranking: 3rd (AP)

Southern Conference Champions

Head Coach: Wallace Wade

Assistant Coaches: Eddie Cameron (Backfield), Dumpy Hagler (Line), Dennis Stanley (End), Herschel Caldwell (Freshman)

Starting Lineup: LE Willard Perdue, LT Anthony Ruffa, LG Allen Johnson, C Gordon Burns, RG Frank Ribar, RT Alexander Winterson, RE Bill Bailey, OB Willard Eaves, LHB George McAfee, RHB Wes McAfee, FB Roger Robinson

Captain: Allen Johnson | Team MVP: George McAfee All-SC: Allen Johnson, Frank Ribar, George McAfee

All-America: Frank Ribar², George McAfee² | Academic All-America: -

Miscellaneous Awards: -

S 30	Davidson	Α	W	26-6	10,000	Robinson 18-86 rushing & 2 TDs; G. McAfee 13-76 rushing & 1 TD; Total offense: Duke 418, DAV 99; 1st downs: Duke 23, DAV 4
0 7	Colgate	Н	W	37-0	20,000	G. McAfee 10-96 rushing + 1-39 receiving & 1 TD; Deane 30-yard INT return for TD; Total offense: Duke 342, COL 148; Duke defense 4 INTs
0 14	Pittsburgh	Α	L	13-14	50,000	PITT QB Kish GW PAT following HB Cassiano 28-yard TD pass from HB Narick (4th); G. McAfee 14-80 rushing + 1 TD reception
0 21	Syracuse (13/-)	Н	W	33-6	20,000	G. McAfee 10-125 rushing & 2 TDs, 2-49 receiving & 1 TD, 1-1, 26 yards, 5-229 punting, 4-60 PR + 1 INT; Total offense: Duke 469, SYR 225
0 28	Wake Forest (12/-)	Н	W	6-0	16,000	W. McAfee 9-75 rushing & 1 TD; WF QB Mayberry 22-105 rushing + 9-308 punting; Total offense: Duke 145, WF 203
N 4	Georgia Tech (12/-)	Α	W	7-6	30,000	Robinson 2-yard TD rush (1st); Total offense: Duke 134, GT 121; Duke defense 3 INTs; GT K Shaw FGA short on final drive (4th)
N 11	VMI (15/-)	Α	W	20-7	12,000	Robinson 11-51 rushing & 1 TD; Killian 5-56 rushing + 1-36 receiving & 1 TD; Karmazin 28-yard blocked punt return for TD
N 18	North Carolina (13/7)	Н	W	13-3	52,000	Bailey blocked punt recovery in EZ for TD snaps 3-3 tie (3rd); Total offense: Duke 216, UNC 89; Duke defense 3 INTs; Halftime: UNC, 3-0
N 25	N.C. State (8/-)	Α	W	28-0	-	G. McAfee 9-75 rushing & 1 TD (27) + 2-2, 40 yards; Rushing yards: Duke 230, NCS 41; TOs: Duke 2, NCS 4

	1st	2nd	3rd	4th	ОТ	Total		
Duke	-	-	-	-	-	183		
Opponents	-	-	-	-	-	42		
TEAM STATIST	ICS			Duke	Орр	<u>onents</u>		
SCORING				183		42		
Points Per G	ame			20.3		4.7		
FIRST DOWNS				100		71		
Rushing				74		42		
Passing				25		24		
Penalty				1		4		
RUSHING YAR	DAGE			1,824		679		
Yards gained	rushi	ng		-		-		
Yards lost ru	shing			-		-		
Rushing Atte	mpts			-				
Average Per				4.8		_		
Average Per				202.7		75.4		
TDs Rushing				_		_		
PASSING YARD				648		607		
Comp-Att-Int				51-107-3	5	5-141-19		
Average Per			•	6.0		4.3		
Average Per				12.7		11.0		
Average Per				72.0		67.4		
TDs Passing	vaille			12.0		- 01.4		
TOTAL OFFENS	F			2,472		1,286		
Total Plays	,			491		429		
Average Per	Dlav			5.0		3.0		
Average Per				274.7		142.9		
KICK RETURNS	Udille	t		17		29		
PUNT RETURNS				63		22		
INT RETURNS: #	- Vand			- 63				
KICK RETURN A				21.5		17.7		
PUNT RETURN A				9.7		3.4		
INT RETURN AVI	LKAGE							
FUMBLES-LOST				32-20		16-7		
PENALTIES-Yard				40-350		15-135		
Average Per	Game			38.9	15.0			
PUNTS-Yards				83		101		
Average Per				37.6		35.7		
Net punt ave	rage							
KICKOFFS				32		19		
Average Per								
Net kick aver								
TIME OF POSSES				-		-		
3RD-DOWN Con		ns		-				
3rd-Down Pc	t			_		-		
4TH-DOWN Conv	/ersio	ns		-		-		
4th-Down Pc	t					<u>-</u>		
SACKS BY-Yards				-				
TOUCHDOWNS S	CORE	D		27		6		
FIELD GOALS-AT	TEMP	TS				-		
ON-SIDE KICKS			-					
RED-ZONE SCOR	ES			_				
		INIC			_			
RED-ZONE TOUC	HDOW	IN S						
	HDOW	113		18		3		

RUSHING		***	o-! :		N-4					/c
Player	G		Gain I	Loss			D	Lg	Αv	g/G
G. McAfee		96		_	596	6.2	-	-		_
W. McAfee		77		-	379	4.9	-	-		_
R. Robinson		81			271	3.3	-	-		_
F. Killian		18	_	-	145	8.1	-	-		_
J. Davis		22		_	103	4.7	-	-		-
PASSING										
Player	G	Effic	:	C-A-I	Pct	Yds	TD	Lg	Αv	g/G
W. McAfee	-	-	- 2:	3-46-0	.500	306	-	_		_
G. McAfee	-	_		9-15-0	.600	138	-	-		-
F. Swiger	_	_		11-28-2	.393	124	-	-		_
S. Lach	-	-		5-14-1		58	-	-		-
RECEIVING										
Player	G	No.	Yo	ls	Avg	TD	L		Δν	g/G
G. McAfee		10	22		22.9	-		_	-10	
T. Prothro		9		17	9.7			_	_	_
R. Robinson		6		5	14.2				_	_
L. Darnell		3			22.3			_	_	_
F. Killian		3		57	19.0			_	_	_
B. Bailey		3		51	17.0				_	_
W. Eaves		2			20.0		_	_		
M. Eaves A. Piasecky		2		9	19.5			_	—	_
W. McAfee		2		9	14.5					-
								_		_
S. Lach		2		9 8	9.5		_			-
C. Deane		1		-	4.0		10			-
J. Marion		1	-	0	10.0					-
F. Swiger				7	7.0					
J. DeValentine W. Perdue		1		7 6	7.0 6.0			7 5	_	_
SCORING										
Player	TD	FG	Kick	Rush	Rcv	Pass	Dx	S	af	Pts
G. McAfee	7							_	_	42
R. Robinson	7			-		_		_	-	42
B. Bailey	2		6						_	18
J. Davis	2	-				_		_	_	12
W. McAfee	2		_	-	-	-			_	12
F. Killian										12
	2	_	-	-	-	_			_	
A. Ruffa	-	1	- 8	-	-	=			=	
A. Ruffa T. Prothro	- 1	1 -	3	- - -	- - -	- - -	-		=	11 9
A. Ruffa T. Prothro	- 1 1				- - -	- - - -	-		=======================================	
A. Ruffa T. Prothro M. Karmazin	- 1		3		- - - -	- - - -	-		=	7
A. Ruffa T. Prothro M. Karmazin C. Deane	- 1 1	-	3 1	-	-	_	-	-	- - - - -	7
A. Ruffa T. Prothro M. Karmazin C. Deane S. Lach	1 1 1	=	3 1 -	-	-	=		- - -	=	9 7 6
A. Ruffa T. Prothro M. Karmazin C. Deane S. Lach W. Siegfried	1 1 1 1	- - -	3 1 -	=	- - -	- - -	-	- - -	=	9 7 6
A. Ruffa T. Prothro M. Karmazin C. Deane S. Lach W. Siegfried	1 1 1 1	- - -	3 1 -	=	- - -	- - -	-	- - -	<u>-</u> - -	9 7 6 6
A. Ruffa T. Prothro M. Karmazin C. Deane S. Lach W. Siegfried PUNTING Player	- 1 1 1 1	- - - -	3 1 - -	- - - -	- - -	- - - -	-	-	<u>-</u> - -	9 7 6 6
A. Ruffa T. Prothro M. Karmazin C. Deane S. Lach W. Siegfried PUNTING Player G. McAfee		- - - - - Yds	3 1 - - - -	- - - -	- - -	- - - -	-	-	-	9 7 6 6
A. Ruffa T. Prothro M. Karmazin C. Deane S. Lach W. Siegfried PUNTING Player G. McAfee F. Killian S. Lach	- 1 1 1 1 1 1 No.	- - - - - Yds	3 1 - - - - Avg 38.2		- - - - TB	- - - - - FC	i20	50-	-	9
A. Ruffa T. Prothro M. Karmazin C. Deane S. Lach W. Siegfried PUNTING Player G. McAfee F. Killian	- 1 1 1 1 1 1 No. 40 25	- - - - - - Yds 1,531 925	3 1 - - - - - - 38.2 37.0		- - - - TB	- - - - - FC	i20	50-	-	9 7 6 6 6
A. Ruffa T. Prothro M. Karmazin C. Deane S. Lach W. Siegfried PUNTING Player G. McAfee F. Killian S. Lach	- 1 1 1 1 1 1 No. 40 25	- - - - - - Yds 1,531 925	3 1 - - - - - - 38.2 37.0		- - - - - TB	- - - - - FC	i20	50-	-	9 7 6 6 6 6
A. Ruffa T. Prothro M. Karmazin C. Deane S. Lach W. Siegfried PUNTING Player G. McAfee F. Killian S. Lach		- - - - - - Yds 1,531 925	3 1 - - - - 38.2 37.0 38.9		- - - - TB - - -	- - - - - FC	i20 - - -	50-	-	9 7 6 6 6
A. Ruffa T. Prothro M. Karmazin C. Deane S. Lach W. Siegfried PUNTING Player G. McAfee F. Killian S. Lach KICKOFF RETU		- - - - - - Yds 1,531 925	3 1 - - - - - - 38.2 37.0 38.9		- - - - - TB	- - - - - FC	i20 - -	50-	-	9 7 6 6 6 6
A. Ruffa T. Prothro M. Karmazin C. Deane S. Lach W. Siegfried PUNTING Player G. McAfee F. Killian S. Lach KICKOFF RETU Player G. McAfee F. Killian		- - - - - - Yds 1,531 925	3 1 - - - 38.2 37.0 38.9 Yds		- - - TB - - - - - - - - - - -	- - - - - FC	i20 - - - - - 0	50-	-	9 7 6 6 6 6 6 6 6 6 6 6 6 6 6 6 6 6 6 6
A. Ruffa T. Prothro M. Karmazin C. Deane S. Lach W. Siegfried PUNTING Player G. McAfee F. Killian S. Lach KICKOFF RETU Player G. McAfee F. Killian W. McAfee W. McAfee		- - - - - - Yds 1,531 925	3 1 38.2 37.0 38.9 Yds 111 62 49		TB	- - - - - FC	i20 TD 0 0 0	50-	-	9 7 6 6 6 6 6 6 6 6 6 6 6 6 6 6 6 6 6 6
A. Ruffa T. Prothro M. Karmazin C. Deane S. Lach W. Siegfried PUNTING Player G. McAfee F. Killian S. Lach KICKOFF RETU Player G. McAfee F. Killian KICKOFF RETU RUM McAfee R. Robinson		- - - - - - Yds 1,531 925	3 1 - - 38.2 37.0 38.9 Yds 111 62 49		TB	- - - - - FC	i20 TD 0 0 0 0 0	50-	-	9 77 66 66 8 8 8 8 8 8 8 8 8 8 8 8 8 8 8
A. Ruffa T. Prothro M. Karmazin C. Deane S. Lach W. Siegfried PUNTING Player G. McAfee F. Killian S. Lach KICKOFF RETU Player G. McAfee F. Killian W. McAfee F. Killian W. McAfee F. Robinson S. Lach		- - - - - - Yds 1,531 925	3 1 - - 38.2 37.0 38.9 Yds 111 62 49 40 19		TB	- - - - - FC	i20 TD 0 0 0 0 0 0 0	50-	-	9 77 66 66 8 8 8 8 8 8 8 8 8 8 8 8 8 8 8
A. Ruffa T. Prothro M. Karmazin C. Deane S. Lach W. Siegfried PUNTING Player G. McAfee F. Killian S. Lach KICKOFF RETU Player G. McAfee F. Killian KICKOFF RETU RUM McAfee R. Robinson		- - - - - - Yds 1,531 925	3 1 - - 38.2 37.0 38.9 Yds 111 62 49		TB	- - - - - FC	i20 TD 0 0 0 0 0	50-	-	9 7 6 6 6 6 6 6 6 6 6 6 6 6 6 6 6 6 6 6

Player No. Yds Avg TD G. McAfee 37 365 9.9 0 F. Killian 20 211 10.6 0 S. Lach 5 50 10.0 0 M. Karmazin 1 28 28.0 1 G. Burns 1 6 6.0 0 B. Bailey 1 0 0.0 1 INTERCEPTIONS Player No. Yds Avg TD G. McAfee 4 56 14.0 0 G. McAfee 4 56 14.0 0 F. Killian 3 15 5.0 0 W. McAfee 2 14 7.0 0 W. Barnett 2 0 0 0 T. Prothro 1 51 51.0 0 C. Deane 1 33 33.0 1 Brown 1 17 17.0
F. Killian 20 211 10.6 0 S. Lach 5 50 10.0 0 M. Karmazin 1 28 28.0 1 M. G. Burns 1 6 6.0 0 B. Bailey 1 0 0.0 1 INTERCEPTIONS Player No. Yds Avg TD G. McAfee 4 56 14.0 0 G. Burns 3 18 6.0 0 F. Killian 3 15 5.0 0 W. McAfee 2 14 7.0 0 B. Barnett 2 0 0.0 0 T. Prothro 1 51 51.0 0 C. Deane 1 33 33.0 1 Brown 1 17 17.0 0
S. Lach 5 50 10.0 0 M. Karmazin 1 28 28.0 1 G. Burns 1 6 6.0 0 B. Bailey 1 0 0.0 1 INTERCEPTIONS Player No. Yds Avg TD G. McAfee 4 56 14.0 0 G. Burns 3 18 6.0 0 F. Killian 3 15 5.0 0 W. McAfee 2 14 7.0 0 B. Barnett 2 0 0.0 0 T. Prothro 1 51 51.0 0 C. Deane 1 33 33.0 1 Brown 1 17 17.0 0
M. Karmazin 1 28 28.0 1 G. Burns 1 6 6.0 0 B. Bailey 1 0 0.0 1 INTERCEPTIONS Player No. Yds Avg TD G. McAfee 4 56 14.0 0 G. Burns 3 18 6.0 0 F. Killian 3 15 5.0 0 W. McAfee 2 14 7.0 0 B. Barnett 2 0 0.0 0 T. Prothro 1 51 51.0 0 C. Deane 1 33 33.0 1 Brown 1 17 17.0 0
G. Burns 1 6 6.0 0 B. Bailey 1 0 0.0 1 INTERCEPTIONS Player No. Yds Avg TD G. McAfee 4 56 14.0 0 G. Burns 3 18 6.0 0 F. Killian 3 15 5.0 0 W. McAfee 2 14 7.0 0 B. Barnett 2 0 0.0 0 T. Prothro 1 51 51.0 0 C. Deane 1 33 33.0 1 Brown 1 17 17.0 0
B. Bailey 1 0 0.0 1 INTERCEPTIONS Player No. Yds Avg TD G. McAfee 4 56 14.0 0 G. Burns 3 18 6.0 0 F. Killian 3 15 5.0 0 W. McAfee 2 14 7.0 0 B. Barnett 2 0 0.0 0 T. Prothro 1 51 51.0 0 C. Deane 1 33 33.0 1 Brown 1 17 17.0 0
Name
Player No. Yds Avg TD G. McAfee 4 56 14.0 0 G. Burns 3 18 6.0 0 F. Killian 3 15 5.0 0 W. McAfee 2 14 7.0 0 B. Barnett 2 0 0.0 0 T. Prothro 1 51 51.0 0 C. Deane 1 33 33.0 1 Brown 1 17 17.0 0
Player No. Yds Avg TD G. McAfee 4 56 14.0 0 G. Burns 3 18 6.0 0 F. Killian 3 15 5.0 0 W. McAfee 2 14 7.0 0 B. Barnett 2 0 0.0 0 I. Prothro 1 51 51.0 0 C. Deane 1 33 33.0 1 Brown 1 17 17.0 0
G. McAfee 4 56 14.0 0 G. Burns 3 18 6.0 0 F. Killian 3 15 5.0 0 W. McAfee 2 14 7.0 0 B. Barnett 2 0 0.0 0 T. Prothro 1 51 51.0 0 C. Deane 1 33 33.0 1 Brown 1 17 17.0 0
G. Burns 3 18 6.0 0 F. Killian 3 15 5.0 0 W. McAfee 2 14 7.0 0 B. Barnett 2 0 0.0 0 T. Prothro 1 51 51.0 0 C. Deane 1 33 33.0 1 Brown 1 17 17.0 0
F. Killian 3 15 5.0 0 W. McAfee 2 14 7.0 0 B. Barnett 2 0 0.0 0 T. Prothro 1 51 51.0 0 C. Deane 1 33 33.0 1 Brown 1 17 17.0 0
W. McAfee 2 14 7.0 0 B. Barnett 2 0 0.0 0 T. Prothro 1 51 51.0 0 C. Deane 1 33 33.0 1 Brown 1 17 17.0 0
B. Barnett 2 0 0.0 0 T. Prothro 1 51 51.0 0 C. Deane 1 33 33.0 1 Brown 1 17 17.0 0
T. Prothro 1 51 51.0 0 C. Deane 1 33 33.0 1 Brown 1 17 17.0 0
C. Deane 1 33 33.0 1 Brown 1 17 17.0 0
Brown 1 17 17.0 0
J. Davis I I/ I/.U U
1 0:11
A. Gill 1 11 11.0 0
W. Eaves 1 4 4.0 0
FIELD GOALS
Player FGM-A Pct 1-19 20-29 30-39 40-49 50+ Lg
TOTAL OFFENSE LEADERS Player G Plays Rush Pass Total Avg

Overall Record: 7-2 SC: 4-1 (2nd) Final National Ranking: 18th (AP)

Head Coach: Wallace Wade

Assistant Coaches: Eddie Cameron (Backfield), Dumpy Hagler (Line), Dennis Stanley (End), Herschel Caldwell (Freshman)

Starting Lineup: LE Leonard Darnell, LT Tony Ruffa, LG Alex Winterson, C Bob Barnett, RG Mike Karmazin, RT Robert McDonough, RE Alex Piasecky, QB Tommy Prothro, LHB Wes McAfee, RHB Steve Lach, FB Jasper Davis

Captain: Alex Winterson | Team MVP: Jasper Davis

All-SC: Tony Ruffa, Alex Winterson, Bob Barnett, Steve Lach, Jasper Davis

All-America: Tony Ruffa² | Academic All-America: — Miscellaneous Awards: —

S 28	VMI	Н	W	23-0	7,000	McAfee 11-69 rushing, 4-7, 94 yards & 1 TD, 2-59 punting + 3-62 PR; Rushing yards: Duke 171, VMI 43; 1st downs: Duke 15, VMI 4
0 5	Tennessee	Α	L	0-13	25,000	TENN OB Foxx 11-42 rushing & 1 TD, 5-6, 67 yards & 1 TD, 5-131 punting + 5-56 PR; McAfee 10-23 rushing; TENN 153 rushing yards
0 19	Colgate	Α	W	13-0	14,000	Storer 5-112 rushing & 1 TD (80); Davis 18-86 rushing & 1 TD; Rushing yards: Duke 209, COL 92; Punts: Duke 10, COL 10
0 26	Wake Forest	Α	W	23-0	12,000	Lach 5-67 rushing & 1 TD (61); Davis 9-48 rushing; Prothro 16-yard blocked punt return for TD; Halftime: Duke, 3-0
N 2	Georgia Tech (19/-)	Н	W	41-7	34,000	Swiger 15-121 rushing & 1 TD; Davis 5-87 rushing & 1 TD (78); Lach 2 TD receptions (14 & 34); Halftime: Duke, 34-0
N 9	Davidson (12/-)	Α	W	46-13	5,000	Davis 12-127 rushing & 2 TDs; Killian 4-81 rushing & 2 TDs (5 & 54); Rushing yards: Duke 448, DAV 72; Halftime: 13-13
N 16	North Carolina (12/-)	Α	L	3-6	41,000	UNC HB Austin GW 10-yard TD pass from HB Lalanne (4th); Ruffa 21-yard FG (2nd); Lach 12-86 rushing; Rushing yards: Duke 145, UNC 58
N 23	N.C. State	Н	W	42-6	10,000	Swiger 13-53 rushing & 2 TDs + 5-8, 93 yards & 1 TD; Lach 36-yard INT return for TD; Rushing yards: Duke 189, NCS 61
N 30	Pittsburgh (20/-)	Н	W	12-7	27,000	Davis 23-141 rushing; Lach 5-49 receiving & 1 TD; Swiger 5-7, 41 yards; PITT HB Stetler 5-81 rushing; Halftime: Duke, 10-7

_	_ 202
-	- 203
	- 52
uke	Opponents
203	52
22.6	5.8
110	71
75	44
33	37
2	0
965	1,031
-	
-	-
257	
7.6	
18.3	114.6
_	
673	548
26-7	52-123-15
5.3	4.5
10.0	10.5
74.8	60.9
	_
638	1,579
383	
6.9	
93.1	175.4
18	19
46	42
_	
8.7	7.0
-	
8-12	13-8
-257	24-165
28.6	18.3
69	94
38.5	34.0
-	
40	19
47.9	42.4
_	
_	<u>_</u>
28	8
4	0
	0
-	<u>-</u>
	<u>-</u>
750%	(4-8) 50%
7	4 - - - '5%

RUSHING Plaver	G	Att	Gain	Loss	Net	Ava	TD	Lg	Avg/G
J. Davis		90	-	-	591	6.6	_		
S. Lach	_	46	-	-	315	6.8	-	-	_
F. Swiger	_	56	-	-	256	4.6	-	_	_
W. McAfee		65	_	_	217	3.3	_	_	
PASSING									
Player	G	Effic	C	C-A-I			s TD	Lg	Avg/G
F. Swiger				22-38					
W. McAfee	-			34-60				_	
M. Storer		-		7-16	.438	8	7 –	-	
RECEIVING Player	G	No.	v	ds	Δνα	TD		а	Avg/G
- iayei		110.		us	Avy	- 10		-y	Avg/ c
SCORING			W1.4	D6		B			- C D4-
Player	TD	FG -	Kick	Rush	Rcv		s Di	cp S	af Pts
S. Lach	5							-	
T. Ruffa		4	15						
J. Davis	4							-	- 24
F. Killian	3	-		-	_		_		- 18
F. Swiger	3								- 18
L. Darnell	2		_						- 12
W. Siegfried	2	-	_	_	-				- 12
M. Storer	2	-	-	-	-			-	- 12
W. Wartman	2	-	-	-	-		-	-	- 12
F. Ezerski	1	-	2	-	-			-	- 8
W. McAfee	1	-	_						- 6
A. Piasecky	1	-	-	-	-			-	- 6
T. Prothro	1		_	_	_				- 6
J. Smith	1	-	-	-	-		_	_	- 6
G. Bokinsky			1						- 1
PUNTING									
Player	No.	Yds	Avg	Lg	ТВ	FC	i20	50	+ Blk
S. Lach	43	1,662	38.6						
F. Killian	16	570	35.6	_	_			_	
F. Swiger	6	265	44.3	-	-	-	-		
KICKOFF RETU Player	RNS No.		Yds		Avg		TD		Lg
- idyei -	140.		145		AVŸ		עו		LÇ
DIMT DETICAL									
PUNT RETURN			V.4-		Auc		70		
Player T. Brothro	No.		Yds		Avg		TD 1		Lg
T. Prothro	-						1		
INTERCEPTION	S								
Player	No.		Yds		Avg		TD		Lg
S. Lach	_		-		-		1		-
FIELD GOALS Player F	GM-A	Pct	1-19	20-29	30-39	40-4	9 50)+	Lg Blk
-									
TOTAL OFFENS									
	E LEAD	DERS Play	ys	Rush		ass	Tot		Avg/G
Player F. Swinger			ys –	256		357	6	13	Avg/G
Player	G						6	13 91	Avg/G

Player	G	Rush	Rec	PR	KOR	IR Total Av	g/G
-							
TACKLE LEA	DERS						
Player	G	UA	Α	Tot	TFL/Yds	Sacks/Yds	PBU
-							
CAUSED FUN	IBLES						
-							
FUMBLE REC	OVERIES						

Overall Record: 9-1 SC: 5-0 (1st) Final National Ranking: 2nd (AP)

Southern Conference Champions • Rose Bowl

Head Coach: Wallace Wade

Assistant Coaches: Eddie Cameron (Backfield), Dumpy Hagler (Line), Dennis Stanley (End), Herschel Caldwell (Freshman)

Starting Lineup: LE James Smith, LT Mike Karmazin, LG Thomas Burns, C Bob Barnett, RG Pete Goddard, RT Robert McDonough, RE Alex Piasecky, QB Tommy Prothro, LHB Tom Davis, RHB Steve Lach, **FB Winston Siegfried**

Captain: Bob Barnett | Team MVP: Pete Goddard

All-SC: Mike Karmazin, Bob Barnett, Steve Lach, Bob Gantt

All-America: Steve Lach¹, Mike Karmazin², Bob Barnett³, Bob Gantt^{1M}, Pete Goddard^{1M}, Tom Davis^{1M}, Alex Piasecky^{1M} | Academic All-America: –

Miscellaneous Awards: ACC Jacobs Blocking Trophy (Tommy Prothro)

S 27	Wake Forest	Н	W	43-14	7,000	Storer 7-48 rushing & 2 TDs; Lach 3-53 rushing; Bokinsky 43-yard INT return for TD; Duke defense 4 INTs; Duke 28 points in 1st quarter
0 4	Tennessee	Н	W	19-0	45,000	Davis 11-61 rushing; Storer 5-12, 86 yards & 1 TD; Redding FR in EZ for TD; Total offense: Duke 274, TENN 65; Halftime; Duke, 19-0
0 11	Maryland	N^1	W	50-0	14,000	Davis 9-130 rushing & 3 TDs, 8-10, 81 yards, 4-155 punting + 2-22 PR; Siegfried 19-84 rushing & 3 TDs (30, 2 & 1); Duke 450 total yards
0 18	Colgate (3/-)	Н	W	27-14	25,000	Long 20-115 rushing & 1 TD; Siegfried 13-35 rushing & 3 TDs; COL FB Micka 13-53 rushing; Rushing yards: Duke 227, COL 76; Halftime: 7-7
0 25	Pittsburgh (4/-)	Α	W	27-14	28,000	Lach 5-50 rushing + 6-125 receiving & 2 TDs; Siegfried 21-73 rushing & 1 TD; Storer 6-8, 99 yards & 1 TD; Rushing yards: Duke 175, PITT 116
N 1	Georgia Tech (4/-)	Α	W	14-0	27,000	Davis 10-42 rushing + 6-12, 99 yards & 2 TDs; Gantt 4-55 receiving & 1 TD; 1st downs: Duke 12, GT 19; GT 5 TOs
N 8	Davidson (4/-)	Α	W	56-0	10,000	Rute 12-98 rushing & 1 TD; Lach 5-61 rushing & 2 TDs; Rushing yards: Duke 614, DAV 51; 1st downs: Duke 27, DAV 3; Duke 728 total yards
N 15	North Carolina (3/-)	Н	W	20-0	45,000	Lach 8-61 rushing & 1 TD, 6-277 punting + 1 INT; Siegfried 19-62 rushing & 1 TD; Rushing yards: Duke 194, UNC 186
N 22	N.C. State (3/-)	Α	W	55-6	10,000	Siegfried 17-64 rushing & 4 TDs + 2 PATs; Duke 8 TD rushes; Rushing yards: Duke 408, NCS 19; 1st downs: Duke 26, NCS 6
J1	+Oregon State (2/12)	Н	L	16-20	56,000	Davis 12-80 rushing; TOs: Duke 7, ORST 3; Total yards: Duke 310, ORST 329; Halftime: 7-7; ORST 13 points in 3rd quarter

N¹ Baltimore, Md.

NOTE: After large crowds had been banned on the West Coast due to the Japanese bombing of Pearl Harbor, Duke hosted the Rose Bowl on January 1, 1942, marking the only time the game has been played away from Pasadena, Calif.

	st	2nd	3rd	4th	OT	Total
Duke	-	-	-	-	-	327
Opponents .	-	-	-	-	-	61
TEAM STATISTIC	cs			Duke	Орр	onents
SCORING				327		61
Points Per Gar	ne			32.7		6.1
FIRST DOWNS				162		89
Rushing				107		60
Passing				39		22
Penalty				6		7
RUSHING YARD				2,541		995
Yards gained r		ng		_		_
Yards lost rush				-		
Rushing Attem				482		_
Average Per R				5.3		_
Average Per G	ame			254.1		99.5
TDs Rushing						
PASSING YARDA	GE			1,104		719
Comp-Att-Int			6	6-137-11	6	1-139-18
Average Per Pa				8.1		5.2
Average Per C				16.7		11.8
Average Per G	ame			110.4		71.9
TDs Passing	_					
TOTAL OFFENSE				3,645		1,248
Total Plays				619		
Average Per F				5.9		-
Average Per (ame	<u> </u>		364.5		124.8
KICK RETURNS				12		41
PUNT RETURNS				48		32
INT RETURNS: #-				18-207		11-103
KICK RETURN AVE				25.4		22.2
PUNT RETURN AV		iŁ		10.8		8.0
INT RETURN AVER	RAGE			11.5		9.4
FUMBLES-LOST				17-6		23-16
PENALTIES-Yards				37-335		31-214
Average Per G	ame			33.5		21.4
PUNTS				72		88
Average Per P				40.6		38.9
Net punt avera	ige			-		
KICKOFFS	alı			56 45.5		22
Average Per Ki				45.5		45.3
Net kick avera		C-m-				
TIME OF POSSESS	_					
3RD-DOWN Conve	10121	12				
3rd-Down Pct	rei -					
4TH-DOWN Conve	ISIOI	15				
4th-Down Pct						
SACKS BY-Yards TOUCHDOWNS SC	۸۵۲۰	١		48		9
		,				
FIELD GOALS MAD)Ľ			0		0
ON-SIDE KICKS	c					
RED-ZONE SCORE		NC				
RED-ZONE TOUCH	NOM	N2	/25 4	- 0\ 720/	/-	- 0) 700′
PAT-ATTEMPTS			(35-4	8) 73%	(/-	9) 78%

RUSHING										
Player	G		Gain	Loss	Net		TD	Lg	A١	/g/G
T. Davis	-	108	-	-	569	5.3	-	-		-
S. Lach	-	63	-	-	532	8.4	-	-		-
W. Siegfried	-	131	-	-	459	3.5	-	-		-
L. Long	_	83	_	_	331	4.0	-	-		-
M. Storer		65			231	3.6	_	_		_
R. Rute		32			209	6.5	_	_		_
n. nute		32			207	0.0				
PASSING										
	c	Ess:		C-A-I	Def	Vd	. TD	I a	۸.	/c
Player	G	Effic			Pct		S TD		A۱	/g/G
T. Davis								_		
M. Storer	-	-		19-41				-		-
R. Rute	-	-	-	8-25	.320	119	9 –	-		-
S. Lach	-	-	-	2-2	1.000	79	9 –	-		-
RECEIVING										
Player	G	No.	Y	ds	Avg	TD	ı	.g	A۱	/g/G
_										
SCORING										
Player	TD	FG	Kick	Rush	Rcv	Pass	s Da	cp S	af	Pts
W. Siegfried	14	-	2	-	-	- 1 43.		_	-	86
S. Lach	10								_	60
T. Davis	7								_	42
B. Gantt	2		5						-	19
T. Prothro	-	-	17	-	-	-	-	-	-	17
L. Long	4	-	-	-	-	-	-	-	-	16
A. Hoover	2	_	_	_	_			_	_	14
M. Storer	2								_	14
	2							_	_	14
W. Wartman						_	_	_	_	
G. Bokinsky	1		1						_	7
R. Morgan	1	-	-	-	-	-	-	-	-	6
C. Redding	1	-	-	-	-	-	-	-	-	6
R. Rute	1	_	-	-	-	-	-	-	-	6
J. Smith	1				_			_	_	6
M. Karmazin			5				_	_	_	5
									_	
L.E. Dempsey			1							1
P. Goddard	-		1						-	1
J. Lipscomb	-	_	1	_	_		-		-	1
PUNTING										
Player	No.	Yds	Avg	Lg	TB	FC	i20	50	+	Bik
S. Lach	25	1,285	45.9	_			_		_	_
M. Storer	22	861	39.1						_	_
T. Davis	20	694	34.7	-	-	-	-		-	-
KICKOFF RETU	RNS									
Player	No.		Yds		Avg		TD			Lg
PUNT RETURNS	S									
Player	No.		Yds		Avg		TD			Lg
										_
INTERCEPTION	S									
Plaver	No.		Yds		Avg		TD			Lg
	140.		I U 3		AVY_				_	Ly
G. Bokinsky							1			-
M. Storer										58
FIELD GOALS										
Player F	GM-A	Pct	1-19	20-29	30-39	40-49	9 50	+	Lg_	Blk
_										

TOTAL	OFFENSE	LEADERS	

Player	G	Plays	Kush	Pass	Iotal	Avg/G
T. Davis	-	-	569	506	1,072	-
S. Lach	-	-	532	79	611	-
M Storer	-	_	231	305	536	_

ALL PURPOSE YARDAGE LEADERS

Player	G	Rush	Rec	PR	KOR	IR	Total	Avg/G

TACKLE LEADERS

UA A Tot TFL/Yds Sacks/Yds PBU Player

CAUSED FUMBLES

Rose Bowl

DUKE FOOTBALL 2023 MEDIA GUIDE

Overall Record: 5-4-1 SC: 3-1-1 (5th)

Head Coach: Eddie Cameron

Assistant Coaches: Dumpy Hagler (Line), Dennis Stanley (End), Herschel Caldwell (Freshman)

Starting Lineup: LE Ralph Morgan, LT Jake Poole, LG Harry Troxell, C Charlie Davis, RG Thomas Burns, RT Bob Nanni, RE Bab Gantt, QB Leo Long, LHB Buddy Luper, RHB Gordon Carver, FB Tom Davis Captain: Jim Smith | Team MVP: Tom Burns

All-SC: Bob Gantt, Tom Burns, Tom Davis

All-America: Bob Gantt¹ | Academic All-America: -

Miscellaneous Awards: -

S 26	Davidson	N ¹	W	21-0	2,500	Storer 7-86 rushing & 1 TD + 2-100 punting; Long 15-54 rushing & 1 TD; Davis 13-51 rushing; Rushing yards: Duke 274, DAV 54
0 3	Wake Forest	Α	L	7-20	7,000	WF HB Cochran 18-95 rushing; WF HB J. Perry 9-46 rushing & 2 TDs; Long 1 TD rush; Rushing yards: Duke 45, WF 201
0 10	Georgia Navy	Н	L	12-26	8,000	GANAVY HB Filchock 13-20, 176 yards & 3 TDs, 11-35 rushing, 3-46 PR + 1-27 KOR; Davis 11-32 rushing & 2 TDs; Luper 17-54 rushing
0 17	Colgate (-/9)	N ²	W	34-0	18,782	Cittadino 16-yard INT return for TD; Wolfe 31-yard INT return for TD; Luper 72-yard PR for TD; Smith 2-yard blocked punt return for TD
0 24	Pittsburgh	Α	W	28-0	20,000	Rute 58-yard PR for TD; Gantt 10-yard TD pass from Rute; Rushing yards: Duke 263, PITT 131; TOs: Duke 5, PITT 3
0 31	Georgia Tech (-/9)	Н	L	7-26	24,000	GT FB Plaster 15-69 rushing & 2 TDs; Davis 17-87 rushing; Storer 55-yard TD rush; Rushing yards: Duke 161, GT 236; GT defense 3 INTs
N 7	Maryland	Н	W	42-0	9,000	Davis 15-114 & 2 TDs (10 & 52); Luper 10-83 rushing, 3-52 PR + 1-33 KOR; Carver 2 INTs; Rushing yards: Duke 224, MD 110
N 14	North Carolina	Α	T	13-13	32,000	UNC E Hussey 14-yard TD pass from HB Myers & Myers PATA wide to tie game, 13-13 (6:30; 4th); Luper 19-85 rushing; Davis 1 TD rush
N 21	N.C. State	Н	W	47-0	16,000	Davis 24-150 rushing & 4 TDs (41, 1, 1 & 4); Hoover 42-yard INT return for TD; Rushing yards: Duke 232, NCS -1; Duke defense 5 INTs
N 28	Jacksonville NAS	Α	L	0-13	7,500	JNAS HB & former Duke All-American G. McAfee 2 TD passes; 1st downs: Duke 13, JNAS 5; Rushing yards: Duke 205, JNAS 80

N¹ Winston-Salem, N.C.

1s	t 2nd	3rd	4th	OT Total
Duke -		-	-	- 211
Opponents -		-	-	- 98
TEAM STATISTIC	S		Duke	Opponents
SCORING			211	98
Points Per Gam	e		21.1	9.8
FIRST DOWNS			108	85
Rushing			-	_
Passing			-	-
Penalty			_	-
RUSHING YARDA	GE		1,636	1,063
Yards gained ru	ıshing		_	_
Yards lost rush	ing		-	-
Rushing Attemp	ots		404	-
Average Per Ru	sh		4.0	-
Average Per Ga	me		163.6	106.3
TDs Rushing			-	-
PASSING YARDA	GE		429	808
Comp-Att-Int			41-117-12	60-196-22
Average Per Pa	SS		3.7	4.1
Average Per Ca	tch		10.5	13.5
Average Per Ga	me		42.9	80.8
TDs Passing			-	_
TOTAL OFFENSE			2,065	1,803
Total Plays			521	-
Average Per P	lay		4.0	-
Average Per G	ame		206.5	180.3
KICK RETURNS: #-	Yards		-	-
PUNT RETURNS: #	-Yards		-	_
INT RETURNS: #-Y	ards		22-426	12-111
KICK RETURN AVE	RAGE		-	_
PUNT RETURN AVE	RAGE		-	-
INT RETURN AVER	AGE		19.4	9.3
FUMBLES LOST			12	14
PENALTY YARDS			403	257
Average Per Ga	me		40.3	25.7
PUNTS-Yards			-	-
Average Per Pu	nt		40.1	38.7
Net punt avera	ge		-	-
KICKOFFS-Yards			-	-
Average Per Ki	:k		-	-
Net kick averag			_	_
TIME OF POSSESSI			_	-
3RD-DOWN Conver			-	_
3rd-Down Pct			-	_
4TH-DOWN Conver	sions		_	_
4th-Down Pct			-	-
SACKS BY-Yards			-	_
TOUCHDOWNS SCO	RED		-	-
FIELD GOALS-ATTE			_	-
ON-SIDE KICKS			_	_
RED-ZONE SCORES	,		_	-
RED-ZONE TOUCH			_	_
PAT-ATTEMPTS			_	_

RUSHING										
Player	G		Gain	Loss	Net		TD	Lg	Av	g/C
B. Luper		101	_		454 417	4.5 3.1	-	_		-
T. Davis	-	136 33		-	264		-	-		-
M. Storer						8.0				
R. Rute		49			174	3.6	_	_	_	-
G. Carver	- -	19	-	-	114	6.0	-	-		-
Long		36	_		104	2.9	_	_		-
J. Wolfe		12			44	3.7	-	-		-
3. Cittadino		4			33	8.3	_	_		_
J. Smith		6			11	1.8	_	_		-
. Beamer		2			10	5.0	_	_		
A. Vann	-	2	_	-	6	3.0	-	-		-
R. Morgan	-	2	-	-	3	1.5	-	-		_
. Jones		2			2	1.0	_	_		_
PASSING										
Player	G	Effic	:	C-A-I			s TD	Lg	Αv	g/(
T. Davis	-	-	-	15-42	.357			_		_
R. Rute			-	12-32	.375	153		_		_
3. Luper	-	_		11-35	.314			-		-
M. Storer	-	-	-	1-2	.500	3	3 –	-		-
A. Vann	_	-	-	0-1	.000	() –	-		-
RECEIVING										
Player	G	No.	v	ds	Avg	TD		.g	Av	n /(
T. Davis		8		30	3.8	-		- -	AV	9/\
G. Carver		7		52	21.7					
3. Gantt		6		80	13.3			_		-
3. Cittadino		5		46	9.2			_		-
		2		19	9.5					-
T. Burns		2								
Long				16	8.0			_		-
. Beamer		2		9	4.5					-
A. Hoover		1		8	8.0			8		-
R. Morgan		1		4	4.0			4		_
SCORING Player	TD	FG	Kick	Rush	Rcv	Pass	s Dx	n S	af	Pts
. Davis	9	-	-	-	-			-	_	54
3. Gantt	2		24	_			_	_	_	36
M. Storer	6						_	_	_	36
Long	3								_	18
G. Carver	2								_	12
	2					_		_	-	12
3. Cittadino	2					_				
R. Rute								_	-	12
T. Burns	1									- (
A. Hoover	1	_					_		-	_ (
3. Luper	1	-			-	_	_		_	- 6
1. Smith	1					_		-	_	- 6
J. Wolfe	1				_	_			_	- (
PUNTING										
Player	No.	Yds	Avg	Lg	TB	FC	i20	50	+	BII
M. Storer	31	1,108	45.8		-	-	-			-
G. Carver	22	890	26.8	-	-	-	-		-	-
	7	291	41.6		-	-	-	-	_	-
i. Davis									_	_
T. Davis J. Smith	6	217	36.2	_	_	_	_		_	-

Plaver	URNS No.	Yds	Δ	va	1	TD	La
B. Luper	5	119		3.8		0	
L. Long	4	68		7.0		0	
T. Davis	3	73		4.3		0	
M. Storer	3	73		4.3		0	
G. Carver	2	47		3.5		0	
A. Vann	1	25		25.0 0		25	
R. Rute	1	22		22.0 0		22	
E. Beamer	1	10		0.0		0	10
R. Morgan	1	9		9.0		0	9
PUNT RETURI	NS						
Player	No.	Yds	A	vg	1	TD .	Lg
B. Luper	25	426	1	7.0		1	
R. Rute	15	248	10	5.5		1	-
T. Davis	4	19	-	4.8		0	
A. Hoover	1	10	10	0.0		0	10
H. Smith	1	2	7	2.0		1	2
INTERCEPTIO	NS						
Player	No.	Yds	A	vg	1	TD	Lg
B. Luper	4	104	20	5.0		0	_
B. Cittadino	3	31	10	0.3		1	-
L. Long	3	28		9.3		0	-
T. Davis	3	2		0.7		0	_
A. Hoover	2	53	20	26.5 1		1	_
M. Storer	2	41	20	20.5 0		-	
J. Wolfe	1	31	3	1.0		1	31
R. Rute	1	31		3.0		0	13
B. Gantt	1	8		3.0		0	8
B. Nanni	1	1		1.0		0	1
E. Jones	1	0	(0.0		0	_
FIELD GOALS Player TOTAL OFFEN Player		Pct 1-19 RS Plays	20-29 3	0-39 40 Pass		50+ Total	Lg Blk Avg/G
T. Davis			417	179		596	Avg/o
B. Luper		-	454	94		548	_
	VADDAC	E LEADERS		KOR	IR	Total	Avg/G
		Rush D			111		Avy/0
ALL PURPOSE Player	G	Rush R			10.4	1102	_
Player B. Luper		454	0 426	119	104	1,103	
Player B. Luper T. Davis	G - -	454 417	0 426 30 19	119 73	2	541	
Player B. Luper	G -	454 417	0 426	119			_

N² Buffalo, N.Y.

Overall Record: 8-1 SC: 4-0 (1st) Final National Ranking: 7th (AP)

Southern Conference Champions

Head Coach: Eddie Cameron

Assistant Coaches: Dumpy Hagler (Line), Bob Cox (Backfield), Dennis Stanley (End), Herschel Caldwell (JV), Harvey Potter (Asst. JV)

Starting Lineup: LE Benny Cittadino, LT Pat Preston, LG Bill Milner, C Fletcher Wall, RG Jim Myers, RT Jack Bush or Bob Nanni, RE Bob Gantt, QB Leo Long (first 6 games) or Walter Palmer (final 3 games), LHB Buddy Luper, RHB Lamar Blount, FB Tom Davis

Captains: Game | Team MVP: -

All-SC: Bill Milner, Pat Preston, Tom Davis, Buddy Luper

All-America: Bob Gantt¹, Bill Milner¹, Pat Preston¹, Tom Davis™, Buddy Luper™, Benny Cittadino™, Jim Myers™ | Academic All-America: –

RUSHING

Miscellaneous Awards: -

S 8	Camp Lejeune	Н	W	40-0	12,700	Davis 12-38 rushing & 2 TDs; Luper 4-7, 87 yards & 1 TD; Blount 42-yard INT return for TD; Rushing yards: Duke 213, CL 55
S 25	Richmond	Н	W	61-0	7,415	Mulligan 4-125 rushing & 1 TD (65); Rute 2 TD rushes; Blount 5-33 rushing & 1 TD + 59-yard TD reception; Total offense: Duke 508, RICH 115
0 2	N.C. Pre-Flight	Н	W	42-0	6,179	Murphy 2-3, 76 yards & 2 TDs, 3-26 rushing, 1-68 punting, 2-36 PR + 1 INT; Carver 2-76 receiving & 2 TDs; Total offense: Duke 405, NCPF 202
0 9	Navy (5/4)	N^1	L	13-14	55,600	Gantt failed PATA after Hartley 14-yard TD rush (2:00; 4th); Preston blocked punt recovery in EZ for TD; Total offense: Duke 142, NAVY 219
0 16	North Carolina (6/-)	Н	W	14-7	27,700	Davis 17-89 rushing & 1 TD; Hartley 46-yard INT return for TD; UNC HB Myers 6-14, 123 yards & 1 TD; Duke defense 5 INTs
0 30	Georgia Tech (8/-)	Α	W	14-7	30,000	Carver GW 37-yard TD reception from Murphy (4th); Davis 20-66 rushing & 1 TD; Luper 5-34 rushing; Total offense: Duke 283, GT 101
N 6	N.C. State (9/-)	Α	W	75-0	5,000	Miller 7-110 rushing; Luper 6-109 rushing & 2 TDs; Folger 5-47 rushing & 2 TDs; Duke 11 rushing TDs; Rushing yards: Duke 521, NCS -49
N 13	Virginia (7/-)	Н	W	49-0	6,000	Balitsaris 15-69 rushing & 2 TDs; Hartley 8-74 rushing & 1 TD; Rushing yards: Duke 377, UVA -2; Halftime: Duke, 28-0
N 20	North Carolina (6/-)	Α	W	27-6	27,000	Luper 10-146 rushing & 1 TD (79), 6-244 punting + 5-36 PR; Balitsaris 12-72 rushing & 1 TD; Total offense: Duke 337, UNC 121
N1	Raltimore Md					

	1st	2nd	3rd	4th	ОТ	Total
Duke	82	89	63	101	-	335
Opponents	0	21	0	13	-	34
TEAM STATIS	STICS			Duke	Орр	onents
SCORING				355		34
Points Per	Game			39.4		3.8
FIRST DOWNS				121		64
Rushing				102		28
Passing				13		28
Penalty				6		8
RUSHING YA	RDAGE			2,659		337
Yards gaine	ed rushir	ıg		-		-
Yards lost i	rushing			-		_
Rushing At	tempts			480		-
Average Pe	er Rush			5.5		-
Average Pe	er Game			295.4		37.4
TDs Rushin	ıg			-		-
PASSING YA	RDAGE			664		749
Comp-Att-I	nt			33-78-7		-
Average Pe	er Pass			8.5		_
Average Pe	er Catch			20.1		
Average Pe	er Game			73.8		
TDs Passin	g			_		_
TOTAL OFFE	NSE			3,323		1,086
Total Play	S			558		
Average P	er Play			6.0		
Average P	er Game	!		369.2		120.7
KICK RETURN	S: #-Yard	ls		12-283		_
PUNT RETURN	IS: #-Yar	ds		54-632		
INT RETURNS:				_		
KICK RETURN	AVERAG	E		23.6		
PUNT RETURN		E		11.7		
INT RETURN A				-		_
FUMBLES-LOS				_		
PENALTIES-Ya				_		
Average Pe	er Game					
PUNTS-Yards				71-2,515		
Average Pe				35.4		
Net punt a						
KICKOFFS-Yar						
Average Pe						
Net kick av		_				
TIME OF POSS						
3RD-DOWN Co		ıs				
3rd-Down I				_		
4TH-DOWN Co		IS				_
4th-Down I				_		
SACKS BY-Yard		v.		-		
TOUCHDOWNS				49		-
FIELD GOALS-		5				
ON-SIDE KICK						
RED-ZONE SCO		110				
RED-ZONE TO		N2	/40 -	-		
PAT-ATTEMPTS	<u> </u>		(42-4	9) 86%		

T. Davis*		81	_	_	328	4.0	-		_
H. Hartley	-	45	-	-	255	5.4		-	-
R.J. McDougal*	-	48	-	-	213	4.4		-	-
G. Balitsaris	-	37	-	-	187	5.0	-	-	-
B. Murphy*	-	30	-	-	180	6.0	-	_	-
B. Mulligán*	-	6	-	-	143	23.8	-	_	-
J. Borbély		23	-	_	135	5.6	-	_	-
J. Miller		10			107	10.7			
L. Blunt*		19			102	5.4	_	_	
C Carvor		14			98	70	- 7	0	_
G. Carver R. Rute*		13			58	7.0 4.5		_	
r. rute					57	8.1		_	
Felton		7			21				
r. roiger		8			57	7.1	_		
B. Cittadnio		7			45	6.4			
F. Folger B. Cittadnio J. Perry* Strickland*		20	_	_	39	2.0	-	_	_
Strickland*	-	8	-	-	31	3.9	-	_	-
c. Haggerty	-	11	-	-	28	2.5	-	-	_
G. CIAIK	-	2	-	-	16	8.0	-	-	-
J. Wolfe*	-	2	-	_	16	8.0	-	_	-
E. Carlton		1	_	_	14	14.0	-	_	
C. Lewis		3	_		14	4.7	_	_	
0. Sacrinty		3			- 8	2.7	_		
M Dainer*		2			7	3.5	_	_	
M. Rainer*						3.3			
Brady		2			6	3.0		_	
E. Knotts		1			6	6.0	-		
PASSING									
Player	G	Effic		C-A-I 4-36-3 2-24-3	.389	Yds 351 226	TD I	Lg A	vg/G
B. Luper	_	_	1	4-36-3	.389	351	- !	59	_
B. Luper B. Murphy*		_	i	2-24-3	.500	226		_	
I Perry*				1-1-0	1.000	40	- 4	10	
J. Perry* H. Hartley				5-16-1		31		_	
D. Duka*				1-1-0				16	
R. Rute*				1-1-0	1.000	10		10	
RECEIVING	_							_	
Player	G	No.	Yd	IS	Avg	TD	Lg	A	vg/G
L. Blount*	-	6	22	27	37.8	-	_		-
G. Carver	-	5	12	28	25.6	-	-		-
T Davis*	-	4	- 2	22	5.5	-	-		-
J. Coplev*	-	3		51	17.0	-	_		-
J. Copley* B. Cittadino J. Perry*	-	3	4	0	13.3		_		_
I Porry*		2		27	13.3 13.5				
D. Cantt		2		22	11.5				
B. Gantt K. Mote M. Rainer*		2		23 13	6.5				
N. MOLE		1		13	6.5 40.0				
M. Kainer*							40		
B. Muiligan™	_	1		27	27.0		27		_
Moates*	-	1		16	16.0	-	16		-
C. Haggerty		- 1		7	7.0	-	7		
J. Wolfe*	-	1		3	3.0	-	3		-
				-					
SCORING									
Player	TD	FG	Kick	Rush	Rcv	Pass	Dxp	Saf	Pts
D Contt			41-46		0	0-0	DVb	0	47
B. Gantt	<u>1</u> 5	0-0	0-0	0-0	0	0-0	0	0	30
B. Luper									30
G. Balitsaris	4	0-0	0-0	0-0	0	0-0	0	0	24
L. Blount*	4	0-0	0-0	0-0	0	0-0	0	0	24
G. Carver	4	0-0	0-0	0-0	0	0-0	0	0	24
T. Davis* O. Sacrinty B. Murphy*	4	0-0	0-0	0-0	0	0-0	0	0	24
O. Sacrintv	4	0-0	0-0	0-0	0	0-0	0	0	24
B. Murphy*	3	0-0	0-0	0-0	0	0-0	0	0	18
Strickland* B. Cittadnio	3	0-0	0-0	0-0	Ö	0-0	Ö	Ō	18
B Cittadnio	2	0-0	0-0	0-0	ő	0-0	Ö	0	12
F. Folger J. Borbley Brady	2	0-0	0-0	0-0	0	0-0	0	0	12
r. ruigei	1	0-0	0-0	0-0	0	0-0	0	0	6
J. Borbiey									
Brady	1	0-0	0-0	0-0	0	0-0	0	0	6
E. Cariton	1	0-0	0-0	0-0	0	0-0	0	0	6
Felton	1	0-0	0-0	0-0	0	0-0	0	0	6
E. Knotts	1	0-0	0-0	0-0	0	0-0	0	0	6
Milner	1	0-0	0-0	0-0	0	0-0	0	0	6
B. Haggerty	Ť	0-0	0-0	0-0	Ō	0-0	Ō	ō	6
R I McDounal	Ť	0-0	0-0	0-0	ő	0-0	Ö	ŏ	6
B Nanni*	-i	0-0	0-0	0-0	Ö	0-0	ŏ	Ö	6
I Porry*	i	0-0	0-0	0-0	0	0-0	0	0	6
D Drocton*	\dashv		0-0	0-0 0-0		0-0	0	0	
B. Nanni* J. Perry* P. Preston* J. Wolfe*		0-0		0-0	0				6
J. WOIIE"	1	0-0	0-0	0-0	0	0-0	0	0	6

PUNTING Player	No.	Yds	Avg	Lg	TB	FC	i20	50-	- Bii
T. Davis*	26	822	33.9	Lg 79	_	-	-	-	- ;
G. Carver	12	454	27.8			_		_	
B. Murphy*	12	450	37.5						
B. Luper	6	271	45.0	_		-		_	
J. Perry	4	148	37.0	-					
Felton	3	72	24.0	-	-	-		-	
B. Mulligan*	2	99	49.5	-	-	-		-	
H. Hartley	2	80	40.0	-	-	-	-	-	
F. Folger	2 1	44 5	22.0 5.0	5		-		_	
J. Miller Kickoff Retu	RNS	<u> </u>							
Player	No. 3		Yds 113		lvg		TD		L
T. Davis* B. Luper	3		70		37.7 3.3		0		
G. Carver	1		30	- 2	0.0		0		30
L. Blount*	- i -		19		9.0		0		19
B. Cittadino	- i		18	- i	8.0		0		1
H Hartley	- i		18		8.0		0		18
H. Hartley G. Smith	- 		10	- 1	0.0		0		10
J. Borbely	- i		5		5.0		0		- '
PUNT RETURNS					5.0		0		
Player	No.		Yds	-	Avg		TD		L
B. Luper	19		221		11.6		0		-
H. Hartley	15		205	1	3.7		0		-
B. Murphý*	12		147	1	2.3		Ō		-
J. Miller	3		41	1	3.7		0		-
R. Rute*	1		16		6.0		0		10
E. Knotts	1		12		0.0		1		12
B. Nanni*	1		11		11.0		1		1
R.J. McDougal	1		1		1.0		0		
B. Cittadino	1		0		0.0		0		-
C. Lewis	1		0		0.0		0		-
P. Preston*	1		0		0.0		- 1		-
H. Hartley R.J. McDougal B. McCain B. Murphy C. Haggerty	3 3 2 1		94 54 11 23 62	6	3.5 8.0 3.7 11.5 2.0		0 0 0 0		6
L. Blount*	1		42	4	2.0		- 1		4
M. Rainer	1		25	2	5.0		0		2
J. Crowder	1		11		1.0		0		1
G. Cook	1		7		7.0		0		
F. Wall	1		6		6.0		0		
G. Carver	1		5		5.0		0		
J. Bradshaw	1		3		3.0		0		
B. Luper	1		3		3.0		0		
K. Mote	1		2		2.0		0		
L. Ott	1		2		2.0		0		- 7
L. Lona	1		0		0.0		0		-
J. Perry* FIELD GOALS	1		0		0.0		0		
Player F	GM-A	Pct	1-19 20)-29 :	30-39	10-49	50	+ [.g Bli
TOTAL OFFENS Player	E LEAD G	ERS Play:	s R	lush	Pas 3	SS	Tota		Avg/(
B. Luper				520			87		
B. Murphy	_			180	22	.0	40	ס	
ALL PURPOSE ' Player	YARDAG G	Rush	Rec	PR	КОГ			otal	Avg/0
B. Luper	-	520	0	221	70) .	3	814	-
T. Davis		328	22	0	113			463	-
TACKLE LEADE Player	RS G	UA	A	Tot			Sacks		PBU
CAUSED FUMB									

*Did not complete the year with Duke

Overall Record: 6-4 SC: 4-0 (1st) Final National Ranking: 11th (AP)

Southern Conference Champions • Sugar Bowl

Head Coach: Eddie Cameron

Assistant Coaches: Dumpy Hagler (Line), Bob Cox (Backfield), Dennis Stanley (End), Herschel Caldwell (JV), Harvey Potter (Asst. JV)

Starting Lineup: LE Clarke Jones, LT Fred Hardison, LG Fred Sink, C John Crowder, RG Ernie Knotts, RT John Kearns, RE Reece Harry, OB John Krisza, LH George Clark, RH Gordon Carver, FB Tom Davis

Captain: Gordon Carver | Team MVP: Tom Davis

All-SC: Tom Davis

All-America: Tom Davis³, Garland Wolfa^{EM}, Ernie Knotts^{EM}, John Kerns^{EM}, Frank Irwin^{EM}, Gordon Carver^{EM} | Academic All-America: —

Miscellaneous Awards: SC Jacobs Blocking Trophy (Tom Davis)

S 23	Richmond	Н	W	61-7	8,250	Lewis 9-116 rushing; Clark 4-104 PR & 1 TD; Davis 12-83 rushing & 2 TDs; 1st downs: Duke 15, RICH 2; Rushing yards: Duke 419, RICH 13
S 30	Pennsylvania	Α	L	7-18	40,000	PENN HB Minisi 14-82 rushing & 2 TDs, 2-2, 17 yards & 1 TD, 1-46 receiving + 5-40 PR; Davis 15-40 rushing; Carver 2-35 receiving & 1 TD
0 7	N.C. Pre-Flight	Н	L	6-13	19,000	NCPF FB Koslowski 13-72 rushing & 1 TD, 1-1, 12 yards, 1-21 receiving + 6-235 punting; Davis 17-89 rushing; Clark 1 TD rush
0 14	Navy (-/6)	N^1	L	0-7	25,000	NAVY HB Hamberg 11-51 rushing, 1-4, 32 yards & 1 TD, 5-136 punting + 4-54 PR; Davis 17-13 rushing; Total offense: Duke 82, NAVY 133
0 21	Army West Point (-/2)	N^2	L	7-27	45,000	ARMY HB Hall 11-98 rushing & 1 TD; Clark 11-43 rushing; Davis 1 TD rush; Rushing yards: Duke 57, ARMY 314; Halftime: Duke, 7-6
N 4	Georgia Tech (-/5)	Н	W	19-13	30,000	Smith GW 10-yard TD pass from Lewis (4th); Clark 16-140 rushing & 1 TD (69); Total offense: Duke 336, GT 194; Duke defense 3 INTs
N 11	Wake Forest (20/12)	Н	W	34-0	28,000	Davis 10-113 rushing & 2 TDs; Clark 12-67 rushing + 3-119 PR & 1 TD; WF HB Sacrinty 17-52 rushing; Rushing yards: Duke 262, WF 96
N 18	South Carolina (10/-)	Α	W	34-7	12,000	Clark 14-99 rushing, 1-1, 35 yards, 2-22 PR + 2-80 KOR; Lewis 8-83 rushing & 2 TDs; Davis 2 TD rushes; Rushing yards: Duke 330, SCAR 57
N 25	North Carolina (11/-)	Α	W	33-0	20,000	Clark 12-90 rushing & 1 TD; Carver 2 TD receptions; 1st downs: Duke 9, UNC 9; Rushing yards: Duke 152, UNC -8; Halftime: Duke, 21-0
J1	+Alabama (11/-)	N^3	W	29-26	73,000	Clark GW 20-yard TD rush (4th); Carver tackle of HB Jones ends ALA final drive at Duke 25 (0:00; 4th); Clark 2 TD rushes

- N¹ Baltimore, Md.
- N² New York, N.Y.
- N³ New Orleans, La.
- Sugar Bowl

	1st	2nd	3rd	4th	OT	Total
Duke	-	-	_	_	-	230
Opponents	-	-	-	-	-	118
TEAM STATIS	STICS			Duke	Орр	onents
SCORING				230		118
Points Per	Game			23.0		11.8
FIRST DOWNS				100		93
Rushing				-		_
Passing				-		-
Penalty				-		-
RUSHING YA	RDAGE			2,109		1,147
Yards gain	ed rushir	ng		-		_
Yards lost	rushing			-		-
Rushing At	tempts			455		-
Average Pe	er Rush			4.6		-
Average Pe	er Game			210.9		114.7
TDs Rushin	ıg			-		_
PASSING YA	RDAGE			485		908
Comp-Att-I	nt		3	34-81-12		-
Average Pe	er Pass			6.0		_
Average Pe	er Catch			14.3		_
Average Pe	er Game			48.5		90.8
TDs Passin				_		_
TOTAL OFFE	NSE			2,594		2,055
Total Play	S			536		-
Average P	er Play			4.8		-
Average P	er Game			259.4		205.5
KICK RETURN	S: #-Yard	ds		-		-
PUNT RETURN	VS: #-Yar	ds				
INT RETURNS				16-154		_
KICK RETURN	AVERAG	E		_		_
PUNT RETURN		GE		-		_
INT RETURN A	VERAGE			9.6		-
FUMBLES-LOS				_		_
PENALTIES-Ya	rds			-		_
Average Pe	er Game			_		_
PUNTS-Yards				-		_
Average Pe				_		_
Net punt a				_		_
KICKOFFS-Yar				_		_
Average Pe				_		_
Net kick av				-		_
TIME OF POSS				-		_
3RD-DOWN Co		15				_
3rd-Down I				_		_
4TH-DOWN Co		ıs		_		_
4th-Down	Pct					_
SACKS BY-Yar				-		_
TOUCHDOWNS						
FIELD GOALS-	ATTEMP1	S				_
ON-SIDE KICK				-		_
RED-ZONE SC	ORES			_		
RED-ZONE TO	UCHDOW	NS		_		_
PAT-ATTEMPTS	S			_		

RUSHING										
Player	G	Att	Gain	Loss	Net	Avg	TD	Ιn	Δ۱	g/G
G. Clark		103	-	-	651	6.3	-	-		g/ U
T. Davis	-	164	-	-	562	3.4	-	_		_
C. Lewis	-	40	-	-	297	7.4	-	_		-
G. Carver		46	-		147	3.2	-	-		-
J. LaRue	-	12	-	-	114	9.5	-	-		-
J.C. Kennard	-	23	-	-	93	4.0	-	-		-
L. Spears	-	30	-	-	91	3.0	-	-		-
G. Balitsaris		20		-	80	4.0	-			
C. Haggerty		5	-		39	7.8	-	-		_
W. Stephanz	_	3	-	_	26	8.7	-	-		-
Reynolds	-	2	-	-	26	13.0	-	-		-
C. Jones		4	_	-	6	1.5	-	_		-
C. Waterman		3		-	6	2.0	-			
M. Ressler		1	-	-	1_	1.0	_			_
McMillan	_	3	-	_	-1	-0.3	-	-		_
PASSING										
Player	G	Effic	:	C-A-I	Pc	t Yd	s TD	La	A۱	g/G
T. Davis	_	-	-	11-22-3				-		-
C. Lewis	-	-	-	9-22-3			51 -	-		-
G. Clark	-	-		10-18-3				-		_
J.C. Kennard	_	-	-	4-16-2	.250) 3	7 –	-		-
G. Carver	-	-	-	0-1-1	.000)	0 –	-		-
R. DiGiovanni	-	-	-	0-1-1	.000)	0 -	-		-
J. LaRue		-	-	0-1-0	.000)	0 -	_		-
RECEIVING										
Player	G	No.		Yds	Avg	TD		Lg	A۱	rg/G
G. Carver		17	;	287	16.9			-		_
H. Raether		6		111	18.5			_		_
T. Davis		4		5	1.3					-
B. Smith		3		24	8.0			_		÷
C. Jones		3		14	4.7					÷
J. LaRue		1		54	54.0			54		-
J. Krisza McMillan		1		13	13.0			13 4		
L. Spears		1		-3	-3.0			4		÷
L. Spears				<u> </u>	3.0					
SCORING										
Player	TD	FG	Kick	Rush	Rcv	Pas	s D	xp S	af	
T. Davis	10	-	_	_	-		-	-	-	60
G. Clark	8	-	_		_			_	-	48
H. Raether	2		21-31	_					_	33
G. Carver	4	-			_			-	_	24
G. Balitsaris	2				_			-	_	12
C. Lewis	2	-		_			_	-	-	12
C. Haggerty	1								_	6
C. Jones	1								_	6
J. LaRue	1								_	6
Reynolds	1		_					-	÷	6
E. Sharkey R. Smith	1 1						_	-	-	6
			_=				_	_	1	6
F. Hardison								_	<u>-</u>	2
L. Spears TEAM		÷	1-1				_	-	1	1 2
- LAIII									_	
PUNTING										
Player	No.	Yds	Av	g Lg	TB	FC	i20	50	+	Blk
T. Davis	36	1,350	39.			_			-	_
G. Carver	25	647	26.			_	-		_	-
J.C. Kennard	1	52	52.			_			_	-
G. Clark	2	47 37	23.			_			_	-
W. Stephanz	1					-	_		_	_

W. Stephanz

	TURNS				
Player -	No.	Yds	Avg	TD	Lg
-					
PUNT RETU	RNS				
Player	No.	Yds	Avg	TD	Lg
G. Clark				2	95
INTERCEPTI	ONS				
Player	No.	Yds	Avg	TD	Lg
E. Sharkey	3	41	13.7	1	
J. Crowder	3	21	7.0	0	_
G. Carver	3	20	6.7	0	_
T. Davis	2	3	1.5	0	_
G. Clark	1	30	30.0	0	30
J. LaRue	1	26	26.0	0	26
C. Lewis	1	13	13.0	0	13
L. Spears	1	0	0.0	0	_
P. Stephanz	1	0	0.0	0	-
TOTAL OFFE	NSE LEAD	ERS			
Player	G	Plays	Rush Pa	ss Total	Avg/G
G. Clark	-	-	651 13	37 788	-
		_	562 16	0 722	_
	-				
				51 448	-
C. Lewis	-	-			-
C. Lewis	-	E LEADERS		51 448	al Avg/G
C. Lewis ALL PURPOS Player	- SE YARDAG	E LEADERS	297 1	51 448	– al Avg/G
C. Lewis ALL PURPOS Player –	– SE YARDAG G	E LEADERS	297 1	51 448	– al Avg/G
C. Lewis ALL PURPOS Player TACKLE LEA	E YARDAG G DERS	– GE LEADERS Rush Re	297 1	51 448 R IR Tota	
T. Davis C. Lewis ALL PURPOS Player TACKLE LEA Player	– SE YARDAG G	– GE LEADERS Rush Re	297 1	51 448	
C. Lewis ALL PURPOS Player TACKLE LEA	E YARDAG G DERS	– GE LEADERS Rush Re	297 1	51 448 R IR Tota	
C. Lewis ALL PURPOS Player TACKLE LEA Player	E YARDAG G DERS G	– GE LEADERS Rush Re	297 1	51 448 R IR Tota	
C. Lewis ALL PURPOS Player TACKLE LEA Player	E YARDAG G DERS G	– GE LEADERS Rush Re	297 1	51 448 R IR Tota	
C. Lewis ALL PURPOS Player TACKLE LEA	E YARDAG G DERS G	– GE LEADERS Rush Re	297 1	51 448 R IR Tota	
C. Lewis ALL PURPOS Player TACKLE LEA Player CAUSED FUI	EE YARDAG G DERS G MBLES	– GE LEADERS Rush Re	297 1	51 448 R IR Tota	
C. Lewis ALL PURPOS Player TACKLE LEA Player CAUSED FUI	EE YARDAG G DERS G MBLES	– GE LEADERS Rush Re	297 1	51 448 R IR Tota	
C. Lewis ALL PURPOS Player TACKLE LEA Player	EE YARDAG G DERS G MBLES	– GE LEADERS Rush Re	297 1	51 448 R IR Tota	

Overall Record: 6-2 SC: 4-0 (1st) Final National Ranking: 13th (AP)

Southern Conference Champions

Head Coach: Eddie Cameron

RUSHING

R. Hodges

Player G. Clark*
A. McCully
F. Palladino

Assistant Coaches: Dumpy Hagler (Line), Bob Cox (Backfield), Dennis Stanley (End), Herschel Caldwell (JV), Harvey Potter (Asst. JV)

Starting Lineup: LE Kelley Mote, LT Ed Sharkey, LG Ed Perini, C John Crowder, RG Ernie Knotts, RT Ted Marshall, RE Ed Austin, QB John Krisza, HB George Clark, HB Gordon Carver, FB Alvin McCully

Captains: Ernie Knotts & Kelley Mote | Team MVP: Gordon Carver

All-SC: Al DeRogatis, Bill Milner, Kelley Mote

All-America: George Clark³, Ernie Knotts², Kelley Mote^{HM} | Academic All-America: −

Miscellaneous Awards: -

S 22	South Carolina	Н	W	60-0	12,000	Clark 9-166 rushing & 3 TDs + 1-1, 56 yards & 1 TD; McCully 9-89 rushing & 1 TD; Rushing yards: Duke 431, SCAR: -16; SCAR -6 total yards
S 29	Bogue Field	Н	W	76-0	22,000	Christner 6-42 rushing & 2 TDs + 22-yard INT return for TD; Carver 88-yard INT return for TD; Rushing yards: Duke 479, BF 1
0 6	Navy	Н	L	0-21	44,000	NAVY HB Scott 8-107 rushing & 1 TD; Carver 5-31 rushing, 1-1, 12 yards, 1-5 receiving + 12-420 punting; Total offense: Duke 84, NAVY 183
0 13	Wake Forest (13/-)	Α	W	26-19	18,000	Clark GW 58-yard TD rush (4th); Clark 17-214 rushing & 3 TDs; WF E Harris 4-80 receiving & 1 TD; Total offense: Duke 302, WF 306
0 27	Army West Point (19/1)	N ¹	L	13-48	44,687	ARMY FB & eventual Heisman Trophy recipient Blanchard 6-64 rushing & 1 TD, 59-yard TD reception + 6-324 KOR; Clark 2 TD passes
N 3	Georgia Tech (18/-)	Α	W	14-6	30,000	Palladino 16-37 rushing & 2 TDs; Clark 19-68 rushing; Rushing yards: Duke 166, GT 210; 1st downs: Duke 8, GT 12
N 10	N.C. State (16/-)	Н	W	26-13	15,000	Hodges 8-71 rushing & 2 TDs; Carver 47-yard INT return for TD; NCS HB Turner 100-yard INT return for TD; Total offense: Duke 345, NCS 156
N 24	North Carolina (15/-)	Н	W	14-7	44,000	Hodges 23-76 rushing & 1 TD; Palladino 25-60 rushing & 1 TD; UNC HB Gorman 6-13, 105 yards & 1 TD; Total offense: Duke 209, UNC 141

Att Gain Loss Net Avg TD

39

530 8.3 185

4.7 172 150

Lg Avg/G

N¹ New York, N.Y.

	1 st 46	2nd 80	3rd 35	4th 68	OT_	Total 229
	40	60	30	00	_	
Opponents	-	_	_	_	_	114
TEAM STATISTI	CS			Duke	Орр	onents
SCORING				229		114
Points Per Ga	me			28.6		14.3
FIRST DOWNS				85		61
Rushing				59		41
Passing				21		17
Penalty				5		3
RUSHING YARD	AGE			1,769		-
Yards gained	rushii	ng		_		_
Yards lost rus	hing			-		-
Rushing Atten	npts			358		-
Average Per F	Rush			4.9		-
Average Per G	ame			221.1		-
TDs Rushing				-		-
PASSING YARD	AGE			585		-
Comp-Att-Int			3	33-70-8		-
Average Per F	ass			8.4		-
Average Per C				17.7		_
Average Per G				73.1		_
TDs Passing				_		_
TOTAL OFFENS	E			2,354		-
Total Plays				428		
Average Per	Plav			5.5		
Average Per				294.3		-
KICK RETURNS:						_
PUNT RETURNS:				_		_
INT RETURNS: #				11-283		
KICK RETURN AV				-		
PUNT RETURN A						_
INT RETURN AVE						_
FUMBLES-LOST	INAUL					
PENALTIES-Yards						_
Average Per G						
PUNTS-Yards	anic			_		-
Average Per F	lunt					
Net punt aver KICKOFFS-Yards	aye					
	ick					
Average Per K						
Net kick avera		lo				
TIME OF POSSESS	_					
3RD-DOWN Conv		ns				
3rd-Down Pct						
4TH-DOWN Conv		15				-
4th-Down Pct						
SACKS BY-Yards				_		- - -
TOUCHDOWNS SO				34		
FIELD GOALS-ATT	EMP	rs		_		_
ON-SIDE KICKS				-		-
RED-ZONE SCORE	ES			_		
RED-ZONE TOUCH		NS		_		
PAT-ATTEMPTS			(22.2	4) 68%		_

G. Carver	-	38	-	-	144	3.8	-	-	-
C. Haggerty	-	22	-	-	101	4.6	-	-	-
J. LaRue*	-	14	-	-	94	6.7	-	-	_
B. Herlong	-	18	-	-	85	4.7	-	-	-
B. Aumen	-	22	-		71	3.2	-	-	
A. Bryson	-	11	-	-	71	6.4	-	-	-
H. Christner	-	14	-	-	66	4.7	-	-	-
H. Hipps	-	3	-	-	21	7.0	-	-	-
B. Frye	-	9	-	-	17	1.9	_	-	-
K. Mote	_	4	-	-	14	3.5		-	
B. Scupine	-	2	-	-	11	5.5	_	-	
B. Sutton	-	3	-	-	11	3.6	-	-	-
J. Bortner*	-	3	-	-	10	3.3	-	-	-
B. Higginbothom*	-	4	-	-	10	2.5	-	-	-
Tilly*	-	3	-	-	6	2.0	-	-	-
PASSING									
Player	G	Effic		C-A-I	Pct		TD	Lg	Avg/G
G. Clark*	-	-		15-20-2	.750	275	-	56	-
B. Frye	-	-		7-18-1	.389	153	-	58	-
R. Hodges	-	_		4-6-0	.667	62	-	37	-
B. Herlong	-	_		2-4-1	.500	47	-	-	
B. Aumen	-	_		1-7-1	.143	13	-	-	-
A. Bryson	-	-		1-5-0	.200	12	-	_	-
G. Carver	-	_		1-2-1	.500	12	-	-	
A. McCully	-	_		1-3-0	.333	7	-	-	-
F. Palladino	-	-		1-2-1	.500		-	-	-
H. Christner	-	-		0-1-0	.000		-	-	-
H. Hipps	-	-		0-1-1	.000	0	-	-	-
RECEIVING									
Player	G	No.	Υ	ds	Avg	TD	L	.g	Avg/G
G. Carver	-	7	1	40	20.0	-		-	-
K. Mote	-	4		55	13.8	-		-	-
E. Austin	-	4		53	13.3	-		-	
J. LaRue*	-	3		96	32.0	-		-	
J. Krisza	-	3		43	14.3	-		-	-
B. Duncan	-	3		35	11.7	-		-	
D. Hayden	-	2		50	25.0	-		-	-
B. Scupine	-	1		58 !	58.0	-		-	-
E. Koffenberger	-	1		17	17.0	-		17	-
T. Bozich	-	1		14	14.0	-		14	-
A. McCully	-	1		8	8.0	-		8	-
G. Clark*	-	1		7	7.0	-		7	-
F. Palladino	-	1		5	5.0	_		5	-

SCORING									
Player	TD	FG	Kick	Rush	Rcv	Pass	Dxp	Saf	
G. Clark*	7	0-0	0-0	0-0	0	0-0	0	0	42
H. Christner	4	0-0	0-0	0-0	0	0-0	0	0	24
R. Hodges	4	0-0	0-0	0-0	0	0-0	0	0	24
F. Palladino	4	0-0	0-0	0-0	0	0-0	0	0	24
B. Sutton	0	0-0	23-33	0-0	0	0-0	0	0	23
G. Carver	3	0-0	0-0	0-0	0	0-0	0	0	18
C. Haggerty	2	0-0	0-0	0-0	0	0-0	0	0	12
A. McCully	2	0-0	0-0	0-0	0	0-0	0	0	12
	2	0-0	0-0	0-0		0-0			
K. Mote					0		0	0	12
B. Scupine	2	0-0	0-0	0-0	0	0-0	0	0	12
B. Aumen	1	0-0	0-0	0-0	0	0-0	0	0	- 6
A. Bryson	1	0-0	0-0	0-0	0	0-0	0	0	- 6
B. Duncan	1	0-0	0-0	0-0	0	0-0	0	0	- 6
J. LaRue*	1	0-0	0-0	0-0	0	0-0	0	0	- 6
PUNTING									
Player	No.	Yds	Avg	Lg	TB	FC	i20	50+	BII
G. Carver	51	1,839	36.0						
G. Clark*	4	105	26.2	-	-	-	-	-	-
B. Aumen	2	25	12.5	-	-	-	-	-	-
B. Herlong	1	30	30.0	_	-	-	-	-	_
KICKOFF RET	URNS								
Player	No.		Yds		Avg		TD		Lo
_									
B. Duncan							1		_
INTERCEPTION	NS								
Player	No.		Yds		Avg		TD		Lç
G. Carver	3		135		15.0		2		88
F. Palladnio	3		25		8.3		0		
J. Krisza	1		62		2.0		0		62
H. Christner	1		22		2.0		1		22
J. LaRue*	1		21		21.0		0		2
J. Crowder	1		10		10.0		0		10
Harris	1		8		8.0		0		
FIELD GOALS									
Player	FGM-A	Pct	1-19 2	20-29	30-39	40-49	50+	Lg	RII
-									
TOTAL OFFEN					_				,
Player	G	Pla		Rush	Pa		Total	A	vg/G
G. Clark*	-			530		75	805		_
R. Hodges	-		-	150	- (52	212		_
ALL PURPOSE									
Player	G	Rush	Rec	: PR	KO	R IF	? Tot	al A	vg/G
-									
TACKLE LEAD	ERS								
		UA	Α	Tot	TFL/	Yds	Sacks/	Yds	PBL
TACKLE LEAD Player –	ERS G	UA.	A	Tot	TFL/	Yds	Sacks/	Yds	PBU
		UA.	A	Tot	TFL/	Yds	Sacks/	Yds	PBU
Player -	G	UA.	A	Tot	TFL/	Yds	Sacks/	Yds	PBU
	G	UA.	A	Tot	TFL/	Yds	Sacks/	Yds	PBU
Player -	G	UA.	A	Tot	TFL/	Yds	Sacks/	Yds	PBU
Player -	BLES	; UA	A	Tot	TFL/	Yds	Sacks/	Yds	PBU

*Did not complete the year with Duke

Overall Record: 4-5 SC: 3-2 (5th)

Head Coach: Wallace Wade

Assistant Coaches: Eddie Cameron (Backfield), Dumpy Hagler (Line), Herschel Caldwell (End), John Hennemier (Asst. Line), Bob Cox, Carmen Falcone (JV), John Nania (Asst. JV), Carl Deane (Asst. JV), Bob Barnett (Asst. JV)

Starting Lineup: LE Kelley Mote, LT Louis Allen, LG Bill Milner, C Fletcher Wall, RG Ernie Knotts, RT Al DeRogatis, RE Nathan Smith, QB Bob Gantt (4) and John Montgomery (5), LH George Clark, RH Buddy Mulligan, FB Leo Long

Captain: Bill Milner | Team MVP: George Clark All-SC: Al DeRogatis, Bill Milner, Kelley Mote All-America: Bill Milner | Academic All-America: -

Miscellaneous Awards: -

S 28	N.C. State	Α	L	6-13	22,000	NCS HB Richkus GW 4-yard TD rush (0:10; 4th); Clark tackled at midfield on KOR (0:00; 4th); Rushing yards: Duke 9, NCS 40
0 5	Tennessee	Н	L	7-12	42,000	TENN HB Slater 7-13, 61 yards & 2 TDs; Hartley 65-yard TD reception; Punting: Duke 15-456, TENN 11-416; Halftime: Duke, 7-6
0 12	Navy	N^1	W	21-6	38,704	Long 2 TD rushes; Clark 55-yard PR for TD; Gantt 3 PATs; Rushing yards: Duke 128, NAVY 192; Halftime: Duke, 14-6
0 19	Richmond (12/-)	Н	W	41-0	10,000	Mulligan 8-75 rushing & 1 TD + 1-55 receiving & 1 TD; Clark 2-2, 74 yards & 2 TDs + 4-58 PR; Total offense: Duke 309, RICH 95
0 26	Army West Point (13/1)	N^2	L	0-19	59,031	ARMY HB & eventual Heisman Trophy recipient Davis 15-76 rushing + 2-42 receiving & 2 TDs; Total offense: Duke 89, ARMY 373
N 2	Georgia Tech (19/16)	Н	L	0-14	44,000	GT HB Bowen 10-48 rushing & 1 TD; GT HB Broyles 6-13, 72 yards; Long 12-55 rushing; Rushing yards: Duke 99, GT 87
N 9	Wake Forest (-/13)	Н	W	13-0	25,000	Long 22-54 rushing & 1 TD; Passing yards: Duke 10, WF 81; Rushing yards: Duke 166, WF 75; Halftime: Duke, 6-0
N 16	South Carolina (20/-)	Α	W	39-0	18,000	Long 24-49 rushing & 3 TDs; Hartley 4-7, 107 yards & 1 TD; Cittadino 15-yard INT return for TD; SCAR -41 rushing yards & -3 total yards
N 23	North Carolina (-/14)	Α	L	7-22	43,385	UNC HB Fitch GW 2-yard TD rush (8:00; 4th); UNC HB Justice 20-99 rushing & 1 TD + 5-10, 122 yards & 1 TD; Long 9-9 rushing & 1 TD

N¹ Baltimore, Md.

N² New York, N.Y.

	1st 2	2nd	3rd	4th	OT.	Total
Duke	-	-	-	-	-	134
Opponents	-	-	-	-	-	86
TEAM STATIS	TICS			Duke	Орр	onents
SCORING				134		86
Points Per (Game			14.9		9.6
FIRST DOWNS				75		87
Rushing				59		57
Passing				13		26
Penalty				3		4
RUSHING YAF	RDAGE			868		902
Yards gaine	d rushing			-		-
Yards lost r	ushing			-		-
Rushing Att	empts			418		-
Average Per	r Rush			2.1		-
Average Per	r Game			96.4		100.2
TDs Rushing]			-		-
PASSING YAR	DAGE			497		896
Comp-Att-In	ıt		35	5-104-8	62	-168-16
Average Per	r Pass			4.8		5.3
Average Per	r Catch			14.2		14.5
Average Per	r Game			55.2		99.6
TDs Passing				-		-
TOTAL OFFEN	ISE			1,365		1,798
Total Plays				522		-
Average Pe	r Play			2.6		-
Average Pe	r Game			151.7		199.8
KICK RETURNS	i			22		27
PUNT RETURNS	S			37		40
INT RETURNS:	#-Yards			16-131		8-55
KICK RETURN /				20.0		19.8
PUNT RETURN	AVERAGE			15.0		8.7
INT RETURN AV				8.2		6.9
	Ī			28-10		37-22
FUMBLES-LOST						JI LL
FUMBLES-LOST PENALTIES-Yar	ds			36-339		43-358
			:	36-339 37.7		
PENALTIES-Yar			;			43-358
PENALTIES-Yar Average Pei	r Game			37.7		43-358 39.8
PENALTIES-Yar Average Per PUNTS	r Game r Punt		,	37.7 81		43-358 39.8 75
PENALTIES-Yar Average Per PUNTS Average Per	r Game r Punt		:	37.7 81 36.7		43-358 39.8 75
PENALTIES-Yar Average Per PUNTS Average Per Net punt av	r Game r Punt erage			37.7 81 36.7	,	43-358 39.8 75 33.9
PENALTIES-Yar Average Per PUNTS Average Per Net punt av KICKOFFS	r Game r Punt erage r Kick			37.7 81 36.7 –		43-358 39.8 75 33.9 – 22
PENALTIES-Yar Average Per PUNTS Average Per Net punt av KICKOFFS Average Per Net kick avertime of Posse	r Punt erage r Kick erage ESSION/Gar	ne	;	37.7 81 36.7 - 29 50.3 -		43-358 39.8 75 33.9 – 22
PENALTIES-Yar Average Per PUNTS Average Per Net punt av KICKOFFS Average Per Net kick ave	r Punt erage r Kick erage ESSION/Gar	ne	;	37.7 81 36.7 - 29 50.3		43-358 39.8 75 33.9 – 22
PENALTIES-Yar Average Per PUNTS Average Per Net punt av KICKOFFS Average Per Net kick average Per TIME OF POSSE 3RD-DOWN Cor 3rd-Down P	r Game r Punt erage r Kick erage ESSION/Gar nversions ct	ne		37.7 81 36.7 - 29 50.3 -		43-358 39.8 75 33.9 – 22
PENALTIES-Yar Average Per PUNTS Average Per Net punt av KICKOFFS Average Per Net kick ave TIME OF POSSE 3RD-DOWN Cor	r Game r Punt erage r Kick erage ESSION/Gar nversions ct	ne		37.7 81 36.7 - 29 50.3 -		43-358 39.8 75 33.9 – 22
PENALTIES-Yar Average Per PUNTS Average Per Net punt av KICKOFFS Average Per Net kick average Per TIME OF POSSE 3RD-DOWN Cor 3rd-Down P	r Game r Punt erage r Kick erage ESSION/Gar nversions ct nversions	ne		37.7 81 36.7 - 29 50.3 -		43-358 39.8 75 33.9 – 22
PENALTIES-Yar Average Per PUNTS Average Per Net punt av KICKOFFS Average Per Net kick aver TIME OF POSSE 3RD-DOWN Cor 3rd-DOWN Cor 4TH-DOWN Cor	r Game r Punt erage r Kick erage ession/Gar eversions ct eversions ct	ne		37.7 81 36.7 - 29 50.3 -		43-358 39.8 75 33.9 – 22
PENALTIES-Yar Average Pei PUNTS Average Pei Net punt av KICKOFFS Average Pei Net kick average Pei Net kick average Pei Net kick average Pei Net Average Pei Ne	r Game r Punt erage r Kick erage ESSION/Gar nversions ct nversions ct s	ne		37.7 81 36.7 - 29 50.3 - - - -		43-358 39.8 75 33.9 – 22
PENALTIES-Yar Average Per PUNTS Average Per Net punt av KICKOFFS Average Per Net kick average	r Game r Punt erage r Kick erage ession/Gar nversions ct nversions ct s SCORED	ne		37.7 81 36.7 - 29 50.3 - - - - -		43-358 39.8 75 33.9 22 49.0 - - - - - - 13
PENALTIES-Yar Average Per PUNTS Average Per Net punt av KICKOFFS Average Per Net kick ave TIME OF POSSE 3RD-DOWN Cor 3rd-Down P 4TH-DOWN Cor 4th-Down P SACKS BY-Yard	r Game r Punt erage r Kick erage esssion/Gar nversions ct nversions ct s SCORED	ne		37.7 81 36.7 - 29 50.3 - - - - - - 20		43-358 39.8 75 33.9 22 49.0 - - - - - - 13
PENALTIES-Yar Average Per Net punt av KICKOFFS Average Per Net kick ave Time OF POSSE 3RD-DOWN Cor 3rd-Down P 4TH-DOWN Cor 4th-Down P ACKS BY-Yard TOUCHDOWNS FIELD GOALS M	r Punt erage r Kick erage ession/Gar nversions ct nversions ct s SCORED MADE	ne		37.7 81 36.7 - 29 50.3 - - - - - - 20		43-358 39.8 75 33.9 - 22 49.0 - - - -
PENALTIES-Yar Average Per PUNTS Average Per Net punt av KICKOFFS Average Per Net kick ave TIME OF POSSE 3RD-DOWN Cor 3rd-Down P 4TH-DOWN Cor 4th-DOWN SPACKS BY-Yard TOUCHDOWNS FIELD GOALS M ON-SIDE KICKS	r Punt erage r Kick erage cSSION/Gar nversions ct s SCORED MADE	ne		37.7 81 36.7 - 29 50.3 - - - - - - 20		43-358 39.8 75 33.9 - 22 49.0 - - - - - - - - - - - - -

RUSHING										
Player	G	Att	Gain	Loss	Net	Avg	TD	Lg	A	rg/G
L. Long	-	129	398	27	371	2.8	-	-		-
G. Clark	-	114	326	136	190	1.6	-	-		-
H. Hartley	-	58	202	43	159	2.7	-	-		-
B. Mulligan	-	42	198	79	119	2.8	-	-		-
B. Luper	-	38	94	64	30	0.8	-	-		-
R. Hodges	-	14	46	32	14	1.0	-	-		-
F. Inman	-	4	12	0	12	3.0	-	-		-
B. Williams	-	5	9	5	4	0.9	-	-		-
T. Strauss	-	5	4	2	2	0.4	-	-		-
G. Skipworth	-	4	7	11	-4	1.0	-	-		-
F. Folger	-	5	10	38	-28	-5.6	-	-		-
PASSING										
Player	G	Effi	ic	C-A-I	Pc	t_Yd	s TD	La	_A	/g/G
G. Clark	_		-	13-38-6				_		_
H. Hartley	-		-	14-34-1	.412	2 17	0 -	-		-
B. Luper	-		_	4-11-1	.364			_		_
G. Skipworth	-			3-6-0			5 -	_		_
B. Mulligan	_			1-2-0	.500)	5 -	5		-
R. Hodges	_			0-8-0			0 -			_
F. Inman	_			0-2-0			0 -	_		_
L. Long	_		_	0-2-0			0 -	_		_
B. Williams	_		_	0-2-0			0 -	_		_
							-			
RECEIVING										
Player	G	No.		Yds	Avg	TD		Lg	A	/g/G
B. Mulligan	-	8		156	19.5	-		-		-
H. Hartley	-	3		73	24.3	-		-		-
K. Mote	_	6		68	11.3	-		-		-
F. Folger	-	2		57	28.5	-		-		-
B. Gantt	-	5		37	7.4	-		-		-
N. Smith	-	3		37	12.3	-		-		-
B. Lyle	-	1		14	14.0	-		14		-
J. Karmazin	-	1		6	6.0	_		6		-
J. Montgomery	-	1		6	6.0	-		6		-
L. Long	-	1		2	2.0	-		2		-
SCORING										
Player	TD	FG	Kick	Rush	Rcv	Pas	s D	xp S	Saf	Pts
L. Long	7	-	-	-	-		-	_	-	42
B. Mulligan	4	-	_	_	_			-	-	24
G. Clark	3	-	_	_	-			-	-	18
H. Hartley	3	-	_	-	-			-	-	18
B. Gantt		_	13	-	_			_	-	13
B. Luper	1	-			_			-	-	6
B. Cittadino	1	-	_	_	_			-	-	6
N. Smith	1	-		_	_		_	-	-	6
B. Hartley		-	1	-	-			-	-	1
PUNTING										
Plaver	No.	Yds	Av	a la	ТВ	FC	i20	50		Blk
B. Mulligan	NO. 49	1.694			10	г	120	. 30	-	DIK
	18								-	
F. Folger B. Luper	9	762 346							-	-
G. Clark	<u>9</u>	208							=	÷
o. clair	J	200	41.	U _						

KICKOFF KEI	UKN2					
Player	No.	Yds		Avg	TD	Lg
G. Clark	6	164		27.3	0	-
B. Mulligan	3	52		17.3	0	-
L. Long	2	49		24.5	0	-
H. Hartley	2	38		19.0	0	-
K. Mote	2	21		10.5	0	-
B. Luper	1	20		20.0	0	20
J. Montgomer	/ 1	18		18.0	0	18
N. Smith	1	16		16.0	0	16
A. DeRogatis	1	1		1.0	0	1
PUNT RETUR	NS					
Player	No.	Yds		Avg	TD	Lg
G. Clark	19	269		14.1	1	
H. Hartley	7	153		21.8	0	-
B. Luper	2	17		8.5	0	-
R. Hodges	1	23		23.0	0	23
G. Skipworth	1	10		10.0	0	10
INTERCEPTIO	NS					
Player	No.	Yds		Avg	TD	Lg
B. Cittadino	-	-		-	1	
FIELD GOALS						
Player	FGM-A	Pct 1-19	20-29	30-39 40	-49 50+	La Blk
-	I OIII A	100 117		30 37 40	47 30.	Ly Din
TOTAL OFFEN	ISE LEADE	ERS				
Player	G	Plays	Rush	Pass	Total	Avg/G
G. Clark	-	-	190	190	380	_
L. Long	-	-	371	0	371	-
II Hawkley			150	170	220	

Player	G	Plays	Rush	Pass	Total	Avg/G
G. Clark	-	-	190	190	380	_
L. Long	-	-	371	0	371	-
H. Hartley	-	-	159	170	329	-
ALL PURPOSE	YARDAG	E LEADER	s			

Player G Rush Rec PR KOR IR Total Avg/G G UA A Tot TFL/Yds Sacks/Yds PBU

CAUSED FUMBLES

KICKOFF RETURNS

Overall Record: 4-3-2 SC: 3-1-1 (4th) Final National Ranking: 19th (AP)

Head Coach: Wallace Wade

Assistant Coaches: Eddie Cameron (Backfield), Dumpy Hagler (Line), Herschel Caldwell (End), Ace Parker, John Hennemier (Asst. Line), Bob Cox (JV), Carmen Falcone (JV), Francis Harrison (Asst. JV)

Starting Lineup: LE Fred Hardison, LT Louis Allen, LG Ted Marshall, C James Copley, RG William Davis, RT Lloyd Eisenberg, RE Ed Austin, QB John Montgomery, LH Fred Folger, RH Buddy Mulligan, FB Paul Stephanz Captain: Benny Cittadino | Team MVP: Fred Folger

All-SC: Louis Allen, Fred Folger

All-America: Fred Folger^{HM} | Academic All-America: -

Miscellaneous Awards: -

S 27	N.C. State	Н	W	7-0	38,000	Allen GW 40-yard INT return for TD (11:00; 4th); Folger 13-39 rushing, 6-95 PR + 9-329 punting; Total offense: Duke 68, NCS 112
0 4	Tennessee	Α	W	19-7	41,000	Mulligan 4-53 & 1 TD (57); Karl FR in EZ for TD; Stephanz 17-20 rushing & 1 TD; Total offense: Duke 123, TENN 182; 1st downs: Duke 5, TENN 12
0 11	Navy (13/-)	N^1	T	14-14	35,000	NAVY FB Hawkins 2-yard TD rush & Wills PAT to tie game (0:10; 4th); Folger 2 TD passes; Total offense: Duke 271, NAVY 245
0 18	Maryland (17/-)	Н	W	19-7	20,000	Folger 8-105 rushing & 1 TD; Duke defense 6 INTs (Folger 3); Hughes 15-yard INT return for TD; Rushing yards: Duke 215, MD 231
0 25	Wake Forest (15/11)	Α	W	13-6	25,000	Clark GW 4-yard TD rush (2:00; 4th); Folger 10-45 rushing, 6-14, 124 yards, 11-550 punting, 5-36 PR, 1-5 KOR + 1 INT; Mulligan 1 TD rush
N 1	Georgia Tech (9/6)	Α	L	0-7	38,000	GT E Brodnax 17-yard TD reception; Folger 8-21 rushing, 6-229 punting + 5-47 PR; Rushing yards: Duke 41, GT 142
N 8	Missouri (13/-)	Н	L	7-28	30,000	Clark 10-32 rushing & 1 TD; Folger 6-304 punting; MIZZ HB Braznell 10-88 rushing; Rushing yards: Duke 93, MIZZ 302
N 15	South Carolina	Н	T	0-0	6,000	Folger 14-57 rushing, 7-268 punting, 3-37 PR, 1-25 KOR + 1 INT; Stephanz 13-44 rushing; Total offense: Duke 129, SCAR 126
N 22	North Carolina (13/-)	Н	L	0-21	56,500	UNC HB Justice 13-34 rushing & 1 TD, 7-11, 47 yards & 1 TD + 3-31 receiving & 1 TD; Folger 12-520 punting; Total offense: Duke 63, UNC 317
II LL	Hortii Carollia (15)			0 41	30,300	one no dustice is 34 rushing a r rb, r n, 41 yards a r rb · 5 31 receiving a r rb, roiger iz 320 panting, lotal officiae, bake 63, one 31

N¹ Baltimore, Md.

	1st	2nd	3rd	4th	OT.	Total
Duke	-	-	-	-	-	79
Opponents	-	-	-	-	-	90
TEAM STATIST	ICS			Duke	Орр	onents
SCORING				79		90
Points Per Ga	ıme			8.8		10.0
FIRST DOWNS				77		115
Rushing				46		74
Passing				27		37
Penalty				4		4
RUSHING YARD	AGE			740		1,341
Yards gained	rushi	ng		-		_
Yards lost rus				-		_
Rushing Atter				344		_
Average Per F				2.2		_
Average Per (82.2		149.0
TDs Rushing				-		_
PASSING YARD	AGE			676		878
Comp-Att-Int			5	1-110-14	7:	5-177-16
Average Per F	Pass			6.1		5.0
Average Per (13.3		11.7
Average Per (Game			75.1		97.6
TDs Passing				-		_
TOTAL OFFENS	E			1,416		2,219
Total Plays				454		_
Average Per	Play			3.1		-
Average Per				157.3		246.6
KICK RETURNS:				-		_
PUNT RETURNS:	#-Yaı	rds		-		_
INT RETURNS: #	-Yard	5		-		_
KICK RETURN AV	/ERAG	E		-		_
PUNT RETURN A	VERA	GE		-		_
INT RETURN AVE	RAGE			-		_
FUMBLES-LOST				29-13		26-18
PENALTIES-Yards	5			-		_
Average Per (Game			-		_
PUNTS-Yards				-		-
Average Per I	Punt			41.8		38.8
Net punt aver	rage			-		-
KICKOFFS-Yards				-		-
Average Per I	Kick			-		_
Net kick aver	age			-		_
TIME OF POSSES	SION/	Game		-		
3RD-DOWN Conv				-		_
3rd-Down Pct				-		_
4TH-DOWN Conv	ersio	ns		-		_
4th-Down Pct				-		_
				-		_
)		12		13
SACKS BY-Yards	COREI			_		1-
SACKS BY-Yards TOUCHDOWNS SO FIELD GOALS-AT				0-		17
SACKS BY-Yards TOUCHDOWNS SO FIELD GOALS-AT				<u>0-</u>		
SACKS BY-Yards TOUCHDOWNS SO FIELD GOALS-AT ON-SIDE KICKS	TEMP					-
SACKS BY-Yards TOUCHDOWNS SO FIELD GOALS-AT	TEMP [*] ES	TS .		0- - -		- -

RUSHING										
Player	G	Att	Gain	Loss	Net	Avg 1	ΓD	Lg	Avo	·/c
F. Folger		93	439	135	394	3.4		Ly	AVU	<u>// U</u>
P. Stephanz		79	197	31	166	2.0	_	_		_
B. Mulligan		45	207	57	150	3.3	_	_		_
B. Williams		28	72	22	50	1.8	_	_		_
T. Hughes	-	5	40	1	39	7.8	_	_		_
G. Clark		38	121	90	31	0.8	_	_		_
B. Herlong		17	53	22	31	1.8	_	_		_
B. Cittadino		3	21	8	13	1.8	_	_		_
F. Hardison		2	3	1	2	1.0	_			_
B. Frye		2	1	0	1	0.5	_	_		_
L. Viau		1	0	4		-4.0	_			<u> </u>
R. Hodges		5	12	22		-2.0	-	-		÷
L. Hoshall		9	5	19	-14	-1.5	_	_		_
							_	_		_
H. Hartley		17	33	52	-19	-1.1	_	_		_
PASSING										
Player	G	Effi	c	C-A-I	Pct	Yds	TD	Lg	Avo	ı/G
F. Folger	_		-	28-65-9	.430			-	Avy	_
G. Clark				9-18-2	.500			_		_
R. Hodges				4-6-0	.667			_		_
H. Hartley				6-12-2	.500			_		_
B. Frye		-		3-8-1	.375			_		_
P. Stephanz	_			1-1-0				5		_
RECEIVING										
Player	G	No.	,	Yds	Avg	TD	L	.g	Avg	ı/G
B. Mulligan	-	13		176	13.5	-		-		-
E. Austin	-	10		156	15.6	-		-		-
B. Duncan	-	6		88	14.7	-		-		-
T. Hughes	-	6		70	11.7	-		-		-
B. Cittadnio	-	2		52	26.0	-		-		-
J. Montgomery	-	5		30	6.0	-		-		-
B. Lyle	-	1		30	30.0	-	3	30		-
B. Herlong	-	2		24	12.0	-		-		-
P. Stephanz	-	2		20	10.0	-		-		-
B. Williams	-	2		18	9.0	-		-		-
L. Eisenberg	-	1		7	7.0	-		-		-
H. Hartley	-	1		5	5.0	-				-
SCORING					_	_	_	_		
Player C. Clark	TD	FG	Kick	Rush	Rcv	Pass	D	cp S	af I	Pts 10
G. Clark	3							_	_	18
B. Mulligan	3									18
L. Allen	1	-		-					_	6
E. Austin	<u>1</u> 1			_	-			_	_	6
F. Folger	<u>1</u> 1							_	-	6
T. Hughes L. Karl	1							_	_	6
L. NOII	- 1	_	_	_	_	_			-	0

RECEIVING									
Player	G	No.	Yd:	s	Avg	TD	Lg	A	vg/G
B. Mulligan	-	13	170	6	13.5	-	-		-
E. Austin	-	10	150	6	15.6	-	-		-
B. Duncan	-	6	88	8	14.7	-	-		-
T. Hughes	-	6	70	0	11.7	-	-		-
B. Cittadnio	-	2	57	2	26.0	-	-		-
J. Montgomery	-	5	30	0	6.0	-	-		-
B. Lyle	-	1	30	0 :	30.0	-	30		-
B. Herlong	-	2	24	4	12.0	-	-		-
P. Stephanz	-	2	20	0	10.0	-	-		-
B. Williams	-	2	18	8	9.0	-	-		-
L. Eisenberg	-	1		7	7.0	-	-		-
H. Hartley	-	1	!	5	5.0	-	_		-
SCORING									
Player	TD	FG	Kick	Rush	Rcv	Pass	Dxp	Saf	Pts
G. Clark	3	-		_	_				18
B. Mulligan	3	-	-	-	-	-	-	-	18
L. Allen	1	-	-	-	-	-	-	-	6
E. Austin	1	-	-	-	-	-	-	-	6
F. Folger	1	-	-	-	-	-	-	-	6
T. Hughes	1	-	-	-	-	-	-	_	6
L. Karl	1	-	-	-	-	-	-	_	6
P. Stephanz	1	-	-	-	-	-	-	-	6
J. Copley	-	-	1-3	-	-	-	-	_	1
PUNTING									
Player	No.	Yds	Avg	Lg	TB	FC	i20 !	50÷	Blk
-									
KICKOFF RETU	RNS								
Player	No.		Yds		Avg		TD		Lg
F. Folger	7		105		15.0		0		_
G. Clark	5		95		19.0		0		-
B. Mulligan	5		95		19.0		0		-
B. Frye	1		20		0.0		0		20
J. Montgomery	1		18		18.0		0		18
P. Stephanz	1		14		14.0		0		14
F Austin	1		0		0.0		0		_

PUNT RETUR	NS				
Player	No.	Yds	Avg	TD	Lg
F. Folger	33	296	9.0	0	-
H. Hartley	4	21	5.3	0	-
G. Clark	3	26	8.7	0	-
R. Hodges	1	10	10.0	0	10
B. Herlong	1	2	2.0	0	2
T. Hughes	1	1	1.0	0	1
B. Mulligan	1	0	0.0	0	0
INTERCEPTIO	NS				
Player	No.	Yds	Avg	TD	Lg
F. Folger	5	165	33.0	0	-
T. Hughes	5	56	11.2	1	-

Player	No.	Yds	Avg	TD	Lg
F. Folger	5	165	33.0	0	_
T. Hughes	5	56	11.2	1	-
P. Stephanz	2	19	9.5	0	-
J. Montgomery	2	3	1.5	0	-
L. Allen	1	40	40.0	1	40
B. Williams	1	15	15.0	0	15

FIELD GOA	LS							
Player	FGM-A	Pct	1-19	20-29	30-39 40-49	50+	Lg	1
-								

TOTAL OFFENS	E LEAD	ERS				
Player	G	Plays	Rush	Pass	Total	Avg/G
F. Folger	-	-	394	383	777	-
G. Clark	-	-	31	151	182	-
P. Stephanz	-	-	166	5	171	-

ALL PURPOSE	YARDA	GE LEAD	ERS					
Player	G	Rush	Rec	PR	KOR	IR	Total	Avg/G
F. Folger	-	394	0	296	105	165	960	-
B. Mulligan	-	150	176	0	95	0	421	-
P Stenhanz		166	20	٥	1/1	19	219	_

TACKLE LEADERS							
Player	G	UA	Α	Tot	TFL/Yds	Sacks/Yds	PBU
_							

CAUSED FUMBLES

Overall Record: 4-3-2 SC: 3-2-1 (7th)

Head Coach: Wallace Wade

Assistant Coaches: Eddie Cameron (Backfield), Dumpy Hagler (Line), Herschel Caldwell (End), Ace Parker, Carmen Falcone, Mike Karmazin (Asst. Line), John Hennemier (Freshman), Bob Cox (Asst. Freshman), Bill Bailey (Asst. Freshman), Buddy Mulligan (Asst. Freshman), Francis Harrison (Asst. Freshman)

Starting Lineup: LE Bill Duncan, LT Louis Allen, LG James Knotts, C Carl Perkinson, RG William Davis, RT Al DeRogatis, RE Ed Austin, QB John Montgomery, LH Fred Folger, RH Thomas Hughes, FB Paul Stephanz Captain: Al DeRogatis | Team MVP: William Davis

All-SC: Louis Allen

All-America: Al DeRogatis¹ | Academic All-America: -

Miscellaneous Awards: -

S 25	N.C. State	Α	T	0-0	20,000	Stephanz 8-58 rushing; Folger 6-196 punting; Hodges 2-6, 33 yards; Montgomery 2-33 receiving; Total offense: Duke 181, NCS 215
0 2	Tennessee	Н	T	7-7	22,000	Stephanz 13-41 rushing; Austin 24-yard TD pass from Folger; TENN HB Proctor 10-16, 180 yards & 1 TD; 1st downs: Duke 9, TENN 11
0 9	Navy	Н	W	28-7	25,000	Cox 15-107 rushing & 1 TD (60) + 5-17, 49 yards; Friedlund 4-54 rushing & 1 TD; Total offense: Duke 307, NAVY 253; Duke defense 3 INTs
0 16	Maryland (18/-)	N^1	W	13-12	22,000	Cox 10-75 rushing & 1 TD (82); Folger 7-35 rushing + 2-3, 75 yards & 1 TD; Hughes 67-yard TD reception; Total offense: Duke 266, MD 328
0 23	Virginia Tech (15/-)	N^2	W	7-0	13,500	Hughes 2-52 rushing & 1 TD (45); Folger 8-16, 73 yards + 3-138 punting; Total offense: Duke 198, VT 111; Duke defense 3 INTs
0 30	Georgia Tech (-/6)	Н	L	7-19	32,000	GT HB Queen 9-67 rushing; GT FB Ziegler 17-42 rushing & 1 TD; 1st downs: Duke 8, GT 15; Rushing yards: Duke 19, GT 199; Halftime: Duke, 7-6
N 6	Wake Forest (-/18)	Н	L	20-27	20,000	WF HB Sprock GW 10-yard TD rush (1:20; 4th); Duke final drive ends at WF 19 (0:00; 4th); Rushing yards; Duke 260, WF 162
N 13	George Washington	Н	W	62-0	12,000	Mounie 20-82 rushing & 2 TDs; Folger 2 TD rushes; Friedlund 3 INTs; Duncan 85-yard INT return for TD; Total offense: Duke 351, GW 138
N 20	North Carolina (-/5)	Α	L	0-20	44,500	UNC HB Justice 14-120 rushing & 1 TD; UNC E Weiner 2 TD receptions; Folger 19-61 rushing; Total offense: Duke 156, UNC 338

N¹ Washington, D.C.

	1st	2nd	3rd	4th	OT	Total
Duke	_	_	_	-	_	144
Opponents	_	-	_	-	-	92
TEAM STATIS	STICS			Duke	Орр	<u>onents</u>
SCORING				144		92
Points Per	Game			16.0		10.2
FIRST DOWNS				93		104
Rushing				55		61
Passing				32		40
Penalty				6		3
RUSHING YA				1,304		1,204
Yards gaine		ng		1,715		1,237
Yards lost i				411		33
Rushing At				400		375
Average Pe				3.2		3.2
Average Pe	er Game			144.9		133.8
TDs Rushin	g			15		_
PASSING YAI				798		1,188
Comp-Att-I	nt		5	3-151-10	77	-169-20
Average Pe	er Pass			5.3		7.0
Average Pe	er Catch			15.1		15.4
Average Pe	er Game			88.7		132.0
TDs Passin	g			4		7
TOTAL OFFE	NSE			2,102		2,392
Total Plays	s			551		554
Average P	er Play			3.8		4.3
Average P	er Game)		233.6		265.8
KICK RETURN	S			19		25
PUNT RETURN	IS: #-Yar	ds		28-266		33-364
INT RETURN:	#-Yards			20-320		10-87
KICK RETURN	AVERAG	E		19.4		20.5
PUNT RETURN	AVERAG	GE .		9.5		11.0
INT RETURN A	VERAGE			16.0		8.7
FUMBLES-LOS	T			21-14		27-19
PENALTIES-Ya	rds			32-334		50-481
Average Pe	er Game			37.1		53.4
PUNTS-Yards			6	2-2,496	64	1-2,200
Average Pe	er Punt			40.3		34.4
Net punt a				-		-
KICKOFFS-Yar				-		_
Average Pe	r Kick			-		-
Net kick av				-		_
TIME OF POSS		Game		_		_
3RD-DOWN Co				-		_
3rd-Down I				-		-
4TH-DOWN Co	nversion	ıs		_		_
4th-Down I				_		_
SACKS BY-Yard				_		_
TOUCHDOWNS)		21		14
FIELD GOALS-						
ON-SIDE KICK		-		_		_
RED-ZONE SCO						
RED-ZONE TO		NS				
PAT-ATTEMPTS			(18-2	1) 86%	(8-1	4) 57%
. 711 711 EMIL 15			(10 2	, 5570	(0 1	., 51 /0

RUSHING	•	Att	C-i-		Net	A	TD		A/C
Player J. Mounie	<u>G</u>	91	Gain 336	Loss 14	322	Avg 3.5	3	_Lg_	Avg/G
J. Friedlund	_	32	247	14	233	7.3	3		_
F. Folger		81	318	86	232	2.9	2	_	
B. Cox		57	332	135	199	3.5	2	_	
P. Stephanz		63	199	21	178	2.8	3	_	_
T. Hughes	_	23	133	13	120	5.2	1	_	
J. Brown		7	26	0	26	3.7	0	-	_
B. Williams	_	6	20	0	20	3.3	0	-	_
R. Hodges	_	20	63	47	16	0.8	1	_	_
B. Herlong		3	12	0	12	4.0	0	_	_
B. Frye	-	9	25	16	9	1.0	0	-	-
B. Duncan	-	1	0	9	-9	-9.0	0	-	-
E. McKeown	-	4	2	13	-11	-2.7	0	-	_
PASSING									
Player	G	Effic	C	C-A-I			TD	Lg	Avg/G
F. Folger	_		-	27-70-4				-	-
B. Cox				19-58-3				-	-
B. Frye	_			3-7-0				_	
R. Hodges	-			4-15-2				-	
E. McKeown	-	-		0-1-1	.000	(0	_	-
RECEIVING									
Player	G	No.	,	Yds	Avg	TD	ı	Lg	Avg/G
T. Hughes	-	15		237	15.8	2		-	
J. Friedlund	-	7		121	17.3	0		-	-
B. Duncan	-	7		66	9.4	0		-	-
J. Montgomery	-	6		87	14.5	0		-	-
C. Bryant	-	5		87	17.4	0		-	-
E. Austin	-	5		45	9.0	1		-	-
P. Stephanz	-	3		35	11.7	0		-	-
P. Lyons		1		35	35.0	0		35	_
M. Souchak	_	1		27	27.0	0		27	_
J. Brown	_	1		19	19.0	1		19	_
B. Cox	_	1		15	15.0	0		15	-
J. Mounie	_	1		3	3.0	0		3	
SCORING	TD	FC	V: ale	Duch	D	Dani			-6 D4-
Player J. Friedlund	TD 3	FG	Kick	Rush	Rcv	Pass	<u>D</u>	CP 3	af Pts - 18
T. Hughes	3								
P. Stephanz	3		-					-	
J. Mounie	3	_							10
M. Souchak			18-2	1 -					
F. Folger	2		10 2		_		_		- 12
B. Cox	2						_		- 12
B. Duncan	2	-			-	-	_	-	- 12
E. Austin	1	_			_	_	-	-	
J. Brown	1	-			_	_	_	-	
R. Hodges	1	-			-	-	-		- 6
PUNTING									
Player	No.	Yds	Αv	g Lg	TB	FC	i20	50	+ Blk
F. Folger	49	1,980	40		-	-	_		- 1
B. Cox	12	475	39.		_	-	-		- 1
B. Herlong	1	41	41.	0 41	-	-	-		- 0
KICKOFF RETU									
Player	No.		Yds		Avg		TD		Lg
J. Friedlund	12		257		21.4		0		_
F. Folger	2		59		29.5		0		-
T. Hughes	2		31		15.5		0		
B. Cox	2		23		11.5		0		
I Montgomery	1		8		8.0		Ω		8

J. Montgomery

PUNT RETURN	15				
Player	No.	Yds	Ava	TD	Lq
F. Folger	15	115	7.7	0	
B. Cox	11	120	10.9	0	-
R. Hodges	2	23	11.5	0	-
B. Duncan	1	0	0.0	1	-
INTERCEPTION	NS				
Player	No.	Yds	Avg	TD	Lg
J. Friedlund	6	92	15.3	0	-
F. Folger	5	107	21.4	0	-
T. Harris	4	10	2.5	0	-
T. Hughes	2	12	6.0	0	-
B. Duncan	1	85	85.0	1	85
L. Viau FIELD GOALS	1	4	4.0	0	4
FIELD GOALS Player	FGM-A	Pct 1-19 2	4.0 20-29 30-39		Lg Bik
FIELD GOALS Player TOTAL OFFEN	FGM-A SE LEADI	Pct 1-19 2	20-29 30-39	40-49 50+	Lg Blk
FIELD GOALS Player TOTAL OFFEN: Player	FGM-A	Pct 1-19 2	20-29 30-39 Rush Pa	40-49 50+ ss Total	
FIELD GOALS Player TOTAL OFFEN: Player F. Folger	FGM-A SE LEADI	Pct 1-19 2	20-29 30-39 Rush Pa 232 4	40-49 50+ ss Total	Lg Blk
FIELD GOALS Player TOTAL OFFEN: Player F. Folger B. Cox	FGM-A SE LEADI	Pct 1-19 2	Rush Pa: 232 4: 199 24	40-49 50+ ss Total 67 689 18 447	Lg Blk
FIELD GOALS Player TOTAL OFFEN: Player F. Folger	FGM-A SE LEADI	Pct 1-19 2	20-29 30-39 Rush Pa 232 4	40-49 50+ ss Total	Lg Blk
FIELD GOALS Player TOTAL OFFEN: Player F. Folger B. Cox	FGM-A SE LEADI G - -	Pct 1-19 2 ERS Plays - -	Rush Pa: 232 4: 199 24	40-49 50+ ss Total 67 689 18 447	Lg Blk
FIELD GOALS Player TOTAL OFFEN: Player F. Folger B. Cox J. Mounie	FGM-A SE LEADI G - -	Pct 1-19 2 ERS Plays - -	Rush Pa: 232 4: 199 2: 322	40-49 50+ ss Total 57 689 18 447 0 322	Lg Blk Avg/G -
FIELD GOALS Player TOTAL OFFEN: Player F. Folger B. Cox J. Mounie ALL PURPOSE	SE LEADI G - - -	Pct 1-19 2	Rush Par 232 4: 199 2: 322 : PR KOI	40-49 50+ ss Total 57 689 18 447 0 322 R IR Total	Avg/G
FIELD GOALS Player TOTAL OFFEN: Player F. Folger B. Cox J. Mounie ALL PURPOSE Player	SE LEADI G - - -	Pct 1-19 2 ERS Plays E LEADERS Rush Rec	Rush Pa: 232 4: 199 2: 322 PR K0 0 25	40-49 50+ ss Total 57 689 18 447 0 322 R IR Total 7 92 703	Avg/G Avg/G
FIELD GOALS Player TOTAL OFFEN: Player F. Folger B. Cox J. Mounie ALL PURPOSE Player J. Friedlund	FGM-A SE LEADI G YARDAG G	Pct 1-19 2 ERS Plays ELEADERS Rush Rec 233 12	Rush Pa 232 49 199 20 322 2 2 PR K00 1 0 25	40-49 50+ ss Total 57 689 18 447 0 322 R IR Total 7 92 703	Avg/G

CAUSED FUMBLES

Roanoke, Va.

1949

Overall Record: 6-3 SC: 4-2 (4th)

Head Coach: Wallace Wade

Assistant Coaches: Eddie Cameron (Backfield), Dumpy Hagler (Line), Herschel Caldwell (End), Ace Parker, Carmen Falcone, Mike Karmazin, Edward Austin, Horace Hendrickson (Freshman), Bob Cox (Asst. Freshman), Bill Davis (Asst. Freshman), Bill Duncan (Asst. Freshman)

Starting Lineup: OFFENSE: LE Corren Youmans, LT Louis Allen, LG James Knotts, C J.E. Gibson, RG Carl James, RT John Reese, RE Tommy Hughes, OB John Montgomery, LH Billy Cox, RH Jack Friedlund, FB Jack Mounie; DEFENSE: LE Blaine Earon, LT Jim Young, LG Ed Cavanaugh, C Louis Viau, RG Zander Sherrill, RT Bob Anderson, RE J.F. Gibson, OB George Skipworth, HB Tommy Harris, HB James Brown, FB Paul Stephanz Captain: Louis Allen | Team MVP: Louis Allen

All-SC: Louis Allen, Billy Cox

All-America: Louis Allen³, Billy Cox^{HM} | Academic All-America: – Miscellaneous Awards: SC Coach of the Year (Wallace Wade)

S 24	Richmond	Н	W	67-0	12,000	Cox 17-95 rushing & 3 TDs; Mounie 18-72 rushing & 2 TDs; Stephanz 5-34 rushing & 2 TDs; Rushing yards: Duke 383, RICH O
0 1	Tennessee	Α	W	21-7	40,000	Cox 11-18, 172 & 2 TDs + 10-331 punting; Stephanz 13-67 rushing; Duke defense 5 INTs (Skipworth 3); Total offense: Duke 240, TENN 76
0 8	Navy (14/-)	Α	L	14-28	22,000	NAVY HB Powers GW 20-yard TD pass from QB Zastrow (6:40; 4th); Cox 19-25 rushing & 1 TD; Total offense: Duke 218, NAVY 505
0 15	N.C. State	Н	W	14-13	20,000	NCS K Westbrook PATA wide right (0:07; 4th); Mounie 23-97 rushing & 1 TD; Cox 22-22 rushing & 1 TD + 9-18, 147 yards
0 22	Virginia Tech	Н	W	55-7	10,000	Cox 13-106 rushing & 2 TDs; Friedlund 7-93 rushing & 2 TDs; Wild 6-8, 99 yards & 1 TD; Viau 30-yard INT return for TD
0 29	Georgia Tech	Α	W	27-14	38,000	Earon 16 tackles, 9.0 TFL, 4.0 QB sacks & 2 CFs; Mounie 18-43 rushing & 3 TDs; Cox 11-17, 130 & 1 TD + 21-42 rushing; Duke defense 3 INTs
N 5	Wake Forest (16/-)	Н	L	7-27	35,000	WF HB Gregus 26-95 rushing & 2 TDs; Wild 8-12, 147 yards & 1 TD; Rushing yards: Duke 17, WF 189; 1st downs: Duke 8, WF 17
N 12	George Washington	Α	W	35-0	9,823	Cox 16-82 rushing & 1 TD, 9-16, 121 & 1 TD + 4-174 punting; Duke defense 6 INTs (Skipworth 3); Total offense: Duke 401, GW 195
N 19	North Carolina	Н	L	20-21	57,500	UNC HB Justice 3 TDs (2 pass); UNC E Weiner 7-105 receiving & 2 TDs + block of Souchak 27-yard FGA (0:00; 4th); Cox 22-149 rushing & 2 TDs

	1st	2nd	3rd	4th	OT	Total
Duke	-	-	-	-	-	260
Opponents	-	-	-	-	-	117
TEAM STATIS	STICS			Duke	Орр	<u>onents</u>
SCORING				260		117
Points Per				28.9		13.0
FIRST DOWNS				112		102
Rushing				68		67
Passing				41		33
Penalty				3		2
RUSHING YA	RDAGE			1,492		980
Yards gain	ed rushir	ng		1,870		560
Yards lost	rushing			378		420
Rushing At	tempts			409		355
Average Pe	r Rush			3.6		2.7
Average Pe	er Game			165.8		108.9
TDs Rushin	ıg			25		-
PASSING YA	RDAGE			1,185		1,153
Comp-Att-I	nt		8	6-166-9	82	-189-26
Average Pe				7.1		6.1
Average Pe	er Catch			13.8		14.1
Average Pe	er Game			131.7		128.1
TDs Passin	g			8		8
TOTAL OFFE	NSE			2,677		2,133
Total Play	s			575		544
Average P	er Play			4.7		3.9
Average P	er Game)		297.4		237.0
KICK RETURN	S: #-Yard	ds		26-519		43-728
PUNT RETURN	IS: #-Yar	ds		33-346		21-327
INT RETURNS	: #-Yards	5		26-318		9-83
KICK RETURN	AVERAG	E		20.0		16.8
PUNT RETURN	AVERAC	GE		10.5		10.8
INT RETURN A	VERAGE			12.2		9.2
FUMBLES-LOS	T			13-9		26-11
PENALTIES-Ya	rds			42-401		59-438
Average Pe	er Game			44.6		48.7
PUNTS-Yards			5	8-2,136	5	7-2,202
Average Pe	er Punt			36.8		38.6
Net punt a	verage			-		-
KICKOFFS-Yar	ds			-		-
Average Pe	er Kick			-		-
Net kick av	/erage			-		_
TIME OF POSS	ESSION/	Game		-		_
3RD-DOWN Co	nversion	ns		-		_
3rd-Down I	Pct			_		_
4TH-DOWN Co	nversior	ıs		-		_
4th-Down	Pct			-		_
SACKS BY-Yar				-		_
TOUCHDOWNS)		38		17
FIELD GOALS-				-		_
ON-SIDE KICK				_		_
RED-ZONE SC				_		_
RED-ZONE TO		NS		_		
PAT-ATTEMPTS			(32-3	8) 84%	(13-1	7) 76%
			,			

RUSHING										
Player	G	Att	Gain	Loss	Net	Avg	TD	10		vg/G
B. Cox	-	154	745	256	489	3.2	10			-
J. Mounie		103	312	16	296	2.8	9	_		
J. Friedlund		28	209	29	180	6.4	2	_	_	
P. Stephanz	_	40	179	3	176	4.4	3	_	_	
T. Powers	_	27	157	6	151	5.3	0	_	_	
G. Wild		26	159	10	149	5.7	1	_	_	
J. Self	_	16	61	20	41	2.5	0	_	_	
F. Schoonmaker	_	13	38	21	17	1.3	0	_	_	
M. Souchak		1	0	3	-3	-3.0	0	_	_	
C. Youmans		1	0	4		-4.0	0	-	_	-
C. Toullians			U	4	-4	-4.0	U	_		
PASSING										
Player	G	Effic		C-A-I	Pct	Vd	s TD		. /	vg/G
B. Cox		EIII		59-118-7	.500				y <i>r</i>	149/0
	-								_	-
G. Wild J. Self				19-29-1 8-17-1	.655 .471			_	_	-
P. Stephanz				0-2-0	.000		8 <u>2</u> 0 0	_	_	
r. stephanz				0-2-0	.000		0 0	_	_	
RECEIVING										
		N.		/ds	A	TD				···· /c
Player T. Hughos	<u>G</u>	No. 25		1 as 129	Avg 13.2	TD		Lg_	- 4	vg/G
T. Hughes						2		-		- -
M. Souchak		16		171	13.1 24.4			_		
C. Youmans		7		171		2		-		
J. Montgomery	-	11		138	12.5	0		-		-
P. Stephanz		10		101	10.1	0				
T. Powers		7		90	12.9	2		_		
J. Friedlund	_									
		7		76	10.9	1		-		
F. Schoonmaker	-	1		45	45.0	1		- 45		Ξ
	-							45 -		\equiv
F. Schoonmaker J. Kirby	-	1		45	45.0	1				=
F. Schoonmaker J. Kirby SCORING		2		45 26	45.0 13.0	0		-	_	
F. Schoonmaker J. Kirby SCORING Player	TD	1	Kick	45 26	45.0	1		-	Saf	Pts
F. Schoonmaker J. Kirby SCORING Player B. Cox	TD	2	Kick	45 26	45.0 13.0	0		-	Saf	Pts 60
F. Schoonmaker J. Kirby SCORING Player B. Cox J. Mounie	TD 10 9	1 2 FG -		45 26 Rush 	45.0 13.0 Rcv –	1 0 Pas	s D -	xp	=	Pts 60 54
F. Schoonmaker J. Kirby SCORING Player B. Cox J. Mounie M. Souchak	TD 10 9 2	1 2 FG - -	Kick -	45 26 Rush 3	45.0 13.0 Rcv - -	1 0 Pas -	s D -	xp	=	Pts 60 54 44
F. Schoonmaker J. Kirby SCORING Player B. Cox J. Mounie M. Souchak J. Friedlund	10 9 2 3	1 2 FG -		45 26 Rush 	45.0 13.0 Rcv –	1 0 Pas	s D -	xp	=	Pts 60 54 44 18
F. Schoonmaker J. Kirby SCORING Player B. Cox J. Mounie M. Souchak J. Friedlund T. Powers	10 9 2 3	1 2 FG	32-38	845 26 Rush 3 	45.0 13.0 Rcv - - -	Pas	s D	xp	- - - -	Pts 60 54 44 18
F. Schoonmaker J. Kirby SCORING Player B. Cox J. Mounie M. Souchak J. Friedlund T. Powers P. Stephanz	TD 10 9 2 3 3 3 3	1 2 FG - -	32-38	845 26 Rush 3 	45.0 13.0 Rcv - -	1 0 Pas -	s D - -	xp	=	Pts 60 54 44 18 18 18
F. Schoonmaker J. Kirby SCORING Player B. Cox J. Mounie M. Souchak J. Friedlund T. Powers	10 9 2 3	1 2 FG	32-38	845 26 Rush 3 	45.0 13.0 Rcv - - -	Pas	s D	xp	- - - -	Pts 60 54 44 18
F. Schoonmaker J. Kirby SCORING Player B. Cox J. Mounie M. Souchak J. Friedlund T. Powers P. Stephanz C. Youmans T. Harris	10 9 2 3 3 3 2	1 2 FG	32-38	### Rush	45.0 13.0 Rcv - - -	Pas	s D	xp	- - - -	Pts 60 54 44 18 18 18
F. Schoonmaker J. Kirby SCORING Player B. Cox J. Mounie M. Souchak J. Friedland T. Powers P. Stephanz C. Youmans	10 9 2 3 3 3 2	FG	32-38	### Rush	45.0 13.0 Rcv - - - - -	Pas	s D	- xxp		Pts 60 54 44 18 18 18 12
F. Schoonmaker J. Kirby SCORING Player B. Cox J. Mounie M. Souchak J. Friedlund T. Powers P. Stephanz C. Youmans T. Harris	TD 10 9 2 3 3 3 2 1 1 1 1	FG	32-38	Rush	45.0 13.0 Rcv - - - - -	Pas	s D	- xxp		Pts 60 54 44 18 18 18 12 6
F. Schoonmaker J. Kirby SCORING Player B. Cox J. Mounie M. Souchak J. Friedlund T. Powers P. Stephanz C. Youmans T. Harris F. Schoonmaker G. Skipworth L. Viau	TD 10 9 2 3 3 3 2 1 1 1	FG	32-38	### Rush	45.0 13.0 Rcv - - - - - - -	Pas	s D	- xp		Pts 60 54 44 18 18 18 12 6 6
F. Schoonmaker J. Kirby SCORING Player B. Cox M. Souchak J. Friedlund T. Powers P. Stephanz C. Youmans T. Harris F. Schoonmaker G. Skipworth	TD 10 9 2 3 3 3 2 1 1 1 1	FG	32-38	45 26 Rush 3 	45.0 13.0 Rcv - - - - - - -	Pas	s D			Pts 60 54 44 18 18 12 6 6 6
F. Schoonmaker J. Kirby SCORING Player B. Cox J. Mounie M. Souchak J. Friedlund J. Friedlund T. Powers P. Stephanz C. Youmans T. Harris F. Schoonmaker G. Skipworth L. Viau G. Wild	TD 10 9 2 3 3 3 2 1 1 1 1 1 1	FG	32-38	45 26 Rush 3 	45.0 13.0 Rcv - - - - - - - - -	11 1 0 0 Pass	s D -		-	Pts 60 54 44 18 18 12 6 6 6 6
F. Schoonmaker J. Kirby SCORING Player B. Cox M. Souchak J. Friedlund T. Powers P. Stephanz C. Youmans T. Harris F. Schoonmaker G. Skipworth L. Viau G. Wild PUNTING	10 9 2 3 3 3 2 1 1 1	FG	32-38	### Rush	### 45.0 13.0 Rcv	Pas	s D			Pts 60 54 44 18 18 12 6 6 6 6 6
F. Schoonmaker J. Kirby SCORING Player B. Cox J. Mounie M. Souchak J. Friedlund T. Powers P. Stephanz C. Youmans T. Harris F. Schoonmaker G. Skipworth L. Viau G. Wild PUNTING Player	10 9 2 3 3 3 2 1 1 1	1 2 FG Yds	32-38 	### Rush	45.0 13.0 Rcv - - - - - - - - -	11 1 0 0 Pass	s D -		-	Pts 60 54 44 18 18 12 6 6 6 6 6 6 6 Blk
F. Schoonmaker J. Kirby SCORING Player B. Cox M. Souchak J. Friedlund T. Powers P. Stephanz C. Youmans T. Harris F. Schoonmaker G. Skipworth L. Viau G. Wild PUNTING	10 9 2 3 3 3 2 1 1 1	FG	32-38	### Rush	### 45.0 13.0 Rcv	Pas	s D	xp		Pts 60 54 44 18 18 12 6 6 6 6 6
F. Schoonmaker J. Kirby SCORING Player B. Cox J. Mounie M. Souchak J. Friedlund T. Powers P. Stephanz C. Youmans T. Harris F. Schoonmaker G. Skipworth L. Viau G. Wild PUNTING Player	10 9 2 3 3 3 2 1 1 1	1 2 FG Yds	32-38 	8ush	### 45.0 Rcv	Pas	s DD -	xp	- - - - - - - - -	Pts 60 54 44 18 18 12 6 6 6 6 6 6 6 Blk
F. Schoonmaker J. Kirby SCORING Player B. Cox J. Mounie M. Souchak J. Friedlund T. Powers P. Stephanz C. Youmans T. Harris F. Schoonmaker G. Skipworth L. Viau G. Wild Player B. Cox	10 9 2 3 3 3 2 1 1 1 1 1 1 5 1	1 2 FG Yds 1,865	32-38 	### Rush Rush	### 45.0 Rcv	Pas	s DD		- - - - - - - - -	Pts 60 54 44 18 18 12 6 6 6 6 6 6 6 Blk 2
F. Schoonmaker J. Kirby SCORING Player B. Cox M. Souchak J. Friedlund T. Powers P. Stephanz C. Youmans T. Harris F. Schoonmaker G. Skipworth L. Viau G. Wild PUNTING Player B. Cox R. Bickel	10 9 2 3 3 3 2 1 1 1 1 1 1 5 1 3	FG	32-38	Rush	45.0 13.0 Rcv - - - - - - - - - - - - - - - - - - -	Pas	s D		- - - - - - - - - - -	Pts 60 54 44 18 18 12 6 6 6 6 6 6 6 6 6 6 6 6 6 6 6 0 0 0 0
F. Schoonmaker J. Kirby SCORING Player B. Cox J. Mounie M. Souchak J. Friedlund T. Powers P. Stephanz C. Youmans T. Harris F. Schoonmaker G. Skipworth L. Viau G. Wild PUNTING Player B. Cox R. Bickel J. Self	TD 10 9 2 3 3 3 2 1 1 1 1 1 1 1 1 8No.	FG	32-386 	Rush	45.0 13.0 Rcv - - - - - - - - - - - - - - - - - - -	Pass	s D		- - - - - - - - - - - - -	Pts 60 54 44 18 18 18 12 6 6 6 6 6 6 6 6 0 0 0 0 0
F. Schoonmaker J. Kirby SCORING Player B. Cox J. Mounie M. Souchak J. Friedlund T. Powers P. Stephanz C. Youmans T. Harris F. Schoonmaker G. Skipworth L. Viau G. Wild PUNTING Player B. Cox R. Bickel J. Self	TD 10 9 2 3 3 3 2 1 1 1 1 1 3 No.	FG	32-386 	Rush	45.0 13.0 Rcv - - - - - - - - - - - - - - - - - - -	Pass	s D		- - - - - - - - - - - - -	Pts 60 54 44 18 18 18 12 6 6 6 6 6 6 6 6 0 0 0 0 0
F. Schoonmaker J. Kirby SCORING Player B. Cox M. Souchak J. Friedlund T. Powers P. Stephanz C. Youmans T. Harris F. Schoonmaker G. Skipworth L. Viau G. Wild PUNTING Player B. Cox R. Bickel J. Self G. Wild	TD 10 9 2 3 3 3 2 1 1 1 1 1 3 No.	FG	32-386 	Rush	45.0 13.0 Rcv - - - - - - - - - - - - - - - - - - -	Pass	s D		- - - - - - - - - - - - -	Pts 60 54 44 18 18 18 12 6 6 6 6 6 6 6 6 0 0 0 0 0
F. Schoonmaker J. Kirby SCORING Player B. Cox M. Souchak J. Friedlund J. Friedlund J. Friedlund T. Powers P. Stephanz C. Youmans T. Harris F. Schoonmaker G. Skipworth L. Viau G. Wild PUNTING Player B. Cox R. Bickel J. Self G. Wild KICKOFF RETUI	TD 10 9 2 3 3 3 2 1 1 1 1 1 5 3 2 2	FG	32-383-3-3-3-3-3-3-3-3-3-3-3-3-3-3-3-3-3	Rush	45.0 13.0 Rcv	Pass	s D		- - - - - - - - - - - - -	Pts 60 54 44 18 18 18 12 6 6 6 6 6 6 6 6 0 0 0 0 0
F. Schoonmaker J. Kirby SCORING Player B. Cox J. Mounie M. Souchak J. Friedlund T. Powers P. Stephanz C. Youmans T. Harris F. Schoonmaker G. Skipworth L. Viau G. Wild PUNTING Player B. Cox R. Bickel J. Self G. Wild KICKOFF RETUI Player	TD 10 9 2 3 3 3 2 1 1 1 1 1 No. 51 3 2 2 RNS No.	FG	32-383-3-3-3-3-3-3-3-3-3-3-3-3-3-3-3-3-3	Rush	45.0 13.0 Rcv	Pass	s D		- - - - - - - - - - - - -	Pts 60 54 44 18 18 18 12 6 6 6 6 6 6 0 0 0 0 Lg
F. Schoonmaker J. Kirby SCORING Player B. Cox J. Mounie M. Souchak J. Friedlund T. Powers P. Stephanz C. Youmans T. Harris F. Schoonmaker G. Skipworth L. Viau G. Wild PUNTING Player B. Cox R. Bickel J. Self G. Wild	10 9 2 3 3 3 2 1 1 1 1 1 1 1 1 1 1 1 1 1 1 1	FG	32-38 	Rush	45.0 13.0 Rcv	Pass	i200	- xxp	- - - - - - - - - - - - -	Pts 60 54 44 18 18 18 12 6 6 6 6 6 8 Blk 2 0 0 0 0 0 0 0 0 0 0 0 0 0 0 0 0 0 0
F. Schoonmaker J. Kirby SCORING Player B. Cox M. Souchak J. Friedlund T. Powers P. Stephanz C. Youmans T. Harris F. Schoonmaker G. Skipworth L. Viau G. Wild PUNTING Player B. Cox R. Bickel J. Self G. Wild KICKOFF RETUI Player L. Powers J. Mounie	10 9 2 3 3 3 2 1 1 1 1 1 1 1 1 1 1 1 1 1 1 1	FG	32-38	Rush	45.0 13.0 Rev	Pass	i200	- xxp	- - - - - - - - - - - - -	Pts 60 54 44 18 18 18 12 6 6 6 6 6 6 6 6 C C C C C C C C C C C

6.0 1.0

G. Wild T. Chambers

Player	No.	Yds	A۱	rg .	1	D	Lg
G. Skipworth	17	141	8	.3		0	_
T. Powers	16	205	12	.8		0	-
INTERCEPTION	ONS						
Player	No.	Yds	Αν	rq	T	D.	Lg
G. Skipworth	9	88	9.	.8		1	_
J. Brown	5	51	10	.2		0	-
L. Viau	3	36	12.	.0		1	-
T. Harris	2	50	25.	.0		1	_
T. Powers	2	30	15.	.0		0	-
R. Bickel	1	29	29.	.0		0	29
L. Higgins	1	24	24.	.0		0	24
J. Young	1	5	5.	.0		0	5
C. Perkinson	1	5	5	.0		0	5
			J.	.0		U	J
L. Allen	1	0	0.			0	-
FIELD GOALS Player –	FGM-A	0 Pct 1-19		.0	-49	0	Lg Blk
FIELD GOALS Player – TOTAL OFFEI	FGM-A	0 Pct 1-19	0.	.0		0	_
L. Allen FIELD GOALS Player TOTAL OFFEI Player B. Cox	FGM-A	0 Pct 1-19 ERS	20-29 30	.0)-39 40	1	0 50 +	Lg Blk
FIELD GOALS Player – TOTAL OFFEI Player	FGM-A	0 Pct 1-19 ERS	20-29 30 Rush	0 0-39 40 Pass	1	0 50+ Fotal	Lg Blk
FIELD GOALS Player TOTAL OFFEI Player B. Cox G. Wild ALL PURPOS	FGM-A NSE LEAD G E YARDAG	Pct 1-19 ERS Plays GE LEADERS	0. 20-29 30 Rush 489 149	Pass 779 288	1	0 50+ Fotal ,268 437	Lg Bik Avg/G
FIELD GOALS Player TOTAL OFFEI Player B. Cox G. Wild ALL PURPOS Player	FGM-A NSE LEAD G -	Pct 1-19 ERS Plays GE LEADERS Rush Re	0 20-29 30 Rush 489 149	0 0-39 40 Pass 779 288 KOR	IR	0 50+ Fotal ,268 437	Lg Bik Avg/G
FIELD GOALS Player TOTAL OFFEI Player B. Cox	FGM-A NSE LEAD G E YARDAG	Pct 1-19 ERS Plays SE LEADERS Rush Re 151 9	0. 20-29 30 Rush 489 149	Pass 779 288	1	0 50+ Fotal ,268 437	Lg Bik Avg/G

G UA A Tot TFL/Yds Sacks/Yds PBU

TACKLE LEADERS Player

Overall Record: 7-3 SC: 5-2 (6th)

Head Coach: Wallace Wade

Assistant Coaches: Eddie Cameron (Backfield), Dumpy Hagler (Line), Herschel Caldwell (End), Ace Parker, Carmen Falcone, Mike Karmazin, William Hickman, Horace Hendrickson (Freshman), Bob Cox (Asst. Freshman), Bill Duncan (Asst. Freshman), Louis Viau (Asst. Freshman)

Starting Lineup: OFFENSE: LE Mike Souchak, LT Dan Adams or James Young, LG Don Knotts or Bob Dayton, C Jim Ed Gibson, RG Carl James, RT Robert Anderson or Jim Logan, RE Corren Youmans, QB Carson Leach or Dudley Hager, LHB Billy Cox, RHB Tom Powers, FB Jack Mounie; DEFENSE: LE Blaine Earon, LT James Lawrence, LG Carson Leach, C Bill Keziah, RG Zander Sherrill, RT Ed Cavanaugh, RE J.F. Gibson, QB Gene Grune, LHB Bob Bickel, RHB Billy Lea, FB John Carey or Ray Green; SPECIAL TEAMS: K Mike Souchak, P Billy Cox, H Richard Sommers

Captain: Billy Cox | Team MVP: Billy Cox

All-SC: Billy Cox, Blaine Earon

All-America: Billy Cox1, Blaine Earon1 | Academic All-America: -

Miscellaneous Awards: -

S 23	South Carolina (16/-)	Α	W	14-0	28,000	Cox 13-30, 138 yards + 21-46 rushing; Mounie 20-54 rushing & 1 TD; Powers 9-61 rushing + 4-52 receiving; Total offense: Duke 320, SCAR 184
S 30	Pittsburgh (16/-)	Н	W	28-14	25,000	Cox 9-16, 165 yards & 1 TD, 24-60 rushing + 5-174 punting; Powers 3-78 receiving & 2 TDs; PITT 0B Bestwick 5-10, 46 yards & 4 INTs
0 7	Tennessee (14/-)	Н	L	7-28	30,000	TENN HB Lauricella 10-62 rushing & 1 TD; Cox 12-20, 143 yards + 11-447 punting; Rushing yards: Duke 39; TENN 221; TENN defense 4 INTs
0 14	N.C. State	Α	W	7-0	16,500	Mounie GW 5-yard TD rush (11:28; 4th); Cox 22-36, 191 yards; Youmans 12-99 receiving; Duke defense 5 INTs (Keziah 2) & 2 FRs
0 21	Richmond	Α	W	41-0	4,000	Powers 9-96 rushing & 3 TDs (5, 35 & 5) + 4-180 receiving & 3 TDs (66, 48 & 46) [6 TDs ties NCAA game record]; Cox 6-12, 213 yards & 3 TDs
0 28	Maryland	Н	L	14-26	20,000	MD HB Modzelewski 18-124 rushing; MD HB Shemonski 12-97 rushing & 2 TDs; Cox 17-26, 175 yards; Total offense: Duke 327, MD 321
N 4	Georgia Tech	Н	W	30-21	30,000	Mounie GW 2-yard TD rush (4th); Cox 12-32, 133 yards + 27-144 rushing & 1 TD; GT led 21-0 after 1st quarter; Wade's 200th career victory
N 11	Wake Forest	Н	L	7-13	25,000	WF FB Miller 27-90 rushing; WF HB Scarton 17-85 rushing & 1 TD; Cox 6-17, 109 yards + 21-29 rushing; Rushing yards: Duke 55, WF 177
N 18	Virginia Tech	N^1	W	47-6	5,000	Cox 7-15, 77 yards & 2 TDs + 14-73 rushing & 1 TD; Duke defense 1 INT & 3 FRs; Total offense: Duke 369, VT 133; Halftime: Duke, 27-6
N 25	North Carolina	Α	W	7-0	40,000	Cox 4-12, 62 yards & 1 TD, 23-81 rushing + 7-236 punting; Six UNC drives end inside Duke 25; Total offense: Duke 190, UNC 235

N¹ Winston-Salem, N.C.

	1st	2nd	3rd	4th	OT.	Tota
Duke	-	-	-	-	-	202
Opponents	-	-	-	-	-	108
TEAM STATI	STICS			Duke	Орр	onents
SCORING				202		108
Points Per	Game			20.2		10.8
FIRST DOWNS				147		126
Rushing				71		89
Passing				69		29
Penalty				5		-
RUSHING YA	RDAGE			1,357		1,41
Yards gain		na		1,704		1,89
Yards lost				347		48
Rushing At				423		44
Average Po				3.2		3.
Average Po				135.7		141.
TDs Rushir				17		
PASSING YA	,			1,639		66
Comp-Att-			121-	235-17	66	-144-2
Average Po			121	7.0	- 00	4.
Average Po				13.5		10.
Average Po				163.9		66.
TDs Passin				103.9		00.
				2,996		2,07
TOTAL OFFE						
Total Play				658		59
Average P				4.6		3.
Average P				299.6		207.
KICK RETURN				27-507		38-56
PUNT RETURI				35-281		24-36
INT RETURNS				17-282		20-33
KICK RETURN				18.8		14.
PUNT RETURI				8.0		15
INT RETURN /				16.6		16.
FUMBLES-LOS				18-9		27-1
PENALTIES-Ya				40-367		58-50
Average Po				36.7		50.
PUNTS-Yards			50)-1,802	5	8-2,09
Average Po				36.0		36
Net punt a				-		
KICKOFFS-Yar				27-507		38-56
Average Po				18.8		14.
Net kick a						
TIME OF POSS				-		
3RD-DOWN Co	onversio	ns		-		
3rd-Down	Pct			-		
4TH-DOWN Co	onversio	ns		-		
4th-Down	Pct			_		
SACKS BY-Yar	ds			-		
TOLICLIDOWN	SCORE	D		29		1
TOUCHDOWN:	ATTEMP	TS		-		
				-		
FIELD GOALS-	S					
FIELD GOALS- On-Side Kick				-		-
FIELD GOALS ON-SIDE KICK RED-ZONE SC RED-ZONE TO	ORES	'NS		-		

280

RUSHING										
Player	G	Att	Gain	Loss			TD	Lg	A۱	/g/G
B. Cox		191	765	198	567	2.9	3	-		-
J. Mounie	-	111	335	5	330	2.9	7			
T. Powers		53	253	61	192	3.6	3			
C. Smith		19	130	25	105	5.5	1_			
G. Wild		22	95	43	52	2.4	0	-		_
J. Self		9	43	0	43	4.8	1	-		
H. Field		7	43	12	31	4.5	1	_		
W. Eanes		8	22	3	19	2.4	0	_	_	_
M. Souchak		3	8	0	8	2.7	1	_	_	
PASSING										
Player	G	Effic		C-A-I	Pct	Vde	TD	La	۸۰	/g/G
B. Cox		-		-206-15	.524					-
T. Powers				2-4-1	.500				_	
W. Eanes				4-5-0	.800					
G. Wild				7-17-4	.412					
J. Mounie		-		0-2-0	.000					
J. Self				0-1-0	.000			_		_
0. 5011				010	.000				_	
RECEIVING										
Player	G	No.	γ	'ds	Avg	TD		Lg	A۱	rg/G
C. Youmans		40		46	11.2	1		_		-
T. Powers	_	26		43	17.0	6		_		
M. Souchak		27		26	15.8	2				_
J. Mounie		10		26	12.6	0		_		
E. Brooks		7		86	12.3	0		_		-
C. Smith	_	5		34	6.8	0		_		_
J. Self	_	4		34	8.5	1		-		-
B. Cox		1			26.0	0	- 7	26		_
D. Hager	_	1		18	18.0	0		18		_
SCORING										
Player	TD	FG	Kick	Rush	Rcv	Pass	D	cp S	af	Pts
T. Powers	9	-	0-0	-	-	-		-	-	54
M. Souchak	3	-	26-29	-	-	-		-	-	44
J. Mounie	7	-	0-0	-	-	-		-	-	42
B. Cox	3	-	0-0	-	-	-		-	-	18
H. Field	2	-	0-0	-	-	-		-	-	12
J. Self	2	-	0-0	-	-	-		-	-	12
R. Bickel	1	-	0-0	-	-	-		-	-	6
C. Smith	1	-	0-0	-	-	-		-	-	6
C. Youmans	1	-	0-0	-	-	-		-	-	6
TEAM		-	_	-	-				_	2
PUNTING										
Player	No.	Yds	Avg		TB	FC	i20	50	+	Blk
B. Cox	50	1,802	36.0) –					_	2
KICKOFF RET					_					
Player	No.		Yds		Avg		TD			Lg
M. Souchak	6		95		15.8		0			_
T. Powers	5		100		20.0		0			-
H. Field	4		158		39.5		1			92
B. Cox	3		60		20.0		0			-
J. Mounie	3		31		10.3		0			-
J. Self	3		31		10.3		0			-
C. Smith	2		18		9.0		0			-

J. Carey

Player G. Grune			Avq		TD	Lq	
	21	136	6.5	5	0	_	
H. Field	6	55	9.2	2	0		
T. Powers	3	41	13.7	7	0	_	
R. Sommers	3	38	12.7	7	0	_	
C. Smith	1	10	10.0)	0	10	
B. Earon	1	1	1.0)	0	1	
INTERCEPTI	ONS						
Player	No.	Yds	Avg	1	TD	Lg	
R. Bickel	4	118	29.5	5	1	59	
B. Keziah	4	60	15.0)	0	_	
G. Grune	3	61	20.3	3	0	-	
	3	14	4.7	7	0	-	
T. Powers			40.0	`			
T. Powers C. Leach	1	18	18.0)	0	18	
		18 11	18.0		0		
C. Leach	1 1 1 S	11 0 Pct 1-19	11.0 0.0)	0	18 11 - Lg Bik	
C. Leach R. Berger R. Sommers FIELD GOAL Player TOTAL OFFE Player	1 1 1 S	11 0 Pct 1-19	11.0 0.0 20-29 30- Rush) -39 40-4 Pass	0 0 0 9 50+	11 - Lg Bik	
C. Leach R. Berger R. Sommers FIELD GOAL: Player TOTAL OFFE Player B. Cox	1 1 1 S FGM-A	11 0 Pct 1-19	11.0 0.0 20-29 30- Rush 567	Pass 1,428	0 0 9 50+ Total 1,995	11 - Lg Bik	
C. Leach R. Berger R. Sommers FIELD GOAL Player TOTAL OFFE Player	1 1 1 S FGM-A NSE LEAD G	Pct 1-19 ERS Plays	11.0 0.0 20-29 30- Rush) -39 40-4 Pass	0 0 0 9 50+	11 - Lg Bik	
C. Leach R. Berger R. Sommers FIELD GOAL: Player - TOTAL OFFE Player B. Cox J. Mounie	S FGM-A NSE LEAD G -	Pct 1-19 ERS Plays	11.0 0.0 20-29 30- Rush 567	Pass 1,428	0 0 9 50+ Total 1,995	11 - Lg Bik	
C. Leach R. Berger R. Sommers FIELD GOAL: Player - TOTAL OFFE Player B. Cox J. Mounie	S FGM-A NSE LEAD G -	Pct 1-19 ERS Plays	11.0 0.0 20-29 30- Rush 567 330	Pass 1,428	0 0 0 9 50+ Total 1,995 330	Lg Bik	
C. Leach R. Berger R. Sommers FIELD GOAL: Player TOTAL OFFE Player B. Cox J. Mounie ALL PURPOS Player T. Powers	1 1 1 S FGM-A NSE LEAD G SE YARDAG	Pct 1-19 ERS Plays GE LEADERS Rush Re 192 44	11.0 0.0 20-29 30- Rush 567 330	Pass 1,428 0	0 0 0	Lg Bik	
C. Leach R. Berger R. Sommers FIELD GOAL: Player TOTAL OFFE Player B. Cox J. Mounie ALL PURPOS Player	1 1 1 S FGM-A NSE LEAD G G SE YARDAG	Pct 1-19 ERS Plays GE LEADERS Rush Re 192 44	11.0 0.0 20-29 30- Rush 567 330	Pass 1,428 0	0 0 0 Fig. 1,995 330 R Total	Lg Bik	
C. Leach R. Berger R. Sommers FIELD GOAL: Player TOTAL OFFE Player B. Cox J. Mounie ALL PURPOS Player T. Powers	1 1 1 S FGM-A NSE LEAD G SE YARDA(G	Pct 1-19 ERS Plays GE LEADERS Rush Re 192 44	11.0 0.0 20-29 30- Rush 567 330	Pass 1,428 0 KOR I 100 1	0 0 0 7 7 7 7 7 7 7 7 7 7 7 7 7 7 7 7 7	Lg Bik	
C. Leach R. Berger R. Sommers FIELD GOAL: Player TOTAL OFFE Player B. Cox J. Mounie ALL PURPOS Player T. Powers B. Cox	1 1 1 S FGM-A NSE LEAD G SE YARDAG G	111 0 Pct 1-19 ERS Plays SE LEADERS Rush Re 192 44 567	11.0 0.0 20-29 30- Rush 567 330	Pass 1,428 0 KOR I 100 60	0 0 0 9 50+ 1 1,995 330 R Total 14 790 0 627	11	

Overall Record: 5-4-1 **SC:** 4-2 (6th)

Head Coach: Bill Murray

Assistant Coaches: Ace Parker (OB), Herschel Caldwell (DE), Carmen Falcone (DB), Marty Pierson (OE), Dumpy Hagler (DL), Thomas O'Boyle (OL), Bob Cox (JV)

Starting Lineup OFFENSE: LE Blaine Earon, LT Ray Green, LG Truett Grant, C Louis Tepe, RG James Logan, RT Tank Lawrence, RE Eugene Brooks, OB Jerry Barger, LHB Charlie Smith, RHB Herbert Field, FB Jack Kistler; DEFENSE: LE A.B. Pearson, LT Carl Holben, LG Bob Burrows, C Bill Keziah, RG Carson Leach, RT Ed Meadows, RE James Gibson, RHB Richard Sommers, LH Bob Bickel, FB Gene Grune, FB John Carey;

SPECIAL TEAMS: K Ray Green, P Red Smith Captain: James Gibson | Team MVP: Bob Bickel All-SC: Bob Bickel, James Gibson, Tank Lawrence

All-America: Red Smith¹ | Academic All-America: -

Miscellaneous Awards: SC Jacobs Blocking Trophy (Jack Kistler)

S 22	South Carolina	Α	W	34-6	28,000	1st game for HC Bill Murray; C. Smith 14-104 rushing & 2 TDs; Barger 9-12, 146 yards & 1 TD; Total offense: Duke 454, SCAR 212
S 29	Pittsburgh	Α	W	19-14	20,000	C. Smith GW 1-yard TD rush (13:40; 4th); C. Smith 24-109 rushing & 1 TD; Duke defense 3 INTs & 1 FR; Rushing yards: Duke 237, PITT 253
0 6	Tennessee (-/3)	Α	L	0-26	45,000	TENN HB Lauricella 13-90 rushing & 1 TD; Kistler 17-48 rushing; Total offense: Duke 141, TENN 267; Duke 7 TOs (2 INTs & 5 lost fumbles)
0 13	N.C. State	Н	W	27-21	23,000	C. Smith GW 2-yard TD rush (3:25; 4th); NCS HB Swanger tackled at Duke 29 after 52-yard gain (0:00; 4th); Duke 331 rushing yards & 6 TOs
0 20	Virginia Tech	N^1	W	55-6	20,000	C. Smith 10-124 rushing & 2 TDs (1 & 85); Field 11-121 rushing & 3 TDs (1, 7 & 75); Duke 417 rushing yards; Duke defense 6 INTs
0 27	Virginia	Н	L	7-30	25,000	UVA HB Ashwell GW 2-yard TD rush (12:05; 4th); UVA 28 straight points in 4th quarter to erase 7-2 deficit; Barger 3-8, 44 yards + 19-60 rushing
N 3	Georgia Tech (-/5)	Α	T	14-14	36,000	Lutz 1-yard TD rush & Keziah PAT to tie game, 14-14 (4th); Lutz 3-5, 38 yards & 1 TD + 7-22 rushing & 1 TD; Rushing yards: Duke 117, GT 186
N 10	Wake Forest	Н	L	13-19	30,000	WF HB Miller 21-75 rushing & 2 TDs; Kistler 17-111 rushing; R. Smith 15-78 rushing & 1 TD; Duke 3 lost fumbles; Halftime: WF, 19-0
N 17	William & Mary	Α	L	13-14	14,000	Duke INT ends final drive at W&M 5 (4th); Duke failed PATA (4th); Duke 6 TOs (3 INTs & 3 lost fumbles); Halftime: W&M, 14-0
N 24	North Carolina	Н	W	19-7	50,000	Barger 13-46 rushing & 1 TD; R. Smith 6-50 rushing & 1 TD + 4-203 punting; Total offense; Duke 218, UNC 160; Halftime: Duke, 6-0

N¹ Norfolk, Va.

1:	st	2nd	3rd	4th	OT.	Total
Duke	-	-	-	-	-	201
Opponents	-	-	-	-	-	157
TEAM STATISTIC	cs			Duke	Орр	onents
SCORING				201		157
Points Per Gar	ne			20.1		15.7
FIRST DOWNS				138		126
Rushing				109		83
Passing				26		35
Penalty				3		8
RUSHING YARD	AGE			2,272		1,523
Yards gained r	ushir	ng		2,566		1,936
Yards lost rush				294		413
Rushing Attem				591		46
Average Per R				4.0		3.3
Average Per G				227.2		152.3
TDs Rushing				27		-
PASSING YARDA	GE			640		903
Comp-Att-Int			50	-119-18	63	-158-24
Average Per Pa	ass			5.4		5.7
Average Per Co				12.8		14.3
Average Per G	ame			64.0		90.3
TDs Passing				3		8
TOTAL OFFENSE				2,912		2,426
Total Plays				710		619
Average Per F	Play			4.1		3.9
Average Per (291.2		242.6
KICK RETURNS: #			- 7	29-545		44-750
PUNT RETURNS:				33-332		32-473
INT RETURNS: #-	Yards	;		24-245		18-195
KICK RETURN AVE				18.8		17.0
PUNT RETURN AV				10.1		14.8
INT RETURN AVER				10.2		10.8
FUMBLES-LOST				40-25		39-18
PENALTIES-Yards				54-597		57-475
Average Per G	ame			59.7		47.5
PUNTS-Yards			63	3-2,212	6	6-2,397
Average Per P	unt			35.1		36.0
Net punt avera				_		
KICKOFFS-Yards				-		_
Average Per Ki	ick			_		
Net kick avera				_		_
TIME OF POSSESS		Game		_		
3RD-DOWN Conve				_		_
3rd-Down Pct				_		
4TH-DOWN Conve	rsion	ıs		_		
4th-Down Pct				_		_
SACKS BY-Yards						_
TOUCHDOWNS SC	ORFD)		30		23
FIELD GOALS-ATT						
ON-SIDE KICKS				_		_
RED-ZONE SCORE	ς					_
RED-ZONE TOUCH		NS				
	70H	113				
PAT-ATTEMPTS			(21-20) 70%	(17.7	3) 74%

RUSHING										
Player	G	Att	Gain	Loss	Net	Avg	TD	Lg	A۱	rg/G
C. Smith	-	95	519	26	493	5.2	7	_		-
J. Kistler	_	119	500	15	485	4.1	2			_
R. Smith		99	449	7	442	4.5	4	-		_
H. Field		45	351	5	346	7.7	6	-		-
J. Barger	_	131	422	175	247	1.9	3	-		-
L. Caudle	_	38	135	10	125	3.3	3			-
W. Lutz		21	83	9	74	3.5	1			_
C. Niven		12	67	5	62	5.2	1			_
B. Looper	-	9	55	0	55	6.1	0	-		_
G. Mozingo	_	6	21	0	21	3.5	0	-		-
T. Moon	_	3	9	2	7	2.3	0			-
W.D. McRoy		1	2	0	2	2.3	0			_
S. Eberdt		1	0	1_	-1	-1.0	0			_
G. Wild		11	15	39	-24	-2.2	0	_		_
PASSING										
Player	G	Effi		C-A-I			s TD	Lg	A۱	rg/G
J. Barger	-	-		31-64-10						_
W. Lutz		-		11-21-4				_		_
G. Wild	_		-	4-12-0				-		-
R. Smith	_		-	3-6-0				_		-
H. Field		-		1-4-1				27		_
C. Smith				0-5-1	.000)	0 0			_
S. Eberdt		-	-	0-6-1			0 0	-		-
R. Sommers	_	-	-	0-1-0	.000)	0 0			-
RECEIVING										
Player	G	No.		Yds	Avg	TD		Lg	A۱	rg/G
H. Pitt	_	17		187	11.0	0				_
B. Earon	_	11		193	17.5	2		-		_
H. Field		7		89	12.7	0				
E. Brooks		5		63	12.6	0		-		-
R. Smith		3		27	9.0	1				_
C. Niven		2		25	12.5	0				
L. Caudle	_	1		18	18.0	0		18		_
W.D. McRoy		1		18	18.0	0		18		-
C. Smith	_	1		12	12.0	0		12		
J. York		1		12	12.0	0		12		_
J. Kistler	-	1		6	6.0	0		6		-
SCORING					_	_	_	_		
Player	TD	FG	Kick	Rush	Rcv	Pas	s D	xp S	af	Pts
C. Smith	7		0-0				_	_	_	42
H. Field	6		0-0			-			_	36
R. Smith	5	-	0-0					-	-	30
R. Green	0		21-30			-	-	_	_	21
J. Barger	3		0-0						-	18
L. Caudle	3	_	0-0						_	18
	2		0-0					_	_	12
B. Earon			0-0						_	12
J. Kistler	2						-	-	-	6
J. Kistler W. Lutz	1	=	0-0							
J. Kistler		=					-	-	-	6
J. Kistler W. Lutz C. Niven	1	=	0-0		-		-	-	_	0
J. Kistler W. Lutz C. Niven	1	-	0-0	-	-		-	-	_	
J. Kistler W. Lutz C. Niven PUNTING Player	1 1 No.	- Yds	0-0 0-0	g Lg	TB		-	- 50	-	Bik
J. Kistler W. Lutz C. Niven PUNTING Player R. Smith	1 1 No.	- Yds 1,911	0-0 0-0 Av 40.	_ g	-		-	50	-)+ -	Bik 1
J. Kistler W. Lutz C. Niven PUNTING Player R. Smith J. Barger	1 1 No. 47	- Yds 1,911 98	0-0 0-0 Av 40.	- g Lg 7 - 3 -		FC -	i20 -		-	Bik 1 0
J. Kistler W. Lutz C. Niven PUNTING Player R. Smith J. Barger G. Wild	1 1 1 No. 47 6 5	- 1,911 98 196	0-0 0-0 Av 40. 16 39.	- g Lg 7 - 3 - 2 -		FC -	i20		<u>-</u> -	Bik 1 0 0
J. Kistler W. Lutz C. Niven PUNTING Player R. Smith J. Barger	1 1 No. 47	- Yds 1,911 98	0-0 0-0 Av 40.	- g Lg 7 - 3 - 2 -		FC -	i20 -		-	Bik 1 0

KICKOFF RE	TURNS				
Player	No.	Yds	Avg	TD	Lg
J. Kistler	8	176	22.0	0	
H. Field	6	136	22.7	0	_
R. Smith	3	63	21.0	0	
B. Looper	3	42	14.0	0	_
W. Lutz	2	37	18.5	0	
C. Smith	2	36	18.0	0	_
B. Keziah	2	24	12.0	0	_
B. Earon	1	14	14.0	0	14
C. Niven	1	14	14.0	0	14
PUNT RETUR	one suc				
Player	No.	Yds	Avg	TD	Lg
G. Grune	22	158	7.2	0	-
H. Field	- 6	117	19.5	0	
C. Niven	1	22	22.0	0	22
W. Lea	1	15	15.0	0	15
B. Earon	1	11	11.0	0	11
B. Bickel	1	6	6.0	0	6
W. Lutz	1	3	3.0	0	3
INTERCEPTION					
Player	No.	Yds	Avg	TD	Lg
W. Lutz	5	31	6.2	0	
B. Bickel	4	30	7.8	0	_
D. Hager	3	62	31.0	0	
W. Lea	3	35	11.7	0	
G. Grune	2	30	15.0	0	
J. Carey	2	0	0.0	0	
E. Whitley	1	18	18.0	0	18
R. Sommers	1	17	17.0	0	17
B. Earon	1	10	10.0	0	10
J. Hands	1	10	10.0	0	10
A.B. Pearson	1	2	2.0	0	2
FIELD GOALS	S				
Player	FGM-A	Pct 1-19	20-29 30-3	9 40-49 50+	Lg Blk

Player	G	Plays	Rush	Pass	Total	Avg/G
J. Barger	-	-	247	366	613	
C. Smith	-	-	493	0	493	-

ALL PURPOSE YARDAGE LEADERS										
Player	G	Rush	Rec	PR	KOR	IR	Total	Avg/G		
J. Kistler	-	485	6	0	176	0	667	_		
H. Field	-	346	0	117	136	0	599	-		
C. Smith	_	493	12	0	36	0	541	-		

TACKLE LEADERS							
Player	G	UA	Α	Tot	TFL/Yds	Sacks/Yds	PBU

CAUSED FUMBLES

Overall Record: 8-2 SC: 5-0 (1st) Final National Ranking: 16th (AP); 18th (UPI)

Southern Conference Champions

Head Coach: Bill Murray

Assistant Coaches: Ace Parker (OB), Herschel Caldwell (DE), Carmen Falcone (DB), Marty Pierson (OE), Dumpy Hagler (DL), Thomas O'Boyle (OL), Bob Cox (JV), Ted Youngling (Asst. JV)

Starting Lineup: OFFENSE: LE Bill Keziah, LT Ray Green, LG Truett Grant, C Louis Tepe, RG Carl Bonin, RT Carl Holben, RE Howard Pitt, QB Worth Lutz, LHB Charlie Smith, RHB Red Smith, FB Jack Kistler or Byrd Looper; DEFENSE: LE Elbert Whitley, LT Ed Meadows, LG Bob Burrows; RG Carson Leach, RT James Lawrence, RE Joe Hands, LB John Carey, LB Johnny Palmer or Ronnie Falls, LHB Lloyd Caudle, RHB Nick McKeithan or William Lea, S Richard Sommers; SPECIAL TEAMS: K Red Smith, P Worth Lutz

Captain: Louis Tepe | Team MVP: Louis Tepe

All-ACC: Carl Bonin, Bob Burrows, John Carey, Truett Grant, Worth Lutz, Ed Meadows, Howard Pitt, Richard Sommers, Louis Tepe

All-America: Ed Meadows¹ | Academic All-America: -

Miscellaneous Awards: SC Coach of the Year (Bill Murray), SC Jacobs Blocking Trophy (Louis Tepe)

S 20	Washington & Lee (19/-)	Н	W	34-0	16,000	Kistler 9-102 rushing & 1 TD; Lutz 4-4, 56 yards & 1 TD + 19-85 rushing & 1 TD; Sommers 52-yard PR for TD; Total offense: Duke 366, W&L 114
S 26	SMU (19/-)	Α	W	14-7	28,000	Pitt 5-yard GW TD pass from Lutz (0:05; 4th); Kistler 18-123 rushing; Lutz 4-6, 34 yards & 2 TDs; Total offense: Duke 265, SMU 369
0 4	Tennessee (10/11)	Н	W	7-0	35,000	Kistler 18-56 rushing & 1 TD; R. Smith 18-80 rushing; Total offense: Duke 275, TENN 34; Duke defense 1 INT & 3 FRs
0 11	South Carolina (6/-)	Α	W	33-7	22,000	Pitt 4-71 receiving & 2 TDs; R. Smith 11-77 rushing & 1 TD; Total offense: Duke 380, SCAR 186; Duke defense 1 INT & 4 FRs
0 18	N.C. State (5/-)	Α	W	57-0	11,500	Lutz 3-6, 110 yards & 2 TDs, 9-29 rushing, 5-160 punting + 1-23 PR; Field 3 TDs (2 rush & 1 receiving); Duke defense 3 INTs & 3 FRs
0 25	Virginia (6/9)	Α	W	21-7	35,000	C. Smith 8-77 rushing & 1 TD; Lutz 4-11, 31 yards & 1 TD, 13-67 rushing & 1 TD + 8-341 punting; Total offense: Duke 328, UVA 176
N 1	Georgia Tech (6/4)	Н	L	7-28	45,000	GT HB Hardeman 21-108 rushing & 1 TD; Barger 15-78 rushing; C. Smith 14-57 rushing & 1 TD; Total offense: Duke 246, GT 350; Halftime: GT, 21-0
N 8	Navy (12/-)	Н	L	6-16	25,000	NAVY FB Franco 25-115 rushing & 2 TDs; Lutz 6-7, 88 yards, 15-11 rushing + 8-335 punting; C. Smith 9-54 rushing & 1 TD; Halftime: Duke, 6-0
N 15	Wake Forest	Α	W	14-7	10,000	Lutz 6-8, 105 yards + 8-292 punting; C. Smith 5-8 rushing & 1 TD; Total offense: Duke 162, WF 245; Halftime: Duke, 14-0
N 22	North Carolina (20/-)	Α	W	34-0	42,000	R. Smith 12-125 rushing & 3 TDs (1, 66 & 3) + 4 PATs; Lutz 4-10, 52 yards & 1 TD + 11-59 rushing; Total offense: Duke 401, UNC 167

Duke - - - 222 Opponents - - 72 TEAM STATISTICS Duke Opponents SCORING 222 72 Points Per Game 22.2 7.2 FIRST DOWNS 135 123 Rushing 107 90 Passing 24 24 Penalty 4 9 RUSHING YARDAGE 2,655 1,605 Yards lost rushing 268 303 Rushing Attempts 533 498 Average Per Game 226.5 160.5 TDs Rushing 21 - Average Per Game 226.5 160.5 TDs Rushing 21 - PASSING YARDAGE 699 528 Comp-Att-Int 48-96-4 44-125-14 Average Per Game 69.9 52.8 TDs Rushing 21 - PASSING YARDAGE 699 52.8 Comp-Att-Int 48-96-4		1st	2nd	3rd	4th	OT	Total
TEAM STATISTICS Duke Opponents SCORING 222 72 Points Per Game 22.2 7.2 FIRST DOWNS 135 123 Rushing 107 90 Passing 24 24 Penalty 4 9 RUSHING YARDAGE 2,265 1,605 Yards gained rushing 268 303 Rushing Attempts 533 498 Average Per Rush 4.3 3.2 Average Per Game 226.5 160.5 TDS Rushing 21 — PASSING YARDAGE 699 528 Comp-Att-Int 48-96-4 44-125-14 Average Per Game 69-9 52.8 Comp-Att-Int 48-96-4 44-125-14 Average Per Game 69.9 52.8 TDS Rushing 10 1 TOTAL OFFENSE 2,964 2,133 TOTAL OFFENSE 2,964 2,133 TOTAL OFFENSE 2,964 2,133	Duke	-	-	-	-	-	222
SCORING 222 72 Points Per Game 22.2 7.2 FIRST DOWNS 135 123 Rushing 107 90 Passing 24 24 Penalty 4 9 RUSHING YARDAGE 2,265 1,605 Yards qained rushing 2,633 1,908 Yards Jost rushing 268 303 Rushing Attempts 533 498 Average Per Rush 4.3 3.2 Average Per Game 226.5 160.5 TDS Rushing 21 - PASSING YARDAGE 699 528 Comp-At-Int 48-96-4 44-125-14 Average Per Game 69.9 52.8 Average Per Game 69.9 52.8 TDS Passing 10 1 TOTAL OFFENSE 2,964 2,133 Total Plays 649 623 Average Per Game 350.5 340.6 KICK RETURNS: #-Yards 17-254 42-67	Opponents	-	-	-	-	-	72
SCORING 222 72 Points Per Game 22.2 7.2 FIRST DOWNS 135 123 Rushing 107 90 Passing 24 24 Penalty 4 9 RUSHING YARDAGE 2,265 1,605 Yards qained rushing 2,633 1,908 Yards Jost rushing 268 303 Rushing Attempts 533 498 Average Per Rush 4.3 3.2 Average Per Game 226.5 160.5 TDS Rushing 21 — PASSING YARDAGE 699 528 Comp-At-Int 48-96-4 44-125-14 Average Per Game 69.9 52.8 Average Per Game 69.9 52.8 TDS Passing 10 1 TOTAL OFFENSE 2,964 2,133 Total Plays 649 623 Average Per Game 350.5 340.6 KICK RETURNS: #-Yards 17-254 42-67							
Points Per Game 22.2 7.2	TEAM STATIS	STICS			Duke	Орр	onents
FIRST DOWNS	SCORING				222		72
Rushing 107 90 Passing 24 24 Penalty 4 9 RUSHING YARDAGE 2,265 1,605 Yards lost rushing 2,68 303 Rushing Attempts 533 498 Average Per Rush 4.3 3.2 Average Per Game 226.5 160.5 TDS Rushing 21 — PASSING YARDAGE 699 528 Comp-Att-Int 48-96-4 44-125-14 Average Per Pass 7.3 4.2 Average Per Game 69.9 52.8 TDS Passing 10 1 TOTAL OFFENSE 2,964 2,133 Total Plays 649 623 Average Per Game 350.5 340.6 KICK RETURNS: #-Yards 17-254 42-676 PUNT RETURNS: #-Yards 14-191 4-50 KICK RETURN AVERAGE 14.9 16.1 PUNT RETURN AVERAGE 13.6 12.5 FUMBLES-LOST 3		Game			22.2		7.2
Passing 24 24 Penalty 4 9 RUSHING YARDAGE 2,265 1,605 Yards gained rushing 2,688 303 Rushing Attempts 533 498 Average Per Rush 4.3 3.2 Average Per Game 226.5 160.5 TDS Rushing 21 - PASSING YARDAGE 699 528 Comp-Att-Int 48-96-4 44-125-14 Average Per Pass 7.3 4.2 Average Per Game 69.9 52.8 TDS Passing 10 1 TOTAL OFFENSE 2,964 2,133 Total Plays 649 623 Average Per Game 350.5 340.6 KICK RETURNS: #-Yards 17-254 42-676 PUNT RETURNS: #-Yards 17-254 42-676 FUNT RETURNS: #-Yards 14-191 4-50 KICK RETURN AVERAGE 14.9 16.1 PUNT RETURN AVERAGE 14.9 16.1 PUNT RE	FIRST DOWNS				135		123
Penalty 4 9 RUSHING YARDAGE 2,265 1,605 Yards qained rushing 2,533 1,908 Yards lost rushing 268 303 Rushing Attempts 533 498 Average Per Rush 4.3 3.2 Average Per Game 226.5 160.5 TDS Rushing 21 — PASSING YARDAGE 699 528 Comp-Att-Int 48-96-4 44-125-14 Average Per Pass 7.3 4.2 Average Per Game 69.9 52.8 Average Per Game 69.9 52.8 TDS Passing 10 1 TOTAL OFFENSE 2,964 2,133 Total Plays 649 623 Average Per Play 4.6 3.4 Average Per Game 350.5 340.6 KICK RETURNS: #-Yards 17-254 42-676 PUNT RETURNS: #-Yards 17-254 42-676 KICK RETURN AVERAGE 14.9 16.1 PUNT	Rushing				107		90
RUSHING YARDAGE 2,265 1,605 Yards gained rushing 2,533 1,908 Yards lost rushing 268 303 Rushing Attempts 533 498 Average Per Rush 4.3 3.2 Average Per Game 226.5 160.5 TDS Rushing 21 - PASSING YARDAGE 699 528 Comp-Att-Int 48-96-4 44-125-14 Average Per Bass 7.3 4.2 Average Per Game 69.9 52.8 TDS Passing 10 1 TOTAL OFFENSE 2,964 2,133 TOTAL OFFEN	Passing				24		24
Yards gained rushing 2,533 1,908 Yards lost rushing 268 303 Rushing Attempts 533 498 Average Per Rush 4.3 3.2 Average Per Game 226.5 160.5 TDS Rushing 21 - PASSING YARDAGE 699 528 Comp-Att-Int 48-96-4 44-125-14 Average Per Pass 7.3 4.2 Average Per Game 69.9 52.8 Tos Passing 10 1 TOTAL OFFENSE 2,964 2,133 Total Plays 649 623 Average Per Game 350.5 340.6 KICK RETURNS: #-Yards 17-254 42-676 PUNT RETURNS: #-Yards 17-254 42-676 PUNT RETURNS: #-Yards 14-91 4-50 KICK RETURN AVERAGE 14.9 16.1 PUNT RETURN AVERAGE 14.9 16.1 PUNT RETURN AVERAGE 13.6 12.5 FUMBLES-LOST 34-20 35-23	Penalty				4		9
Yards lost rushing 268 303 Rushing Attempts 533 498 Average Per Rush 4.3 3.2 Average Per Game 226.5 160.5 TDS Rushing 21 — PASSING YARDAGE 699 528 Comp-Att-Int 48-96-4 44-125-14 Average Per Pass 7.3 4.2 Average Per Game 69.9 52.8 Average Per Game 69.9 52.8 TDS Passing 10 1 TOTAL OFFENSE 2,964 2,133 Total Plays 649 623 Average Per Game 350.5 340.6 KICK RETURNS: #-Yards 17-254 42-676 PUNT RETURNS: #-Yards 14-191 4-50 INT RETURNS: #-Yards 14-191 4-50 INT RETURN AVERAGE 14.9 16.1 PUNT RETURN AVERAGE 13.6 12.5 FUMBLES-LOST 34-20 35-23 PENALTIES-Yards 61-601.5 60-554 <t< td=""><td>RUSHING YA</td><td>RDAGE</td><td></td><td></td><td>2,265</td><td></td><td>1,605</td></t<>	RUSHING YA	RDAGE			2,265		1,605
Rushing Attempts 533 498 Average Per Rush 4.3 3.2 Average Per Game 226.5 160.5 TDS Rushing 21 — PASSING YARDAGE 699 528 Comp-Att-Int 48-96-4 44-125-14 Average Per Pass 7.3 4.2 Average Per Game 69.9 52.8 Tos Passing 10 1 TOTAL OFFENSE 2,964 2,133 Total Plays 649 623 Average Per Play 4.6 3.4 Average Per Game 350.5 340.6 KICK RETURNS: #-Yards 17-254 42-676 PUNT RETURNS: #-Yards 14-191 4-50 KICK RETURN AVERAGE 14.9 16.1 PUNT RETURN AVERAGE 14.9 16.1 PUNT RETURN AVERAGE 13.6 12.5 FUMBLES-LOST 34-20 35-23 PENALTIES-Yards 61-60.15 60-554 Average Per Game 60.2 55.4	Yards gaine	ed rushir	ng		2,533		1,908
Average Per Rush 4.3 3.2 Average Per Game 226.5 160.5 TDs Rushing 21 — PASSING YARDAGE 699 528 Comp-Att-Int 48-96-4 44-125-14 Average Per Pass 7.3 4.2 Average Per Catch 14.6 12.0 Average Per Game 69.9 52.8 TDs Passing 10 1 1 TOTAL OFFENSE 2,964 2,133 Total Plays 649 623 Average Per Play 4.6 3.4 Average Per Game 350.5 340.6 KICK RETURNS: #-Yards 17-254 42-676 PUNT RETURNS: #-Yards 14-191 4-50 KICK RETURN AVERAGE 14.9 16.1 INT RETURN AVERAGE 13.6 12.5 FUMBLES-LOST 34-20 35-23 Average Per Game 60.2 55.4 PUNTS-Yards 61-601.5 60-554 Average Per Game 60.2 55.4 PUNTS-Yards 62-2,233 69-2,420 Average Per Funt 36.0 35.1 Net punt average — — KICKOFFS-Yards — — KICKOFFS-Yards — — Average Per Kick — — — Average Per Kick — — — TIME OF POSSESSION/Game — — 3rd-Down Pct — — Average Per Kick — — — Average Per Sources — Average Per Sources — Average Per Sources — Average Per	Yards lost i	rushing			268		303
Average Per Game 226.5 160.5	Rushing At	tempts			533		498
TDS Rushing 21	Average Pe	r Rush			4.3		3.2
PASSING YARDAGE 699 528 Comp-Att-Int 48-96-4 44-125-14 Average Per Pass 7.3 4.2 Average Per Catch 14.6 12.0 Average Per Game 69.9 52.8 TDS Passing 10 1 TOTAL OFFENSE 2,964 2,133 Total Plays 649 623 Average Per Play 4.6 3.4 Average Per Game 350.5 340.6 KICK RETURNS: #-Yards 17-254 42-676 PUNT RETURNS: #-Yards 14-191 4-50 INT RETURNS: #-Yards 14-191 4-50 INT RETURN AVERAGE 14.9 16.1 PUNT RETURN AVERAGE 13.6 12.5 FUMBLES-LOST 34-20 35-23 PENALTIES-Yards 61-601.5 60-554 Average Per Game 60.2 55.4 PUNTS-Yards 62-2,233 69-2,420 Average Per Funt 36.0 35.1 Net punt average - - <td>Average Pe</td> <td>r Game</td> <td></td> <td></td> <td>226.5</td> <td></td> <td>160.5</td>	Average Pe	r Game			226.5		160.5
Comp-Att-Int 48-96-4 44-125-14 Average Per Pass 7.3 4.2 Average Per Catch 14.6 12.0 Average Per Game 69.9 52.8 TDS Passing 10 1 TOTAL OFFENSE 2,964 2,133 Total Plays 649 623 Average Per Game 350.5 340.6 Average Per Game 350.5 340.6 PUNT RETURNS: #-Yards 17-254 42-676 PUNT RETURNS: #-Yards 17-254 42-676 PUNT RETURNS: #-Yards 14-191 4-50 KICK RETURN AVERAGE 14.9 16.1 PUNT RETURN AVERAGE 13.6 12.5 FUMBLES-LOST 34-20 35-23 PENALTIES-Yards 61-601.5 60-554 Average Per Game 60.2 55.4 PUNTS-Yards 62-2,233 69-2,420 Average Per Funt 36.0 35.1 Net punt average - - Average Per Kick - -	TDs Rushin	g			21		
Average Per Pass 7.3 4.2 Average Per Catch 14.6 12.0 Average Per Game 69.9 52.8 TDS Passing 10 1 TOTAL OFFENSE 2,964 2,133 Total Plays 649 623 Average Per Play 4.6 3.4 Average Per Game 350.5 340.6 KICK RETURNS: #-Yards 17-254 42-676 PUNT RETURNS: #-Yards 14-191 4-50 KICK RETURN S: #-Yards 14-191 4-50 KICK RETURN AVERAGE 14.9 16.1 PUNT RETURN AVERAGE 13.6 12.5 FUMBLES-LOST 34-20 35-23 PENALTIES-Yards 61-601.5 60-554 Average Per Game 60.2 55.4 PUNTS-Yards 62-2,233 69-2,420 Average Per Punt 36.0 35.1 Net punt average - - Average Per Kick - - Net kick average - -	PASSING YAI	RDAGE			699		528
Average Per Catch 14.6 12.0 Average Per Game 69.9 52.8 TDS Passing 10 1 TOTAL OFFENSE 2.964 2,133 Total Plays 649 623 Average Per Play 4.6 3.4 Average Per Game 350.5 340.6 KICK RETURNS: #-Yards 17-254 42-676 PUNT RETURNS: #-Yards 14-191 4-50 KICK RETURN S. #-Yards 14-191 4-50 KICK RETURN AVERAGE 14.9 16.1 PUNT RETURN AVERAGE 13.6 12.5 FUMBLES-LOST 34-20 35-23 FUMBLES-LOST 34-20 35-23 AVERAGE 610.5 60-554 AVERAGE PER Game 60.2 55.4 PUNTS-Yards 62-2,233 69-2,420 Average Per Game 60.2 55.4 PUNTS-Yards 62-2,233 69-2,420 Average Per Kick — — Net by punt average — — <tr< td=""><td>Comp-Att-I</td><td>nt</td><td></td><td>4</td><td>48-96-4</td><td>44</td><td>1-125-14</td></tr<>	Comp-Att-I	nt		4	48-96-4	44	1-125-14
Average Per Game 69.9 52.8 TDs Passing 10 1 TOTAL OFFENSE 2,964 2,133 Total Plays 649 623 Average Per Play 4.6 3.4 Average Per Game 350.5 340.6 KICK RETURNS: #-Yards 17-254 42-676 PUNT RETURNS: #-Yards 16-287 25-292 INT RETURNS: #-Yards 14-191 4-50 KICK RETURN AVERAGE 14.9 16.1 PUNT RETURN AVERAGE 13.6 12.5 FUMBLES-LOST 34-20 35-23 PENALTIES-Yards 61-601.5 60-554 Average Per Game 60.2 55.4 PUNTS-Yards 62-2,233 69-2,420 Average Per Game 60.2 55.4 PUNTS-Yards 62-2,233 69-2,420 Average Per Punt 36.0 35.1 Net punt average - - Net kick average - - TIME OF POSSESSION/Game - - <td>Average Pe</td> <td>r Pass</td> <td></td> <td></td> <td>7.3</td> <td></td> <td>4.2</td>	Average Pe	r Pass			7.3		4.2
TDS Passing	Average Pe	r Catch			14.6		12.0
TOTAL OFFENSE 2,964 2,133 Total Plays 649 623 Average Per Play 4.6 3.4 Average Per Game 350.5 340.6 KICK RETURNS: #-Yards 17-254 42-676 PUNT RETURNS: #-Yards 14-191 4-50 KICK RETURN AVERAGE 14.9 16.1 PUNT RETURN AVERAGE 8.0 11.7 INT RETURN AVERAGE 13.6 12.5 FUMBLES-LOST 34-20 35-23 PENALTIES-Yards 61-601.5 60-554 Average Per Game 60.2 55.4 PUNTS-Yards 62-2,233 69-2,420 Average Per Punt 36.0 35.1 Net punt average - - Average Per Kick - - Net kick average - - TIME OF POSSESSION/Game - - 3RD-DOWN Conversions - - 3rd-Down Pct - - 4th-Down Pct - - 4th-	Average Pe	r Game			69.9		52.8
Total Plays 649 623 Average Per Play 4.6 3.4 Average Per Game 350.5 340.6 KICK RETURNS: #-Yards 117-254 42-676 PUNT RETURNS: #-Yards 14-191 4-50 KICK RETURN AVERAGE 14.9 16.1 PUNT RETURN AVERAGE 8.0 11.7 INT RETURN AVERAGE 13.6 12.5 FUMBLES-LOST 34-20 35-23 PENALTIES-Yards 61-601.5 60-554 Average Per Game 60.2 55.4 PUNTS-Yards 62-2,233 69-2,420 Average Per Punt 36.0 35.1 Net punt average - - Average Per Kick - - Average Per Kick - - Net kick average - - TIME OF POSSESSION/Game - - 3rd-Down Conversions - - 3rd-Down Conversions - - 4th-Down Pct - - <td< td=""><td>TDs Passin</td><td>g</td><td></td><td></td><td>10</td><td></td><td>1_</td></td<>	TDs Passin	g			10		1_
Average Per Play 4.6 3.4 Average Per Game 350.5 340.6 KICK RETURNS: #-Yards 17-254 42-676 PUNT RETURNS: #-Yards 14-191 4-50 KICK RETURN S: #-Yards 14-191 4-50 KICK RETURN AVERAGE 14.9 16.1 PUNT RETURN AVERAGE 8.0 11.7 INT RETURN AVERAGE 13.6 12.5 FUMBLES-LOST 34-20 35-23 FUNBLES-Yards 61-601.5 60-554 Average Per Game 60.2 55.4 PUNTS-Yards 62-2,233 69-2,420 Average Per Punt 36.0 35.1 Net punt average - - KICKOFFS-Yards - - Average Per Kick - - Net kick average - - TIME OF POSSESSION/Game - - 3rd-Down Conversions - - 4th-Down Conversions - - 4th-Down Pot - -	TOTAL OFFE	NSE			2,964		2,133
Average Per Game 350.5 340.6 KICK RETURNS: #-Yards 17-254 42-676 PUNT RETURNS: #-Yards 36-287 25-292 BIT RETURNS: #-Yards 14-191 4-50 KICK RETURN AVERAGE 14.9 16.1 PUNT RETURN AVERAGE 8.0 11.7 INT RETURN AVERAGE 13.6 12.5 FUMBLES-LOST 34-20 35-23 PENALTIES-Yards 61-601.5 60-554 Average Per Game 60.2 55.4 PUNTS-Yards 62-2,233 69-2,420 Average Per Punt 36.0 35.1 Net punt average - - KICKOFFS-Yards - - Average Per Kick - - Net kick average - - TIME OF POSSESSION/Game - - 3rd-Down Conversions - - 4th-Down Conversions - - 4th-Down Pct - - Ath-Down Pct - -	Total Play	S			649		623
KICK RETURNS: #-Yards 17-254 42-676 PUNT RETURNS: #-Yards 36-287 25-292 INT RETURNS: #-Yards 14-191 4-50 KICK RETURN AVERAGE 14.9 16.1 PUNT RETURN AVERAGE 8.0 11.7 INT RETURN AVERAGE 13.6 12.5 FUMBLES-LOST 34-20 35-23 PENALTIES-Yards 61-601.5 60-554 Average Per Game 60.2 55.4 PUNTS-Yards 62-2,233 69-2,420 Average Per Punt 36.0 35.1 Net punt average - - Average Per Kick - - Net kick average - - TIME OF POSSESSION/Game - - 3rd-Down Conversions - - 4th-Down Pct - - 4th-Down Pct - - 4th-Down Pct - - 5ACKS BY-Yards - - 70UCHDOWNS SCORED 33 10 FIELD GOA	Average P	er Play			4.6		3.4
PUNT RETURNS: #-Yards 36-287 25-292 INT RETURNS: #-Yards 14-191 4-50 KICK RETURN AVERAGE 14.9 16.1 PUNT RETURN AVERAGE 8.0 11.7 INT RETURN AVERAGE 13.6 12.5 FUMBLES-LOST 34-20 35-23 PENALTIES-Yards 61-601.5 60-554 Average Per Game 60.2 55.4 PUNTS-Yards 62-2,233 69-2,420 Average Per Punt 36.0 35.1 Net punt average - - Average Per Kick - - Net kick average - - TIME OF POSSESSION/Game - - 3RD-DOWN Conversions - - 3rd-Down Pct - - 4th-Down Pct - - 4th-Down Pct - - Ath-Down Scored 33 10 FIELD GOALS-ATTEMPTS - - On-SIDE KICKS - - RED-ZONE SCORES	Average P	er Game			350.5		340.6
NT RETURNS: #-Yards	KICK RETURN	S: #-Yard	ds .		17-254		42-676
KICK RETURN AVERAGE 14.9 16.1 PUNT RETURN AVERAGE 8.0 11.7 INT RETURN AVERAGE 13.6 12.5 INT RETURN AVERAGE 13.6 12.5 FUMBLES-LOST 34-20 35-23 PENALTIES-YardS 61-601.5 60-554 Average Per Game 60.2 55.4 PUNTS-YardS 62-2,233 69-2,420 Average Per Punt 36.0 35.1 Net punt average - - Average Per Kick - - Net kick average - - TIME OF POSSESSION/Game - - 3RD-DOWN Conversions - - 4th-Down Pct - - 4th-Down Pct - - 4th-Down Pct - - SACKS BY-Yards - - TOUCHDOWNS SCORED 33 10 FIELD GOALS-ATTEMPTS - - CBD-ZONE SCORES - - RED-ZONE TOUCHDOWNS - </td <td>PUNT RETURN</td> <td>IS: #-Yar</td> <td>ds</td> <td></td> <td>36-287</td> <td></td> <td>25-292</td>	PUNT RETURN	IS: #-Yar	ds		36-287		25-292
PUNT RETURN AVERAGE 8.0 11.7 INT RETURN AVERAGE 13.6 12.5 FUMBLES-LOST 34-20 35-23 PENALTIES-Yards 61-601.5 60-554 Average Per Game 60.2 55.4 PUNTS-Yards 62-2,233 69-2,420 Average Per Punt 36.0 35.1 Net punt average - - KICKOFFS-Yards - - Average Per Kick - - Net kick average - - TIME OF POSSESSION/Game - - 3RD-DOWN Conversions - - 4TH-DOWN Conversions - - 4TH-DOWN Pct - - 4Th-Down Pct - - SACKS BY-Yards - - TOUCHDOWNS SCORED 33 10 FIELD GOALS-ATTEMPTS - - ON-SIDE KICKS - - RED-ZONE SCORES - - RED-ZONE TOUCHDOWNS - <t< td=""><td>INT RETURNS:</td><td>#-Yards</td><td>5</td><td></td><td>14-191</td><td></td><td>4-50</td></t<>	INT RETURNS:	#-Yards	5		14-191		4-50
NT RETURN AVERAGE 13.6 12.5	KICK RETURN	AVERAG	E		14.9		16.1
FUMBLES-LOST 34-20 35-23 PENALTIES-Yards 61-601.5 60-554 Average Per Game 60.2 55.4 PUNTS-Yards 62-2,233 69-2,420 Average Per Punt 36.0 35.1 Net punt average - - Average Per Kick - - Net kick average - - TIME OF POSSESSION/Game - - 3RD-DOWN Conversions - - 3rd-Down Pct - - 4th-Down Pct - - 4th-Down Pct - - 5ACKS BY-Yards - - TOUCHDOWNS SCORED 33 10 FIELD GOALS-ATTEMPTS - - 0n-SIDE KICKS - - RED-ZONE SCORES - - RED-ZONE TOUCHDOWNS - -	PUNT RETURN	I AVERAC	GE		8.0		11.7
PENALTIES-Yards 61-601.5 60-554 Average Per Game 60.2 55.4 PUNTS-Yards 62-2,233 69-2,420 Average Per Punt 36.0 35.1 Net punt average - - KICKOFFS-Yards - - Average Per Kick - - Net kick average - - TIME OF POSSESSION/Game - - 3RD-DOWN Conversions - - 3rd-Down Pct - - 4th-Down Conversions - - 4th-Down Pct - - SACKS BY-Yards - - TOUCHDOWNS SCORED 33 10 FIELD GOALS-ATTEMPTS - - ON-SIDE KICKS - - RED-ZONE SCORES - - RED-ZONE TOUCHDOWNS - -	INT RETURN A	VERAGE			13.6		12.5
Average Per Game 60.2 55.4 PUNTS-Yards 62-2,233 69-2,420 Average Per Punt 36.0 35.1 Net punt average - - KICKOFFS-Yards - - Average Per Kick - - Net kick average - - TIME OF POSSESSION/Game - - 3RD-DOWN Conversions - - 3rd-Down Pct - - 4th-Down Pct - - 4th-Down Pct - - 5ACKS BY-Yards - - TOUCHDOWNS SCORED 33 10 FIELD GOALS-ATTEMPTS - - ON-SIDE KICKS - - RED-ZONE SCORES - - RED-ZONE TOUCHDOWNS - -	FUMBLES-LOS	T			34-20		35-23
PUNTS-Yards 62-2,233 69-2,420 Average Per Punt 36.0 35.1 Net punt average - - KICKOFFS-Yards - - Average Per Kick - - Net kick average - - TIME OF POSSESSION/Game - - 3RD-DOWN Conversions - - 3rd-Down Pct - - 4th-Down Pct - - 5ACKS BY-Yards - - TOUCHDOWNS SCORED 33 10 FIELD GOALS-ATTEMPTS - - ON-SIDE KICKS - - RED-ZONE SCORES - - RED-ZONE TOUCHDOWNS - -	PENALTIES-Ya	rds		(51-601.5		60-554
Average Per Punt 36.0 35.1 Net punt average	Average Pe	r Game			60.2		55.4
Net punt average	PUNTS-Yards			6	2-2,233	69	9-2,420
KICKOFFS-Yards - - Average Per Kick - - Net kick average - - TIME OF POSSESSION/Game - - 3RD-DOWN Conversions - - 3Rd-Down Pct - - 4TH-DOWN Conversions - - 4th-Down Pct - - SACKS BY-Yards - - TOUCHDOWNS SCORED 33 10 FIELD GOALS-ATTEMPTS - - ON-SIDE KICKS - - RED-ZONE SCORES - - RED-ZONE TOUCHDOWNS - -	Average Pe	r Punt			36.0		35.1
Average Per Kick	Net punt a	verage			-		-
Net kick average	KICKOFFS-Yar	ds			-		-
3RD-DOWN Conversions - - 3rd-Down Pct - - 4TH-DOWN Conversions - - 4th-Down Pct - - 5ACKS BY-Yards - - TOUCHDOWNS SCORED 33 10 FIELD GOALS-ATTEMPTS - - ON-SIDE KICKS - - RED-ZONE SCORES - - RED-ZONE TOUCHDOWNS - -	Average Pe	r Kick			-		-
3RD-DOWN Conversions - - 3rd-Down Pct - - 4TH-DOWN Conversions - - 4th-Down Pct - - 5ACKS BY-Yards - - TOUCHDOWNS SCORED 33 10 FIELD GOALS-ATTEMPTS - - ON-SIDE KICKS - - RED-ZONE SCORES - - RED-ZONE TOUCHDOWNS - -	Net kick av	erage			-		_
3RD-DOWN Conversions - - 3rd-Down Pct - - 4TH-DOWN Conversions - - 4th-Down Pct - - 5ACKS BY-Yards - - TOUCHDOWNS SCORED 33 10 FIELD GOALS-ATTEMPTS - - ON-SIDE KICKS - - RED-ZONE SCORES - - RED-ZONE TOUCHDOWNS - -	TIME OF POSS	ESSION/	Game		-		_
4TH-DOWN Conversions - - 4th-Down Pct - - SACKS BY-Yards - - TOUCHDOWNS SCORED 33 10 FIELD GOALS-ATTEMPTS - - ON-SIDE KICKS - - RED-ZONE SCORES - - RED-ZONE TOUCHDOWNS - -	3RD-DOWN Co	nversion	15		-		_
4th-Down Pct - - SACKS BY-Yards - - TOUCHDOWNS SCORED 33 10 FIELD GOALS-ATTEMPTS - - On-SIDE KICKS - - RED-ZONE SCORES - - RED-ZONE TOUCHDOWNS - -	3rd-Down I	Pct			-		_
SACKS BY-Yards - - - TOUCHDOWNS SCORED 33 10 FIELD GOALS-ATTEMPTS - - ON-SIDE KICKS - - RED-ZONE SCORES - - RED-ZONE TOUCHDOWNS - -	4TH-DOWN Co	nversion	ıs		-		_
TOUCHDOWNS SCORED 33 10 FIELD GOALS-ATTEMPTS - - ON-SIDE KICKS - - RED-ZONE SCORES - - RED-ZONE TOUCHDOWNS - -	4th-Down I	Pct			-		_
FIELD GOALS-ATTEMPTS - - ON-SIDE KICKS - - RED-ZONE SCORES - - RED-ZONE TOUCHDOWNS - -	SACKS BY-Yard	ds			-		_
ON-SIDE KICKS - - RED-ZONE SCORES - - RED-ZONE TOUCHDOWNS - -	TOUCHDOWNS	SCORED)		33		10
RED-ZONE SCORES - - RED-ZONE TOUCHDOWNS - -	FIELD GOALS-	ATTEMPT	S		-		_
RED-ZONE SCORES - - RED-ZONE TOUCHDOWNS - -	ON-SIDE KICK	S			-		_
RED-ZONE TOUCHDOWNS – –					-		_
			NS		-		_
				(27-3	3) 82%	(10-10) 100%

RUSHING										
Player	G	Att	Gain	Loss	Net		TD	L	.g	Avg/G
R. Smith	_	79	433	19	414	5.2	5		-	_
J. Kistler	-	72	390	0	390	5.4	2		_	
C. Smith		82	403	23	380	4.6	6			
B. Looper		72	331	5	326	4.5	1			
W. Lutz	-	111	409	140	269	2.4	3		_	-
H. Field	-	23	161	8	153	6.7	3		_	-
J. Barger	-	38	178	38	140	3.7	1			-
L. Caudle	-	36	150	24	126	3.5	0			-
G. Mozingo	_	6	28	0	28	4.7	0		-	_
W.D. McRoy	-	4	18	0	18	4.5	0		-	-
C. Midkiff	-	4	18	1	17	4.3	0		-	-
M. Riggs	-	4	14	1	13	3.3	0		_	-
B. Blaney	-	1	0	4	-4	-4.0	0		-	-
D. Lerps	-	1	0	5	-5	-5.0	0		-	-
PASSING					_		_			
Player	G	Effi	iC	C-A-I	Pc		s Ti		Lg_	Avg/G
W. Lutz				42-79-2	.532			9	_	
J. Barger				5-12-1	.417			1	_	_
D. Lerps	_		-	1-1-0			•	0	7	-
B. Pascal	-		-	0-1-1	.000		-	0	-	_
L. Caudle				0-1-0	.000			0	-	
R. Sommers	-		-	0-1-0	.000)	0	0	_	-
R. Smith	-		-	0-1-0	.000)	0	0	_	_
RECEIVING										
RECEIVING Player	G	No	,	Vds	Δvn	TD		Ιπ		Avn/G
Player	G	No.		Yds 277	Avg	TD		Lg _		Avg/G
Player H. Pitt	G -	20		277	13.9	6		Lg -		<u>Avg/G</u> _ _
Player H. Pitt B. Keziah	_	20 7		277 91	13.9 13.0	6 1		-		
Player H. Pitt B. Keziah F. Gleason	-	20 7 6		91 43	13.9 13.0 7.2	6 1 0		-		
Player H. Pitt B. Keziah F. Gleason C. Smith	- - -	20 7 6 5		91 43 139	13.9 13.0 7.2 27.8	6 1 0 2		=		- - -
Player H. Pitt B. Keziah F. Gleason C. Smith H. Field	- - - -	20 7 6 5		91 43 139 78	13.9 13.0 7.2 27.8 19.5	6 1 0 2		-		- - - -
Player H. Pitt B. Keziah F. Gleason C. Smith H. Field B. Looper	- - -	20 7 6 5 4 2		91 43 139 78 46	13.9 13.0 7.2 27.8 19.5 23.0	6 1 0 2 1		-		- - - -
Player H. Pitt B. Keziah F. Gleason C. Smith H. Field B. Looper L. Caudle	- - - - - -	20 7 6 5 4 2		277 91 43 139 78 46 8	13.9 13.0 7.2 27.8 19.5 23.0 8.0	6 1 0 2 1 0 0		- - - - - 8		- - - - -
Player H. Pitt B. Keziah F. Gleason C. Smith H. Field B. Looper L. Caudle R. Smith	- - - - - -	20 7 6 5 4 2		277 91 43 139 78 46 8	13.9 13.0 7.2 27.8 19.5 23.0 8.0 5.0	6 1 0 2 1 0 0 0		- - - - - 8 5		- - - - - - -
Player H. Pitt B. Keziah F. Gleason C. Smith H. Field B. Looper L. Caudle	- - - - - -	20 7 6 5 4 2		277 91 43 139 78 46 8	13.9 13.0 7.2 27.8 19.5 23.0 8.0	6 1 0 2 1 0 0		- - - - - 8		- - - - -
Player H. Pitt B. Keziah F. Gleason C. Smith H. Field B. Looper L. Caudle R. Smith	- - - - - -	20 7 6 5 4 2		277 91 43 139 78 46 8	13.9 13.0 7.2 27.8 19.5 23.0 8.0 5.0	6 1 0 2 1 0 0 0		- - - - - 8 5		- - - - - - -
Player H. Pitt B. Keziah F. Gleason C. Smith H. Field B. Looper L. Caudle R. Smith J. Kistler	- - - - - -	20 7 6 5 4 2		277 91 43 139 78 46 8 5	13.9 13.0 7.2 27.8 19.5 23.0 8.0 5.0	6 1 0 2 1 0 0 0		- - - - 8 5		- - - - - - -
Player H. Pitt B. Keziah F. Gleason C. Smith H. Field B. Looper L. Caudle R. Smith J. Kistler SCORING	- - - - -	20 7 6 5 4 2 1 1		277 91 43 139 78 46 8 5 5	13.9 13.0 7.2 27.8 19.5 23.0 8.0 5.0	6 1 0 2 1 0 0 0 0		- - - - 8 5	Sa	- - - - - -
Player H. Pitt B. Keziah F. Gleason C. Smith H. Field B. Looper L. Caudle R. Smith J. Kistler SCORING Player R. Smith	- - - - - - - - - - - 5	20 7 6 5 4 2 1 1 1	Kick	277 91 43 139 78 46 8 5 5	13.9 13.0 7.2 27.8 19.5 23.0 8.0 5.0 5.0	6 1 0 2 1 0 0 0 0	SS	- - - - 8 5	Sa	- - - - - - - -
Player H. Pitt B. Keziah F. Gleason C. Smith H. Field B. Looper L. Caudle R. Smith J. Kistler SCORING Player	- - - - - - - - TD	20 7 6 5 4 2 1 1 1	Kick 20-23	277 91 43 139 78 46 8 5 5	13.9 13.0 7.2 27.8 19.5 23.0 8.0 5.0	6 1 0 2 1 0 0 0 0 0	SS	- - - - 8 5	Sa	- - - - - - - - - - - - - - - - - - -
Player H. Pitt B. Keziah F. Gleason C. Smith H. Field B. Looper L. Caudle R. Smith J. Kistler SCORING Player R. Smith C. Smith	- - - - - - - - - - TD	20 77 66 55 4 2 1 1 1 1 FG	Kick 20-23 0-0 0-0	277 91 43 139 78 46 8 5 5 5	13.9 13.0 7.2 27.8 19.5 23.0 8.0 5.0 5.0	6 1 0 2 1 0 0 0 0			Sa	- - - - - - - - - - - - - - - - - - -
Player H. Pitt B. Keziah F. Gleason C. Smith H. Field B. Looper L. Caudle R. Smith SCORING Player R. Smith C. Smith H. Field H. Field		20 7 6 5 4 2 1 1 1 1 FG	Kick 20-23 0-0 0-0	277 91 43 139 78 46 8 5 5 Rush	13.9 13.0 7.2 27.8 19.5 23.0 8.0 5.0 5.0	6 1 0 2 1 0 0 0 0		- - - - 8 5 5	Sa	
Player H. Pitt B. Keziah F. Gleason C. Smith H. Field B. Looper L. Caudle R. Smith J. Kistler SCORING Player R. Smith C. Smith H. Pitt H. Pitt H. Field W. Lutz		20 7 6 5 4 2 1 1 1 1 FG	Kick 20-23 0-0 0-0 0-0	277 91 43 139 78 46 8 5 5 Rush – – –	13.9 13.0 7.2 27.8 19.5 23.0 8.0 5.0 5.0	6 1 0 2 1 0 0 0 0		- - - - 8 5 5 5	Sa	
Player H. Pitt B. Keziah F. Gleason C. Smith H. Field B. Looper L. Caudle R. Smith J. Kistler SCORING Player R. Smith H. Pitt H. Field W. Lutz B. Keziah		20 7 6 5 4 2 1 1 1 1 FG	Kick 20-23 0-0 0-0 0-0 7-8	277 91 43 139 78 46 8 5 5 Rush – – – –	13.9 13.0 7.2 27.8 19.5 23.0 8.0 5.0 5.0 	66 11 00 22 11 00 00 00 00		- - - - 8 5 5 5	Sa	
Player H. Pitt B. Keziah F. Gleason C. Smith H. Field B. Looper L. Caudle R. Smith SCORING Player R. Smith C. Smith H. Field W. Lutz B. Keziah J. Kistler		200 77 66 55 44 22 11 11 1 1 FFG	Kick 20-23 0-0 0-0 0-0 7-8 0-0	2777 91 43 1339 78 46 8 5 5 Rush	13.9 13.0 7.2 27.8 19.5 23.0 8.0 5.0 5.0 Rcv - 2	66 11 00 22 11 00 00 00 00	- - - -		Sa	
Player H. Pitt B. Keziah F. Gleason C. Smith H. Field B. Looper L. Caudle R. Smith J. Kistler SCORING Player R. Smith C. Smith H. Pitt H. Field W. Lutz B. Keziah J. Kistler J. Kastler		200 77 66 55 54 44 44 11 11 11 11 11 11 11 11 11 11 11	Kick 20-23 0-0 0-0 0-0 0-0 7-8 0-0 0-0	277 91 43 139 78 46 8 5 5 5 Rush - - - -	13.9 13.0 7.2 27.8 19.5 23.0 5.0 5.0 Rcv - 2	66 11 00 22 11 00 00 00 0	- - - -	- - - - 8 5 5 - - - - - -	Sa	
Player H. Pitt B. Keziah F. Gleason C. Smith H. Field B. Looper L. Caudle R. Smith J. Kistler SCORING Player R. Smith H. Pitt H. Field H. Field B. Keziah J. Kistler J. Kistler SCORING Player R. Smith R. Smith L. Smith R. Smith		200 77 66 55 44 22 11 11 11 11 11 11 11 11 11 11 11 11	Kick 20-23 0-0 0-0 0-0 7-8 0-0 0-0 0-0	277 91 43 139 78 46 8 5 5 5 - - - - - - -	13.9 13.0 7.2 27.8 19.5 23.0 8.0 5.0 5.0 Recv	66 11 00 22 11 00 00 00 00 00			Sa	
Player H. Pitt B. Keziah F. Gleason C. Smith H. Field B. Looper L. Caudle R. Smith J. Kistler SCORING Player R. Smith C. Smith H. Pitt H. Field W. Lutz B. Keziah J. Kistler J. Carey R. Sommers J. Barger		200 77 66 55 54 44 22 2 11 11 1 1 1 1 1 1 1 1 1 1 1 1	Kick 20-23 0-0 0-0 0-0 7-8 0-0 0-0 0-0 0-0	2777 91 43 139 78 46 8 5 5 Rush	13.9 13.0 7.2 27.8 19.5 23.0 8.0 5.0 5.0 Recv	66 11 00 22 11 00 00 00 00 00			Sa	
Player H. Pitt Field R. Keziah F. Gleason C. Smith H. Field B. Looper L. Caudle R. Smith J. Kistler SCORING Player R. Smith C. Smith H. Pitt H. Field W. Lutz B. Keziah J. Kistler J. Carey R. Sommers J. Barger B. Looper		200 77 66 55 44 22 11 11 1 1 1 1 1 1 1 1 1 1 1 1 1 1	Kick 20-23 0-0 0-0 0-0 7-8 0-0 0-0 0-0 0-0	277 91 43 139 78 46 8 5 5 Rush	13.9 13.0 7.2 27.8 19.5 23.0 8.0 5.0 5.0 Recv	66 11 00 22 11 00 00 00 00			Sa	
Player H. Pitt B. Keziah F. Gleason C. Smith H. Field B. Looper L. Caudle R. Smith J. Kistler SCORING Player R. Smith C. Smith H. Pitt H. Field W. Lutz B. Keziah J. Kistler J. Carey R. Sommers J. Barger		200 77 66 55 44 22 11 11 11 11 11 11 11 11 11 11 11 11	Kick 20-23 0-0 0-0 0-0 7-8 0-0 0-0 0-0 0-0	2277 91 43 139 78 46 8 5 5 Rush	13.9 13.0 7.2 27.8 19.5 23.0 8.0 5.0 5.0 Recv	66 11 00 22 11 00 00 00 00 00 Pass		- - - - - 8 8 5 5 5	Sa	

TB FC i20 50+

PUNTING

Yds Avg

1,501 38.5 32.3 21.0

22 711

Player

W. Lutz

R. Smith

J. Barger

	TURNS				
Player	No.	Yds	Avg	TD	Lg
J. Kistler	7	109	15.6	0	
W. Lutz	6	31	5.2	0	
R. Smith	3	95	31.7	0	
C. Smith	1	18	18.0	0	18
PUNT RETUR	NS				
Player	No.	Yds	Avg	TD	Lg
R. Sommers	31	228	7.4	1	-
H. Field	3	34	11.3	0	_
W. Lutz	1	23	23.0	0	23
W. Lea	1	2	2.0	0	2
INTERACERTIC	. N.C				
INTERCEPTIO					
<u>Player</u>	No.	Yds	Avg	TD	Lg
J. Carey	4	70	17.5	1	
R. Sommers	3	67	22.3	0	
W. Lea	3	0	0.0	0	
B. Keziah	1_	21	21.0	0	21
J. Hands	1_	18	18.0	0	18
J. Lawerence	1	9	9.0	0	9
E. Whitley	1	6	6.0	0	6
FIELD GOALS	:				
	FGM-A	Det 1-10 2	0.20.20.20	40-49 50+	La Bik
Player		PGL 1-17 Z	.0"29 30"39	40-47 301	
<u>Player</u> –		PCL 1-19 2	:0-29 30-39	40-47 JUT	
_	UCE 1 EAD		:0-29 30-39	40-49 30+	
TOTAL OFFEI	NSE LEAD G	ERS			
TOTAL OFFEI		ERS	Rush Pa	ess Total	Avg/G
TOTAL OFFEI Player W. Lutz		ERS	Rush Pa		
TOTAL OFFEI		ERS	Rush Pa 269 5	ass Total 333 802	
TOTAL OFFEI Player W. Lutz	- -	ERS Plays – –	Rush Pa 269 5	ass Total 333 802	
TOTAL OFFEI Player W. Lutz R. Smith	- -	ERS Plays – –	Rush Pa 269 5 414	133 802 0 414	Avg/G
TOTAL OFFEI Player W. Lutz R. Smith	G - - E YARDAG	ERS Plays GE LEADERS	Rush Pa 269 5 414 PR KO	133 802 0 414	Avg/G - - I Avg/G
TOTAL OFFEI Player W. Lutz R. Smith ALL PURPOS Player	G - - E YARDAG G	ERS Plays GE LEADERS Rush Rec	Rush Pa 269 5 414 PR KO	nss Total 133 802 0 414	Avg/G - - - 1 Avg/G

G UA A Tot TFL/Yds Sacks/Yds PBU

TACKLE LEADERS Player

CAUSED FUMBLES

<u>1953</u>

Overall Record: 7-2-1 ACC: 4-0 (t1st) Final National Ranking: 18th (AP); 18th (UPI)

Atlantic Coast Conference Champions

Head Coach: Bill Murray

Assistant Coaches: Ace Parker (0B), Herschel Caldwell (0E), Carmen Falcone (DB), Marty Pierson (0E), Dumpy Hagler (DL), Thomas O'Boyle (DL), Bob Cox (Freshman), Ted Youngling (Asst. Freshman)

Starting Lineup: LE Sonny Sorrell, LT Ed Meadows, LG Bob Burrows, C Johnny Palmer, RG Ralph Torrance, RT Jesse Birchfield, RE Howard Pitt, QB Jerry Barger (7 starts) or Worth Lutz (3 starts), LHB Lloyd Caudle, RHB Red Smith, FB Byrd Looper; SPECIAL TEAMS: K Red Smith or Dale Boyd or Bernie Jack, P Worth Lutz or Jerry Barger

Captain: Howard Pitt | Team MVP: Bob Burrows

All-ACC: Bob Burrows¹, Ed Meadows¹, Howard Pitt¹, Red Smith¹

All-America: Bob Burrows³, Ed Meadows¹, Johnny Palmer^{HM}, Red Smith^{HM} | Academic All-America: −

Miscellaneous Awards: -

S 19	South Carolina (10/-)	Α	W	20-7	30,000	Duke 1st ACC game; Lutz 9-14, 101 yards + 12-44 rushing & 1 TD; R. Smith 8-36 rushing & 1 TD; Total offense: Duke 279, SCAR 287
S 26	Wake Forest (10/-)	Н	W	19-0	20,000	Caudle 8-70 rushing & 1 TD; Barger 13-33 rushing & 1 TD; Total offense: Duke 278, WF 157; Duke defense 3 INTs; Halftime: 0-0
0 3	Tennessee (12/-)	Α	W	21-7	30,000	Caudle 13-87 rushing & 1 TD + 1-41 receiving & 1 TD; Total offense: Duke 302, TENN 226; All scoring in 2nd quarter
0 10	Purdue (8/-)	Н	W	20-14	30,000	Barger 7-yard GW TD rush (0:39; 4th); Barger 3-3, 124 yards & 1 TD, 10-15 rushing & 1 TD, 5-185 punting, 3-66 KOR + 2 INTs
0 17	Army West Point (7/-)	N^1	L	13-14	23,000	R. Smith 14-123 rushing; Lutz 6-19, 94 yards, 17-49 rushing & 2 TDs + 2-83 punting; Duke failed PATA trailing 14-13 (3rd)
0 24	N.C. State (16/-)	Н	W	31-0	15,000	R. Smith 8-47 rushing & 1 TD + 3-52 receiving & 1 TD; Caudle 8-58 rushing & 1 TD; Lerps 75-yard PR for TD; Total offense: Duke 373, NCS 97
0 31	Virginia (13/-)	N^2	W	48-6	25,000	Caudle 12-37 rushing & 3 TDs (1, 13 & 13); Barger 7-8, 48 yards & 1 TD; Duke defense 3 INTs; Total offense: Duke 308, UVA 173
N 7	Navy (10/-)	N^3	T	0-0	15,000	Barger 3-5, 29 yards, 6-226 punting + 3-25 PR; Caudle 8-28 rushing; Duke defense 3 INTs; Total offense: Duke 78, NAVY 169
N 21	Georgia Tech (15/12)	Α	L	10-13	40,000	GT HB Teas GW 48-yard PR for TD (3:10; 4th); Kistler 14-61 rushing & 1 TD; Caudle 10-50 rushing; Total offense: Duke 203, GT 301
N 28	North Carolina	Н	W	35-20	40,000	Caudle 18-99 rushing & 2 TDs (1 & 34) + 47-yard TD reception; Total offense: Duke 370, UNC 269; UNC passing 5-25 & 2 INTs; Halftime: Duke, 9-0

N¹ New York, N.Y.

	1st	2nd	3rd	4th	OT.	Total
Duke	-	-	-	-	-	227
Opponents	-	-	-	-	-	81
TEAM STATIS	STICS			Duke	Орр	onents
SCORING				227		81
Points Per	Game			22.7		8.1
FIRST DOWNS				144		108
Rushing				107		69
Passing				29		31
Penalty				8		8
RUSHING YA	RDAGE			2,219		1,443
Yards gaine	ed rushir	ng		2,477		1,612
Yards lost i	rushing			258		169
Rushing At	tempts			547		426
Average Pe	er Rush			4.1		3.4
Average Pe	er Game			221.9		144.3
TDs Rushin	ıg			26		-
PASSING YA	RDAGE			644		791
Comp-Att-I	nt		4	3-100-8	52	2-154-18
Average Pe	er Pass			6.4		5.1
Average Pe	er Catch			15.0		15.2
Average Pe	er Game			64.4		79.1
TDs Passin	g			5		3
TOTAL OFFE	NSE			2,863		2,234
Total Play	s			647		580
Average P	er Play			4.4		3.9
Average P	er Game)		286.3		223.4
KICK RETURN	S: #-Yard	ds		18-377		46-773
PUNT RETURN	IS: #-Yar	ds		38-462		32-188
INT RETURNS:	: #-Yards	5		18-130		8-112
KICK RETURN	AVERAG	E		20.9		16.8
PUNT RETURN	AVERAC	GE		12.2		5.9
INT RETURN A	VERAGE			7.2		14.0
FUMBLES-LOS	T			43-19		28-11
PENALTIES-Ya	rds			62-654		52-538
Average Per C	Game			40.7		53.6
PUNTS-Yards			5	5-1,939	6	7-2,099
Average Pe	er Punt			35.3		31.3
Net punt a	verage			-		-
KICKOFFS-Yar	ds			-		-
Average Pe	r Kick			-		-
Net kick av	/erage			-		_
TIME OF POSS	ESSION/	Game		-		
3RD-DOWN Co	nversion	ıs		-		_
3rd-Down I	Pct			-		
4TH-DOWN Co	nversior	ıs		-		
4th-Down I	Pct			-		_
SACKS BY-Yard	ds			-		_
TOUCHDOWNS	SCORE)		32		12
FIELD GOALS-	ATTEMP1	S		1-		0-
ON-SIDE KICK				-		
RED-ZONE SCO				-		_
RED-ZONE TO		NS		-		_
PAT-ATTEMPTS			(20-3	1) 64%	(9-1	2) 75%

DUCUINO									
RUSHING Player	G	Att	Gain	Loss	Net	Avg .	TD I	Lg A	vg/G
L. Caudle		104	542	32	510	4.9	7		-
R. Smith	-	65	381	9	372	5.7	4	-	-
J. Kistler	-	64	230	8	222	3.5	3	-	-
B. Pascal	-	44	242	30	212	4.8	2	-	-
B. Looper	-	45	158	2	156	3.5	0	-	-
W. Lutz	-	50	185	33	152	3.0	3	-	-
J. Barger	-	59	224	92	132	2.2	2	-	-
W.D. McRoy	_	22	112	4	108	5.0	2		
N. McKeithan	-	27	99	10	89	3.3	0	-	-
R. Falls		14	83	0	83	5.9	1	_	-
B. Conner		9	78	0	78	8.7	1	_	
D. Boyd		16	62	6	56	3.5	0		
B. Aldridge		10	41	0	41	4.1	0	_	_
S. Eberdt		<u>3</u>	15 12	0	15	5.0 12.0	0	12	
H. Hadley D. Lerps		7	24	12	12	1.7	0	12	-
C. Mason		2	3	1	2	1.0	0	_	=
R. Stallings		1	1	0	1	1.0	0	1	
						1.0			
PASSING Player		Effic			Pct	Yds	TD	I - A	/c
J. Barger	<u>G</u>	EIIIC		C-A-I 21-38-5	.553			Lg A	vg/G
W. Lutz				16-44-3	.364			_	_
L. Caudle				5-6-0	.833			_	_
R. Smith	-	_		1-4-0				6	-
B. Pascal				0-5-0	.000			_	_
D. Lerps	_	_		0-3-0	.000			_	-
RECEIVING									
Player	G	No.	,	Yds	Avg	TD	Lg	А	vg/G
H. Pitt		14			3.5	0			-
R. Smith	-	6			2.7	2	-		-
J. Kocourek	-	4			11.3	0	-		-
L. Caudle		3			31.3	2	-		-
B. Pascal	-	3		40 1	3.3	0	-		_
J. Hands	-	3		24	8.0	0	-		_
N. McKeithan	-	2		32 1	6.0	0	-		-
T. Moon	-	1		20 2	0.0	0	20		-
J. Kistler	_	1			8.0	0	18		-
W.D. McRoy	_	1			8.0	0	18		-
R. Falls	_	1			0.0	0	10		-
S. Sorrell	-	1			8.0	0	8		
B. Aldridge	-	1			4.0	0	4		-
D. Boyd		1			3.0	0	3		
B. Conner		1		3	3.0	1	3		-
SCORING			W1.1	Post.		D		0-4	D4 -
Player	TD 9	FG	Kick		Rcv	Pass	Dxp	Saf	Pts 54
L. Caudle R. Smith	6	0	0-0 7-12						43
J. Kistler	3	0	0-0				_		18
W. Lutz		0	0-0				_		18
11. LULL	3						_	_	12
J Barner	2		ი-ი	_					
J. Barger B. Conner	2	0	0-0						12
B. Conner	2	0	0-0	_	-		-	_	12
B. Conner W.D. McRoy	2 2 2	0 0	0-0 0-0	=	-	_	-	_	12
B. Conner W.D. McRoy B. Pascal	2 2 2 2	0	0-0	=	-	-	- - -	-	12 12
B. Conner W.D. McRoy B. Pascal B. Jack	2 2 2	0 0 0	0-0 0-0	- - - -	-	_	- - -	- - - -	12 12 10
B. Conner W.D. McRoy B. Pascal B. Jack B. Aldridge	2 2 2 2 0	0 0 0 0	0-0 0-0 0-0 7-8	- - - -	- - -	=	- - - - -	- - - -	12 12
B. Conner W.D. McRoy B. Pascal B. Jack	2 2 2 2 0 1	0 0 0 0 1	0-0 0-0 0-0 7-8 0-0	- - - - -	-	- - - -	- - - - -	- - - -	12 12 10 6
B. Conner W.D. McRoy B. Pascal B. Jack B. Aldridge R. Falls	2 2 2 2 0 1	0 0 0 0 1 0	0-0 0-0 0-0 7-8 0-0	- - - - -	-	- - - -		- - - - - -	12 12 10 6

W.D. Fesperman

PUNTING								
Player	No.	Yds	Avg	Lg	TB	FC	i20 5	0+ Blk
J. Barger	34	1,210	35.6	-	-	-	-	- 0
W. Lutz	13	488	37.5	-	_	-	-	- 0
D. Lerps	4	144	36.0	-	-	-	-	- 0
B. Pascal	2	70	35.0	-	-	-	-	- 0
R. Smith	1	27	27.0	27	-	-	-	- 0
KICKOFF RETU	IRNS							
Plaver	No.		Yds	Δ	va		TD	Lg
J. Barger	6		149		1.8		0	
H. Pitt	3		42		1.0		0	
L. Caudle	2		76		3.0		0	
W. Lutz	2		39		9.5		0	
J. Kistler	2		15		7.5		0	
B. Looper	1		27		7.0		0	27
W.D. McRoy	1		15		5.0		0	15
R. Smith	1		14		1.0		0	14
K. SIIIIUI			14	14	1.0		U	14
PUNT RETURN			W.1.	_				
Player	No.		Yds		vg		TD_	Lg
J. Barger	19		222		1.7		0	
W. Lutz	9		54		5.0		0	-
D. Lerps	4		101		5.3		1	-
B. Pascal	1		24		1.0		0	24
D. Knotts	1		23		3.0		0	23
W.D. McRoy	1		17		7.0		0	17
R. Torrance	1		12	12	2.0		0	12
N. McKeithan	1		9		9.0		0	9
L. Caudle	1		0	C	0.0		0	0
INTERCEPTION	IS							
Player	No.		Yds	A	vg		TD	Lg
J. Barger	6		55	9	9.2		0	-
J. Kocurek	2		2		1.0		0	-
H. Pitt	1		25	25	5.0		0	25
R. Smith	1		20	20	0.0		0	20
L. Caudle	1		12	12	2.0		0	12
J. Palmer	1		5		5.0		0	5
B. Pascal	1		5		5.0		0	5
S. Sorrell	1		5		5.0		0	5
D. Boyd	1		1		1.0		0	1
R. Falls	1		0).0		0	
D. Knotts	1		0).0		0	
T. Moon	'		0).0		0	
					-		-	
FIELD GOALS Player F	GM-A	Det	1-10 2	N-20 2	N-30 4	0-40	50+	Lg Blk
- I I I I I	OM-M	rui	1-17 Z	U L7 3	U-374	v~47	JUT	Ly DIK
TOTAL OFF		EDC						
TOTAL OFFENS Player	E LEAD G	ERS Play	re I	Rush	Pas		Total	Avg/G
	<u> </u>	rid	- I	510			510	Avy/U
L. Caudle						0		
J. Barger				132	35	3	485	
ALL PURPOSE								
Player	G	Rush	Rec	PR	KOR		Tota	
L. Caudle		510	94	0	76		692	
J. Barger		132	0	222	149		558	
R. Smith		372	136	0	14	20	542	! -
TACKLE LEADE	DC.							
INCREE LEADE	.n.o			T. 4	/s	/de C	aaka/V	

G UA A Tot TFL/Yds Sacks/Yds PBU

Player

CAUSED FUMBLES

N² Norfolk, Va.

N³ Baltimore, Md.

Overall Record: 8-2-1 ACC: 4-0 (1st) Final National Ranking: 14th (AP); 14th (UPI)

Atlantic Coast Conference Champions • Orange Bowl

Head Coach: Bill Murray

Assistant Coaches: Ace Parker (OB), Herschel Caldwell (OE), Carmen Falcone (OB), Marty Pierson (OE), Dumpy Hagler (OL), Thomas O'Boyle (OL), Bob Cox (Freshman)

Starting Lineup: LE Sonny Sorrell, LT Fred Campbell, LG Jesse Birchfield, C Johnny Palmer, RG Ralph Torrance, RT Doug Knotts, RE Jerry Kocourek, QB Jerry Barger, LHB Bob Pascal, RHB Buddy Bass, FB Worth Lutz; SPECIAL TEAMS: K Jim Nelson or Ralph Torrance or Bryant Aldridge, P Jerry Barger

Captain: Jerry Barger | Team MVP: Jerry Barger

All-ACC: Jerry Barger¹, Fred Campbell¹, Bob Pascal¹, Ralph Torrance¹

All-America: - | Academic All-America: -

Miscellaneous Awards: ACC Coach of the Year (Bill Murray), ACC Player of the Year (Jerry Barger)

S 25	Pennsylvania (19/-)	Α	W	52-0	31,000	Aldridge 12-93 rushing & 2 TDs; Eberdt 4-39 rushing & 2 TDs; Conner 46-yard INT return for TD; Duke defense 5 INTs (Eberdt 2)
0 2	Tennessee (7/-)	Н	W	7-6	30,000	Pascal 13-64 rushing & 1 TD; TENN HB Majors 21-109 rushing; Jurgensen INT ends TENN final drive (4th); Duke 279 total yards
0 9	Purdue (6/5)	Α	T	13-13	47,000	PUR HB Murakowski 7-yard TD rush & Dawson PAT to tie game, 13-13 (14:20; 4th); Jurgensen INT in EZ ends PUR final drive (0:00; 4th)
0 16	Army West Point (6/18)	Н	L	14-28	42,500	ARMY HB Bell 13-150 rushing; Pascal 12-68 rushing & 1 TD; Blaney 4-28 rushing & 1 TD; Total offense: Duke 216, ARMY 436
0 23	N.C. State (19/-)	Α	W	21-7	10,200	Pascal 12-92 rushing & 2 TDs (2 & 51); Post 62-yard TD reception; Duke defense 3 INTs; Halftime, 7-7
0 30	Georgia Tech (16/-)	Н	W	21-20	33,000	Nelson GW PAT after Post 4-yard TD rush (0:40; 4th); Aldridge 1 TD rush; GT HB Thompson 10-107 rushing; GT led 20-0 in 3rd quarter
N 6	Navy (11/19)	N^1	L	7-40	28,000	NAVY HB Garrow 12-99 rushing; NAVY HB Craig 14-77 rushing & 2 TDs; NAVY QB Welsh 8-75 rushing & 1 TD; Barger 1 TD rush
N 13	Wake Forest	Α	W	28-21	10,000	Pascal 6-59 rushing & 1 TD; WF HB Maravic 22-122 rushing & 2 TDs; Post 3-86 receiving & 1 TD (65); Halftime: Duke, 7-0
N 20	South Carolina	Н	W	26-7	13,000	Barger 4-8, 114 yards & 1 TD; Bass 2-67 receiving & 1 TD (39); Total offense: Duke 280, SCAR 213; Duke defense 3 INTs & 2 FRs
N 27	North Carolina (20/-)	Α	W	47-12	35,000	Pascal 9-50 rushing & 3 TDs (15, 2 & 10); Aldridge 7-66 rushing & 1 TD; Duke defense 5 INTs (Barger 3); Halftime: Duke, 14-6
J1	+Nebraska (14/-)	N ²	W	34-7	68,750	Pascal 9-91 rushing & 1 TD; Barger 7-9, 82 yards & 2 TDs; NEB passing 1-9 & 2 INTs; Total offense: Duke 370, NEB 110

N¹ Norfolk, Va.

Miami, Fla.

Orange Bowl

1st 2nd	3rd 4th	OT Total
Duke – –		- 270
Opponents – –		- 161
TEAM STATISTICS	Duke	Opponents
SCORING	270	161
Points Per Game	24.5	14.6
FIRST DOWNS	187	163
Rushing	134	114
Passing	44	37
Penalty	9	12
RUSHING YARDAGE	2,401	2,248
Yards gained rushing	2,685	2,481
Yards lost rushing	284	233
Rushing Attempts	552	534
Average Per Rush	4.3	4.2
Average Per Game	218.3	204.4
TDs Rushing	29	
PASSING YARDAGE	999	751
Comp-Att-Int	62-130-15	62-152-26
Average Per Pass	7.7	4.9
Average Per Catch	16.1	12.1
Average Per Game	90.8	68.3
TDs Passing	10	3
TOTAL OFFENSE	3,400	2,999
Total Plays	682	686
Average Per Play	5.0	4.4
Average Per Game	309.1	272.6
KICK RETURNS: #-Yards	35-606	41-722
PUNT RETURNS: #-Yards	19-118	15-102
INT RETURNS: #-Yards	26-291	15-146
KICK RETURN AVERAGE	17.3	17.6
PUNT RETURN AVERAGE	6.2	6.7
INT RETURN AVERAGE	11.2	9.7
FUMBLES-LOST	41-20	24-12
PENALTIES-Yards	58-611	53-517
Average Per Game	55.5	9.8
PUNTS-Yards	42-1,321	45-1,379
Average Per Punt	31.4	30.6
Net punt average	- 31.4	50.0
KICKOFFS-Yards		
Average Per Kick		
Net kick average	_	_
TIME OF POSSESSION/Game		
3RD-DOWN Conversions	_	
3rd-Down Pct		_
4TH-DOWN Conversions		
4th-Down Pct		
SACKS BY-Yards	40	
TOUCHDOWNS SCORED		24
FIELD GOALS MADE	0	0
ON-SIDE KICKS		
RED-ZONE SCORES		
RED-ZONE TOUCHDOWNS	(20, 40) 7557	(47.04) 7404
PAT-ATTEMPTS	(30-40) 75%	(17-24) 71%

B. Blaney — 49 353 36 317 6.6 3 — — B. Bass — 56 248 20 238 4.2 1 — — W. Lutz — 49 173 1 172 3.5 1 — — F. Beasley — 25 148 0 148 5.9 3 — — F. Beasley — 28 130 9 121 4.1 0 — — F. Beasley — 28 130 9 121 4.1 0 — — F. Beasley — 28 130 9 121 4.1 0 — — F. Beasley — 28 130 9 121 4.1 0 — — F. Beasley — 28 130 9 121 4.1 0 — — F. Beasley — 28 130 9 121 4.1 0 — — F. Beasley — 28 130 9 121 4.1 0 — — F. Beasley — 28 130 9 121 4.1 0 — — F. Beasley — 28 124 8 116 4.1 1 — — — F. McKeithan — 18 85 0 85 4.6 1 — — F. McKeithan — 18 85 0 85 4.6 1 — — F. McKeithan — 18 85 0 85 4.6 1 — — F. McKeithan — 18 85 0 85 4.6 1 — — F. McKeithan — 18 85 0 85 4.6 1 — — F. McKeithan — 18 85 0 85 4.6 1 — — F. McKeithan — 18 85 0 85 4.6 1 — — F. McKeithan — 10 8 8 8 8.0 0 — — F. McKeithan — 10 8 8 8 8.0 0 — — F. McKeithan — 10 8 8 8 8.0 0 — — F. McKeithan — 10 8 8 8 8.0 0 — — F. McKeithan — 10 8 8 8 8.0 0 — — F. McKeithan — 10 8 8 8 8.0 0 — — F. McKeithan — 10 8 8 8 8 8.0 0 — — F. McKeithan — 10 8 8 8 8 8 8 9 9 9 9 9 9 9 9 9 9 9 9 9											
Player	DIICUING										
B. Pascal		G	Δŧŧ	Gain	Loss	Not	Ava .	TD	La	٨٠	ın/G
B. Aldridge											9/0
B. Blaney — 49 353 36 317 6.6 3 — — B. Bass — 56 248 20 238 4.2 1 — — 5 W. Lutz — 49 173 1 172 3.5 1 — — 5 S. Eberdt — 25 148 0 148 5.9 3 — — 5 E. Beasley — 28 130 9 121 4.1 0 — — 5 E. Post — 28 124 8 116 4.1 1 — — 5 E. Post — 28 124 8 116 4.1 1 — — 6 N. McKeithan — 18 85 0 85 4.6 1 — — 6 B. Conner — 23 86 31 55 2.3 1 — — 6 S. Jurgensen — 20 59 49 10 0.5 0 — — 6 R. Murray — 2 4 0 4 2.0 0 — — 6 R. Murray — 2 4 0 4 2.0 0 — — 6 R. Murray — 2 4 0 4 2.0 0 — — 6 R. Murray — 1 0 8 8 8 8.0 0 — — 6 PASSING Player — 6 Effic									_		_
B. Bass									_		_
W. Lutz									_		_
S. Eberdt - 25 148 0 148 5.9 3 F. Beasley - 28 130 9 121 4.1 0									_		-
F. Beasley									_		_
E. Post									_		_
J. Barger									_		_
N. McKeithan									_		_
B. Conner									_		_
S. Jurgensen									_		_
R. Murray											-
N. Kredich									_		_
Passing Player G Effic C-A-1 Pct Yds TD Lg Avg/E				0		-8		0	_		_
Player	- III III CUIOII						0.0				
Player	PASSING										
S. Jurgensen - 12-28-3 .429 212 1 B. Pascal - 5-9-0 .556 101 1 B. Pascal - 2-6-1 .333 42 2		G	Effi	С	C-A-I	Pct	Yds	TD	Lg	A۱	/q/G
B. Pascal 5-9-0 .556 101 1 B. Bass 2-6-1 .333 42 2 1-10 1.000 9 0 9 1-10 1.000 9 0 9 1-10 1.000 9 0 9 1-10 1.000 9 0 9 1-10 1.000 9 0 9 1-10 1.000 9 0 9 1-10 1.000 9 0 9 1-10 1.000 9 0 9 1-10 1.000 9 0 9 0 9 1-10 1.000 9 0 9 0 9 0 9 0 9 0 9 0 9 0 9 0 9 0		_		-	39-67-9	.582	603	5	-		_
B. Pascal	S. Jurgensen			-	12-28-3	.429	212	. 1	-		-
B. Bass				-	5-9-0	.556	101	1	-		-
RECEIVING Player G No. Yds Avg TD Lg Avg/6		_	-	-	2-6-1	.333	42	2	-		-
RECEIVING Player G No. Yds Avg TD Lg Avg/E	R. Murray	_		-	3-8-2	.375	29	0	-		-
Player G No. Yds Avg TD Lg Avg/Ke B. Bass - 10 152 15.2 1 - <t< td=""><td>W. Lutz</td><td>_</td><td></td><td>-</td><td>1-1-0</td><td>1.000</td><td>9</td><td>0</td><td>9</td><td></td><td>-</td></t<>	W. Lutz	_		-	1-1-0	1.000	9	0	9		-
Player G No. Yds Avg TD Lg Avg/Ke B. Bass - 10 152 15.2 1 - <t< td=""><td></td><td></td><td></td><td></td><td></td><td></td><td></td><td></td><td></td><td></td><td></td></t<>											
B. Bass - 10 152 15.2 1 E. Post - 8 203 25.4 2	RECEIVING										
E. Post - 8 203 25.4 2	Player	G	No.		Yds	Avg	TD		Lg	Α۱	/g/G
S. Sorrell - 7 138 19.7 2 - - J. Kocourek - 7 92 13.1 2 - - B. Pascal - 7 58 8.3 1 - - B. Blaney - 6 121 20.2 0 - - - T. Moon - 3 68 22.7 2 - - - R. Benson - 3 32 10.7 0 - - - B. Aldridge - 3 15 5.0 0 - - - S. Eberdt - 2 31 15.5 0 - - - S. Eberdt - 2 16 8.0 0 - - - W. Lutz - 1 32 32.0 0 32 - L. Black - 1 26 26.0 0 26 F. Beasiley - 1 20 20.0 0 20 - J. Barger - 1 5 5.0 0 5 -		-							-		-
J. Kocourek	E. Post				203	25.4					
B. Pascal					138				-		-
B. Blaney	J. Kocourek	_			92	13.1	2		-		-
T. Moon											-
R. Benson											-
B. Aldridge - 3 15 5.0 0 - - B. Conner - 2 31 15.5 0 - - S. Eberdt - 2 16 8.0 0 - - W. Lutz - 1 32 32.0 0 32 - L. Black - 1 26 26.0 0 26 - F. Beasley - 1 20 20.0 0 20 - J. Barger - 1 5 5.0 0 5 - SCORING Player TD F6 Kick Rush Rcv Pass Dxp Saf Pts	T. Moon					22.7	2				
B. Aldridge		-									-
S. Eberdt - 2 16 8.0 0 W. Lutz - 1 32 32.0 0 32 1 L. Black - 1 26 26.0 0 26 - 1 E. Beasley - 1 20 20.0 0 20 - 2 J. Barger - 1 5 5.0 0 5 SCORING Player TD F6 Kick Rush Rcv Pass Dxp Saf Pts							0				-
W. Lutz											-
L. Black - 1 26 26.0 0 26 - F. Beasley - 1 20 20.0 0 20 - J. Barger - 1 5 5.0 0 5 - SCORING Player TD FG Kick Rush Rcv Pass Dxp Saf Pts											-
E. Beasley											-
J. Barger - 1 5 5.0 0 5 - SCORING Player TD FG Kick Rush Rcv Pass Dxp Saf Pts											
SCORING Player TD FG Kick Rush Rcv Pass Dxp Saf Pts								- 2			_
Player TD FG Kick Rush Rcv Pass Dxp Saf Pts	J. Barger	-	1		5	5.0	0		5		-
Player TD FG Kick Rush Rcv Pass Dxp Saf Pts											
B. Pascal 10 0-0 0-0 60						Rcv			cp S	af	
	B. Pascal	10	0-0	0-0	_	_			-	-	60

SCORING									
Player	TD	FG	Kick	Rush	Rcv	Pass	Dxp	Saf	<u>Pts</u>
B. Pascal	10	0-0	0-0	_	-	_	-	-	60
B. Aldridge	5	0-0	2-4	-	-	-	-	-	32
J. Barger	4	0-0	1-1	-	-	-	-	-	25
J. Nelson	0	0-0	25-30	-	-	-	-	-	25
E. Post	3	0-0	0-0	-	-	-	-	-	18
B. Blaney	3	0-0	0-2	-	-	-	-	-	18
S. Eberdt	3	0-0	0-1	-	-	-	-	-	18
T. Moon	2	0-0	0-0	-	-	-	-	-	12
B. Bass	2	0-0	0-0	-	-	-	-	-	12
B. Conner	2	0-0	0-0	-	-	-	-	-	12
S. Sorrell	2	0-0	0-0	-	-	-	-	-	12
J. Kocourek	2	0-0	0-0	-	-	-	-	-	12
W. Lutz	1	0-0	0-0	-	-	-	-	-	6
N. McKeithan	1	0-0	0-0	-	-	-	-	-	6
D. Sebastian	0	0-0	2-2	_	-	_	-	-	2

Player	No.	Yds	Avg	Lg	TB	FC	i20	50÷	BII
J. Barger	19	559	31.5	-	-	-	-	-	(
W. Lutz	15	528	35.2	-	-	-	-	-	(
B. Pascal	4	127	31.7	-	-	-	-	-	(
S. Jurgensen	4	121	30.3	-	-	-	-	-	(
KICKOFF RETU	DNC								
RICKUFF KETU Plaver	No.		Yds		Ava		TD		L
J. Barger	7		139	1	9.9		0		-
B. Aldridge	7		100	1	4.3		0		-
E. Post	4		75	1	8.8		0		-
W. Lutz	4		49	1	2.3		0		-
S. Sorrell	3		32	1	0.6		0		-
B. Pascal	2		49	2	4.5		0		-
S. Jurgensen	2		46		3.0		0		-
S. Eberdt	2		31	1	5.5		0		
B. Blaney	1		26	2	6.0		0		2
N. McKeithan	1		25	2	5.0		0		2
B. Conner	1		24	2	4.0		0		2
T. Moon	1		10	1	0.0		0		1
PUNT RETURN Player	S No.		Yds		Avg		TD		L
B. Pascal	6		33		5.5		0		
J. Barger	5		28		5.6		0		-
B. Blanev	4		31		7.7		0		-
E. Post	2		9		4.5		0		
B. Conner	1		7		7.0		0		-
S. Jurgensen	1		0		0.0		0		
INTERCEPTION	ıs								
Player	No.		Yds	-	Avg		TD		L
J. Barger	7		50		7.1		0		
S. Jurgensen	5		33		6.6		0		
S. Eberdt	3		44		4.7		0		
B. Aldridge	2		13		3.0		0		
B. Bass	2		10		5.0		0		
W. Lutz	2		5		2.5		0		
B. Conner	1		46	4	6.0		1		4
N. McKeithan	1		25	2	5.0		0		2
J. Kocourek	1		20	2	0.0		0		2
D. Knotts	1		18	1	8.0		0		1
L. Black	1		17	1	17.0		0		1
	1		10		0.0		0		1
R. Torrance					^ ^		0		
R. Torrance N. Kredich	1		0		0.0		U		

OTAL	OFFEI	NSE	LEAD	ERS	
lavor			•	Dia	

ALL PURPOSE	YARDAGE	LEADERS				
B. Pascal			561	101	662	
J. Barger			100	003	103	

Total

Player	G	Rush	Rec	PR	KOR	IR	Total	Avg/G
B. Pascal	-	561	58	33	49	0	701	-
B. Aldridge	-	504	15	0	100	13	632	-
B. Blanev	-	317	121	31	26	0	495	-

TACKLE LEADERS

Player G UA A Tot TFL/Yds Sacks/Yds PBU

CAUSED FUMBLES

FUMBLE RECOVERIES

284

Overall Record: 7-2-1 ACC: 4-0 (1st) Final National Ranking: 16th (UPI)

Atlantic Coast Conference Champions

Head Coach: Bill Murray

Assistant Coaches: Ace Parker (OB), Herschel Caldwell (OE), Carmen Falcone (DB), Marty Pierson (OE), Dumpy Hagler (DL), Thomas O'Boyle (OL), Bob Cox (Freshman)

Starting Lineup: LE Sonny Sorrell, LT Sidney Deloatch or Tom Topping, LG Jesse Birchfield, C Ronnie Falls, RG W.D. Fesperman, RT Doug Knotts, RE Buddy Bass or Bill Thompson, OB Sonny Jurgensen, LHB Bob Pascal, RHB Bernie Blaney or Oliver Rudy, FB Bryant Aldridge; SPECIAL TEAMS: K Jim Nelson, P Bob Pascal

Captain: Jesse Birchfield | Team MVP: Bob Pascal All-ACC: Jesse Birchfield¹, Bob Pascal¹, Sonny Sorrell¹ All-America: Bob Pascal¹ | Academic All-America: -

Miscellaneous Awards: -

S 24	N.C. State	Α	W	33-7	20,000	Pascal 14-91 rushing & 1 TD; Aldridge 9-66 rushing & 2 TDs; Rushing yards: Duke 321, NCS 107; Duke & NCS 6 TOs each
0 1	Tennessee (16/-)	Α	W	21-0	25,500	Blaney 5-107 rushing & 1 TD (80); Pascal 10-51 rushing & 2 TDs; Jurgensen 7-10, 88 yards; Total offense: Duke 317, TENN 200
0 8	William & Mary (13/-)	Н	W	47-7	15,000	Blaney 12-74 rushing & 2 TDs; Jurgensen 4-5, 63 yards & 1 TD; Duke defense 2 INTs & 3 FRs; Rushing yards: Duke 309, W&M 37
0 15	Ohio State (11/14)	Α	W	20-14	82,254	Jurgensen GW 1-yard TD rush (13:13; 4th); Pascal 28-92 rushing & 1 TD; OHST HB Cassady 11-40 rushing; Total offense: Duke 343, OHST 165
0 22	Pittsburgh (5/-)	Н	L	7-26	31,000	PITT HB Neft 5-69 rushing; Pascal 16-72 rushing; Blaney 75-yard TD pass from Jurgensen; Rushing yards: Duke 92, PITT 249; Duke 4 TOs
0 29	Georgia Tech (17/12)	Α	L	0-27	40,000	GT HB Volkert 12-76 rushing & 1 TD, 1-1, 42 yards + 2-36 PR; 1st downs: Duke 3, GT 17; Total offense: Duke 133, GT 303
N 5	Navy (-/9)	N^1	T	7-7	27,119	Aldridge 22-100 rushing & 1 TD; NAVY QB Welsh 12-20, 177 yards & 1 TD; Duke passing 0-6 & 2 INTs; Total offense: Duke 199, NAVY 330
N 12	South Carolina (18/-)	Α	W	41-7	18,000	Aldridge 21-102 rushing & 1 TD; McElhaney 7-32 rushing & 2 TDs; Rushing yards: Duke 286, SCAR 138; Duke defense 2 INTs & 3 FRs
N 19	Wake Forest (20/-)	Н	W	14-0	15,000	Pascal 20-157 rushing & 2 TDs, 1-1, 10 yards, 1-17 receiving, 3-77 punting + 3-8 PR; Duke defense 4 INTs & 5 FRs
D 3	North Carolina	Н	W	6-0	34,000	Rudy 12-83 rushing & 1 TD (35); Pascal 18-76 rushing; UNC passing 1-8, 4 yards & 2 INTs; Total offense: Duke 232, UNC 114

N¹ Baltimore, Md.

	1st	2nd	3rd	4th	OT	Total
Duke	-	-	-	-	-	196
Opponents	-	-	-	-	-	95
TEAM STATIS	TICS			Duke	Орр	onents
SCORING				196		95
Points Per (Game			19.6		9.5
FIRST DOWNS				146		118
Rushing				108		82
Passing				33		33
Penalty				5		3
RUSHING YAF	RDAGE			2,165		1,212
Yards gaine		na		2,339		1,562
Yards lost r		9		174		350
Rushing Att				560		423
Average Per				3.8		2.8
Average Per				216.5		121.2
TDs Rushing				24		
PASSING YAR				642		765
Comp-Att-In			48	-102-10	53	3-129-17
Average Per			- 10	6.3		5.9
Average Per				13.3		14.2
Average Per				64.2		76.5
TDs Passing				4		4
TOTAL OFFEN				2,807		1,977
Total Plays				662		552
Average Pe				4.2		3.6
Average Pe				280.7		197.7
KICK RETURNS				17-273		36-552
PUNT RETURNS				25-115		22-262
INT RETURNS:				17-203		10-137
KICK RETURN /				16.0		15.3
PUNT RETURN				4.6		11.4
INT RETURN AV				11.9		13.7
FUMBLES-LOST				33-19		37-27
PENALTIES-Yar				42-337		31-362
Average Per				33.7		36.2
PUNTS-Yards	ounic		Δ	1-1,292	4	6-1,532
Average Per	r Punt			31.5		33.3
Net punt av				-		-
KICKOFFS-Yard						
Average Per						
Net kick ave						
TIME OF POSSE		Game				
3RD-DOWN Cor						
3rd-Down P		113				
4TH-DOWN Cor		ns				
4th-Down P		13				
SACKS BY-Yard				_		
)		29		14
TOLICHDOWNS	CORF	•		0-1		0-0
TOUCHDOWNS FIFLD GOALS-A		77				0.0
FIELD GOALS-A	TTEMP	rs				
FIELD GOALS-A ON-SIDE KICKS	TTEMP	rs .		-		-
FIELD GOALS-A ON-SIDE KICKS RED-ZONE SCO	TTEMP'			- - -		-
FIELD GOALS-A ON-SIDE KICKS	TTEMP'		(22-20	- - - 9) 76%	/11-1	- - 4) 78%

RUSHING									
Player	G	Att	Gain	Loss	Net	Ava	TD	Lg	Avg/G
B. Pascal		156	783	33	750	4.8	8		Avg/o
B. Aldridge		92	405	1	404	4.3	4	_	
B. Blaney		49	254	28	236	4.8	2	_	
H. McElhaney		50	185	0	185	3.7	3	_	
O. Rudy	_	44	190	7	183	4.1	1	_	
E. Post		24	109	0	109	4.5	0		
N. Kredich		12	82	0	82	6.8	1	_	
S. Jurgensen		54	110	62	48	0.9	2		
E. Rushton		21	61	16	45	2.1	1		
D. Boyd	_	30	64	23	41	1.3	<u> </u>	_	
J. Harris		9	36	0	36	4.0	0		
F. Beasley		12	37	4	33	2.8	0	_	
R. Murray		7	23	0	23	3.1	1	_	
K. Muliuy						J.1			
PASSING									
Player	G	Effi	С	C-A-I			TD	Lg	Avg/G
S. Jurgensen				37-69-1	.536				
B. Pascal				5-12-2	.417				
R. Murray	_			4-7-1				_	
D. Boyd	-		-	2-14-0	.143	22	2 0	_	
RECEIVING									
Player	G	No.	,	Yds	Avg	TD	ı	Lg	Avg/G
S. Sorrell		12		153	12.8	1		-	-
B. Pascal		9		124	13.8	0		_	
B. Blaney	_	8		169	21.1	3		_	
O. Rudy		4		30	7.5	0		_	
E. Post	_	4		29	7.3	0		_	
H. McElhaney		3		28	9.3	0			
B. Bass	_	2		34	17.0	0		_	
J. Kocourek		1		18	18.0	0	-	18	
R. Benson	-	1		15	15.0	0		15	
B. Aldridge		1		13	13.0	0		13	
B. Thompson		1		13	13.0	0		13	
D. Hurm		1		10	10.0	0		10	-
F. Beasley		1		6	6.0	0		6	
1. Deasiey					0.0	-		-	
SCORING									
Player	TD	FG	Kick		Rcv	Pass	i Di	cp Sa	
B. Pascal	8	0-0	0-0	_	_		-		- 48
B. Blaney	5	0-0	0-0		-	-			- 30
B. Aldridge	4	0-0	0-0		-				- 24
J. Nelson	0	0-1	21-25	<u> </u>					- 21
H. McElhaney	3	0-0	0-0		-	_			- 18
S. Jurgensen	2	0-0	0-0		-	-		-	- 12
E. Rushton	2	0-0	0-0	-	-	-		-	- 12
N. Kredich	1	0-0	0-0		-	-	-		- 6
D. Boyd	1	0-0	0-0	_	-	-	-	-	- 6
R. Murray	1	0-0	0-0	-	-	-	-	-	- 6
S. Sorrell	1	0-0	0-0	-	-	-	-	-	- 6
O. Rudy	1	0-0	0-0	_	-	-	-	-	- 6
B. Bass	0	0-0	1-3		-	-		-	- 1
D. Sebastian	0	0-0	0-1	-	-	-		-	- 0
PUNTING									
Player	No.	Yds	Av	g Lg	ТВ	FC	i20	50+	- Blk
B. Pascal	33	1,098	33.					-	- 0
S. Jurgensen	4	135	33.		_	_	_		
B. Bass	1	34	34.0		_	_	_	-	- 0
O. Rudy	1	25	25.0		_		_		

Plaver	No.		Yds		Ava	- 1	TD .	Lg
B. Pascal	4		87		21.7		0	
D. Boyd	3		65		21.7		0	
E. Post	3		65		21.7		0	_
B. Blaney	2		52		6.0		0	_
B. Aldridge	2		39		9.5		0	_
S. Jurgensen	1		38		8.0		0	38
N. Kredich	1		23		3.0		0	23
B. Hagie	1		4		4.0		0	4
PUNT RETUR	NS							
Plaver	No.		Yds		Ava	1	TD.	Lg
D. Boyd	11		52		4.7		0	-
B. Pascal	9		59		6.5		0	-
B. Blanev	4		1		0.4		0	_
S. Jurgensen	1		3		3.0		0	3
INTERCEPTIO	NC 2M							
Plaver	No.		Yds		Ava	1	D	Lg
D. Boyd	6		88		4.7		0	-
S. Jurgensen	4		17		4.3		0	_
E. Rushton	1		38		8.0		1	38
E. Post	1		28		8.0		0	28
B. Bass	1		16		6.0		0	16
R. Benson	1		9		9.0		0	9
S. Sorrell	1		7		7.0		0	7
B. Blanev	1		0		0.0		0	
B. Pascal	1		0		0.0		0	_
FIELD GOALS Player J. Nelson	FGM-A 0-1	Pct .000	1-19 20 -	0-29 : -	30-39 40 –)-49 –	50+ -	Lg Bík – –
TOTAL OFFER								
Player	G	Plays	5 F	Rush	Pass		<u>rotal</u>	Avg/G
B. Pascal				750	54		804	
S. Jurgensen	_	-		62	536		598	
ALL PURPOS					Kon		T-4-1	4/0
Player P. Dessel	G	Rush	Rec	PR		<u>IR</u>		Avg/G
B. Pascal G. Dutrow		750 236	124 169	59 1		0	1,020 458	
		404	13	0		0		
B. Aldridge		404	13		38	U	456	
TACKLE LEAI	DERS							
	G	UA	Α		TFL/Yo			

CAUSED FUMBLES

Overall Record: 5-4-1 ACC: 4-1 (2nd) Final National Ranking: 20th (UPI)

Head Coach: Bill Murray

Assistant Coaches: Ace Parker (OB), Herschel Caldwell (DE), Carmen Falcone (DB), Marty Pierson (OE), Dumpy Hagler (DL), Thomas O'Boyle (OL), Bob Cox (Freshman)

Starting Lineup: LE Bill Thompson or Robert Benson, LT Sidney Deloatch, LG Roy Hord, C Johnny Long, RG Charlie Klinger, RT Dan Cox, RE Buddy Bass, QB Sonny Jurgensen (6 starts) or Robert Brodhead (4 starts), LHB Ed Rushton or Nick Kredich, RHB Oliver Rudy or Bernie Blaney or George Dutrow, FB Hal McElhaney; SPECIAL TEAMS: K Buddy Bass or Bernie Blaney, P Buddy Bass or George Dutrow, H Sonny

Captain: Buddy Bass | Team MVP: Sidney Deloatch

Alf-ACC: Buddy Bass¹, Sidney Deloatch¹, Roy Hord², Sonny Jurgensen¹, Charlie Klinger², Hal McElhaney²

Alf-America: Buddy Bass¹, Sidney Deloatch¹, Sonny Jurgensen¹, Hal McElhaney¹ | Academic Alf-America: −

Miscellaneous Awards: ACC Jacobs Blocking Trophy (Hal McElhaney)

S 22	South Carolina (16/-)	Α	L	0-7	25,000	SCAR HB Dixon 14-46 rushing & 1 TD; McElhaney 13-56 rushing; TOs: Duke 3, SCAR 2; Duke 12-game ACC winning streak snapped
S 29	Virginia	Α	W	40-7	17,000	Blaney 13-84 rushing; Duke defense 3 INTs (2 returned for TDs) & 3 FRs; Rushing yards: Duke 279, UVA 33; 1st downs: Duke 21, UVA 7
0 6	Tennessee (-/9)	Н	L	20-33	22,000	TENN HB Majors 7-105 rushing & 2 TDs (17 & 28); Rushton 10-55 rushing; TOs: Duke 4, TENN 2; Rushing yards: Duke 274, TENN 335
0 13	SMU (-/19)	Н	W	14-6	25,000	Jurgensen 5-6, 93 yards; McElhaney 13-95 rushing & 1 TD; Total offense: Duke 379, SMU 251; TOs: Duke 6, SMU 5; SMU HB Jackson 13-121 rushing
0 20	Pittsburgh (-/16)	N^1	L	14-27	26,000	PITT QB Salvaterra 4-7, 58 yards & 1 TD + 15-66 rushing & 1 TD; Blaney 97-yard KOR for TD; Rushton 78-yard FR for TD; Duke -9 pass yards
0 27	N.C. State	Н	W	42-0	12,000	Carlton 13-77 rushing & 2 TDs (1 & 15); Millner 3-4, 53 yards & 1 TD; Rushing yards: Duke 413, NCS 75; Duke defense 3 INTs
N 3	Georgia Tech (-/2)	Н	L	0-7	38,000	GT FB Mattison GW 1-yard TD rush (9:20; 4th); Dutrow 8-48 rushing; Total offense: Duke 281, GT 194; TOs: Duke 5, GT 3
N 10	Navy (-/12)	Н	T	7-7	25,000	Jurgensen 1-yard TD rush and Blaney PAT (9:55; 4th); Harris 26-yard FGA failed (0:00; 4th); Total offense: Duke 232, NAVY 263
N 17	Wake Forest	Α	W	26-0	6,000	Dutrow 10-91 rushing & 2 TDs (52 & 10); Rushton 11-59 rushing & 1 TD; Duke defense 8 FRs; Rushing yards: Duke 305, WF 157
N 24	North Carolina	Α	W	21-6	36,000	Dutrow 19-105 rushing; McElhaney 13-70 rushing; Rushing yards: Duke 314, UNC 180; 1st downs: Duke 22, UNC 17

N¹ Norfolk, Va.

1st 2nd	3rd 4th	OT Total
Duke – –		- 184
Opponents – –		- 100
TEAM STATISTICS	Duke	Opponents
SCORING	184	100
Points Per Game	18.4	10.0
FIRST DOWNS	173	135
Rushing	136	89
Passing	34	36
Penalty	3	10
RUSHING YARDAGE	2,544	1,692
Yards gained rushing	2,774	1,808
Yards lost rushing	230	272
Rushing Attempts	569	467
Average Per Rush	4.5	3.6
Average Per Game	254.4	169.2
TDs Rushing	18	- 107.2
PASSING YARDAGE	599	822
Comp-Att-Int	48-105-11	54-121-24
Average Per Pass	5.7	6.8
Average Per Catch	12.5	15.2
Average Per Game	59.9	82.2
TDs Passing	5	4
TOTAL OFFENSE	3,143	2,514
Total Plays	674	588
Average Per Play	4.7	4.3
Average Per Game	314.3	251.4
KICK RETURNS: #-Yards	23-470	36-710
PUNT RETURNS: #-Yards	33-197	12-120
INT RETURNS: #-Yards	24-314	11-62
KICK RETURN AVERAGE	20.4	19.7
PUNT RETURN AVERAGE	5.9	
	13.1	10.0
INT RETURN AVERAGE		5.6
FUMBLES-LOST	35-23	30-20
PENALTIES-Yards	66-616	49-476
Average Per Game	61.6	47.6
PUNTS-Yards	41-1,291	49-1,630
Average Per Punt	31.5	33.6
Net punt average		
KICKOFFS-Yards		
Average Per Kick		
Net kick average		
TIME OF POSSESSION/Game		
3RD-DOWN Conversions		
3rd-Down Pct	-	
4TH-DOWN Conversions	-	
4th-Down Pct		
SACKS BY-Yards	_	_
TOUCHDOWNS SCORED	27	15
FIELD GOALS-ATTEMPTS	0-1	0-1
ON-SIDE KICKS	_	
RED-ZONE SCORES	_	
RED-ZONE TOUCHDOWNS	_	
PAT-ATTEMPTS	(22-27) 81%	(10-15) 67%

RUSHING										
Player	G	Att	Gain	Loss	Net	Avg	TD	Lg	A۱	/g/G
H. McElhaney	-	90	452	3	449	5.0	1	_		_
E. Rushton	-	75	405	32	373	4.9	2	-		-
G. Dutrow	-	54	367	27	340	6.3	2	52		-
W. Carlton	-	59	316	11	305	5.1	3	-		-
B. Blaney	-	50	225	29	196	3.9	2	-		-
R. Brodhead	-	66	252	77	175	2.6	2	-		-
P. Dupler	-	36	177	3	174	4.8	1	34		-
O. Rudy	-	29	155	0	155	5.3	0	-		-
P. Millner	-	27	103	1	102	3.8	1	-		-
J. Harris	-	9	90	0	90	10.0	0	-		-
R. Honeycutt	-	16	68	5	63	3.9	1	-		-
F. Beasley	-	13	66	7	59	4.5	0	-		-
S. Jurgensen	-	25	74	23	51	2.0	3	-		-
N. Kredich	-	6	21	7	14	2.3	0	-		-
R. Cutler	-	1	3	0	3	3.0	0	3		-
W. Bailey	-	1	0	5	-5	-5.0	0	-		-
PASSING										
Player	G	Effic		C-A-I			TD		A۱	/g/G
S. Jurgensen	-			28-59-6				38		_
R. Brodhead	-		•	11-31-4				31		_
P. Millner	_			6-10-1						_
W. Bailey	_			2-2-0				_		-
E. Rushton	-	-		1-3-0	.333	3 5	0	5		-
DESCRIVING										
RECEIVING		N.	,	/d -	A	TD		-	۸.	/c
Player	G	No.		Yds	Avg	TD		_g	A	rg/G
B. Bass	_	9		136	15.1	1			_	
J. Thompson		7		96	13.7	0		-		
R. Benson		5		76	15.2	0		_		-
D. Hurm		5		58	11.6	1				
H. McElhaney		5 3		36 68	7.2	2				
E. Rushton					22.7			-		-
G. Atherholt		3		28	9.3	0		-		-
R. Honeycutt		2		28	14.0	0		-		
R.B. Lattimore		2		24	12.0	1		-		-
J. Bartal		2		19	9.5	0		-		-
D. Padgett				14	7.0	0				
P. Dupler		1		8	8.0	0		8		_
G. Dutrow		1		5	5.0	0		5		
W. Carlton		1		3	3.0	0		3		_
SCORING										
Player	TD	FG	Kick	Rush	Rcv	Pass	D.	co S	əf	Pts
E. Rushton	5	0-0	0-0		ncv	F a 5 5	נע	_ -	<u>aı</u>	30
L. RUSHIOH										

W. Carlton		1		3	3.0	0	3		
SCORING									
Player	TD	FG	Kick	Rush	Rcv	Pass	Dxp	Saf	Pts
E. Rushton	5	0-0	0-0	-	-	-	-	-	30
B. Blaney	3	0-0	10-11	-	-	-	-	-	28
W. Carlton	3	0-0	0-0	-	-	-	-	-	18
S. Jurgensen	3	0-0	0-0	-	-	-	-	-	18
B. Bass	1	0-0	9-12	-	-	_	-	-	15
R. Brodhead	2	0-0	0-0	-	-	_	-	-	12
R.B. Lattimore	2	0-0	0-0	-	-	_	-	-	12
G. Dutrow	2	0-0	0-0	-	-	_	-	-	12
J. Long	1	0-0	0-0	-	-	-	-	-	6
P. Millner	1	0-0	0-0	-	-	_	-	-	6
R. Honeycutt	1	0-0	0-0	-	-	-	-	-	6
H. McElhaney	1	0-0	0-0	-	-	-	-	-	6
P. Dupler	1	0-0	0-0	-	-	-	-	-	6
D. Hurm	1	0-0	0-0	-	-	-	-	-	6
J. Harris	0	0-1	3-4	_	-		-	-	3

DUNTING									
PUNTING	N.	Yds	A	1	ТВ	FC	i20	50+	DII.
Player G. Dutrow	No. 14	473	Avg 33.8	Lg_	IB		120	3U+	<u>Blk</u> 0
B. Bass	14	444	31.7				_		0
P. Millner	11	338	37.3		— <u> </u>				0
W. Bailev	1	36	36.0	36			-		0
TEAM	1	0	30.0	-			_		1
ILAM									
KICKOFF RETU	PNC								
Player	No.		Yds		Ava		TD		Lg
B. Blanev	5		197		9.4		1		
W. Carlton	3		64		21.1		0		_
H. McElhaney	2		39		19.5		0		-
R. Honeycutt	2		37		8.5		0		
S. Jurgensen	2		37		8.5		0		_
N. Kredich	2		32		6.0		0		
R. Brodhead	2		21		0.5		0		_
R. Benson	2		10		5.0		0		
					0.0				
PUNT RETURN	S								
Player	No.		Yds		Avg		TD		Lg
S. Jurgensen	8		28		3.5		0		
R. Brodhead	5		41		8.2		0		-
G. Dutrow	5		24		4.8		0		-
E. Rushton	4		38		9.5		0		-
B. Blaney	4		31		7.7		0		-
P. Millner	2		10		5.0		0		-
INTERCEPTION	IS								
Player	No.		Yds		Avg		TD		Lg
R. Brodhead	3		27		9.0		0		-
E. Rushton	3		8		2.7		0		-
P. Millner	3		0		0.0		0		-
H. McElhaney	2		56	2	8.0		0		-
R.B. Lattimore	2		39		4.5		1		-
J. Long	2		25		2.5		1		-
G. Dutrow	2		10		5.0		0		-
B. Blaney	1		34		4.0		0		34
O. Rudy	1		24	2	4.0		0		24
S. Jurgensen	1		9		9.0		0		9
G. Atherholt	1		0		0.0		0		-
W. Carlton	1		0		0.0		0		-
D. Hurm	1		0		0.0		0		-
FIELD GOALS									
Player F	GM-A	Pct	1-19 2	0-29	30-39	40-49	50	+ Lg	Blk

		0		0.0		0		
1		0		0.0		0		-
S								
FGM-A	Pct	1-19	20-29	30-39	40-49	50+	Lg	Blk
0-1	.000	-	-	-	-	-	-	-
	FGM-A	FGM-A Pct	S FGM-A Pct 1-19	S FGM-A Pct 1-19 20-29	S FGM-A Pct 1-19 20-29 30-39-4	S FGM-A Pct 1-19 20-29 30-39 40-49	S FGM-A Pct 1-19 20-29 30-39 40-49 50+	S FGM-A Pct 1-19 20-29 30-39 40-49 50+ Lg

Player	G	Plays	Rush	Pass	Total	Avg/G
H. McElhaney	-		449	0	449	
S. Jurgensen	-	-	51	371	422	-

ALL PURPOSE YARDAGE LEADERS										
Player	G	Rush	Rec	PR	KOR	IR	Total	Avg/G		
H. McElhaney	-	449	36	0	39	56	580	-		
E. Rushton	-	373	68	38	0	8	487	-		
G. Dutrow	-	340	5	24	0	10	379	-		

TACKLE LEADERS Player	G	UA	A	Tot	TFL/Yds	Sacks/Yds	PBU
-							

CAUSED FUMBLES

Overall Record: 6-3-2 ACC: 5-1-1 (2nd) Final National Ranking: 16th (AP); 14th (UPI)

Orange Bowl

Head Coach: Bill Murray

Assistant Coaches: Ace Parker (OB), Herschel Caldwell (DE), Carmen Falcone (DB), Marty Pierson (OE), Robert Bossons (DL), Thomas O'Boyle (OL), Bob Cox (Freshman)

Starting Lineup: LE Dave Hurm, LT Tom Topping, LG Roy Hord, C Wade Byrd, RG Buzz Guy, RT John Kersey or Bill Recinella, RE Bill Thompson, OB Robert Brodhead, LHB Ed Rushton or Wade Carlton, RHB George Dutrow, FB Hal McElhaney; SPECIAL TEAMS: K Wray Carlton or Jim Harris or Sam Eberdt, P George Dutrow or Pryor Millner

Captain: Hal McElhany | Team MVP: Tom Topping

All-ACC: Wray Carlton¹, Roy Hord¹, Hal McElhaney², Bill Thompson², Tom Topping¹

All-America: Wray Carlton^{HM}, George Dutrow^{HM}, Roy Hord¹, Dave Hurm^{HM}, Hal McElhaney^{HM}, Tom Topping¹ | Academic All-America: -

Miscellaneous Awards: ACC Jacobs Blocking Trophy (Hal McElhaney)

S 21	South Carolina (10/-)	Α	W	26-14	40,000	Carlton 15-93 rushing & 1 TD; Dutrow 12-56 rushing & 1 TD + 2-68 punting; Duke passing 0-3; Rushing yards: Duke 290, SCAR 137; Halftime: 7-7
S 28	Virginia (7/-)	Н	W	40-0	14,000	Carlton 16-111 rushing & 3 TDs (2, 19 & 11), 1-2 receiving & 1 TD & 2 PATs (sets ACC single-game record with 26 points); 1st downs: Duke 30, UVA 5
0 5	Maryland (4/-)	Н	W	14-0	25,000	Carlton 23-112 rushing & 1 TD, 2-2, 19 yards & 1 TD + 2 PATs; 1st downs: Duke 18, MD 6; Total offense: Duke 327, MD 138
0 12	Rice (5/15)	Α	W	7-6	52,000	Carlton 16-105 rushing & 1 TD (68); RICE PATA wide right (11:26; 3rd); RICE FB Chilton lost fumble thru EZ for TB on 2nd-&-G (6:01; 4th)
0 19	Wake Forest (5/-)	Н	W	34-7	17,600	Bell 14-96 rushing & 1 TD; Brodhead 3-3, 29 yards & 1 TD; Lee 12-77 rushing & 1 TD; Rushing yards: Duke 376, WF 79
0 26	N.C. State (4/11)	Α	T	14-14	21,000	Brodhead 2 total TDs (1 rush & 1 pass); Carlton tackled by NCS OB Katich at NCS 16 after 52-yard pass from Brodhead (0:00; 4th)
N 2	Georgia Tech (7/-)	Α	L	0-13	40,000	GT FB Simerville 11-46 rushing + 15-yard TD reception; Carlton 8-41 rushing; Total offense: Duke 109 (19 in first half), GT 290
N 9	Navy (16/7)	N^1	T	6-6	31,000	Dutrow 11-56 rushing & 1 TD, 1-2, 28 yards, 8-318 punting + 1-14 PR; Duke defense 4 INTs & 1 FR; NAVY 37-yard FGA failed (0:24; 4th)
N 16	Clemson (11/14)	Н	W	7-6	22,000	Carlton 1-35 receiving & 1 TD; CLEM K White PATA wide right (6:00; 4th); Duke defense 5 TOs; Total offense: Duke 247, CLEM 399
N 23	North Carolina (11/-)	Н	L	13-21	40,000	UNC QB Cummings 8-16, 116 yards & 1 TD + 7-304 punting; Carlton 18-117 rushing & 2 TDs + 1-15 receiving; Halftime: Duke, 13-7
J1	+0klahoma (16/4)	N ²	L	21-48	76,318	OKLA HB Thomas 13-62 rushing & 1 TD; Carlton 15-84 rushing; McElhaney 3-13 rushing & 2 TDs; OKLA 27 points in 4th quarter

N¹ Baltimore, Md.

Orange Bowl

	1st	2nd	3rd	4th	OT	Total
Duke	-	-	-	-	-	182
Opponents	-	-	-	-	-	135
TEAM STATIST	ICS			Duke	Орр	onents
SCORING				182		135
Points Per Ga	ıme			16.5		12.3
FIRST DOWNS				183		129
Rushing				149		85
Passing				28		32
Penalty				6		12
RUSHING YARI	DAGE			2,597		1,683
Yards gained		na		2,870		1,833
Yards lost rus		9		273		150
Rushing Atte				647		461
Average Per				4.0		3.6
Average Per				236.1		153.0
TDs Rushing	Janie			21		133.0
PASSING YARD	ACE			613		932
Comp-Att-Int			4.	7-101-10	7	2-171-21
			- 4			
Average Per				6.1		5.5
Average Per				13.0		12.9
Average Per	Game			55.7		84.7
TDs Passing				6		8
TOTAL OFFENS	E			3,120		2,615
Total Plays				748		632
Average Per				4.2		4.1
Average Per				291.8		237.7
KICK RETURNS:				30-596		37-767
PUNT RETURNS:				25-171		28-224
INT RETURNS: #				21-197		10-305
KICK RETURN A				19.9		20.7
PUNT RETURN A				6.4		8.0
INT RETURN AVE	RAGE			9.4		30.5
FUMBLES-LOST				24-14		23-13
PENALTIES-Yard	S			47-472		56-599
Average Per	Game			42.9		54.5
PUNTS-Yards			67	2-2,030	6	3-2,245
Average Per	Punt			32.7		35.6
Net punt ave	rage			-		_
KICKOFFS-Yards				_		_
Average Per	Kick			_		_
Net kick aver				_		_
TIME OF POSSES		'Game		_		_
3RD-DOWN Conv				_		_
3rd-Down Pct						
4TH-DOWN Conv		ns				
4th-Down Pct		13				
SACKS BY-Yards						
TOUCHDOWNS S	CUPE	1		27		20
FIELD GOALS-AT				0-1		0-1
	ICMP	13		0-1		U-I
ON-SIDE KICKS	FC					
	Ľ۵					
RED-ZONE SCOR	110.000	NC				
RED-ZONE SCOR RED-ZONE TOUC PAT-ATTEMPTS	HDOW	NS	/22 -	7) 74%	/	0) 75%

RUSHING										
Player	G	Att	Gain	Loss	Net	Avg	TD			Avg/G
W. Carlton		158	852	19	833	5.3	8		68	
G. Dutrow		135	643	18	625	4.6	3		_	
J.D. Lee		51	278	9	269	5.3	1		_	
H. McElhaney		55 56	230	<u>3</u> 11	227	3.9	2		 26	
E. Rushton F. Bell		22	132	6	216 126	5.8	2		26 36	
P. Dupler		32	103	1	102	3.2	0		-	
R. Fetsko		21	89	0	89	4.2	0		_	_
R. Cutler		10	36	4	32	3.2	0		_	_
J. Harris		9	27	0	27	3.0	1		_	
P. Millner		20	48	31	17	0.9	2		_	
R. Brodhead	_	67	169	142	17	0.3	2		_	_
A. Cottingham	-	5	26	12	14	2.8	0		-	_
G. Harris		4	9	14	-5	-5.0	0		_	_
C. Clayton		2	1	3		-12.0	0		_	_
or oray con										
PASSING										
Player	G	Effic	C	C-A-I	Pc	t Y	ds 1	D	Lg /	Avg/G
R. Brodhead	-	-	-	30-62-7	.48	4 39	92	4	-	-
G. Dutrow	-	-	-	5-10-1	.500)	81	0	-	-
P. Millner	-	-	-	5-12-0	.41	7	75	0	-	-
W. Carlton	_	-	-	7-13-0	.53	В 6	55	2	-	-
E. Rushton	-	-	-	0-1-1	.00	0	0	0	-	-
G. Harris	-	-		0-2-1	.00	0	0	0	_	
W. Langston	-	-	-	0-1-0	.00	0	0	0	-	_
RECEIVING Player	G	No.	,	/ds	Avg	TE	,	Lg		Avg/G
G. Dutrow		10			10.0	- 1				- -
W. Carlton		8		174	21.8	- 2		_		_
J. Thompson	_	7		103	14.7			_		
H. McElhaney	-	5		63	12.6	()	_		_
D. Hurm	-	5						_		
P. Dupler				44	8.8			=		-
	-	4			8.8 13.5	(1			_
R.B. Lattimore				44 54			1			-
	<u>-</u> -	4		44 54 40	13.5	(1	-		=
R.B. Lattimore	-	4		44 54 40	13.5 10.0	()	-		-
R.B. Lattimore J. Bartal	-	4 4 1 1		44 54 40 28 17	13.5 10.0 28.0	()	- - - 28		- - - -
R.B. Lattimore J. Bartal E. Rushton	-	4 4 1		44 54 40 28 17	13.5 10.0 28.0 17.0	()	- - 28 17		- - - -
R.B. Lattimore J. Bartal E. Rushton J.D. Lee R. Fetsko	- - - -	4 4 1 1 1	Kick	44 54 40 28 17 1 -11	13.5 10.0 28.0 17.0 1.0 -11.0	())	- - 28 17 1	Sal	- - - - -
R.B. Lattimore J. Bartal E. Rushton J.D. Lee R. Fetsko SCORING Player	_ _ _ _ _ TD	4 4 1 1 1 1	Kick 14-17	44 54 40 28 17 1 -11	13.5 10.0 28.0 17.0	())	- - 28 17	Sal	- - - - -
R.B. Lattimore J. Bartal E. Rushton J.D. Lee R. Fetsko SCORING Player W. Carlton	_ _ _ _ _ _ _ _ _ 	4 4 1 1 1 1 1 FG 0-0	14-17	44 54 40 28 17 1 -11 Rush	13.5 10.0 28.0 17.0 1.0 -11.0	((((())))))))	- 28 17 1 - Dxp	_	- - - - - - - - - - - - - - - - - - -
R.B. Lattimore J. Bartal E. Rushton J.D. Lee R. Fetsko SCORING Player W. Carlton G. Dutrow	- - - - TD 10	4 1 1 1 1 1 FG 0-0	14-17 0-0	44 54 40 28 17 1 -11	13.5 10.0 28.0 17.0 1.0 -11.0	((((()	- - 28 17 1	Sat	- - - - - - - - - - - - - - - - - - -
R.B. Lattimore J. Bartal E. Rushton J.D. Lee R. Fetsko SCORING Player W. Carlton G. Dutrow F. Bell	- - - - - TD 10 5	4 1 1 1 1 1 FG 0-0 0-0	14-17 0-0 0-0	44 54 40 28 17 1 -11 Rush	13.5 10.0 28.0 17.0 1.0 -11.0	((((())))))))	- 28 17 1 - Dxp	_	- - - - - - - - - - - - - - - - - - -
R.B. Lattimore J. Bartal E. Rushton J.D. Lee R. Fetsko SCORING Player W. Carlton G. Dutrow F. Bell R. Brodhead	- - - - TD 10 5 2	4 1 1 1 1 1 FG 0-0 0-0 0-0	14-17 0-0 0-0 0-0	44 54 40 28 17 1 -11 Rush -	13.5 10.0 28.0 17.0 1.0 -11.0	((((())))))))		=	- - - - - - - - - - - - - - - - - - -
R.B. Lattimore J. Bartal E. Rushton J.D. Lee R. Fetsko SCORING Player W. Carlton G. Dutrow F. Bell H. Brodhead H. McElhaney	- - - - TD 10 5 2 2	4 1 1 1 1 1 FG 0-0 0-0 0-0 0-0	0-0 0-0 0-0 0-0	44 54 40 28 17 1 -11 Rush -	13.5 10.0 28.0 17.0 1.0 -11.0	(((((sss — — — — — — — — — — — — — — — — — —		=	- - - - - - - - - - - - - - - - - - -
R.B. Lattimore J.Bartal E. Rushton J.D. Lee R. Fetsko SCORING Player W. Carlton G. Dutrow F. Bell R. Brodhead H. McElhaney P. Millner	- - - - 10 5 2 2 2	4 4 1 1 1 1 1 FG 0-0 0-0 0-0 0-0 0-0	0-0 0-0 0-0 0-0 0-0	44 54 40 28 17 1 -11 -11 -11	13.5 10.0 28.0 17.0 1.0 -11.0 	((((())))))))		-	- - - - - - - - - - - - - - - - - - -
R.B. Lattimore J. Bartal E. Rushton J.D. Lee R. Fetsko SCORING Player W. Cariton G. Dutrow F. Bell R. Brodhead H. McElhaney P. Millner J. Harris	- - - - 10 5 2 2 2 2	4 4 1 1 1 1 1 FG 0-0 0-0 0-0 0-0 0-0 0-0	0-0 0-0 0-0 0-0 0-0 0-0 3-5	44 54 40 28 17 1 -11 -11 -11	13.5 10.0 28.0 17.0 1.0 -11.0 Rcv	(((((sss — — — — — — — — — — — — — — — — — —		-	
R.B. Lattimore J. Bartal E. Rushton J.D. Lee R. Fetsko SCORING Player W. Cariton G. Dutrow F. Bell R. Brodhead H. McElhaney P. Millner J. Harris J.D. Lee		### 4 #### 4 ### 4 ### 4 ### 4 ### 4 ### 4 ######	14-17 0-0 0-0 0-0 0-0 0-0 3-5 0-0	44 54 40 28 17 1 -11 -11 -11 -11	13.5 10.0 28.0 17.0 1.0 -11.0 -11.0	(((((sss — — — — — — — — — — — — — — — — — —		-	
R.B. Lattimore J.Bartal E. Rushton J.D. Lee R. Fetsko SCORING Player W. Carlton G. Dutrow F. Bell R. Brodhead H. McElhaney P. Millner J. Harris J.D. Lee D. Hurm		### 4 #### 4 ######	14-17 0-0 0-0 0-0 0-0 0-0 3-5 0-0	44 54 40 28 17 1 -11 Rush - - - - -	13.5 10.0 28.0 17.0 1.0 -11.0 -11.0	(((((sss		- - - - - -	
R.B. Lattimore J.Bartal E. Rushton J.D. Lee R. Fetsko SCORING Player W. Carlton G. Dutrow F. Bell H. Berodhead H. McElhaney P. Millner J. Harris J.D. Lee D. Hurm J. Thompson		### 4 #### 4 ### 4 ### 4 ### 4 ### 4 ######	14-17 0-0 0-0 0-0 0-0 0-0 3-5 0-0 0-0	44 54 40 28 17 1 -11 -11 -11	13.5 10.0 28.0 17.0 1.0 -11.0 -11.0	(((((sss — — — — — — — — — — — — — — — — — —		-	
R.B. Lattimore J.Bartal E. Rushton J.D. Lee R. Fetsko SCORING Player W. Carlton G. Dutrow F. Bell R. Brodhead H. McElhaney P. Millner J. Harris J.D. Lee D. Hurm		4 4 1 1 1 1 1 1 1 1 1 0-0 0-0 0-0 0-0 0-0 0	14-17 0-0 0-0 0-0 0-0 0-0 3-5 0-0	44 54 40 28 17 1 -11 -11 -11	13.5 10.0 28.0 17.0 1.0 -11.0 -11.0	(((((sss		- - - - - -	
R.B. Lattimore J.Bartal E. Rushton J.D. Lee R. Fetsko SCORING Player W. Carlton G. Dutrow F. Bell R. Brodhead H. McElhaney P. Millner J. Harris J.D. Lee D. Hurm J. Thompson S. Eberdt		## 4 ## 4 ## 1 ## 1 ## 1 ## 1 ## 1 ## 1	14-17 0-0 0-0 0-0 0-0 0-0 3-5 0-0 0-0	### 444	13.5 10.0 28.0 17.0 1.0 -11.0 -11.0	(((((((((((((((((((5 SS		- - - - - -	
R.B. Lattimore J.Bartal E. Rushton J.D. Lee R. Fetsko SCORING Player W. Carton G. Dutrow F. Bell R. Brodhead H. McElhaney P. Millner J. Harris J.D. Lee D. Hurm J. Thompson S. Eberdt	TD 10 5 2 2 2 1 1 1 1 0 0	## 4	14-17 0-0 0-0 0-0 0-0 3-5 0-0 0-0 3-5 Ave	### Add #### Add ### Add ### A	13.5 10.0 28.0 17.0 1.0 -11.0 	(((((((((((((((((((5 SS		- - - - - - - -	
R.B. Lattimore J.Bartal E. Rushton J.D. Lee R. Fetsko SCORING Player W. Carlton G. Dutrow F. Bell R. Brodhead H. McElhaney P. Millner J. Harris J.D. Lee D. Hurm J. Thompson S. Eberdt PUNTING Player G. Dutrow A. Cottingham	TD 10 5 2 2 2 2 1 1 1 0 0 No. 45 8	## 4	14-17 0-0 0-0 0-0 0-0 0-0 3-5 0-0 0-0 3-5 -0 0-0 3-5 -0 0-0 3-5 -0 0-0 3-5 0-0	444 54 40 28 17 1 -11 -11	13.5 10.0 28.0 17.0 1.0 -11.0 -11.0 	(((((((((((((((((((5 SS		- - - - - - - -	
R.B. Lattimore J.Bartal E. Rushton J.D. Lee R. Fetsko SCORING Player W. Carlton G. Dutrow F. Bell R. Brodhead H. McElhaney P. Millner J. Harris J.D. Lee D. Hurm J. Thompson S. Eberdt PUNTING Player G. Dutrow A. Cottingham P. Millner	TD 10 5 2 2 2 2 1 1 1 0 0 No. 45 8 8 4	## 4 4 4 1 1 1 1 1 1 1 1 1 1 1 1 1 1 1 1	14-17 0-0 0-0 0-0 0-0 0-0 3-5 0-0 0-0 3-5 -0 0-0 3-5 -0 0-0 3-5 -0 0-0 3-5 -0 0-0 0-0 0-0 0-0 0-0 0-0 0-	44	13.5 10.0 28.0 17.0 1.0 -11.0 -11.0 	(((((((((((((((((((1		- - - - - - - - - - -	
R.B. Lattimore J.Bartal E. Rushton J.D. Lee R. Fetsko SCORING Player W. Carlton G. Dutrow F. Bell R. Brodhead H. McElhaney P. Millner J. Harris J.D. Lee D. Hurm J. Thompson S. Eberdt PUNTING Player G. Dutrow A. Cottingham	TD 10 5 2 2 2 2 1 1 1 0 0 No. 45 8	## 4	14-17 0-0 0-0 0-0 0-0 0-0 3-5 0-0 0-0 3-5 -0 0-0 3-5 -0 0-0 3-5 -0 0-0 3-5 0-0	44	13.5 10.0 28.0 17.0 1.0 -11.0 -11.0 	(((((((((((((((((((1		- - - - - - - -	

KICKOFF RETI	JRNS							
Player	No.	Υ	'ds	Av	a	1	ΓD	Lg
W. Carlton	8	1	92	24.			0	_
H. McElhaney	4		45	11.	3		0	_
R. Brodhead	3		78	26.	0		0	_
E. Rushton	2		56	28.	0		0	_
G. Dutrow	2		51	27.	0		0	-
P. Millner	2		50	25.			0	_
J.D. Lee	2		35	17.			0	_
G. Harris	2		26	13.	0		0	-
R.B. Lattimore	2		15	7.	5		0	_
F. Bell	1		19	19.			0	19
P. Dupler	1		15	15.	0		0	15
J. Thompson	1		14	14.			0	14
PUNT RETURN	ıc							
Player	No.	Υ	'ds	Av	q	1	ΓD	Lg
G. Dutrow	6		45	7.			0	
R. Brodhead	5		25	5.	0		0	-
E. Rushton	4		28	7.	0		0	-
W. Carlton	4		27	6.	8		0	_
J.D. Lee	4		25	6.			0	_
R. Fetsko	1		16	16.	0		0	16
G. Harris	1		5	5.	0		0	5
INTERCEPTION			rd a		_		rn	
Player R. Brodhead	No. 5	Y	7 ds 37	Av 7.			ΓD 0	Lg
G. Dutrow	4		53	13.			0	
W. Carlton	3		0	0.			0	
E. Rushton	2		0	0.			0	
R. Fetsko	1		34	34.			0	34
	1		34 20	20.	-		0	20
P. Dupler J.D. Lee	0		23		·-		0	
H. McElhaney	1_ 1		14	14.			0	14
R. Cutler			7	7.			0	7
A. Cottingham	<u>1</u> 1		5 4	5. 4.			0	5 4
D. Padgett D. Hurm	1		0	4. 0.	-		0	4
			U	0.	U		U	
FIELD GOALS		D.4. 4	10.00		20.45	40	- 0.	ı n
	FGM-A		-19 20	0-29 30	-39 40	49	50+	Lg Blk
S. Eberdt	0-1	.000	_			-		
TOTAL OFFENS			_					
	G	Plays	R	lush	Pass		<u>Total</u>	Avg/G
Player	_	-		833	65		898	
W. Carlton							706	_
	_	-		625	81		100	
W. Carlton	- YARDAG	E LEADE	RS	625	81		100	
W. Carlton G. Dutrow	YARDAG G	E LEADE	RS Rec	PR	KOR	IR		Avg/G
W. Carlton G. Dutrow ALL PURPOSE						IR 0		Avg/G

G UA

TACKLE LEADERS

FUMBLE RECOVERIES

A Tot TFL/Yds Sacks/Yds PBU

Miami, Fla.

Overall Record: 5-5 ACC: 3-2 (3rd)

Head Coach: Bill Murray

Assistant Coaches: Ace Parker (OB), Herschel Caldwell (DE), Carmen Falcone (DB), Marty Pierson (OE), Doug Knotts (DL), Thomas O'Boyle (OL), Bob Cox (Freshman)

Starting Lineup: LE Bert Lattimore or Jim Bartal, LT Don Dennne, LG Ron Bostian or Art Browning, C Ted Royall or Wade Byrd, RG Mike McGee, RT Jim Gardner, RE Doug Padgett, QB Robert Brodhead, LHB Wray Carlton, RHB George Dutrow, FB Butch Allie or Bob Cruikshank; SPECIAL TEAMS: K Wray Carlton or Art Browning, P George Dutrow or Andy Cottingham

Captain: Pryor Millner | Team MVP: George Dutrow

All-ACC: Wray Carlton¹, Mike McGee¹

All-America: Wray Carlton^{HM}, Mike McGee^{HM} | Academic All-America: -

Miscellaneous Awards: -

S 20	South Carolina	Α	L	0-8	38,000	SCAR QB Bunch 13-27 rushing & 1 TD + 1 PAT rush; Carlton 11-62 rushing + 3-33 receiving; Total offense: Duke 264, SCAR 262
S 27	Virginia	Α	L	12-15	15,000	UVA QB Whitley 12-27, 169 yards & 1 TD; Carlton 20-84 rushing & 1 TD; Duke final drive ends with INT (0:45; 4th); Total offense: Duke 325, UVa 293
0 4	Illinois	Н	W	15-13	25,000	Carlton 14-69 rushing + 2-35 receiving; Dutrow 12-53 rushing + 1-13 receiving & 1 TD; Total offense: Duke 259, ILL 326; Halftime: Duke, 15-0
0 11	Baylor	Н	W	12-7	26,000	Carlton 24-111 rushing & 1 TD; Dutrow 21-73 rushing & 1 TD; BAY FB Hickman 19-89 rushing; Total offense: Duke 315, BAY 201
0 18	Notre Dame (-/12)	Α	L	7-9	59,068	ND HB Mack 17-106 rushing; ND K Stickles 23-yard FG (3rd); Dutrow 14-76 rushing; Duke final drive ends with INT (0:00; 4th); Halftime: Duke, 7-6
0 25	N.C. State	Н	W	20-13	20,000	Dutrow GW 2-yard TD rush (1:40; 4th); Bell 65-yard PR for TD; Carlton ends NCS final drive with INT (0:00; 4th); NCS led 7-6 after 3 quarters
N 1	Georgia Tech	Н	L	8-10	30,000	GT K Wells GW 31-yard FG (10:00; 4th); GT HB Nix 12-45 rushing; Carlton 6-22 rushing & 1 TD; Duke 5 TOs including 2 INTs in 4th quarter
N 8	LSU (-/1)	Α	L	18-50	63,000	LSU HB Cannon 8-53 rushing & 1 TD + 2-72 receiving & 1 TD; Carlton 20-67 rushing & 1 TD + 2-12 receiving & 1 TD; Halftime: LSU, 28-6
N 15	Wake Forest	Α	W	29-0	20,000	Lee 11-87 rushing & 1 TD; Carlton 21-78 rushing & 1 TD; Total offense: Duke 378, WF 210; Duke defense 3 INTs & 3 FRs
N 22	North Carolina (-/17)	Α	W	7-6	44,500	Carlton 26-75 rushing & 1 TD + 1 PAT; Allie ends UNC final drive with INT at Duke 1 (4th); Duke defense 5 INTs; Total offense: Duke 178, UNC 263

	1st	2nd	3rd	4th	OT.	Total
Duke	-	-	-	-	-	128
Opponents	-	-	-	-	-	131
TEAM STATIST	ICS			Duke	Орр	<u>onents</u>
SCORING				128		131
Points Per Ga	ıme			12.8		13.1
FIRST DOWNS				159		132
Rushing				107		77
Passing				45		48
Penalty				7		7
RUSHING YARD	DAGE			1,886		1,669
Yards gained	rushi	ng		2,170		1,877
Yards lost rus	shing			288		208
Rushing Atter	mpts			559		461
Average Per I				3.4		3.6
Average Per (188.6		166.9
TDs Rushing				14		_
PASSING YARD				859		1,009
Comp-Att-Int			7.	3-150-9	7	1-169-15
Average Per I	Pass		-	5.7		6.0
Average Per (11.8		14.2
Average Per (85.9		100.9
TDs Passing				5		5
TOTAL OFFENS	E			2,745		2,678
Total Plays				709		630
Average Per	Plav			3.9		4.3
Average Per		P.		274.5		267.8
KICK RETURNS:				29-575		27-553
PUNT RETURNS:				27-234		18-162
INT RETURNS: #	-Yard	s		15-172		9-141
KICK RETURN AV	/ERAG	E		19.8		20.5
PUNT RETURN A	VERA	GE		8.7		9.0
INT RETURN AVE	RAGE			11.5		15.7
FUMBLES-LOST				34-17		29-17
PENALTIES-Yards	ς			56-577		59-616
Average Per (57.7		61.6
PUNTS-Yards			6	4-1,988	5	8-2,037
Average Per I	Punt			31.1		35.1
Net punt aver				-		-
KICKOFFS-Yards				_		_
Average Per I						_
Net kick aver				_		
TIME OF POSSES		Game				
3RD-DOWN Conv				_		_
3rd-Down Pct						_
4TH-DOWN Conv		ns				_
4th-Down Pct		113				_
SACKS BY-Yards						
TOUCHDOWNS S	CORFI	n		19		18
FIELD GOALS-AT				0-1		3-8
ON-SIDE KICKS	LIMIT	13		U-1		J-0
RED-ZONE SCOR	EC.					
RED-ZONE TOUC		INC				
PAT-ATTEMPTS	IIDOM	113	(0-1	9) 47%	(10-1	8) 56%

RUSHING Player	G	Att	Gain	Loss	Net	Avg	TD		Lg	Avg/G
W. Carlton		164	680	44	636	3.9	6		_	A19/0
G. Dutrow	_	112	469	27	442	3.9	2		-	_
J.D. Lee	_	68	299	13	286	4.2	1		-	_
F. Bell	_	35	127	10	117	3.3	0		_	_
B. Cruikshank		26	110	0	110	4.2	1		-	
R. Fetsko	-	29	99	8	91	3.1	0		-	_
D. Burch	_	20	96	7	89	4.4	1	1	-	-
R. Brodhead	_	48	153	114	39	0.8	1	1	-	_
B. Allie	_	14	28	0	28	2.0	0)	-	_
R. Crummie	-	5	27	0	27	5.4	0)	-	-
A. Cottingham	-	12	27	1	26	2.2	0)	-	-
G. Harris	_	4	18	2	16	4.0	0)	-	_
P. Millner	_	13	27	20	7	0.5	0)	-	-
R. Honeycutt		8	11	13	-2	-2.0	0)	-	
Center Pass		1_	0	23	-23	-23.0	0)	-	
PASSING										
Player	G	Effi		C-A-I			ls 1		Lg	Avg/G
R. Brodhead	_			53-111-9			51	3	-	_
G. Dutrow	_			8-11-0			34	2	-	
P. Millner	-			6-12-0			4	0	-	-
W. Carlton				4-11-0			3	0	-	
G. Harris				1-3-0			16	0	16	
D. Padgett				1-1-0 0-1-0			0	0	1_	
M. McGee				0-1-0	.00	J	U	U	-	
RECEIVING										
KLCLIVING										
Player	G	No.	,	Yds	Avg	TD)	Lg		Avg/G
	G -	No. 17		Yds 189	Avg 11.1	TD		Lg -		Avg/G –
Player	G - -	17 11					2	Lg -		Avg/G - -
Player W. Cariton C. Moorman D. Padgett	-	17 11 9		189 142 112	11.1 12.9 12.4	1	!	-		_
Player W. Carlton C. Moorman D. Padgett R. Spada	-	17 11 9 7		189 142 112 98	11.1 12.9 12.4 14.0	1	! 			=
Player W. Carlton C. Moorman D. Padgett R. Spada R.B. Lattimore	-	17 11 9 7		189 142 112 98 82	11.1 12.9 12.4 14.0 11.7	1 0	! 		·	
Player W. Carlton C. Moorman D. Padgett R. Spada R.B. Lattimore G. Dutrow	-	17 11 9 7 7 4		189 142 112 98 82 61	11.1 12.9 12.4 14.0 11.7 15.3	2 1 1 0 0	! 	-		- - - - -
Player W. Carlton C. Moorman D. Padgett R. Spada R.B. Lattimore G. Dutrow J. Bartal	- - - - - -	17 11 9 7 7 4 4		189 142 112 98 82 61 35	11.1 12.9 12.4 14.0 11.7 15.3 8.8	2 1 1 0 0 0	! 	- - - - -	·	- - - - - -
Player W. Carlton C. Moorman D. Padgett R. Spada R.B. Lattimore G. Dutrow J. Bartal J.D. Lee	-	17 11 9 7 7 4 4		189 142 112 98 82 61 35 24	11.1 12.9 12.4 14.0 11.7 15.3 8.8 6.0	2 1 1 0 0 0 0) 	-	·	- - - - -
Player W. Carlton C. Moorman D. Padgett R. Spada R.B. Lattimore G. Dutrow J. Bartal J.D. Lee D. Sime	- - - - - -	17 11 9 7 7 4 4 4 2		189 142 112 98 82 61 35 24 36	11.1 12.9 12.4 14.0 11.7 15.3 8.8 6.0 18.0	2 1 1 0 0 0 0)))))	- - - - -	·	- - - - - -
Player W. Carlton C. Moorman D. Padgett R. Spada R.B. Lattimore G. Dutrow J. Bartal J.D. Lee D. Sime R. Honeycutt	- - - - - - -	17 11 9 7 7 7 4 4 4 2		189 142 112 98 82 61 35 24 36 31	11.1 12.9 12.4 14.0 11.7 15.3 8.8 6.0 18.0	2 1 1 0 0 0 0 0 0	! 	- - - - - - - -	· · · · · · · · · · · · · · · · · · ·	
Player W. Carlton C. Moorman D. Padgett R. Spada R.B. Lattimore G. Dutrow J. Bartal J.D. Lee D. Sime R. Honeycutt D. Bumgarner	- - - - - - - - -	17 11 9 7 7 4 4 4 2 2		189 142 112 98 82 61 35 24 36 31	11.1 12.9 12.4 14.0 11.7 15.3 8.8 6.0 18.0 15.5 9.5	2 1 1 1 1 1 1 1 1 1 1 1 1 1 1 1 1 1 1 1	! 	- - - - - - - -		-
Player W. Cariton C. Moorman D. Padgett R. Spada R.B. Lattimore G. Dutrow J. Bartal J.D. Lee D. Sime R. Honeycutt D. Bumgarner B. Cruikshank	- - - - - - -	17 11 9 7 7 4 4 4 2 2		189 142 112 98 82 61 35 24 36 31 19	11.1 12.9 12.4 14.0 11.7 15.3 8.8 6.0 18.0 15.5 9.5 15.0	2		- - - - - - - 15		
Player W. Carlton C. Moorman D. Padgett R. Spada R.B. Lattimore G. Dutrow J. Bartal J.D. Lee D. Sime R. Honeycutt D. Bumgarner B. Cruikshank B. Allie	- - - - - - - - -	17 11 9 7 7 4 4 4 2 2 2		189 142 112 98 82 61 35 24 36 31 19 15	11.1 12.9 12.4 14.0 11.7 15.3 8.8 6.0 18.0 15.5 9.5 15.0 14.0	2	: 		· · · · · · · · · · · · · · · · · · ·	-
Player W. Carlton C. Moorman D. Padgett R. Spada R.B. Lattimore G. Dutrow J. Bartal J.D. Lee D. Sime R. Honeycutt D. Bumgarner B. Cruikshank B. Allie J. Gardner	- - - - - - - - -	17 11 9 7 7 4 4 4 2 2 2 1 1		189 142 112 98 82 61 35 24 36 31 19 15 14	11.1 12.9 12.4 14.0 11.7 15.3 8.8 6.0 18.0 15.5 9.5 15.0 14.0	2 1 1 1 1 1 1 1 1 1 1 1 1 1 1 1 1 1 1 1		- - - - - - - 15	· · · · · · · · · · · · · · · · · · ·	
Player W. Carlton D. Padgett R. Spada R. Spada R. B. Lattimore G. Dutrow J. Bartal J.D. Lee D. Sime R. Honeycutt D. Bumgarner B. Cruikshank B. Allie J. Gardner R. Fetsko	- - - - - - - - -	17 11 9 7 7 4 4 4 2 2 2 1		189 142 112 98 82 61 35 24 36 31 19 15	11.1 12.9 12.4 14.0 11.7 15.3 8.8 6.0 18.0 15.5 9.5 15.0 14.0	2			· · · · · · · · · · · · · · · · · · ·	
Player W. Carthon D. Padgett R. Spada R. Spada R. B. Lattimore G. Dutrow J. Bartal J.D. Lee D. Sime R. Honeycutt D. Bumgarner B. Cruikshank B. Allie J. Gardner R. Fetsko SCORING	- - - - - - - - - - -	17 11 9 7 7 4 4 4 2 2 2 1 1 1		189 142 112 98 82 61 35 24 36 31 19 15 14 1	11.1 12.9 12.4 14.0 11.7 15.3 8.8 6.0 18.0 15.5 9.5 15.0 14.0 -7.0	2 2 1 1 1 1 C C C C C C C C C C C C C C		- - - - - - - - 15 14 1	· · · · · · · · · · · · · · · · · · ·	
Player W. Carlton C. Moorman D. Padgett R. Spada R.B. Lattimore G. Dutrow J. Bartal J.D. Lee D. Sime R. Honeycutt D. Bumgarner B. Cruikshank B. Allie J. Gardner R. Fetsko SCORING Player	- - - - - - - - - - - - - - - - - - -	17 11 9 7 7 4 4 4 2 2 2 1 1 1	Kick	189 142 112 98 82 61 35 24 36 31 19 15 14 1 -7	11.1 12.9 12.4 14.0 11.7 15.3 8.8 6.0 18.0 15.5 9.5 15.0 14.0	2 1 1 0 0 0 0 0 0 0 0 0 0 0 0 0 0 0 0 0			· · · · · · · · · · · · · · · · · · ·	- - - - - - - - - - - - - - - - - - -
Player W. Carlton D. Padgett R. Spada R. Spada R.B. Lattimore G. Dutrow J. Bartal J.D. Lee D. Sime R. Honeycutt D. Bumgarner B. Cruikshank B. Allie J. Gardner R. Fetsko SCORING Player W. Carlton	- - - - - - - - - - - - - - - - - - -	177 111 9 9 7 7 7 7 4 4 4 4 4 2 2 2 2 1 1 1 1 1 1 1 1 1 FG 0-1	Kick 4-7	189 142 112 98 82 61 35 24 36 31 19 15 14 1 -7	11.1 12.9 12.4 14.0 11.7 15.3 8.8 6.0 18.0 15.5 9.5 15.0 14.0 -7.0	2 2 1 1 1 1 1 1 1 1 1 1 1 1 1 1 1 1 1 1				- - - - - - - - - - - - - - - - - - -
Player W. Carlton D. Padgett R. Spada R. Spada R. B. Lattimore G. Dutrow J. Bartal J.D. Lee D. Sime R. Honeycutt D. Bumgarner B. Cruikshank B. Allie J. Gardner R. Fetsko SCORING Player V. Carlton G. Dutrow	- - - - - - - - - - - - - - - - - - -	177 111 9 9 7 7 7 7 4 4 4 4 2 2 2 2 1 1 1 1 1 1 1 1 1 0-0	Kick 4-7 0-0	189 142 112 98 82 61 35 24 36 31 19 15 14 1 -7	11.1 12.9 12.4 14.0 11.7 15.3 8.8 6.0 15.5 9.5 15.0 14.0 -7.0	2 2 1 1 1 1 1 1 1 1 1 1 1 1 1 1 1 1 1 1				- - - - - - - - - - - - - - - - - - -
Player W. Carlton C. Moorman D. Padgett R. Spada R.B. Lattimore G. Dutrow J. Bartal J.D. Lee D. Sime R. Honeycutt D. Bumgarner B. Cruikshank B. Allie J. Gardner R. Fetsko SCORING Player W. Carlton G. Dutrow J.D. Lee		17 11 9 7 7 7 4 4 4 4 2 2 2 2 1 1 1 1 1 0-0 0-0 0-0	Kick 4-7 0-0	189 142 112 98 82 61 35 24 36 31 19 15 14 1 -7 Rush 0-0	11.1 12.9 12.4 14.0 11.7 15.3 8.8 6.0 18.0 15.5 9.5 15.0 14.0 -7.0	22 2 2 0 · ·				
Player W. Carlton D. Padgett R. Spada R. Spada R.B. Lattimore G. Dutrow J. Bartal J.D. Lee D. Sime R. Honeycutt D. Bumgarner B. Cruikshank B. Allie J. Gardner R. Fetsko SCORING Player W. Carlton G. Dutrow J.D. Lee B. Cruikshank		17 11 9 7 7 7 4 4 4 4 2 2 2 2 2 1 1 1 1 1 0 0 0 0 0 0 0 0 0 0	Kick 4-7 0-0 0-0	189 142 112 98 82 61 35 24 36 31 19 15 14 1 -7 Rush 0-0 1-1	11.1 12.9 12.4 14.0 11.7 15.3 8.8 6.0 15.5 9.5 15.0 14.0 -7.0	2 2 2 2 0 0 0 0 0 0 0 0 0 0 0 0 0 0 0 0				
Player W. Carlton D. Padgett R. Spada R. Spada R. B. Lattimore G. Dutrow J. Bartal J.D. Lee D. Sime R. Honeycutt D. Bumgarner B. Cruikshank B. Allie J. Gardner R. Fetsko SCORING Player W. Carlton G. Dutrow J.D. Lee B. Cruikshank D. Padgett		177 111 99 77 77 44 44 44 42 22 22 11 11 11 11 11 FFG 0-0 0-0 0-0 0-0 0-0 0-0 0-0 0-0 0-0 0-	Kick 4-7 0-0 0-0 0-0	189 142 112 98 82 61 35 24 36 31 19 15 14 1 -7 Rush 0-0 1-1 0-0	11.1 12.9 12.4 14.0 11.7 15.3 8.8 6.0 18.0 15.5 9.5 15.0 1.0 -7.0	2 2 2 2 2 2 2 2 2 2 2 2 2 2 2 2 2 2 2	2			
Player W. Carlton D. Padgett R. Spada R.B. Lattimore G. Dutrow J. Bartal J.D. Lee D. Sime R. Honeycutt D. Bumgarner B. Cruikshank J. Gardner R. Fetsko SCORING Player W. Carlton G. Dutrow J.D. Lee B. Cruikshank B. Cruikshank Player W. Carlton G. Dutrow J.D. Lee B. Cruikshank D. Padgett F. Bell		177 111 99 77 77 44 44 22 22 22 11 11 11 11 11 11 11 11 11 11 1	Kick 4-7 0-0 0-0 0-0 0-0 0-0	189 142 112 98 82 61 33 31 19 15 14 1 -7 Rush 0-0 1-1 0-0 0-0 0-0	11.1 12.9 12.4 14.0 11.7 15.3 8.8 6.0 15.5 9.5 15.0 14.0 -7.0 Recv	22			São	
Player W. Carlton D. Padgett R. Spada R. Spada R. B. Lattimore G. Dutrow J. Bartal J.D. Lee D. Sime R. Honeycutt D. Bumgarner B. Cruikshank B. Allie SCORING Player W. Carlton G. Dutrow D. Padgett F. Bell R. Brodhead		17 11 9 7 7 7 4 4 4 4 2 2 2 2 1 1 1 1 1 0-0 0-0 0-0 0-0 0-0 0-0 0-0 0	Kick 4-7 0-0 0-0 0-0 0-0 0-0	189 142 142 98 82 61 33 35 24 36 31 19 15 14 1 -7 Rush 0-0 1-1 0-0 0-1 0-0-0	11.1 12.9 12.4 14.0 11.7 15.3 8.8 6.0 15.5 15.0 14.0 -7.0 Rev	22 C C C C C C C C C C C C C C C C C C	SSS -3 -0 -0 -5		Sā	
Player W. Carlton D. Padgett R. Spada R. Spada R. B. Lattimore G. Dutrow J. Bartal J.D. Lee D. Sime R. Honeycutt D. Bumgarner B. Cruikshank B. Allie J. Gardner R. Fetsko SCORING Player W. Carlton G. Dutrow J.D. Lee B. Cruikshank D. Padgett F. Bell D. Gutrow D. Burch D. Burch		177 111 99 77 77 44 44 42 22 22 11 11 11 11 11 11 11 11 11 11 11	Kick 4-7 0-0 0-0 0-0 0-0 0-0 0-0	189 142 142 98 82 61 35 24 36 31 19 15 14 1 -7 Rush 0-0 1-11 0-0 0-0 0-0 0-0	11.1 12.9 12.4 14.0 11.7 15.3 8.8 6.0 15.5 9.5 15.0 14.0 -7.0 Recv	22 1 1 1 1 1 1 1 1 1 1 1 1 1 1 1 1 1 1	SSS		Sā	
Player W. Carlton D. Padgett R. Spada R. Spada R. B. Lattimore G. Dutrow J. Bartal J.D. Lee D. Sime R. Honeycutt D. Bumgarner B. Cruikshank J. Gardner R. Fetsko SCORING Player W. Carlton G. Dutrow J.D. Lee B. Cruikshank D. Burch D. Moorman		17 111 9 7 7 7 7 7 7 7 7 7 7 7 7 7 7 7 7	Kick 4-7 0-0 0-0 0-0 0-0 0-0 0-0 0-0	189 142 142 98 82 61 33 52 24 36 31 19 15 14 1 -7 Rush 0-0 1-1-1 0-0-0 0-0-0 0-0-0 0-0-0	11.1 12.9 12.4 14.0 11.7 15.3 8.8 6.0 15.5 15.0 14.0 -7.0 Rev	22 1 1 1 1 1 1 1 1 1 1 1 1 1 1 1 1 1 1	SSS -3 -0 -0 -5 -0 -0 -0 -0 -0 -0 -0 -0 -0 -0 -0 -0 -0		Sā	
Player W. Carlton D. Padgett R. Spada R. Spada R. B. Lattimore G. Dutrow J. Bartal J.D. Lee D. Sime R. Honeycutt D. Bumgarner B. Cruikshank B. Allie J. Gardner R. Fetsko SCORING Player W. Carlton G. Dutrow J.D. Lee B. Cruikshank D. Padgett F. Bell D. Gutrow D. Burch D. Burch		177 111 99 77 77 44 44 42 22 22 11 11 11 11 11 11 11 11 11 11 11	Kick 4-7 0-0 0-0 0-0 0-0 0-0 0-0	189 142 142 98 82 82 43 36 31 19 15 14 1 -7 Rush 0-0 1-1-1 0-0 0-1 0-0 0-0 0-0 0-0 0-0 0	11.1 12.9 12.4 14.0 11.7 15.3 8.8 6.0 15.5 15.0 14.0 -7.0 Rev	22 2 3 1 1 1 1 1 1 1 1 1 1 1 1 1 1 1 1 1			Sa	

PUNTING									
Player	No.	Yds	Avg	L Lg	TB	FC	i20	50÷	Blk
G. Dutrow	34	1,116	32.8	} -	-	-	-	-	0
A. Cottingham	23	571	32.6	, –	-	-	-	-	0
B. Allie	3	70	23.3	-	-	-	-	-	0
P. Millner	2	49	24.5		_	-	-	-	0
TEAM	2	0	0.0) –			_	_	2
KICKOFF RETU									
Player	No.		Yds		Avg		TD		Lg
W. Carlton	13		332		25.5		0		_
G. Dutrow	6		95		15.8		0		-
J.D. Lee	4		75		18.7		0		_
R. Brodhead	1		20		20.0		0		20
B. Cruikshank	1		15		15.0		0		15
J. Bartal	1		12		12.0		0		12
R. Spada	1		10		10.0		0		10
D. Bumgarner	1		10		10.0		0		10
R.B. Lattimore	1		6		6.0		0		6
PUNT RETURN	S								
Player	No.		Yds		Avg		TD		Lg
F. Bell	11		127		11.5		1		_
W. Carlton	8		43		5.4		0		_
P. Millner	3		19		6.3		0		-
G. Dutrow	3		15		5.0		0		-
R. Spada	1		23		23.0		0		23
R. Brodhead	1		7		7.0		0		7
INTERCEPTION	IS								
Player	No.		Yds		Avg		TD		Lg
B. Allie	3		31		10.3		0		-
R. Brodhead	2		37		18.5		0		-
J. Bartal	2		27		13.5		0		-
P. Millner	2		0		0.0		0		_
W. Carlton	1		29		29.0		0		29
D. Bumgarner	1		22		22.0		0		22
R. Crummie	1		10		10.0		0		10
R. Bostian	1		6		6.0		0		6
F. Bell	1		0		0.0		0		_
T. Royall	1		0		0.0		0		-
FIELD GOALS									
	GM-A	Pct	1-19	20-29	30-39	40-49	50-	⊦ Lg	Blk
W. Carlton	0-1	.000	_	_	_				_
TOTAL OFFENS Player	E LEAD G	ERS Play	ıs	Rush	P	ass	Tota	1 A	vq/G
R. Brodhead			-	39		651	690		- 7, 0

G	Plays	Rush	Pass	Total	Avg/G
-	-	39	651	690	_
-	-	636	53	689	-
	-		39	39 651	39 651 690

ALL PURPOSE YARDAGE LEADERS									
Player	G	Rush	Rec	PR	KOR	IR	Total	Avg/G	
W. Carlton	-	636	189	43	332	29	1,229	-	
G. Dutrow	-	442	61	15	95	0	623	-	

TACKLE LEADERS Player	G	UA	A	Tot	TFL/Yds	Sacks/Yds	PBU
-							

CAUSED FUMBLES

Overall Record: 4-6 ACC: 2-3 (6th)

Head Coach: Bill Murray

Assistant Coaches: Ace Parker (OB), Herschel Caldwell (DE), Carmen Falcone (DB), Marty Pierson (OE), Doug Knotts (DL), Ted Youngling (OL), Bob Cox (Freshman)

Starting Lineup: LE Dwight Bumgarner, LT Don Denne or Jim Swofford, LG Art Browning, C Ted Royall, RG Mike McGee, RT Jim Gardner or Dave Bosson, RE Robert Spada or Bob Fetsko, OB George Harris (7) or Don Altman (3), LHB Bunny Bell or Joel Arrington, RHB Jack Withrow or J.D. Lee, FB Bob Crummie; SPECIAL TEAMS: K Art Browning or Jack Bush, P George Harris or Joel Arrington

Captain: Mike McGee | Team MVP: Mike McGee

All-ACC: Joel Arrington¹, Dwight Bumgarner², Jim Gardner², Mike McGee¹ All-America: Mike McGee¹ | Academic All-America: Butch Allie, Ed Lyon

Miscellaneous Awards: Outland Trophy (Mike McGee), ACC Player of the Year (Mike McGee)

S 19	South Carolina	Α	L	7-12	37,000	SCAR HB Norton GW 55-yard TD rush (7:02; 4th); Duke final drive TO on downs at SCAR 37 (1:26; 4th); Moorman 58-yard TD reception
S 26	Ohio State (-/12)	Α	L	13-14	82,834	OHST K Kilgore GW PAT after E Bryant 22-yard TD pass from QB Matte (1:51; 4th); Wilson 11-84 rushing & 1 TD; Total offense; Duke 227, OSU 270
0 3	Rice	Н	W	24-7	21,000	Arrington 19-101 rushing & 1 TD, 1-22 KOR + 5-216 punting; Lee 9-38 rushing & 1 TD; Total offense: Duke 278, RICE 144
0 10	Pittsburgh	Α	L	0-12	38,749	PITT E Ditka 5-97 receiving & 1 TD (56); PITT HB Scisly 14-51 rushing & 1 TD; Withrow 5-27 rushing; Total offense: Duke 103, PITT 292
0 17	Army West Point	Н	L	6-21	33,500	ARMY OB Caldwell 15-21, 177 yards; ARMY E Carpenter 9-103 receiving; Crummie 12-56 rushing & 1 TD; Total offense: Duke 199, ARMY 312
0 24	N.C. State	Α	W	17-15	14,000	Wilson 7-16 rushing & 1 TD + 61-yard INT return for TD; NCS QB Wojcicki 43-yard FGA failed (4th); Total offense: Duke 170, NCS 236
0 31	Georgia Tech (-/9)	Α	W	10-7	44,174	Browning GW 28-yard FG (7:34; 4th); Arrington 8-122 rushing & 1 TD (83) + 4-150 punting; Total offense: Duke 249, GT 115
N 7	Clemson (-/10)	Α	L	0-6	40,000	CLEM HB Mathis 12-49 rushing; CLEM E Bost 30-yard TD pass from QB Shingler; Arrington 11-58 rushing; Total offense: Duke 181, CLEM 236
N 14	Wake Forest	Н	W	27-15	25,000	Arrington 15-63 rushing & 2 TDs; Wilson 16-72 rushing; WF QB Snead 14-36, 207 yards & 2 TDs; Duke defense 4 INTs & 2 FRs
N 26	North Carolina	Н	L	0-50	33,000	UNC FB Klochak 6-24 rushing & 1 TD + 93-yard KOR for TD; UNC 231 rushing yards & 6 TDs; Harris 11-21, 142 yards; Duke 6 TOs

1st 2nd	3rd 4th	OT Total
Duke – –		- 104
Opponents – –		- 159
TEAM STATISTICS	Duke	Opponents
SCORING	104	159
Points Per Game	10.4	15.9
FIRST DOWNS	120	145
Rushing	82	80
Passing	32	61
Penalty	6	4
RUSHING YARDAGE	1,532	1,509
Yards gained rushing	1,830	1,690
Yards lost rushing	298	181
Rushing Attempts	485	461
Average Per Rush	3.2	3.3
Average Per Game	153.2	150.9
TDs Rushing	9	-
PASSING YARDAGE	665	1,115
Comp-Att-Int	53-111-7	81-185-12
Average Per Pass	6.0	6.0
Average Per Catch	12.5	13.8
	66.5	111.5
Average Per Game	4	5
TDs Passing		
TOTAL OFFENSE	2,197	2,624
Total Plays	596	646
Average Per Play	3.7	4.1
Average Per Game	219.7	262.4
KICK RETURNS: #-Yards	30-552	25-593
PUNT RETURNS: #-Yards	25-180	33-241
INT RETURNS: #-Yards	12-221	7-102
KICK RETURN AVERAGE	18.4	23.7
PUNT RETURN AVERAGE	7.2	7.3
INT RETURN AVERAGE	18.4	14.6
FUMBLES-LOST	26-17	22-12
PENALTIES-Yards	47-381	45-402
Average Per Game	38.1	40.2
PUNTS-Yards	64-2,119	59-2,075
Average Per Punt	33.1	35.2
Net punt average	-	_
KICKOFFS-Yards	-	_
Average Per Kick	-	_
Net kick average	-	_
TIME OF POSSESSION/Game	-	_
3RD-DOWN Conversions	_	_
3rd-Down Pct	_	_
4TH-DOWN Conversions	_	_
4th-Down Pct	_	_
SACKS BY-Yards	_	_
TOUCHDOWNS SCORED	14	23
FIELD GOALS-ATTEMPTS	3-4	1-5
ON-SIDE KICKS	J ⁻ 4	- I-3
RED-ZONE SCORES		
REUT/UNE MURES		
RED-ZONE TOUCHDOWNS PAT-ATTEMPTS	(11-14) 78%	(16-23) 69%

RUSHING Player	G	Att	Gain	Loss	Net	Avg	TD	Lg	Avg/G
J. Arrington	-	92	463	19	444	4.8	3	_	_
J. Wilson	-	97	394	18	376	3.9	2	-	-
J.D. Lee	-	48	203	30	173	3.6	1	-	-
R. Crummie	-	37	148	2	146	4.0	1	-	-
F. Bell	-	50	146	7	139	2.8	1	-	-
J. McGee	-	35	139	0	139	4.0	1	-	-
W. Withrow	-	23	86	2	84	3.7	0	-	-
D. Wright	-	25	84	13	71	2.8	0	-	-
R. Garda	-	7	23	7	16	2.8	0	-	
J. Harris	-	55	121	105	16	0.3	0	-	_
R. Clark	-	1	1	0	1	1.0	0	-	-
D. Altman	_	19	22	95	-73	-3.8	0	_	_
R. Honeycutt	-	1	0	0	0	0.0	0	_	
PASSING Player	G	Effic	:	C-A-	l Pc	t Yds	TD	La	Avg/G
J. Harris			_	27-65-5					-
D. Altman	-	_		19-30-2				_	_
J. Wilson	_	_		6-12-0				_	_
D. Wright	-				1.000			5	-
J.D. Lee	-	_		0-2-0	.000) (0	-	-
J. McGee	-	-		0-1-0	.000) (0	-	-
RECEIVING									
Player	G	No.	,	Yds	Avg	TD		g	Avg/G
J. Arrington	_	13		124	9.5	1		y	AV9/0
D. Bumgarner	_	8			10.8	0	-	_	
C. Moorman		6			15.2	1			_
J. Wilson	-	5	1		21.2	1		-	_
R. Fetsko	_	5			12.0	0		_	
F. Bell	_	4			14.8	1	-		_
R. Garda	-	3			22.0	0		-	-
W. Withrow	-	3		12	4.0	0		-	-
R. Crummie	-	2		23	11.5	0		_	-
D. Gelbert	-	2		21	10.5	0		-	-
J.D. Lee	-	1			14.0	0		-	-
D. Unser	-	1		7	7.0	0		-	_
SCORING									
Player	TD	FG	Kick	Rush	Rcv	Pass	Dx	p Sa	f Pts
J. Wilson	4	0-0	0-0	0-0	0	0-0) .		- 24
J. Arrington	4	0-0	0-0		0	0-0			- 24
A. Browning	0	2-3	8-9			0-0			- 14
F. Bell	2	0-0	0-0			0-0			- 12
J. Bush	0	1-2	3-3			0-0			- 6
R. Crummie	1	0-0	0-0		0	0-0			- 6
J. McGee	1	0-0	0-0			0-0			- 6
C. Moorman	1_	0-0	0-0			0-0			- 6
J.D. Lee	1_	0-0	0-0			0-0			- 6
D. Altman	0	0-0	0-0			0-1			- 0
J. Harris	0	0-0	0-0	0-0	0	0-1			- 0
PUNTING									
Player	No.	Yds	Av		TB	FC	i20	50÷	
J. Arrington	44	1,403	31.		-	-	-	-	
J. Clark	8	283	35.		-	-	-		U
J. Harris	9	231	25.			_	_		0
D. Wright	2	39	19.						
TEAM	1_	0	0.0	0 –		_			1

JRNS							
No.		Yds	A۱	rq	Т	D	Lg
7		158	22	.6		0	
6		99	16	.5		0	-
4		79	19	.7		0	-
3		47	15	.7		0	-
3		41				0	-
2		56	28.	.0		0	-
2		38	19.	.0		0	-
1		16	16.	.0		0	16
1		15	15.	.0		0	15
1		3	3.	.0		0	3
1		0	0.	.0		0	-
IS							
No.		Yds	A۱	rg	T	D	Lg
7		43				0	
6		71	11.	.8		0	-
4		25	6	.3		0	-
3		23	7	.7		0	-
3		9	3.	.0		0	_
1		8				0	8
1		4	4.	.0		0	4
NS.							
No.		Yds	A۱	rq	Т	D	Lg
3		118	39	.3		1	
1		33	33.	.0		0	33
1		25	25.	.0		0	25
1		19	19.	.0		0	19
1		10	10.	.0		0	10
1		8				0	8
1		4	4	.0		0	4
1		3				0	3
1		1	1	.0		0	1
1		0	0.	.0		0	_
FGM-A	Pct	1-19 20	-29 30	-39 40	-49	50+	Lg Blk
2-3	.667	-	-	-	-	-	
1-2	.500	-	-	-	-	-	
SE LEAD	ERS						
G	Plays	R	ush	Pass	1	Total	Avg/G
			444	0		444	
-	-		16	381		397	
YARDAG	E LEAD	ERS					
G	Rush	Rec	PR	KOR	IR	Total	Avg/G
-	444	124	71	158	0	797	
		107	0	16	118	622	
	376	106	U	10	110	022	
	376	106		10	110	022	
ERS	376	106	- 0	10	110	022	
	7 6 4 3 3 3 1 1 1 1 1 1 1 1 1 1 1 1 1 1 1 1	7 6 4 3 3 2 2 1 1 1 1 1 1 1 1 1 1 1 1 1 1 1 1	7 158 6 99 4 79 3 47 3 41 2 56 2 38 1 16 1 15 1 3 1 0 S No. Yds 7 43 6 71 4 25 3 23 3 9 1 8 1 4 S No. Yds 3 118 1 4 S No. Yds 3 118 1 0 S No. Yds 7 43 6 71 1 4 25 3 23 3 9 1 8 1 4 S No. Yds 3 118 1 0 S No. Yds 5 1 0 5 1 0 6 7 7 43 6 7 7 43 7 43 7 43 7 43 7 43 7 43 7 43 7	7 158 22 6 99 16 4 79 19 3 47 15 3 41 13 2 56 28 2 38 19 1 16 16 1 15 15 1 3 3 1 0 0 0 S No. Yds An 7 43 6 6 71 11 4 25 6 3 23 7 3 9 3 1 8 8 8 1 4 4 4 25 6 3 18 39 1 9 3 1 8 8 8 1 4 4 4 4 S No. Yds An 7 43 6 6 71 11 4 25 5 7 43 6 7 43 6 7 43 6 7 43 6 7 43 6 7 43 7 6 8 7 1 11 1 1 1 1 1 1 1 1 1 1 1 1 1 1 1 1	7 158 22.6 6 99 16.5 4 79 19.7 3 47 15.7 3 41 13.7 2 56 28.0 1 16 16.0 1 15 15.0 1 16 16.0 1 15 15.0 1 0 0.0 S No. Yds Avq 7 43 6.1 6 71 11.8 4 25 6.3 3 23 7.7 3 9 3.0 1 4 4 4.0 IS No. Yds Avq 3 118 39.3 1 33.0 1 1 0 0.0 IS No. Yds Avq 7 43 6.1 1 6 71 10.0 1 1.8 4 25 6.3 3 23 7.7 3 9 3.0 1 8 8.0 1 1 4 4.0 IS No. Yds Avq 3 118 39.3 1 33.0 1 25 25.0 1 19 19.0 1 1 10 10.0 1 8 8.0 1 4 4.0 1 3 3 3.0 1 25 25.0 1 19 19.0 1 1 10 10.0 1 8 8.0 1 1 4 4.0 1 3 3.0 1 25 25.0 1 19 19.0 1 1 10 10.0 1 8 8.0 1 1 4 4.0 1 3 3.0 1 25 25.0 1 19 19.0 1 1 10 10.0 1 8 8.0 1 4 4.0 1 3 3.0 1 25 25.0 1 19 19.0 1 1 10 10.0 1 8 8.0 1 4 4.0 1 3 3.0 1 25 25.0 1 19 19.0 1 10 10.0 1 8 8.0 1 4 4.0 1 3 3.0 1 25 25.0 1 19 19.0 1 10 10.0 1 8 8.0 1 4 4.0 1 3 3.0 1 25 25.0 1 19 19.0 1 1 10 10.0 1 8 8.0 1 4 4.0 1 3 3.0 1 25 25.0 1 1 19 19.0 1 1 10 10.0 1 8 8.0 1 4 4.0 1 3 3.0 1 25 25.0 1 1 19 19.0 1 1 10 10.0 1 8 8.0 1 4 4.0 1 3 3.0 1 25 25.0 1 1 19 19.0 1 1 10 10.0 1 8 8.0 1 4 4.0 1 3 3.0 1 4 4.0 1 3 3.0 1 4 4.0 1 3 3.0 1 6 7	7 158 22.6 6 99 16.5 4 79 19.7 3 47 15.7 3 41 13.7 2 56 28.0 2 38 19.0 1 16 16.0 1 15 15.0 1 3 3.0 1 0 0.0 S No. Yds Avg T 7 43 6.1 6 71 11.8 4 25 6.3 3 23 7.7 3 9 3.0 1 8 8.0 1 4 4.0 IS No. Yds Avg T 1 18 8.0 1 1 8 8.0 1 1 4 4.0 IS No. Yds Avg T 3 118 39.3 1 33.3 1 8 39.3 1 1 33 33.0 1 1 25 25.0 1 1 9 19.0 1 1 10 10.0 1 8 8.0 1 4 4.0 FMO. Yds Avg T 3 118 39.3 1 33.0 1 1 25 25.0 1 1 19 19.0 1 1 10 10.0 1 8 8.0 1 1 4 4.0 1 1 3 3.0 1 1 25 25.0 1 1 19 19.0 1 1 10 10.0 1 8 8.0 1 1 4 4.0 1 1 3 3.0 1 1 25 25.0 1 1 19 19.0 1 1 10 10.0 1 8 8.0 1 1 4 4.0 1 1 3 3.0 1 1 25 25.0 1 1 19 19.0 1 1 10 10.0 1 8 8.0 1 4 4.0 1 1 3 3.0 1 1 1 1.0 1 1 0 0.0 FM-A Pct 1-19 20-29 30-39 40-49 2-3 .667	T

CAUSED FUMBLES

1960

Overall Record: 8-3 ACC: 5-1 (1st) Final National Ranking: 10th (AP); 11th (UPI)

Atlantic Coast Conference Champions • Cotton Bowl

Head Coach: Bill Murray

Assistant Coaches: Ace Parker (OB), Herschel Caldwell (DE), Carmen Falcone (DB), Marty Pierson (OE), Doug Knotts (DL), Ted Youngling (OL), Bob Cox (Freshman)

Starting Lineup: LE Tee Moorman, LT Dwight Bumgarner, LG Art Browning, C Butch Allie, RG Jean Berry, RT Dave Bosson, RE Robert Spada or Dave Unser, QB Don Altman, LHB Joel Arrington, RHB Jack Wilson, FB Jerry McGee; SPECIAL TEAMS: K Art Browning or Bill Reynolds, P Joel Arrington or Dean Wright

Captains: Art Browning & Butch Allie | Team MVP: Tee Moorman

All-ACC: Don Altman², Art Browning¹, Dwight Bumgarner¹, Mark Leggett¹, Tee Moorman¹

All-America: Dwight Bumgarner³, Tee Moorman¹ | Academic All-America: Butch Allie

Miscellaneous Awards: ACC Jacbos Blocking Trophy (Dwight Bumgarner); Cotton Bowl MVP (Dwight Bumgarner)

S 24	South Carolina	Α	W	31-0	37,000	Moorman 11-121 receiving & 1 TD (23); Altman 14-19, 150 yards; Leggett 11-82 rushing & 1 TD; Total offense: Duke 526, SCAR 192
01	Maryland	Α	W	20-7	25,000	Arrington 14-61 rushing; Wilson 9-33 & 1 TD; Duke defense 5 INTs & 1 FR; Total offense: Duke 225, MD 266
0 8	Michigan	Α	L	6-31	77,183	MICH HB Raimey 13-114 rushing & 2 TDs; MICH QB Glinka 8-14, 111 yards & 1 TD; Arrington 12-64 rushing; Duke 5 TOs
0 15	N.C. State	Н	W	17-13	28,000	Wright 10-39 rushing & 1 TD; NCS QB Gabriel 16-30, 182 yards & 1 TD; NCS TO on downs at Duke 16 (3:20; 4th); Duke defense 2 INTs
0 22	Clemson	Н	W	21-6	33,000	Leggett 8-89 rushing & 1 TD (70); Altman 7-9, 43 yards; CLEM QB Shingler 7-21, 75 yards; Duke defense 2 INTs & 2 FRs
0 29	Georgia Tech (15/-)	Н	W	6-0	40,000	Wright GW 1-yard TD rush (11:30; 4th); Altman 9-10, 71 yards; Rappold 6-6, 72 yards; Total offense: Duke 307, GT 125; 1st downs: Duke 19, GT 7
N 5	Navy (13/4)	Н	W	19-10	46,000	Burch 6-54 rushing & 1 TD; Altman 7-9, 51 yards; NAVY QB Spooner 13-20, 133 yards & 1 TD; Total offense; Duke 254, NAVY 292; Halftime: NAVY, 10-0
N 12	Wake Forest (7/-)	Α	W	34-7	16,500	Altman 6-8, 54 yards & 1 TD; Rappold 2 TD rushes; Garda 2 INTs; WF QB Snead 13-33, 236 yards & 1 TD + 3 INTs
N 19	North Carolina (6/-)	Α	L	6-7	42,000	UNC K Elliott GW PAT after QB Farris 3-yard TD rush (2:00; 4th); Burch 12-56 rushing & 1 TD; Last two Duke drives: lost fumble & INT
D 3	UCLA (10/-)	Α	L	6-27	23,357	UCLA HB Kilmer 27-147 rushing & 1 TD + 3-8, 53 yards & 1 TD; Altman 8-16, 63 yards & 3 INTs; Total offense: Duke 218, UCLA 375
J 2	+Arkansas (10/7)	N^1	W	7-6	74,000	Browning GW PAT after Moorman 9-yard TD pass from Altman (2:45; 4th); Altman 12-15, 83 yards & 1 TD; Total offense: Duke 189, ARK 219

N¹ Dallas, Texas

⁺ Cotton Bowl

1st	2nd	3rd	4th	OT	Total
Duke -	-	-	-	-	173
Opponents –	-	-	-	-	114
TEAM STATISTICS			Duke	Орр	<u>onents</u>
SCORING			173		114
Points Per Game			15.7		10.4
FIRST DOWNS			170		139
Rushing			103		83
Passing			62		62
Penalty			5		4
RUSHING YARDAGE			1,966		1,587
Yards gained rushin	g		2,130		1,734
Yards lost rushing			164		137
Rushing Attempts			530		432
Average Per Rush			3.7		3.7
Average Per Game			178.7		144.3
TDs Rushing			20		_
PASSING YARDAGE			1,042		1,277
Comp-Att-Int		12	0-192-11	104	-222-18
Average Per Pass			5.4		5.8
Average Per Catch			8.7		12.3
Average Per Game			248.1		243.9
TDs Passing			4		5
TOTAL OFFENSE			3,008		2,864
Total Plays			722		654
Average Per Play			4.2		4.4
Average Per Game			273.5		260.4
KICK RETURNS: #-Yard	s		27-451		34-689
PUNT RETURNS: #-Yard	ds		28-281		22-213
INT RETURNS: #-Yards			18-126		11-57
KICK RETURN AVERAGE	:		16.7		20.3
PUNT RETURN AVERAG			10.0		9.7
INT RETURN AVERAGE			7.0		5.2
FUMBLES-LOST			27-18		19-14
PENALTIES-Yards		3	1-320.5		36-390
Average Per Game			29.1		35.5
PUNTS-Yards		5	8-2,071	58	3-2,067
Average Per Punt			35.7		35.6
Net punt average			_		_
KICKOFFS-Yards			_		_
Average Per Kick			_		_
Net kick average			_		_
TIME OF POSSESSION/G	Same		_		_
3RD-DOWN Conversion			_		_
3rd-Down Pct					
4TH-DOWN Conversion:	ς				
4th-Down Pct	.		_		_
SACKS BY-Yards					
TOUCHDOWNS SCORED			24		17
FIELD GOALS-ATTEMPTS	ς		3-7		1-2
ON-SIDE KICKS					- 12
RED-ZONE SCORES					
RED-ZONE TOUCHDOWN	15				
PAT-ATTEMPTS	13	(17-2	4) 71%	(9-1	7) 47%
IM ALLEMI IS		(11-2	. 1/ 11/0	(01	1,7170

RUSHING Player	G	Att	Gain	Loss	Net	Ava 1	D	Lg	Δ	/g/G
M. Leggett		92	455	11	444	4.8	3	-9		-
J. Wilson	_	88	367	20	347	3.9	2	_		
D. Wright	_	88	353	11	342	3.9	5	-		
J. Arrington	-	62	264	7	257	4.2	1	_		
D. Burch	-	53	207	0	207	3.9	5	-		
J. McGee	-	31	127	2	125	4.0	0	-		-
W. Rappold	-	26	79	22	57	2.2	3	-		_
G. Wilson	-	10	47	0	47	4.7	0	-		_
R. Garda		15	48	3	45	3.0	0	-		
J. Tinnell	_	17	49	2	47	2.8	1	-		
D. Bridges	-	10	34	0	34	3.4	0	_		
R. Wyatt	-	6	19	0	19	3.2	0	_		
G. Garner		6	18	17	1	0.2	0	_		
C. Clark	_	1	0	0	-6	-6.0	0	_		
PASSING										
Player	G	Effic		C-A-I	Pct			Lg	A۱	/g/G
D. Altman				80-119-6	.672	635	3	_		
W. Rappold				36-67-4	.537	362	0	_		
G. Garner				2-3-0	.667	25	1	-		-
D. Wright		_		2-2-0		20	0			
R. Wyatt				0-1-1	.000	0	0	_		_
RECEIVING										
Player	G	No.		Yds	Avg	TD	L	.g	A۱	/g/G
C. Moorman	_	54		476	8.8	3		-		
J. Wilson		14		93	6.6	0		-		
P. Widener		13		126	9.7	0			_	
E. Chesnutt		13		107	8.2	1		_		-
D. Wright		10 7		80 79	8.0	0				-
M. Leggett		3		13	4.3	0				-
J. Arrington R. Spada		2		13	6.5	0		_		-
A. Gregory		1			33.0	0	2	3	_	
R. Garda		1		9	9.0	0		9		
J. McGee		1		7	7.0	0		7		
G. Wilson	-	1		6	6.0	0		6		_
SCORING	TD	FG	Kick	Rush	D	D	ъ.		-6	D4-
Player D. Wright	5	0-0	0-0		Rcv 0	Pass 0-0	Dx	<u>р</u> э	<u>af</u>	<u>Pts</u> 34
D. Burch	5	0-0	0-0		0	0-0			-	30
M. Leggett	3	0-0	0-0		0	0-0		_	-	20
C. Moorman	3	0-0	0-0	0-0	0	0-0			-	18
W. Rappold	3	0-0	0-0		0	0-0			-	18
W. Reynolds	0	3-7	8-10	0-0	0	0-0		_	-	17
J. Wilson	2	0-0	0-0	0-0	0	0-0		-	-	12
J. Arrington	1	0-0	0-0	0-0	0	0-0		-	-	6
A. Browning	0	0-0	6-9		0	0-0			_	6
E. Chesnutt	1	0-0	0-0		0	0-0		-	-	6
J. Tinnell	1	0-0	0-0		0	0-0			-	6
J. Bush	0	0-0	0-1		0	0-0			_	0
D. Altman	0	0-0	0-0	0-0	0	0-1			-	0
PUNTING										

Player

R. Clark
J. Arrington

42 1,520 16 551

36.2 34.9

KICKOFF RE Plaver	No.	Yds	Avg	TD	Lo
M. Leggett	8	149	18.6	0	
J. Arrington	5	98	19.6	0	
J. Wilson	4	89	22.3	0	
J. McGee	3	32	10.6	0	
P. Widener	2	24	12.0	0	
R. Spada	2	19	9.5	0	
D. Unser	1	21	21.0	0	2
D. Altman	1	14	14.0	0	14
C. Moorman	1	5	5.0	0	
PUNT RETUR					
Player	No.	Yds	Avg	TD	L
D. Altman	12	109	9.1	0	
M. Leggett	10	136	13.5	0	
J. Arrington	4	23	5.8	0	
W. Rappold	1	8	8.0	0	
J. Wilson	1	5	5.0	0	!
INTERCEPTION	ONS				
Player	No.	Yds	Avg	TD	Lo
B. Allie	3	52	17.3	0	-
R. Garda	3	22	7.3	0	-
D. Altman	3	0	0.0	0	-
J. Tinnell	2	22	11.0	0	-
J. Wilson	2	0	0.0	0	-
	1	16	16.0	0	16
J. McGee			11.0	0	1
	1	11	11.0	0	
M. Leggett	1	11 3	3.0	0	
M. Leggett E. Chesnutt					
M. Leggett E. Chesnutt D. Unser	1	3	3.0	0	
J. McGee M. Leggett E. Chesnutt D. Unser W. Rappold	1 1	3	3.0	0	
M. Leggett E. Chesnutt D. Unser W. Rappold	1 1 1	0 0	3.0 0.0 0.0	0 0	-
M. Leggett E. Chesnutt D. Unser W. Rappold FIELD GOAL:	1 1 1 S FGM-A	3 0 0	3.0	0 0	-
M. Leggett E. Chesnutt D. Unser W. Rappold FIELD GOALS	1 1 1	0 0	3.0 0.0 0.0	0 0	-
M. Leggett E. Chesnutt D. Unser W. Rappold FIELD GOALS	1 1 1 S FGM-A 3-7	3 0 0 0 Pct 1-19 .428 –	3.0 0.0 0.0	0 0	-
M. Leggett E. Chesnutt D. Unser W. Rappold FIELD GOALS Player W. Reynolds	1 1 1 S FGM-A 3-7	3 0 0 0 Pct 1-19 .428 –	3.0 0.0 0.0 20-29 30-3	0 0	-

444

IR Total Avg/G

819

534

KOR

149 11

G UA A Tot TFL/Yds Sacks/Yds PBU

89

136

79

ALL PURPOSE YARDAGE LEADERS Player G Rush Re

444

347 93

M. Leggett

M. Leggett

J. Wilson

C. Moorman

TACKLE LEADERS
Player

Overall Record: 7-3 ACC: 5-1 (1st) Final National Ranking: 20th (AP)

Atlantic Coast Conference Champions

Head Coach: Bill Murray

Assistant Coaches: Ace Parker (OB), Herschel Caldwell (DE), Carmen Falcone (DB), Marty Pierson (OE), Doug Knotts (DL), Ted Youngling (OL), Bob Cox (Freshman)

Starting Lineup: LE Pete Widener, LT Art Gregory, LG Johnny Markas, C Paul Bengel, RG Jean Berry, RT Dick Havens, RE Dave Unser, QB Walt Rappold, LHB Dean Wright or Joel Arrington, RHB Mark Leggett, FB John Tinnell; SPECIAL TEAMS: K William Reynolds, P Randy Clark

Captain: Jack Wilson | Team MVP: Dean Wright

All-ACC: Jean Berry', Art Gregory', Mark Leggett², Walt Rappold²
All-America: Art Gregory² | Academic All-America: —
Miscellaneous Awards: ACC Jacobs Blocking Trophy (Art Gregory)

S 23	South Carolina	Α	W	7-6	35,000	Reynolds GW PAT after Burch 3-yard TD rush (2:00; 4th); Leggett 11-45 rushing; Total offense: Duke 254, SCAR 172; TOs: Duke 5, SCAR 4
S 30	Virginia	N^1	W	42-0	20,000	Garner 6-6, 134 yards & 2 TDs (43 & 46); Rappold 2-2, 77 yards & 1 TD; Total offense: Duke 380, UVA 161; Duke 28 points in 2nd quarter
0 7	Wake Forest	Н	W	23-3	20,000	Rappold 8-15, 109 yards & 2 TDs; Garner 6-7, 38 yards & 1 TD; Futrell 5-41 receiving & 2 TDs; Halftime: Duke, 14-3
0 14	Georgia Tech	Α	L	0-21	44,015	GT RB Graning 10-46 rushing & 1 TD; Garner 4-9, 13 yards; Total offense: Duke 67, GT 292; Turnovers: Duke 4, GT 1
0 21	Clemson	Н	L	7-17	30,000	CLEM RB Lam 11-69 rushing; CLEM OB Parker 14-51 rushing & 1 TD + 7-16, 120 yards; Rappold 7-10, 112 yards & 1 TD (60)
0 28	N.C. State	Α	W	17-6	21,800	Wilkinson 6-160 PR & 1 TD (82); Wright 8-19 rushing & 1 TD; Garner 7-9, 59 yards; Total offense: Duke 334, NCS 141
N 4	Michigan	Α	L	14-28	56,488	MICH RB Rainey 15-116 rushing; MICH OB Glinka 4-8, 76 yards & 2 TDs; Burch 14-53 rushing & 2 TDs; Leggett 8-46 rushing; Halftime: MICH, 21-0
N 11	Navy	N^2	W	30-9	32,000	Rappold 6-10, 157 yards & 1 TD (77) + 5-67 rushing & 1 TD (55); Wilson 54-yard INT return for TD; Duke defense 4 INTs
N 18	North Carolina	Н	W	6-3	41,000	Reynolds GW 39-yard FG (0:02; 4th); Wright INT & 36-yard return + UNC 15-yard penalty set up GW FG; Reynolds 25-yard FG (5:30; 4th)
D 2	Notre Dame	Н	W	37-13	35,000	Rappold 12-19, 173 yards & 2 TDs; Wright 10-54 rushing; 1st downs: Duke 28, ND 15; Total offense: Duke 440, ND 306; Duke defense 3 INTs

N¹ Richmond, Va.

1	st	2nd	3rd	4th	OT_	Total
Duke	-	-	-	-	_	183
Opponents	-	-	-	-	-	106
TEAM STATISTI	cs			Duke	Орр	onents
SCORING				183		106
Points Per Gar	me			18.3		10.6
FIRST DOWNS				164		123
Rushing				94		69
Passing				62		46
Penalty				8		8
RUSHING YARD	AGE			1,574		1,320
Yards gained i	ushin	g		1,767		1,499
Yards lost rus	hing			193		179
Rushing Atten				445		403
Average Per R				3.5		3.3
Average Per G				157.4		132.0
TDs Rushing				9		_
PASSING YARD	AGE			1,409		921
Comp-Att-Int			1	11-187-9	7	7-174-16
Average Per P	ass			7.5		5.3
Average Per C				12.7		11.9
Average Per G				140.9		92.1
TDs Passing				12		4
TOTAL OFFENSI	E			2,983		2,241
Total Plays				632		577
Average Per	Plav			4.7		3.9
Average Per				298.3		224.1
KICK RETURNS: #				25-489		34-767
PUNT RETURNS:				35-428		15-146
INT RETURNS: #-	Yards			16-219		9-127
KICK RETURN AV		:		19.6		22.6
PUNT RETURN AV				12.2		9.8
INT RETURN AVE				13.7		14.1
FUMBLES-LOST				24-14		15-6
PENALTIES-Yards				38-325		42-370
Average Per G	ame			32.5		37.0
PUNTS-Yards				19-1,749	6	4-2,294
Average Per P	unt			35.7		35.8
Net punt aver				-		-
KICKOFFS-Yards	-9-			_		_
Average Per K	ick			_		_
Net kick avera				_		_
TIME OF POSSESS		Same				_
3RD-DOWN Conve				_		-
3rd-Down Pct				_		_
4TH-DOWN Conve	rsion	<u> </u>				_
4th-Down Pct	.131011	3				_
SACKS BY-Yards						
TOUCHDOWNS SO	ORFD			24		13
FIELD GOALS-ATT				5-7		7-9
ON-SIDE KICKS	∟Iπ(F I.	J		J-1		1-7
RED-ZONE SCORE	c					
RED-ZONE SCORE		ıc				
PAT-ATTEMPTS	ואטשו	13	/10.2	4) 700/-	(0.1	3) 69%
PALALIEMPIS			(19-2	4) 79%	(9-1	שלם וב

RUSHING										
Player	G	Att	Gain	Loss	Net	Avg	TD	Lg	A۱	/g/G
M. Leggett	_	86	335	17	318	3.7	1			_
D. Wright	_	68	258	7	251	3.7	1	_		_
D. Burch		49	222	2	220	4.5	3	_		_
W. Rappold	_	45	271	99	172	3.8	2	_		
J. Arrington		51	182	10	172	3.4	1	_	_	
J. Wilson		34	107	9	98	2.9	0	_		_
R. Bostock		27	89	1	88	3.3	0	_		
J. Tinnell		15	62	0	62	4.1	0	_		
								_		÷
B. Futrell		11	49	0	49	4.5	0	-		
G. Garner		29	97	56	41	1.4	1			
R. Wyatt	_	8	35	0	35	4.4	0	-		_
W. Reynolds		4	21	0	21	5.3	0	_		
R. Hawn	-	9	16	0	16	1.8	0			
G. Wilson	_	5	10	0	10	2.0	0	-		_
D. Bridges	-	3	7	0	7	2.3	0	-		_
PASSING										
Player	G	Effic	0	C-A-I	Pct	Yd:	s TD	Lg	A۱	/g/G
W. Rappold	-	-	-	54-96-5	.563	65	7 7	-		-
G. Garner	-	-	-	56-86-4	.652	549	9 5	-		-
J. Stoltz	_	-	-	1-4-0	.250	:	3 0	3		-
D. Wright	-	-	-	0-1-0	.000	(0 0	-		-
RECEIVING										
	G	No.	,	Yds	Δνα	TD		La	Δ	ın/G
Player	<u>G</u>	No.	,	Yds 241	Avg	TD		Lg —	A	<u>/g/G</u>
Player S. Crisson		20		241	12.1	2		Lg _ _	A	/g/G _ _
Player S. Crisson P. Widener		20 17		241 182	12.1 10.7	2 1		Lg - -	A	rg/G - - -
S. Crisson P. Widener D. Wright	-	20 17 15		241 182 131	12.1 10.7 8.7	2 1 0		Lg - - -	A	<u>rg/G</u> - - -
Player S. Crisson P. Widener D. Wright J. Wilkinson		20 17 15 12		241 182 131 210	12.1 10.7 8.7 17.5	2 1 0 2		Lg - - -	A	rg/G - - -
Player S. Crisson P. Widener D. Wright J. Wilkinson M. Leggett	- - - -	20 17 15 12 12		241 182 131 210 187	12.1 10.7 8.7 17.5 15.6	2 1 0 2 2		-	A	-
Player S. Crisson P. Widener D. Wright J. Wilkinson M. Leggett J. Wilson	- - - - -	20 17 15 12 12 9		241 182 131 210 187 168	12.1 10.7 8.7 17.5 15.6 18.7	2 1 0 2 2		- - - - - -	A	- - - - -
Player S. Crisson P. Widener D. Wright J. Wilkinson M. Leggett J. Wilson J. Arrington	- - - - -	20 17 15 12 12 9		241 182 131 210 187 168 35	12.1 10.7 8.7 17.5 15.6 18.7 5.0	2 1 0 2 2 1 0		- - - - -	A	-
Player S. Crisson P. Widener D. Wright J. Wilkinson M. Leggett J. Wilson J. Arrington B. Futrell	- - - - -	20 17 15 12 12 9 7		241 182 131 210 187 168 35 87	12.1 10.7 8.7 17.5 15.6 18.7 5.0	2 1 0 2 2 1 0 3		- - - - - -	A	- - - - -
Player S. Crisson P. Widener D. Wright J. Wilkinson M. Leggett J. Wilson J. Arrington B. Futrell C. Potts	- - - - - - -	20 17 15 12 12 9 7 6		241 182 131 210 187 168 35 87 67	12.1 10.7 8.7 17.5 15.6 18.7 5.0 14.5	2 1 0 2 2 1 0 3		- - - - - - - -	A	- - - - - -
Player S. Crisson P. Widener D. Wright J. Wilkinson M. Leggett J. Wilson J. Arrington B. Futrell C. Potts W. Reynolds	- - - - - - - - -	20 17 15 12 12 9 7 6 6		241 182 131 210 187 168 35 87 67	12.1 10.7 8.7 17.5 15.6 18.7 5.0 14.5 11.2 25.5	2 1 0 2 2 1 0 3 1		- - - - - - - -	A	-
Player S. Crisson P. Widener D. Wright J. Wilkinson M. Leggett J. Wilson J. Arrington B. Futrell C. Potts W. Reynolds D. Unser	- - - - - - - - - -	20 17 15 12 12 9 7 6 6 2		241 182 131 210 187 168 35 87 67 51	12.1 10.7 8.7 17.5 15.6 18.7 5.0 14.5 11.2 25.5 10.0	2 1 0 2 2 1 0 3 1 0		- - - - - - - - -	A	- - - - - - - - - -
Player S. Crisson P. Widener D. Wright J. Wilkinson M. Leggett J. Wilson J. Arrington B. Futrell C. Potts W. Reynolds D. Unser R. Hawn	- - - - - - - - -	20 17 15 12 12 9 7 6 6 6 2 2		241 182 131 210 187 168 35 87 67	12.1 10.7 8.7 17.5 15.6 18.7 5.0 14.5 11.2 25.5 10.0	2 1 0 2 2 1 0 3 1 0 0		- - - - - - - - - -	A	-
Player S. Crisson P. Widener D. Wright J. Wilkinson M. Leggett J. Wilson J. Arrington B. Futrell C. Potts W. Reynolds D. Unser	- - - - - - - - - -	20 17 15 12 12 9 7 6 6 2		241 182 131 210 187 168 35 87 67 51	12.1 10.7 8.7 17.5 15.6 18.7 5.0 14.5 11.2 25.5 10.0	2 1 0 2 2 1 0 3 1 0		- - - - - - - - -	A	- - - - - - - - - -
Player S. Crisson P. Widener D. Wright J. Wilkinson M. Leggett J. Wilson J. Arrington B. Futrell C. Potts W. Reynolds D. Unser R. Hawn	- - - - - - - - - -	20 17 15 12 12 9 7 6 6 6 2 2		241 182 131 210 187 168 35 87 67 51 20 20	12.1 10.7 8.7 17.5 15.6 18.7 5.0 14.5 11.2 25.5 10.0	2 1 0 2 2 1 0 3 1 0 0		- - - - - - - - - -	A	- - - - - - - - - -
Player S. Crisson P. Widener D. Wright J. Wilkinson M. Leggett J. Wilson J. Arrington B. Futrell C. Potts W. Reynolds D. Unser R. Hawn	- - - - - - - - - -	20 17 15 12 12 9 7 6 6 6 2 2		241 182 131 210 187 168 35 87 67 51 20 20	12.1 10.7 8.7 17.5 15.6 18.7 5.0 14.5 11.2 25.5 10.0	2 1 0 2 2 1 0 3 1 0 0		- - - - - - - - - -	A	- - - - - - - - - -
Player S. Crisson P. Widener D. Wright J. Wilkinson M. Leggett J. Wilson J. Arrington B. Futrell C. Potts W. Reynolds D. Unser R. Hawn D. Gelbert	- - - - - - - - - -	20 17 15 12 12 9 7 6 6 6 2 2		241 182 131 210 187 168 35 87 67 51 20 20	12.1 10.7 8.7 17.5 15.6 18.7 5.0 14.5 11.2 25.5 10.0	2 1 0 2 2 1 0 3 1 0 0		- - - - - - - - - - - 4	A	- - - - - - - - - -
Player S. Crisson S. Crisson P. Widener D. Wright J. Wilkinson M. Leggett J. Wilson J. Arrington B. Futrell C. Potts W. Reynolds D. Unser R. Hawn D. Gelbert SCORING Player	- - - - - - - - - - - - - - - - - - -	20 17 15 12 12 9 7 6 6 2 2 2		241 182 131 210 187 168 35 87 67 51 20 20 4	12.1 10.7 8.7 17.5 15.6 18.7 5.0 14.5 11.2 25.5 10.0 10.0 4.0	2 1 0 2 2 1 0 3 1 0 0	s D:	- - - - - - - - - - - 4		- - - - - - - - - - - - - - - - - - -
Player S. Crisson P. Widener D. Wright J. Wilkinson M. Leggett J. Wilson B. Futrell C. Potts W. Reynolds D. Unser R. Hawn D. Gelbert	- - - - - - - - - - - - - - - - - - -	20 17 15 12 12 9 7 6 6 2 2 2	Kick	241 182 131 210 187 168 35 87 67 51 20 20 4 Rush	12.1 10.7 8.7 17.5 15.6 18.7 5.0 14.5 11.2 25.5 10.0 10.0 4.0	2 0 2 2 1 0 3 1 0 0 0 0	s D:	- - - - - - - - - - - 4	iaf	- - - - - - - - - - - - - - - - - - -
Player S. Crisson P. Widener D. Wright J. Wilkinson M. Leggett J. Wilson J. Arrington B. Futrell C. Potts W. Reynolds D. Unser R. Hawn D. Gelbert SCORING Player W. Reynolds J. Wilkinson		20 17 15 12 12 9 7 6 6 2 2 2 1	Kick 16-19 0-0	241 182 131 210 187 168 35 87 67 51 20 4 Rush 0-0 0-0	12.1 10.7 8.7 17.5 15.6 18.7 5.0 14.5 11.2 25.5 10.0 10.0 4.0 Rcv	2 1 0 0 2 2 2 1 1 0 0 0 0 0 0 0 0 0 0 0	s D:	- - - - - - - - - - - 4	6af 0	
Player S. Crisson P. Widener D. Wright J. Wilkinson M. Leggett J. Wilson J. Arrington B. Futrell C. Potts W. Reynolds D. Unser R. Hawn D. Gelbert SCORING Player W. Reynolds J. Wilkinson M. Leggett		20 17 15 12 12 9 7 6 6 6 2 2 2 2 1 1	Kick 16-19 0-0 0-0	241 182 131 210 187 168 35 87 67 51 20 20 4 ••••••••••••••••••••••••••••••••••	12.1 10.7 8.7 17.5 15.6 18.7 5.0 14.5 11.2 25.5 10.0 4.0 Rcv 0 0	2 1 0 0 2 2 2 1 1 0 0 0 0 0 0 0 0 0 0 0	s D:	- - - - - - - - - - - 4	6af 0 0	
Player S. Crisson S. Crisson P. Widener D. Wright J. Wilkinson M. Leggett J. Wilson J. Arrington B. Futrell C. Potts W. Reynolds D. Unser R. Hawn D. Gelbert SCORING Player W. Reynolds J. Wilkinson M. Leggett D. Unser D. Gelbert		20 17 15 12 12 9 7 6 6 2 2 2 2 1 1 FG 0-0 0-0	Kick 16-19 0-0 0-0	241 182 131 210 187 168 35 87 67 51 20 20 4 Rush 0-0 0-0 1-1 0-0	12.1 10.7 8.7 17.5 15.6 18.7 5.0 14.5 11.2 25.5 10.0 4.0 0 0 0	2 1 0 2 2 1 1 0 0 0 0 0 0 0 0 0-(-0-(-0-(-0-(-0-(-0-(s D2		6af 0 0 0	
Player S. Crisson P. Widener D. Wright J. Wilkinson M. Leggett J. Wilson J. Arrington B. Futrell C. Potts W. Reynolds D. Unser R. Hawn D. Gelbert SCORING Player W. Reynolds J. Wilkinson M. Leggett J. Wilkinson M. Leggett D. Burch B. Futrell		20 17 15 12 12 9 7 6 6 2 2 2 2 1 1 FG 0-0 0-0 0-0	Kick 16-19 0-0 0-0 0-0	241 182 131 210 187 168 35 87 67 51 20 20 4 Rush 0-0 1-1-1 0-0 0-0	12.1 10.7 8.7 17.5 15.6 18.7 5.0 14.5 10.0 10.0 4.0 Rev 0 0 0 0	2 1 0 2 2 1 0 0 3 3 1 0 0 0 0 0 0 0 0 0 0 0 0 0 0	s D:	- - - - - - - - - - - 4	6af 0 0 0	
Player S. Crisson S. Crisson P. Widener D. Wright J. Wilkinson M. Leggett J. Wilson J. Arrington B. Futrell C. Potts W. Reynolds D. Unser R. Hawn D. Gelbert SCORING Player W. Reynolds J. Wilkinson M. Leggett D. Burch B. Futrell B. Futrell B. Futrell B. Futrell B. Futrell B. Crisson		20 17 15 12 12 9 7 6 6 6 2 2 2 2 1 1 FG 0-0 0-0 0-0 0-0	Kick 16-19 0-0 0-0 0-0 0-0	241 182 131 210 187 168 35 87 67 51 20 20 4 Rush 0-0 0-0 0-0 0-0	12.1 10.7 8.7 17.5 15.6 18.7 5.0 14.5 10.0 10.0 4.0 Recv 0 0 0 0 0 0	2 11 0 2 2 1 1 0 0 0 0 0 0 0 0 0-(-(-(-(-(-(-(-(-(-(-(s D:		6af 0 0 0 0	
Player S. Crisson S. Crisson P. Widener D. Wright J. Wilkinson M. Leggett J. Wilson J. Arrington B. Futrell C. Potts W. Reynolds D. Unser R. Hawn D. Gelbert SCORING Player W. Reynolds J. Wilkinson M. Leggett D. Burch B. Futrell B. Futrell B. Futrell B. Futrell D. Burch B. Futrell B. F		20 17 15 12 12 9 7 6 6 2 2 2 2 1 1 FG 0-0 0-0 0-0 0-0	Kick 16-19-0 0-0 0-0 0-0 0-0	241 182 131 187 168 35 87 67 51 20 20 4 Rush 0-0 0-0 0-1 0-0 0-0 0-0 0-1 0-1	12.1 10.7 8.7 17.5 15.6 15.6 14.5 11.2 25.5 10.0 10.0 4.0 Recv 0 0 0 1 0 0 0 0	2 11 0 2 2 1 1 0 0 0 0 0 0 0 0 0 0-(-(-0-(-0-(-0-(-0-(s D:		6af 0 0 0 0 0	
Player S. Crisson P. Widener D. Wright J. Wilkinson M. Leggett J. Wilson J. Arrington B. Futrell C. Potts W. Reynolds D. Unser R. Hawn D. Gelbert SCORING Player W. Reynolds J. Wilkinson M. Leggett D. Burch B. Futrell S. Crisson W. Rappold J. Wilson		20 17 15 12 12 9 7 6 6 6 2 2 2 2 2 1 1 FG 0-0 0-0 0-0 0-0 0-0	Kick 16-19 0-0 0-0 0-0 0-0 0-0 0-0	241 182 131 187 168 35 67 51 20 20 4 Rush 0-0 0-0 0-0 0-0 0-0 0-0 0-1 0-1 0-1	12.1 10.7 8.7 17.5 15.6 15.6 14.5 11.2 25.5 10.0 10.0 4.0 Recv 0 0 0 1 0 0 0 0 0	2 11 0 2 2 2 1 1 0 0 0 0 0 0 0 0 0 0 0 0	s D 2		6af 0 0 0 0 0	
Player S. Crisson P. Widener D. Wright J. Wilkinson M. Leggett J. Wilson J. Arrington B. Futrell C. Potts W. Reynolds D. Unser R. Hawn D. Gelbert SCORING Player W. Reynolds J. Wilkinson M. Leggett D. Burch D. Burch B. Futrell S. Crisson W. Rappold J. Wilson J. Arrington		20 17 15 12 2 9 7 6 6 6 2 2 2 1 1 FG 0-0 0-0 0-0 0-0 0-0	Kick 16-19 0-0 0-0 0-0 0-0 0-0 0-0 0-0 0-0	241 182 183 181 182 181 181 181 181 181 181 181 181	12.1 10.7 8.7 17.5 15.6 18.7 5.0 14.5 11.2 25.5 10.0 4.0 Recv 0 0 0 0 0 0 0 0 0	2 11 0 2 2 2 1 1 0 0 0 0 0 0 0 0-0-(-0-(-0-(-0-(-0-(-0-(ss D 2		6af 0 0 0 0 0 0	
Player S. Crisson P. Widener D. Wright J. Wilkinson M. Leggett J. Wilson J. Arrington B. Futrell C. Potts W. Reynolds D. Unser R. Hawn D. Gelbert SCORING Player W. Reynolds J. Wilkinson M. Leggett D. Burch B. Futrell C. Burch B. Futrell J. Wilson J. Wilson J. Arrington G. Garner		20 17 15 12 12 9 7 6 6 6 2 2 2 2 2 1 1 FG 0-0 0-0 0-0 0-0 0-0 0-0 0-0 0-0 0-0 0-	Kick 16-19 0-0 0-0 0-0 0-0 0-0 0-0 0-0 0-0	241 182 182 181 181 181 181 181 181 181 18	12.1 10.7 8.7 17.5 15.6 15.6 14.5 11.2 25.5 10.0 4.0 Recv 0 0 0 0 0 0 0 0 0 0 0	2 1 0 2 2 2 1 1 0 0 0 0 0 0 0-0-(-0-(-0-(-0-(-0-(-0-(-0	s D 2		6 6 6 6 6 6 6 6 6 6 6 6 6 6 6 6 6 6 6	
Player S. Crisson P. Widener D. Wright J. Wilkinson M. Leggett J. Wilson J. Arrington B. Futrell C. Potts W. Reynolds D. Unser R. Hawn D. Gelbert SCORING Player W. Reynolds J. Wilkinson M. Leggett D. Burch B. Futrell S. Crisson W. Rappold J. Wilson J. Arrington G. Garner C. Potts		20 17 15 12 9 7 6 6 6 6 2 2 2 2 1 1 FG 0-0 0-0 0-0 0-0 0-0 0-0 0-0 0-0 0-0	Kick 16-19 0-0 0-0 0-0 0-0 0-0 0-0 0-0 0-0	241 182 182 187 1887 168 87 67 51 20 20 4 Rush 0-0 0-0 0-0 0-0 0-0 0-1 0-1 0-1 0-0 0-0	12.1 10.7 8.7 17.5 15.6 18.7 5.0 14.5 11.2 25.5 10.0 0 0 0 0 0 0 0 0 0 0 0	2 1 0 2 2 1 0 0 0 0 0 0 0 0 0 0 0 0 0 0	s D ()		0 0 0 0 0 0 0	
Player S. Crisson P. Widener D. Wright J. Wilkinson M. Leggett J. Wilson J. Arrington B. Futrell C. Potts W. Reynolds D. Unser R. Hawn D. Gelbert SCORING Player W. Reynolds J. Wilkinson M. Leggett D. Burch B. Futrell C. Burch B. Futrell J. Wilson J. Wilson J. Arrington G. Garner		20 17 15 12 12 9 7 6 6 6 2 2 2 2 2 1 1 FG 0-0 0-0 0-0 0-0 0-0 0-0 0-0 0-0 0-0 0-	Kick 16-19 0-0 0-0 0-0 0-0 0-0 0-0 0-0 0-0	241 182 131 131 131 131 131 131 131 131 131 131 131 135	12.1 10.7 8.7 17.5 15.6 15.6 14.5 11.2 25.5 10.0 4.0 Recv 0 0 0 0 0 0 0 0 0 0 0	2 1 0 2 2 2 1 1 0 0 0 0 0 0 0-0-(-0-(-0-(-0-(-0-(-0-(-0	s D 2		6 6 6 6 6 6 6 6 6 6 6 6 6 6 6 6 6 6 6	

0-0 0-0 0-0

Yds

0 0.0

1727 36.8 22.0 22

0-0

22

Avg Lg

TB FC i20 50+ Blk

D. Wright

J. Stoltz TEAM

PUNTING Player

R. Clark R. Hawn TEAM

M. Leggett	KICKOFF RET	No.		Yds	A۱	ra	Т	D.	Lo
J. Wilkinson									
J. Arrington 2 40 20.0 0 J. J. Tinnell 1 22 22.0 0 2.1 J. Tinnell 1 22 22.0 0 2.1 W. Rappold 1 15 15.0 0 19. W. Rappold 1 15 15.0 0 19. W. Rappold 1 14 14.0 0 1. D. Unser 1 14 14.0 0 1. D. Unser 1 14 14.0 0 1. J. Wilkinson 22 328 14.9 2 2 W. Rappold 1 6 6.0 0 W. Rappold 1 6 6 6.0 0 W. Waltison 4 105 26.3 1 D. Wright 3 47 15.7 0 W. Wyatt 2 3 1.5 0 W. Wyatt 3 1.5 0 W. Rappold 1 13 13.0 0 1. W. Williams 1 9 9.0 0 W. Rappold 1 0 0.0 0 0 0 0 W. Rappold 1 0 0.0 0 0 0 0 0 0 0 0 0 0 0 0 0 0 0 0		4		72				0	
J. Tinnell	D. Wright	3		61	20	.3		0	-
J. Wilson 1 20 20.0 0 21 W. Rappold 1 15 15.0 0 19 P. Widener 1 14 14.0 0 10 D. Unser 1 14 14.0 0 11 D. Unser 1 14 14.0 0 11 J. Wilkinson 22 328 14.9 2 W. Leggett 7 66 9.4 0 G. Garner 5 28 5.6 0 W. Rappold 1 6 6.0 0 W. Rappold 1 6 6.0 0 0 10 INTERCEPTIONS Player No. Yds Avg TD L. J. Wilkinson 22 328 14.9 2 W. Rappold 1 6 6.0 0 0 10 INTERCEPTIONS Player No. Yds Avg TD L. J. Wilson 4 105 26.3 1 D. Wright 3 47 15.7 0 G. Garner 3 46 15.3 0 R. Wyatt 2 3 1.5 0 P. Bengel 1 13 13.0 0 12 W. Rappold 1 0 0.0 0 12 W. Rappold 1 0 0.0 0 P. Widener 1 0 0.0 0 W. Rappold 1 0 0.0 0 TIELD GOALS Player FGM-A Pct 1-19 20-29 30-39 40-49 50+ Lg Bil W. Reynolds 5-7 .714 TOTAL OFFENSE LEADERS Player G Plays Rush Pass Total Avg/t W. Rappold - 172 657 829 G. Garner 41 549 590 ALL PURPOSE YARDAGE LEADERS Player G Rush Rec PR KOR IR Total Avg/t M. Leggett - 318 187 66 231 0 802 J. Wilkinson - 0 210 328 72 0 610 D. Wright - 251 131 0 61 47 490	J. Arrinaton	2		40	20.	.0		0	_
W. Rappold	J. Tinnell	1		22	22	.0		0	22
P. Widener 1 14 14.0 0 15.0 16.0 17.0 17.0 17.0 17.0 17.0 17.0 17.0 17	J. Wilson	1		20	20.	.0		0	20
D. Unser	W. Rappold	1		15	15.	.0		0	15
PUNT RETURNS Player No. Yds Avg TD L. J. Wilkinson 22 328 14.9 2	P. Widener	1		14	14.	.0		0	14
Player	D. Unser	1		14	14.	.0		0	14
J. Wilkinson 22 328 14.9 2 M. Leggett 7 66 9.4 0 INTERCEPTIONS Player No. Yds Avg TD L. J. Wilson 4 105 26.3 1 D. Wright 3 47 15.7 0 G. Garner 3 46 15.3 0 R. Wyatt 2 3 1.5 0 P. Bengel 1 13 13.0 0 1.1 B. Williams 1 9 9.0 0 0 P. Wildener 1 0 0.0 0 W. Rappold 1 0 0.0 0 W. Rappold 1 0 0.0 0 TIELD GOALS Player FGM-A Pct 1-19 20-29 30-39 40-49 50+ Lg Bil W. Reynolds 5-7 .714 TOTAL OFFENSE LEADERS Player G Plays Rush Pass Total Avg/t W. Rappold 172 657 829 W. Rappold 41 549 590 ALL PURPOSE YARDAGE LEADERS Player G Rush Rec PR KOR IR Total Avg/t M. Leggett - 318 187 66 231 0 802 J. Wilkinson - 0 210 328 72 0 610 D. Wright - 251 131 0 61 47 490	PUNT RETURN	IS							
M. Leggett 7 66 9.4 0 G. Garner 5 28 5.6 0 W. Rappold 1 6 6.0 0 M. Rappold 1 105 26.3 1 1 M. Wilson 4 105 26.3 1 1 M. Wilson 4 105 26.3 1 1 M. Wilson 4 105.3 0 M. Walliams 1 15.3 0 M. Williams 1 1 13 13.0 0 M. Rappold 1 13 13.0 0 M. Rappold 1 0 0.0 0 0 0 M. Rappold 1 0 0 0.0 0 0 M. Rappold 1 0 0 0.0 0 0 0 M. Rappold 1 0 0 0.0 0 0 0 0 0 0 0 0 0 0 0 0 0 0 0	Player	No.		Yds	A۱	rg	T	D D	Lg
G. Garner 5 28 5.6 0 W. Rappold 1 6 6.0 0 INTERCEPTIONS Player No. Yds Avg TD L J. Wilson 4 105 26.3 1 D. Wright 3 47 15.7 0 G. Garner 3 46 15.3 0 F. Wydt 2 3 1.5 0 F. Bengel 1 13 13.0 0 F. Wydt 2 3 1.5 0 F. Wydt 2 0 0 F. Williams 1 9 9.0 0 F. Wildener 1 0 0.0 0 F. Wildener 1 0 0.0 0 F. Wildener 1 0 0.0 0 F. Windener 1 0 0.0 0 F. Wildener 1 0 0									
W. Rappold 1									
No. Yes Avg TD Li								-	-
Player No. Yds Avg TD Li	W. Rappold	1		6	6.	.0		0	6
J. Wilson 4 105 26.3 1 D. Wright 3 47 15.7 0 G. Garner 3 46 15.3 0 R. Wyatt 2 3 1.5 0 P. Bengel 1 13 13.0 0 P. Widener 1 0 0.0 0 W. Rappold 1 0 0.0 0 W. Rappold 1 0 0.0 0 TILL DELA SPIAYER FOR PCT 1-19 20-29 30-39 40-49 50+ Lg BII W. Reynolds 5-7 714	INTERCEPTIO	NS							
D. Wright 3 47 15.7 0 G. Garner 3 46 15.3 0 F. Bengel 1 13 13.0 0 F. Bengel 1 13 13.0 0 F. Williams 1 9 9.0 0 F. W. Rappold 1 0 0.0 0 F. FIELD GOALS F. FORM-A PCt 1-19 20-29 30-39 40-49 50+ Lg Bill F. FORM-A PCt 1-19 20-29 30-39 40-49 50+ Lg Bill F. FORM-A PCt 1-19 20-29 30-39 40-49 50+ Lg Bill F. FORM-A PCt 1-19 20-29 30-39 40-49 50+ Lg Bill F. FORM-A PCt 1-19 20-29 30-39 40-49 50+ Lg Bill F. FORM-A PCt 1-19 20-29 30-39 40-49 50+ Lg Bill F. FORM-A PCt 1-19 20-29 30-39 40-49 50+ Lg Bill F. FORM-A PCT	Player	No.		Yds	A۱	rg		D	Lg
6. Garner 3 46 15.3 0 R. Wyatt 2 3 1.5 0 P. Bengel 1 13 13.0 0 15. K. Williams 1 9 9.0 0 5. P. Widener 1 0 0.0 0 0 W. Rappold 1 0 0.0 0 0 W. Rappold 1 0 0.0 0 0 FIELD GOALS Player FGM-A Pct 1-19 20-29 30-39 40-49 50+ Lg Bil W. Reynolds 5-7 .714 TOTAL OFFENSE LEADERS Player G Plays Rush Pass Total Avg/t W. Rappold 172 657 829 G. Garner 41 549 590 ALL PURPOSE YARDAGE LEADERS Player G Rush Rec PR KOR IR Total Avg/t M. Leggett - 318 187 66 231 0 802 J. Wilkinson - 0 210 328 72 0 610 D. Wright - 251 131 0 61 47 490									-
R. Wyatt 2 3 1.5 0 P. Bengel 1 13 13.0 0 15 P. Bengel 1 13 13.0 0 15 P. Widener 1 9 9.0 0 0 P. Widener 1 0 0.0 0 0 W. Rappold 1 0 0.0 0 0 FIELD GOALS Player FGM-A Pct 1-19 20-29 30-39 40-49 50+ Lg Bil W. Reynolds 5-7 7.714 TOTAL OFFENSE LEADERS Player G Plays Rush Pass Total Avg/t W. Rappold 172 657 829 G. Garner 41 549 590 ALL PURPOSE YARDAGE LEADERS Player G Rush Rec PR KOR IR Total Avg/t M. Leggett - 318 187 66 231 0 802 J. Wilkinson - 0 210 328 72 0 610 D. Wright - 251 131 0 61 47 490					15	.7			-
P. Bengel 1 13 13.0 0 15. K. Williams 1 9 9.0 0 0 9. W. Rappold 1 0 0.0 0 0 9. W. Rappold 1 0 0.0 0 0 9. W. Rappold 1 0 0.0 0 0 9. FIELD GOALS Player FGM-A Pct 1-19 20-29 30-39 40-49 50+ Lg Bil W. Reynolds 5-7 7.14									-
N. Williams									
P. Widener 1 0 0.0 0 0 W. Rappold 1 0 0.0 0.0 0 FIELD GOALS Player FGM-A Pct 1-19 20-29 30-39 40-49 50+ Lg BII W. Reynolds 5-7 .714 TOTAL OFFENSE LEADERS Player G Plays Rush Pass Total Avg/t W. Rappold 172 657 829 G. Garner 41 549 590 ALL PURPOSE YARDAGE LEADERS Player G Rush Rec PR KOR IR Total Avg/t M. Leggett - 318 187 66 231 0 802 J. Wilkinson - 0 210 328 72 0 610 D. Wright - 251 131 0 61 47 490									13
W. Rappoid 1									9
FIELD GOALS Piayer FGM-A Pct 1-19 20-29 30-39 40-49 50+ Lg Bill								-	-
Player FGM-A Pct 1-19 20-29 30-39 40-49 50+ Lg BII W. Reynolds 5-7 .714 -	W. Rappold	1		0	0.	.0		0	
W. Reynolds 5-7 7.14									
TOTAL OFFENSE LEADERS				1-19 20	1-29 30		-49	50+	Lg Bli
Player G Plays Rush Pass Total Avg/t W. Rappold - - 172 657 829 - G. Garner - - 41 549 590 - ALL PURPOSE YARDAGE LEADERS Player G Rush Rec PR KOR IR Total Avg/t M. Leggett - 318 187 66 231 0 802 - J. Wilkinson - 0 210 328 72 0 610 - D. Wright - 251 131 0 61 47 490 -	W. Reynolds	5-7	.714		-	-	-	-	
W. Rappold									
G. Garner – – 41 549 590 —— ALL PURPOSE YARDAGE LEADERS Player 6 Rush Rec PR KOR IR Total Avg/r M. Leggett – 318 187 66 231 0 802 —— J. Wilkinson – 0 210 328 72 0 610 —— D. Wright – 251 131 0 61 47 490 ——		G	Plays	s R					Avg/G
ALL PURPOSE YARDAGE LEADERS Player G Rush Rec PR KOR IR Total Avg/K M. Leggett - 318 187 66 231 0 802 - J. Wilkinson - 0 210 328 72 0 610 - D. Wright - 251 131 0 61 47 490 -				-					
Player G Rush Rec PR KOR IR Total Avg/t M. Leggett - 318 187 66 231 0 802 - J. Wilkinson - 0 210 328 72 0 610 - D. Wright - 251 131 0 61 47 490 -					41	549		590	
M. Leggett - 318 187 66 231 0 802 - J. Wilkinson - 0 210 328 72 0 610 - D. Wright - 251 131 0 61 47 490 -					PR	KOR	IR	Total	Ava/G
J. Wilkinson – 0 210 328 72 0 610 - D. Wright – 251 131 0 61 47 490 -		-			66	231	0		-
		-	0	210	328	72	0	610	-
TACKLE LEADEDS	D. Wright	-	251	131	0	61	47	490	-
IACRLE LEADERS									

FUMBLE	RECO	VERIES
-		

N² Norfolk, Va.

Overall Record: 8-2 ACC: 6-0 (1st) Final National Ranking: 14th (UPI)

Atlantic Coast Conference Champions

Head Coach: Bill Murray

Assistant Coaches: Ace Parker (OB), Herschel Caldwell (DE), Carmen Falcone (DB), Marty Pierson (OE), Doug Knotts (DL), Ted Youngling (OL), Bob Cox (Freshman)

Starting Lineup: LE Pete Widener, LT Art Gregory, LG Johnny Markas, C Paul Bengel, RG Jean Berry, RT Dick Havens, RE Charles Potts, OB Walt Rappold, LHB Billy Futrell, RHB Mark Leggett, FB Bobby Weidman Captain: Johnny Markas | Team MVP: Jean Berry

All-ACC: Paul Bengel², Jean Berry¹, Mike Curtis¹, Art Gregory¹, Mark Leggett², Pete Widener²

All-America: Jean Berry¹, Mike Curtis^{IM}, Billy Futrell^{IM}, Art Gregory², Johnny Markas^{IM} | Academic All-America: – Miscellaneous Awards: ACC Coach of the Year (Bill Murray), ACC Jacobs Blocking Trophy (Art Gregory)

S 22	Southern California (8/-)	Α	L	7-14	26,400	SOCAL QB Beathard 9-13, 90 yards & 1 TD; Garner 8-13, 107 yards & 1 TD; SOCAL defense 5 INTs; Total offense: Duke 238, SOCAL 307
S 29	South Carolina	Н	W	21-8	24,500	Curtis 18-72 rushing & 1 TD; Futrell 1 TD rush; SCAR QB Reeves 14-25, 131 yards + 13-50 rushing; Total offense: Duke 359, SCAR 283
0 6	Florida	N^1	W	28-21	30,000	Curtis GW 1-yard TD rush (11:19; 4th); Garner 12-16, 114 yards & 1 TD; FLA RB Dupree 11-104 rushing & 1 TD; Total offense: Duke 399, FLA 353
0 13	California	Н	W	21-7	31,000	Curtis 6-28 rushing & 2 TDs; Leggett 11-66 rushing & 1 TD; CAL QB Balliett 15-26, 203 yards & 1 TD; Total offense: Duke 283, CAL 215
0 20	Clemson	Α	W	16-0	38,000	Rappold 4-5, 53 yards + 3-3 rushing & 1 TD; Curtis 12-25 rushing & 1 TD; Leggett 15-73 rushing + 2-32 receiving; Duke defense 5 TOs
0 27	N.C. State	Н	W	21-14	23,000	Crisson GW 15-yard TD pass from Rappold (1:20; 4th); Curtis 11-63 rushing & 1 TD; Wilkinson 9-65 rushing; Total offense: Duke 327, NCS 166
N 3	Georgia Tech	Н	L	9-20	44,000	GT OB Lothridge 17-53 rushing & 1 TD, 12-16, 125 yards,1-27 punting, 2 FGs (26 & 25) + 2 PAT kick; Rappold 8-17, 138 yards
N 10	Maryland	Н	W	10-7	26,000	Curtis 6-25 rushing & 1 TD; Wilkinson 10-46 rushing + 1-17 receiving; Total offense: Duke 232, MD 239; Duke defense 2 INTs & 2 FRs
N 17	Wake Forest	Α	W	50-0	12,000	Futrell 9-123 rushing & 3 TDs (10, 6 & 23); Reynolds 16-yard INT return for TD; Baird 52-yard INT return for TD; Halftime: Duke, 24-0
N 24	North Carolina	Α	W	16-14	40,000	Reynolds GW 20-yard FG (0:46; 4th); Crisson INT of QB Edge ends UNC final drive (0:25; 4th); Futrell 16-88 rushing
N¹ Ja	acksonville, Fla.					

1st

2nd

3rd

4th

OT Total

ist Liiu	314 TIII	OI IUI
Duke – –		- 199
Opponents – –		- 105
TEAM STATISTICS	Duke	Opponents
SCORING Delete Res Come	199	105
Points Per Game	19.9	10.5
FIRST DOWNS	160	145
Rushing	115	66 74
Passing	57	
Penalty RUSHING YARDAGE	8 1,808	1,240
		1,240
Yards gained rushing Yards lost rushing	1,989 181	228
Rushing Attempts	461	435
Average Per Rush	3.9	2.9
Average Per Game	180.8	124.0
TDs Rushing	20	124.0
PASSING YARDAGE	1,221	1,407
Comp-Att-Int	110-201-14	115-209-15
Average Per Pass	6.1	6.7
Average Per Catch	11.3	12.2
Average Per Game	122.1	140.7
TDs Passing	4	170.1
TOTAL OFFENSE	3,029	2,647
Total Plays	662	644
Average Per Play	4.6	4.1
Average Per Game	302.9	264.7
KICK RETURNS: #-Yards	25-520	36-810
PUNT RETURNS: #-Yards	33-284	6-26
INT RETURNS: #-Yards	15-252	14-134
KICK RETURN AVERAGE	20.8	22.5
PUNT RETURN AVERAGE	8.6	4.3
INT RETURN AVERAGE	16.8	9.6
FUMBLES-LOST	21-11	17-10
PENALTIES-Yards	41-307	45-425
Average Per Game	30.7	42.5
PUNTS-Yards	43-1,528	56-2,063
Average Per Punt	35.5	35.9
Net punt average	-	-
KICKOFFS-Yards	-	-
Average Per Kick	-	-
Net kick average	-	-
TIME OF POSSESSION/Game		
3RD-DOWN Conversions	_	
3rd-Down Pct	_	
4TH-DOWN Conversions	_	
4th-Down Pct	_	
SACKS BY-Yards	_	
		14
TOUCHDOWNS SCORED	26	
	26 7-11	
TOUCHDOWNS SCORED		
TOUCHDOWNS SCORED FIELD GOALS-ATTEMPTS ON-SIDE KICKS RED-ZONE SCORES		
TOUCHDOWNS SCORED FIELD GOALS-ATTEMPTS ON-SIDE KICKS		2-6 - - - (14-14) 100%

RUSHING	G	Att	Gain	Loss	Net	Avg	TD			Ic
Player M. Leggett	-	114	487	9	478	4.2	4	Ly	. A	vg/G
B. Futrell		60	398	11	387	6.5	6		_	_
M. Curtis		100	377	9	368	3.7	8	_		_
J. Wilkinson		54	284	5	279	5.2	0		_	_
W. Baird		14	84	2	82	5.9	0			_
W. Rappold		36	103	39	64	1.8	1	_	_	_
B. Weidman		15	45	4	41	2.8	0	_	_	_
R. Harris		5	34	0	34	6.8	0	_		_
B. Ramsey		8	26	0	26	3.3	0	_		_
W. Reynolds	_	8	24	0	24	3.0	0		_	-
R. Hawn		7	20	0	20	2.9	0	_		_
D. Bridges	_	3	9	0	9	3.0	0	_		_
J. Stoltz	_	1	4	0	4	4.0	0	4	ļ	_
D. Uible	-	3	5	3	2	0.7	0			-
G. Garner		32	89	89	0	0.0	1	_		_
PASSING										
Player	G	Effi	С	C-A-I	Pct		TD	Lg	A	vg/G
W. Rappold				57-113-11	.504			_	_	_
G. Garner				42-65-2	.645			_		_
J. Wilkinson				6-7-0 2-6-0	.857	69		_	_	
M. Leggett B. Futrell				2-6-0	.667	1				_
								_		_
J. Stoltz				1-2-0	.500		-	_		_
R. Hawn			_	0-1-0	.000	(_		-
W. Reynolds D. Uible			_	0-1-0 0-2-1	.000		_			
D. OIDIE										
				0 2 1	.000		, ,			
	G	No.	,	Yds	Avq	TD		Lq	A	vq/G
RECEIVING Player S. Crisson	G -	No. 30						Lg_	A	vg/G
Player				Yds	Avg	TD			A	vg/G
Player S. Crisson		30		Yds 307	Avg 10.2	TD			A	
Player S. Crisson P. Widener	=	30 19		Yds 307 244	Avg 10.2 12.8	TD 1 2		=	A	
Player S. Crisson P. Widener M. Leggett	=	30 19 18		Yds 307 244 199	Avg 10.2 12.8 11.1	TD 1 2 0		=	A	
Player S. Crisson P. Widener M. Leggett B. Futrell	=	30 19 18 7		Yds 307 244 199	Avg 10.2 12.8 11.1 14.6	1 2 0		=	A	
Player S. Crisson P. Widener M. Leggett B. Futrell M. Curtis	=	30 19 18 7 7		Yds 307 244 199 102 57	Avg 10.2 12.8 11.1 14.6 8.1	1 2 0 0		=	A	vg/G
Player S. Crisson P. Widener M. Leggett B. Futrell M. Curtis R. Hawn	- - - -	30 19 18 7 7 6		Yds 307 244 199 102 57 96	Avg 10.2 12.8 11.1 14.6 8.1 16.0	1 2 0 0		- - - - - -	A	-
Player S. Crisson P. Widener M. Leggett B. Futrell M. Curtis R. Hawn J. Wilkinson	- - - -	30 19 18 7 7 6		Yds 307 244 199 102 57 96 65	Avg 10.2 12.8 11.1 14.6 8.1 16.0 10.8	1 2 0 0 0 0 0 1		- - - - - -	A	-
Player S. Crisson P. Widener M. Leggett B. Futrell M. Curtis R. Hawn J. Wilkinson E. Chesnutt	- - - -	30 19 18 7 7 6 6		Yds 307 244 199 102 57 96 65 33	Avg 10.2 12.8 11.1 14.6 8.1 16.0 10.8 6.6	1 2 0 0 0 0		- - - - - -	A	- - - - - - - -
Player S. Crisson P. Widener M. Leggett B. Futrell M. Curtis R. Hawn J. Wilkinson E. Chesnutt C. Potts	- - - - - - -	30 19 18 7 7 6 6 6 5		Yds 307 244 199 102 57 96 65 33 62	Avg 10.2 12.8 11.1 14.6 8.1 16.0 10.8 6.6 15.5	1 2 0 0 0 0 1 0		- - - - - - - - - - - - - - - -	A	-
Player S. Crisson P. Widener M. Leggett B. Futrell M. Curtis R. Hawn J. Wilkinson E. Chesnutt C. Potts M. Burdette	- - - - - - -	30 19 18 7 7 6 6 5 4 2		Yds 307 244 199 102 57 96 65 33 62 25	Avg 10.2 12.8 11.1 14.6 8.1 16.0 10.8 6.6 15.5 12.5	1 2 0 0 0 0 0 1 0 0 0 0 0 0 0 0 0 0 0 0		- - - - - - - - - -	A	- - - - - - -
Player S. Crisson P. Widener M. Leggett B. Futrell M. Curtis R. Hawn J. Wilkinson E. Chesnutt C. Potts M. Burdette W. Reynolds	- - - - - - - -	30 19 18 7 7 6 6 6 5 4 2		Yds 307 244 199 102 57 96 65 33 62 25 20	Avg 10.2 12.8 11.1 14.6 8.1 16.0 10.8 6.6 15.5 12.5	1 2 0 0 0 0 0 0 0 0 0 0 0 0 0 0 0 0 0 0		- - - - - - - - - - - - - - - - - - -	A	- - - - - - - -
Player S. Crisson P. Widener M. Leggett B. Futrell M. Curtis R. Hawn J. Wilkinson E. Chesnutt C. Potts M. Burdette W. Reynolds J. Scott	- - - - - - - -	30 19 18 7 7 6 6 5 4 2 2		Yds 307 244 199 102 57 96 65 33 62 25 20	Avg 10.2 12.8 11.1 14.6 8.1 16.0 10.8 6.6 15.5 12.5 10.0 6.0	1 2 0 0 0 0 0 0 0 0 0 0 0 0 0 0 0 0 0 0		- - - - - - - - - - - - - - - - - - -	A	- - - - - - - -
Player S. Crisson P. Widener M. Leggett B. Futrell M. Curtis R. Hawn J. Wilkinson E. Chesnutt C. Potts M. Burdette W. Reynolds J. Scott R. Beasley	- - - - - - - - - - -	30 19 18 7 7 6 6 5 4 2 2 2		Yds 307 244 199 102 57 96 65 33 62 25 20 12	Avg 10.2 12.8 11.1 14.6 8.1 16.0 10.8 6.6 15.5 12.5 10.0 6.0 10.0	1 2 0 0 0 0 0 0 0 0 0 0 0 0 0 0 0 0 0 0		- - - - - - - - - - 10	A	- - - - - - - - -
Player S. Crisson P. Widener M. Leggett B. Futrell M. Curtis R. Hawn J. Wilkinson E. Chesnutt C. Potts M. Burdette W. Reynolds J. Scott R. Beasley B. Weidman B. Ramsey SCORING		30 19 18 7 7 6 6 5 4 2 2 2 2 1 1		Yds 307 244 199 102 57 96 65 33 62 25 20 12 10	Avg 10.2 12.8 11.1 14.6 8.1 16.0 10.8 6.6 15.5 12.5 10.0 6.0 10.0 10.0	TD 1 2 0 0 0 0 0 0 0 0 0 0 0 0 0 0 0 0 0 0		- - - - - - - - - - 10 1		- - - - - - - - - - - - - - - - - - -
Player S. Crisson P. Widener M. Leggett B. Futrell M. Curtis R. Hawn J. Wilkinson E. Chesnutt C. Potts M. Burdette W. Reynolds J. Scott R. Beasley B. Weidman B. Ramsey SCORING Player	- - - - - - - - - - - - - - - - - - -	30 19 18 7 7 6 6 6 5 4 2 2 2 1 1	Kick	Yds 307 244 199 102 57 96 65 33 62 25 20 12 10 1	Avg 10.2 12.8 11.1 14.6 8.1 16.0 10.8 6.6 15.5 12.5 10.0 6.0 10.0 10.0 10.0	10 0 0 0 0 0 0 0 0 0 0 0 0 0 0 0 0 0 0	; D	- - - - - - - - - - 10 1	A	
Player S. Crisson P. Widener M. Leggett B. Futrell M. Curtis R. Hawn J. Wilkinson E. Chesnutt C. Potts M. Burdette W. Reynolds J. Scott R. Beasley B. Weidman B. Ramsey SCORING Player M. Curtis	- - - - - - - - - - - - - - - - - - -	30 19 18 7 7 6 6 6 6 5 5 4 4 2 2 2 2 2 1 1 1 1	Kick 0-0	Yds 307 244 199 102 57 96 65 33 62 25 20 12 10 1 -2	Avg 10.2 12.8 11.1 14.6 8.1 16.0 10.8 6.6 15.5 12.5 10.0 6.0 10.0 1.0 -2.0	10 0 0 0 0 0 0 0 0 0 0 0 0 0 0 0 0 0 0	s D	- - - - - - - - - - 10 1		
Player S. Crisson P. Widener M. Leggett B. Futrell M. Curtis R. Hawn J. Wilkinson E. Chesnutt C. Potts M. Burdette W. Reynolds J. Scott R. Beasley B. Weidman B. Ramsey SCORING Player M. Curtis W. Reynolds W. Reynolds		300 199 188 77 77 76 66 66 55 22 22 11 11 1 FG 0-0 7-11	Kick 0-0 18-23	Yds 307 244 199 102 57 96 65 33 62 25 20 12 10 1 -2 Rush 0-0	Avg 10.2 12.8 11.1 14.6 8.1 16.0 10.8 6.6 15.5 12.5 10.0 6.0 10.0 1.0 -2.0	10 0 0 0 0 0 0 0 0 0 0 0 0 0 0 0 0 0 0	s D	- - - - - - - - - - 10 1		
Player S. Crisson P. Widener M. Leggett B. Futrell M. Curtis R. Hawn J. Wilkinson E. Chesnutt C. Potts M. Burdette W. Reynolds J. Scott R. Beasley B. Weidman B. Ramsey SCORING Player M. Curtis W. Reynolds B. Futrell		30 19 18 7 7 7 6 6 6 5 5 4 4 2 2 2 2 1 1 1 1 1 F 6 6 0 0 0 0 0 0 0 0 0 0 0 0 0 0 0 0 0	Kick 0-0 18-23 0-0	Yds 3007 244 1999 102 57 96 65 33 62 25 20 12 10 1 -2 Rush 0-0 0-0 0-0	Avg 10.2 12.8 11.1 14.6 8.1 10.8 6.6 15.5 12.5 10.0 6.0 10.0 1.0 -2.0	TD 1 2 0 0 0 0 0 0 0 0 0 0 0 0 0 0 0 0 0 0	s D		Saf -	
Player S. Crisson P. Widener M. Leggett B. Futrell M. Curtis R. Hawn J. Wilkinson E. Chesnutt C. Potts M. Burdette W. Reynolds J. Scott R. Beasley B. Weidman B. Ramsey SCORING Player M. Curtis W. Reynolds J. Scott R. Bessley B. Weidman B. Ramsey		30 19 18 7 7 6 6 5 5 5 4 4 2 2 2 2 2 1 1 1 1 1 5 7 7 7 7 7 7 7 7 7 7 7 7 7 7	Kicke 0-0 18-23 0-0 0-0	Yds 307 244 199 102 57 96 65 33 33 62 25 20 12 10 1 -2 Rush 0-0 0-0 0-0 0-0	Avg 10.2 12.8 11.1 14.6 8.1 16.0 10.8 6.6 15.5 12.5 10.0 10.	10 1 2 2 0 0 0 0 0 0 0 0 0 0 0 0 0 0 0 0	s D	- - - - - - - - - - 10 1		
Player S. Crisson P. Widener M. Leggett B. Futrell M. Curtis R. Hawn J. Wilkinson E. Chesnutt C. Potts M. Burdette W. Reynolds J. Scott R. Beasley B. Weidman B. Ramsey SCORING Player W. Curtis W. Reynolds B. Futrell M. Curtis W. Reynolds P. Widener		30 19 18 7 7 6 6 5 5 4 4 2 2 2 2 2 1 1 1 1 1 0 0 0 0 0 0 0 0 0 0	Kick 0-0 18-23 0-0 0-0	Yds	Avg 10.2 12.8 11.1 14.6 8.1 16.0 10.8 15.5 12.5 10.0 6.0 10.0 1.0 -2.0 Rcv 1 0 0 0	10 1 2 2 0 0 0 0 0 0 0 0 0 0 0 0 0 0 0 0	s D)))))))		Saf -	
Player S. Crisson P. Widener M. Leggett B. Futrell M. Curtis R. Hawn J. Wilkinson E. Chesnutt C. Potts M. Burdette W. Reynolds J. Scott R. Beasley B. Weidman B. Ramsey SCORING Player M. Curtis M. Leggett M. Leggett M. Leggett M. Leggett M. Leggett P. Widener S. Crisson		30 19 18 7 7 6 6 6 5 5 4 4 2 2 2 2 2 1 1 1 1 0-0 0 0-0 0-0 0-0 0-0 0-0 0-0 0	Kick 0-0 18-23 0-0 0-0 0-0	Wide	Avg 10.2 12.8 11.1 14.6 8.1 16.0 10.8 6.6 15.5 12.5 10.0 10.0 1.0 -2.0 Rcv 0 0 0	TD 1 1 2 0 0 0 0 0 1 1 0 0 0 0 0 0 0 0 0 0	5 D		Saf	
Player S. Crisson P. Widener M. Leggett B. Futrell M. Curtis R. Hawn J. Wilkinson E. Chesnutt C. Potts W. Reynolds J. Scott R. Beasley B. Weidman B. Ramsey SCORING Player M. Curtis W. Reynolds B. Futrell M. Leggett P. Widener S. Crisson W. Baird		30 19 18 7 7 7 6 6 6 6 5 5 4 4 2 2 2 2 2 2 1 1 1 1 0 0 0 0 0 0 0 0 0 0	Kick 0-0-18-23 0-00 0-0-0-0-0-0-0-0-0-0-0-0-0-0-0-0-0	Yds 307 244 307 249 307 249 307 249 307 249 307 307 308	Avg 10.2 12.8 11.1 14.6 8.1 16.0 10.8 6.6 15.5 12.5 10.0 6.0 10.0 -2.0 Rcv 1 0 0 0 0 0	TD 1 1 2 0 0 0 0 0 0 0 0 0 0 0 0 0 0 0 0 0	s D		Saf -	Pts 50 45 24 6
Player S. Crisson P. Widener M. Leggett B. Futrell M. Curtis R. Hawn J. Wilkinson E. Chesnutt C. Potts M. Burdette W. Reynolds J. Scott R. Beasley B. Weidman B. Ramsey SCORING Player W. Curtis W. Reynolds B. Futrell M. Curtis W. Reynolds P. Widener		30 19 18 7 7 6 6 6 5 5 4 4 2 2 2 2 2 1 1 1 1 0-0 0 0-0 0-0 0-0 0-0 0-0 0-0 0	Kick 0-0 18-23 0-0 0-0 0-0	Yds 307 244 199 102 57 96 65 33 62 25 12 10 1 -2 10 -2 10 -2 10 -0 0 0 0 0 0 0 0 0	Avg 10.2 12.8 11.1 14.6 8.1 16.0 10.8 6.6 15.5 12.5 10.0 10.0 1.0 -2.0 Rcv 0 0 0	TD 1 1 2 0 0 0 0 0 1 1 0 0 0 0 0 0 0 0 0 0	S D		Saf	

PUNTING Player	No.	Yds	Ava	Lg	TB	FC i	20 50	+	Blk
R. Hawn	42	1.498	35.6		-	-	_	_	0
J. Scott	1	30	30.0	30	_	_	_	_	0
<u> </u>		30	30.0	- 50					
KICKOFF RET Plaver	URNS No.		Yds		va	,	ΓD		Lg
J. Wilkinson	10		219		1.9		0		Ly
M. Curtis	6		133		2.2		0		-
M. Leggett	6		110		3.4		0		÷
B. Futrell	3		58		9.3		0		_
b. rutren	3		20	- 1	9.3		U		-
PUNT RETUR	NS								
Player	No.		Yds	A	vg	1	ΓD		Lg
J. Wilkinson	28		259		9.3		0		
M. Leggett	2		2		1.0		0		-
D. Havens	1		9		9.0		0		9
W. Reynolds	1		8		3.0		0		8
W. Baird	1		6		5.0		0		6
INTERCEPTIO									
Player	No.		Yds		vg	1	ΓD		Lg
P. Bengel	3		73		4.3		0		-
M. Curtis	3		41		3.7		0		-
W. Baird	2		56		3.0		1		_
J. Wilkinson	2		18	-	9.0		0		-
R. Hawn	1		18		3.0		0		18
W. Rappold	1		18		3.0		0		18
W. Reynolds	1		16		5.0		1		16
M. Leggett	1		2		2.0		0		2
S. Crisson	1		0	- (0.0		0		-
FIELD GOALS									
	FGM-A	Pct	1-19 2	0-29 3	0-39 40)-49	50÷	Lg	Blk
W. Reynolds	7-11	.636	-	_		-	-	-	-
TOTAL OFFEN	CE LEAD	EDC							
Plaver	G LEAD	Play	rs F	Rush	Pass		Total	Av	a/G
W. Rappold	-		_	64	696		760		_
M. Leggett	-		-	478	28		506		-
ALL PURPOSI Plaver	E YARDA(G	GE LEA Rush	DERS Rec	PR	KOR	IR	Total	Δv	a/G
J. Wilkinson		279	65	259	219	18	840	ΑV	9/0
M. Leggett		478	199	259	110	2	791		-
M. Curtis		368	57	0	133	41	599		÷
m. cui lis		300	31	- 0	133	41	ללכ		_
TACKLE LEAD	ERS								
IACKLE LEAD					TFL/Yo				

Overall Record: 5-4-1 ACC: 5-2 (3rd)

Head Coach: Bill Murray

Assistant Coaches: Ace Parker (0B), Herschel Caldwell (DE), Carmen Falcone (DB), Marty Pierson (DE), Doug Knotts (DL), Ted Youngling (DL), Bob Cox (Freshman)

Starting Lineup: LE Stan Crisson, LT Daniel Lonon, LG Fred Cromartie, C Robert Davis, RG Robert Johnson, RT Chuck Walker, RE Marvin Burdette, QB Scotty Glacken, LHB Billy Futrell, RHB Jay Wilkinson, FB Richard

Kraft; SPECIAL TEAMS: K Mike Curtis, P Rodney Stewart

Captain: Chuck Walker | Team MVP: Jay Wilkinson

2nd

3rd

4th

OT_ Total

All-ACC: Stan Crisson¹, Scotty Glacken², Chuck Walker¹, Jay Wilkinson¹

All-America: Stan Crisson™, Scotty Glacken™, Jay Wilkinson¹ | Academic All-America: —
Miscellaneous Awards: ACC Player of the Year (Jay Wilkinson), ACC Jacobs Blocking Trophy (Chuck Walker)

S 21	South Carolina	Н	W	22-14	25,000	Curtis 12-36 rushing & 2 TDs + 30-yard FG; SCAR QB Reeves 182 total yards; TOs: Duke O, SCAR 5; Total offense: Duke 273, SCAR 269
S 28	Virginia	Α	W	30-8	17,000	Wilkinson 8-90 rushing & 1 TD (64); Glacken 5-10, 79 yards & 1 TD + 4-(-8) rushing & 1 TD; Total offense: Duke 352, UVA 209
0 5	Maryland	N^1	W	30-12	20,000	Crisson GW 60-yard TD pass from Glacken (9:03; 4th); Gutekunst 76-yard PR for TD; Wilkinson 12-63 rushing & 1 TD
0 12	California	Α	T	22-22	36,000	Curtis 38-yard FGA wide & short (0:00; 4th); Wilkinson 15-76 rushing + 4-93 receiving & 2 TDs (13 & 47); Glacken 17-32, 196 yards & 1 TD
0 19	Clemson	Н	W	35-30	28,000	Glacken 8-12, 134 yards & 4 TDs; Wilkinson 14-115 rushing & 1 TD (67); Crisson 6-95 receiving & 3 TDs; Total offense: Duke 332, CLEM 432
0 26	N.C. State	Α	L	7-21	21,500	NCS OB Rossi 2-13, 63 yards & 1 TD + 13-91 rushing; Glacken 13-34, 121 yards & 1 TD (37); Total offense: Duke 215, NCS 307
N 2	Georgia Tech	Α	L	6-30	52,266	GT QB Lothridge 9-17, 159 yards & 2 TDs, 7-52 rushing + 3 FGs (31, 38 & 33); Total offense: Duke 301, GT 381; Halftime: GT, 13-6
N 9	Wake Forest	Н	W	39-7	18,000	Wilkinson 17-74 rushing & 1 TD, 1-9 receiving & 1 TD + 3-92 PR & 1 TD; Duke defense 6 INTs; Total offense: Duke 348, WF 238
N 16	Navy (-/2)	Н	L	25-38	41,000	NAVY OB Staubach 7-14, 122 yards + 12-72 rushing & 1 TD; NAVY HB Sai 13-141 rushing & 2 TDs (1 & 93); Wilkinson 13-70 rushing & 1 TD
N 28	North Carolina	Н	L	14-16	47,500	UNC QB Edge 14-32, 230 yards; UNC RB Willard 186 all-purpose yards; Glacken 265 total yards (217 pass); Wilkinson 12-63 rushing & 1 TD
AII D	!					

N ¹	R	ich	m	Λn	Н	Va.

13t Liiu	Jiu Tili	OI IUI
Duke		- 230
Opponents – –		- 198
TEAM STATISTICS	Duke	Opponents
SCORING	230	198
Points Per Game	23.0	19.8
FIRST DOWNS	174	151
Rushing	94	82
Passing	67	66
Penalty	13	3
RUSHING YARDAGE	1,749	1,570
Yards gained rushing	1,924	1,828
Yards lost rushing	175	258
Rushing Attempts	454	403
Average Per Rush	3.9	3.9
Average Per Game	174.9	157.0
TDs Rushing	17	
PASSING YARDAGE	1,416	1,646
Comp-Att-Int	120-238-11	97-233-17
Average Per Pass	5.9	7.1
Average Per Catch	11.8	16.9
Average Per Game	141.6	164.6
TDs Passing	13	9
TOTAL OFFENSE	3,165	3,216
Total Plays	692	636
Average Per Play	4.6	5.1
Average Per Game	316.5	321.6
KICK RETURNS: #-Yards	41-797	42-945
PUNT RETURNS: #-Yards	23-308	14-225
INT RETURNS: #-Yards	17-210	11-170
KICK RETURN AVERAGE	19.4	22.4
PUNT RETURN AVERAGE	13.3	16.0
INT RETURN AVERAGE	12.4	15.5
FUMBLES-LOST	21-13	24-15
PENALTIES-Yards	40-376	55-554
Average Per Game	37.6	55.4
PUNTS-Yards	53-1,771	50-1,649
Average Per Punt	33.4	32.9
Net punt average		
KICKOFFS-Yards		
Average Per Kick		
Net kick average	_	
TIME OF POSSESSION/Game	_	
3RD-DOWN Conversions		
3rd-Down Pct		
4TH-DOWN Conversions	_	_
4th-Down Pct		
SACKS BY-Yards		
TOUCHDOWNS SCORED	33	26
FIELD GOALS-ATTEMPTS	2-8	6-9
ON-SIDE KICKS	_	
RED-ZONE SCORES	_	
RED-ZONE TOUCHDOWNS	-	-
PAT-ATTEMPTS	(20-33) 60%	(21-26) 81%

RUSHING									
Player	G	Att	Gain	Loss	Net	Avg 1	ΓD	Lg	Avg/G
J. Wilkinson	-	117	649	18	631	5.4	6	_	_
B. Futrell	_	54	222	2	220	4.1	1	-	_
B. Bracy		26	174	0	174	6.7	1	_	_
M. Curtis		57	170	1	169	3.0	3	_	
R. Kraft		36	151	9	142	3.9	1	_	
W. Baird	_	26	111	1	110	4.2	0	_	
							3	-	
S. Glacken		63	210	125	85	1.3		-	
A. Bell		22	81	0	81	3.7	0		
J. Gutekunst		19	66	0	66	3.5	0	_	_
A. Lucas		7	24	0	24	3.4	1		_
J. Carlo	-	9	23	0	23	2.6	0	-	-
R. Dean	-	3	17	0	17	5.7	0	-	-
D. Uible	-	11	20	16	4	0.4	0	-	-
J. Luciano	-	1	4	0	4	4.0	1	4	-
J. Stoltz	-	3	2	3	-1	-0.3	0	-	-
PASSING Player	G	Effic		C-A-I					Avg/G
S. Glacken	-	_	10)1-202-8	.502	1,265	12	-	_
D. Uible	-	_		13-22-1	.591	134	0	-	-
B. Futrell	-	-		2-2-0	1.000	62	- 1	-	-
J. Wilkinson	-	-		1-4-1	.250	19	0	19	-
J. Stoltz	-	-		3-9-1	.333	36	0	-	-
A. Lucas	_	_		0-1-0	.000	0	0	-	-
RECEIVING									
Player	G	No.	١	/ds	Avg	TD	L	.g	Avg/G
S. Crisson	-	48	5	559	11.6	7		-	-
C. Drulis	-	17	2	232	13.7	0		-	-
J. Wilkinson	-	14	2	256	18.3	5		-	-
J. Scott	-	12		112	9.3	0		-	-
B. Futrell	-	7	1	150	21.4	1		-	-
M. Burdette	_	7		100	14.3	0		_	_
A. Lucas		2		18	9.0	0		_	_
W. Baird		2		14	7.0	0		_	_
J. Gutekunst		2		11	5.5	0			_
M. Curtis		2		-9	-4.5	0		_	_
R. Dean		1		33	33.0	0	-	33	
S. Holloway		1		12	12.0	0		12	
R. Beasley		1		6	6.0	0		6	
B. Bracy		1		6	6.0	0		6	
A. Matuza	_	1		6		0		6	
A. Bell		1		5	5.0	0		5	
J. Huneycutt	_	1		5	5.0	0		5	
SCORING									
Player	TD	FG	Kick	Rush	Rcv	Pass	D	cp S	af Pts
J. Wilkinson	12	0-0	0-0	0-0	0	0-0		_	0 72
S. Crisson	8	0-0	0-0	0-0	0	0-0		_	0 48
M. Curtis	3	2-6	11-16	1-1	0	1-3		_	0 35
S. Glacken	3	0-0	0-0	0-0	0	0-0			0 20
B. Futrell	2	0-0	0-0	0-0	0	0-0			0 12
B. Bracy	1	0-0	0-0	0-0	0	0-0			0 6
J. Gutekunst	1	0-0	0-0	0-0	0	0-0		_	0 6
R. Kraft	1	0-0	0-0	0-0	0	0-0		_	0 6
K. KIdIL	1	0-0	0-0	0-0	U	0-0		•	0 0

> 0-0 0-0

0-0 0-0

0-0

CAUSED FUMBLES

FUMBLE RECOVERIES

0-0 0-0 0-0

0-0 0-1 0-0 4-7

0 0-0 0-0 0-0

0 0-0

A. Lucas

J. Luciano A. Bell

S. Holloway R. Beasley

TEAM

PUNTING Player	No.	Yds	Avg	Lg	TR	FC	120 5	50+ Blk
R. Stewart	53	1,771	33.4		-	-	-	- C
N. Stewart	33	1,111	33.4					
KICKOFF RETU	JRNS							
Player	No.		Yds	A	vg		TD	Lg
J. Wilkinson	9		260	28	.8		0	
B. Futrell	5		130	26			0	-
J. Scott	5		101	20			0	-
M. Burdette	5		48		.6		0	
J. Gutekunst	4		87		1.7		0	
R. Kraft	4		41	10			0	
B. Bracy	3		68	22			0	
A. Bell	2		12		.0		0	
M. Curtis	1		20	20			0	20
W. Baird			15	15			0	15
C. Drulis	1		10		.0		0	10
S. Crisson	1		5	5	.0		0	5
PUNT RETURN	IS							
Player	No.		Yds	A	vg		TD	Lg
J. Wilkinson	15		174	11	.6		1	
J. Gutekunst	7		130	18	.6		1	-
W. Thomas	1		4		.0		0	4
INTERCEPTION	uc .							
Player	No.		Yds	Α.	va		TD	1.0
S. Crisson	3		44	14			1	Lg
R. Davis	2		21	10			0	
R. Jamieson	2		15		.5 '.5		0	
W. Baird	1		40	40			0	40
M. Caldwell	1		34	34			0	34
J. Huneycutt	1		23	23			0	23
M. Burdette	1		13	13			0	13
A. Lucas	1		12	12			0	12
R. Beasley	1		5		.0		0	5
J. McNabb	1		2		.0		0	2
W. Grant	1		1		.0		0	1
D. Lynch	1		0		.0		0	_
J. Fugua	1		0		.0		0	
FIELD GOALS	FGM-A	D-4	1-10 04	1-20 2	1.20 4	0-40	E0:	la ne
	2-6	.333	1-19 20	J-27 31	U-37 4	0-49	JU+	Lg Blk
M. Curtis	2-6	.333						
TOTAL OFFEN								
Player	G	Play	s R	lush	Pas		Total	Avg/G
S. Glacken	-		-	85	1,26		1,350	-
J. Wilkinson	-			631	1	9	650	
ALL PURPOSE Player	YARDAG G	E LEA	DERS Rec	PR	KOR	IR	. Tota	al Avg/G
J. Wilkinson	-	631	256	174	260	C	1,32	21 -
S. Crisson	-	0	559	0	5	44	60	8 -
TACKLE LEAD								
	EKS							
Player	G	UA	Α	To4	TE: /	de 4	Castes A	ds PBU

Overall Record: 4-5-1 **ACC:** 3-2-1 (2nd)

Head Coach: Bill Murray

Assistant Coaches: Ace Parker (OB), Herschel Caldwell (DE), Carmen Falcone (DB), Marty Pierson (OE), Doug Knotts (DL), Harold McElhaney (LB), Mike McGee (OL), Bob Cox (Freshman)

Starting Lineup: LE Chuck Drulis, LT Dan Lonon, LG Fred Cromartie, C Robert Davis, RG J.V. McCarthy, RT William Jones, RE Marvin Burdette, QB Scotty Glacken, LHB Bob Matheson or Biff Bracy, RHB Sonny Odom, FB Mike Curtis; SPECIAL TEAMS: K Mike Curtis, P Rodney Stewart

Captain: Dan Lonon | Team MVP: Mike Curtis

All-ACC: Fred Cromartie¹, Mike Curtis¹, Chuck Drulis², Scotty Glacken², Dan Lonon¹, J.V. McCarthy²

All-America: Mike Curtis³, Dan Lonon^{HM}, J.V. McCarthy^{HM} | Academic All-America: –

Miscellaneous Awards: -

\$ 19	South Carolina	Α		9-9	35,000	SCAR K McCathern 30-yard FG (1:30; 4th); Curtis 15-55 rushing & 1 ID; Glacken 10-18, 95 yards; Total offense: Duke 224, SCAR 169
S 26	Virginia	Н	W	30-0	20,000	Curtis 13-48 rushing & 1 TD; Simpson 2-yard INT return for TD; Scott 3-87 receiving & 1 TD (65); Total offense: Duke 311, UVA 201
0 10	Maryland	Н	W	24-17	27,000	Odom 20-72 rushing & 1 TD; Curtis 16-59 rushing & 1 TD; MD QB Petry 11-16, 140 yards & 2 TDs; Total offense: Duke 317, MD 318
0 17	N.C. State	Н	W	35-3	34,000	Odom 20-113 rushing & 2 TDs; Gutekunst 83-yard INT return for TD; Total offense: Duke 342, NCS 148; Duke defense 3 INTs & 2 FRs
0 24	Army West Point	Α	W	6-0	31,843	Caldwell 2 FGs (26 & 24); Curtis 14-53 rushing + 3-33 receiving; ARMY QB Stichwem 201 total yards; Total offense: Duke 224, ARMY 277
0 31	Georgia Tech (-/8)	Н	L	8-21	45,000	GT RB Haddock 10-34 rushing & 2 TDs; Glacken 24-38, 263 yards; Odom 6-100 receiving; TOs: Duke 4, GT 0; Total offense: Duke 371, GT 270
N 7	Wake Forest	Α	L	7-20	17,000	WF RB Piccolo 36-115 rushing & 2 TDs + 3-46 receiving & 1 TD; Curtis 11-82 rushing; Total offense: Duke 203, WF 343
N 14	Navy	Α	L	14-27	28,014	NAVY OB Staubach 21-30, 217 yards + 17-91 rushing & 1 TD; Glacken 7-17, 90 yards & 1 TD; Curtis 7-36 rushing
N 21	North Carolina	Α	L	15-21	45,000	UNC LB Hanburger 17 tackles; Duke final drive ends at UNC 49 (0:00; 4th); Glacken 2 TD passes; Total offense: Duke 296, UNC 377
N 28	Tulane	Α	L	0-17	12,000	TUL HB Crowder 9-25 rushing & 1 TD + 75-yard PR for TD; TUL K Bright 53-yard FG; Hughes 14 tackles; Total offense: Duke 172, TUL 232

	1st	2nd	3rd	4th	<u> 0T</u>	Total
Duke	-	-	-	-	-	148
Opponents	-	-	-	-	-	135
TEAM STATIST	ICS			Duke	Орр	onents
SCORING				148		135
Points Per G	ame			14.8		13.5
FIRST DOWNS				149		158
Rushing				86		86
Passing				56		65
Penalty				7		7
RUSHING YAR	DAGE			1,439		1,569
Yards gained	rushi	ng		1,618		1,763
Yards lost ru	shing			179		194
Rushing Atte	mpts			419		447
Average Per	Rush			3.6		3.5
Average Per	Game			143.9		156.9
TDs Rushing				10		-
PASSING YARD				1,227		1,161
Comp-Att-Int			110)-204-9	105	-205-15
Average Per	Pass			6.0		5.7
Average Per				11.1		11.1
Average Per				122.7		161.1
TDs Passing				7		4
TOTAL OFFENS	SE			2,666		2,730
Total Plays				623		652
Average Per	Plav			4.3		4.2
Average Per		e		266.6		273.0
KICK RETURNS:				33-634		34-653
PUNT RETURNS				21-99		18-227
INT RETURNS: #	t-Yard	S		15-266		9-103
KICK RETURN A				19.2		19.2
PUNT RETURN A				4.7		12.6
INT RETURN AVI				17.7		11.4
FUMBLES-LOST		-		19-11		20-7
PENALTIES-Yard	ς			40-417		53-482
Average Per				41.7		48.2
PUNTS-Yards	• • • • • • • • • • • • • • • • • • • •			17-1,728		4-1,576
Average Per	Punt			36.8		35.8
Net punt ave				-		-
KICKOFFS-Yards				_		_
Average Per						_
Net kick aver				_		_
TIME OF POSSES		/Game				
3RD-DOWN Con				_		_
3rd-Down Pc		113				_
4TH-DOWN Conv		ns				_
4th-Down Pc		113				_
SACKS BY-Yards						
TOUCHDOWNS S		n		19		17
FIELD GOALS-AT				5-12		6-12
ON-SIDE KICKS	ILMIP	13		J-12		0-12
	DEC					
RED-ZONE SCOR		/NC		_ -		-
RED VONE TOUC	MUUN	Chi				_
PAT-ATTEMPTS			/1E 1	9) 79%	/1E 1	7) 88%

RUSHING										
Plaver	G	Att	Gain	Loss	Net	Ava	TD	Ιa	Δ۱	/g/G
M. Curtis		121	503	6	497	4.1	4	9		-
S. Odom		88	396	21	375	4.3	3	_		_
B. Matheson		62	250	3	247	4.0	0			
B. Bracv		45	136	12	124	2.8	1	_	_	_
R. Kraft		12	56	0	56	4.7	1	_	_	_
J. Johnson	_	10	48	0	48	4.8	0	_		_
J. Gutekunst		14	46	11	35	2.5	1			
S. Glacken		56	155	124	31	0.6	0	_		_
			18	2		2.3	0		_	
K. Denton J. Carlo			5	0	16 5	5.0	0			-
		3					0			
R. Dow		<u>3</u>	2	0	2	1.0	0	2		
K. Williams				0		2.0	U			
PASSING		E4F			Do 4	V.1		Le		/c
Player	<u>G</u>	Effic		C-A-I			5 TD	Lg	A۱	/g/G
S. Glacken				04-192-9	.541					_
K. Denton		_		6-10-0	.600			-		_
T. Orvald				0-2-0	.000	(0 (_
RECEIVING	_									-
Player	G	No.		Yds	Avg	TD		Lg	A١	/g/G
J. Scott		29		388	13.4	1				
C. Drulis	_	20		193	9.7	4				
S. Odom	_	17		208	12.2	0				_
D. Dunaway	_	11		138	12.5	1		_		_
M. Burdette	_	11		109	9.9	1		-		-
B. Matheson		6		67	11.2	0				_
M. Curtis		5		27	5.4	0				
B. Bracy	-	4		33	8.3	0		-		-
J. Gutekunst	-	3		42	14.0	0		-		-
M. Caldwell	-	2		17	8.5	0		-		-
R. Stewart	-	1		11	11.0	0		-		-
R. Dow	-	1		-6	-6.0	0		-		-
SCORING										
Player	TD	FG	Kick	Rush	Rcv	Pass	s D	kp S	af	Pts
M. Curtis	4	0-0	0-0	0-0	0	0-0)	-	0	24
C. Drulis	4	0-0	0-0	0-0	0	0-0)	-	0	24
M. Caldwell	0	4-9	10-12	0-0	0	0-0)	-	0	22
S. Odom	3	0-0	0-0	0-1	0	0-0)	-	0	18
J. Gutekunst	2	0-0	0-0	0-0	0	0-0)	-	0	12
R. Stewart	0	1-3	3-4		0	0-0		_	0	6
M. Burdette	1	0-0	0-0		0	0-0		_	0	8
B. Bracy	1	0-0	0-0		0	0-0		_	0	6
D. Dunaway	1	0-0	0-0		0	0-0		_	0	6
R. Kraft	1	0-0	0-0		0	0-0		_	0	6
J. Scott	1	0-0	0-0		0	0-0		_	0	6
W. Simpson	1	0-0	0-0		0	0-0			0	6
K. Denton	0	0-0	0-0		0	0-0		_	0	2
	0				0			_	_	2
TEAM	U	0-0	0-0	0-0	U	0-0	,	_	1	۷
PUNTING										
Playor	No	Vde	Are		TD	EC	120	50		DIL

Player

R. Stewart

D. Dunaway

Yds

40 1,448 36.2 7 280 40.0

Avg Lg TB FC i20 50+

Player	No.		Yds	A۱	/a		TD		Lq
J. Gutekunst	21		458	21			0		_
S. Odom	3		42	14	.0		0		-
B. Matheson	2		39	19	.5		0		-
M. Curtis	2		33	16	.5		0		-
B. Bracy	2		26	13	.0		0		-
M. Burdette	2		26	13	.0		0		-
C. Drulis	1		10	10	.0		0		10
PUNT RETUR	NS								
Player	No.		Yds		/g		TD		Lg
J. Gutekunst	20		95		.8		0		_
M. Shasby	1		4	4	.0		0		4
INTERCEPTION	DNS								
Player	No.		Yds	A۱	/q		TD		Lo
M. Shasby	3		26	8	.7		0		-
J. Gutekunst	2		84	42	.0		1		-
J. Carlo	2		24	12	.0		0		-
M. Curtis	1		60	60	.0		0		60
B. Bracy	1		44	44	.0		0		44
R. Stewart	1		13	13	.0		0		13
S. Morris	1		9	9	.0		0		9
R. Kraft	1		5	5	.0		0		5
W. Simpson	1		1		.0		1		1
C. Drulis	1		0	0	.0		0		_
B. Wiesley	1		0	0	.0		0		
FIELD GOALS	5								
Player	FGM-A		1-19 2	0-29 30)-39 40·	-49	50+	Lg	Blk
M. Caldwell	4-9	.444				-		_	_
R. Stewart	1-3	.333			-	_	_	-	-
TOTAL OFFE					_				
Player	G	Play	/s i	Rush	Pass		Total	A	vg/G
S. Glacken			_	31	1,178		1,209		_
M. Curtis				497	0		497		-
ALL PURPOS									
Player	G				KOR	IR			vg/G
J. Gutekunst	_	35	42	95	458	84	714		-
S. Odom	_	375	208	0	42	0	625		_
M. Curtic		407			22	60			

G UA A Tot TFL/Yds Sacks/Yds PBU

M. Curtis TACKLE LEADERS

Player

Overall Record: 6-4 ACC: 4-2 (3rd)

Head Coach: Bill Murray

Assistant Coaches: Ace Parker (OB), Herschel Caldwell (DE), Carmen Falcone (DB), Marty Pierson (OE), Doug Knotts (DL), Harold McElhaney (LB), Mike McGee (OL), Bob Cox (Freshman)

Starting Lineup: LE Chuck Drulis or Rodney Stewart, LT Chuck Stavins, LG John McNabb, C Roger Hughes, RG Bob Foyle, RT Bob Matheson, RE Drew Barrett III, QB Scotty Glacken, LHB Sonny Morris or John Gutekunst, RHB Art Vann III, FB Jay Calabrese

Captain: John Gutekunst | Team MVP: John McNabb

All-ACC: Jay Calabrese¹, Chuck Drulis¹, Bill Jones¹, Bob Matheson¹, John McNabb¹, Chuck Stavins¹

All-America: Jay Calabrese^{HM}, Chuck Drulis^{HM}, Bill JonesTM, Bob Matheson^{HM}, John McNabb^{HM}, Chuck Stavins^{HM} | Academic All-America: Bill Jones², Mike Shasby^{HM} Miscellaneous Awards: ACC Jacobs Blocking Trophy (John McNabb)

S 18	Virginia	Α	W	21-7	28,000	Devonshire GW 55-yard TD rush (12:31; 4th); Odom 9-52 rushing; Rushing yards: Duke 223, UVA 118; Game tied 7-7 entering 4th quarter
S 25	South Carolina	Α	W	20-15	39,000	Calabrese 15-140 rushing & 2 TDs (11 & 67); SCAR failed onside kick (0:53; 4th); Rushing yards: Duke 276, SCAR 84; Halftime: Duke, 14-0
0 2	Rice	Α	W	41-21	22,000	Glacken 9-13, 254 yards & 4 TDs; Dunaway 4-156 receiving & 3 TDs (19, 62 & 60); Total offense: Duke 466, RICE 297; Duke defense 5 TOs
0 9	Pittsburgh	Н	W	21-13	25,000	Calabrese 15-67 rushing; Drulis 6-61 receiving & 1 TD; PITT QB Lucas 18-26, 238 yards & 1 TD; Total offense: Duke 354, PITT 366
0 16	Clemson	Н	L	2-3	31,000	CLEM K Pearce 31-yard FG (10:52; 3rd); Calabrese fumble ends Duke final drive at CLEM 10 (4th); Foyle blocked punt out of EZ (0:30; 2nd)
0 23	Illinois	Α	L	14-28	47,077	ILL RB Pinder 10-113 rushing & 2 TDs; Calabrese 16-60 rushing & 1 TD; Total offense: Duke 289, ILL 287; TOs: Duke 6, ILL 2
0 30	Georgia Tech	Α	L	23-35	46,981	GT QB King 12-15, 144 yards & 3 TDs; Orvald 17-27, 237 yards & 3 TDs; Calabrese 19-96 rushing; Total offense: Duke 430, GT 285
N 6	N.C. State	Α	L	0-21	19,500	NCS RB Mansfield 22-82 rushing & 1 TD; Orvald 12-25, 125 yards & 3 INTs; Total offense: Duke 198, NCS 262; TOs: Duke 4, NCS 0
N 13	Wake Forest	Н	W	40-7	25,000	Calabrese 22-86 rushing & 2 TDs; Ryan 8-82 rushing & 1 TD + 2-48 receiving & 1 TD; Orvald 8-11, 154 yards & 2 TDs; Halftime: Duke, 13-0
N 20	North Carolina	Н	W	34-7	45,000	Orvald 16-25, 197 yards & 1 TD; Drulis 9-90 receiving; Calabrese 3 rushing TDs; Matheson 35-yard INT return for TD; TOs: Duke 1, UNC 4
N ZU	NOITH Carollia	П	YY	34-1	45,000	of value 16-25, 197 yards & 1 TD, Druits 9-90 receiving, Calabrese 3 rushing TDs, Matheson 35-yard INT recurn for TD, 10s. Duke 1, ONC 4

_	-	-	-	-	216
-					210
	-	-	-	-	157
CS			Duke	Орр	<u>onents</u>
					157
ne					15.7
					138
					67
					66
					5
					1,330
					1,532
					202
					404
					3.3
ame					133.0
AGE					1,334
		113		111	-234-16
					5.7
					12.0
ame					133.4
					7
					2,664
			693		638
					4.2
					266.4
					34-693
	S				25-326
					14-117
					20.4
					13.0
RAGE					8.4
					12-10
					36-343
ame					34.3
		5		5	7-1,958
			41.9		34.3
age					
			-		_
			-		_
			_		_
			-		_
			-		_
ersions			_		_
			_		
			-		-
ORED			31		22
EMPTS			1-6		1-4
			_		
S			_		_
IDOWN	S		_		
		(23-3	31) 74%	(20-2	2) 91%
	AGE ushing npts ush ame AGE ass atch ame E Play Game + Yards ERAGE ERAGE ERAGE craions ersions	AGE ushing hing npts ush ame AGE ass atch ame E Play Game ‡-Yards ¥-Yards Yards ERAGE ERAGE ick toge collon/Game ersions ORED EMPTS	AGE Tushing hining nipts ush ame AGE 113 ass atch ame E Play Game +-Yards #-Yards ERAGE (ERAGE RAGE ame ick age ick	216 me	216 me

RUSHING Player											
December Color C	RUSHING										
December Color C		G	Att	Gain	Loss	Net	Avg	TD	Lg	Αv	q/G
R. Chatham		-	154	672	14	658	4.3	9	_		_
F. Ryan	S. Odom	-	75	330	16	314	4.2	0	-		-
J. Wilson	K. Chatham	-	72	277	6	271	3.8	1	-		-
Department	F. Ryan	-	35	203	10	193	5.5	1	-		-
D. Brannon	J. Wilson	-	36	141	0	141	3.9	3	-		-
R. Dow	J. Devonshire	-	21	132	3	129	6.2	2	-		-
T. Orvald	D. Brannon	-	15	61	11	50	3.3	0	-		-
S. Glacken	R. Dow	-	15	52	4	48	3.2	0	-		-
No. State	T. Orvald	-	43	128	92	36	0.8	0	-		-
Description	S. Glacken	-	25	60	46	14	0.6	2	-		-
R. Stewart	H. Goins	-		8			8.0		8		-
PASSING Player G Effic C-A- Pct Vds TD Lg Avg/G	J. Bussey	-		16	9	7	1.8	0			-
Player	R. Stewart		1	6	0	6	6.0	0	6		_
Player	PASSING										
I. Orvald - - 63-105-7 .600 850 7 - - S. Glacken - - 50-87-6 .575 727 5 - - S. Odom - - 0-11 .000 0 0 - - RECEIVING Player G No. Yds Avg TD Lg Avg/G C. Drulis - 39 390 10.0 2 - - - D. Dunaway - 21 393 18.7 5 - <td></td> <td>G</td> <td>Effic</td> <td></td> <td>C-A-I</td> <td>Pct</td> <td>Yds</td> <td>TD</td> <td>La</td> <td>Αv</td> <td>a/G</td>		G	Effic		C-A-I	Pct	Yds	TD	La	Αv	a/G
S. Glacken											_
RECEIVING Player G No. Yds Avg TD Lg Avg/G C. Drulis - 39 390 10.0 2		_							_		-
RECEIVING Player G No. Yds Avg TD Lg Avg/G C. Drulis - 39 390 10.0 2 -											_
Player	0. 000				• • • •						
C. Drulis - 39 390 10.0 2 - - D. Dunaway - 21 393 18.7 5 - <t< th=""><th>RECEIVING</th><th></th><th></th><th></th><th></th><th></th><th></th><th></th><th></th><th></th><th></th></t<>	RECEIVING										
C. Drulis - 39 390 10.0 2 - - D. Dunaway - 21 393 18.7 5 - <t< td=""><td>Player</td><td>G</td><td>No.</td><td>γ</td><td>'ds</td><td>Avg</td><td>TD</td><td>ı</td><td>.q</td><td>Αv</td><td>q/G</td></t<>	Player	G	No.	γ	'ds	Avg	TD	ı	.q	Αv	q/G
S. Odom − 12 201 16.8 1 − − K. Chatham − 10 138 13.8 0 −	C. Drulis	-	39	3	90 1	0.0	2		-		_
K. Chatham	D. Dunaway	-	21	3	93 1	18.7	5		-		-
K. Chatham		-		2	01 1	6.8					-
M. Swomley − 5 94 18.8 1 − − F. Ryan − 5 86 17.2 2 − − J. Calabrese − 5 45 9.0 0 − − M. Caldwell − 3 49 16.3 0 − − J. Devonshire − 2 42 21.0 1 − − B. Brannon − 2 1 19 19.0 0 19 − W. Serravezza − 1 16 16.0 0 16 − − J. Bussey − 1 16 16.0 0 16 − − SCORING Player TD FG Kick Rush Rev Pass Dxp Saf Pts J. Calabrese 9 0-0 0-0 0-0 0 0 0 0 0		_	10				0				_
F. Ryan - 5 86 17.2 2 - - J. Calabrese - 5 45 9.0 0 - - - J. Devonshire - 2 42 21.0 1 - - J. Devonshire - 2 42 21.0 1 - - R. Dow - 1 19 19.0 0 19 - W. Serravezza - 1 16 16.0 0 16 - J. Bussey - 1 16 16.0 0 0 - - J. Calabrese 9 0 <	R. Stewart	-	7		88 1	2.6	0				-
F. Ryan	M. Swomley	-	5		94 1	8.8	1		_		-
J. Calabrese		_	5		86	17.2	2				-
M. Caldwell		-	5				0				-
D. Brannon − 2 10 5.0 0 − − − R. Dow − 1 19 19.0 0 19 − − N. Serravezza − 1 16 16.0 0 16 − − SEORING Player TD FG Kick Rush Rcv Pass Dxp Saf Pts J. Calabrese 9 0-0 0-0 0-0 0 0-0 - 0 5 4 D 1 5 0		-	3	-	49 1	6.3	0				-
No. J. Devonshire	-	2		42 2	21.0	1		-		-	
W. Serravezza	D. Brannon	-	2		10	5.0	0		_		-
SCORING Player TD FG Kick Rush Rcv Pass Dxp Saf Pts J. Calabrese 9 0-0 0-0 0-0 0-0 0-0 0-0 0-0 30 0.0 0-	R. Dow	-	1		19 1	9.0	0		19		-
SCORING Player TD FG Kick Rush Rcv Pass Dxp Saf Pts J. Calabrese 9 0-0 0-0 0-0 0 0 0-0 0 0	W. Serravezza	-	1		16 1	6.0	0		16		-
Player TD FG Kick Rush Rcv Pass Dxp Saf Pts J. Calabrese 9 0-0 0-0 0-0 0 0-0 0-0 0	J. Bussey	-	1		6	6.0	0		6		-
Player TD FG Kick Rush Rcv Pass Dxp Saf Pts J. Calabrese 9 0-0 0-0 0-0 0 0-0 0-0 0											
J. Calabrese											
D. Dunaway 5 0-0 0-0 0-0 0 0-0 0-0 0-0 0 30 M. Caldwell 0 1-5 19-24 0-0 0 0-0 0-0 0-0 0-0 0-0 0-0 18 J. Wilson 3 0-0 0-0 0-0 0-0 0-0 0-0 18 F. Ryan 3 0-0 0-0 0-0 0-0 0-0 0-0 18 C. Drulis 2 0-0 0-0 0-0 0-0 0-0 0-0 18 S. Glacken 2 0-0									•		
M. Caldwell											
J. Devonshire										_	
J. Wilson											
F. Ryan 3 0-0 0-0 0-0 0-0 0-0 0-0 18 C. Drulis 2 0-0 0-0 0-0 0-0 0-0 0-0 0-0 0-0 0-0 0-0 0-0 0-0 0-0 0-0 0-0 0-0 10 6 K. Chattham 1 0-0 0										_	
C. Drulis 2 0-0 0-0 0-0 0-0 - 0 12 S. Glacken 2 0-0 0-0 0-0 0 0-0 - 0 12 K. Chatham 1 0-0 0-0 0-0 0 0-0 - 0 6 S. Matheson 1 0-0 0-0 0-0 0 0-0 - 0 6 S. Odom 1 0-0 0-0 1-1 0 0-0 - 0 8 M. Swomley 1 0-0 0-0 0-0 0 0-0 - 0 6 R. Dow 0 0-0 0-0 1-1 0 0-0 - 0 2 2 TEAM 0 0-1 2-4 0-0 0 0-0 - 1 2 Player No. Yds Avg Lg TB FC i20 50+ Blk <											
S. Glacken 2 0-0 0-0 0-0 0-0 0-0 - 0 12 K. Chatham 1 0-0<										_	
K. Chatham 1 0-0 0-										-	
B. Matheson 1 0-0 0-0 0-0 0 0 0-0 - 0 6 S. Odom 1 0-0 0-0 0-0 1-1 0 0-0 0-0 8 M. Swomley 1 0-0 0-0 0-0 1-1 0 0-0 0-0 0-0 0-0 S. Down 0 0-0 0-0 1-1 0 0-0 0-0 0-0 2 R. Stewart 0 0-1 2-4 0-0 0 0-0 0-0 0-0 0-0 2 TEAM 0 0-0 0-0 0-1 0 0-0 0-0 1 2 2 TEAM Down											
S. Odom 1 0-0 0-0 1-1 0 0-0 - 0 8 M. Swomley 1 0-0 0-0 0-0 0 0-0 0-0 - 0 6 R. Dow 0 0-0 0-1 1-1 0 0-0 - 0 2 E. Stewart 0 0-1 2-4 0-0 0 0-0 - 0 2 TEAM 0 0-0 0-0 0-1 0 0-0 - 1 2 Player No. Yds Avg Lg TB FC i20 50+ Blk R. Stewart 41 1,743 42.6 - - - - - - 1 1											
M. Swomley										_	
R. Dow 0 0-0 0-0 1-1 0 0-0 - 0 2 R. Stewart 0 0-1 2-4 0-0 0 0-0 - 0 2 TEAM 0 0-0 0-0 0-1 0 0-0 - 1 2 PUNTING Player No. Yds Avg Lg TB FC i20 50+ Blk R. Stewart 41 1,743 42.6 1										_	
R. Stewart 0 0-1 2-4 0-0 0 0-0 - 0 2 TEAM 0 0-0 0-0 0-1 0 0-0 - 1 2 PUNTING Player No. Yds Avg Lg TB FC i20 50+ Blk R. Stewart 41 1,743 42.6 - - - - - - 1											
TEAM 0 0-0 0-0 0-1 0 0-0 - 1 2 PUNTING Player No. Yds Avg Lg TB FC i20 50+ Blk R. Stewart 41 1,743 42.6 - - - - - - 1											
Player No. Yds Avg Lg TB FC i20 50+ Blk R. Stewart 41 1,743 42.6 - - - - - - 1										_	
Player No. Yds Avg Lg TB FC i20 50+ Blk R. Stewart 41 1,743 42.6 - - - - - - - 1	TEAM	0	0-0	0-0	0-1	0	0-0			1	2
Player No. Yds Avg Lg TB FC i20 50+ Blk R. Stewart 41 1,743 42.6 - - - - - - - 1	DIMETI										
R. Stewart 41 1,743 42.6 1		M-	V-1-				F-0	:00	F.		DIF-
. 4.12						18	ΤÜ	120	504	_	
	R. Stewart	11	1,143					_		_	

D. Dunaway

11 446 40.6

Player D. Brannon J. Bussey A. Beath	No.	v	ds	Λ	vq	,	ΓD	Lg
J. Bussey	9		64		3.2		0	
	5		80		.0		0	
n. Death	5		76		5.7		0	
J. Gutekunst	5		73		1.6		0	_
R. Stewart	2		24		.0		0	
J. Barringer	1		2		.0		0	2
J. McNabb	1		0		1.0		0	
C. Drulis	1		0		0.0		0	
o. Di diis								
PUNT RETURNS	S							
Player	No.	Υ	ds	A	vg	_ 1	ΓD	Lg
J. Gutekunst	22	1	45	6	.6		0	-
M. Shasby	1		8	8	.0		0	8
A. Beath	1		1		.0		0	1
INTERCEPTION	-							
Player	No.	Y	ds		vg	1	ΓD	Lg
A. Beath	4		6		1.7		0	
M. Shasby	2		32		.0		0	
J. Gutekunst	2		10		5.0		0	-
D. Barrett	2		2		.0		0	_
B. Matheson	1		35		.0		1	35
B. Foyle	1_		20	20	.0		0	20
R. Kraft	1_		17	17	7.0		0	17
R. Hughes	1		12		.0		0	12
B. Wiesley	1		2	2	.0		0	2
R. Hayes	1		0		0		0	
FIELD GOALS								
	GM-A	Pct 1	-19 20	-29 3	0-39 40-	19	50+	Lg Blk
M. Caldwell	1-5	.200	-	_	-	_	-	
R. Stewart	0-1	.000	_	_	_	_	_	
n. Stewart		.000						
TOTAL OFFENS	E LEAD	ERS						
Player	G	Plays	R	ush	Pass		Total	Avg/G
	-	-		36	850		886	_
T. Orvald	-	-		14	727		741	-
S. Glacken							T-4-1	Avg/G
S. Glacken ALL PURPOSE				DD.	VAD	ın		
S. Glacken ALL PURPOSE ' Player	YARDA(Rush	Rec	PR	KOR	IR ^	Total	Avy/0
S. Glacken ALL PURPOSE ' Player J. Calabrese	<u>G</u>	Rush 658	Rec 45	0	0	0	703	_
S. Glacken ALL PURPOSE ' Player J. Calabrese D. Dunaway	G - -	Rush 658 0	Rec 45 393	0	0	0	703 393	
S. Glacken ALL PURPOSE ' Player J. Calabrese D. Dunaway	<u>G</u>	Rush 658	Rec 45	0	0	0	703	
S. Glacken ALL PURPOSE Player J. Calabrese D. Dunaway C. Drulis	- - -	Rush 658 0	Rec 45 393	0	0	0	703 393	_
S. Glacken ALL PURPOSE Player J. Calabrese D. Dunaway C. Drulis TACKLE LEADE	- - -	658 0 0	Rec 45 393	0 0	0 0 0	0 0	703 393 390	
T. Orvald S. Glacken ALL PURPOSE Player J. Calabrese D. Dunaway C. Drulis TACKLE LEADE Player	G - - - RS	658 0 0	45 393 390	0 0	0	0 0	703 393 390	
S. Glacken ALL PURPOSE Player J. Calabrese D. Dunaway C. Drulis TACKLE LEADE	G - - - RS	658 0 0	45 393 390	0 0	0 0 0	0 0	703 393 390	
S. Glacken ALL PURPOSE ' Player J. Calabrese D. Dunaway C. Drulis TACKLE LEADE Player	G - - - RS G	658 0 0	45 393 390	0 0	0 0 0	0 0	703 393 390	
S. Glacken ALL PURPOSE V Player J. Calabrese D. Dunaway C. Drulis TACKLE LEADE	G - - - RS G	658 0 0	45 393 390	0 0	0 0 0	0 0	703 393 390	
S. Glacken ALL PURPOSE Y Player J. Calabrese D. Dunaway C. Drulis FACKLE LEADE Player	G - - - RS G	658 0 0	45 393 390	0 0	0 0 0	0 0	703 393 390	-
S. Glacken ALL PURPOSE Y Player J. Calabrese D. Dunaway C. Drulis FACKLE LEADE Player	G - - - RS G	658 0 0	45 393 390	0 0	0 0 0	0 0	703 393 390	-

1966

Overall Record: 5-5 ACC: 2-3 (6th)

Head Coach: Tom Harp

Assistant Coaches: Jacque Hetrick (OC/OB), George Hill (DC/DL), Herschel Caldwell (DE), Carmen Falcone (LB), Sam Timer (DB), Harold Hunter (OL), Stan Crisson (OE), Bob Cox (Assistant), Jack Hall (Freshman)

Starting Lineup: OFFENSE: TE Henley Carter LT Roger Parker, LG Herbert Goins, C Frank Fondren III, RG Carl Gersbach, RT Michael Renneker, SE Dave Dunaway, OB Larry Davis, RB Jake Devonshire or Frank
Ryan, WB Ed Hicklin, FB Jay Calabrese; DEFENSE: DE Roger Hayes, LT Bob Laskey, NG Bob Foyle, RT Robin Bodkin, RE Bruce Wiesley, LB Bob Matheson, LB Ed Newman, CB Art Vann, CB Andy Beath, S Mike Shasby,
DB Mark Telge

Captains: Bob Matheson & Mike Shasby | Team MVP: Bob Matheson

All-ACC: Dave Dunaway¹, Bob Foyle¹, Bob Matheson¹

All-America: Dave Dunaway^{HM}, Bob Matheson¹ | Academic All-America: Roger Hayes¹, Mike Shasby^{HM}

Miscellaneous Awards: -

West Virginia	Н	W	34-15	25,000	Devonshire 19-80 rushing; Calabrese 19-65 rushing & 3 TDs; Weisley 21-yard FR for TD; Total offense: Duke 355, WVU 223
Pittsburgh	Α	W	14-7	24,684	Calabrese 17-61 rushing & 1 TD; Beath 49-yard PR for TD; PITT QB James 15-30, 205 yards & 2 INTs; Total offense: Duke 264, PITT 310
Virginia	Н	W	27-8	10,000	Calabrese 26-87 rushing & 2 TDs; Matheson 9 points (PAT rush, PAT kick & 2 FGs); 1st downs: Duke 23, UVA 11; Total offense: Duke 324, UVA 127
Maryland	Α	L	19-21	28,400	MD QB Pastrona 11-18, 151 yards & 1 TD; Woodall 11-15, 104 yards & 1 TD; Dunaway 11-119 receiving & 1 TD; Duke failed onside kick (0:58; 4th)
Clemson	Α	L	6-9	30,000	CLEM WR Rogers GW 25-yard TD pass from Addison (2:32; 4th); Duke TO on downs ends final drive at CLEM 12 (1:04; 4th); Calabrese 89 rush yards
N.C. State	Н	L	7-33	27,000	NCS RB DeArment 21-106 rushing & 1 TD; Dunaway 6-114 receiving & 1 TD; Total offense: Duke 188, NCS 356; TOs: Duke 3, NCS 0
Georgia Tech (-/6)	Н	L	7-48	42,000	GT QB Good 8-15, 66 yards + 15-95 rushing & 2 TDs (1 & 37); Dunaway 8-92 receiving; Total offense: Duke 198, GT 304; TOs: Duke 6, GT 4
Navy	Α	W	9-7	22,203	Matheson GW 21-yard FG (13:15; 4th); Davis 27-103 rushing + 3-7, 64 yards; NAVY 4th quarter drives: INT, missed FGA, INT & lost fumble
Notre Dame (-/1)	Α	L	0-64	59,075	ND QB Hagerty 8-13, 127 yards & 2 TDs; Hicklin 8-65 receiving; Matheson 13 tackles; Beath 2 INTs & 2 PBUs; Total offense: Duke 185, ND 425
North Carolina	Α	W	41-25	46,000	Calabrese 27-85 rushing & 2 TDs; Davis 6-7, 135 yards & 1 TD; Dunaway 3-92 receiving & 1 TD; Duke defense 3 INTs (2 returned for TDs)
	Pittsburgh Virginia Maryland Clemson N.C. State Georgia Tech (-/6) Navy Notre Dame (-/1)	Pittsburgh A Virginia H Maryland A Clemson A N.C. State H Georgia Tech (-/6) H Navy A Notre Dame (-/1) A	Pittsburgh A W Virginia H W Maryland A L Clemson A L N.C. State H L Georgia Tech (-/6) H L Navy A W Notre Dame (-/1) A L	Pittsburgh A W 14-7 Virginia H W 27-8 Maryland A L 19-21 Clemson A L 6-9 N.C. State H L 7-33 Georgia Tech (-/6) H L 7-48 Navy A W 9-7 Notre Dame (-/1) A L 0-64	Pittsburgh A W 14-7 24,684 Virginia H W 27-8 10,000 Maryland A L 19-21 28,400 Clemson A L 6-9 30,000 N.C. State H L 7-33 27,000 Georgia Tech (-/6) H L 7-48 42,000 Navy A W 9-7 22,203 Notre Dame (-/1) A L 0-64 59,075

	1st	2nd	3rd	4th	ОТ	Total
Duke	-	-	-	-	-	164
Opponents	-	-	-	-	-	237
TEAM STATIS	STICS			Duke	Орр	onents
SCORING				164		237
Points Per	Game			16.4		23.7
FIRST DOWNS				151		150
Rushina				86		68
Passing				58		73
Penalty				7		9
RUSHING YA	RDAGE			1,406		1,485
Yards gaine		na		1.739		1,636
Yards lost i		ig		333		151
Rushing At				485		414
Average Pe				2.9		3.6
Average Pe				140.6		148.5
TDs Rushin				16		170.5
PASSING YAI				1,102		1,436
Comp-Att-l			gn	-186-16	11"	7-241-14
Average Pe			02	5.9	- 11	6.0
				12.4		
Average Pe						12.3
Average Pe				110.2		143.6
TDs Passing				3		7
TOTAL OFFEI				2,508		2,921
Total Plays				671		655
Average P				3.7		4.5
Average P				250.8		292.1
KICK RETURNS				46-786		42-765
PUNT RETURN				30-320		31-323
INT RETURNS:				14-135		16-258
KICK RETURN				17.1		18.2
PUNT RETURN		<u>E</u>		10.7		10.4
INT RETURN A				9.6		16.1
FUMBLES-LOS				31-16		16-11
PENALTIES-Ya				43-448		37-391
Average Pe	r Game			44.8		39.1
PUNTS-Yards			65	5-2,338	5	0-1,768
Average Pe	r Punt			36.0		35.4
Net punt a	verage			-		_
KICKOFFS-Yard	ds			-		_
Average Pe	r Kick			-		-
Net kick av	erage			-		-
TIME OF POSS	ESSION/	Game		-		-
3RD-DOWN Co	nversion	ıs		-		-
3rd-Down F	Pct			-		_
4TH-DOWN Co	nversion	IS		-		-
4th-Down F	Pct			-		
SACKS BY-Yard				-		-
TOUCHDOWNS)		23		31
FIELD GOALS-				3-6		7-13
ON-SIDE KICK		-		-		
RED-ZONE SCO						_
RED-ZONE TOU		NS				
PAT-ATTEMPTS			(16-2	3) 69%	(26-3	1) 84%
TALALIEMI 13	,		(10 2.	, 0, 70	(203)	1, 0-1/0

RUSHING Player	G	Att	Gain	Loss	Net	Avq	TD	Lg	Α.	vg/G
J. Calabrese		175	583	3	580	3.3	10	Ly	A	vy/0
J. Devonshire		85	301	12	289	3.4	1			
F. Ryan		44	222	40	182	4.1	1	_		
L. Davis		60	212	58	154	2.6	1	_	_	_
J. Wilson		24	114	0	114	4.8	0	_	_	_
T. Orvald		45	136	67	69	1.5	1			
K. Chatham		9	24	4	20	2.4	0			
B. Matheson		2	9	0	9	4.5	0	_		_
H. Carter		2	10	1	9	4.5	0		_	
E. Hicklin	÷	1	4	0	4	4.0	0	4	_	÷
T. Edens		4	10	18	-8	0.0	0	-		_
A. Woodall		34	114	130	-16	0.0	2	55		
		34	114	130	-10	0.0		33		
PASSING Player	G	Effic	•	C-A-I	Pct	Vd	s TD	l a	Δ	vg/G
A. Woodall		E1110	_	39-71-4	.549				M	-9/0
L. Davis				28-47-6	.549			69		
					.370					
T. Orvald				17-46-3				_	_	
T. Edens	-	_		4-20-3 1-1-0	.200				_	-
F. Ryan J. Calabrese				0-1-0	.000		0 0			
				010	.000		0 0			
RECEIVING										
Player	G	No.		Yds	Avg	TD		Lg	A	vg/G
D. Dunaway	_	43		614	14.3	3		-		_
E. Hicklin	-	12		109	9.1	0		-		-
H. Carter	_	9		131	14.6	0		-		-
A. Beath	_	5		67	13.4	0		-		-
J. Devonshire	_	5		46	9.2	0		-		-
J. Calabrese	_	5		33	6.6	0		-		_
F. Ryan	-	4		21	5.3	0		-		_
J. Kidd	_	3		32	10.7	0		-		_
K. Chatham	_	2		17	8.5	0		-		-
L. Davis		1		32	32.0	0		32	_	-
SCORING										
Player	TD	FG	Kick		Rcv	Pass		kp S	af	Pts
J. Calabrese	10	0-0	0-0		0	0-0		-	0	60
B. Matheson	0	3-4	15-19		0	0-		-	0	26
D. Dunaway	3	0-0	0-0		0	0-0		-	0	18
A. Woodall	2	0-0	0-0		0	0-0		-	0	12
A. Beath	1	0-0	0-0		0	0-0			0	6
L. Davis	1	0-0	0-0		0	0-0			0	6
L. Dempsey	1	0-0	0-0		0	0-0		-	0	6
J. Devonshire	1	0-0	0-0		0	0-0		-	0	6
B. Foyle	1	0-0	0-0		0	0-0		-	0	6
T. Orvald	1	0-0	0-0		0	0-0		-	0	6
F. Ryan	1	0-0	0-0		0	0-0		-	0	6
B. Wiesley	1	0-0	0-0		0	0-0		-	0	6
G. Newman	0	0-2	0-0	0-0	0	0-0	ט		0	0
PUNTING										
Player	No.	Yds	Av		TB	FC	i20	50	+	Bik
D. Dunaway	65	2,338	36.	0 58					_	2
KICKOFF RETU										
Player	No.		Yds		Avg		TD			Lg
A. Beath	25		447		17.9		0			38
F. Ryan	15		266		17.7		0			-
D. Dunaway	3		49		16.3		0			-
I Devonshire	2		19		95		0			_

J. Devonshire L. Davis

Plaver									
	No.	Υ	ds	A	vg	1	D		Lg
A. Beath	18	1	69	9	.4		1		49
A. Vann	4		46	11	.5		0		-
D. Dunaway	4		44	11	.0		0		-
L. Davis	2		36	18	.0		0		-
B. Matheson	1		16	16	.0		0		16
M. Shasby	1		9	9	.0		0		9
INTERCEPTION	IS								
Player	No.	Y	ds	A	vg		D		Lg
A. Vann	3		24	8	.0		0		-
L. Dempsey	2		46	23	.0		1		26
A. Beath	2		30	15	.0		0		-
G. Newman	2		2	1	.0		0		-
B. Foyle	1		33	33	.0		1		33
B. Matheson	1		0	0	.0		0		-
M. Shasby	1		0	0	.0		0		-
M. Telge	1		0	0	.0		0		-
R. Hayes	1		0	0	.0		0		-
	FGM-A)-29 3	0-39 40-	49		Lg	Blk
B. Matheson	3-4	.750	-19 20	- 29 3	U"39 4U'	49		<u>ьд</u> 33	DIN
G. Newman	0-2	.000	_	_	_	_	_	_	_
TOTAL OFFENS	SE LEADI G	ERS Plays	R	ush	Pass	1	Total	Av	q/G
J. Calabrese	-	_		580	0		580		-
A. Woodall	-	-		-16	482		466		-
ALL PURPOSE				DD	KUD	ID	Total	Au	- /C
ALL PURPOSE Player	YARDAG G	Rush	Rec	PR 169	KOR	IR 30	Total	Av	g/G
ALL PURPOSE Player A. Beath	G	Rush 0	Rec 67	169	447	30	713	Av	g/G
ALL PURPOSE Player A. Beath D. Dunaway	G	Rush 0 0	Rec 67 614	169 44	447 49	30 0	713 707	Av	g/G
ALL PURPOSE Player A. Beath	G	Rush 0	Rec 67	169	447	30	713	Av	g/G
ALL PURPOSE Player A. Beath D. Dunaway	- - -	Rush 0 0	Rec 67 614	169 44 0	447 49	30 0 0	713 707 613		
	YARDAG	E LEADE	RS						

FUMBLE RECOVERIES
B. Weisley 1

<u>1967</u>

Overall Record: 4-6 ACC: 2-4 (6th)

Head Coach: Tom Harp

Assistant Coaches: Jacque Hetrick (OC/OB), George Hill (DC/DL), Herschel Caldwell (DE), Carmen Falcone (LB), Sam Timer (DB), Harold Hunter (OL), Stan Crisson (OE), Bob Cox (Assistant), Jack Hall (Freshman)

Starting Lineup: OFFENSE: QB Al Woodall, TB Frank Ryan, FB Jay Calabrese, FL Jim Dearth, E Marcel Courtillet, TE Henley Carter, OT Ken Bombard, OT Chuck Grace, C Mike Murphy, OG J.B. Edwards, OG Bob Foyce; DEFENSE: DE Roger Hayes, DE Gene DeBolt, DT Robin Bodkin, DT Bob Laskey, NG Bob Foyle, LB Dick Biddle, LB Ed Newman, DB Art Vann, DB Andy Beath, DB Don Brannon, DB Larry Dempsey; SPECIAL TEAMS: K Bob Riesenfeld, P Don Baglien

Captains: Mike Murphy & Bob Foyle | Team MVP: Bob Foyle

All-ACC: Andy Beath¹, Bob Foyle¹, Mike Murphy¹

All-America: Andy Beath^{HM}, Bob Foyle^{HM}, Mike Murphy^{HM} | Academic All-America: Bob Laskey¹

Miscellaneous Awards: -

S 16	Wake Forest	N^1	W	31-13	22,452	Calabrese 11-15 rushing & 2 TDs; Woodall 8-11, 177 yards & 1 TD; Newman 15 tackles; Total offense: Duke 384, WF 230; Halftime: Duke, 10-7
S 23	Michigan	Α	L	7-10	79,492	MICH K Titas GW 17-yard FG (4th); Total offense: Duke 217, MICH 300; Ryan 21-81 rushing & 1 TD; Duke 4 TOs; Halftime: Duke, 7-0
S 30	South Carolina	Н	L	17-21	25,000	SCAR RB Muir GW 1-yard TD rush (0:40; 4th); SCAR RB Muir 18-87 rushing & 1 TD; SCAR DB Cole INT ends Duke final drive at SCAR 18 (0:00; 4th)
0 7	Army West Point	Α	W	10-7	31,000	Hicklin GW 9-yard TD pass from Davis (9:54; 4th); Calabrese 19-81 rushing; ARMY QB Lindell 218 total yards; Total offense: Duke 275, ARMY 288
0 14	Virginia	Α	W	13-6	25,000	Baglein GW 2-yard TD rush (2:05; 4th); Ryan 23-101 rushing & 1 TD; UVA OB Arnette 4-16, 85 yards; Total offense: Duke 278, UVA 186
0 21	Clemson	Н	L	7-13	28,000	CLEM RB Gore GW 9-yard TD rush (4th); CLEM RB Gore 26-98 rushing; Ryan 20-149 rushing; Total offense: Duke 322, CLEM 340; Halftime: 0-0
0 28	N.C. State (-/5)	Α	L	7-28	44,000	NCS OB Donnan 10-14, 98 yards & 2 TDs; Ryan 15-21 rushing & 1 TD; Calabrese 13-56 rushing; Biddle 15 tackles; Halftime: NCS, 21-0
N 4	Georgia Tech	Α	L	7-19	50,103	GT QB Eastman 7-11, 81 yards + 24-54 rushing & 1 TD; Woodall 12-25, 166 yards & 1 TD; Calabrese 11-57 rushing; Duke 5 TOs
N 11	Navy	N^2	W	35-16	30,000	Schafer 19-97 rushing & 2 TDs; Davis 2-4, 35 yards & 1 TD + 17-89 rushing & 1 TD; Total offense: Duke 407, NAVY 188; Halftime: NAVY, 10-7
N 18	North Carolina	Н	L	9-20	44,000	UNC QB Bomar 9-12, 111 yards & 1 TD + 21-73 rushing & 1 TD; Total offense: Duke 295, UNC 240; TOs: Duke 2, UNC 0; Calabrese 11-91 rushing

N¹ Raleigh, N.C.

N² Norfolk, Va.

	1st	2nd	3rd	4th	ОТ	Total
Duke	-	-	-	-	-	143
Opponents	-	-	-	-	-	153
TEAM STATIS	STICS			Duke	Орр	onents
SCORING				143		153
Points Per	Game			14.3		15.3
FIRST DOWNS				171		150
Rushing				109		84
Passing				53		59
Penalty				9		7
RUSHING YA	RDAGE			1,835		1,433
Yards gain		na		2.138		1,682
Yards lost				303		249
Rushing At				510		452
Average Pe				3.6		3.2
Average Pe				183.5		143.3
TDs Rushin				14		-
PASSING YA				1,204		1,163
Comp-Att-I			03	-183-12	80	-190-16
Average Pe				6.6	- 07	6.1
Average Pe				13.0		13.1
Average Pe				120.4		116.3
TDs Passin				5		6
TOTAL OFFE				3,039		2,596
Total Play				693		642
				4.4		4.0
Average P				303.9		259.6
Average P						
KICK RETURN				30-608		28-611
PUNT RETURN				29-254		21-227
INT RETURNS				16-65		12-105
KICK RETURN				20.3		21.8
PUNT RETURN)Ł		8.8		10.8
INT RETURN A				4.1		8.8
FUMBLES-LOS				25-13		17-6
PENALTIES-Ya				49-479		49-616
Average Pe	er Game			40.7		53.6
PUNTS-Yards			5	1-1,846	5	2-1,879
Average Pe				36.2		36.1
Net punt a						
KICKOFFS-Yar						
Average Pe	er Kick			_		_
Net kick av						_
TIME OF POSS	ESSION/	Game		-		_
3RD-DOWN Co	nversior	15				
3rd-Down I	Pct			-		-
4TH-DOWN Co	nversion	ıs		-		-
4th-Down	Pct			-		-
SACKS BY-Yar	ds			-		
TOUCHDOWNS	SCORED			19		21
FIELD GOALS-	ATTEMPT	S		4-13		4-11
ON-SIDE KICK				_		_
RED-ZONE SC				_		_
RED-ZONE TO		NS				_
PAT-ATTEMPTS			(17-19	9) 89%	(15-2	21) 71%
			,	,	,,,,,,	,

RUSHING										
Player	G	Att	Gain	Loss	Net	Ava 1	ΓD	l a	۸۰	/q/G
J. Calabrese	_	136	572	9	563	4.1	5		A	/g/G
F. Ryan		115	538	13	525	4.6	3	38		
P. Schafer		73	272	7	265	3.6	2	_		
L. Davis		70	292	96	196	2.8	2	_		
A. Woodall		84	341	172	169	2.0	0	_		
D. Baglien		21	62	0	62	3.0	1	_		
M. Courtillet	_	4	48	1	47	11.8	0	_		
J. Devonshire		6	13	0	13	2.2	1	_		
D. Abdella	_	1	0	5		-5.0	0	_		
PASSING										
Player	G	Effic	:	C-A-I	Pct	Yds	TD	Lg	A۱	rg/G
A. Woodall	-	-	7	79-150-9	.527	1,019	2	45		Ξ
L. Davis	-	-		14-32-3	.438	185	3	-		-
P. Schafer	-	_		0-1-0	.000	0	0	-		-
RECEIVING										
Player	G	No.		/ds	Avg	TD	ı	.g	A۱	/g/G
J. Dearth	_	20		284	14.2	0				
H. Carter	-	17		244	14.8	1		-		_
F. Ryan	_	10		127	12.7	1		_		-
E. Hicklin	_	9		91	10.1	1				
J. Hysong		8		133	16.3	1				
M. Courtillet	_	8		110	13.8	0		_		-
J. Calabrese	_	8		90	11.2	0		-		-
P. Schafer	-	7		37	5.3	1		-		-
J. Devonshire	_	3			20.7	0				_
D. Baglien	_	3		26	8.7	0				_
SCORING					_	_	_	_		
Player	TD	FG	Kick		Rcv	Pass	D	cp S		
J. Calabrese	5	0-0	0-0	0-0	0	0-0			0	30
B. Riesenfeld	0	4-13	17-18	0-0	0	0-0			0	29
F. Ryan	4	0-0	0-0	0-0	0	0-0			0	24
P. Schafer	3	0-0	0-0	0-0	0	0-0			0	18
L. Davis	2	0-0	0-0	0-1	0	0-0		-	0	12
D. Baglien	1	0-0	0-0	0-0	0	0-0			0	6
H. Carter	1	0-0	0-0	0-0	0	0-0		_	0	6
J. Devonshire	1	0-0	0-0	0-0	0	0-0			0	6
E. Hicklin	1	0-0	0-0	0-0	0	0-0		_	0	6
J. Hysong	1	0-0	0-0	0-0	0	0-0		-	0	6
PUNTING										
Plaver	No.	Yds	Ave	ı Lg	ТВ	FC	i20	50	+	Blk
D. Baglien	51	1.846	36.7						_	1
		.,								

147

156 114

99 55

19

0

152 25 47

30

18.4

26.0 22.8

19.8 27.5

19.0

15.0

3.0

0.0

9.5 5.0 Lg

49

49

19

15

27

KICKOFF RETURNS Player No

P. Schafer

A. Beath R. Hepler

F. Ryan D. Brannon J. Dixon

J. Calabrese

D. Baglien

M. Renneker

R. Hepler D. Brannon

A. Vann

PUNT RETURNS Player

16

Player	No.		Yds	Av	α	Т	D	Lo
A. Beath	6		4		.7		0	
D. Biddle	3		9	3.	0		0	-
D. Brannon	2		36	18.	0		0	3(
G. Wuerstle	2		16	8.	0		0	-
T. Edens	1		0	0.	0		0	-
L. Dempsey	1		0	0.	0		0	
A. Vann	1		0	0.	0		0	
FIELD GOALS								
Player F			1-19 20	-29 30	-39 40-	49		Lg Bii
B. Riesenfeld	4-13	.308			_	_		47 -
TOTAL OFFENS	E LEADE	RS						
Player	G	Play	s R	ush	Pass		Total	Avg/
A. Woodall	-		-	169	1,019		1,188	-
J. Calabrese	-		-	563	0		563	-
Player F. Ryan	-	525	127	0	99	0	751	
F. Ryan	-	525	127	0	99	0	751	
J. Calabrese	-	563	90	0	15	0	668	-
P. Schafer		265	37	0	147	0	449	
TACKLE LEADE	RS							
Player	G	UA	Α	Tot	TFL/Yds	Sa	cks/Yd	s PBI
- '								
CAUSED FUMB	LES							
-								
FUMBLE RECO	VERIES							
_								
_								
_								
_								

1968

Overall Record: 4-6 ACC: 3-4 (5th)

Head Coach: Tom Harp

Assistant Coaches: Jacque Hetrick (OC/OB), George Hill (DC/DL), Herschel Caldwell (DE), Carmen Falcone (LB), Sam Timer (DB), Harold Hunter (OL), Stan Crisson (OE), Bob Cox (Assistant), Jack Hall (Freshman)

Starting Lineup: OFFENSE: OB Leo Hart, TB Phil Asack, FB Don Baglien, FL Wes Chesson, WR Henley Carter, TE Jim Dearth, OT Ken Bombard, OT Art Morgan, C Bob Morris, OG J.B. Edwards, OG Ken Aoma; DE-FENSE: DE George Joseph, NG Frank Lilly, DT Chuck Grace, DT Fred Zirkle, DE Danny Rose, LB Dick Biddle, LB Ed Newman, DB Larry Davis, DB Tom Edens, DB Phil Singer, DB Ed Hicklin; SPECIAL TEAMS: K David Pugh, P Wes Chesson

Captain: J.B. Edwards | Team MVP: Henley Carter All-ACC: Dick Biddle¹, Henley Carter¹, Leo Hart¹

All-America: Dick Biddle^{HM}, Henley Carter^{HM}, Leo Hart^{HM} | Academic All-America: −

Miscellaneous Awards: -

S 21	South Carolina	Α	W	14-7	42,234	Hart 16-25, 214 yards & 1 TD; Carter 6-107 receiving & 1 TD; SCAR RB Muir 18-89 rushing & 1 TD; Total offense: Duke 298, SCAR 410
S 28	Michigan	Н	L	10-31	25,000	MICH RB Johnson 31-205 rushing & 2 TDs; Hart 11-29, 183 yards & 1 TD; Courtillet 8-166 receiving & 1 TD; Total offense: Duke 318, MICH 480
0 5	Maryland	N^1	W	30-28	21,000	Pugh GW 27-yard FG (0:00; 4th); Asack 8-87 rushing & 1 TD (61); Biddle & Lilly 14 tackles each; MD RB Lovett 26-140 rushing & 1 TD
0 12	Virginia	Н	L	20-50	22,000	UVA RB Anderson 24-183 rushing & 3 TDs; Chesson 11-176 receiving & 1 TD; Total offense: Duke 428, UVA 603; TOs: Duke 4, UVA 1
0 19	Clemson	Α	L	22-39	30,000	CLEM RB Gore 14-112 rushing & 1 TD; Asack 18-114 rushing; Hart 19-34, 316 passing & 2 TDs; Carter 13-209 receiving; Duke 7 TOs; Halftime: Duke, 7-6
0 26	Army West Point	Α	L	25-57	32,000	ARMY FB Jarvis 23-128 rushing & 2 TDs; ARMY HB Moore 12-93 rushing & 4 TDs; Chesson 6-110 receiving & 1 TD; Halftime: ARMY, 42-7
N 2	Georgia Tech	Н	W	46-30	25,000	Asack 40-140 rushing & 3 TDs (ACC single-game rush attempts record); GT WR Sias 6-143 receiving & 2 TDs; Total offense: Duke 594, GT 468
N 9	N.C. State	Н	L	15-17	25,000	NCS OB Klebe 15-86 rushing; Hart PAT rush failed after own 5-yard TD rush (3:40; 4th); Asack 29-82 rushing; Hart 2 total TDs (1 pass & 1 rush)
N 16	Wake Forest	Н	W	18-3	17,500	Hart 20-28, 282 yards & 2 TDs; Chesson 6-127 receiving & 1 TD (81); Total offense: Duke 465; WF 360; Duke defense 3 INTs & 2 FRs
N 23	North Carolina	Α	L	14-25	44,500	UNC QB Bomar 11-19, 179 passing & 2 TDs + 18-78 rushing & 1 TD; Biddle 25 tackles; Chesson 9-150 receiving; Total offense: Duke 415, UNC 411

N¹ Norfolk, Va.

1st 2nd	3rd 4th	OT Total
Duke – –		- 214
Opponents – –		- 287
TEAM STATISTICS	Duke	Opponents
SCORING	214	287
Points Per Game	21.4	28.7
FIRST DOWNS	232	118
Rushing	96	118
Passing	125	73
Penalty	11	4
RUSHING YARDAGE	1,580	2,590
Yards gained rushing	1,878	2,793
Yards lost rushing	298	203
Rushing Attempts	454	537
Average Per Rush	3.5	4.8
Average Per Game	158.0	259.0
TDs Rushing	19	
PASSING YARDAGE	2,653	1,65
Comp-Att-Int	186-346-14	110-221-1
Average Per Pass	7.7	7.5
Average Per Catch	15.3	15.0
Average Per Game	265.3	165.
TDs Passing	11	3
TOTAL OFFENSE	4,233	4,24
Total Plays	800	758
Average Per Play	5.3	5.6
Average Per Game	423.3	424.
KICK RETURNS: #-Yards	46-898	34-63
PUNT RETURNS: #-Yards	19-219	13-144
INT RETURNS: #-Yards	11-160	14-230
KICK RETURN AVERAGE	19.5	18.6
PUNT RETURN AVERAGE	11.5	11.
INT RETURN AVERAGE	14.5	16.4
FUMBLES-LOST	31-21	16-1
PENALTIES-Yards	40-340	52-49
Average Per Game	34.0	49.7
PUNTS-Yards	53-1,795	58-2,222
Average Per Punt	33.9	38.3
Net punt average		
KICKOFFS-Yards		
Average Per Kick	_	
Net kick average		
TIME OF POSSESSION/Game	_	-
3RD-DOWN Conversions	_	
3rd-Down Pct		
4TH-DOWN Conversions		
4th-Down Pct		
SACKS BY-Yards	_	-
TOUCHDOWNS SCORED	30	40
FIELD GOALS-ATTEMPTS	3-5	3-5
ON-SIDE KICKS		
RED-ZONE SCORES		
RED-ZONE TOUCHDOWNS	-	-
PAT-ATTEMPTS	(13-20) 65%	(24-30) 80%

RUSHING Player	G	Att	Gain	Loss	Net	Avg 1	D	Lg	Αv	g/G
P. Asack	-	168	698	8	690	4.1	8			_
D. Baglien	-	55	318	1	317	5.8	0	-		-
W. Chesson	-	50	176	26	150	3.0	2	-		-
H. Carter	-	20	115	0	115	5.8	1	-		-
D. Trice	-	35	151	36	115	3.3	3	-		-
L. Hart	-	102	329	227	102	1.0	3	-		-
J. Cappellano	-	23	89	0	89	3.9	2	-		-
R. Hepler		1	2	0	2	2.0	0			
PASSING										
Player	G	Effic		C-A-I					Αv	g/G
L. Hart				2-301-11		2,238	11	-		
D. Trice				24-44-3	.545	415	0			_
W. Chesson	_			0-1-0	.000	0	0	_		_
RECEIVING										
Player	G	No.	1	/ds	Avg	TD	ı	.g	Αv	g/G
H. Carter	-	65		392	13.7	2		-		_
W. Chesson	-	47	7	794	16.9	4		-		-
J. Dearth	-	29	4	137	15.1	4		-		-
M. Courtillet	-	18	- 7	278	15.4	1		-		-
D. Baglien	-	15		137	9.1	0		-		-
P. Asack	-	11	1	108	9.8	0		-		-
R. Hepler	-	1		7	7.0	0		7		-
SCORING										
SCURING										
Diavor	TD	FG	Kick	Duch	Pev	Dace	D.	n S	əf	Dte
Player P Asack	TD	FG	Kick		Rcv 1	Pass 0-0	D	p S		Pts 50
P. Asack	8	0-0	0-0	0-0	1	0-0		-	0	50
P. Asack W. Chesson	8	0-0 0-0	0-0 0-0	0-0 0-0	1 1	0-0 0-0		(p S	0	50 38
P. Asack W. Chesson J. Dearth	8 6 4	0-0 0-0	0-0 0-0	0-0 0-0 0-0	1 1 0	0-0 0-0		_	0	50 38 24
P. Asack W. Chesson J. Dearth L. Hart	8 6 4 3	0-0 0-0 0-0	0-0 0-0 0-0	0-0 0-0 0-0 2-2	1 1 0	0-0 0-0 0-0 3-4		=	0 0 0	50 38 24 22
P. Asack W. Chesson J. Dearth L. Hart H. Carter	8 6 4 3 3	0-0 0-0 0-0 0-0	0-0 0-0 0-0 0-0	0-0 0-0 0-0 2-2 0-0	1 1 0 0	0-0 0-0 0-0 3-4 0-0		- - - - -	0 0 0 0	50 38 24 22 20
P. Asack W. Chesson J. Dearth L. Hart H. Carter D. Pugh	8 6 4 3 3 0	0-0 0-0 0-0 0-0 0-0 2-4	0-0 0-0 0-0 0-0 0-0 13-18	0-0 0-0 0-0 2-2 0-0 0-0	1 0 0 1	0-0 0-0 0-0 3-4 0-0 0-0		- - - - - -	0 0 0 0 0	50 38 24 22 20 19
P. Asack W. Chesson J. Dearth L. Hart H. Carter D. Pugh D. Trice	8 6 4 3 3 0	0-0 0-0 0-0 0-0 0-0 2-4 0-0	0-0 0-0 0-0 0-0 0-0 13-18	0-0 0-0 0-0 2-2 0-0 0-0	1 0 0 1 0	0-0 0-0 0-0 3-4 0-0 0-0		- - - - -	0 0 0 0 0 0	50 38 24 22 20 19
P. Asack W. Chesson J. Dearth L. Hart H. Carter D. Pugh D. Trice J. Cappellano	8 6 4 3 3 0	0-0 0-0 0-0 0-0 0-0 2-4	0-0 0-0 0-0 0-0 0-0 13-18	0-0 0-0 0-0 2-2 0-0 0-0	1 0 0 1	0-0 0-0 0-0 3-4 0-0 0-0		- - - - - -	0 0 0 0 0	50 38 24 22 20 19
P. Asack W. Chesson J. Dearth L. Hart H. Carter D. Pugh D. Trice J. Cappellano M. Courtillet	8 6 4 3 3 0 3 2	0-0 0-0 0-0 0-0 0-0 2-4 0-0 0-0	0-0 0-0 0-0 0-0 13-18 0-0 0-0	0-0 0-0 0-0 2-2 0-0 0-0 0-0 0-0	1 0 0 1 0 0 0	0-0 0-0 0-0 3-4 0-0 0-0 0-4 0-0		- - - - - -	0 0 0 0 0 0 0	50 38 24 22 20 19 18 12 6
P. Asack W. Chesson J. Dearth L. Hart H. Carter D. Pugh D. Trice J. Cappellano	8 6 4 3 3 0 3 2	0-0 0-0 0-0 0-0 0-0 2-4 0-0	0-0 0-0 0-0 0-0 0-0 13-18 0-0	0-0 0-0 0-0 2-2 0-0 0-0 0-0 0-0	1 0 0 1 0 0	0-0 0-0 0-0 3-4 0-0 0-0 0-4 0-0		- - - - - - -	0 0 0 0 0 0	50 38 24 22 20 19 18
P. Asack W. Chesson J. Dearth L. Hart H. Carter D. Pugh D. Trice J. Cappellano M. Courtillet E. Mowry	8 6 4 3 3 0 3 2 1	0-0 0-0 0-0 0-0 0-0 2-4 0-0 0-0 0-0	0-0 0-0 0-0 0-0 13-18 0-0 0-0 0-0	0-0 0-0 0-0 2-2 0-0 0-0 0-0 0-0	1 0 0 1 0 0 0 0	0-0 0-0 0-0 3-4 0-0 0-0 0-4 0-0 0-0		- - - - - - - -	0 0 0 0 0 0 0	50 38 24 22 20 19 18 12 6
P. Asack W. Chesson J. Dearth L. Hart H. Carter D. Pugh D. Trice J. Cappellano M. Courtillet E. Mowry TEAM PUNTING	8 6 4 3 3 0 3 2 1 0	0-0 0-0 0-0 0-0 0-0 2-4 0-0 0-0 0-0 1-1 0-0	0-0 0-0 0-0 0-0 13-18 0-0 0-0 0-0 0-2 0-0	0-0 0-0 0-0 2-2 0-0 0-0 0-0 0-0 0-0	1 0 0 1 0 0 0 0 0	0-0 0-0 0-0 3-4 0-0 0-0 0-4 0-0 0-0 0-0		- - - - - - - - -	0 0 0 0 0 0 0 0	50 38 24 22 20 19 18 12 6 3 2
P. Asack W. Chesson J. Dearth L. Hart H. Carter D. Pugh D. Trice J. Cappellano M. Courtillet E. Mowry TEAM PUNTING Player	8 6 4 3 3 0 3 2 1 0 0	0-0 0-0 0-0 0-0 0-0 2-4 0-0 0-0 0-0 1-1 0-0	0-0 0-0 0-0 0-0 13-18 0-0 0-0 0-0 0-2	0-0 0-0 0-0 2-2 0-0 0-0 0-0 0-0 0-0 0-0	1 0 0 1 0 0 0 0	0-0 0-0 0-0 3-4 0-0 0-0 0-4 0-0 0-0		- - - - - - - -	0 0 0 0 0 0 0 0	50 38 24 22 20 19 18 12 6 3 2
P. Asack W. Chesson J. Dearth L. Hart H. Carter D. Pugh D. Trice J. Cappellano M. Courtillet E. Mowry TEAM PUNTING	8 6 4 3 3 0 3 2 1 0	0-0 0-0 0-0 0-0 0-0 2-4 0-0 0-0 0-0 1-1 0-0	0-0 0-0 0-0 0-0 13-18 0-0 0-0 0-0 0-2 0-0	0-0 0-0 0-0 2-2 0-0 0-0 0-0 0-0 0-0 0-0	1 0 0 1 0 0 0 0 0	0-0 0-0 0-0 3-4 0-0 0-0 0-4 0-0 0-0 0-0		- - - - - - - - -	0 0 0 0 0 0 0 0	50 38 24 22 20 19 18 12 6 3 2
P. Asack W. Chesson J. Dearth L. Hart H. Carter D. Pugh D. Trice J. Cappellano M. Courtillet E. Mowry TEAM PUNTING Player	8 6 4 3 0 3 2 1 0 0	0-0 0-0 0-0 0-0 0-0 2-4 0-0 0-0 0-0 1-1 0-0	0-0 0-0 0-0 0-0 13-18 0-0 0-0 0-0 0-2	0-0 0-0 0-0 2-2 0-0 0-0 0-0 0-0 0-0 0-0	1 0 0 1 0 0 0 0 0	0-0 0-0 0-0 3-4 0-0 0-0 0-4 0-0 0-0 0-0		- - - - - - - - -	0 0 0 0 0 0 0 0	50 38 24 22 20 19 18 12 6 3 2
P. Asack W. Chesson J. Dearth L. Hart H. Carter D. Pugh D. Trice J. Cappellano M. Courtillet E. Mowry TEAM PUNTING Player W. Chesson	8 6 4 3 0 3 2 1 0 0	0-0 0-0 0-0 0-0 0-0 2-4 0-0 0-0 0-0 1-1 0-0	0-0 0-0 0-0 0-0 13-18 0-0 0-0 0-0 0-2	0-0 0-0 0-0 2-2 0-0 0-0 0-0 0-0 0-0 0-0	1 0 0 1 0 0 0 0 0	0-0 0-0 0-0 3-4 0-0 0-0 0-4 0-0 0-0 0-0		- - - - - - - - -	0 0 0 0 0 0 0 0	50 38 24 22 20 19 18 12 6 3 2
P. Asack W. Chesson J. Dearth L. Hart H. Carter D. Pugh D. Trice J. Cappellano M. Courtillet E. Mowry TEAM PUNTING Player W. Chesson KICKOFF RETUR	8 6 4 3 3 0 0 2 1 0 0	0-0 0-0 0-0 0-0 0-0 2-4 0-0 0-0 0-0 1-1 0-0	0-0 0-0 0-0 0-0 0-0 13-18 0-0 0-0 0-0 0-0 0-0	0-0 0-0 0-0 2-2 0-0 0-0 0-0 0-0 0-0 0-0	1 1 0 0 1 0 0 0 0 0 0 0	0-0 0-0 0-0 3-4 0-0 0-0 0-4 0-0 0-0 0-0	i20 -	- - - - - - - - -	0 0 0 0 0 0 0 0	50 38 24 22 20 19 18 12 6 3 2 Bik
P. Asack W. Chesson J. Dearth L. Hart H. Carter D. Pugh D. Trice J. Cappellano M. Courtillet E. Mowry TEAM PUNTING Player W. Chesson KICKOFF RETUR Player	8 6 4 3 3 0 0 0 0 0 No. 53	0-0 0-0 0-0 0-0 0-0 2-4 0-0 0-0 0-0 1-1 0-0	0-0 0-0 0-0 0-0 0-0 13-18 0-0 0-0 0-0 0-2 0-0	0-0 0-0 0-0 2-2 0-0 0-0 0-0 0-0 0-0 0-0	1 0 0 1 0 0 0 0 0 0 0	0-0 0-0 0-0 3-4 0-0 0-0 0-4 0-0 0-0 0-0	i20 -	- - - - - - - - -	0 0 0 0 0 0 0 0	50 38 24 22 20 19 18 12 6 3 2 Bik
P. Asack W. Chesson J. Dearth L. Hart H. Carter D. Pugh D. Trice J. Cappellano M. Courtillet E. Mowry TEAM PUNTING Player W. Chesson KICKOFF RETUR Player L. Hicklin	8 6 4 3 3 0 0 0 0 0 No. 53	0-0 0-0 0-0 0-0 0-0 2-4 0-0 0-0 0-0 1-1 0-0	0-0 0-0 0-0 0-0 0-0 0-0 0-0 0-0 0-2 0-0 Ave 33.9	0-0 0-0 0-0 2-2 0-0 0-0 0-0 0-0 0-0 0-0	1 1 0 0 0 1 0 0 0 0 0 0 0 0 0 0 0 0 0 0	0-0 0-0 0-0 3-4 0-0 0-0 0-4 0-0 0-0 0-0	i20 – TD 0	- - - - - - - - -	0 0 0 0 0 0 0 0	50 38 24 22 20 19 18 12 6 3 2 Bik
P. Asack W. Chesson J. Dearth L. Hart H. Carter D. Pugh D. Trice J. Cappellano M. Courtillet E. Mowry TEAM PUNTING Player W. Chesson KICKOFF RETUR Player E. Hicklin K. Ocurtillet	8 6 4 3 3 0 3 2 1 0 0 0 8 8 8 8 8 8 8 8 8 8 8 8 8 8 8 8	0-0 0-0 0-0 0-0 0-0 2-4 0-0 0-0 0-0 1-1 0-0	0-0 0-0 0-0 0-0 0-0 13-18 0-0 0-0 0-2 0-0 Avi 33.9 Yds	0-0 0-0 0-0 2-2 0-0 0-0 0-0 0-0 0-0 0-0	1 1 0 0 0 0 1 1 0 0 0 0 0 0 0 0 0 0 0 0	0-0 0-0 0-0 3-4 0-0 0-0 0-4 0-0 0-0 0-0	i20 - TD 0	- - - - - - - - -	0 0 0 0 0 0 0 0	50 38 24 22 20 19 18 12 6 3 2 Bik
P. Asack W. Chesson J. Dearth L. Hart H. Carter D. Pugh D. Trice J. Cappellano M. Courtillet E. Mowry TEAM PUNTING Player W. Chesson KICKOFF RETUR Player E. Hicklin M. Courtillet W. Chesson	8 6 4 3 3 0 3 2 1 0 0 0 8 No. 53	0-0 0-0 0-0 0-0 0-0 2-4 0-0 0-0 0-0 1-1 0-0	0-0 0-0 0-0 0-0 0-0 13-18 0-0 0-0 0-2 0-0 Ave 33.9 Yds 553 123 90	0-0 0-0 0-0 2-2 0-0 0-0 0-0 0-0 0-0 0-0	1 1 0 0 0 1 0 0 0 0 0 0 0 0 0 0 0 0 0 0	0-0 0-0 0-0 3-4 0-0 0-0 0-4 0-0 0-0 0-0	i20 - TD 0 0 0	- - - - - - - - -	0 0 0 0 0 0 0 0	50 38 24 22 20 19 18 12 6 3 2 Bik
P. Asack W. Chesson J. Dearth L. Hart H. Carter D. Pugh D. Trice J. Cappellano M. Courtillet E. Mowry TEAM PUNTING Player W. Chesson KICKOFF RETUR Player E. Hicklin M. Courtillet W. Chesson L. Davis	8 6 4 3 3 0 3 2 1 0 0 0 8 No. 53	0-0 0-0 0-0 0-0 0-0 2-4 0-0 0-0 0-0 1-1 0-0	0-0 0-0 0-0 0-0 0-0 0-0 0-0 0-0 0-2 0-0 0-2 0-0 0-2 0-0 0-2 0-0 0-2 0-0 0-0	0-0 0-0 0-0 0-0 0-0 0-0 0-0 0-0 0-0 0-0	1 1 0 0 0 1 1 0 0 0 0 0 0 0 0 0 0 0 0 0	0-0 0-0 0-0 3-4 0-0 0-0 0-4 0-0 0-0 0-0	120 - TD 0 0 0	- - - - - - - - -	0 0 0 0 0 0 0 0	50 38 24 22 20 19 18 12 6 3 2 Bik 1
P. Asack W. Chesson J. Dearth L. Hart H. Carter D. Pugh D. Trice J. Cappellano M. Courtillet E. Mowry TEAM PUNTING Player W. Chesson KICKOFF RETUR Player E. Hicklin M. Courtillet W. Chesson L. Davis J. Cappellano	8 6 4 3 3 0 3 2 1 0 0 0 8 No. 53 No. 27 6 4 4 3	0-0 0-0 0-0 0-0 0-0 2-4 0-0 0-0 0-0 1-1 0-0	0-0 0-0 0-0 0-0 0-0 0-0 13-18 0-0 0-0 0-2 0-0 0-2 0-0 Ave 33.9 Yds 553 123 90 44	0-0 0-0 0-0 0-0 0-0 0-0 0-0 0-0 0-0 0-0	1 1 0 0 0 1 1 0 0 0 0 0 0 0 0 0 0 0 0 0	0-0 0-0 0-0 3-4 0-0 0-0 0-4 0-0 0-0 0-0	120 - TD 0 0 0 0	- - - - - - - - -	0 0 0 0 0 0 0 0	50 38 24 22 20 19 18 12 6 3 2 Bik 1 - - - - -
P. Asack W. Chesson J. Dearth L. Hart H. Carter D. Pugh D. Trice J. Cappellano M. Courtillet E. Mowry TEAM PUNTING Player W. Chesson KICKOFF RETUR Player H. Courtillet W. Chesson L. Davis J. Cappellano J. Dearth H. Carter	8 6 4 3 3 0 0 0 0 0 8 No. 27 6 4 4 4 3 3 1 1	0-0 0-0 0-0 0-0 0-0 2-4 0-0 0-0 0-0 1-1 0-0	0-0 0-0 0-0 0-0 0-0 13-18 0-0 0-0 0-0 0-2 0-0 Ave 33.9 Yds 553 123 90 44 57 22	0-0 0-0 0-0 0-0 0-0 0-0 0-0 0-0 0-0 0-0	1 1 0 0 0 1 1 0 0 0 0 0 0 0 0 0 0 0 0 0	0-0 0-0 0-0 3-4 0-0 0-0 0-4 0-0 0-0 0-0	120 - TD 0 0 0 0 0	- - - - - - - - -	0 0 0 0 0 0 0 0	50 38 24 22 20 19 18 12 6 3 2 Bik 1 Lg - - - - - - - - - - - - -
P. Asack W. Chesson J. Dearth L. Hart H. Carter D. Pugh D. Trice J. Cappellano M. Courtillet E. Mowry TEAM PUNTING Player W. Chesson KICKOFF RETUR Player E. Hicklin M. Courtillet W. Chesson L. Davis J. Cappellano J. Dearth H. Carter	8 6 4 3 3 0 0 0 0 0 8 No. 27 6 4 4 4 3 3 1 1	0-0 0-0 0-0 0-0 0-0 2-4 0-0 0-0 0-0 1-1 0-0	0-0 0-0 0-0 0-0 0-0 0-0 0-0 0-0 0-2 0-0 0-2 0-0 0-2 0-0 0-2 0-0 0-2 0-0 0-2 0-0 0-0	0-0 0-0 0-0 0-0 0-0 0-0 0-0 0-0 0-0 0-0	1 1 0 0 0 1 1 0 0 0 0 0 0 0 0 0 0 0 0 0	0-0 0-0 0-0 3-4 0-0 0-0 0-4 0-0 0-0 0-0	120 - TD 0 0 0 0 0 0	- - - - - - - - -	0 0 0 0 0 0 0 0	50 38 24 22 20 19 18 12 6 3 2 Bilk 1 - - - - - - - - - - - - -
P. Asack W. Chesson J. Dearth L. Hart H. Carter D. Pugh D. Trice J. Cappellano M. Courtillet E. Mowry TEAM PUNTING Player W. Chesson KICKOFF RETUR Player E. Hicklin M. Courtillet W. Chesson L. Davis J. Cappellano J. Dearth H. Carter	8 6 4 3 3 0 0 0 0 0 No. 53 2 1 0 0 0 2 7 6 4 4 4 3 1 1 1 1 1 1 1 1 1 1 1 1 1 1 1 1	0-0 0-0 0-0 0-0 0-0 2-4 0-0 0-0 0-0 1-1 0-0	0-0 0-0 0-0 0-0 0-0 0-0 0-0 0-0 0-0 0-2 0-0 0-2 0-0 0-2 0-0 0-2 0-0 0-2 0-0 0-0	0-0 0-0 0-0 0-0 0-0 0-0 0-0 0-0 0-0 0-0	1 1 0 0 0 0 0 0 0 0 0 0 0 0 0 0 0 0 0 0	0-0 0-0 0-0 3-4 0-0 0-0 0-4 0-0 0-0 0-0	120 - TD 0 0 0 0 0 0	- - - - - - - - -	0 0 0 0 0 0 0 0	50 38 24 22 20 19 18 12 6 3 2 Bik 1 Lg - - - - - - - - - - - - -
P. Asack W. Chesson J. Dearth L. Hart H. Carter D. Pugh D. Trice J. Cappellano M. Courtillet E. Mowry TEAM PUNTING Player W. Chesson KICKOFF RETUR Player E. Hicklin M. Courtillet W. Chesson L. Davis J. Cappellano J. Dearth H. Carter	8 6 4 3 3 0 0 3 2 1 0 0 0 53 No. 53 No. 53 No. 6 4 4 4 3 1 1 1 1 1 1 1 1 1 1 1 1 1 1 1 1	0-0 0-0 0-0 0-0 0-0 2-4 0-0 0-0 0-0 1-1 0-0	0-0 0-0 0-0 0-0 0-0 0-0 0-0 0-0 0-2 0-0 0-2 0-0 0-2 0-0 0-2 0-0 0-2 0-0 0-2 0-0 0-0	0-0 0-0 0-0 0-0 0-0 0-0 0-0 0-0 0-0 0-0	1 1 0 0 0 0 0 0 0 0 0 0 0 0 0 0 0 0 0 0	0-0 0-0 0-0 3-4 0-0 0-0 0-4 0-0 0-0 0-0	120 - TD 0 0 0 0 0 0	- - - - - - - - - -	0 0 0 0 0 0 0 0	50 38 24 22 20 19 18 12 6 3 2 Bik 1 Lg - - - - - - - - 22 7

18.0

20.0

20

20

M. Courtillet

J. Cappellano T. Edens

INTERCEPTIO	ONS									
Player	No.	Υ	ds		Avg		1	ΓD		Lg
E. Hicklin	2		38		19.0			0		
D. Biddle	2		36		18.0			0		-
D. Trice	2		36		18.0			0		-
J. Cappellano	2		0		0.0			0		-
P. Singer	1		34		34.0			0		34
T. Edens	1		13		13.0			0		13
M. Fitzpatrick	1		3		3.0			0		3
FIELD GOALS Player D. Pugh	FGM-A 2-4	Pct 1	-19 i	20-29 –	30-3	9 40	-49 -	50+ -	Lg _	Bik -
E. Mowry	1-1	1.000	-	-		-	-	-	-	-
TOTAL OFFER										
Player	G	Plays		Rush		ass		<u>Total</u>	A۱	rg/G
L. Hart				102	2,	238	2	,340		-
P. Asack				690		0		690		_
ALL PURPOS	E YARDA	GE LEADE	RS							
Player	G	Rush	Red	: P	R K	OR	IR	Total	A۱	rg/G
W. Chesson	_	150	794	1	0	90	0	1.034		_

1,014

G UA A Tot TFL/Yds Sacks/Yds PBU

CAUSED FUMBLES

TACKLE LEADERS

H. Carter

Player

Overall Record: 3-6-1 ACC: 3-3-1 (3rd)

Head Coach: Tom Harp

Assistant Coaches: Jacque Hetrick (OC/OB), George Hill (DC/LB), Carmen Falcone (DT), Alex Gibbs (DE), Harold Hunter (OL), John Gutekunst (Asst. OL), Stan Crisson (WR/Passing), Sam Timer (DB), Bob Cox (Assistant), Herschel Caldwell (Freshman)

Starting Lineup: OFFENSE: QB Leo Hart, RB Bill Thompson, TB Bob Zwirko, WE Wes Chesson, FL Marcel Courtillet, E Jim Dearth, OT Guy Johnson, OT Ken Bombard, C Bob Morris, OG John Dull, OG Dan Phelan; DEFENSE: DL Bob Shinn, DL Curt Rawley, DL Joe Sciulli, DL Bruce Mills, LB Paul Johnstone, LB John Kiefer, LB Phil Asack, DB Ernie Jackson, DB Rich Searl, DB John Cappellano, DB Mike Davies; SPECIAL TEAMS: K David Pugh, P Wes Chesson

Captain: Jim Dearth | Team MVP: Leo Hart

All-ACC: Leo Hart¹, Rich Searl¹

All-America: Leo Hart^{HM} | Academic All-America: John Cappellano^{HM}, Jim Dearth^{HM}, Curt Rawley^{HM}, Dave Trice^{HM}

Miscellaneous Awards: -

S 20	South Carolina	Α	L	20-27	42,791	SCAR OB Suggs 10-16, 107 yards + 15-98 rushing & 1 TD; Hart 20-34, 194 yards & 2 TDs; Total offense: Duke 306, SCAR 446
S 27	Virginia	Α	L	0-10	25,000	UVA RB Helman 32-158 rushing; UVA RB Lacey 21-94 rushing & 1 TD; Hart 11-26, 90 yards; Total offense: Duke 192, UVA 315
0 4	Pittsburgh	Н	L	12-14	18,000	PITT RB Esposito 25-76 rushing + 3-25 receiving & 1 TD; Duke PAT rush failed trailing 14-12 (7:10; 4th); Jackson 82-yard PR for TD
0 11	Wake Forest	Α	W	27-20	21,000	Asack 30-82 rushing & 2 TDs; Hart 21-28, 262 yards & 1 TD; WF RB Dolbin 13-96 rushing & 1 TD; Total offense: Duke 372, WF 343
0 18	Maryland	Α	L	7-20	26,700	MD RB Thomas 22-170 rushing & 1 TD; MD RB Miller 27-101 rushing; Hart 16-40 rushing & 1 TD; Total offense: Duke 245, MD 431
0 25	N.C. State	Α	T	25-25	32,700	Dearth PAT pass from Hart following Zwirko 20-yard TD rush to tie game, 25-25 (2:24; 4th); Cappellano 19-111 rushing; Zwirko 2 rushing TDs
N 1	Georgia Tech	Α	L	7-20	41,113	GT RB Cunningham 33-190 rushing; Zwirko 20-103 rushing; Courtillet 10-158 receiving; Hart 275 passing yards; TOs: Duke 6, GT 2
N 8	Clemson	Н	W	34-27	22,000	Zwirko 19-104 rushing & 1 TD; Hart 11-46 rushing & 3 TDs; CLEM RB Yauger 31-141 rushing; Davies INT ends CLEM final drive at Duke 26 (4th)
N 15	Virginia Tech	N^1	L	12-48	23,000	VT RB Tiberio 10-170 rushing & 1 TD; VT RB Edwards 14-105 rushing & 3 TDs; Zwirko 14-61 rushing & 1 TD; VT 469 rushing yards
N 22	North Carolina	Н	W	17-13	44,000	Phelan recovers UNC onside kick attempt (0:50; 4th); Chessan 53-yard TD rush on "shoestring play" (0:30; 3rd); Total offense: Duke 298, UNC 460

N¹ Norfolk, Va.

	1st	2nd	3rd	4th	OT.	Total
Duke	37	28	36	60	-	161
Opponents	34	70	42	78	-	224
TEAM STATE	STICS			Duke	Орр	onents
SCORING				161		224
Points Per	Game			16.1		22.4
FIRST DOWNS				181		197
Rushing				79		136
Passing				90		53
Penalty				12		8
RUSHING YA	RDAGE			1,310		2,910
Yards gain	ed rushi	ng		1,742		3,105
Yards lost	rushing			432		195
Rushing At	tempts			440		597
Average Po	er Rush			3.4		4.9
Average Po	er Game			131.0		291.0
TDs Rushir	ng			15		
PASSING YA	RDAGE			1,725		1,112
Comp-Att-	Int		153	-283-11	7	1-159-10
Average Po	er Pass			6.1		7.0
Average Po				11.3		15.2
Average Po				172.5		111.2
TDs Passin				6		1
TOTAL OFFE				3,035		4,022
Total Play				723		756
Average P				4.2		5.3
Average P				303.5		402.2
KICK RETURN				38-649		36-596
PUNT RETURI				20-260		22-164
INT RETURNS				10-101		11-75
KICK RETURN				17.1		16.6
PUNT RETURI				13.0		7.5
INT RETURN /				10.1		6.8
FUMBLES-LOS				20-10		25-15
PENALTIES-Ya				50-508		61-634
Average Po	er Game			50.8		63.4
PUNTS-Yards			65	-2,436	5	3-1,983
Average Po				37.5		37.4
Net punt a						
KICKOFFS-Yar						
Average Po						
Net kick a		/o				
TIME OF POSS						
3RD-DOWN Co		ns				
3rd-Down						
4TH-DOWN Co		ns				-
4th-Down						
SACKS BY-Yar				-		
TOUCHDOWNS				22		28
FIELD GOALS-		15		4-9		11-14
ON-SIDE KICK						
RED-ZONE SC						
RED-ZONE TO		NS		-	/00 -	
PAT-ATTEMPT	S		(16-22	2) 73%	(22-2	8) 78%

RUSHING										
Player	G	Att	Gain	Loss	Net	Avg	TD	Lg	Δ	/g/G
B. Zwirko		94	513	9	504	5.4	4	-		-
J. Cappellano	_	71	318	1	317	4.5	1	_		_
P. Asack	_	66	233	4	229	3.5	2	_		
W. Chesson	-	21	162	43	119	5.7	1	53		_
R. McDow		18	94	1	93	5.2	0			_
D. Baglien		20	71	0	71	3.5	0	_		_
R. Hepler	_	7	17	0	17	2.4	0	_		_
D. Satyshur	_	34	83	93	-10	-0.3	0	_		_
L. Hart		109	251	281	-30	-0.3	7	_		_
L. Huit		107		LUI		0.5				
PASSING										
Player	G	Effic		C-A-I	Pcf	Yds	s TD	La	A۱	/g/G
L. Hart				5-268-9				59		_
D. Satyshur	-			8-14-1				_		_
W. Chesson	_			0-1-0			0 0	_		_
RECEIVING										
Player	G	No.	γ	/ds	Avg	TD	L	.g	A۱	/g/G
M. Courtillet	_	45	4	189	10.9	2		_		_
W. Chesson	_	43	5	525	12.4	3		_		-
J. Dearth	-	20		261	13.0	0		_		-
J. Cappellano	-	18	1	88	10.4	0		-		-
R. Hepler	-	12	1	127	10.6	1		_		-
D. Baglien	_	6		45	7.5	0		_		-
B. Zwirko	_	4		20	5.0	0		_		-
B. Bochow	_	3		44	14.7	0		_		-
R. McDow	-	2		26	13.0	0		-		-
SCORING										
Player	TD	FG	Kick	Rush	Rcv	Pass	s Dx	p S	af	Pts
L. Hart	7	0-0	0-0	0-0	0	0-		-	0	42
D. Pugh	0	4-9	15-19	0-1	0	0-0)	-	0	27
W. Chesson	4	0-0	0-0	0-0	0	0-0)	-	0	24
B. Zwirko	4	0-0	0-0	0-0	0	0-0)	-	0	24
P. Asack	2	0-0	0-0	0-0	0	0-0)	-	0	12
M. Courtillet	2	0-0	0-0	0-0	0	0-0		-	0	12
J. Cappellano	1	0-0	0-0	0-0	0	0-0)	-	0	6
R. Hepler	1	0-0	0-0	0-0	0	0-0)	-	0	6
E. Jackson	1	0-0	0-0	0-0	0	0-0)	-	0	6
J. Dearth	0	0-0	0-0	1-1	0	0-0)	-	0	2
D. Satyshur	0	0-0	0-0	0-0	0	0-	1	-	0	0
PUNTING										
Player	No.	Yds	Avg		TB	FC	i20	50		Blk
W. Chesson	64	2,405	37.6		-	-	-		_	0
M. Davies	1	31	31.0) 31	-	-	-			0
KICKOFF RETU	IRNS									
Player	No.		Yds		Avg		TD			Lg
B. Zwirko	22		407		18.5		0			
D. Baglien	5		112		22.4		0			30
W. Chesson	3		47		15.7		0			-
M Davies	3		36		12.0		0			

12.0

12.0

8.0

36

24

M. Davies

W. McKee

R. Hepler

J. Dearth R. Searl

PUNT RETUR Plaver	No.	,	Yds	A۱	va	1	ΓD	Lo
R. Searl	13		115	8	.8		0	_
B. Zwirko	6		62	10	.3		0	-
E. Jackson	1		83	83	.0		1	83
M. Davies	1		0	0	.0		0	-
INTERCEPTION	ONS							
Player	No.		Yds	A	vg	1	ΓD	Lg
R. Searl	4		92	23	.0		0	4
E. Jackson	4		2	0	.5		0	-
D. Trice	1		7	7	.0		0	7
M. Davies	1		0	0	.0		0	-
FIELD GOALS	6							
Plaver	FGM-A	Pct	1-19 20)-29 3	0-39 40-	49	50+	Lg Bil
D. Pugh TOTAL OFFEI Player	4-9 NSE LEAD G	.444	- s R	ush	Pass		Total	Avg/G
D. Pugh TOTAL OFFEI Player L. Hart B. Zwirko	NSE LEAD	.444 ERS			Pass 1,642		Total 1,612 504	Avg/G
D. Pugh TOTAL OFFEI Player L. Hart B. Zwirko	NSE LEAD G - -	.444 ERS Plays		-30	1,642		1,612	Avg/6
D. Pugh TOTAL OFFEI Player L. Hart B. Zwirko ALL PURPOS	NSE LEAD G - - E YARDA	.444 ERS Plays GE LEAD	ERS	-30 504	1,642		1,612 504	
D. Pugh TOTAL OFFEI Player L. Hart B. Zwirko ALL PURPOS Player	NSE LEAD G - -	.444 ERS Plays GE LEAD Rush	ERS Rec	-30 504 PR	1,642 0 KOR	IR	1,612 504 Total	
D. Pugh TOTAL OFFEI Player L. Hart B. Zwirko ALL PURPOS Player B. Zwirko	NSE LEAD G - - E YARDA	.444 ERS Plays GE LEAD	ERS	-30 504	1,642		1,612 504	
D. Pugh TOTAL OFFEI Player L. Hart B. Zwirko ALL PURPOS Player B. Zwirko W. Chesson TACKLE LEAI	NSE LEAD G - - E YARDAG G -	.444 ERS Plays	ERS Rec 20	-30 504 PR 62	1,642 0 KOR 407	IR 0 0	1,612 504 Total 993 691	Avg/G
D. Pugh TOTAL OFFEI Player L. Hart B. Zwirko ALL PURPOS Player B. Zwirko W. Chesson	NSE LEAD G E YARDAG G DERS	.444 ERS Plays	ERS Rec 20 525	-30 504 PR 62 0	1,642 0 KOR 407 47	IR 0 0	1,612 504 Total 993 691	Avg/G
D. Pugh TOTAL OFFEI Player L. Hart B. Zwirko ALL PURPOS Player B. Zwirko W. Chesson TACKLE LEAI	NSE LEAD G E YARDAG G DERS G	.444 ERS Plays	ERS Rec 20 525	-30 504 PR 62 0	1,642 0 KOR 407 47	IR 0 0	1,612 504 Total 993 691	Avg/G
D. Pugh TOTAL OFFEI Player L. Hart B. Zwirko ALL PURPOS Player B. Zwirko W. Chesson TACKLE LEAI Player —	E YARDAG C DERS G G G G G G G G G G G G G	.444 ERS Plays	ERS Rec 20 525	-30 504 PR 62 0	1,642 0 KOR 407 47	IR 0 0	1,612 504 Total 993 691	Avg/G

1970

Overall Record: 6-5 ACC: 5-2 (2nd)

Head Coach: Tom Harp

Assistant Coaches: Jacque Hetrick (OC/OB), George Hill (DC/LB), Carmen Falcone (Asst. DL), Alex Gibbs (DB), Harold Hunter (OL), Stan Crisson (WR/Passing), Ron Snyder (DL), Bob Cox (Assistant), Herschel Caldwell (Assistant), John Gutekunst (Freshman)

Starting Lineup: OFFENSE: OB Leo Hart, FB Steve Jones, TB Bill Thompson, FL Wes Chesson, E Brad Evans, E Bill Baker, OT Willie Clayton, OT Ed Newman, C Dale Grimes, OG Bob Fitch, OG Fred Rojas; DEFENSE: DL Bob Shinn, DL Bruce Mills, DL Thomas Harris, DL Curt Rawley, LB Dick Biddle, LB Phil Asack, LB Lanny Murdock, DB John Cappellano, DB Rich Searl, DB Ernie Jackson, DB Mike Davies; SPECIAL TEAMS: K David Wright & David Pugh, P Wes Chesson

Captains: Dick Biddle & Leo Hart | Team MVP: Leo Hart

All-ACC: Dick Biddle¹, Wes Chesson¹, Leo Hart¹, Bruce Mills¹, Rich Searl¹

All-America: Dick Biddle³, Wes Chesson^{HM}, Leo Hart^{HM}, Bruce Mills^{HM}, Rich Searl^{HM} | Academic All-America: Curt Rawley¹

Miscellaneous Awards: -

S 12	Florida	N ¹	L	19-21	53,841	FLA QB Reaves 14-27, 230 yards; FLA RB Durrance 22-56 rushing & 2 TDs; Jones 13-104 rushing & 1 TD; Hart 21-36, 228 yards & 1 TD
S 19	Maryland	Н	W	13-12	12,877	Wright GW 45-yard FG (0:01; 4th); Hart 24-38, 254 yards & 1 TD; Chesson 10-93 receiving; MD WR Seymore 6-138 receiving & 1 TD
S 26	Virginia	Н	W	17-7	24,478	Jones 32-112 rushing & 1 TD; Chesson 8-106 receiving; 1st downs: Duke 25, UVA 10; Total offense: Duke 452, UVA 253; Halftime: UVA, 7-3
0 3	Ohio State (-/1)	Α	L	10-34	86,123	OHST RB Hayden 26-165 rushing; OHST RB Brockington 28-117 rushing & 1 TD; Total offense: Duke 249, OHST 481; Halftime: OHST, 6-3
0 10	West Virginia (-/11)	Α	W	21-13	35,000	Jones 22-98 rushing & 2 TDs; Thompson 23-93 rushing; WVU RB E. Williams 24-99 rushing; Total offense: Duke 318, WVU 273
0 17	N.C. State	Α	W	22-6	26,400	Jones 18-74 rushing & 1 TD; Thompson 15-69 rushing; Wright 51-yard FG; Biddle & Searl 1 INT each; Total offense: Duke 273, NCS 167
0 24	Clemson	Α	W	21-10	30,000	Jones 38-171 rushing + 2-21 receiving & 1 TD; Chesson 13-149 receiving; Total offense: Duke 546, CLEM 316; Halftime: CLEM, 10-7
0 31	Georgia Tech	Н	L	16-24	32,650	GT DB Beavers 75-yard INT return for TD (0:40; 4th); Thompson 3-74 rushing & 1 TD (73); Chesson 8-142 receiving; Total offense: Duke 420, GT 345
N 7	Wake Forest	Н	L	14-28	28,600	WF RB Garrett 23-141 rushing & 2 TDs; WF QB Russell 179 total yards; Hart 2 rushing TDs; Total offense: Duke 330, WF 425; Duke 5 TOs
N 14	South Carolina	Α	W	42-38	42,454	Bosetti GW 2-yard TD run (2:00; 4th); Murdock INT ends SCAR final drive (1:05; 4th); Bosetti 42-138 rushing & 3 TDs; Chesson 10-189 receiving & 2 TDs
N 21	North Carolina	Α	L	34-59	48,600	UNC RB McCauley 47-279 rushing & 5 TDs; Chesson 5-150 receiving & 1 TD (63); 1st downs: Duke 13, UNC 26; Total offense: Duke 356, UNC 616

N1 Jacksonville, Fla.

	1st	2nd	3rd	4th	OT.	Total
Duke	13	60	60	96	-	229
Opponents	51	73	80	48	-	252
TEAM STATI	STICS			Duke	Орр	onents
SCORING				229		252
Points Per	Game			20.8		22.9
FIRST DOWNS				235		201
Rushing				103		126
Passing				113		67
Penalty				19		8
RUSHING YA	RDAGE			1,884		2,458
Yards gain	ed rushi	ng		2,153		2,595
Yards lost				269		137
Rushing At	tempts			546		578
Average Po	er Rush			3.5		4.3
Average Po				171.2		223.4
TDs Rushir	ng			18		24
PASSING YA	RDAGE			2,265		1,443
Comp-Att-	Int		184	l-317-14	105	-225-21
Average Po				7.1		6.4
Average Po	er Catch			12.3		13.7
Average Po	er Game			205.9		131.2
TDs Passin	g			10		6
TOTAL OFFE	NSE			4,149		3,901
Total Play	S			863		803
Average P	er Play			4.8		4.9
Average P	er Game	•		377.2		354.6
KICK RETURN	S: #-Yar	ds		39-751		43-819
PUNT RETURI	NS: #-Yaı	rds		34-365		18-200
INT RETURNS	: #-Yard:	S		21-		14-
KICK RETURN	AVERAG	E		19.2		19.0
PUNT RETURI	N AVERA	GE		10.7		11.1
INT RETURN A	AVERAGE			-		-
FUMBLES-LOS	T			27-16		18-9
PENALTIES-Ya	ırds			42-410		56-582
Average Po	er Game			37.3		52.9
PUNTS-Yards			53	3-2,035	5	7-2,229
Average Po	er Punt			38.4		39.1
Net punt a	verage			-		
KICKOFFS-Yar	ds			_		
Average Po	er Kick			-		
Net kick a	verage					
TIME OF POSS	SESSION/	'Game		-		_
3RD-DOWN Co	onversio	ns		_		_
3rd-Down	Pct			-		_
ATH-DOWN C	onversio	ns		-		_
410-DOMN CO				-		-
4th-Down	Pct			_		_
4th-Down	ds)		28		30
4th-Down SACKS BY-Yar	ds S SCOREI			28 11-25		
4th-Down SACKS BY-Yar TOUCHDOWNS	ds S SCOREI ATTEMP					
4th-Down SACKS BY-Yar TOUCHDOWNS FIELD GOALS	ds S SCOREI ATTEMP S					
4th-Down SACKS BY-Yar TOUCHDOWNS FIELD GOALS- ON-SIDE KICK	ds S SCOREI ATTEMP S ORES	TS .				30 6-13 - -

RUSHING										
Player	G	Att	Gain	Loss	Net	Avg	TD	Lg	Avg/	G
S. Jones	-	203	866	12	854	4.3	8	38		=
B. Thompson	-	99	469	12	457	4.6	1	73		-
A. Bosetti	-	61	226	5	221	3.6	0	30		_
L. Hart	-	103	275	196	79	0.8	4	25		_
W. Chesson	_	24	110	27	83	3.4	3	17		_
D. Satyshur	_	22	88	9	79	3.6	0	13		_
B. Zwirko	_	15	52	2	50	3.3	0	13		_
J. Johnston	_	13	51	2	49	3.7	0	8		_
B. Evans		3	5	4	1	0.3	1	3		_
R. Searl		1	5	0	5	5.0	0	5		_
T. Ussery		1	3	0	3	3.0	1	3		_
N. Baydoun	_	1	3	0	3	3.0	0	3		_
N. Dayuouii						3.0	-			_
PASSING										
Player	G	Effic		C-A-I	Pct	Vd	s TD	la	Avg/	c
L. Hart				-308-12		2,236			Avg/	_
D. Satyshur			- 100	2-6-1	.333					_
B. Evans				2-2-0			7 2	_		_
				0-1-1	.000		0 0			_
S. Jones				0-1-1	.000) 0	_		_
RECEIVING										
Player	G	No.	v	'ds	Avg	TD		.q	Ava l	r
W. Chesson	-	74	1.0		14.6	3		. y .5	Avg/	_
					10.9					_
B. Baker		27		94		1		8		_
S. Jones		22		23	10.1	2		0		_
B. Evans	÷	21		214	10.2	1		26		-
D. Satyshur		19		80	14.7	2		6		_
D. Phelan		8		79	9.8	1		26		
J. Johnston		4		57	5.2	0		21		_
A. Bosetti		4		7	1.7	0		7		_
B. Thompson	_	3		16	5.3	0		12		_
T. Ussery	_	1		15	15.0	0		5		_
N. Baydoun	_	1		0	0.0	0				_
SCORING					_	_	_	_		
Player	TD	FG	Kick	Rush	Rcv	Pass		p Sa		_
S. Jones	10	0-0	0-0	0-0	0	0-0			- 6	
D. Pugh	0	6-10	18-20	0-0	0	0-0			- 3	
A. Bossetti	4	0-0	0-0	0-0	0	0-0			- 2	
L. Hart	3	0-0	0-0	1	0	0-0			- 2	_
W. Chesson	3	0-0	0-0	0-0	0		1		- 2	_
D. Wright	0	5-15	2-2	0-0	0	0-0				7
D. Satyshur	2	0-0	0-0	0-0	0					4
B. Evans	2	0-0	0-0	0-0	0	0-0)			2
B. Thompson	1	0-0	0-0	0-0	0		•			8
T. Ussery	1	0-0	0-0	0-0	0	0-0)	_	_	6
D. Phelan	1	0-0	0-0	0-0	0	0-0)	-	-	6
B. Baker	1	0-0	0-0	0-0	0	0-0)			6
DUNTING										
PUNTING		V.1					100			4.
Player	No.	Yds	Avg		TB	FC	i20	50-		_
W. Chesson	36	1,353	37.6							0
S. Jones	15	643	42.9		_	_	_	-		1
M. Davies	1	39	39.0	39	_	_	_		-	0

	TURNS	V.1.			TD	
Player S. Jones	No. 15	Yds 366		vg 1.4	TD 0	Lg 35
s. Jones R. Searl	7	129		3.3	0	24
	7	95		3.5 3.5	0	17
R. Lebby	3				0	
E. Jackson		53		7.6	0	22
B. Evans B. Baker	2	44 25		1.6	0	16 20
	1			2.5	0	
T. Ussery	1	22 17		2.0	0	22 17
M. Davies	I	17	I	7.0	0	- 17
PUNT RETUR	NC.					
Player	No.	Yds	Δ	vq	TD	Lg
R. Searl	27	222		3.2	0	20
E. Jackson	5	112		2.4	0	69
J. Cappellano		39		9.0	0	39
M. Davies	1	0		0.0	0	-
Davies						
INTERCEPTION	DNS					
Player	No.	Yds	A	vg	TD	Lg
R. Searl	7	78		1.1	0	
M. Davies	3	12	. 4	1.0	0	-
D. Biddle	2	38	19	0.0	0	-
P. Asack	2	15		7.5	0	-
L. Murdock	2	10	5	5.0	0	-
R. Lebby	1	83	83	3.0	0	83
B. Hanenberg	1	16	16	5.0	0	16
B. Mills	1	0		0.0	0	-
M. Peck	1	0		0.0	0	_
FIELD GOALS						
rield GUAL: Player		Pct 1-19	20-20 3	n-30 4n-	40 50±	La Blk
D. Pugh	6-10	.600 -		-		
D. Wright	5-15	.333 -		_		
51 1111giil	0.0	.000				
TOTAL OFFE	NSE LEAD					
Player	G	Plays	Rush	Pass	Total	Avg/G
	_	-	79	2,236	2,315	_
L. Hart S. Jones			854	_	854	

J. Cappellano 2, E. Jackson 2, R. Parris 1, M. Peck 1, R. Searl 1, B. Shinn 1, J.

FUMBLE RECOVERIES

Tomancheck 1

Overall Record: 6-5 ACC: 2-3 (t3rd)

Head Coach: Mike McGee

Assistant Coaches: Max Urick (OB), Bob Bossons (OL), Marty Pierson (WR), Jerry McGee (DB), Larry Thompson (LB), Joe Robinson (DL)

Starting Lineup: OFFENSE: OB Dennis Satyshur, RB Steve Jones, C Dale Grimes, G Willie Clayton, G Gary Heady, T John Dull, T Brad Evans, E Bill Baker, E Dan Phelan, RB Bob Zwirko, SE Brad Evans; DEFENSE: DE Melvin Parker, DE Jerry Giffin, DT Bob Parrish, DT Ed Newman, DT Bruce Mills, LB Paul Johnstone, LB Lanny Murdock, DB Bill Hanenberg, DB Ernie Jackson, DB Rich Searl, DB Mike Davies; SPECIAL TEAMS: K David Wright, P Ernie Jackson

Captains: Rich Searl, Lanny Murdock & Dennis Satyshur | Team MVP: Ernie Jackson

All-ACC: Bill Hanenberg¹, Ernie Jackson¹, Ed Newman¹, Rich Searl¹

All-America: Ernie Jackson², Ed Newman^{HM}, Rich Searl^{HM} | Academic All-America: -

Miscellaneous Awards: ACC Player of the Year (Ernie Jackson)

S 11	Florida	N^1	W	12-6	51,677	Jones 40-204 rushing; Total offense: Duke 288, FLA 353; Wright 4 FGs; Duke defense 3 INTs & 3 FRs; FLA QB Reaves 253 yards passing
S 18	South Carolina (-/19)	Н	W	28-12	35,113	Jones 37-125 rushing & 2 TDs; Jackson 30-yard INT return for TD + 74-yard PR for TD; Total offense: Duke 180; SCAR 294; Duke defense 3 INTs
S 25	Virginia (20/-)	Α	W	28-0	18,500	Jones 23-140 rushing & 2 TDs; Satyshur 5-5, 61 yards; Halftime: Duke, 7-0; Total offense: Duke 283, UVA 271; UVA 6 TOs; Hanenberg 2 INTs
0 2	Stanford (19/10)	Α	W	9-3	61,000	Jackson 54-yard INT return for TD; Thompson 13-50 rushing; Zwirko 11-46 rushing; Jones DNP (injury); Total offense: Duke 139, STAN 362
0 9	Clemson (14/-)	N	L	0-3	20,000	CLEM K Siegler 39-yard FG (:10; 3rd); TOs: Duke 4, CLEM 2; Searl 18-53 rushing; Satyshur 8-17, 130 yards; Total offense: Duke 242, CLEM 225
0 16	N.C. State	Н	W	41-13	28,174	Thompson 21-125 rushing & 2 TDs; Satyshur 7-10, 133 yards & 1 TD + 1 TD rush; Halftime: Duke, 28-7; Total offense: Duke 366, NCS 248
0 23	Navy (10/-)	Α	L	14-15	24,844	NAVY K Lanning GW PAT after FB Pease 3-yard TD pass from QB Stuvek (:29; 4th); Jackson 17-83 rushing & 1 TD; Duke 7 TOs
0 30	Georgia Tech	Α	L	0-21	49,886	GT RB Lang 14-68 rushing & 2 TDs; GT RB Horne 20-114 rushing; Jones 23-123 rushing; Duke 3 TOs; Total offense: Duke 260, GT 366
N 6	West Virginia	Н	W	31-15	30,150	Johnston 24-123 rushing; Jones 26-98 rushing & 2 TDs; Jackson 14-76 rushing; Total offense: Duke 409, WVU 320; Duke defense 5 INTs
N 13	Wake Forest	Α	L	7-23	32,000	WF RB Garrett 18-131 & 2 TDs; WF 23 points in 3rd quarter; Halftime: Duke, 7-0; Total offense: Duke 292, WF 350; Duke 3 TOs
N 20	North Carolina	Н	L	0-38	51,500	UNC RB Jolley 24-159 rushing & 3 TDs; Jones 18-79 rushing; Searl 8-24, 111 yards + 32-67 rushing; Total offense: Duke 274, UNC 376

N¹ Tampa, Fla.

1st

2nd

3rd

4th

Total

	1st	2nd	3rd	4th	Tota
Duke	43	59	31	37	170
Opponents	0	34	64	51	149
TEAM STATIST	ics		Duke	0	pponents
SCORING			170		149
Points Per G	ame		15.5		13.5
FIRST DOWNS			156		194
Rushing			106		10
Passing			44		84
Penalty			6		9
RUSHING YAR	DAGE		2,174		1,748
Yards gained	rushin	1	2,492		2,135
Yards lost ru	shing		318		387
Rushing Atte	mpts		598		537
Average Per	Rush		3.6		3.3
Average Per			197.6		158.9
TDs Rushing			17		1
PASSING YARI	AGE		907		1,665
Comp-Att-Int			61-138-13	13	33-263-20
Average Per			6.6		6.3
Average Per			14.9		12.5
Average Per	Game		82.4		151.3
TDs Passing			2		-
TOTAL OFFENS			3,081		3,413
Total Plays			736		800
Average Per	Play		4.2		4.3
Average Per			280.1		310.2
KICK RETURNS:		s	31-609		33-643
PUNT RETURNS			34-317		27-136
INT RETURNS: ‡			_		-
KICK RETURN A			19.6		19.4
PUNT RETURN A			9.3		5.0
INT RETURN AV			_		-
FUMBLES-LOST			29-15		29-1
PENALTIES-Yard	s		54-443		42-43
Average Per			40.3		39.5
PUNTS-Yards	• • • • • • • • • • • • • • • • • • • •		66-2,399		63-2,289
Average Per	Punt		36.3		36.3
Net punt ave			-		-
KICKOFFS-Yards			_		
Average Per			_		
Net kick ave			_		
TIME OF POSSES		ame	_		
3RD-DOWN Con			_		-
3rd-Down Pc			_		
4TH-DOWN Con		:	_		
4th-Down Pc			_		_
SACKS BY-Yards					
TOUCHDOWNS S			22		18
FIELD GOALS-AT		:	6-13		6-13
ON-SIDE KICKS	ILMIFIS)	0-13		0-1.
RED-ZONE SCOR	EC				
		ıc			
RED-ZONE TOUC	חשטשוו	ıs	(20-22) 010/	/1	- 4-18) 78%
PAT-ATTEMPTS			(20-22) 91%	(14	+-10) (b%

RUSHING										
Player	G	Att	Gain	Loss	Net	Avg	TD		Lg	Avg/G
S. Jones	7	193	886	25	861	4.5	6	,	35	123.0
E. Jackson	-	65	375	15	360	5.5	5	,	83	-
W. Thompson	-	67	341	0	341	5.0	4	1	63	-
J. Johnston	-	82	297	11	286	3.4	C	1	18	-
R. Searl	11	75	275	89	186	2.5	1		21	16.9
A. Bosetti	-	12	29	6	23	1.9	C	1	6	-
R. McDow	-	3	25	9	16	5.3	C	1	11	-
G. Garvin	-	3	6	0	6	2.0	C	1	3	-
J. Forbis	-	1	2	0	2	2.0	C	1	2	-
J. Spoganetz	-	5	14	17	-3	-0.6	()	12	-
D. Satyshur	9	60	105	146	-41	-0.7	1		13	-4.6
PASSING										
Player	G	Eff	ic	C-A-I	Po	t Yo	ls 1	ΓD	Lg	Avg/G
D. Satyshur	9		-	41-84-8	.48	8 6	31	2	_	70.1
R. Searl	11		-	16-47-4	.34	0 2	21	0	-	20.1
S. Jones	7		-	3-4-0	.75	0 4	14	0	-	6.3
J. Spoganetz	-		-	1-3-1	.33	3	11	0	-	-

RECEIVING							
Player	G	No.	Yds	Avg	TD	Lg	Avg/G
D. Phelan	-	17	273	16.0	0	28	-
B. Baker	-	17	238	14.0	0	26	-
R. McDow	-	8	99	12.4	1	18	-
B. Evans	-	5	114	22.8	1	35	-
G. Garvin	-	3	34	11.3	0	19	-
S. Jones	7	3	4	1.3	0	3	0.6
T. Chambers	-	2	41	20.5	0	21	-
W. Thompson	-	2	34	17.0	0	20	-
J. Johnston	-	2	21	10.5	0	18	-
R. Searl	11	1	28	28.0	0	28	2.5
E. Jackson	-	1	21	21.0	0	21	-

TD	FG	Kick	Rush	Rcv	Pass	Dxp	Saf	Pts
8	0-0	0-0	0-0	0	0-0	-	-	48
0	6-13	20-22	0-0	0	0-0	-	-	38
6	0-0	0-0	0-0	0	0-0	-	-	36
4	0-0	0-0	0-0	0	0-0	-	-	24
1	0-0	0-0	0-0	0	0-0	-	-	6
1	0-0	0-0	0-0	0	0-0	-	-	6
1	0-0	0-0	0-0	0	0-0	-	-	6
1	0-0	0-0	0-0	0	0-0	-	-	6
	8	8 0-0 0 6-13 6 0-0 4 0-0 1 0-0 1 0-0 1 0-0	8 0-0 0-0 0 6-13 20-22 6 0-0 0-0 4 0-0 0-0 1 0-0 0-0 1 0-0 0-0 1 0-0 0-0	8 0-0 0-0 0-0 0 6-13 20-22 0-0 6 0-0 0-0 0-0 4 0-0 0-0 0-0 1 0-0 0-0 0-0 1 0-0 0-0 0-0 1 0-0 0-0 0-0	8 0-0 0-0 0-0 0 0 6-13 20-22 0-0 0 6 0-0 0-0 0-0 0 4 0-0 0-0 0-0 0 1 0-0 0-0 0-0 0 1 0-0 0-0 0-0 0 1 0-0 0-0 0-0 0	8 0-0 0-0 0-0 0-0 0-0 0 6-13 20-22 0-0 0 0-0 6 0-0 0-0 0-0 0 0-0 4 0-0 0-0 0-0 0 0-0 1 0-0 0-0 0-0 0 0-0 1 0-0 0-0 0-0 0 0-0 1 0-0 0-0 0-0 0 0-0	8 0-0 0-0 0-0 0 0-0 -0 0 6-13 20-22 0-0 0 0-0 - 6 0-0 0-0 0-0 0 0-0 - 4 0-0 0-0 0-0 0 0 0-0 - 1 0-0 0-0 0-0 0 0-0 - 1 0-0 0-0 0-0 0 0-0 - 1 0-0 0-0 0-0 0 0-0 -	8 0-0 0-0 0-0 0 0-0 -0 0 0 0-0 0 0 0-0 0-0 0

Player	No.	Yds	Avg	Lg	TB	FC	i20	50+	Blk
S. Jones	25	932	37.2	56	-	-	-	-	1
M. Davies	25	827	33.1	51	-	-	-	-	0
C. Munday	15	640	42.6	52	-	_	-	-	0
KICKOFF RET	TURNS		W.1-						

PUNTING

Player	No.	Yds	Avg	TD	Lg
E. Jackson	15	356	23.7	0	43
J. Johnston	7	106	15.1	0	21
B. Hanenberg	4	85	21.2	0	29
W. Thompson	2	37	18.5	0	27
R. Searl	1	24	24.0	0	24
J. Politan	1	1	1.0	0	1
B. Baker	1	0	0.0	0	0

NS			
No.	Yds	Avg	TD
18	175	9.7	1
15	142	9.4	0
	No. 18	No. Yds 175	No. Yds Avg 18 175 9.7

Player	No.	Yds	Avg	TD	Lg
B. Hanenberg	5	75	15.0	0	_
M. Davies	5	35	7.2	0	-
R. Searl	5	27	5.4	0	-
E. Jastinasa		0.4	21.0	2	

Pct 1-19 20-29 30-39 40-49 50+ Lg Blk

G Rush Rec PR KOR IR Total Avg/G

M. Davies	5	35	1.2	0	-
R. Searl	5	27	5.4	0	-
E. Jackson	4	84	21.0	2	-
R. Fitch	1	27	27.0	0	-
FIELD GOALS					

TOTAL OFFENSE LEADERS									
Player	G	Plays	Rush	Pass	Total	Avg/G			
S. Jones	7	-	44	861	905	129.3			
D. Satyshur	9	-	631	-41	590	65.6			

S. Jones	7	-	44	861	905	129.3			
D. Satyshur	9	-	631	-41	590	65.6			
R. Searl	11	-	221	186	407	37.0			
ALL PURPOSE YARDAGE LEADERS									

PBU

CAUSED FUMBLES

R. Searl

R. Lebby

Player

Player

D. Wright

FGM-A

FUMBLE RECOVERIES

M. Davies 3, R. Chambers 2, R. Fitch 2, J. Giffin 2, B. Hanenberg 1, T. Harris 1, J. Johnston 1, L. Murdock 1, B. Parrish 1, J. Ricca 1

Overall Record: 5-6 ACC: 3-3 (4th)

Head Coach: Mike McGee

Assistant Coaches: Jerry McGee (DC/DB), Bob Bossons (OL), John Gutekunst (DE), Joe Robinson (DL), Larry Thompson (LB), Max Urick (OB), Eddie Wilson (OB/WR), John McNabb (RC) Starting Lineup: OFFENSE: QB Mark Johnson, FB Mike Bomgardner, TB Steve Jones, SE Mark Landon, TE Rich Brienza, FL Tom Chambers, OT Stuart Todd, OT Willie Clayton, C Dale Grimes, OG Gary Heady, OG Bruce Snyder; DEFENSE: DE Ernie Clark, DE Melvin Parker, DT John Ricca, DT Ed Newman, DT Bob Parrish, MLB Keith Stoneback, DLB Jim Horning, LB Winslow Stillman, CB Ronnie Hoots, CB Bill Hanenberg, S

Captains: Dale Grimes, Bill Hanenberg & Steve Jones | Team MVP: Steve Jones

All-ACC: Dale Grimes¹, Bill Hanenberg¹, Steve Jones¹, Ed Newman¹, Melvin Parker¹

All-America: Dale Grimes^{HM}, Bill Hanenberg^{HM}, Steve Jones³, Ed Newman^{HM} | Academic All-America:

Miscellaneous Awards: ACC Player of the Year (Steve Jones), ACC Brian Piccolo Award (Mark Johnson)

S 9	Alabama (-/7)	N^1	L	12-35	71,281	ALA RB Spivey 11-73 rushing & 1 TD; Albright 8-13, 103 yards & 2 TDs; Halftime: ALA, 14-12; Total offense: Duke 310, ALA 406
S 16	Washington (-/12)	Α	L	6-14	59,200	WASH FB Taggares 10-55 rushing & 1 TD; Johnson 16-47 rushing; Total offense: Duke 230, WASH 272; Stoneback & Stillman 11 tackles each
S 23	Stanford (-/19)	Н	L	6-10	24,600	STAN RB Sanderson 15-53 rushing; Jones 34-123 rushing; Total offense: Duke 202, STAN 168; TOs: Duke 5, STAN 4
S 30	Virginia	Н	W	37-13	20,806	Jones 28-188 rushing & 3 TDs (175 yards in 1st half); Spears 6-9, 64 yards & 2 TDs; Halftime: Duke, 30-0; Duke defense 3 INTs & 2 FRs
0 7	N.C. State	Α	L	0-17	38,200	NCS RB Fritts 24-133 rushing & 2 TDs; NCS QB Shaw 6-9, 64 yards; Jones 26-108 rushing; Total offense: Duke 330, NCS 321
0 14	Clemson	Α	W	7-0	33,000	Jones 14-66 rushing; Bomgardner 13-53 rushing & 1 TD; Duke defense 2 INTs & 2 FRs; CLEM offense 1 drive inside Duke 35 (FGA)
0 21	Maryland	Н	W	20-14	21,300	Johnson 5-8, 54 yards & 1 TD + 19-114 rushing & 1 TD; MD OB Avellini 314 passing yards & 2 TDs; Duke defense 2 INTs in 4th quarter
0 28	Navy	Α	W	17-16	26,000	Parker stops NAVY QB Glenny PAT rush attempt (1:15; 4th) & Duke recovers ensuing onside kick attempt; Jones 36-148 rushing; NAVY 453 yards
N 4	Georgia Tech	Н	W	20-14	37,300	Jones 38-149 rushing; Johnson 9-15, 156 yards + 2 rushing TDs; Total offense: Duke 371, GT 260; TOs: Duke 3, GT 4
N 11	Wake Forest	Н	L	7-9	18,025	WF RB Garrett GW 28-yard TD rush (:54; 4th); WF HC Harper fired on Monday prior to the game; Jones 37-201 rushing & 1 TD; Duke 3 TOs
N 18	North Carolina	Α	L	0-14	47,000	UNC WR Taylor GW 17-yard TD pass from QB Vidnovic (8:59; 4th); Jones 24-99 rushing; Total offense: Duke 165, UNC 194; Duke 7 TOs

N¹ Birmingham, Ala.

	1st	2nd	3rd	4th	Total
Duke	31	58	21	22	132
Opponents	27	14	48	67	156
TEAM STATIST	ICS		Duke	0	pponents
SCORING			132		156
Points Per G	ame		12.0		14.1
FIRST DOWNS			174		185
Rushing			114		110
Passing			49		66
Penalty			11		9
RUSHING YAR	DAGE		2,321		1,814
Yards gained	rushin	9	2,616		2,120
Yards lost ru	shing		295		306
Rushing Atte	mpts		611		511
Average Per	Rush		3.8		3.5
Average Per	Game		211.0		164.9
TDs Rushing			13		12
PASSING YARI	DAGE		867		1,443
Comp-Att-Int			68-161-17		113-217-16
Average Per	Pass		5.4		6.6
Average Per	Catch		12.8		12.8
Average Per	Game		78.8		131.1
TDs Passing			6		9
TOTAL OFFENS	SE		3,188		3,257
Total Plays			772		728
Average Per	Play		4.1		4.5
Average Per	Game		289.8		296.1
KICK RETURNS:	#-Yard	S	30-522		31-634
PUNT RETURNS		ls	47-503		33-331
INT RETURNS: ‡	‡-Yards		16-168		
KICK RETURN A			17.4		20.4
PUNT RETURN A	VERAG	Ε	10.7		10.0
INT RETURN AV	ERAGE		10.5		
FUMBLES-LOST			31-17		29-19
PENALTIES-Yard			56-539		61-553
Average Per	Game		49.0		50.3
PUNTS-Yards			67-2,771		64-2,559
Average Per	Punt		41.3		39.9
Net punt ave	rage				
KICKOFFS-Yards					
Average Per			_		
Net kick ave					
TIME OF POSSES					
3RD-DOWN Con		S			
3rd-Down Pc					
4TH-DOWN Con		5	_		
4th-Down Pc					
SACKS BY-Yards			_		
TOUCHDOWNS S			19		21
FIELD GOALS-AT	TEMPTS	5	1-6		4-10
			_		
ON-SIDE KICKS					
RED-ZONE SCOR					
		IS	(11-19) 58%		- 3-21) 95%

RUSHING									
Player	G	Att	Gain	Loss	Net		ΓD	Lg	Avg/G
S. Jones	-	287	1,271		1,236	4.3	6	33	
M. Johnson		114	569	107	462	4.0	4	68	
M. Bomgardner		67	296	0	296	4.5	2	19	
G. Garvin		33	120	5	115	3.5	1	13	
L. Martinez		18 17	117 64	3	114	6.3	0	30	
H. Spears		14		25	39 34	2.3	0	13	
W. Thompson M. Landon		5	36 22	2 11	11	2.4	0	11	
W. Maloney		5	10	1	9	1.8	0	4	
J. Haldeman	-	2	8	0	8	4.0	0	5	
D. Kraft		1	4	0	4	4.0	0	4	
R. Lebby		3	1	4	-3	-1.0	0	1	_
R. Albright	_	45	98	102	-4	-0.1	0	9	_
PASSING Player	G	Effic	:	C-A-	Pct	Yds	TD	Lg	Avg/G
M. Johnson	-	-		30-69-7	.434	380	1	-	_
R. Albright	-	-		24-61-5	.393	316	3	-	-
H. Spears	-	_		13-25-3	.520	154	2	-	-
D. Kraft	-	-		1-4-1		17	0	-	-
S. Jones	-	-		0-2-	.000	0	0	-	-
RECEIVING									
Player	G	No.	,	/ds	Avg	TD	L		Ava /C
M. Landon		16		206	12.8	1	2		Avg/G
R. Brienza		14		198	14.1	2	2:		
T. Chambers		11		133	12.0	1	1		_
C. Munday		8		168	21.0	1	5		
M. Manuel		4		64	16.0	0	2		-
G. Garvin		4		36	9.0	0	1		
S. Jones		4		18	4.5	0		9	
J. Haldeman	_	2		17	8.5	0	14		_
M. Bomgardner	_	2		2	1.0	1		В	_
M. Johnson	_	1		9	9.0	0	-	9	-
W. Thompson	_	1		9	9.0	0		9	-
L. Martinez	-	1		7	7.0	0		7	-
SCORING									
Player	TD	FG	Kick	Rush	Rcv	Pass	Dx	p S	af Pts
S. Jones	6	0-0	0-0	0-1	0	0-0	-	-	0 36
M. Johnson	4	0-0	0-0	1-1	0	0-0	-	-	0 26
M. Bomgardner	3	0-0	0-0	0-0	0	0-0	-		0 18
R. Brienza	2	0-0	0-0	0-0	0	0-0			0 12
H. Bayless	0	1-3	8-11	0-0	0	0-0	-		0 11
M. Landon	1	0-0	0-0	0-0	0	0-0	-	-	0 6
T. Chambers	1	0-0	0-0	0-0	0	0-0			0 6
C. Munday	1	0-0	0-0	0-0	0	0-0			0 6
G. Garvin	1	0-0	0-0	0-0	0	0-0		_	0 6
H. Spears	0	0-0	0-0	1-1	0	0-0		_	0 2
P. Smathers	0	0-0	1-2	0-0	0	0-0		-	0 1
R. Albright	0	0-0	0-0	0-0	0	0-2		-	0 0
D. Schmit	0	0-3	0-1	0-0	0	0-0			0 0
TEAM	0	0-0	0-0	0-0	0	0-0	_	_	1 2
PUNTING									
Player	No.	Yds	Ave	g Lg	TB	FC	i20	50	+ Blk
S. Jones	65	2,684	41.3			_	_		- 0
J. Christopher	2	87	43.5	5 47	-				- 0

KICKOFF RET	URNS						
Player	No.	Yds		Avg	TD		Lg
W. Maloney	9	185	2	0.5	0		35
S. Jones	7	149	1 2	1.3	0		29
W. Thompson	2	37	1	8.5	0		21
M. Bomgardne		32	. 1	6.0	0		16
L. Martinez	2	29		4.5	0		20
B. Hanenberg	2	23		11.5	0		13
R. Lebby	1	32	. 3	2.0	0		32
G. Garvin	1	18	1	8.0	0		18
M. Landon	1	11	1	11.0	0		11
J. Haldeman	1	6		6.0	0		6
C. Munday	1	0		0.0	0		
M. Manuel	1	0)	0.0	0		
PUNT RETUR							
Player	No.	Yds		lvg	TD		Lg
B. Hanenberg	35	392		11.2	0		50
R. Hoots	10	93		9.3	0		40
B. Fordham	1	13		3.0	0		13
S. Jones	1	5	i .	5.0	0		5_
INTERCEPTIO							
Player	No.	Yds		lvg	TD		Lg
B. Fordham	4	29		7.2	0		
B. Hanenberg	3	46		5.3	0		
R. Hoots	3	0		0.0	0		
W. Stillman	2	68		4.0	0		
C. Cox	2	0		0.0	0		
M. Parker	1	21		1.0	0		21
K. Stoneback	1_	4		4.0	0		4
FIELD GOALS							
Player	FGM-A		20-29 3	su-39 40	-49 50	0+ Lg	Blk
H. Bayless	1-3	.333 -	-	-	-		
D. Schmit	0-3	.000 -					

Player	FGM-A	Pct	1-19	20-29	30-39 40)-49	50+	Lg	Blk
H. Bayless	1-3	.333	-	-	-	-	-	-	_
D. Schmit	0-3	.000	-	_	_	-	-	-	-

TOTAL OFFERS	IOIAL OFFENSE LEADERS										
Player	G	Plays	Rush	Pass	Total	Avg/G					
S. Jones	-	289	1,236	0	1,236	_					
M. Johnson	-	175	462	380	842	-					
R. Albright	-	105	-4	316	312	-					

ALL PURPOSE YARDAGE LEADERS										
Player	G	Rush	Rec	PR	KOR	IR	Total	Avg/G		
S. Jones	-	1,236	18	5	149	0	1,408	-		
M. Johnson	-	462	9	0	0	0	467	-		
B. Hanenberg	-	0	0	392	23	46	461	_		

TACKLE LEADERS							
Player	G	UA	A	Tot	TFL/Yds	Sacks/Yds	PBI

CAUSED FUMBLES

<u> 1973</u>

Overall Record: 2-8-1 ACC: 1-4-1 (5th)

Head Coach: Michael McGee

Assistant Coaches: Jerry McGee (DC/DB), Bob Bossons (C/OG), Jim Sam Gillespie (DL), John Gutekunst (LB), Bishop Harris (DL), Dick Kupec (OT), Max Urick (OB), Eddie Wilson (WR/OB), John McNabb (RC)

Starting Lineup: OFFENSE: OB Hal Spears, FB Mike Bomgardner, TB Tony Benjamin, SE Ben Fordham, FL Randy Cobb, TE Rick Brienza, LT Gary Pellom, LG Jim Fehling, C Dave Schmit, RG Bruce Snyder, RT Robert Jackson; DEFENSE: DE Don Shannon, LT Dennis Turner, RT John Ricca, DE Ernie Clark, SLB Dave Meier, MLB Keith Stoneback, WLB Jim Horning, DB Ronnie Hoots, DB Charles Cox, DB Jeff Christopher, DB David Dill; SPECIAL TEAMS: K Dave Malechek, P Bob Grupp

Captains: Mark Johnson, John Ricca & Keith Stoneback | Team MVP: Keith Stoneback

All-ACC: Ernie Clark, John Ricca & Keith Stoneback

All-America: Ernie Clark™, John Ricca™, Keith Stoneback™ | Academic All-America: -

Freshman All-America: Tony Benjamin¹

Miscellaneous Awards: -

S 15	Tennessee (-/9)	Α	L	17-21	70,787	TENN RB Stanback GW 1-yard TD rush (2:05; 4th); Stanback 104 rushing yards; Duke final drive ends with INT (:17; 4th); Martinez 14-62 rushing
S 22	Washington	Н	W	23-21	22,500	Cobb GW 11-yard TD pass from Johnson (1:32; 4th); Johnson 144 total yards (74 pass); Landon 11-54 rushing & 1 TD; TOs: Duke 4, WASH 4
S 29	Virginia	Α	L	3-7	20,300	UVA QB Gardner 12-25, 226 yards & 1 TD; UVA WR Merritt 4-91 receiving & 1 TD; Landon 14-57 rushing; Stoneback 13 tackles
0 6	Purdue	Α	L	7-27	53,241	PUR RB Northington 14-64 rushing; PUR 5 players with 25+ rushing yards; Total offense: Duke 163, PUR 293; Clark 16 tackles
0 13	Tulane (-/18)	Н	L	17-24	20,500	TUL WR M. Foley GW 3-yard TD pass from QB S. Foley (:09; 4th); Total offense: Duke 129, TUL 311; Stoneback 10 tackles & 1 CF
0 20	Clemson	Н	L	8-24	33,800	CLEM RB Sanders 2 rushing TDs; Benjamin 16-144 rushing; Neighborgall 4-7, 115 yards & 1 TD; Halftime: CLEM, 14-0; Stoneback 11 tackles
0 27	Maryland	N^1	L	10-30	20,500	MD RB Carter GW 6-yard TD rush (8:18; 4th); Neighborgall 9-19, 143 yards & 1 TD; Slade 3-96 receiving & 1 TD; Halftime, 10-10
N 3	Georgia Tech	Α	L	10-12	47,129	GT RB Hill 17-83 rushing & 1 TD; Benjamin 32-181 rushing; Malechek 35-yard FGA wide after Duke blocked GT punt (:09; 4th)
N 10	Wake Forest	Α	T	7-7	20,500	Benjamin 41-186 rushing & 1 TD; Malechek 39-yard FGA wide right (:01: 4th); Total offense: Duke 302, WF 119; Halftime: 0-0
N 17	N.C. State (-/20)	Н	L	3-21	40,380	NCS RB Burden 17-84 rushing; Spears 7-11, 51 yards; Stoneback 23 tackles; Cox 3.0 TFL & 1 INT; Total offense: Duke 216, NCS 311
N 24	North Carolina	Н	W	27-10	44,600	Spears 12-17, 131 yards + 15-15 rushing & 2 TDs; Halftime: UNC, 10-7; TOs: Duke 2, UNC 4; Slade 3-134 KOR; Stoneback 14 tackles

N¹ Norfolk, Va.

	1st	2nd	3rd	4th	Total
Duke	38	23	41	30	132
Opponents	62	30	34	78	204
TEAM STATIS	TICS		Duke	0	pponents
SCORING			132		204
Points Per (Game		12.0		18.5
FIRST DOWNS			166		172
Rushing			89		114
Passing			56		49
Penalty			21		9
RUSHING YAF	RDAGE		1,824		2,091
Yards gaine		п	2,219		2,344
Yards lost r		9	395		253
Rushing Att			560		588
Average Per			3.3		3.6
Average Per			165.9		190.1
TDs Rushing			10		1/0.
PASSING YAR	,		1,147		1,091
Comp-Att-Ir			84-182-18		74-156-8
Average Per			6.3		7.0
Average Per			13.7		14.7
Average Per			104.3		99.2
TDs Passing TOTAL OFFEN			2, 971		3,182
			•		
Total Plays			742		744
Average Pe			4.0		4.3
Average Pe			270.1		289.3
KICK RETURNS			37-806		29-545
PUNT RETURNS		15	40-447		40-220
INT RETURNS:			8-42		10.0
KICK RETURN			21.8		18.8
PUNT RETURN		<u>t</u>	11.2		5.5
INT RETURN A			5.3		
FUMBLES-LOST			38-19		31-23
PENALTIES-Yar			58-542		54-617
Average Per	r Game		49.3		56.
PUNTS-Yards			70-2,564		67-2,665
Average Per			36.6		39.8
Net punt av					
KICKOFFS-Yard			_		
Average Pe					
Net kick ave					
TIME OF POSSE			_		
3RD-DOWN Cor	nversion	S			
3rd-Down P					
4TH-DOWN Cor	nversion	S			
4th-Down P					
SACKS BY-Yard			_		_
TOUCHDOWNS	SCORED		16		26
FIELD GOALS-A	TTEMPT:	S	7-18		7-19
ON-SIDE KICKS	5		_		
RED-ZONE SCO	RES				
KED ZONE 300		10			
RED-ZONE TOU	CHDOWN	42			

RUSHING	G	Att	Gain	Loss	Net	Ava	TD	La	Α.	/c
Player T. Doniemin	- 6	114	583	11	572	5.1	<u>עו</u>		A۱	/g/G
T. Benjamin				9				52		
M. Bomgardner		108	428		419	3.9	2	35		-
M. Johnson	÷	95	398	145	253	2.6	2	21		-
C. Williamson		62	205	9	196	3.2	1_	12		
M. Landon	-	43	159	4	155	3.6	1	11		-
L. Martinez		44	152	6	146	3.3	1	14		
H. Spears	_	65	226	141	85	1.3	2	22		
J. Haldeman		12	33	3	30	2.5	0	5		
A. Gore	_	3	10	1_	9	3.0	0	7		_
G. Garvin		1	7	0	7	7.0	0	7		-
B. Grupp		1	0	8	-8	-8.0	0	-8		_
T. Slade		2	1	17	-16	-8.0	0	1		-
R. Neighborgall	_	9	17	41	-24	2.7	0	16		_
PASSING										
Player	G	Effi	С	C-A-I	Pc	t Yds	TD	Lg	Α١	rg/G
M. Johnson	-		-	38-91-11	.418	3 497	7 3	-		_
H. Spears	-		-	29-56-4	.519	335	5 0	-		-
R. Neighborgall	-	-	-	16-34-3	.470	304	1 2	-		-
B. Grupp	-	-	-	1-1-0	1.000) 1	1 0	-		-
RECEIVING										
Player	G	No.		Yds	Avg	TD	ı	Lg	A۱	/g/G
B. Fordham	_	30		438	14.6	0		36		_
R. Cobb		13		203	15.6	2		30		-
T. Slade	_	8		191	23.9	2		50		_
L. Upshaw	_	6		67	11.2	0		19		_
R. McInturff	-	5		72	14.4	0		27		_
R. Brienza	_	5		56	11.2	1		18		_
T. Benjamin	_	5		25	5.0	0		9		-
C. Williamson	_	4		27	6.8	0		11		_
C. Munday	_	3		42	14.0	0		18		_
M. Manuel	_	2		13	6.5	0		11		_
J. Haldeman		1		16	16.0	0		16		_
L. Martinez		<u></u>		1	1.0	0		1		_
M. Bomgardner		1		-4	-4.0	0		-4		
m. Domgaraner					7.0			7		
SCORING										
Player	TD	FG	Kick	Rush	Rcv	Pass	i Di	cp S	af	Pts
D. Malechek	0	7-18	13-14		0	-		0	0	34
T. Slade	3	0-0	0-0		0	-	•	0	0	18
M. Bomgardner	2	0-0	0-0		0	-		0	0	12
R. Cobb	2	0-0	0-0		0	-	-	0	0	12
M. Johnson	2	0-0	0-0	0-0	0	-	-	0	0	12
H. Spears	2	0-0	0-0	0-0	0	-	-	0	0	12
C. Williamson	2	0-0	0-0	0-0	1	-		0	0	8
T. Benjamin	1	0-0	0-0	0-0	0	-		0	0	6
R. Brienza	1	0-0	0-0	0-0	0	-	-	0	0	6
M. Landon	1	0-0	0-0	0-0	0			0	0	6
L. Martinez	1	0-0	0-0	0-0	0	_	-	0	0	6
TEAM	0	0-0	0-1		0	-	-	0	0	0
PUNTING										
Plaver	No.	Yds	Av	a La	ТВ	FC	i20	50	+	Blk
B. Grupp	37	1,399	37.						_	0
J. Christopher	31	1,158	37.		_	_	_	-	_	0
C. Munday	1	7	7.		-	-	-	-	_	0

T. Benjamin M. Landon	2		31 19		15.5 19.0			0		20 19
	1		16		16.0			0		16
M. Bomgardner L. Martinez	1		8		8.0			0		8
PUNT RETURN	-									
Player	No.		Yds		Avg			<u>rd</u>		Lg
T. Slade	39		440		11.3			1		85
J. Hill	1		7		7.0			0		7
INTERCEPTION	IS									
Player	No.		Yds		Avg			ΓD		Lg
J. Christopher	2		6		3.0			0		-
C. Cox	2		3		1.5			0		-
J. Horning	1		24		24.0			0		24
E. Cook	1		7		7.0			0		7
K. Stoneback	1		2		2.0			0		2
J. Ricca	1		0		0.0			0		-
FIELD GOALS										
	FGM-A		1-19	20-29	30-3	39 40-	49	50+	Lg	Blk
D. Malechek	7-18	.389	_	-		-	-	-	-	_
TOTAL OFFENS	EF I FAD	FRS								
Player	G	Play	s	Rush		Pass		Total	A۱	rq/G
M. Johnson	-	18		253		497		750		_
T. Benjamin	_	114	4	572		0		572		-
		12				335		420		

191 440

G UA A Tot TFL/Yds Sacks/Yds PBU

583

0 1,226

T. Slade

Player

T. Benjamin B. Fordham

TACKLE LEADERS

CAUSED FUMBLES

Overall Record: 6-5 ACC: 2-4 (5th)

Head Coach: Mike McGee

Assistant Coaches: Jerry McGee (DC/DB), Dick Towers (OC), Bob Bossons (OL), John Gutekunst (LB), Bishop Harris (DL), Dick Kupec (OT), Lee Moon (DL), Dennis Satyshur (WR)

Starting Lineup: OFFENSE: OB Hal Spears, TB Art Gore, FB Tony Benjamin, WR Troy Slade, WR Larry Upshaw, TE Gene Devine, LT Gary Pellon, LG Ted Hanenberg, C Billy Bryan, RL Bruce Snyder, RT Robert Jackson; DEFENSE: DE Dave Dusek, LT Dennis Turner, RT John Hill, DE Mark Landon, SLB Dave Meier, MLB Keith Stoneback, WLB Craig Stephenson, CB Ronnie Hoots, CB Earl Cook, S Jeff Christopher, S Mark Johnson; SPECIAL TEAMS: K Rich McInturff, P Bob Grupp

Captains: Mike Bomgardner & Keith Stoneback | Team MVP: Keith Stoneback All-ACC: Jeff Christopher¹, Keith Stoneback¹, Denis Turner¹, Troy Slade¹

All-America: Keith Stoneback³ | Academic All-America: -

Miscellaneous Awards: -

S 14	N.C. State (-/16)	Α	L	21-35	42,200	NCS RB Fritts 16-80 rushing & 1 TD + 2-2, 56 yards & 1 TD; Total offense: Duke 356, NCS 523; TOs: Duke 3, NCS 5; Turner 10 tackles
S 21	South Carolina	Α	W	20-14	45,620	Martinez GW 1-yard TD rush (:4:53; 4th); Cook INT ends SCAR final drive (4:03; 4th); Martinez 36-199 rushing & 3 TDs; Christopher & Cook 2 INTs each
S 28	Virginia	Н	W	27-7	18,250	Martinez 17-64 rushing & 2 TDs; Spears 10-17, 170 yards & 1 TD + 1 TD rush; TOs: Duke 0, UVA 4; Stoneback 10 tackles; Dusek 7 tackles
0 5	Purdue	Н	W	16-14	20,500	Benjamin GW 1-yard TD rush (8:18; 4th); PUR K Schmidt 31-yard FGA wide right (3:14; 4th); Benjamin 30-79 rushing; Stoneback 18 tackles
0 12	Army	Н	W	33-14	28,500	Bomgardner 20-92 rushing & 1 TD; Spears 10-15, 178 yards & 1 TD; Total offense: Duke 477, ARMY 178; Stephenson 16 tackles & 3.0 TFL
0 19	Clemson	Α	L	13-17	41,000	CLEM QB Fellers 1 TD rush; Spears 15-26, 209 yards & 2 TDs; Slade 8-118 receiving & 1 TD; TOs: Duke 5, CLEM 0; Total offense: Duke 350, CLEM 205
0 26	Florida (-/12)	Α	L	13-30	56,251	FLA RB Richards 7-90 rushing & 1 TD; Slade 7-108 receiving & 1 TD; Halftime: FLA, 30-0; Total offense: Duke 261, FLA 450
N 2	Georgia Tech	Н	W	9-0	34,500	Gore 31-147 rushing; Total offense: Duke 268, GT 180; GT 2 total drives into red zone (FGA & INT); Stoneback 14 tackles & 3.0 TFL
N 9	Wake Forest	Н	W	23-7	18,200	Gore 22-107 rushing & 2 TDs; Total offense: Duke 333, WF 204; Halftime: Duke, 13-0; WF 7 total yards in 1st half; Landon 7 tackles & 3.0 TFL
N 16	Maryland (-/13)	N^1	L	13-56	24,000	MD QB Avellini 10-11, 190 yards & 1 TD; MD RB White 3 total TDs (2 rush); Corbett 236 passing yards; Halftime: MD, 35-7; TOs: Duke 4, MD 1
N 23	North Carolina	Α	L	13-14	47,300	UNC K Alexander GW PAT after QB Kupec 9-yard TD rush (4:42; 4th); Duke final 2 drives both TO on downs; Gore 31-171 rushing & 1 TD

N¹ Norfolk, Va.

	1st	2nd	3rd	4th	Total
Duke	32	64	55	50	201
Opponents	77	58	38	35	208
TEAM STATIS	STICS		Duke	0	pponents
SCORING			201		208
Points Per	Game		18.2		18.9
FIRST DOWNS			226		174
Rushing			120		115
Passing			84		50
Penalty			22		9
RUSHING YA	RDAGE		1,953		2,216
Yards gain	ed rushing		2,381		2,457
Yards lost	rushing		428		241
Rushing At	tempts		595		544
Average Pe	er Rush		3.3		4.1
Average Pe	er Game		177.5		201.4
TDs Rushir	ng		21		21
PASSING YA	RDAGE		1,684		1,195
Comp-Att-l	Int		113-219-13		82-176-14
Average Pe	er Pass		7.7		6.8
Average Pe	er Catch		14.9		14.6
Average Pe	er Game		153.1		108.6
TDs Passin	g		7		7
TOTAL OFFE	NSE		3,637		3,411
Total Play			814		720
Average P	er Play		4.5		4.7
Average P	er Game		330.6		310.1
KICK RETURN			36-666		38-721
PUNT RETURN			40-320		37-339
INT RETURNS			14-180		
KICK RETURN			18.5		18.5
PUNT RETURN			8.0		9.2
INT RETURN A	AVERAGE		12.9		-
FUMBLES-LOS			33-17		27-11
PENALTIES-Ya			43-487		64-586
Average Pe			44.3		53.3
PUNTS-Yards			61-2,391		61-2,371
Average Pe			39.2		38.9
Net punt a					
KICKOFFS-Yar					_
Average Pe					
Net kick a					
TIME OF POSS		1e	_		_
3RD-DOWN Co	onversions				
3rd-Down					
4TH-DOWN Co			_		_
4th-Down					_
SACKS BY-Yar			-		_
			28		29
TOUCHDOWNS			4-13		1-14
TOUCHDOWNS FIELD GOALS-	ATTEMPTS				
FIELD GOALS-	S				
FIELD GOALS- ON-SIDE KICK	S ORES				

RUSHING Player G										
Player	DIICHING									
A. Gore - 125 663 36 627 5.0 4 25 - T. Benjamin - 107 394 13 381 3.6 5 17 - M. Bomgardner - 80 359 5354 4.4 7 25 - M. Barney - 35 179 13 166 4.7 1 17 - H. Spears - 93 282 175 107 1.6 2 14 - - 1 - 1 - - 1 - - 1 -		G	Δŧŧ	Gain	Loss	Net	Δνα	TD	Ιn	Ava/G
T. Benjamin − 107 394 13 381 3.6 5 17 − L. Martinez − 80 359 5 354 4.4 7 25 − M. Bomgardner − 83 345 0 345 4.2 2 18 − M. Barney − 35 179 13 166 4.7 1 17 − H. Spears − 93 282 175 107 1.6 2 14 − M. Bennett − 15 38 0 38 2.5 0 6 − B. Bickel − 1 5 0 5 5.0 0 5 − 0 1 5 0 5 0 0 − − 1 8 7 27 0 0 − − 0 1 3 13 13 13 13 13 13										-
L. Martinez										_
M. Bomgardner − 83 345 0 345 4.2 2 18 − M. Barney − 35 179 13 166 4.7 1 17 − H. Spears − 93 282 175 107 1.6 2 14 − H. Spears − 93 282 175 107 1.6 2 14 − M. Bennett − 15 38 0 38 2.5 0 6 − C. Williamson − 9 19 3 16 1.8 0 6 − B. Bickel − 1 5 0 5 0 0 − − B. Corbett − 34 89 107 18 -0.5 0 − − TEAM − 1 0 13 -13 -13.0 0 − − PAS		_	80			354	4.4	7	25	_
M. Barney	M. Bomgardner	_	83	345	0	345	4.2	2	18	-
M. Bennett		-	35	179	13	166	4.7	1	17	
C. Williamson - 9 19 3 16 1.8 0 6 - B. Bickel - 1 5 0 5 5.0 0 5 - 0 5 - 0 5 - 0 5 -	H. Spears	-	93	282	175	107	1.6	2	14	-
B. Bickel	M. Bennett	-	15	38	0	38	2.5	0	6	-
T. Slade	C. Williamson	-	9	19	3	16	1.8	0	6	-
B. Corbett	B. Bickel	-	1	5	0	5	5.0	0	5	-
B. Grupp	T. Slade	-	2	1	18	-17	-8.5	0	1	-
R. Neighborgall	B. Corbett	-		89	107		-0.5		-	-
PASSING Player G Effic C-A-I Pct Yds TD Lg Avg/G		-							-	-
Passing Player G Effic C-A-I Pct Yds TD Lg Avg/G		-	8	7	27	-20	-2.5	0	-	-
Player G Effic C-A-I Pct Vds TD Lg Avg/G	TEAM	_	1	0	13	-13	-13.0	0	-	
Player G Effic C-A-I Pct Vds TD Lg Avg/G										
H. Spears	PASSING									
B. Corbett			Effic	:						Avg/G
R. Neighborgall										_
RECEIVING Player G No. Yds Avg TD Lg Avg/G										_
RECEIVING Player 6 No. Yds Avg TD Lg Avg/G I. Slade - 31 489 15.8 2 42 - B. Fordham - 25 368 14.7 1 32 - R. Cobb - 17 353 20.8 3 53 - R. Cobb - 14 203 14.6 0 22 - G. DeVine - 8 121 15.1 0 20 - L. Martinez - 5 46 9.2 1 18 - A. Gore - 4 34 8.6 0 15 - T. Benjamin - 3 28 9.3 0 11 - M. Borngardner - 2 18 9.0 0 12 - M. Manuel - 1 13 13.0 0 13 <t< td=""><td></td><td></td><td></td><td></td><td></td><td></td><td></td><td></td><td></td><td>_</td></t<>										_
Player G No. Yds Avg TD Lg Avg/G T. Slade - 31 489 15.8 2 42 - B. Fordham - 25 368 14.7 1 32 - B. Cobb - 17 353 20.8 3 53 - L. Upshaw - 14 203 14.6 0 22 - G. DeVine - 8 121 15.1 0 20 - L. Martinez - 5 46 9.2 1 18 - A. Gore - 4 34 8.6 0 15 - T. Benjamin - 3 28 9.3 0 11 - M. Barrey - 2 18 9.0 0 12 - M. Bomgardner - 2 10 5.0 0 8 -	L. Martinez				0-1-1	.00	0	0 () –	
Player G No. Yds Avg TD Lg Avg/G T. Slade - 31 489 15.8 2 42 - B. Fordham - 25 368 14.7 1 32 - B. Cobb - 17 353 20.8 3 53 - L. Upshaw - 14 203 14.6 0 22 - G. DeVine - 8 121 15.1 0 20 - L. Martinez - 5 46 9.2 1 18 - A. Gore - 4 34 8.6 0 15 - T. Benjamin - 3 28 9.3 0 11 - M. Barrey - 2 18 9.0 0 12 - M. Bomgardner - 2 10 5.0 0 8 -	DESERVING									
T. Slade - 31 489 15.8 2 42 - B. Fordham - 25 368 14.7 1 32 - R. Cobb - 17 353 20.8 3 53 - L. Upshaw - 14 203 14.6 0 22 - G. DeVine - 8 121 15.1 0 20 - L. Martinez - 5 46 9.2 1 18 - A. Gore - 4 34 8.6 0 15 - T. Benjamin - 3 28 9.3 0 11 - M. Barney - 2 18 9.0 0 12 - M. Manuel - 1 13 13.0 0 13 - SCORING - 1 1 1 1.0 0 1 - <		_								
B. Fordham - 25 368 14.7 1 32 - R. Cobb - 17 353 20.8 3 53 - L. Upshaw - 14 203 14.6 0 22 - C. DeVine - 8 121 15.1 0 20 - L. Martinez - 5 46 9.2 1 18 - A. Gore - 4 34 8.6 0 15 - T. Benjamin - 3 28 9.3 0 11 - T. Benjamin - 2 18 9.0 0 12 - M. Barney - 2 18 9.0 0 12 - M. Bomgardner - 2 10 5.0 0 8 - M. Manuel - 1 13 13.0 0 13 - J. Fehling - 1 1 1 1.0 0 1 - SCORING										Avg/G
R. Cobb - 17 353 20.8 3 53 - L. Upshaw - 14 203 14.6 0 22 - G. DeVine - 8 121 15.1 0 20 - L. Martinez - 5 46 9.2 1 18 - A. Gore - 4 34 8.6 0 15 - T. Benjamin - 3 28 9.3 0 11 - M. Barney - 2 18 9.0 0 12 - M. Bomgardner - 2 10 5.0 0 8 - M. Manuel - 1 13 13.0 0 13 - J. Fehling - 1 1 1.0 0 1 -										
L. Upshaw - 14 203 14.6 0 22 - G. DeVine - 8 121 15.1 0 20 - L. Martinez - 5 46 9.2 1 18 - A. Gore - 4 34 8.6 0 15 - T. Benjamin - 3 28 9.3 0 11 - M. Barney - 2 18 9.0 0 12 - M. Bomgardner - 2 10 5.0 0 8 - M. Manuel - 1 13 13.0 0 13 - J. Fehling - 1 1 1.0 0 1 -										
G. DeVine - 8 121 15.1 0 20 - L. Martinez - 5 46 9.2 1 18										
L. Martinez - 5 46 9.2 1 18 - A. Gore - 4 34 8.6 0 15 - T. Benjamin - 3 28 9.3 0 11 - M. Barney - 2 18 9.0 0 12 - M. Bomgardner - 2 10 5.0 0 8 - M. Manuel - 1 13 13.0 0 13 - J. Fehling - 1 1 1.0 0 1 -										
A. Gore - 4 34 8.6 0 15 - T. Benjami - 3 28 9.3 0 11 - M. Barney - 2 18 9.0 0 12 - M. Bomgardner - 2 10 5.0 0 8 - M. Manuel - 1 13 13.0 0 13 - J. Fehling - 1 1 1.0 0 1 - SCORING										
M. Barney - 2 18 9.0 0 12 - M. Bomgardner - 2 10 5.0 0 8 - M. Manuel - 1 13 13.0 0 13 - J. Fehling - 1 1 1.0 0 1 - SCORING								•		
M. Barney - 2 18 9.0 0 12 - M. Bomgardner - 2 10 5.0 0 8 - M. Manuel - 1 13 13.0 0 13 - J. Fehling - 1 1 1.0 0 1 - SCORING										
M. Bomgardner - 2 10 5.0 0 8 - M. Manuel - 1 13 13.0 0 13 - J. Fehling - 1 1 1.0 0 1 - SCORING										
M. Manuel – 1 13 13.0 0 13 – J. Fehling – 1 1 1.0 0 1 – SCORING										
J. Fehling - 1 1 1.0 0 1 - SCORING										
SCORING										
	J. reming	_	- 1		- 1	1.0		,	- 1	
Player TD FG Kick Rush Rcv Pass Dxp Saf Pts	SCORING									
	Player	TD	FG	Kick	Rush	Rc	/ Pa:	ss I	Dxp S	af Pts

TD	FG	Kick	Rush	Rcv	Pass	Dxp	Saf	Pts
8	0-0	0-0	0-0	0	-	0	0	48
5	0-0	0-0	1-1	0	-	0	0	32
4	0-0	0-0	0-0	0	-	0	0	24
3	0-0	0-0	0-0	0	-	0	0	18
0	3-8	8-12	0-0	0	-	0	0	17
2	0-0	0-0	1-3	0	-	0	0	14
2	0-0	0-0	0-0	0	-	0	0	12
2	0-0	0-0	0-0	0	-	0	0	12
0	1-1	4-6	0-0	0	-	0	0	7
1	0-0	0-0	0-0	0	-	0	0	6
1	0-0	0-0	0-0	0	-	0	0	6
0	0-0	0-0	0-0	0	-	0	2	4
0	0-3	1-2	0-0	0	-	0	0	1
	8 5 4 3 0 2 2 2 2 0 1 1	8 0-0 5 0-0 4 0-0 3 0-0 0 3-8 2 0-0 2 0-0 2 0-0 0 1-1 1 0-0 1 0-0 0 0-0	8 0-0 0-0 5 0-0 0-0 4 0-0 0-0 3 0-0 0-0 0 3-8 8-12 2 0-0 0-0 2 0-0 0-0 2 0-0 0-0 2 0-0 0-0 1-1 4-6 1 0-0 0-0 0 0-0 0-0	8 0-0 0-0 0-0 5 0-0 0-0 1-1 4 0-0 0-0 0-0 3 0-0 0-0 0-0 0 3-8 8-12 0-0 2 0-0 0-0 1-3 2 0-0 0-0 0-0 2 0-0 0-0 0-0 0 1-1 4-6 0-0 1 0-0 0-0 0-0 0 0-0 0-0 0-0	8 0-0 0-0 0-0 0 5 0-0 0-0 1-1 0 4 0-0 0-0 0-0 0 3 0-0 0-0 0-0 0 0 3-8 8-12 0-0 0 2 0-0 0-0 1-3 0 2 0-0 0-0 0-0 0 2 0-0 0-0 0-0 0 0 1-1 4-6 0-0 0 1 0-0 0-0 0-0 0 0 0-0 0-0 0-0 0	8 0-0 0-0 0-0 0 - 5 0-0 0-0 1-1 0 - 4 0-0 0-0 0-0 0 - 3 0-0 0-0 0-0 0 - 0 3-8 8-12 0-0 0 - 2 0-0 0-0 1-3 0 - 2 0-0 0-0 0-0 0 - 2 0-0 0-0 0-0 0 - 0 1-1 4-6 0-0 0 - 1 0-0 0-0 0-0 0 - 1 0-0 0-0 0-0 0 - 0 0-0 0-0 0-0 0 -	8 0-0 0-0 0-0 0 0 - 0 5 0-0 0-0 1-1 0 - 0 4 0-0 0-0 0-0 0 0 - 0 3 0-0 0-0 0-0 0 0 - 0 0 3-8 8-12 0-0 0 - 0 2 0-0 0-0 1-3 0 - 0 2 0-0 0-0 0-0 0 - 0 2 0-0 0-0 0-0 0 - 0 1 0-0 0-0 0-0 0 - 0 1 0-0 0-0 0-0 0 - 0 0 0-0 0-0 0-0 0 - 0	8 0-0 0-0 0-0 0 - 0 0 5 0-0 0-0 1-1 0 - 0 0 4 0-0 0-0 0-0 0 - 0 0 3 0-0 0-0 0-0 0 - 0 0 2 0-0 0-0 1-3 0 - 0 0 2 0-0 0-0 0-0 0 - 0 0 2 0-0 0-0 0-0 0 - 0 0 2 0-0 0-0 0-0 0 - 0 0 2 0-0 0-0 0-0 0 - 0 0 0 1-1 4-6 0-0 0 - 0 0 1 0-0 0-0 0-0 0 - 0 0 1 0-0 0-0 0-0

PUNTING									
Player	No.	Yds	Avg	Lg	TB	FC	i20	50+	Blk
B. Grupp	57	2,317	40.6	60	-	-	-	-	0
J. Christopher	3	74	24.7	44	-	-	-	-	0
TFAM	1	0	0.0	0	_	_	_	_	1

Player	No.	Yds	Avg	TD	Lg
T. Slade	27	528	19.6	0	44
L. Martinez	3	37	12.3	0	16
L. Upshaw	2	43	21.5	0	22
M. Barney	1	21	21.0	0	2
C. Williamson	1	16	16.0	0	16
A. Gore	1	15	15.0	0	15
T. Benjamin	1	6	6.0	0	6
PUNT RETURN	S				
Player	No.	Yds	Avg	TD	Lo
T. Slade	39	298	7.7	0	39
L. Crawford	1	22	22.0	0	22

INTERCEPTION	S				
Player	No.	Yds	Avg	TD	Lg
J. Christopher	4	74	18.5	0	-
D. Meier	3	52	17.3	0	-
E. Cook	3	43	14.3	0	-
B. Grupp	2	6	3.0	0	-
M. Johnson	1	3	3.0	0	3
R. Hoots	1	2	2.0	0	2

Player	FGM-A	Pct	1-19	20-29	30-394	0-49	50÷	Lg	Blk
R. McInturff	3-8	.375	_	-	_	-	-		_
D. Malechek	1-1	1.000	-	-	-	-	-	-	_
S. Wolcott	0-3	0.0	-	-	-	-	-	-	_
B. Grupp	0-1	0.0	-	-	-	-	-	-	_

IUIAL OFFEN	SE LEAD	EK2				
Player	G	Plays	Rush	Pass	Total	Avg/G
H. Spears	-	234	107	1,132	1,239	_
A. Gore	-	125	627	0	627	-
B. Corbett	-	95	-18	522	504	-

ALL PURPOSE	YARDA	GE LEAD	ERS					
Player	G	Rush	Rec	PR	KOR	IR	Total	Avg/G
T. Slade	-	-17	489	298	528	0	1,298	_
L. Martinez	-	354	46	0	37	0	437	-
T. Benjamin	-	381	28	0	6	0	415	-

TACKLE LEADERS							
Player	G	UA	A	Tot	TFL/Yds	Sacks/Yds	PBU

CAUSED FUMBLES

Overall Record: 4-5-2 ACC: 3-0-2 (2nd)

Head Coach: Mike McGee

Assistant Coaches: Jerry McGee (DC/DB), Leo Hart (RC), Dick Towers (OB), John Gutekunst (OL), Dennis Satyshur (WR), Lee Moon (DL), Bob Brush (LB), Bishop Harris (DE)

Starting Lineup: OFFENSE: QB Mike Dunn (4) and Bob Corbett (6), TB Mike Barney, FB Tony Benjamin, TE Larry Upshaw, WR Troy Slade, SB Chuck Williamson, LT Gary Pellon, FG Terry Ketchel, C Billy Bryan, RG Tryrel Schneck, RT Jim Fehling; DEFENSE: DE Ernie Clark, DT Steve Edwards, DT Maurice Corders, DE Dave Dusek, LB Carl McGee, LB Cary Rosoff, LB Dave Meier, CB Earl Cook, CB Bob Grupp, S Kirk May, S Laniel Crawford; SPECIAL TEAMS: K Vince Fusco, P Bob Grupp

Captains: Ernie Clark, Dave Meier & Hal Spears | Team MVP: Dave Meier

All-ACC: Billy Bryan¹, Bob Grupp¹, Dave Meier¹, Gary Pellom¹, Troy Slade¹

All-America: Billy Bryan^{HM}, Dave Meier^{HM}, Gary Pellom^{HM} | Academic All-America: −

Freshman All-America: Carl McGee¹, Mike Dunn²

Miscellaneous Awards: ACC Jacobs Blocking Trophy (Billy Bryan)

S 12	Southern California (-/4)	Α	L	7-35	56,727	SOCAL RB Bell 34-256 rushing & 4 TDs (SOCAL single-game yardage record); SOCAL 434 rushing yards; Duke 307 total yards; Meier 16 tackles
S 20	South Carolina	Н	L	16-24	21,500	SCAR RB Williams 18-114 rushing & 2 TDs; Total offense: Duke 291, SCAR 355; Gore 12-43 rushing; Duke 5 TOs; SCAR 35:32 TOP
S 27	Virginia	Н	W	26-11	21,750	Martinez 17-85 rushing & 2 TDs; Corbett 9-14, 156 yards; Total offense: Duke 398, UVA 307; TOs: Duke 4, UVA 4; Meier 9 tackles & 2 INTs
0 4	Pittsburgh	Α	L	0-14	33,778	PITT RB Dorsett 19-84 rushing & 1 TD; Corbett 15-28, 191 yards; Total offense: Duke 224, PITT 284; McGee 12 tackles; Falcone 11 tackles
0 11	Army West Point	Α	W	21-10	36,577	Barney 22-109 rushing & 1 TD; Benjamin 11-109 rushing; Duke 304 rush yards; McGee 68-yard INT return for TD; ARMY QB Hall 16-24, 222 yards
0 18	Clemson	Н	W	25-21	31,500	Benjamin GW 19-yard TD rush (1:38; 4th); McGee FR ends CLEM final drive (:00; 4th); Barney 20-103 rushing; CLEM QB Jordon 11-14, 202 yards
0 25	Florida (-/12)	Α	L	16-24	62,222	FLA RB DuBose 26-141 rushing & 3 TDs; FLA 404 rushing yards; Corbett 11-15, 179 yards & 1 TD; Benjamin 14-70 rushing; Duke 3 TOs
N 1	Georgia Tech	Α	L	6-21	44,116	GT RB Shamburger 12-124 rushing; Total offense: Duke 311, GT 418; TOs: Duke 3, GT 0; Benjamin 14-53 rushing; Meier 16 tackles
N 8	Wake Forest	Α	W	42-14	28,900	Benjamin 19-97 rushing & 4 TDs; Halftime: 14-14; Total offense: Duke 540, WF 254; TOs: Duke 2, WF 6; WF LB Armstrong 29 tackles & 1 INT
N 15	N.C. State	Н	T	21-21	43,200	NCS RB Brown PAT pass from QB Buckey after RB Johnson 3-yard TD run (:12; 4th); Martinez 12-129 rushing & 1 TD; Duke 386 rushing yards
N 22	North Carolina	Н	T	17-17	42,100	Barney 12-129 rushing & 1 TD; Slade 8-151 receiving; Duke fumble lost at UNC 9 (7:55; 4th); UNC fumble lost at Duke 12 (:42; 4th)

	1st	2nd	3rd	4th	Total
Duke	27	73	44	53	197
Opponents	39	76	39	58	212
TEAM STATIST	rics		Duke	0	pponents
SCORING			197		212
Points Per G	ame		17.9		19.3
FIRST DOWNS			225		225
Rushing			134		148
Passing			81		65
Penalty			10		12
RUSHING YAR	DAGE		2,359		2,731
Yards gained		1	2,605		2,927
Yards lost ru		,	246		196
Rushing Atte			547		589
Average Per			4.3		4.6
Average Per			214.5		248.3
TDs Rushing			21		23
PASSING YAR			1,715		1,318
Comp-Att-In			122-216-13		98-179-18
Average Per			7.9		7.4
Average Per			14.1		13.4
Average Per			155.9		119.8
TDs Passing			3		5
TOTAL OFFEN			4,074		4,049
Total Plays			763		768
Average Per	r Plav		5.3		5.3
Average Per			370.4		368.1
KICK RETURNS:		;	39-727		43-832
PUNT RETURNS	: #-Yard	S	24-291		28-227
INT RETURNS: 1	#-Yards		18-235		_
KICK RETURN A	VERAGE		18.6		19.3
PUNT RETURN A	AVERAGE		12.1		8.1
INT RETURN AV	ERAGE		13.1		_
FUMBLES-LOST			30-20		31-9
PENALTIES-Yard	ls		52-554		47-435
Average Per	Game		50.4		39.5
PUNTS-Yards			40-1,722		43-1,585
Average Per	Punt		43.1		36.9
Net punt ave	erage		-		_
KICKOFFS-Yards	S		-		_
Average Per	Kick		-		_
Net kick ave	rage		-		_
TIME OF POSSE	SSION/G	ame	-		
3RD-DOWN Con			-		_
3rd-Down Po	:t		-		_
4TH-DOWN Con	versions	;	-		_
4th-Down Po	t		_		_
SACKS BY-Yards			_		_
TOUCHDOWNS S			25		28
FIELD GOALS-A		;	9-18		6-15
ON-SIDE KICKS			_		_
	DEC		-		_
RED-ZONE SCOR					
RED-ZONE SCOR		S	_		_

RUSHING Plaver	G	Att	Gain	Loss	Net	Ava	TD	La	Δ	rg/G
T. Benjamin		136	674	0	674	5.0	6	62		-
M. Barney	-	99	516	29	487	4.9	2	38		-
M. Dunn	-	103	475	62	413	4.0	2	16		-
L. Martinez	-	62	323	8	315	5.1	6	61		-
A. Gore	_	35	163	11	152	4.3	2	16		-
B. Pruitt	-	24	97	1	96	4.0	0	9		-
C. Williamson	-	20	89	6	83	4.2	2	29		-
L. Rogers		13	71	4	67	5.2	0	10	_	
B. Corbett		48	167	117	50	1.0	0	13	_	_
T. Brock	-	2	13 9	0	13	13.0	0	13		
L. Upshaw H. Spears		4	8	8	0	0.0	1	7		
ii. spears		-	- 0	- 0		0.0				
PASSING										
Player	G	Effi	С	C-A-I	Pcf	Yd	s TD	La	A۱	/g/G
B. Corbett	-		-	81-131-6						_
M. Dunn				31-67-7	.463	526	5 0			_
H. Spears	-		-	10-18-0	.555	126	5 0	-		-
RECEIVING										
Player	G	No.		/ds	Avg	TD		Lg	A۱	rg/G
T. Slade		43		54	15.2	0		39		
C. Williamson		18		261	14.5	0		14	_	_
E. Kornberger		18 13		254 201	14.1 15.5	1		23 18	_	_
L. Upshaw T. Benjamin	-	7		92	13.1	0		+0 29		
T. Hall		6		87	14.5	1		27		-
L. Rogers		4		38	9.5	0		18		
L. Martinez	_	4		4	1.0	0		13		
M. Barney	_	3		64	21.3	0		51		-
G. Sandefur	-	2		20	10.0	0		12		-
A. Gore	-	2		19	9.5	0		11		-
T. Brock	-	1		11	11.0	0		11		-
J. Fehling		1		10	10.0	0		10		
SCORING	TD	FG	Wint.	Durah	Dave	Dani	. n.		-6	Pts
Player V. Fusco	TD 0	9-16	Kick 20-21	Rush 0-0	Rcv 0	Pas:		(p 3	af 0	47
T. Benjamin	6	0-0	0-0	0-0	0	0-0		0	0	36
L. Martinez	6	0-0	0-0	0-0	0	0-0		0	0	36
A. Gore	2	0-0	0-0	0-0	0	0-0		0	0	12
C. Williamson	2	0-0	0-0	0-0	0	0-0		0	0	12
M. Dunn	2	0-0	0-0	0-1	0	0-0)	0	0	12
M. Barney	2	0-0	0-0	0-0	0	0-0)	0	0	12
H. Spears	1	0-0	0-0	0-0	0	0-0)	0	0	6
L. Upshaw	1	0-0	0-0	0-0	0	0-0		0	0	6
C. McGee	1	0-0	0-0	0-0	0	0-0		0	0	6
E. Kornberger	1	0-0	0-0	0-0	0	0-0		0	0	6
T. Hall	1	0-0	0-0	0-0	0	0-0)	0	0	6
PUNTING		V.1-					100	50		DII.
Player P. Crupp	No. 40	Yds 1,722	Av (TB	FC	i20	50	-	Blk 0
B. Grupp		1,1 44	43.	1 37						U
KICKOFF RETU			Yds		Auc		TD			1-
Player T. Slade	No. 31		Yas 618		Avg 19.9		0		_	Lg 45
T. Benjamin	2		20		10.0		0			10
E. Kornberger	1		21		21.0		0		_	21
B. Pruitt	1		17		17.0		0			17
T. Hall	1		14		14.0		0			14
H. Spears	1		14		14.0		0			14
L. Upshaw	1		13		13.0		0			13

13

10

L. Upshaw

13.0

13

Player T. Slade B. Grupp			Yds		vq		ΓD		Lq
B. Grupp	23		283		2.3		0		53
	1		8	8	3.0		0		8
INTERCEPTION	NS								
Player	No.		Yds	A	vg	1	[D		Lg
B. Grupp	4		72	18	3.0		0		33
D. Meier	3		23		7.7		0		15
K. May	3		10		3.3		0		
C. McGee	2		75	3	7.5		1		68
L. Crawford	2		33	16	5.5		0		28
T. Knotts	2		23	1	1.5		0		23
D. Brooks	1		0		0.0		0		(
R. Sensibaugh	1		0	(0.0		0		(
	-014 4	D-4	4 40 0		0 20 40	40	F0.		D.11
Player I	FGM-A		1-19 2	0-29 3	0-39 40-	49	50+	Lg	BII
Player I V. Fusco TEAM TOTAL OFFENS	9-16 0-2 SE LEAD	.563 .000 DERS	-	-	-	-	-	=	
Player I V. Fusco TEAM TOTAL OFFENS Player	9-16 0-2	.563 .000	-	0-29 3 - - Rush	0-39 40- - - Pass	-	50+ - - Total	=	
Player I V. Fusco TEAM TOTAL OFFENS Player B. Corbett	9-16 0-2 SE LEAD	.563 .000 PERS Play:	- - s	- - Rush 50	- - Pass 1,063	-	- - Total 1,113	=	
Player I V. Fusco TEAM TOTAL OFFENS Player B. Corbett M. Dunn	9-16 0-2 SE LEAD	.563 .000 DERS Play:	- - s F	- - Rush 50 413	- - Pass	-	- Total 1,113 939	=	
Player I V. Fusco TEAM TOTAL OFFENS Player B. Corbett M. Dunn	9-16 0-2 SE LEAD	.563 .000 PERS Play:	- - s F	- - Rush 50	- - Pass 1,063	-	- - Total 1,113	=	_
Player I V. Fusco TEAM TOTAL OFFENS Player B. Corbett M. Dunn T. Benjamin	9-16 0-2 SE LEAD G - -	.563 .000 DERS Play: 179 170	- - s F 9	- - Rush 50 413	- - Pass 1,063 526	-	- Total 1,113 939	=	
Player I V. Fusco TEAM TOTAL OFFENS Player B. Corbett M. Dunn T. Benjamin	9-16 0-2 SE LEAD G - - - - YARDA	.563 .000 PERS Play: 179 170 130	- - ss F 9 0 0		Pass 1,063 526	-	- - Total 1,113 939 674	A	vg/(
Player I V. Fusco TEAM TOTAL OFFENS Player B. Corbett M. Dunn T. Benjamin ALL PURPOSE Player	9-16 0-2 SE LEAD G - -	.563 .000 PERS Play: 179 170 130 GE LEAD Rush	s F 9 0 6 DERS Rec	- - Rush 50 413 674	- - Pass 1,063 526 0	- -	- - 1,113 939 674	A	vg/(
Player I V. Fusco TEAM TOTAL OFFENS Player B. Corbett M. Dunn T. Benjamin ALL PURPOSE Player T. Slade	9-16 0-2 SE LEAD G - - - - YARDA	.563 .000 PERS Play: 179 170 130 GE LEAD Rush 0		- - 50 413 674 PR 283	Pass 1,063 526 0 KOR 618	- -	- - 1,113 939 674 Total 1,555	A	vg/(
Player I. V. Fusco TEAM TOTAL OFFENS Player B. Corbett M. Dunn T. Benjamin ALL PURPOSE Player I. Slade T. Benjamin	9-16 0-2 SE LEAD G - - - - YARDA	.563 .000 PERS Play: 179 170 130 GE LEAD Rush	s F 9 0 6 DERS Rec	- - Rush 50 413 674	- - Pass 1,063 526 0	- -	- - 1,113 939 674 Total 1,555 786	A	Bii
FIELD GOALS Player V. Fusco TEAM TOTAL OFFENS Player B. Corbett M. Dunn T. Benjamin ALL PURPOSE Player T. Slade T. Benjamin M. Barney	9-16 0-2 SE LEAD G - - - YARDAG G -	.563 .000 PERS Play: 179 170 130 GE LEAD Rush 0 674			Pass 1,063 526 0 WOR 618 20	- -	- - 1,113 939 674 Total 1,555	A	vg/0
Player I. V. Fusco TEAM TOTAL OFFENS Player B. Corbett M. Dunn T. Benjamin ALL PURPOSE Player I. Slade T. Benjamin	9-16 0-2 SE LEAD G - - - - YARDA(G - - -	.563 .000 PERS Play: 179 170 130 GE LEAD Rush 0 674			Pass 1,063 526 0 WOR 618 20	- -	- - 1,113 939 674 Total 1,555 786	A	vg/0

Overall Record: 5-5-1 ACC: 2-3-1 (4th)

Head Coach: Mike McGee

Assistant Coaches: John Gutekunst (DC/DB), Bob Brush (LB), Bill Faircloth (DE), Mo Forte (WR), Dennis Haglan (OL), Leo Hart (RC), Dick Towers (OB), Chuck Walker (DL)

Starting Lineup: OFFENSE: 0B Mike Dunn, TB Mike Barney, FB Tony Benjamin, TE Glenn Sandefur, WR Tom Hall, SB Chuck Williamson, OT John Patterson, OT Frank Destefano, OG Mike Sandusky, OG Greg Menico, C Billy Bryan; DEFENSE: DE Jeff Green, DT Lyman Smith, DT Steve Edwards, DE Andy Schoenhoft, LB Carl McGee, LB Jim Reilly, LB Cary Rosoff, CB Earl Cook, CB Bob Grupp, CB Dan Brooks, S Kirk May; SPECIAL TEAMS: K Vince Fusco, P Bob Grupp

Captains: Tony Benjamin, Billy Bryan & Bob Grupp | Team MVP: Billy Bryan

All-ACC: Billy Bryan¹, Vince Fusco¹, Bob Grupp¹, Tom Hall¹, Carl McGee¹

All-America: Billy Bryan¹, Bob Grupp^{HM}, Tom Hall^{HM}, Carl McGee^{HM} | Academic All-America: −

Miscellaneous Awards: ACC Jacobs Blocking Trophy (Billy Bryan), ACC Brian Piccolo Award (Jeff Green)

S 11	Tennessee	Α	W	21-18	82,687	Gore 13-68 rushing & 1 TD; Dunn 13-36 rushing & 2 TDs; TENN QB Wallace 24-54 rushing; Total offense: Duke 245, TENN 285; Reilly 18 tackles
S 18	South Carolina	Α	L	6-24	52,237	SCAR RB Williams 17-90 rushing; SCAR 5 players with 40+ rushing yards; Total offense: Duke 182, SCAR 400; Gore 18-105 rushing & 1 TD
S 25	Virginia	Α	W	21-6	20,000	Dunn 14-118 rushing & 7-11, 107 yards; Benjamin 18-100 rushing; Total offense: Duke 416, UVA 182; McGee 10 tackles; Brooks 8 tackles
0 2	Pittsburgh (-/2)	Н	L	31-44	37,200	PITT RB & eventual Heisman Trophy recipient Dorsett 31-129 rushing; PITT QB Cavanaugh 14-17, 339 yards & 5 TDs; PITT eventual national champion
0 9	Miami	Α	W	20-7	13,811	Gore 17-63 rushing & 1 TD; Benjamin 16-29 rushing & 1 TD; Dunn 7-13, 83 yards & 19-58 rushing; Fusco 2 FGs (37 & 20); Halftime: Duke, 14-7
0 16	Clemson	Α	T	18-18	41,500	Fusco 57-yard FG (:00; 4th); Fusco 6 FGs (27, 22, 22, 25, 36 & 57) to set ACC records for FGs in a game & longest FG; Gore 14-116 rushing
0 23	Maryland (-/6)	Н	L	3-30	20,200	MD QB Manges 11-20, 96 yards & 2 TDs; MD RB Scott 21-96 rushing; Hall 7-90 receiving; Total offense; Duke 227, MD 373; Reilly 13 tackles
0 30	Georgia Tech	Н	W	31-7	30,300	Dunn 19-168 rushing & 2 TDs + 7-13, 57 yards; Gore 17-86 rushing; Duke defense 5 INTs & 5 FRs; Total offense: Duke 456; GT 276
N 6	Wake Forest	Н	L	17-38	23,600	WF RB McDougald 33-142 & 1 TD; Hall 5-80 receiving & 1 TD; Benjamin 11-54 rushing; Reilly 15 tackles; Total offense: Duke 238, WF 283
N 13	N.C. State	Α	W	28-14	41,600	Gore GW 1-yard TD rush (12:46; 4th); Dunn 21-152 rushing & 2 TDs; Gore 15-107 rushing; Duke 398 rushing yards; Grupp 6 tackles & 1 INT
N 20	North Carolina	Α	L	38-39	48,000	UNC RB Voight GW PAT rush after RB Johnson 8-yard TD pass from QB Kupec (:42; 4th); Voight 47-261 rushing; Dunn 17-130 rushing & 4 TDs

1	st	2nd	3rd	4th	Total
Duke :	34	85	47	68	234
Opponents	37	94	59	55	245
TEAM STATISTI	cs		Duke	0	pponents
SCORING			234		245
Points Per Ga	me		21.3		22.3
FIRST DOWNS	ilic		211		216
Rushing			138		143
Passing			54		57
Penalty			19		16
RUSHING YARD	ACE		2,589		2,534
Yards gained			2,803		2,739
Yards lost rus		J	2,603		205
Rushing Atten			592		588
Average Per R			4.4		4.3
Average Per G	ame		235.4		230.4
TDs Rushing			25		19
PASSING YARD	AGE		1,078		1,213
Comp-Att-Int			90-170-12		91-176-8
Average Per P			6.3		6.9
Average Per C			12.0		13.3
Average Per G	ame		98.0		110.3
TDs Passing			2		13
TOTAL OFFENS	Ε		3,667		3,747
Total Plays			762		764
Average Per			4.8		4.9
Average Per			333.4		340.6
KICK RETURNS: ‡			41-821		47-795
PUNT RETURNS:		S	20-102		24-184
INT RETURNS: #-	-Yards		8-15		12-150
KICK RETURN AV			20.0		16.9
PUNT RETURN A			5.1		7.7
INT RETURN AVE	RAGE		1.9		12.5
FUMBLES-LOST			23-15		31-21
PENALTIES-Yards			51-569		64-584
Average Per G	ame		51.7		53.1
PUNTS-Yards			48-1,834		42-1,740
Average Per P	unt		38.2		41.4
Net punt aver	age		_		_
KICKOFFS-Yards			_		_
Average Per K	ick		_		_
Net kick avera			_		_
TIME OF POSSESS		ame			
3RD-DOWN Conv			_		_
3rd-Down Pct			_		
4TH-DOWN Conve			_		
4th-Down Pct	21310113				
SACKS BY-Yards					_
TOUCHDOWNS SO	URED		28		32
FIELD GOALS-ATT					7-14
ON-SIDE KICKS	LML 12	1	12-20		1-14
	-c				
RED-ZONE SCORE		٠			
	NWטעו	3			_
RED-ZONE TOUCH PAT-ATTEMPTS			(23-28) 82%		-32) 88%

RUSHING										
Player	G	Att	Gain	Loss	Net	Avg	TD	Lg	A	vg/G
M. Dunn		176	928	171	757	4.3	12	60		-
A. Gore	_	152	753	11	742	4.9	7	49		_
T. Benjamin	-	156	626	2	624	4.0	3	31		_
M. Barney	_	71	380	7	373	5.3	3	40		_
M. Addesa	-	11	50	0	50	4.5	0	11		-
L. Rogers	-	11	44	1	43	3.9	0	8		-
C. Williamson	-	7	14	3	11	1.6	0	5		-
T. Luongo	-	1	6	0	6	6.0	0	6		-
G. Rhett	-	2	2	0	2	1.0	0	2		-
B. Grupp	-	1	0	4	-4	-4.0	0	-		-
S. Driskell	-	1	0	5	-5	-5.0	0	-		-
D. Oostdyk	-	3	0	10	-10	-3.3	0	-		-
PASSING										
Player	G	Effic		C-A-I			s TD	_	A	vg/G
M. Dunn	_	-	- 9	0-168-11	.538			_		_
D. Oostdyk	_			0-2-1	.000) (0 0	_		
DECEMBE										
RECEIVING	c	Ne		/de	Ave	TP				um IC
Player T. Hall	<u>G</u>	No. 44		'ds '94	Avg 13.5			Lg 36	A	vg/G
G. Sandefur		11		08	9.8	0		18		— <u> </u>
C. Williamson		10		69	16.9	1		55		-
T. Benjamin		8		86	8.8	0		29		
M. Barney	÷	8		62	7.8	0		27		÷
A. Gore		7		26	3.7	0		12		
J. Comer	_	1		23	23.0	0		23		
M. Addesa		1		10	10.0	0		10		
m. Addesa				10	10.0			10		
SCORING										
Player										
	TD	FG	Kick	Rush	Rcv	Pas	s D	KD S	Saf	Pts
_	TD	FG 0-0	Kick 0-0	Rush 4-4	Rcv 0	Pas		•	Saf 0	
M. Dunn	12 0	0-0	0-0	4-4	Rcv 0	Pas	-	кр 5 О	0 0	80
M. Dunn V. Fusco	12	0-0 12-20			0	-	-	0	0	
M. Dunn V. Fusco A. Gore	12 0	0-0	0-0 16-18	4-4 0-0	0	-	-	0	0	80 52
M. Dunn V. Fusco A. Gore T. Benjamin	12 0 7 3	0-0 12-20 0-0 0-0	0-0 16-18 0-0 0-0	4-4 0-0 0-0 1-1	0 0	-	- - -	0 0	0	80 52 42 22
M. Dunn V. Fusco A. Gore T. Benjamin M. Barney	12 0 7	0-0 12-20 0-0 0-0 0-0	0-0 16-18 0-0 0-0 0-0	4-4 0-0 0-0 1-1 1-1	0 0 0	-	- - - -	0 0 0	0 0 0	80 52 42 22 20
M. Dunn V. Fusco A. Gore T. Benjamin	12 0 7 3 3	0-0 12-20 0-0 0-0	0-0 16-18 0-0 0-0	4-4 0-0 0-0 1-1	0 0 0 1	-	- - - -	0 0 0 0	0 0 0 0	80 52 42 22
M. Dunn V. Fusco A. Gore T. Benjamin M. Barney C. Williamson	12 0 7 3 3	0-0 12-20 0-0 0-0 0-0 0-0	0-0 16-18 0-0 0-0 0-0 0-0	4-4 0-0 0-0 1-1 1-1 0-0 0-0	0 0 0 1 0	- - - - -	- - - -	0 0 0 0 0	0 0 0 0	80 52 42 22 20 6
M. Dunn V. Fusco A. Gore T. Benjamin M. Barney C. Williamson G. Sandefur	12 0 7 3 3 1	0-0 12-20 0-0 0-0 0-0 0-0 0-0	0-0 16-18 0-0 0-0 0-0 0-0	4-4 0-0 0-0 1-1 1-1 0-0 0-0	0 0 0 1 0 0	- - - - -	- - - - - -	0 0 0 0 0	0 0 0 0 0	80 52 42 22 20 6
M. Dunn V. Fusco A. Gore I. Benjamin M. Barney C. Williamson G. Sandefur T. Hall	12 0 7 3 3 1 1	0-0 12-20 0-0 0-0 0-0 0-0 0-0	0-0 16-18 0-0 0-0 0-0 0-0 0-0	4-4 0-0 0-0 1-1 1-1 0-0 0-0	0 0 1 0 0 0	-	- - - - - - -	0 0 0 0 0 0	0 0 0 0 0 0	80 52 42 22 20 6 6
M. Dunn V. Fusco A. Gore T. Benjamin M. Barney C. Williamson G. Sandefur T. Hall S. Wolcott TEAM	12 0 7 3 3 1 1 1	0-0 12-20 0-0 0-0 0-0 0-0 0-0 0-0	0-0 16-18 0-0 0-0 0-0 0-0 0-0 0-0	4-4 0-0 0-0 1-1 1-1 0-0 0-0 0-0	0 0 0 1 0 0 0 0	-	- - - - - - -	0 0 0 0 0 0 0	0 0 0 0 0 0	80 52 42 22 20 6 6 6
M. Dunn V. Fusco A. Gore T. Benjamin M. Barney C. Williamson G. Sandefur T. Hall S. Wolcott	12 0 7 3 3 1 1 1 0	0-0 12-20 0-0 0-0 0-0 0-0 0-0 0-0 0-0	0-0 16-18 0-0 0-0 0-0 0-0 0-0 0-0	4-4 0-0 0-0 1-1 1-1 0-0 0-0 0-0	0 0 0 1 0 0 0 0	0-7	- - - - - - - -	0 0 0 0 0 0 0 0	0 0 0 0 0 0 0	80 52 42 22 20 6 6 6 0
M. Dunn V. Fusco A. Gore T. Benjamin M. Barney C. Williamson G. Sandefur T. Hall S. Wolcott TEAM PUNTING Player	12 0 7 3 3 1 1 1 0	0-0 12-20 0-0 0-0 0-0 0-0 0-0 0-0 0-0 0-0	0-0 16-18 0-0 0-0 0-0 0-0 0-0 0-0 0-1 0-0	4-4 0-0 0-0 1-1 1-1 0-0 0-0 0-0 0-0	0 0 0 1 0 0 0 0	0-7	- - - - - - -	0 0 0 0 0 0 0 0	0 0 0 0 0 0 0	80 52 42 22 20 6 6 6 0 0
M. Dunn V. Fusco A. Gore T. Benjamin M. Barney C. Williamson G. Sandefur T. Hall S. Wolcott TEAM PUNTING Player B. Grupp	12 0 7 3 3 1 1 1 0 0	0-0 12-20 0-0 0-0 0-0 0-0 0-0 0-0 0-0 0-0 0-0	0-0 16-18 0-0 0-0 0-0 0-0 0-0 0-1 0-0	4-4 0-0 0-0 1-1 1-1 0-0 0-0 0-0 0-0 0-0	0 0 0 1 0 0 0 0 0	0-i	- - - - - - - -	0 0 0 0 0 0 0 0	0 0 0 0 0 0 0	80 52 42 22 20 6 6 6 0 0
M. Dunn V. Fusco A. Gore T. Benjamin M. Barney C. Williamson G. Sandefur T. Hall S. Wolcott TEAM PUNTING Player B. Grupp R. Sommers	12 0 7 3 3 1 1 1 0 0 No.	0-0 12-20 0-0 0-0 0-0 0-0 0-0 0-0 0-0 0-0 0-0	0-0 16-18 0-0 0-0 0-0 0-0 0-0 0-1 0-0 Avg 39.9	4-4 0-0 0-0 1-1 1-1 0-0 0-0 0-0 0-0 0-0 0-0	0 0 0 1 0 0 0 0 0	0-; FC		0 0 0 0 0 0 0 0	0 0 0 0 0 0 0 0	80 52 42 22 20 6 6 6 6 0 0
M. Dunn V. Fusco A. Gore T. Benjamin M. Barney C. Williamson G. Sandefur T. Hall S. Wolcott TEAM PUNTING Player B. Grupp	12 0 7 3 3 1 1 1 0 0	0-0 12-20 0-0 0-0 0-0 0-0 0-0 0-0 0-0 0-0 0-0	0-0 16-18 0-0 0-0 0-0 0-0 0-0 0-1 0-0	4-4 0-0 0-0 1-1 1-1 0-0 0-0 0-0 0-0 0-0 0-0	0 0 0 1 0 0 0 0 0	0-; FC	- - - - - - - 2	0 0 0 0 0 0 0 0	0 0 0 0 0 0 0 0	80 52 42 22 20 6 6 6 0 0
M. Dunn V. Fusco A. Gore T. Benjamin M. Barney C. Williamson G. Sandefur T. Hall S. Wolcott TEAM PUNTING Player B. Grupp R. Sommers TEAM	12 0 7 3 3 1 1 1 0 0 No.	0-0 12-20 0-0 0-0 0-0 0-0 0-0 0-0 0-0 0-0 0-0	0-0 16-18 0-0 0-0 0-0 0-0 0-0 0-1 0-0 Avg 39.9	4-4 0-0 0-0 1-1 1-1 0-0 0-0 0-0 0-0 0-0 0-0	0 0 0 1 0 0 0 0 0	0-; FC		0 0 0 0 0 0 0 0	0 0 0 0 0 0 0 0	80 52 42 22 20 6 6 6 6 0 0
M. Dunn V. Fusco A. Gore T. Benjamin M. Barney C. Williamson G. Sandefur T. Hall S. Wolcott TEAM PUNTING Player B. Grupp R. Sommers TEAM KICKOFF RETUR	12 0 7 3 3 1 1 1 0 0 0 No. 45 1 2	0-0 12-20 0-0 0-0 0-0 0-0 0-0 0-0 0-0 0-0 0-0	0-0 16-18 0-0 0-0 0-0 0-0 0-0 0-1 0-0 Avg 39.9 40.0	4-4 0-0 0-0 1-1 1-1 0-0 0-0 0-0 0-0 0-0 0-0	0 0 0 0 0 0 0 0 0 0 0 0 0 0 0 0 0 0 0	0-; FC		0 0 0 0 0 0 0 0	0 0 0 0 0 0 0 0	80 52 42 22 20 6 6 6 0 0 0 Bik 0 0
M. Dunn V. Fusco A. Gore T. Benjamin M. Barney C. Williamson G. Sandefur T. Hall S. Wolcott TEAM PUNTING Player B. Grupp R. Sommers TEAM KICKOFF RETUR Player	12 0 7 3 3 1 1 1 0 0 Wo. 45 1 2	0-0 12-20 0-0 0-0 0-0 0-0 0-0 0-0 0-0 0-0 0-0	0-0 16-18 0-0 0-0 0-0 0-0 0-0 0-0 0-1 0-0 Avg 39.9 40.0	4-4 0-0 0-0 1-1 1-1 0-0 0-0 0-0 0-0	0 0 0 0 0 0 0 0 0 0 0 0 0 0 0 0 0 0 0	0-; FC		0 0 0 0 0 0 0 0	0 0 0 0 0 0 0 0	80 52 42 22 20 6 6 6 0 0 0 Blk 0 2
M. Dunn V. Fusco A. Gore T. Benjamin M. Barney C. Williamson G. Sandefur T. Hall S. Wolcott TEAM PUNTING Player B. Grupp R. Sommers TEAM KICKOFF RETUR Player A. Gore	12 0 7 3 3 1 1 1 0 0 No. 45 1 2 No. 22	0-0 12-20 0-0 0-0 0-0 0-0 0-0 0-0 0-0 0-0 0-0	0-0 16-18 0-0 0-0 0-0 0-0 0-0 0-0 0-1 0-0 40.0 7ds 563	4-4 0-0 0-0 1-1 1-1 0-0 0-0 0-0 0-0	0 0 0 0 1 1 0 0 0 0 0 0 0 0 0 0 0 0 0 0	0-; FC		0 0 0 0 0 0 0 0	0 0 0 0 0 0 0 0	80 52 42 22 20 6 6 6 0 0 0 8lik 0 0 2 Lg 56
M. Dunn V. Fusco A. Gore T. Benjamin M. Barney C. Williamson G. Sandefur T. Hall S. Wolcott TEAM PUNTING Player B. Grupp R. Sommers TEAM KICKOFF RETUR Player M. Gore M. Barney	12 0 7 3 3 1 1 1 0 0 0 No. 45 1 2 RNS No. 22	0-0 12-20 0-0 0-0 0-0 0-0 0-0 0-0 0-0 0-0 0-0	0-0 16-18 0-0 0-0 0-0 0-0 0-0 0-0 0-1 0-0 40.0 7ds 563 208	4-4 4-0-0 0-0 0-0 0-0 0-0 0-0 0-0 0-0 0-	0 0 0 0 0 0 0 0 0 0 0 0 0 0 0 0 0 0 0	0-; FC		0 0 0 0 0 0 0 0	0 0 0 0 0 0 0 0	80 52 42 22 20 6 6 6 0 0 0 8 8 8 0 0 2 2 2 2 2 2 2 2 3 4 4 5 6 6 6 7 9 9 9 9 9 9 9 9 9 9 9 9 9
M. Dunn V. Fusco A. Gore T. Benjamin M. Barney C. Williamson G. Sandefur T. Hall S. Wolcott TEAM PUNTING Player R. Sommers TEAM KICKOFF RETUR Player A. Gore M. Barney L. Rogers	12 0 7 3 3 1 1 1 0 0 0 No. 45 1 2 2 RNS No. 22 14	0-0 12-20 0-0 0-0 0-0 0-0 0-0 0-0 0-0 0-0 0-0	0-0 16-18 0-0 0-0 0-0 0-0 0-0 0-0 0-1 0-0 0-0 0-0	4-4 4-0-0 0-0 0-0 0-0 0-0 0-0 0-0 0-0 0-	0 0 0 0 0 0 0 0 0 0 0 0 0 0 0 0 0 0 0	0-; FC		0 0 0 0 0 0 0 0	0 0 0 0 0 0 0 0	80 52 42 22 20 6 6 6 0 0 0 8lik 0 0 2 Lg 56
M. Dunn V. Fusco A. Gore T. Benjamin M. Barney C. Williamson G. Sandefur T. Hall S. Wolcott TEAM PUNTING Player B. Grupp R. Sommers TEAM KICKOFF RETUR Player M. Gore M. Barney	12 0 7 3 3 1 1 1 0 0 0 No. 45 1 2 RNS No. 22	0-0 12-20 0-0 0-0 0-0 0-0 0-0 0-0 0-0 0-0 0-0	0-0 16-18 0-0 0-0 0-0 0-0 0-0 0-0 0-1 0-0 40.0 7ds 563 208	4-4 4-0-0 0-0 0-0 0-0 0-0 0-0 0-0 0-0 0-	0 0 0 0 0 0 0 0 0 0 0 0 0 0 0 0 0 0 0	0-; FC		0 0 0 0 0 0 0 0	0 0 0 0 0 0 0 0	80 52 42 22 20 6 6 6 0 0 0 8 8 8 0 0 2 2 2 2 2 2 2 2 3 4 4 5 6 6 6 7 9 9 9 9 9 9 9 9 9 9 9 9 9
M. Dunn V. Fusco A. Gore I. Benjamin M. Barney C. Williamson G. Sandefur I. Hall S. Wolcott TEAM PUNTING Player B. Grupp R. Sommers TEAM KICKOFF RETUR Player M. Gore M. Barney L. Rogers I. Brock	12 0 7 3 3 1 1 1 0 0 No. 45 1 2 RNS No. 22 14	0-0 12-20 0-0 0-0 0-0 0-0 0-0 0-0 0-0 0-0 0-0	0-0 16-18 0-0 0-0 0-0 0-0 0-0 0-0 0-1 0-0 0-0 0-0	4-4 4-0-0 0-0 0-0 0-0 0-0 0-0 0-0 0-0 0-	0 0 0 0 0 0 0 0 0 0 0 0 0 0 0 0 0 0 0	0-; FC		0 0 0 0 0 0 0 0	0 0 0 0 0 0 0 0	80 52 42 22 20 6 6 6 0 0 0 8 8 8 0 0 2 2 2 2 2 2 2 2 3 4 4 5 6 6 6 7 9 9 9 9 9 9 9 9 9 9 9 9 9
M. Dunn V. Fusco A. Gore T. Benjamin M. Barney C. Williamson G. Sandefur T. Hall S. Wolcott TEAM PUNTING Player R. Sommers TEAM KICKOFF RETUR Player A. Gore M. Barney L. Rogers T. Brock PUNT RETURNS	12 0 7 3 3 1 1 1 0 0 No. 45 1 2 RNS No. 22 14 4	0-0 12-20 0-0 0-0 0-0 0-0 0-0 0-0 0-0 0-0 0-0	0-0 16-18 0-0 0-0 0-0 0-0 0-0 0-1 0-0 0-0 0-0 0-0	4-4 4-0-0 0-0 0-0 0-0 0-0 0-0 0-0 0-0 0-	0 0 0 1 0 0 0 0 0 0 0 0 0 0 0 0 0 0 0 0	0-; FC		0 0 0 0 0 0 0 0	0 0 0 0 0 0 0 0	80 52 42 22 20 6 6 6 6 0 0 0 8 8 8 8 0 0 2 2 2 2 2 3 4 4 4 5 6 6 6 7 8 9 9 9 1 8 1
M. Dunn V. Fusco A. Gore T. Benjamin M. Barney C. Williamson G. Sandefur T. Hall S. Wolcott TEAM PUNTING Player B. Grupp R. Sommers TEAM KICKOFF RETUR Player A. Gore M. Barney L. Rogers T. Brock PUNT RETURNS Player	12 0 7 3 3 1 1 1 1 0 0 0 No. 22 14 4 1	0-0 12-20 0-0 0-0 0-0 0-0 0-0 0-0 0-0 0-0 0-0	0-0 16-18 0-0 0-0 0-0 0-0 0-0 0-1 0-0 40.0 Vds 563 208 50 0	4-4 4-0-0 0-0 0-0 0-0 0-0 0-0 0-0 0-0 0-	0 0 0 1 0 0 0 0 0 0 0 0 0 0 7 7 7 7 8 7 8 7 9 1 1 9 1 9 1 1 9 1 9 1 1 9 1 1 1 1 1	0-; FC		0 0 0 0 0 0 0 0	0 0 0 0 0 0 0 0	80 52 42 22 20 6 6 6 6 0 0 0 8 8 8 0 0 2 2 17 -
M. Dunn V. Fusco A. Gore T. Benjamin M. Barney C. Williamson G. Sandefur T. Hall S. Wolcott TEAM PUNTING Player R. Sommers TEAM KICKOFF RETUR Player A. Gore M. Barney L. Rogers T. Brock PUNT RETURNS	12 0 7 3 3 1 1 1 0 0 No. 45 1 2 RNS No. 22 14 4	0-0 12-20 0-0 0-0 0-0 0-0 0-0 0-0 0-0 0-0 0-0	0-0 16-18 0-0 0-0 0-0 0-0 0-0 0-1 0-0 0-0 0-0 0-0	4-4 4-0-0 0-0 0-0 0-0 0-0 0-0 0-0 0-0 0-	0 0 0 1 0 0 0 0 0 0 0 0 0 0 0 0 0 0 0 0	0-; FC		0 0 0 0 0 0 0 0	0 0 0 0 0 0 0 0	80 52 42 22 20 6 6 6 6 0 0 0 8 8 8 8 0 0 2 2 2 2 2 3 4 4 4 5 6 6 6 7 8 9 9 9 1 8 1

INTERCEPTIO	NS								
Player	No.		Yds		Avg		TD		Lg
K. May	2		3		1.5		0		3
T. Knotts	1		11		11.0		0		11
C. McGee	1		1		1.0		0		1
B. Grupp	1		0		0.0		0		
D. Brooks	1		0		0.0		0		-
D. Mashore	1		0		0.0		0		_
R. Sommers	1		0		0.0		0		_
FIELD GOALS									
Player	FGM-A	Pct	1-19	20-29	30-39 40)-49	50+	Lg	Blk
V. Fusco	12-20	.600	0-0	6-7	4-6	1-6	1-1	57	
TOTAL OFFEN	ISE LEAD	ERS							
Player	G	Play	S	Rush	Pass		Total	A	vg/G
M. Dunn	-	26	6	757	1,078		1,835		
A. Gore	-	15	2	742	0		742		
T. Benjamin	-	15	6	624	0		624		

ALL PURPOSE	YARDA	GE LEAD	ERS					
Player	G	Rush	Rec	PR	KOR	IR	Total	Avg/G
A. Gore	-	742	26	0	563	0	1,331	-
M. Dunn	-	757	0	0	0	0	757	-
T. Benjamin	-	624	86	0	0	0	710	-

TACKLE LEADERS							
Player	G	UA	Α	Tot	TFL/Yds	Sacks/Yds	PBU

CAUSED FUMBLES

Overall Record: 5-6 ACC: 2-4 (5th)

Head Coach: Mike McGee

Assistant Coaches: John Gutekunst (DC/DB), Bill Faircloth (DE), Mo Forte (WR), Dennis Haglan (OL), Dale Haupt (DT), Richard Kemp (OB), Larry Thompson (LB)

Starting Lineup: OFFENSE: QB Mike Dunn, TB Greg Rhett, FB Ned Gonet, WR Tom Hall, TE Glenn Sandefur, TE Joel Patten, OT Frank Destefano, OT John Patterson, OG Tom Luongo, OG Mike Sandusky C Kevin Kelly; DEFENSE: DE Derrick Mashore, DE Jeff Green, DT Jack Algor, DT Lyman Smith, NG Andy Schoenhoft, LB Carl McGee, LB Bill King, CB George Gawdun, CB Earl Cook, S Dan Brooks, S Rick Sommers; SPECIAL **TEAMS:** K Scott Wolcott, P Ricky Brummitt

Captains: Frank DeStefano & Jeff Green | Team MVP: Mike Dunn

All-ACC: John Patterson¹

All-America: Mike Dunn^{HM}, John Patterson^{HM} | Academic All-America: −

Miscellaneous Awards: -

S 10	East Carolina	Н	L	16-17	38,200	ECU QB Southerland GW 23-yard TD rush (1:52; 4th); Dunn failed PAT rush after own 4-yard TD rush 1:02; 4th); Dunn 255 total yards (190 pass)
S 17	Michigan (-/1)	Α	L	9-21	104,072	MICH QB Leach 6-11, 76 yards + 18-98 rushing & 2 TDs; Dunn 12-16, 118 yards; Barney 12-75 rushing; Total offense: Duke 259, MICH 335
S 24	Virginia	Α	W	31-7	26,000	Dunn 5-10, 44 yards & 1 TD + 12-80 rushing; Broadie 16-59 rushing & 1 TD; Total offense: Duke 353, UVA 166; King 9 tackles
0 1	Navy	Н	W	28-16	24,800	Duke 3 non-offensive TDs (Gawdun 47-yard PR, Cook 35-yard PR & King 44-yard INT); Broadie 11-106 rushing & 1 TD; TOs: Duke 5, NAVY 4
0 8	South Carolina	Α	W	25-21	49,385	Cook GW 30-yard INT return for TD (4:45; 4th); SCAR incomplete pass from Duke 16 (:00; 4th); Halftime: SCAR, 21-3; Gonet 19-110 rushing
0 15	Clemson	Н	L	11-17	26,500	CLEM RB Ratchford 12-87 rushing; Dunn 4-14, 60 yards + 24-122 rushing & 1 TD; TOs: Duke 4, CLEM 3; Halftime: Duke, 3-0; McGee 11 tackles
0 22	Maryland	Α	L	13-31	44,867	MD QB Dick 12-15, 249 yards; MD RB Atkins 27-116 rushing & 3 TDs; Total offense: Duke 338, MD 404; Broadie 19-91 rushing
0 29	Georgia Tech	Α	W	25-24	47,131	Wolcott GW PAT after Hall 7-yard TD pass from Dunn (:13; 4th); GT led 24-9 after 3 quarters; GT RB Lee 20-171 rushing; Dunn 17-31, 171 yards
N 5	Wake Forest	Α	W	38-14	15,100	Rhett 16-109 rushing & 1 TD; Total offense: Duke 388, WF 325; TOs: Duke 1, WF 4; Cook, McGee & Mashore 10 tackles each
N 12	N.C. State	Н	L	32-37	28,350	NCS RB Brown GW 1-yard TD rush (7:17; 4th); Duke TO on downs on Dunn 1-yard rush on 4th & 2 at NCS 8 (:19; 4th); Dunn 344 total yards
N 19	North Carolina (-/18)	Н	L	3-16	40,078	UNC RB Lawrence 30-138 rushing & 1 TD; Broadie 8-61 rushing; Total offense: Duke 243, UNC 259; TOs: Duke 6, UNC 1

	1st	2nd	3rd	4th	Total
Duke	20	71	66	74	231
Opponents	48	68	52	53	221
TEAM STATIST	rics		Duke	0	pponents
SCORING			231		221
Points Per G	amo.		21.0		20.1
FIRST DOWNS	aille		21.0		194
Rushing			122		131
					54
Passing			70		9
Penalty	DAGE		18		
RUSHING YAR			2,185		2,343
Yards gained			2,484		2,554
Yards lost ru			299		211
Rushing Atte			567		580
Average Per			3.9		4.0
Average Per			198.6		213.0
TDs Rushing			18		23
PASSING YARI			1,376		1,434
Comp-Att-Int			112-211-10		97-179-9
Average Per	Pass		6.5		8.0
Average Per	Catch		12.3		14.8
Average Per	Game		125.1		130.4
TDs Passing			7		4
TOTAL OFFENS	SE		3,561		3,777
Total Plays			778		759
Average Per	Plav		4.6		5.0
Average Per			323.7		343.4
KICK RETURNS:			40-830		39-852
PUNT RETURNS			24-248		13-109
INT RETURNS: ‡			10-183		10-31
KICK RETURN A			20.8		21.8
PUNT RETURN A			10.3		8.4
INT RETURN AV			18.3		3.1
FUMBLES-LOST	LINAUL		35-20		20-14
PENALTIES-Yard	lc .		52-503		80-776
Average Per			45.7		70.5
PUNTS-Yards	Valle		35-1,208		46-1,710
Average Per	Dunt		33-1,206		37.2
			34.5		31.2
Net punt ave					
KICKOFFS-Yards					
Average Per					
Net kick ave					
TIME OF POSSES		ıme			_
3RD-DOWN Con					
3rd-Down Pc			_		
4TH-DOWN Con			_		
4th-Down Pc					
SACKS BY-Yards	;		_		-
TOUCHDOWNS S	CORED		29		28
FIELD GOALS-AT	TEMPTS		10-16		8-17
ON-SIDE KICKS					_
RED-ZONE SCOR	RES		_		_
RED-ZONE TOUC		5	_		_
PAT-ATTEMPTS			(23-29) 79%	(26	-28) 93%

RUSHING	_								
Player S. Breedie	<u>G</u>	Att	Gain	Loss	Net				Avg/G
S. Broadie		132	587	170	579	4.4	7	63 34	— <u> </u>
M. Dunn		161 70	746 314	170	576 312	3.6 4.5	4	37	
N. Gonet		82			294		1		
M. Barney			316	22		3.6	1	33	
G. Rhett		67 35	308 121	16 12	292	4.4	0	47 9	
M. Addesa S. Driskell		15	86	41	109 45	3.1	0	14	
B. Pruitt	— <u> </u>	2	4	0	45	2.0	0	4	
D. Lewis		1	2	0	2	2.0	0	2	
TEAM		2	0	28		-14.0	0	_	
ILAM			- 0	20	20	14.0	0		
PASSING									
Player	G	Effi	c	C-A-I	Pc	t Yds	TD	La	Avg/G
M. Dunn	_			02-191-9				-	-
S. Driskell			- "	7-12-0				_	_
D. Oostdyk			_	3-8-1				_	_
,,,,,,,,,,,,,,,,,,,,,,,,,,,,,,,,,,,,				551	.01.				
RECEIVING									
Player	G	No.	γ	/ds	Avg	TD	Lo	1	Avg/G
T. Hall	-	33		418	12.7	1	45		_
G. Sandefur	-	16	- 7	251	15.7	4	36	5	-
J. Comer	-	15	3	64	17.6	1	59)	-
M. Addesa	-	15		121	8.1	0	30)	-
G. Rhett	-	9		69	7.7	0	23	3	_
S. Broadie	-	6		84	14.0	1	31	1	-
J. Patten	-	6		65	10.8	0	16	5	-
N. Gonet	-	6		43	7.1	0	23	3	-
D. Lewis	-	3		31	10.3	0	12	2	-
M. Barney	-	2		23	11.5	0	14	1	-
B. Ziegler	-	1		7	7.0	0	7	7	-
SCORING									
Player	TD	FG	Kick	Rush	Rcv	Pass	Dxp	Sa	f Pts
S. Wolcott	0	10-16	19-20	0-0	0	0-0			0 49
M. Dunn	7	0-0	0-0	3-5	0	0-1			0 49
S. Broadie	6	0-0	0-0	0-0	0	0-0			0 46
N. Gonet	4	0-0	0-0	0-0	0	0-0			0 24
G. Sandefur	4	0-0	0-0	0-0	0	0-0			0 24
E. Cook	2	0-0	0-0	0-0	0	0-0			0 12
M. Barney	1	0-0	0-0	1-1	0	0-0			0 8
J. Comer	1	0-0	0-0	0-0	0	0-0			0 6
T. Hall		0-0	0-0	0-0	0	0-0			0 6
B. King	1	0-0	0-0	0-0	0	0-0			0 6
G. Gawdun	1	0-0	0-0	0-0	0	0-0			0 6
G. Rhett		0-0	0-0	0-0	0	0-0			0 6
TEAM	0	0-0	0-0	0-2	0	0-0			0 0
PUNTING									
Player	No.	Yds	Avg	j Lg	TB	FC	i20	50÷	Bik
R. Brummitt	30	1,072	35.7		-	-	-	-	0
R. Sommers	4	136	34.0		_	-	-	_	0
TEAM	1	0	0.0		-		-	-	1
KICKOFF RETU	RNS								
Player	No.		Yds		Avg		TD		Lg
C. Hoskins	21		477		22.7		0		58
G. Rhett	6		127		21.2		0		51
S. Broadie	6		115		19.2		0		30
M. Addesa	6		100		16.7		0		24
M Rarnov	1		11		11 ()		Λ		11

M. Barney

S. Driskell E. Cook	7		39 45		i.6 i.0		1	35
INTERCEPTI		v	4.				D.	
Player E. Cook	No. 2		ds 63		vg 1.5		<u>ע</u> 1	L(
B. King	2		03 44		.0		1	44
R. Sommers	2		23		1.0		0	23
T. Knotts	1		<u>23 </u>		1.0		0	28
C. Hoskins	<u> </u>		23		.0		0	23
L. Smith	1		4		1.0		0	
L. Doby	<u> </u>		-2		.0		0	
TOTAL OFFE		Plays	R	ush	Pass	1	Total	Avg/0
Player	G	, .					· · · · · ·	
M. Dunn	_	352		576	1,239		1,815	-
M. Dunn S. Broadie	-	352 132		576 579	1,239 0		1,815 579	
M. Dunn	_	352		576	1,239		1,815	-
M. Dunn S. Broadie N. Gonet	- - - Se yardag	352 132 70	RS	576 579 312	1,239 0 0		1,815 579 312	_
M. Dunn S. Broadie N. Gonet ALL PURPO: Player	- - -	352 132 70 SE LEADE Rush	RS Rec	576 579 312 PR	1,239 0 0	IR	1,815 579 312 Total	Avg/0
M. Dunn S. Broadie N. Gonet ALL PURPO: Player S. Broadie	- - - Se yardag	352 132 70 SE LEADE Rush 579	RS Rec 84	576 579 312 PR 0	1,239 0 0 KOR	IR 0	1,815 579 312 Total 778	_
M. Dunn S. Broadie N. Gonet ALL PURPO: Player S. Broadie G. Rhett	- - - SE YARDAG G - -	352 132 70 SE LEADE Rush 579 292	RS Rec 84 69	576 579 312 PR 0	1,239 0 0 KOR 115 127	IR 0 0	1,815 579 312 Total 778 488	_
M. Dunn S. Broadie N. Gonet ALL PURPO: Player S. Broadie	- - - Se yardag	352 132 70 SE LEADE Rush 579	RS Rec 84	576 579 312 PR 0	1,239 0 0 KOR	IR 0	1,815 579 312 Total 778	_
M. Dunn S. Broadie N. Gonet ALL PURPO: Player S. Broadie G. Rhett	- - - SE YARDAG G - - -	352 132 70 SE LEADE Rush 579 292	RS Rec 84 69	576 579 312 PR 0 0	1,239 0 0 KOR 115 127	IR 0 0 0	1,815 579 312 Total 778 488 477	Avg/0

<u>1978</u>

Overall Record: 4-7 ACC: 2-4 (5th)

Head Coach: Mike McGee

Assistant Coaches: John Gutekunst (DC/DB), Dick Kemp (OC/OB), John Guy (DE), Mark Landon (WR), Sam Story (RC), Larry Thompson (LB), Eddie Williamson (OL), Cliff Yoshida (DT)

Starting Lineup: OFFENSE: QB Mike Dunn, TB Greg Rhett, FB Ned Gonet, WR Derrick Lewis, WR Jeff Comer, TE Joel Patten, OT Tom Luongo, OT Ken Staudinger, OG Scott Hamilton, OG Bob Riordan, C Kevin Kelly; DEFENSE: DE Derrick Mashore, DE Jim McMahon, DT Tim Cadigan, DT Andy Schoenhoft, NG Eric Drescher, LB Carl McGee, LB Bill King, CB Craig Hoskins, CB George Gawdun, S Dan Brooks, S Rick Sommers; SPECIAL TEAMS: K Scott McKinney, P Ricky Brummitt

Captains: Dan Brooks, Mike Dunn & Carl McGee | Team MVP: Carl McGee

All-ACC: -

All-America: - | Academic All-America: -

Miscellaneous Awards: -

S 9	Georgia Tech	Н	W	28-10	27,865	Driskell 6-15, 153 yards & 1 TD; Dunn DNP (injury); Rhett 25-154 rushing; Total offense: Duke 404, GT 421; Mashore 17 tackles & 2.0 TFL
S 23	South Carolina	Н	W	16-12	33,895	Rhett GW 26-yard TD rush (3:07; 4th); McGee FR ends SCAR final drive (2:24; 4th); Dunn 13-56 rushing; SCAR RB Rogers 23-150 rushing
S 30	Michigan (-/4)	Α	L	0-52	104,832	MICH RB Huckleby 22-84 rushing & 2 TDs; MICH QB Leach 8-72 rushing & 1 TD; Total offense: Duke 76, MICH 478; King 14 tackles
0 7	Virginia	Н	W	20-13	20,375	Rhett 13-114 rushing & 3 TDs; Dunn 9-17, 128 yards; UVA 5 drives in 4th quarter: INT, punt, punt, INT & TO on downs; McGee 13 tackles & 1 INT
0 14	Navy	Α	L	8-31	21,431	NAVY RB Callahan 21-98 rushing & 1 TD; Total offense: Duke 122, NAVY 342; TOs: Duke 6, NAVY 1; Gonet 10-40 rushing; King 13 tackles
0 21	Clemson	Α	L	8-28	51,109	CLEM RB Sims 14-95 rushing; CLEM RB Brown 2 rushing TDs; Total offense: Duke 271, CLEM 339; Duke 7 TOs; Jones 4-46 receiving & 1 TD
0 28	Maryland (-/5)	Н	L	0-27	23,600	MD RB Atkins 24-74 rushing & 3 TDs; Driskell 22-39, 212 yards; Duke defense 14.0 TFL & 5.0 QB sacks; Dresher 6 tackles & 3.0 TFL
N 4	Tennessee	Α	L	0-34	83,098	TENN QB Streater 11-15, 202 yards & 1 TD; TENN WR Moore 3-107 receiving & 1 TD; Total offense: Duke 203, TENN 487; Dunn 18-49 rushing
N 11	Wake Forest	Н	W	3-0	19,825	McKinney 25-yard FG (8:32; 2nd); WF 4 drives in the 4th quarter: INT, fumble, INT & fumble; Mashore 11 tackles; McGee 7 tackles & 2 FRs
N 18	N.C. State	Α	L	10-24	43,300	NCS RB Brown 24-96 rushing & 1 TD; NCS K Ritter 3 FGs; Jones 6-60 receiving; Duke defense 3 INTs; Mashore 12 tackles
N 25	North Carolina	Α	L	15-16	45,000	UNC RB Lawrence GW 11-yard TD rush (:13; 4th); Lawrence 30-167 rushing; Brower 22-124 rushing; McKinney 3 FGs; Sommers 12 tackles

	1st	2nd	3rd	4th	Total
Duke	13	39	21	35	108
Opponents	68	59	59	61	247
TEAM STATIST	rics		Duke	0	pponents
SCORING			108		247
Points Per G	ame		9.8		22.4
FIRST DOWNS			164		207
Rushing			90		142
Passing			60		62
Penalty			14		3
RUSHING YAR	DAGE		1,635		2,478
Yards gained		<u> </u>	2,044		2,702
Yards lost ru		y	409		224
			503		594
Rushing Atte					
Average Per			3.3		4.2
Average Per			148.6		225.3
TDs Rushing			9		21
PASSING YAR			1,252		1,465
Comp-Att-In			111-244-20		113-215-14
Average Per			5.1		6.8
Average Per			11.3		13.0
Average Per	Game		113.8		133.2
TDs Passing			4		9
TOTAL OFFEN	SE		2,887		3,943
Total Plays			747		819
Average Per	r Play		3.9		4.8
Average Per	Game		262.5		358.5
KICK RETURNS:	#-Yard	S	40-864		25-430
PUNT RETURNS	: #-Yard	1s	31-190		31-243
INT RETURNS: 1	‡-Yards		14-92		20-161
KICK RETURN A	VERAGE		21.6		17.2
PUNT RETURN	AVERAG	E	6.1		7.8
INT RETURN AV	ERAGE		6.6		8.0
FUMBLES-LOST			36-16		17-12
PENALTIES-Yard	ls		47-392		73-633
Average Per	Game		35.6		57.5
PUNTS-Yards			64-2,494		56-2,257
Average Per	Punt		39.0		40.3
Net punt ave	erage		_		_
KICKOFFS-Yards			_		_
Average Per			_		
Net kick ave			_		
TIME OF POSSE		ame	_		
3RD-DOWN Con			_		_
3rd-Down Po		J	_		
4TH-DOWN Con					
4th-Down Po		3			
SACKS BY-Yards					
TOUCHDOWNS S			13		30
FIELD GOALS-A		•	7-11		
	I I EMIP I)	1-11		12-23
ON-SIDE KICKS	250				
	2+ S				_
RED-ZONE SCOR		10			
RED-ZONE SCOR RED-ZONE TOUG PAT-ATTEMPTS		IS .	(7-13) 54%		-30) 93%

RUSHING										
Player	G	Att	Gain	Loss	Net	Avg '	ΓD	Lg	A۱	rg/G
G. Rhett	-	85	453	41	412	4.8	5	57		-
N. Gonet	-	91	370	8	362	4.0	1	20		-
B. Brower	-	52	263	3	260	5.0	1	42		-
M. Dunn	_	125	386	193	193	1.5	1	29		-
M. Addesa	-	38	161	9	152	4.0	0	16		-
F.A. Martin	-	36	152	1	151	4.2	0	15		-
K. Crenshaw	-	20	100	2	98	4.9	0	29		-
S. Driskell	-	46	150	107	43	0.9	0	46		-
E. Johnson	_	2	4	0	4	2.0	1	2		-
M. Stopper	-	6	5	3	2	0.3	0	2		-
TEAM	-	2	0	42	-42	-21.0	0	-		-
PASSING										
Player	G	Effic		C-A-I			TD	Lg	A۱	ıg/G
M. Dunn	_			55-144-8	.45			_		-
S. Driskell	-	-		46-96-9				-		-
M. Stopper				0-2-1				_		-
E. Johnson	-			0-1-1	.000					
M. Addesa	-	-		0-1-1	.000) 0	0	-		_
DEGENUNG										
RECEIVING Plaver	G	No.	,	Yds	A	TD		.a	۸.	IC
	-	20			Avg			_	AV	rg/G
D. Lewis				365	18.3	1		5	_	_
J. Comer		16 14		227 149	14.2	0 2		0 4		-
C. Jones		10		115	11.5					-
J. Patten		10		84	8.4	0		24 17		-
B. Brower		10		45	4.5	0		17 17		-
N. Gonet G. Rhett		7		53		0		15 15	_	
					7.6				_	-
F.A. Martin		6		83	13.8	0		3		-
C. Castor		5 3		45	9.0	0		3		
J. Brinkman		3				0		21		-
G. Small		3		25	8.3			11 17	_	÷
M. Addesa K. Crenshaw		2		3	7.7	0		5	_	-
		1		4	1.5 4.0	1		4		-
M. Stopper		1			12.0	0		4	_	-
M. Dunn				14	12.0	U		•	_	
SCORING										
Player	TD	FG	Kick	Rush	Rcv	Pass	Dx	n S	af	Pts
G. Rhett	5	0-0	0-0	0-0	0	0-0		0	0	30
S. McKinney	0	7-11	5-7	0-0	0	0-0		0	0	26
C. Jones	2	0-0	0-0		0	0-0		0	0	12
M. Dunn	1	0-0	0-0		0	0-0		0	0	8
S. Driskell		0-0	0-0		0	0-0		0	0	8
N. Gonet	1	0-0	0-0		0	0-0		0	0	6
B. Brower	1	0-0	0-0		0	0-0		0	0	6
D. Lewis	1	0-0	0-0		0	0-0		0	0	6
M. Stopper	1	0-0	0-0		0	0-0		0	0	6
M. Stopper TEAM	0	0-0	0-0		0	0-0		0	0	0
LIM	U	0 0	0 0	0 2	0	0 0			-	- 0

G. Rhett	5	0-0	0-0	0-0	0	0-0	(0	30
S. McKinney	0	7-11	5-7	0-0	0	0-0	(0 0	26
C. Jones	2	0-0	0-0	0-0	0	0-0	(0 0	12
M. Dunn	1	0-0	0-0	1-2	0	0-0	(0 0	8
S. Driskell	1	0-0	0-0	1-1	0	0-0	(0 0	8
N. Gonet	1	0-0	0-0	0-0	0	0-0	(0	6
B. Brower	1	0-0	0-0	0-0	0	0-0	(0 (6
D. Lewis	1	0-0	0-0	0-0	0	0-0	(0	6
M. Stopper	1	0-0	0-0	0-1	0	0-0	(0 (6
TEAM	0	0-0	0-0	0-2	0	0-0	(0 0	0
PUNTING Player	No.	Yds	Avg	Lg	ТВ	FC	i20	50+	Blk
R. Brummitt	64	2,494	39.0	73	-	_	_	-	0
KICKOFF RET									
Player	No.		Yds		vg		TD		Lg
C. Hoskins	17		380	27	2.4		0		33
K. Crenshaw	10		219	2	1.9		0		45
G. Rhett			0.5	- 1	7.0		^		27
o. micti	5		85		7.0		0		27

160

40.0 1.5

D. Tabron

J. Patten B. Brower M. Addesa

Player	No.	Yds	Avg	TD	Lg
G. Gawdun	22	166	7.5	0	43
E. Brown	9	24	2.7	0	9
INTERCEPTIONS	5				
Player	No.	Yds	Avg	TD	Lg
R. Sommers	4	38	9.5	0	24
C. McGee	3	23	7.7	0	14
E. Brown	2	20	10.0	0	10
C. Hoskins	2	9	4.5	0	9
D. Penn	1	2	2.0	0	2
G. Garstkiewicz	1	0	0.0	0	_
G. Gawdun	1	0	0.0	0	_

l	FIELD GOAL	S								
l	Player	FGM-A	Pct	1-19	20-29	30-394	10-49	50+	Lg	Blk
l	S. McKinney	7-11	.636	-	-	-	-	-	-	-

TOTAL OFFENSE LEADERS

Player	G	Plays	Rush	Pass	Total	Avg/G
M. Dunn	-	269	193	668	861	-
S. Driskell	-	142	43	584	627	-
G. Rhett	-	85	412	0	412	-

ALL PURPOSE YARDAGE LEADERS Player G Rush Rec PR KOR IR Total Avg/G G. Rhett 453 53 0 85 0 591 N. Gonet 362 45 0 0 0 407 C. Hoskins 0 0 380 0 380

TACKLE LEADERS							
Player	G	UA	Α	Tot	TFL/Yds	Sacks/Yds	PBU

CAUSED FUMBLES

-

<u> 1979</u>

Overall Record: 2-8-1 ACC: 0-6 (7th)

Head Coach: Red Wilson

Assistant Coaches: Dick Kemp (OC), Larry Thompson (DC/LB), Mickey Brown (DL), John Guy (DE), Mark Landon (WR), Sam Story (RC/TE), Eddie Williamson (OL), Cliff Yoshida (DB)

Starting Lineup: OFFENSE: OB Stanley Driskell, TB Greg Rhett, FB Ned Gonet, WR Ron Frederick, WR Cedric Jones, TE Joel Patten, OT Jim Colantuoni, OT Greg Bamberger, OG Scott Hamilton, OG Bob Riordan,
C Kevin Kelly; DEFENSE: DE Charles Bowser, DE Larry Lenoir, DT F.A. Martin, DT Paul Heinsohn, NG Eric Drescher, LB Jim Tyson, LB Craig Brown, CB Dennis Tabron, CB Craig Hoskins, S George Gawdun, S Greg
Stroud; SPECIAL TEAMS: K Scott McKinney, P Ricky Brummitt

Captains: Craig Hoskins & Bob Riordan | Team MVP: Craig Hoskins

All-ACC: -

All-America: - | Academic All-America: -

1st

2nd

3rd

4th

Total

Miscellaneous Awards: ACC Jim Tatum Award (Scott Hamilton)

S 15	East Carolina	Н	W	28-14	33,800	Driskell GW 6-yard TD run (14:54; 4th); Driskell 13-119 rushing & 2 TDs; Duke defense INTs on ECU final 2 drives; Gawdun 12 tackles
S 22	South Carolina	Α	L	0-35	53,743	SCAR RB Rogers 28-161 rushing & 2 TDs; Total offense: Duke 142, SCAR 440; 3rd down: Duke 3-11, SCAR 11-16; Rhett 5-35 rushing
S 29	Virginia	Α	L	12-30	26,947	UVA RB Vigorito 17-126 rushing & 1 TD; UVA RB Taylor 17-107 & 1 TD; Total offense: Duke 310, UVA 401; Duke 6 TOs; Tyson 15 tackles
0 6	Army West Point	Α	T	17-17	33,874	ARMY K Aucoin PAT after WR Fahnestock 16-yard TD pass from QB Bennett to tie game, 17-17 (5:43; 4th); Total offense: Duke 201, Army 345
0 13	Richmond	Α	W	34-7	10,500	Driskell 14-22, 216 yards & 1 TD; Jones 6-97 receiving & 1 TD; Stroud 25-yard FR for TD; Total offense: Duke 434; RICH 208
0 20	Clemson	Н	L	10-28	24,600	CLEM RB McSwain 18-120 rushing & 2 TDs; CLEM RB Perry 2 rushing TDs; Rushing yards: Duke 130, CLEM 323; Driskell 8-20, 89 yards
0 27	Maryland	Н	L	0-27	34,200	MD RB Wingfield 30-136 rushing; MD RB Whittie 25-104 rushing & 2 TDs; Rushing yards: Duke -5, MD 304; Clinkscale 7-15, 73 yards
N 3	Georgia Tech	Α	L	14-24	23,445	GT OB Kelly 16-30, 264 yards & 1 TD + 21-76 rushing & 1 TD; Total offense: Duke 227, GT 471; Halftime: GT, 10-7; Rhett 16-44 rushing
N 10	Wake Forest (-/20)	Α	L	14-17	28,300	WF K Harnisch GW 22-yard FG (:17; 4th); WF RB McDougald 32-213 rushing & 2 TDs; Jones 97-yard KOR for TD + 80-yard TD reception
N 17	N.C. State	Н	L	7-28	24,100	NCS RB Sullivan 16-119 rushing; NCS QB Smith 2 rushing TDs; NCS DB Williams 3 INTs; Gonet 12-76 rushing; NCS clinches ACC title
N 24	North Carolina	Н	L	16-37	39,800	UNC RB Lawrence 29-165 rushing & 2 TDs + 2-55 receiving; Rhett 24-95 rushing & 1 TD; Tabron 7 tackles, 1 FR & 2 PBUs

	1st	2nd	3rd	4th	Total
Duke	20	41	19	72	152
Opponents	37	110	67	50	264
TEAM STATIS	TICS		Duke	0	pponents
SCORING			152		264
Points Per	Camo		13.8		24.0
FIRST DOWNS	vaille		15.6		237
Rushina			90		170
			47		
Passing					59
Penalty			17		8
RUSHING YA			1,558		3,079
Yards gaine]	1,934		3,297
Yards lost r			376		218
Rushing Att			513		671
Average Pe			3.0		4.6
Average Pe			141.6		279.9
TDs Rushin	g		8		29
PASSING YAR	RDAGE		1,183		1,152
Comp-Att-I	nt		94-236-21		92-208-14
Average Pe	r Pass		5.0		5.5
Average Pe	r Catch		12.6		12.5
Average Pe	r Game		107.5		107.6
TDs Passing			9		4
TOTAL OFFER			2,741		4,231
Total Plays			749		879
Average Po			3.7		4.8
Average Po			249.2		384.6
KICK RETURNS			40-806		27-529
PUNT RETURN			27-141		28-165
INT RETURNS:		3	15-133		21-224
KICK RETURN		-	20.2		19.6
PUNT RETURN		-	5.2		5.9
INT RETURN A			8.9		10.7
FUMBLES-LOS			37-13		38-25
PENALTIES-Yai			57-538		61-539
Average Pe	r Game		48.9		49.0
PUNTS-Yards			82-3,064		60-2,233
Average Pe	r Punt		37.4		37.2
Net punt a	/erage		_		
KICKOFFS-Yard	1s		_		
Average Pe	r Kick		-		-
Net kick av	erage		-		-
TIME OF POSS	ESSION/G	ame	-		-
3RD-DOWN Co	nversions	5	-		_
3rd-Down F			_		_
4TH-DOWN Co		;	_		
4th-Down F			_		
SACKS BY-Yard			_		
			19		34
	SOUNTD	,	7-12		8-12
TOUCHDOWNS	ATTEMPTO		1-12		0-12
TOUCHDOWNS FIELD GOALS-/)	_		_
TOUCHDOWNS FIELD GOALS-/ ON-SIDE KICKS	S)	_		
TOUCHDOWNS FIELD GOALS-/ ON-SIDE KICKS RED-ZONE SCO	S DRES		-		
TOUCHDOWNS FIELD GOALS-/ ON-SIDE KICKS	S Ores Jchdown		- - - (17-19) 89%	/00	- - -34) 97%

RUSHING									
Player	G	Att	Gain	Loss	Net	Avg	TD	Lg	Avg/G
G. Rhett	-	121	427	15	412	3.4	2	22	-
K. Crenshaw	-	67	289	25	264	3.9	1	34	-
N. Gonet	_	48	215	4	211	4.3	0	19	-
S. Driskell	_	111	357	167	190	1.7	4	27	-
G. Boone	_	34	160	1	159	4.6	1	20	-
C. Browning	-	61	185	72	113	1.8	0	19	-
B. Brower	-	29	90	6	84	2.8	0	16	-
C. Jones	-	4	49	0	49	12.3	0	17	-
R. Frederick	-	3	29	0	29	9.6	0	16	_
R. Brummitt	_	2	27	0	27	13.5	0	17	-
S. Broadie	-	6	18	1	17	2.8	0	8	-
M. Stopper	-	3	13	0	13	4.3	0	5	-
M. Brown	-	1	12	0	12	12.0	0	12	-
G. Stroud	_	1	6	0	6	6.0	0	6	-
B. Clinkscale	_	21	57	76	-19	-0.9	0	17	-
TEAM	-	1	0	9	-9	-9.0	0	-	-
PASSING									
Player	G	Effic	C	C-A-I	Po	t Y	ds TD	Lg	Avg/G
S. Driskell	-	-	- 5	54-145-11	.37	2 7	21 4	-	

LWOSING								
Player	G	Effic	C-A-I	Pct	Yds	TD	Lg	Avg/G
S. Driskell	-	-	54-145-11	.372	721	4	-	_
C. Browning	-	-	26-57-6	.456	331	4	-	-
B. Clinkscale	-	-	14-32-3	.438	131	1	-	-
R. Brummitt	-	_	0-2-1	.000	0	0	-	_
RECEIVING Player	G	No.	Yds	Ava	TD	L	.a	Ava/G
,							_	

Player	G	No.	Yds	Avg	TD	Lg	Avg/G
R. Frederick	-	28	395	14.1	3	52	-
C. Jones	-	18	382	21.2	3	80	_
M. Brown	-	12	101	8.4	1	25	-
G. Rhett	-	7	38	5.4	0	10	-
C. Castor	-	6	65	10.8	0	17	-
K. Crenshaw	-	6	50	8.3	0	21	-
J. Brinkman	-	6	36	6.0	1	9	_
J. Patten	-	4	54	13.5	1	21	-
B. Brower	-	3	25	8.3	0	11	-
N. Gonet	-	2	30	15.0	0	22	-
R. Brummitt	-	1	13	13.0	0	13	-
M. Stopper	-	1	-6	-6.0	0	-	_

SCORING									
Player	TD	FG	Kick	Rush	Rcv	Pass	Dxp	Saf	Pts
S. McKinney	0	7-12	17-17	0-0	0	0-0	0	0	38
C. Jones	4	0-0	0-0	0-0	0	0-0	0	0	24
S. Driskell	4	0-0	0-0	0-0	0	0-0	0	0	24
R. Frederick	3	0-0	0-0	0-0	0	0-0	0	0	18
G. Rhett	2	0-0	0-0	0-0	0	0-0	0	0	12
J. Brinkman	1	0-0	0-0	0-0	0	0-0	0	0	6
M. Brown	1	0-0	0-0	0-0	0	0-0	0	0	6
K. Crenshaw	1	0-0	0-0	0-0	0	0-0	0	0	6
G. Boone	1	0-0	0-0	0-0	0	0-0	0	0	6
G. Stroud	1	0-0	0-0	0-0	0	0-0	0	0	6
J. Patten	1	0-0	0-0	0-0	0	0-0	0	0	6
TEAM	0	0-0	0-1	0-0	0	0-0	0	0	0\

PUNTING Player	No.	Yds	Avg	Lg	ТВ	FC	i20	50+	Bik
R. Brummitt	82	3,064	37.4	65	_	_	-	-	0

Player	No.	Yds	Avg	TD	Lg
C. Jones	20	542	27.1	1	97
K. Crenshaw	7	112	16.0	0	31
G. Boone	4	60	15.0	0	17
N. Gonet	3	24	8.0	0	17
D. Tabron	1	27	27.0	0	27
G. Tillery	1	20	20.0	0	20
C. Hoskins	1	12	12.0	0	12
C. Lackey	1	5	5.0	0	5
J. Brinkman	1	4	4.0	0	4
B. Baldinger	1	0	0.0	0	_
PUNT RETURN	IS				
Player	No.	Yds	Avg	TD	Lg
G. Gawdun	9	45	5.0	0	12
D. Tabron	9	43	4.7	0	10

riayei	NO.	ius	Avy	עו	Ly
G. Gawdun	9	45	5.0	0	12
D. Tabron	9	43	4.7	0	10
E. Brown	9	53	5.7	0	10
INTERCEPTIO	NS				
Player	No.	Yds	Avg	TD	Lg

Player	No.	Yds	Avg	TD	Lg
C. Hoskins	6	25	4.2	0	14
G. Stroud	4	80	20.0	1	42
E. Johnson	1	26	26.0	0	26
S. Broadie	1	2	2.0	0	2
G. Barner	1	0	0.0	0	-
E. Brown	1	0	0.0	0	-
D. Tabron	1	0	0.0	0	-

FIELD GOALS									
Player	FGM-A	Pct	1-19	20-29	30-394	0-49	50+	Lg	Blk
S. McKinney	7-12	.583	-	-	-	-	-	_	-

TOTAL OFFENSE LEADERS											
Player	G	Plays	Rush	Pass	Total	Avg/G					
S. Driskell	-	256	190	720	910	-					
C. Browning	-	118	113	331	444	-					
G. Rhett	-	121	412	0	412	_					

ALL PURPOSE YARDAGE LEADERS										
Player	G	Rush	Rec	PR	KOR	IR	Total	Avg/G		
C. Jones	-	49	382	0	542	0	973	-		
G. Rhett	-	412	38	0	0	0	450	-		
K. Crenshaw	-	264	50	0	112	0	426	-		

TACKLE LEADERS							
Player	G	UA	Α	Tot	TFL/Yds	Sacks/Yds	PBU

CAUSED FUMBLES

Overall Record: 2-9 ACC: 1-5 (7th)

Head Coach: Red Wilson

Assistant Coaches: Mickey Brown (DT), John Guy (DE), Mark Landon (LB), Oliver Phillips (NG), Carl Sanders (Asst. OL), Steve Spurrier (OC/OB), Sam Story (WR), Larry Thompson (RB), Eddie Williamson (OL), Cliff Yoshida (DC/DB)

Starting Lineup: OFFENSE: QB Ben Bennett, WR Chris Castor, WR Ron Frederick, TE John Brinkman, OT Tim Bumgarner, OT Robert Oxendine, OG Greg Bamberger, OG Brian Baldinger, C Tracy Harper, RB Greg Boone, RB Bobby Brower; DEFENSE: DE Charles Bowser, DE Larry LeNoir, DT F.A. Martin, DT Paul Heinsohn, NG Dan Yellott, LB Jimmy Tyson, LB Emmett Tilley, CB Keith Crenshaw, CB Dennis Tabron, FS Ed Brown, SS Gary Garstkiewicz; SPECIAL TEAMS: K Scott McKinney, P Ricky Brummitt

Captains: Ed Brown, Dennis Tabron | Team MVP: John Brinkman

All-ACC: John Brinkman¹, Dennis Tabron¹

All-America: John Brinkman^{HM}, Dennis Tabron^{HM} | Academic All-America: −

Miscellaneous Awards: ACC Rookie of the Year (Ben Bennett)

S 6	East Carolina	Н	L	10-35	27,400	ECU RB Collins 12-60 rushing & 3 TDs; Duke 165 total yards (2 rushing & 163 passing); Bennett 11-23, 128 yards & 1 TD; Tilley 22 tackles
S 20	Auburn (-/19)	Α	L	28-35	57,742	AUB KR Brooks 94-yard KOR for TD; Halftime: AUB, 21-0; Duke closed game with 3 straight TDs; Jones 5-114 receiving & 2 TDs
S 27	Virginia	Н	L	17-20	14,144	UVA Chester GW 70-yard PR for TD (13:14; 4th); Duke led 17-0 in 2nd quarter; Brower 15-58 rushing + 8-62 receiving; Duke 5 TOs
0 4	Indiana	Α	L	21-31	43,120	IND RB Johnson 32-211 rushing & 1 TD; IND 350 rush yards; Bennett 10-26, 163 yards & 1 TD; Tabron 15 tackles; Duke final 2 drives end with INT
0 11	South Carolina (-/17)	Α	L	7-20	56,451	SCAR RB & eventual Heisman Trophy recipient Rogers 36-224 rushing & 1 TD; SCAR 425 rushing yards; Castor 63-yard TD pass from Bennett
0 18	Clemson	Α	W	34-17	60,300	Tabron 3 INTs including 87-yard return for TD; Bennett 21-32, 257 yards & 1 TD + 1 TD reception; Halftime: CLEM, 17-10
0 25	Maryland	Н	L	14-17	17,400	MD K Castro GW 25-yard FG (5:32; 4th); MD RB Wysocki 50-218 rushing & 2 TDs; Halftime: Duke, 14-0; Bennett 11-24, 146 yards
N 1	Georgia Tech	Н	W	17-12	18,200	Grayson 24-105 rushing & 1 TD; Halftime: Duke, 17-0; 1st half total offense: Duke 245, GT 18; 2nd half total offense: Duke 47, GT 173
N 8	Wake Forest	Н	L	24-27	23,000	WF RB Threatt GW 3-yard TD rush (10:36; 4th); Bennett 38-62, 469 yards; Duke 558 total yards; Frederick 6-135 receiving; Jones 7-104 receiving
N 15	N.C. State	Α	L	21-38	42,800	NCS QB Avery 250 total yards & 4 total TDs (3 pass); Duke 13 rushing yards; Bennett 17-34, 236 yards & 2 TDs; Rowe 16 tackles
N 22	North Carolina (-/15)	Α	L	21-44	51,389	UNC RBs Bryant (27-199) & Lawrence (22-143) combined 342 rushing yards; Bennett 3 total TDs (2 pass); Tyson 18 tackles

	1st	2nd	3rd	4th	Total
Duke	58	52	52	52	214
Opponents	52	93	52	99	296
TEAM STATIS	TICS		Duke	0	pponents
SCORING			214		296
Points Per	Game		19.5		26.9
FIRST DOWNS			196		226
Rushing			65		148
Passing			108		69
Penalty			23		9
RUSHING YA			748		2,803
Yards gaine		g	1,144		3,045
Yards lost r			396		242
Rushing Att	empts		345		640
Average Pe	r Rush		2.2		4.4
Average Pe			68.0		254.8
TDs Rushin			9		27
PASSING YAR			2,508		1,391
Comp-Att-II	nt		213-401-31	1	15-232-12
Average Pe	r Pass		6.3		6.0
Average Pe			11.8		12.1
Average Pe	r Game		227.5		126.5
TDs Passing			18		7
TOTAL OFFER			3,256		4,194
Total Plays	3		746		872
Average Pe			4.4		4.8
Average Pe			296.0		381.3
KICK RETURNS			38-841		36-760
PUNT RETURN		ds	32-241		33-272
INT RETURNS:			13-221		31-328
KICK RETURN			22.1		21.1
PUNT RETURN		E	7.5		8.2
INT RETURN A			17.0		10.6
FUMBLES-LOS			31-12		27-14
PENALTIES-Yar			57-560		85-745
Average Pe	r Game		50.1		67.7
PUNTS-Yards			65-2,685		63-2,490
Average Pe			41.3		39.5
Net punt av					
KICKOFFS-Yard					
Average Pe					-
Net kick av					
TIME OF POSSI			-		-
3RD-DOWN Co		S			
3rd-Down P					-
4TH-DOWN Co		S			-
4th-Down P					
SACKS BY-Yard					
TOUCHDOWNS			28		37
FIELD GOALS-A		S	6-10		12-17
	:		_		_
ON-SIDE KICKS					
ON-SIDE KICKS RED-ZONE SCO	RES				
ON-SIDE KICKS	RES ICHDOWN	IS	_ _ (28-28) 100%		-37) 92%

DUCUING										
RUSHING Player	G	Att	Gain	Loss	Net	Avg	TD	Lg	Δ	/g/G
G. Boone	11	94	348	8	340	3.6	1	21		30.9
M. Grayson	8	78	245	26	219	2.8	3	32		27.4
B. Brower	8	51	220	8	212	4.2	0	21		26.5
J. Blunk	11	37	150	9	141	3.8	2	21		12.8
R. Brummitt	11	2	21	0		10.5	1_	12		1.9
C. Franks	8	5	18	0	18	3.6	1	7		2.3
G. Tillery C. Gee	10	3 5	15 16	<u>0</u> 1	15 15	5.0 3.0	0	8		1.5 2.5
D. Snow	4	3	6	1	5	1.6	0	6	_	1.3
C. Jones	11	3	7	3	4	1.3	0	7	_	0.4
M. Brown	11	1	3	0	3	3.0	0	3		0.3
S. Schnellenberg		1	2	0	2	2.0	0	2		0.2
J. Brinkman	11	1	1	0	1	1.0	0	1		0.1
M. Schoettmer	2	1	0	2	-2	-2.0	0	-		-1.0
R. Sally	1	1	0	5		-5.0	0	-		-5.0
C. Castor	10	2	0	13		-6.5	0	0		-1.3
B. Clinkscale	8	6	17	35		-2.3	0	7		-2.3
B. Bennett	11	51	75	285	-210	-19.1	1	22		-19.1
PASSING										
Player	G	Effi		C-A-I			S TD	Lg		/g/G
B. Bennett	11			-330-25				_	1	86.4
B. Clinkscale	8			29-51-2						39.5
R. Frederick M. Schoettmer	11 2			4-4-0 3-8-3					_	7.1
G. Boone	11		_	1-1-0						1.3
M. Grayson	8			1-2-0						3.3
R. Brummitt	11			1-1-0			9 0	_		0.8
M. Brown	11			0-1-0				_		0.0
B. Brower	8			0-1-0				_		0.0
R. Sally	1		-	0-2-1	.000	(0 0	-		0.0
RECEIVING										
Player	G	No.	1	/ds	Avg	TD		Lg	A۱	/g/G
M. Brown	11	34		451	13.3	1		38		41.0
J. Brinkman	11	32		337	10.5	2		21		30.6
R. Frederick	11	27		413	15.3	2		57		37.5
C. Jones	11	25		369	14.8	6		54	_	33.5
C. Castor	10	19		312	16.4	4		75	_	31.2
B. Brower	10	17		134	7.9	0		25		16.8
G. Tillery M. Grayson	8	16 14		156 109	9.8 7.7	0		21 20		15.6
J. Blunk	11	8		57	7.1	0		13		5.2
G. Boone	11	7		45	6.4	0		15	_	4.1
M. Fuqua	5	4		36	9.0	0		15		7.2
S. Schnellenberg		3		26	8.7	0		11		2.6
B. Bennett	11	2		13	6.5	1		13		1.2
B. Clinkscale	8	1		21	21.0	1		21		2.6
D. Snow	4	1		14	14.0	0		14		3.5
M. Militello	2	1		12	12.0	0		12		6.0
D. Burris	11	1		0	0.0	0		3		0.0
	- 11				0.0	- 0				0.0
SCORING	TD	EC	Wiet.	Duet	Der	Dan			-6	D4-
SCORING Player	TD	FG	Kick	Rush	Rcv	Pass			af ∩	
SCORING Player S. McKinney	0	6-9	28-28	0-0	0	0-0)	0	0	46
SCORING Player S. McKinney C. Jones	0 6	6-9 0-0	28-28 0-0	0-0 0-0	0	0-0)	0	0	46 36
SCORING Player S. McKinney C. Jones C. Castor	0 6 4	6-9 0-0 0-0	28-28 0-0 0-0	0-0 0-0 0-0	0 0	0-0 0-0)	0 0	0 0 0	46 36 24
SCORING Player S. McKinney C. Jones C. Castor M. Grayson	0 6	6-9 0-0 0-0 0-0	28-28 0-0 0-0 0-0	0-0 0-0 0-0	0	0-0 0-0 0-0)))	0	0	46 36 24 18
SCORING Player S. McKinney C. Jones C. Castor M. Grayson B. Bennett	0 6 4 3	6-9 0-0 0-0	28-28 0-0 0-0	0-0 0-0 0-0	0 0 0	0-0 0-0))))	0 0 0	0 0 0	46 36 24 18 12
R. Brummitt SCORING Player S. McKinney C. Jones C. Castor M. Grayson B. Bennett J. Blunk J. Brinkman P. Freddrick	0 6 4 3 2	6-9 0-0 0-0 0-0 0-0	28-28 0-0 0-0 0-0 0-0	0-0 0-0 0-0 0-0	0 0 0 0	0-(0-(0-(0-()	0 0 0 0	0 0 0 0	Pts 46 36 24 18 12 12 12

0-0 0-0 0-0

0-0

0-0

M. Brown	1	0-0	0-0			0-0			0
R. Brummitt	1	0-0	0-0	0-0	0	0-0		_	0
B. Clinkscale	1	0-0	0-0	0-0		0-0		-	0
C. Franks	1	0-0	0-0	0-0		0-0			0
D. Tabron	1	0-0	0-0			0-0			0
G. Tillery	1	0-0	0-0	0-0	0	0-0		0	0
PUNTING									
Player	No.	Yds	Ave		TB	FC	i20	50÷	B
R. Brummitt	65	2,685	41.3	3 56		_	-	_	
KICKOFF RETUI	PNS								
Player	No.		Yds		Avg		TD		L
D. Tabron	11		251		22.8		0		:
M. Grayson	9		223		24.8		0		4
C. Jones	6		141		23.5		0		3
C. Gee	5		107		21.4		0		3
K. Crenshaw	4		92		23.0		0		3
B. Glover	1		18		18.0		0		1
J. Brinkman	1		9		9.0		0		
D. Thielemann	1		0		0.0		0		
Player	No.		Yds		Avg		TD O		L
D. Tabron	21		159		7.6		0		6
R. Frederick	7		78		11.0		0		4
E. Brown	3		2		0.7		0		
G. Tillery	1		2		2.0		0		
INTERCEPTIONS	-								
Player	No.		Yds		Avg		TD		L
D. Tabron	5		132		26.4		1		8
E. Brown	3		64		21.3		0		
K. Crenshaw	3		1_		0.3		0		
G. Garstkiewicz	2		24		12.0		0		2
FIELD GOALS									
Player F	GM-A	Pct	1-19	20-29	30-39	40-49	50	+ L	g Bl
	GM-A 6-9	Pct .667	1-19 -	20-29 -	30-39	40-49 -	50	+ L	g Bl
Player F	6-9 E LEAI	.667 DERS	-	<u>20-29</u> –	30-39	40-4 <u>9</u> -	50		-
Player FO S. McKinney TOTAL OFFENSI Player	6-9 E LEAI G	.667	-	Rush	Pa:	- SS	Tota	al	_ Avg/
Player FO S. McKinney TOTAL OFFENSI Player B. Bennett	6-9 E LEAI G 11	.667 DERS	ys -	- Rush -210	Pa: 2,05	ss 50	Tot a	al	Avg/
Player FO S. McKinney TOTAL OFFENSI Player	6-9 E LEAI G	.667 DERS	-	Rush	Pa : 2,05	- SS	Tota	- 0 0 4	_ Avg/

ALL PURPOSE YARDAGE LEADERS

Rush Rec

451

KOR

251

G UA A Tot TFL/Yds Sacks/Yds PBU

0 453

IR Total Avg/G

410 37.3

Player

M. Brown

D. Tabron

G. Boone TACKLE LEADERS

Player

CAUSED FUMBLES

Overall Record: 6-5 ACC: 3-3 (4th)

Head Coach: Red Wilson

Assistant Coaches: Mickey Brown (DT), Rod Broadway (NG), Rich McGeorge (TE), Roger Slaughter (Asst. OL), Bob Matheson (DE), Steve Spurrier (OC/OB), Sam Story (WR), Dick Hopkins (DB), Eddie Williamson (OL) Starting Lineup: OFFENSE: QBs Ben Bennett (7) & Ron Sally (4), WR Cedric Jones, WR Ron Frederick, TE Carl Franks, OT Tim Bumgarner, OT Robert Oxendine, OG Greg Bamberger, OG Brian Baldinger, C Philip Ebinger, RB Greg Boone, RB Mike Grayson; DEFENSE: DE Charles Bowser, DE Greg Blackwell, DT Bill Smith, DT F.A. Martin, NG Dan Yellott, LB Jimmy Tyson, LB Emmett Tilley, CB Keith Crenshaw, CB Dennis Tabron, FS Joby Branion, SS Bill Obremskey; SPECIAL TEAMS: K Scott McKinney, P John Tolish

Captains: Greg Bamberger, Cedric Jones, Dennis Tabron, Dan Yellott | Team MVP: Cedric Jones

All-ACC: Cedric Jones¹, Charles Bowser¹, Dennis Tabron¹

All-America: Cedric Jones¹, Charles Bowser™ | Academic All-America: -

Miscellaneous Awards: -

S 12	Ohio State (-/11)	Α	L	13-34	86,266	OHST RB Spencer 19-172 rushing & 3 TDs; Bennett 18-37, 234 & 2 TDs; Jones 2 TDs; Halftime: OHST, 14-13; Tyson 16 tackles
S 19	South Carolina	Α	L	3-17	56,321	SCAR RB Wright 18-113 rushing; Total offense: Duke 207, SCAR 240; Halftime: 0-0; Sally 7-27, 72 yards & 3 INTs
S 26	Virginia	Α	W	29-24	27,523	Grayson GW 2-yard TD rush (0:59; 4th); Sally 18-26, 336 yards & 2 TDs; Jones 5-167 receiving & 1 TD; UVA led 24-15 with 10 minutes left in 4th
0 3	East Carolina	Н	W	24-14	18,250	Boone 21-115 rushing; Sally 15-23, 223 yards & 1 TD; Total offense: Duke 465, ECU 275; TOs: Duke 4, ECU 4 (both teams lost 3 fumbles)
0 10	Virginia Tech	Н	W	14-7	32,000	Tabron GW 10-yard INT return for TD (0:56; 4th); Grayson 26-104 rushing; VT RB Lawrence 31-179 rushing; Halftime: 0-0; Tilley 18 tackles
0 17	Clemson (-/6)	Н	L	10-38	26,000	CLEM RB Austin 19-178 rushing & 2 TDs; CLEM 563 total yards; Bennett 17-25, 243 yards & 1 TD; Halftime: CLEM, 24-3; Tyson 19 tackles
0 24	Maryland	Α	L	21-24	31,800	MD RB Wysocki 22-143 rushing & 2 TDs; Bennett 31-46, 397 yards & 2 TDs; McKinney 42-yard FGA wide (:00; 4th); MD defense 6.0 QB sacks
0 31	Georgia Tech	Α	W	38-24	30,232	Boone 10-96 rushing; Tabron blocked punt recovery in EZ for TD; Halftime: GT, 24-21; Duke 4 TOs; Total offense: Duke 341, GT 232
N 7	Wake Forest	Α	W	31-10	22,000	Duke 3 100-yard rushers (Grayson 17-188, Blunk 20-110 & Boone 16-101); Total offense: Duke 542, WF 179; Duke 432 rushing yards
N 14	N.C. State	Н	W	17-7	26,750	Grayson 24-106 rushing; Boone 13-69 rushing & 1 TD; NCS 10 1st downs & 211 total yards; Duke 26 1st downs & 410 total yards
N 21	North Carolina (-/15)	Н	L	10-31	38,525	UNC RB Bryant 36-247 rushing & 2 TDs; Bennett 13-31, 202 yards; Total offense: Duke 331, UNC 432 (368 rushing); Tyson 16 tackles

	1st	2nd	3rd	4th	Total
Duke	34	62	53	61	210
Opponents	41	65	73	51	230
TEAM STATIS	STICS		Duke	0	pponents
SCORING			210		230
Points Per	Game		19.1		20.9
FIRST DOWNS			229		186
Rushing			104		116
Passing			106		60
Penalty			19		10
RUSHING YA	RDAGE		1,703		2,210
Yards gain	ed rushina		2,062		2,554
Yards lost			359		344
Rushing At			469		527
Average Pe			3.6		4.2
Average Pe			154.8		200.9
TDs Rushin			8		24
PASSING YA			2,368		1,357
Comp-Att-I			176-342-21	1	08-217-19
Average Pe			6.9		6.3
Average Pe			13.5		12.6
Average Pe			215.3		123.4
TDs Passin			15		4
TOTAL OFFE			4,071		3,567
Total Play			811		744
Average P			5.0		4.8
Average P			370.1		324.3
KICK RETURN			27-504		36-687
PUNT RETURN			35-176		32-242
INT RETURNS			19-147		22-155
KICK RETURN			18.7		19.1
PUNT RETURN			5.0		7.6
INT RETURN A			7.7		7.0
FUMBLES-LOS			21-14		25-10
PENALTIES-Ya			66-564		75-757
Average Pe			51.3		68.8
PUNTS-Yards	ounic .		62-2,353		72-2,721
Average Pe	ar Punt		38.0		37.8
Net punt a			- 30.0		31.0
KICKOFFS-Yar					
Average Pe					
Net kick a					
TIME OF POSS		ımo			
3RD-DOWN Co		ille			
3rd-Down Co					
4TH-DOWN Co					
4th-Down					
SACKS BY-Yar					
_			-		- 20
TOUCHDOWNS			25		30
FIELD GOALS-			12-21		7-11
ON-SIDE KICK					
RED-ZONE SC					_
RED-ZONE TO		<u> </u>			
PAT-ATTEMPTS	5		(23-25) 92%	(27	-30) 90%
			,,,	,	

RUSHING									
Player	G	Att	Gain	Loss	Net	Avg '	TD	Lg	
M. Grayson	11	179	795	51	744	4.2	1	55	67.6
G. Boone	11	80	505	3	502	6.3	2	34	45.6
J. Blunk	11	69	291	9	282	4.2	1	22	25.6
M. Atkinson	10	38	133	18	115	3.0	3	12	11.5
C. Franks	11	8	59	1	58	7.3	0	25	5.3
R. Sally	10	39	144	114	30	0.8	1	19	3.0
D. Snow	4	4	15	0	15	3.8	0	9	3.8
T. Decker	11	1	10	0	10	10.0	0	10	0.9
G. Frederick	8	1	5	0	5	5.0	0	5	0.6
S. Sime	10	3	4	3	1	0.3	0	4	0.1
B. Bennett	9	47	101	160	-59	-1.3	0	17	-6.6
PASSING	_								
Player	G	Effi		C-A-I			TD	_	Avg/G
B. Bennett	9			0-202-8	.544	-,		_	160.6
R. Sally	10	-	-	61-131-11	.466			_	88.8
M. Grayson	11			1-2-0	.500			_	1.2
C. Jones	11			3-3-0	1.000				0.5
R. Frederick	11			1-3-2	.333	17	0	_	1.5
DESCRIPTION									
RECEIVING		м.						_	
Player	G	No.		/ds	Avg	TD		.g	Avg/G
C. Jones	11	42		332	19.8	10	_	8	75.6
R. Frederick	11	37			15.3	3		10	51.4
C. Franks	11	21		235	11.2	1		35	21.4
M. Grayson	11	21		156	7.4	0	- 4	27	14.2
	_	40		105	40.4	_			
J. Blunk	8	12		125	10.4	0		36	15.6
G. Boone	11	9		49	5.4	0		13	4.5
G. Boone M. Fuqua	11 11	9		49 98	5.4 12.3	0	2	13 22	4.5 8.9
G. Boone M. Fuqua M. Atkinson	11 11 10	9 8 8		49 98 49	5.4 12.3 6.1	0 1 0	2	13 22 18	4.5 8.9 4.9
G. Boone M. Fuqua M. Atkinson M. Militello	11 11 10 9	9 8 8 6		49 98 49 74	5.4 12.3 6.1 12.3	0 1 0	2	13 22 18 21	4.5 8.9 4.9 8.2
G. Boone M. Fuqua M. Atkinson M. Militello G. Tillery	11 11 10 9 3	9 8 8 6 4		49 98 49 74 79	5.4 12.3 6.1 12.3 19.8	0 1 0 0	2	13 22 18 21 29	4.5 8.9 4.9 8.2 26.3
G. Boone M. Fuqua M. Atkinson M. Militello G. Tillery C. Castor	11 11 10 9 3 2	9 8 8 6 4 2		49 98 49 74 79 55	5.4 12.3 6.1 12.3 19.8 27.5	0 1 0 0 0	2	13 22 18 21 29	4.5 8.9 4.9 8.2 26.3 27.5
G. Boone M. Fuqua M. Atkinson M. Militello G. Tillery C. Castor S. Sime	11 11 10 9 3 2	9 8 8 6 4 2		49 98 49 74 79 55	5.4 12.3 6.1 12.3 19.8 27.5 6.5	0 1 0 0 0 0	2	13 22 18 21 29 13	4.5 8.9 4.9 8.2 26.3 27.5
G. Boone M. Fuqua M. Atkinson M. Militello G. Tillery C. Castor S. Sime J. Tolish	11 11 10 9 3 2 10	9 8 8 6 4 2 2		49 98 49 74 79 55 13 25	5.4 12.3 6.1 12.3 19.8 27.5 6.5 25.0	0 1 0 0 0 0 0	2	13 22 18 21 29 13 8	4.5 8.9 4.9 8.2 26.3 27.5 1.3 2.3
G. Boone M. Fuqua M. Atkinson M. Militello G. Tillery C. Castor S. Sime J. Tolish G. Frederick	11 11 10 9 3 2 10 11 8	9 8 8 6 4 2 2 1 1		49 98 49 74 79 55 13 25	5.4 12.3 6.1 12.3 19.8 27.5 6.5 25.0 14.0	0 1 0 0 0 0 0	2	13 22 18 21 29 13 8 25	4.5 8.9 4.9 8.2 26.3 27.5 1.3 2.3
G. Boone M. Fuqua M. Atkinson M. Militello G. Tillery C. Castor S. Sime J. Tolish	11 11 10 9 3 2 10	9 8 8 6 4 2 2		49 98 49 74 79 55 13 25	5.4 12.3 6.1 12.3 19.8 27.5 6.5 25.0	0 1 0 0 0 0 0	2	13 22 18 21 29 13 8	4.5 8.9 4.9 8.2 26.3 27.5 1.3 2.3

P. Newman	11	1		7	7.0	0	7		0.6
R. Sally	10	1		-8	-8.0	0	_		-0.8
SCORING									
Player	TD	FG	Kick	Rush	Rcv	Pass	Dxp	Saf	Pts
C. Jones	10	0-0	0-0	0-0	0	0-0	0	0	60
S. McKinney	0	12-20	22-23	0-0	0	0-0	0	0	58
M. Atkinson	3	0-0	0-0	0-0	0	0-0	0	0	18
R. Frederick	3	0-0	0-0	0-0	0	0-0	0	0	18
G. Boone	2	0-0	0-0	0-0	0	0-0	0	0	12
D. Tabron	2	0-0	0-0	0-0	0	0-0	0	0	12
J. Blunk	1	0-0	0-0	1-1	0	0-0	0	0	8
C. Franks	1	0-0	0-0	0-0	0	0-0	0	0	6
M. Fugua	1	0-0	0-0	0-0	0	0-0	0	0	6
M. Grayson	1	0-0	0-0	0-0	0	0-0	0	0	6
R. Sally	1	0-0	0-0	0-1	0	0-0	0	0	6
TEAM	0	0-1	0-0	0-0	0	0-0	0	0	-
PUNTING									
Player	No.	Yds	Δvn	La	TB	FC	i20 !	50÷	Blk

60 2,280 38.0

J. Tolish B. Bennett

KICKOFF RET						
Player	No.	Yds		Avg	TD	Lg
C. Jones	12	214		17.8	0	35
M. Grayson	11	214		19.4	0	32
M. Atkinson	3	53		17.6	0	26
D. Tabron	1	23		23.0	0	23
PUNT RETUR	NS					
Player	No.	Yds		Avg	TD	Lg
M. Militello	20	89		4.4	0	13
R. Frederick	6	27		4.5	0	11
G. Tillery	6	24		4.0	0	10
C. Anderson	2	31		15.5	0	17
D. Tabron	1	5		5.0	1	5
INTERCEPTIO	NC					
Player	No.	Yds		Ava	TD	Lg
B. Obremskey	6	44		7.3	0	21
K. Crenshaw	4	20		5.0	0	17
J. Branion	4	15		3.7	0	14
D. Tabron	3	45		15.0	1	14
J. Tyson	1	15		15.0	0	15
J. Hill	1	8		8.0	0	8
FIELD GOALS						
	FGM-A	Pct 1-19	20.20	30-39 40	-49 50+	L - Dile
Player S. McKinnev	12-20	.600 0-0			1-5 0-0	Lg Blk 42 -
5. MCKITTHEY	12-20	.600 0-0	4-4	1-11	1-5 0-0	42 -
TOTAL OFFEN	ISE LEAD	ERS				
Player	G	Plays	Rush	Pass	Total	Avg/G
B. Bennett	9	-	-59	1,445	1,386	154.0
R. Sally	10	-	30	888	918	91.8
M. Grayson	11	-	744	13	757	68.8

ALL PURPOSE YARDAGE LEADERS

744

832

Player

M. Grayson

C. Jones R. Frederick TACKLE LEADERS

Player

CAUSED FUMBLES

FUMBLE RECOVERIES

KOR IR Total Avg/G

214

G UA A Tot TFL/Yds Sacks/Yds PBU

1,114 101.3 95.1

1.046

Overall Record: 6-5 ACC: 3-3 (t3rd)

Head Coach: Red Wilson

Assistant Coaches: Mickey Brown (OL), Rod Broadway (DL), Rich McGeorge (TE), Roger Slaughter (Asst. DL), Bob Matheson (OLB), Steve Spurrier (OC/OB), Sam Story (RB), Oliver Phillips (ILB), Dick Hopkins (DC/DB), Eddie Williamson (OL)

Starting Lineup: OFFENSE: QB Ben Bennett, WR Chris Castor, WR Mark Militello, TE Carl Franks, OT Tim Bumgarner, OT Robert Oxendine, QG Mark Miller, QG Tee Moorman, C Philip Ebinger, FB Greg Boone, TB Mike Grayson; DEFENSE: DE Greg Blackwell, DE Glen Barner, DT Chip Anderson, DT Chris Arendt, NG Bill Smith, LB Ralph Alderman, LB Emmett Tilley, CB Johnny Hill, CB Brick Johnstone, FS Joby Branion, SS Bill Obremskey; SPECIAL TEAMS: K Ken Harper, P John Tolish

Captains: Robert Oxendine, Emmett Tilley | Team MVP: Chris Castor

All-ACC: Chris Castor', Ben Bennett', Philip Ebinger', Robert Oxendine', Emmett Tilley'

All-America: Chris Castor², Robert Oxendine², Philip Ebinger™ | Academic All-America: −

Miscellaneous Awards: ACC Player of the Year (Chris Castor)

S 4	Tennessee	Α	W	25-24	95,223	Tolish GW PAT after Blunk 13-yard TD rush & (10:31; 4th); Boone 100-yard KOR for TD; Bennett 19-29, 288 yards & 1 TD; Tilley 20 tackles
S 18	South Carolina	Α	W	30-17	66,928	Bennett 15-24, 177 yards & 2 TDs; Castor 2 TD receptions; Johnstone 33-yard INT for TD; Tilley 17 tackles & 1.0 QB sack; Alderman 16 tackles
S 25	Virginia	Н	W	51-17	21,725	Bennett 21-30, 291 yards & 3 TDs; Grayson 8-102 rushing & 2 TDs; Castor 7-111 receiving & 2 TDs; Duke 612 total yards (392 pass)
0 2	Navy	Н	L	21-27	32,750	NAVY RB McCallum 36-211 rushing & 1 TD; Navy led 27-0 after 3 quarters; Bennett 32-50, 363 yards & 3 TDs; Total offense: Duke 402, NAVY 476
0 9	Virginia Tech	Н	L	21-22	25,125	VT WR Shaw GW PAT pass from QB Greenwood after WR Thomas 49-yard TD pass from Greenwood (0:33; 4th); VT overcomes 21-0 deficit
0 16	Clemson (-/20)	Α	L	14-49	63,500	CLEM RB Austin 27-260 rushing & 3 TDs; CLEM 393 rushing yards; Bennett 20-34, 217 yards & 1 TD; Duke 4 TOs; 26 combined penalties
0 23	Maryland	Α	L	22-49	40,100	MD QB Esiason 19-33, 253 & 3 TDs; MD led 29-0 after 1st quarter; MD DB Jones 4 INTs; Bennett 25-46, 228 yards & 1 TD
0 30	Georgia Tech	Α	W	38-21	36,562	Bennett 11-20, 186 yards & 3 TDs; Grayson 29-173 rushing & 1 TD; Total offense: Duke 448, GT 384; Halftime: Duke, 21-0
N 6	Wake Forest	Н	W	46-26	21,500	Castor 11-283 receiving & 3 TDs (ACC single-game yardage record); Duke 706 total yards; Bennett 21-37, 407 yards & 2 TDs; Tolish 4 FGs
N 13	N.C. State	Α	L	16-21	42,800	NCS RB McIntosh 27-133 rushing; NCS RB Miller 14-100 rushing; Bennett 27-41, 313 yards & 1 TD; Halftime: Duke, 10-0; Militello 9-114 receiving
N 20	North Carolina	Н	W	23-17	33,941	Franks GW 5-yard TD pass from Bennett (12:06; 4th); Grayson 21-118 rushing; Boone 14-105 rushing; Bennett 25-34, 273 yards & 1 TD

RUSHING

	1st	2nd	3rd	4th	Total
Duke	85	63	60	99	307
Opponents	67	73	90	60	290
TEAM STATIS	TICS		Duke	0	pponents
SCORING			307		290
Points Per (Game		27.9		26.4
FIRST DOWNS			269		254
Rushing			102		127
Passing			149		107
Penalty			18		20
RUSHING YAF	RDAGE		1,641		2,369
Yards gaine	d rushing		1,995		2,677
Yards lost r	ushing		354		308
Rushing Att	empts		431		535
Average Per	r Rush		3.8		4.4
Average Per	r Game		149.2		215.4
TDs Rushing]		15		23
PASSING YAR	DAGE		3,349		2,254
Comp-Att-In	nt		258-414-16	17	75-305-13
Average Per	r Pass		8.1		7.4
Average Per	r Catch		13.0		12.9
Average Per	r Game		304.4		204.9
TDs Passing			23		14
TOTAL OFFEN	ISE		4,990		4,623
Total Plays			845		840
Average Pe			5.9		5.5
Average Pe			453.6		420.2
KICK RETURNS			31-598		45-979
PUNT RETURNS		<u> </u>	16-56		17-100
INT RETURNS:			13-170		16-163
KICK RETURN /			19.3		21.7
PUNT RETURN			3.5		5.8
INT RETURN A			13.1		10.2
FUMBLES-LOST			19-11		20-14
PENALTIES-Yar			78-709		87-736
Average Per	r Game		64.5		66.9
PUNTS-Yards			46-1,899		50-1,919
Average Per			41.3		38.4
Net punt av			_		
KICKOFFS-Yard					
Average Per			_		
Net kick ave					
TIME OF POSSE		me	-		
3RD-DOWN Cor					
3rd-Down P					
4TH-DOWN Cor			-		
4th-Down P	ct				
SACKS BY			23		- 20
TOUCHDOWNS			40		38
FIELD GOALS-A			11-22		8-16
ON-SIDE KICKS					
RED-ZONE SCO					
RED-ZONE TOU	CHDOMNS)	(20.25) 0(0)	/24	-
PAT-ATTEMPTS			(30-35) 86%	(34-	34) 100%

RUSHING									
Player	G	Att	Gain	Loss	Net	Avg '	TD	Lg	Avg/G
M. Grayson	10	136	742	49	693	5.1	5	40	69.3
G. Boone	11	78	443	9	434	5.6	2	46	39.5
J. Blunk	11	98	384	17	367	3.7	7	24	33.4
M. Atkinson	11	35	181	10	171	4.9	0	20	15.5
J. Grantham	3	16	64	4	60	3.8	1	12	20.0
T. Decker	11	4	23	0	23	5.7	0	11	2.1
C. Franks	11	2	18	0	18	9.0	0	11	1.6
C. Castor	11	3	18	1	17	5.6	0	13	1.5
P. Newman	5	1	16	0	16	16.0	0	16	3.2
J. El-Masry	1	1	7	0	7	7.0	0	7	7.0
J. Tolish	11	2	13	10	3	1.5	0	13	0.3
S. Bunker	1	1	0	0	0	0.0	0	0	0.0
R. Sally	2	1	0	9	-9	-9.0	0	-9	-4.5
B. Clinkscale	4	1	0	11	-11	-11.0	0	-11	-2.8
B. Bennett	11	52	86	234	-148	2.8	0	16	13.5
PASSING									
Player	G	Effic	:	C-A-I	Pct	Yds	TD	Lg	Avg/G
B. Bennett	11	-	- 23	6-374-12	63.1	3,033	20	-	275.7
B. Clinkscale	4	-		15-21-2	71.4	192	0	-	48.0
R. Sally	2	-		4-10-1			1	-	35.5
M. Grayson	10	-		2-3-0			2	-	4.9
D. Walston	10	-		1-4-0		4	0	-	0.4
G. Frederick	11			0-2-1	0.0	0	0	_	0.0
RECEIVING									
Player	G	No.		/ds	Avg	TD		.g	Avg/G
M. Militello	11	52	7	725	13.9	2	2	8	65.9
C. Franks	11	49		146	9.1	3		:8	40.5
C. Castor	11	46		952	20.7	13		18	86.5
M. Grayson	10	40		372	9.3	0		5	37.2
G. Tillery	4	13		199	15.3	1		6	49.8
J. Blunk	11	11		96	8.7	0		8	8.7
G. Frederick	11	9		126	14.0	0		8	11.5
M. Atkinson	11	8		43	5.4	0		4	3.9
J. Long	9	6		94	15.6	1		:5	10.4
S. Russell	11	6		76	12.6	2		9	6.9
G. Boone	11	6		32	5.3	0		8	2.9
C. Herring	9	5			20.4	1		0	11.3
J. Tolish	11	2			32.0	0	4	17	5.8
J. Grantham	3	2		5	2.5	0		9	1.7
R. Reed	11	1		8	8.0	0		8	0.7
T. Decker	11	1		5	5.0	0		5	0.5
J. Poor	1	1		4	4.0	0		4	4.0
SCORING					_	_	_		
Player	TD	FG	Kick	Rush	Rcv	Pass	Dx	p S	af Pts

J. Poor	1	1		4	4.0	0	4		4.0
SCORING									
Player	TD	FG	Kick	Rush	Rcv	Pass	Dxp	Saf	Pts
C. Castor	13	0-0	0-0	0-0	0	0-0	0	0	78
J. Tolish	0	9-16	26-27	0-0	0	0-0	0	0	53
J. Blunk	7	0-0	0-0	0-0	0	0-0	0	0	42
M. Grayson	5	0-0	0-0	0-0	0	0-0	0	0	30
C. Franks	3	0-0	0-0	0-1	0	0-0	0	0	18
G. Boone	3	0-0	0-0	0-0	0	0-0	0	0	18
M. Militello	2	0-0	0-0	1-1	0	0-0	0	0	14
S. Russell	2	0-0	0-0	0-0	0	0-0	0	0	12
K. Harper	0	2-6	4-8	0-0	0	0-0	0	0	10
J. Long	1	0-0	0-0	1-1	0	0-0	0	0	8
B. Johnstone	1	0-0	0-0	0-0	0	0-0	0	0	6
J. Grantham	1	0-0	0-0	0-0	0	0-0	0	0	6
C. Herring	1	0-0	0-0	0-0	0	0-0	0	0	6
G. Tillery	1	0-0	0-0	0-0	0	0-0	0	0	6
B. Bennett	0	0-0	0-4	0-0	0	0-0	0	0	0

Player	No.	Yds	Avg	Lg	TB	FC	i20	50÷	Blk
J. Tolish	46	1,899	41.3	60	-	-	11	6	0
KICKOFF RETU	RNS								
Player	No.		Yds		Avg		TD		Lg
M. Grayson	9		152		16.8		0		30
M. Atkinson	8		148		18.5		0		26
T. Decker	7		86		12.2		0		29
G. Boone	6		212	3	35.3		1		100
C. Franks	1		0		0.0		0		-
PUNT RETURN	s								
Player	No.		Yds		Avg		TD		Lç
J. Long	7		3		0.4		0		-
M. Militello	4		16		4.0		0		
G. Tillery	4		10		2.5		0		į
C. Anderson	1		27	;	27.0		0		2
INTERCEPTION	s								
Player	No.		Yds		Ava		TD		Lo
J. Hill	4		42		10.5		0		20
B. Johnstone	2		80	4	10.0		1		47
G. Tilley	1		23	7	23.0		0		23
J. Harelson	1		14		14.0		0		14
R. Alderman	1		7		7.0		0		7
B. Obremskey	1		4		4.0		0		- 4
B. Smith	1		0		0.0		0		

FIELD GOAI	LS								
Player	FGM-A	Pct	1-19	20-29	30-394	0-49	50+	Lg	Blk
J. Tolish	9-16	.563	0-0	1-5	7-10	1-1	0-0	43	-
K. Harper	2-6	.333	0-0	0-1	2-2	0-1	0-2	36	-

TOTAL OFFENS	SE LEAD	ERS				
Player	G	Plays	Rush	Pass	Total	Avg/G
B. Bennett	11	-	-148	3,033	2,885	262.3
M. Grayson	10	-	693	49	742	74.2
G Boone	11	_	434	0	434	39.5

ALL PURPOSE	YARDA	GE LEAD	ERS					
Player	G	Rush	Rec	PR	KOR	IR	Total	Avg/G
M. Grayson	10	693	372	0	152	0	1,217	121.7
M. Militello	11	0	725	16	0	0	741	67.4
G. Boone	11	434	0	0	212	0	646	58.7

TACKLE LEADERS							
Player	G	UA	Α	Tot	TFL/Yds	Sacks/Yds	PBU
G. Tilley	9	88	28	116	2.0	2.0	5
R. Alderman	7	50	31	81	4.0	3.0	3
J. Hill	10	44	22	66	4.0	0.0	4
G. Blackwell	11	31	23	54	0.0	1.0	0
J. Branion	10	40	9	49	1.0	0.0	2
C. Arendt	11	30	16	46	6.0	2.0	0
G. Barner	10	27	17	44	0.0	4.0	2
B. Smith	10	29	14	43	1.0	1.5	0
P. Stubbs	11	25	15	40	3.0	0.0	2
B. Obremskey	11	31	7	38	0.0	0.0	0
C Anderson	11	12	23	35	0.0	2.0	٥

CAUSED FUMBLES

J. Branion 2, J. Hill 1, A. Stewart 1, H. Woods 1

FUMBLE RECOVERIES

J. Foxworthy 2, B. Obremskey 2, G. Barner 1, D. Deaton 1, T. Moorman 1, B. Smith 1, P. Stubbs 1, G. Tilley 1

<u>1983</u>

Overall Record: 3-8 ACC: 3-3 (t4th)

Head Coach: Steve Sloan

1st

2nd

3rd

4th

Total

Player

J. Grantham M. Atkinson

T. Decker

M. Grayson J. El-Masry 20

Assistant Coaches: Richard Bell (Asst. Hc/DC), John Cropp (Oc/RB), Miles Aldridge (OLB), Tommy Bowden (WR), Rod Broadway (DL), Jim Collins (DB), Richard Como (TE), Monty Crook (OL), Tommy Limbaugh (RC)

Starting Lineup: OFFENSE: OB Ben Bennett, TB Mike Grayson, FB Joel Blunk, FL Chuck Herring, SE Mark Militello, TE Scott Russell, ST Paul Burke, SG Mark Miller, C Philip Ebinger, QG Mike Higginbotham, OT Ted

Million; DEFENSE: DE Mark Heninger, DT Brian Walter, NG Bill Smith, DT Jerome Ley, DE Chip Anderson, LB Ralph Anderson, LB Pete Stubbs, CB Mark Moseley, CB Johnny Hill, FS Joby Branion, SS Darryl Brunson;

SPECIAL TEAMS: K Ken Harper, P John Tolish

 $\textbf{Captains:} \ \ \textbf{Phil Ebinger, Ben Bennett, Mike Grayson \& Bill Smith | \textbf{Team MVP:}} \ \ \textbf{Mike Grayson}$

All-ACC: Mike Grayson¹, Ben Bennett¹, Phil Ebinger¹, Mark Militello¹, Scott Russell¹

All-America: Ben Bennett³, Phil Ebinger³ | Academic All-America: –

Miscellaneous Awards: ACC Player of the Year (Ben Bennett)

S 3	Virginia	Α	L	30-38	28,947	UVA QB Schuchts 10-21, 275 yards & 3 TDs; Halftime: 21-21; Bennett 25-40, 253 yards & 3 TDs; Total offense: Duke 491, UVA 534
S 10	Indiana	Α	L	10-15	41,120	IND RB Howard GW 6-yard TD rush (10:38; 4th); Halftime: Duke, 10-8; Bennett 27-40, 290 yards & 1 TD; Gee 6 tackles, 3 PBUs & 1 INT
S 17	South Carolina	Н	L	24-31	20,500	SCAR RB Hagood GW 10-yard TD rush (:32; 4th); Halftime: Duke, 14-0; Grayson 13-80 rushing + 12-146 receiving; Total offense: Duke 447, SCAR 485
0 1	Miami (-/15)	Н	L	17-56	28,750	MIA QB Kosar 14-19, 250 yards & 2 TDs; Total offense: Duke 225, MIA 613; Grayson 13-34 rushing & 1 TD; MIA eventual national champion
0 8	Virginia Tech	Α	L	14-27	40,700	VT RB Copeland 22-78 rushing & 1 TD; Halftime: VT, 20-0; Rushing yards: Duke -4, VT 259; Bennett 25-51, 234 yards & 1 TD
0 15	Clemson	Н	L	31-38	19,300	CLEM RB Mack 18-150 rushing; Duke TO on downs ends final drive at CLEM 9 (1:01; 4th); Bennett 34-53, 367 yards & 4 TDs; CLEM 514 yards
0 22	Maryland (-/15)	Α	L	3-38	40,100	MD QB Esiason 13-21, 198 yards & 1 TD; Total offense: Duke 381, MD 506; Grantham 11-114 rushing; MD 304 rushing yards
0 29	Georgia Tech	Н	W	32-26	17,650	Duke final 18 points to erase 26-14 3rd quarter deficit; Total offense: Duke 415, GT 225; Militello 13-140 receiving; Grantham 2 rushing TDs
N 5	Wake Forest	Α	W	31-21	21,400	Grayson GW 1-yard TD rush (12:46; 4th); Grayson 39-152 rushing & 2 TDs; Duke final 24 points to erase 21-7 3rd quarter deficit
N 10	N.C. State	Н	W	27-26	19,100	Militello GW 7-yard TD pass from Bennett (:26; 4th); Duke scores final 20 points to erase 26-7 3rd quarter deficit; Bennett 442 passing yards
N 19	North Carolina	Α	L	27-34	49,500	UNC QB Stankavage GW 3-yard rush (2:21; 4th); Bennett 27-35, 323 yards & 2 TDs; Bennett becomes NCAA career passing yards leader

	1st	2nd	3rd	4th	Total
Duke	33	73	79	61	246
Opponents	82	95	93	80	350
TEAM STATIS	STICS		Duke	Op	ponents
SCORING			246		350
Points Per	Game		22.4		31.8
FIRST DOWNS			266		228
Rushing			106		136
Passing			141		86
Penalty			19		6
RUSHING YA	RDAGE		1,380		2,702
Yards gaine	ed rushing		1,745		2,937
Yards lost i	rushing		365		235
Rushing At	tempts		401		534
Average Pe	er Rush		3.4		5.1
Average Pe	er Game		125.5		245.6
TDs Rushin	g		14		28
PASSING YAI	RDAGE		3,132		2,104
Comp-Att-I	nt		305-480-13	13	3-243-13
Average Pe	er Pass		6.5		8.7
Average Pe	er Catch		10.3		15.8
Average Pe	er Game		284.7		191.3
TDs Passin	g		17		16
TOTAL OFFE	NSE		4,512		4,806
Total Plays	s		881		777
Average P	er Play		5.1		6.2
Average P	er Game		410.2		436.9
KICK RETURN	S: #-Yards		32-637		37-887
PUNT RETURN	IS: #-Yards		24-200		24-174
INT RETURNS:	: #-Yards		13-99		13-165
KICK RETURN	AVERAGE		19.9		24.0
PUNT RETURN	I AVERAGE		8.3		7.2
INT RETURN A	VERAGE		7.6		12.7
FUMBLES-LOS	T		16-11		20-7
PENALTIES-Ya	rds		48-460		79-677
Average De	Cama				
Average Pe	ei Gaille		41.8		61.5
	er Game		41.8 55-2,397		
					53-2,176
PUNTS-Yards	er Punt		55-2,397		53-2,176
PUNTS-Yards Average Pe Net punt a	er Punt verage		55-2,397		53-2,176
PUNTS-Yards Average Pe Net punt a	er Punt verage ds		55-2,397		53-2,176 41.1 -
PUNTS-Yards Average Pe Net punt a KICKOFFS-Yar	er Punt verage ds er Kick		55-2,397 43.6 –		53-2,176 41.1 -
PUNTS-Yards Average Pe Net punt av KICKOFFS-Yard Average Pe Net kick av	er Punt verage ds er Kick verage	e	55-2,397 43.6 –		53-2,176 41.1 -
PUNTS-Yards Average Pe Net punt av KICKOFFS-Yard Average Pe Net kick av	er Punt verage ds er Kick verage ESSION/Gam	e	55-2,397 43.6 –		53-2,176 41.1 - - -
PUNTS-Yards Average Pe Net punt a KICKOFFS-Yar Average Pe Net kick av TIME OF POSS	er Punt verage ds er Kick verage ESSION/Gam onversions	e	55-2,397 43.6 - - - -		53-2,176 41.1 - - -
PUNTS-Yards Average Pe Net punt a KICKOFFS-Yar Average Pe Net kick av TIME OF POSS 3RD-DOWN Co	er Punt verage ds er Kick verage ESSION/Gam onversions	e	55-2,397 43.6 - - - -		53-2,176 41.1 - - - - -
PUNTS-Yards Average Pe Net punt a KICKOFFS-Yar Average Pe Net kick av TIME OF POSS 3RD-DOWN Co	er Punt verage ds er Kick verage ESSION/Gam onversions Pct	e	55-2,397 43.6 - - - - - -		53-2,176 41.1 - - - - -
PUNTS-Yards Average Pe Net punt a KICKOFFS-Yar Average Pe Net kick av IIME OF POSS 3RD-DOWN Co 3rd-Down I 4TH-DOWN Co	er Punt verage ds er Kick verage ESSION/Gam onversions Pct	e	55-2,397 43.6 - - - - - - - -		53-2,176 41.1 - - - - -
PUNTS-Yards Average Pe Net punt a KICKOFFS-Yar Average Pe Net kick av IIME OF POSS 3RD-DOWN Co 3rd-Down I 4TH-DOWN Co	er Punt verage ds er Kick verage ESSION/Gam onversions Pct inversions Pct	e	55-2,397 43.6 - - - - - - - - -		53-2,176 41.1 - - - - - - - -
PUNTS-Yards Average Pe Net punt a' KICKOFFS-Yar Average Pe Net kick av TIME OF POSS 3RD-DOWN Cc 3rd-Down I 4TH-DOWN Co 4th-Down I SACKS BY TOUCHDOWNSS	er Punt verage ds er Kick verage ESSION/Gam onversions Pct inversions Pct	e	55-2,397 43.6 - - - - - - - - - - - - - - - - - - -		53-2,176 41.1 46
PUNTS-Yards Average Pe Net punt a' KICKOFFS-Yar Average Pe Net kick av TIME OF POSS 3RD-DOWN Co 3rd-Down I 4TH-DOWN Co 4th-Down I SACKS BY TOUCHDOWNSFIELD GOALS-	er Punt verage ds er Kick verage ESSION/Gam onversions Pct inversions Pct s SCORED ATTEMPTS	e	55-2,397 43.6 9 9 31		53-2,176 41.1 46
PUNTS-Yards Average Pe Net punt a' KICKOFFS-Yar Average Pe Net kick av TIME OF POSS 3RD-DOWN Co 3rd-Down I 4TH-DOWN Co 4th-Down SACKS BY TOUCHDOWNS FIELD GOALS- ON-SIDE KICK	er Punt verage ds er Kick verage ESSION/Gam onversions Pct inversions Pct S SCORED ATTEMPTS S	e	55-2,397 43.6 9 9 31		53-2,176 41.1 - - - - - - - - - - - - - - - - - -
PUNTS-Yards Average Pe Net punt a KICKOFFS-Yar Average Pe Net kick av IIME OF POSS 3RD-DOWN Co 3rd-Down I 4TH-DOWN Co 4th-Down I SACKS BY	er Punt verage ds er Kick verage ESSION/Gam onversions Pct onversions Pct s SCORED ATTEMPTS S DRES	e	55-2,397 43.6 10-18		61.5 53-2,176 41.1 - - - - - - - - - - - - - - - - - -

RUSHING Player	G	Att	Gain	Loss	Net	Avg 1	TD	Lg	Avg/G
M. Grayson	11	181	844	59	785	4.3	8	37	71.4
J. Grantham	11	101	571	15	556	5.5	5	64	50.5
J. Blunk	11	40	117	8	109	2.7	1	8	9.9
C. Herring	11	2	33	0	33	16.5	0	18	3.0
S. Sime	5	6	32	3	29	4.8	0	11	5.8
J. Tolish	11	1	15	0	15	15.0	0	15	1.4
G. Frederick	10	1	5	0	5	5.0	0	5	0.5
J. El-Masry	11	2	1	5	-4	-2.0	0	1	0.4
M. Atkinson	11	5	5	10	-5	-1.0	0	2	-0.5
D. Walston	11	5	20	27	-7	-1.4	0	20	-0.6
B. Bennett	11	57	102	238	-136	-2.4	0	19	-12.4
PASSING									
Player	G	Effic		C-A-I			TD	_	Avg/G
B. Bennett	11)-469-12		3,086		_	280.5
D. Walston	11	-		5-10-0	.500			-	4.2
R. Sally	1	-	-	0-1-1	.000	0	0	_	0.0
RECEIVING									
Player	<u>G</u>	No.		/ds	Avg	TD	L	_	Avg/G
M. Grayson	11	66		82	8.8	2	6		52.9
M. Militello	11	63		82	10.8	3	4		62.0
S. Russell	11	47		471	10.0	1	30		42.8
J. Grantham	11	27		259	9.6	1	4		23.5
J. Blunk	11	25 15		159	6.4	2	3		14.5
G. Frederick	7	14		233	15.5	5 0	2		23.3
R. Reed C. Herring	11	13		159 177	11.4	3	5		16.1
G. Flanagan	10	12		144	12.0	0	19		14.4
C. Green	8	9		193	21.4	0	6		24.1
M. Atkinson	11	8		49	6.1	0	1		4.5
J. Dolan	9	3		24	8.0	0	10		2.7
J. El-Masry	11	2		5	2.5	0	10		0.5
B. Bennett	11	1		-5	-5.0	0			-0.5
					3.0				0.5
SCORING Player	TD	FG	Kick	Rush	Rcv	Pass	Dx	p Sa	f Pts
M. Grayson	10	0-0	0-0	0-0	0	0-0	1 ()	0 60
K. Harper	0	10-18	26-28	0-0	0	0-0		0	0 56
J. Grantham	6	0-0	0-0	1-1	0	0-0		0	0 38
G. Frederick	5	0-0	0-0	0-0	0	0-0		0	0 30
J. Blunk	3	0-0	0-0	0-0	0	0-0	1 (0	0 18
C. Herring	3	0-0	0-0	0-0	0	0-0		0	0 18
M. Militello	3	0-0	0-0	0-0	0	0-0		0	0 18
S. Russell	1	0-0	0-0	0-0	0	0-0	()	0 6
TEAM	0	0-0	0-2	0-0	0	0-0		0	1 2
PUNTING									
Player	No.	Yds	Ave		TB	FC	i20	50÷	
J. Tolish	53	2,299	43.4		-	-	11	12	
B. Bennett	2	98	49.0	50			-	1	0
KICKOFF RETUR	NS								

22.1 16.6

23.0

0.0

150

23

PUNTERCURNS									
M. Grayson 12									
J. Branion							1		
M. Milifiello 3								-	
NTERCEPTIONS Player No. Yds Avg TD Lg									
Player No. Yds Avg TD Lg C. Gee 4 44 11.0 0 38 D. Brunson 2 14 7.0 0 14 J. Branion 2 6 3.0 0 6 B. Johnstone 2 1 0.5 0 2 J. Hill 1 26 26.0 0 28 M. Junkin 1 0 0.0 0 0 -8 M. Junkin 1 0 0.0 0 0 -7 FIELD GOALS Player FGM-A Pct 1-19 20-29 30-39 40-49 50+ Lq Bik B. Benet B. K. Harper 10-18 .556 2-2 3-3 2-3 3-8 0-2 45 5-45 5-45 5-45 5-45 5-45 5-45 5-45	M. Militello	3		21		7.0		0	21
Player No. Yds Avg TD Lg C. Gee 4 44 11.0 0 38 D. Brunson 2 14 7.0 0 14 J. Branion 2 6 3.0 0 6 B. Johnstone 2 1 0.5 0 2 J. Hill 1 26 26.0 0 28 M. Junkin 1 0 0.0 0 0 -8 M. Junkin 1 0 0.0 0 0 -7 FIELD GOALS Player FGM-A Pct 1-19 20-29 30-39 40-49 50+ Lq Bik B. Benet B. K. Harper 10-18 .556 2-2 3-3 2-3 3-8 0-2 45 5-45 5-45 5-45 5-45 5-45 5-45 5-45									
C. Gee 4 44 11.0 0 38 D. Brunson 2 144 7.0 0 14 J. Branion 2 14 7.0 0 16 B. Johnstone 2 1 0.5 0 26 P. Stubbs 1 8 8.0 0 26 P. Stubbs 1 8 8.0 0 8 M. Junkin 1 0 0.0 0 - FIELD GOALS Player FGM-A Pct 1-19 20-29 30-39 40-49 50+ Lq Blk K. Harper 10-18 .556 2-2 3-3 2-3 3-8 0-2 45 - TOTAL OFFENSE LEADERS Player G Player Rush Pass Total Avg/G B. Bennett 11 - -136 3,086 2,950 268.2 M. Grayson									
D. Brunson 2 14 7.0 0 14 J. Branion 2 6 3.0 0 6 J. Hill 1 26 26.0 0 26 P. Stubbs 1 8 8.0 0 26 P. Stubbs 1 8 8.0 0 26 P. Stubbs 1 8 8.0 0 28 M. Junkin 1 0 0.0 0 - FIELD GOALS Player FGM-A Pct 1-19 20-29 30-39 40-49 50+ Lq Blk K. Harper 10-18 .556 2-2 3-3 2-3 3-8 0-2 45 - TOTAL OFFENSE LEADERS Player G Player Rush Pass Total Avg/G B. Bennett 11 - -136 3,086 2,950 268.2 M. Grayson 11 -							1		
J. Branion									
B. Johnstone 2									
J. Hill									
P. Stubbs 1 8 8.0 0 8 8 8.0									
FIELD GOALS FIELD GOALS								-	
FIELD GOALS Player FGM-A Pct 1-19 20-29 30-39 40-49 50+ Lg Bilk									
Player FGM-A Pct 1-19 20-29 30-39 40-49 50+ Lg BIK	M. Junkin	1		0	(0.0		0	-
Player FGM-A Pct 1-19 20-29 30-39 40-49 50+ Lg BIK									
Name									
TOTAL OFFENSE LEADERS Player G Plays Rush Pass Total Avg/G									
Player	K. Harper	10-18	.556	2-2	3-3	2-3	8-8	0-2	45 -
Player									
B. Bennett 11 − 136 3,086 2,950 268.2 M. Grayson 11 − 785 0 785 71.4 J. Grantham 11 − 556 0 556 50.5 **ALL PURPOSE YARDAGE LEADERS** Player G Rush Rec PR KOR IR Total Avg/G M. Grayson 11 785 582 110 22 0 1,499 136.3 J. Grantham 11 556 259 0 442 0 1,257 114.3 M. Militello 11 0 682 21 0 0 703 63.9 **TACKLE LEADERS** Player G UA A Tot TFL/Yds Sacks/Yds PBU N. Buoniconti 11 54 43 97 5.0 0.0 1.0 R. Alderman 10 55 39 94 0.0 0.0 0.0 0 J. Branion 9 40 22 62 0.0 0.0 0.0 4 P. Stubbs 8 32 27 59 5.0 0.0 1.4 H. Ward 11 34 24 58 0.0 0.0 0.1 H. Ward 11 34 24 58 0.0 0.0 0.0 1 H. Ward 11 33 20 53 6.0 2.0 0 B. Smith 11 19 26 45 0.0 0.0 0.0 B. Smith 11 19 26 45 0.0 0.0 0.0 B. Brunson 11 27 17 44 0.0 0.0 0.8 Brunson 11 27 17 44 0.0 0.0 8	TOTAL OFFEN	SE LEADI	ERS						
M. Grayson			Play						
ALL PURPOSE YARDAGE LEADERS Player	B. Bennett			-		3,086	2	2,950	268.2
ALL PURPOSE YARDAGE LEADERS Player									
Player G Rush Rec PR KOR IR Total Avg/G M. Grayson 11 785 582 110 22 0 1,499 136.3 J. Grantham 11 556 259 0 442 0 1,257 114.3 M. Militello 11 0 682 21 0 0 703 63.9 TACKLE LEADERS Player G UA A Tot TFL/Yds Sacks/Yds PBU N. Buoniconti 11 54 43 97 5.0 0.0 0 0 R. Alderman 10 55 39 94 0.0 0.0 0	J. Grantham	11		-	556	0		556	50.5
Player G Rush Rec PR KOR IR Total Avg/G M. Grayson 11 785 582 110 22 0 1,499 136.3 J. Grantham 11 556 259 0 442 0 1,257 114.3 M. Militello 11 0 682 21 0 0 703 63.9 TACKLE LEADERS Player G UA A Tot TFL/Yds Sacks/Yds PBU N. Buoniconti 11 54 43 97 5.0 0.0 0 0 R. Alderman 10 55 39 94 0.0 0.0 0									
M. Grayson 11 785 582 110 22 0 1,499 136.3 J. Grantham 11 556 259 0 442 0 1,257 114.3 M. Militello 11 0 682 21 0 0 703 63.9 TACKLE LEADERS Player G UA A Tot TFL/Yds Sacks/Yds PBU N. Buoniconti 11 54 43 97 5.0 0.0 1 R. Alderman 10 55 39 94 0.0 0.0 0.0 1 R. Alderman 10 55 39 94 0.0 0.0 0.0 4 P. Stubbs 8 32 27 59 5.0 0.0 1 M. Junkin 11 34 24 58 0.0 0.0 1 H. Ward 11 33 20 53 6.0 2.0 0 B. Smith 11 19 26 45 0.0 0.0 0.0 Brunson 11 27 17 44 0.0 0.0 3 C. Gee 11 25 19 44 1.0 0.0 8	ALL PURPOSE	YARDAG	E LEA	DERS					
J. Grantham									
M. Militello 11 0 682 21 0 0 703 63.9 TACKLE LEADERS Player G UA A Tot TFL/Yds Sacks/Yds PBU N. Buoniconti 11 54 43 97 5.0 0.0 1 R. Alderman 10 55 39 94 0.0 0.0 0 J. Branion 9 40 22 62 0.0 0.0 1 P. Stubbs 8 32 27 59 5.0 0.0 1 M. Junkin 11 34 24 58 0.0 0.0 1 H. Ward 11 33 20 53 6.0 2.0 0 B. Smith 11 19 26 45 0.0 0.0 0 D. Brunson 11 27 17 44 0.0 0.0 3 C. Gee 11 25							_		
TACKLE LEADERS G UA A Tot TFL/Yds Sacks/Yds PBU N. Buoniconti 11 54 43 97 5.0 0.0 1 R. Alderman 10 55 39 94 0.0 0.0 0 J. Branion 9 40 22 62 0.0 0.0 4 P. Stubbs 8 32 27 59 5.0 0.0 0 1 M. Junkin 11 34 24 58 0.0 0.0 0 1 H. Ward 11 33 20 53 6.0 2.0 0 B. Smith 11 19 26 45 0.0 0.0 0 D. Brunson 11 27 17 44 0.0 0.0 3 C. Gee 11 25 19 44 1.0 0.0 8							_		
Player G UA A Tot TFL/Yds Sacks/Yds PBU N. Buoniconti 11 54 43 97 5.0 0.0 1 R. Alderman 10 55 39 94 0.0 0.0 0 J. Branion 9 40 22 62 0.0 0.0 1 P. Stubbs 8 32 27 59 5.0 0.0 1 M. Junkin 11 34 24 58 0.0 0.0 1 H. Ward 11 33 20 53 6.0 2.0 0 B. Smith 11 13 26 45 0.0 0.0 3 D. Brunson 11 27 17 44 0.0 0.0 3 Gee 11 25 19 44 1.0 0.0 0	M. Militello	11	0	682	21	0	0	703	63.9
Player G UA A Tot TFL/Yds Sacks/Yds PBU N. Buoniconti 11 54 43 97 5.0 0.0 1 R. Alderman 10 55 39 94 0.0 0.0 0 J. Branion 9 40 22 62 0.0 0.0 1 P. Stubbs 8 32 27 59 5.0 0.0 1 M. Junkin 11 34 24 58 0.0 0.0 1 H. Ward 11 33 20 53 6.0 2.0 0 B. Smith 11 13 26 45 0.0 0.0 3 D. Brunson 11 27 17 44 0.0 0.0 3 Gee 11 25 19 44 1.0 0.0 0									
N. Buoniconti 11 54 43 97 5.0 0.0 1 R. Alderman 10 55 39 94 0.0 0.0 0 J. Branion 9 40 22 62 0.0 0.0 1 P. Stubbs 8 32 27 59 5.0 0.0 1 M. Junkin 11 34 24 58 0.0 0.0 1 H. Ward 11 33 20 53 6.0 2.0 0 B. Smith 11 19 26 45 0.0 0.0 0 D. Brunson 11 27 17 44 0.0 0.0 3 C. Gee 11 25 19 44 1.0 0.0 8	TACKLE LEAD	ERS							
R. Alderman 10 55 39 94 0.0 0.0 0 J. Branion 9 40 22 62 0.0 0.0 4 P. Stubbs 8 32 27 59 5.0 0.0 1 M. Junkin 11 34 24 58 0.0 0.0 0 1 H. Ward 11 33 20 53 6.0 2.0 0 B. Smith 11 19 26 45 0.0 0.0 0 D. Brunson 11 27 17 44 0.0 0.0 3 C. Gee 11 25 19 44 1.0 0.0 8	Player	G	UA	Α	Tot	TFL/Yds	Sa	cks/Yds	s PBU
J. Branion 9 40 22 62 0.0 0.0 4 P. Stubbs 8 32 27 59 5.0 0.0 1 M. Junkin 11 34 24 58 0.0 0.0 1 H. Ward 11 33 20 53 6.0 2.0 0 B. Smith 11 19 26 45 0.0 0.0 0 D. Brunson 11 27 17 44 0.0 0.0 3 C. Gee 11 25 19 44 1.0 0.0 8	N. Buoniconti	11	54	43	97	5.0		0.0) 1
P. Stubbs 8 32 27 59 5.0 0.0 1 M. Junkin 11 34 24 58 0.0 0.0 1 H. Ward 11 33 20 53 6.0 2.0 0 B. Smith 11 19 26 45 0.0 0.0 0.0 D. Brunson 11 27 17 44 0.0 0.0 3 C. Gee 11 25 19 44 1.0 0.0 8	R. Alderman	10	55	39	94	0.0		0.0	0 0
M. Junkin 11 34 24 58 0.0 0.0 1 H. Ward 11 33 20 53 6.0 2.0 0 B. Smith 11 19 26 45 0.0 0.0 0.0 0 D. Brunson 11 27 17 44 0.0 0.0 3 C. Gee 11 25 19 44 1.0 0.0 8	J. Branion	9	40	22	62	0.0		0.0) 4
H. Ward 11 33 20 53 6.0 2.0 0 B. Smith 11 19 26 45 0.0 0.0 0 D. Brunson 11 27 17 44 0.0 0.0 3 C. Gee 11 25 19 44 1.0 0.0 8	D Stubbe	8	32	27	59	5.0		0.0) 1
B. Smith 11 19 26 45 0.0 0.0 0 D. Brunson 11 27 17 44 0.0 0.0 3 C. Gee 11 25 19 44 1.0 0.0 8	r. Stubbs		3/	24	58	0.0		0.0) 1
D. Brunson 11 27 17 44 0.0 0.0 3 C. Gee 11 25 19 44 1.0 0.0 8		11	34						
C. Gee 11 25 19 44 1.0 0.0 8	M. Junkin			20	53	6.0		2.0	0 (
C. Gee 11 25 19 44 1.0 0.0 8	M. Junkin H. Ward	11	33						
	M. Junkin H. Ward B. Smith	11	33 19	26	45	0.0		0.0	0
	M. Junkin H. Ward B. Smith D. Brunson	11 11 11	33 19 27	26 17	45 44	0.0		0.0	0 3
R. Andrews 10 15 18 33 2.0 1.0 0	M. Junkin H. Ward B. Smith D. Brunson C. Gee	11 11 11 11	33 19 27 25	26 17 19	45 44 44	0.0 0.0 1.0		0.0 0.0	0 0
J. Lev 10 15 14 29 3.0 2.0 0	M. Junkin H. Ward B. Smith D. Brunson C. Gee M. Youmans	11 11 11 11	33 19 27 25 16	26 17 19 18	45 44 44 34	0.0 0.0 1.0 3.0		0.0 0.0 0.0 2.0	0 0 3 0 8 0 0

0.0

0.0

1.0

0.0

0.0 1.0

0.0

0.0

0.0

0.0

0.0

0.0

1.0

0.0 0

0.0

0.0

CAUSED FUMBLES

N. Buoniconti 1, J. Hill 1

G. Barner

B. Obremskey

M. Moseley

M. Heninger

C. Anderson B. Johnstone

D. Adams J. Harelson

D. Deaton H. Woods

23 23 22

FUMBLE RECOVERIES

R. Alderman 2, G. Barner 1, D. Brunson 2, N. Buoniconti 1, B. Smith 1

10

10

 10
 13
 10
 23

 5
 13
 10
 23

11 10

10

<u>1984</u>

Overall Record: 2-9 ACC: 1-5 (t6th)

Head Coach: Steve Sloan

Assistant Coaches: Miles Aldridge (OLB), Rodney Allison (OB), Richard Bell (Asst. HC), Tommy Bowden (WR), Rod Broadway (DL), Richard Como (TE), Monty Crook (OL), Tommy Limbaugh (RC), Ron McCrone (DB)

Starting Lineup: OFFENSE: OB Ron Sally (2), Steve Slayden (5) or Drew Walston (4), RB Julius Grantham, WR Chuck Herring, WR Greg Flanagan, FB Scott Sime, TE Scott Russell, ST Ted Million, SG Mark Higgin-botham, C Paul Constantino, OG Dave Lindquist, QT Justin Beckett; DEFENSE: OLB Harry Ward, DT Scott Wilkinson, DT Murray Youmans, OLB David Adams, WLB Pete Stubbs, MLB Mike Junkin, SLB Greg Blackwell, ROV Howard Woods, CB Joby Branion, CB Mark Moseley, S Johnny Hill; SPECIAL TEAMS: K Ken Harper, P John Tolish

Captains: Johnny Hill, Scott Russell & Ron Sally | Team MVP: Johnny Hill

All-ACC: -

All-America: - | Academic All-America: -

Miscellaneous Awards: -

S 22 South Carolina A L 0-21 68,300 SCAR QB Mitchell 8-11, 87 yards & 1 TD; Rushing yards: Duke 50, SCAR 265; Duke 4 TOs; Sally DNP (injury); Andrews 13 tackles & 2.0 sack 2.9 Army West Point A L 9-13 39,026 ARMY RB Black 30-126 rushing & 1 TD; Harper 3 FGs (20, 34 & 32); Halftime: ARMY, 10-6; Rushing yards: Duke 151, ARMY 300	
S 29 Army West Point A L 9-13 39,026 ARMY RB Black 30-126 rushing & 1 TD; Harper 3 FGs (20, 34 & 32); Halftime: ARMY, 10-6; Rushing yards: Duke 151, ARMY 300	.S
0 6 Virginia H L 10-38 17,200 UVA RB Petty 17-114 rushing & 2 TDs; Total offense: Duke 261, UVA 345; Peacock 21-71 rushing; Junkin 8 tackles & 2.0 TFL	
0 13 Virginia Tech A L 0-27 36,400 VT QB Cox 8-19, 153 yards & 2 TDs; Rushing yards: Duke -4, VT 148; Duke 68 total yards; Buoniconti 12 tackles & 1 INT	
0 20 Clemson A L 21-54 80,500 CLEM RB Flowers 11-119 rushing; Halftime: CLEM, 41-0; Herring 4-146 receiving; Junkin 3.0 TFL; Total offense: Duke 377, CLEM 547	
0 27 Maryland H L 7-43 17,500 MD RB Neal 9-122 rushing & 2 TDs; Total offense: Duke 203, MD 549; Halftime: MD, 29-7; Grantham 14-43 rushing + 5-78 receiving	
N 3 Georgia Tech A L 3-31 36,393 GT QB Dewberry 13-19, 190 yards & 3 TDs; GT RB Lavette 20-114 rushing; Total offense: Duke 221, GT 464; Slayden 19-35, 153 yards	
N 10 Wake Forest H L 16-20 28,000 WF WR Scales GW 7-yard TD pass from QB White (:16; 4th); Grantham 7-yard TD rush put Duke ahead, 16-13 (14:11; 4th); Duke 214 rush yar	ds
N 17 N.C. State A W 16-13 35,200 Harper GW 29-yard FG (1:52; 4th); Brunson INT ends NCS final drive (1:17; 4th); Total offense: Duke 344, NCS 326; Buoniconti 15 tackles	
N 24 North Carolina H L 15-17 31,200 Duke failed PAT pass trailing, 17-15 (9:30; 4th); Duke poor snap on 22-yard FGA (2:26; 4th); Rushing yards: Duke 102, UNC 13; Duke 5 TOs	

	1st	2nd	3rd	4th	Total
Duke	16	43	28	41	128
Opponents	62	134	58	47	301
TEAM STATIS	STICS		Duke	0	pponents
SCORING			128		301
Points Per	Game		11.6		27.4
FIRST DOWNS			191		211
Rushing			95		112
Passing			87		92
Penalty			9		7
RUSHING YA	RDAGE		1,106		2,275
Yards gain	ed rushin	q	1,657		2,519
Yards lost	rushing		551		244
Rushing At	tempts		487		498
Average Pe	er Rush		2.3		4.6
Average Pe			100.5		206.8
TDs Rushin			6		17
PASSING YA			2,020		2,037
Comp-Att-I	nt		183-325-19	1	38-243-11
Average Pe			6.2		8.4
Average Pe			11.0		14.8
Average Pe	er Game		183.6		185.2
TDs Passin			6		18
TOTAL OFFE			3,126		4,312
Total Play	s		876		741
Average P			3.6		5.8
Average P	er Game		284.2		392.0
KICK RETURN		s	43-873		20-456
PUNT RETURN	IS: #-Yard	ls	21-198		38-303
INT RETURNS	: #-Yards		12-51		20-268
KICK RETURN	AVERAGE		20.3		22.8
PUNT RETURN	I AVERAG	E	9.4		8.0
INT RETURN A	VERAGE		4.3		13.4
FUMBLES-LOS	T		28-14		20-11
PENALTIES-Ya	rds		55-543		62-529
Average Pe	er Game		49.4		48.1
PUNTS-Yards			63-2,461		48-1,939
Average Pe	er Punt		39.1		40.4
Net punt a	verage		_		-
KICKOFFS-Yar			_		_
Average Pe	er Kick		_		-
Net kick av			_		_
TIME OF POSS	ESSION/G	ame	_		_
3RD-DOWN Co			_		_
3rd-Down		-	_		_
4TH-DOWN Co		S .	_		_
4th-Down			_		
SACKS BY			11		
TOUCHDOWNS	SCORED		13		37
FIELD GOALS-		:	13-16		15-25
ON-SIDE KICK			- 13 10		15 25
RED-ZONE SC			_		
RED-ZONE TO		15			
PAT-ATTEMPTS			(10-13) 77%	(31	-37) 92%
ININITEMITI	,		(10 13) 1170	(34	JI / /L 70

RUSHING									
Player	G	Att	Gain	Loss	Net	Avg	TD	Lg	Avg/G
J. Grantham	5	110	415	20	395	3.6	1	18	79.0
M. Peacock	11	99	392	19	373	3.8	2	22	33.9
S. Monk	9	64	195	29	166	2.6	0	18	18.4
T. Smith	8	35	138	3	135	3.9	0	16	16.9
S. Sime	9	23	95	0	95	4.1	0	17	10.6
M. Atkinson	11	20	109	27	82	4.1	0	45	7.5
E. Sanders	10	23	66	3	63	2.7	1	9	6.3
C. Herring	11	1	11	0	11	11.0	0	11	1.0
J. Tolish	8	1	10	0	10	10.0	0	10	1.3
R. Sally	3	26	64	69	-5	-0.2	0	9	-1.7
S. Slayden	9	61	130	208	-78	-8.7	1	17	-8.7
D. Walston	11	23	32	135	-103	-4.5	1	12	-9.4
TEAM	11	1	0	38	-38	-	0	-	-3.5
PASSING									
Player	G	Effic	:	C-A-I	Pct	Yds	TD	Lg	Avg/G
S. Slayden	9	-	- 11	3-202-9	.559	1,229	9 4	_	136.6
D. Walston	11	-	-	45-78-7	.557	494	1 0	-	44.9
R. Sally	3	-	-	25-45-3	.556	297	7 2	-	99.0
RECEIVING									
Player	G	No.	1	Yds	Avg	TD	L	.g	Avg/G
C. Herring	11	37		527	16.9	0	6	57	57.0

RECEIVING							
Player	G	No.	Yds	Avg	TD	Lg	Avg/G
C. Herring	11	37	627	16.9	0	67	57.0
S. Russell	10	21	199	9.5	0	19	19.9
J. Grantham	5	15	146	9.7	2	48	29.2
R. Reed	11	14	182	13.0	0	30	16.5
M. Peacock	11	14	88	6.3	0	14	8.0
S. Sime	9	14	78	5.6	0	9	8.7
G. Frederick	10	13	163	12.5	2	23	16.3
J. White	8	10	177	17.7	0	49	22.1
M. Atkinson	11	9	84	9.3	0	18	7.6
T. Smith	8	9	33	3.7	0	11	4.1
E. Sanders	10	7	81	11.6	0	26	8.1
S. Monk	9	7	29	4.1	0	13	3.2
D. Green	2	5	67	13.4	2	18	33.5
J. Cooper	11	5	28	5.6	0	9	2.5
D. Schreiber	2	3	38	12.7	0	18	19.0

TD	FG	Kick	Rush	Rcv	Pass	Dxp	Saf	Pts
0	13-16	9-9	0-0	0	0-0	0	0	48
3	0-0	0-0	0-0	0	0-0	0	0	18
2	0-0	0-0	0-0	0	0-0	0	0	12
2	0-0	0-0	0-0	0	0-0	0	0	12
2	0-0	0-0	0-0	0	0-0	0	0	12
1	0-0	0-0	0-0	0	0-0	0	0	6
1	0-0	0-0	0-0	0	0-0	0	0	6
1	0-0	0-0	0-0	0	0-0	0	0	6
1	0-0	0-0	0-0	0	0-0	0	0	6
0	0-0	0-0	1-1	0	0-0	0	0	2
0	0-0	0-3	0-0	0	0-0	0	0	0
	0 3 2 2 2 1 1 1 1	0 13-16 3 0-0 2 0-0 2 0-0 2 0-0 1 0-0 1 0-0 1 0-0 0 0-0	0 13·16 9-9 3 0-0 0-0 2 0-0 0-0 2 0-0 0-0 2 0-0 0-0 1 0-0 0-0 1 0-0 0-0 1 0-0 0-0 1 0-0 0-0 0 0-0 0-0	0 13-16 9-9 0-0 3 0-0 0-0 0-0 2 0-0 0-0 0-0 2 0-0 0-0 0-0 2 0-0 0-0 0-0 1 0-0 0-0 0-0 1 0-0 0-0 0-0 1 0-0 0-0 0-0 1 0-0 0-0 0-0 1 0-0 0-0 0-0 0 0-0 0-0 1-1	0 13-16 9-9 0-0 0 3 0-0 0-0 0-0 0 2 0-0 0-0 0-0 0 2 0-0 0-0 0-0 0 2 0-0 0-0 0-0 0 1 0-0 0-0 0-0 0 1 0-0 0-0 0-0 0 1 0-0 0-0 0-0 0 1 0-0 0-0 0-0 0 0 0-0 0-0 0-0 0	0 13·16 9-9 0-0 0 0-0 3 0-0 0-0 0-0 0-0 0 0-0 2 0-0 0-0 0-0 0 0-0 2 0-0 0-0 0-0 0 0-0 2 0-0 0-0 0-0 0-0 0-0 1 0-0 0-0 0-0 0 0 0-0 0 0-0 0-0 0-0 0-0	0 13-16 9-9 0-0 0 0-0 0 3 0-0 0-0 0-0 0 0 0-0 0 2 0-0 0-0 0-0 0 0 0-0 0 1 0-0 0-0 0-0 0 0 0-0 0 0 0-0 0-0 0-0 0 0-0 0	0 13-16 9-9 0-0 0 0-0 0 <th< td=""></th<>

J. Tolish	44	1,722	39.2	55	-	-	-	-	0
K. Harper	18	739	41.1	50	-	-	-	-	0
TEAM	1	0	0.0	-	-	-	-	-	1
KICKOFF RET									
Player	No.		Yds	A	vg		TD		Lg
M. Atkinson	26		579	27	2.3		0		53

205 55

34

17.2

18.3

TB FC i20 50+

Blk

34

20

17

PUNTING Player

C. Herring

E. Sanders

12

PUNT RETURN	S				
Player	No.	Yds	Avg	TD	Lg
J. Branion	20	180	9.0	0	36
D. Green	1	18	18.0	0	18
INTERCEPTION	S				
Player	No.	Yds	Avg	TD	Lg
J. Hill	4	0	0.0	0	C
D. Terry	2	9	4.5	0	9
D. Brunson	2	0	0.0	0	(
B. Nixon	1	20	20.0	0	20
H. Wood	1	11	11.0	0	1
J. Branion	1	7	7.0	0	7
N. Buoniconti	1	4	4.0	0	

FIELD GUAL	-2								
Player	FGM-A	Pct	1-19	20-29	30-39	40-49	50+	Lg	Blk
K. Harper	13-16	.813	0-0	4-4	5-7	4-4	0-1	49	-

TOTAL OFFENSE LEADERS

Player	G	Plays	Rush	Pass	Total	Avg/G
S. Slayden	9	-	-78	1,229	1,151	127.9
J. Grantham	5	-	395	0	395	79.0
D. Walston	11	-	-103	494	391	35.5

ALL PURPOSE YARDAGE LEADERS Player Rec KOR IR Total Avg/G C. Herring 75.6 205 832 M. Atkinson 745 67.7 J. Grantham 395 541 108.2

or or amendin						0 0 11	
TACKLE LEADER	s						
Player	G	UA	Α	Tot	TFL/Yds	Sacks/Yds	PBU
M. Junkin	11	49	56	105	6.0	3.0	2
N. Buoniconti	11	36	62	98	0.0	0.0	1
J. HIII	10	41	32	73	2.0	0.0	3
D. Adams	11	35	36	71	3.0	0.0	0
H. Ward	11	29	38	67	5.0	1.0	3
R. Andrews	11	32	35	67	6.0	4.0	0
J. Branion	11	33	14	47	4.0	0.0	10
G. Blackwell	8	18	27	45	2.0	2.0	0
H. Woods	11	24	13	37	6.0	0.0	1
D. Brunson	11	17	17	34	4.0	0.0	1
B. Lucas	11	19	14	33	2.0	0.0	0
P. Stubbs	11	15	16	31	2.0	0.0	0
J. El-Nasry	8	11	19	30	2.0	0.0	0
A. Andreasik	11	17	12	29	0.0	0.0	0
C. Owens	11	13	14	27	0.0	1.0	0
A. Scales	7	18	5	23	0.0	0.0	5
D. Terry	11	13	9	22	1.0	0.0	1
B. Calamari	11	9	6	15	0.0	0.0	1
B. Nixon	11	7	8	15	2.0	0.0	1
S. Wilkinson	10	9	5	14	0.0	0.0	0
M. Moseley	11	3	8	11	0.0	0.0	1
J. Foxworthy	9	5	5	10	0.0	0.0	0
R. Alderman	8	4	5	9	0.0	0.0	0
M. Youmans	2	1	4	5	0.0	0.0	0
K. Harper	11	3	0	3	0.0	0.0	0
T. McNairy	8	1	2	3	0.0	0.0	0

CAUSED FUMBLES

H. Woods 2, M. Youmans 1, G. Blackwell 1, B. Lucas 1 $\,$

FUMBLE RECOVERIES

D. Adams 2, J. Hill 2, M. Junkin 2, A. Andreasik 1, G. Blackwell 1, J. Branion 1, D. Brunson 1, N. Buoniconti 1, M. Moseley 1, H. Woods 1

<u>1985</u>

Overall Record: 4-7 ACC: 2-5 (t6th)

Head Coach: Steve Sloan

Assistant Coaches: Tommy Bowden (OC), Richard Bell (asst. HC/DC), Rodney Allison (OB), Rod Broadway (DL), Jim Collins (ILB), Richard Como (OL/TE), Tommy Limbaugh (RC), Bob Sanders (OLB), Mark Thomas (OL)

Starting Lineup: OFFENSE: OB Steve Slayden, RB Stanley Monk, WR Chuck Herring, WR Doug Green, FB Tracy Smith, TE Rick Reed, ST Roy Brabson, SG Mark Higginbotham, C Paul Constantino, OG Ted Million,
OT Justin Beckett; DEFENSE: DE Dave Demore, DT Reggie Andrews, DT David Adams, DE Harry Ward, LB Pete Stubbs, LB Mike Junkin, LB Nick Buoniconti, ROV Howard Woods, CB Allen Scales, CB Mark Moseley, S
Fonda Williams; SPECIAL TEAMS: K Ken Harper, P Anthony Dilweg

Captains: Pete Stubbs, Nick Buoniconti, Mike Higginbotham & Harry Ward | Team MVP: Harry Ward

All-ACC: Mike Junkin¹

All-America: Mike Junkin^{HM} | Academic All-America: –

Miscellaneous Awards: -

S 7	Northwestern	Н	W	40-17	23,500	Monk 8-86 rushing & 2 TDs; Slayden 21-28, 229 yards & 2 TDs; Total offense: Duke 402, NW 277; Halftime: Duke, 24-14; Junkin 12 tackles
S 14	West Virginia	Α	L	18-20	61,191	WVU QB Talley 2 total TDs (1 rush); Slayden failed PAT rush after Smith 2-yard TD rush (:29; 4th); Duke failed onside kick (:29; 4th); Smith 2 TDs
S 21	Ohio	Н	W	34-13	18,150	Grantham 20-75 rushing & 3 TDs; Duke scores final 27 points to erase 13-7 halftime deficit; Muschamp 11-18, 134 yards off bench
0 5	Virginia	Α	L	14-37	41,500	UVA RB Morgan 18-128 rushing; Halftime; UVA, 24-7; Slayden 18-33, 208 yards & 1 TD; Junkin 19 tackles; Total offense: Duke 284, UVA 450
0 12	South Carolina	Α	L	7-28	71,150	SCAR WR Sharpe 100-yard KOR for TD; Total offense: Duke 206, SCAR 330; SCAR defense 6.0 sacks & 3 INTs; Andrews 3.0 TFL
0 19	Clemson	Н	L	9-21	31,700	CLEM RB Flowers 16-121 rushing & 2 TDs; Slayden 24-33, 218 yards; Duke 4 TOs; Stubbs & Ward 10 tackles; Total offense: Duke 343, CLEM 374
0 26	Maryland	Α	L	10-40	46,175	MD QB Gelbaugh 18-32, 314 yards & 3 TDs; MD scores final 30 points to erase 18-12 3rd quarter deficit; MD 501 yards; Smith 15-67 rushing
N 2	Georgia Tech	Н	L	0-9	14,400	Total offense: Duke 358, GT 244; Junkin 18 tackles; Duke 2 TOs & 2 missed FGAs; Green 6-113 receiving; Grantham 18-74 rushing
N 9	Wake Forest	Α	L	7-27	19,800	WF OB Elkins 13-21, 119 yards & 3 TDs; Duke 5 TOs; Slayden 232 total yards; Total offense: Duke 297, WF 391; Stubbs 18 tackles & 1.0 TFL
N 16	N.C. State	Н	W	31-19	16,200	Green 71-yard TD pass from Slayden on 1st snap from scrimmage (14:43; 1st); Halftime: Duke, 24-3; Monk 21-104 rushing; Williams 4 PBUs
N 23	North Carolina	Α	W	23-21	48,500	Green GW 5-yard TD pass from Slayden (1:10; 4th); Junkin INT ends UNC final drive (4th); Duke final 20 points to erase 21-3 deficit
N 2 N 9 N 16	Georgia Tech Wake Forest N.C. State	A H A H	L L W	0-9 7-27 31-19	14,400 19,800 16,200	Total offense: Duke 358, GT 244; Junkin 18 tackles; Duke 2 TOs & 2 missed FGAs; Green 6-113 receiving; Grantham 18-74 rushing WF QB Elkins 13-21, 119 yards & 3 TDs; Duke 5 TOs; Slayden 232 total yards; Total offense: Duke 297, WF 391; Stubbs 18 tackles & 1.0 TFL Green 71-yard TD pass from Slayden on 1st snap from scrimmage (14:43; 1st); Halftime: Duke, 24-3; Monk 21-104 rushing; Williams 4 PBUs

	1st	2nd	3rd	4th	Total
Duke	30	64	51	48	193
Opponents	52	91	61	48	252
TEAM STATIS	STICS		Duke	0	<u>pponents</u>
SCORING			193		252
Points Per	Game		17.5		22.9
FIRST DOWNS			225		208
Rushing			102		101
Passing			104		97
Penalty			19		10
RUSHING YA	RDAGE		1,459		1,820
Yards gaine	ed rushing		1,852		2,119
Yards lost i	ushing		393		299
Rushing At	tempts		477		476
Average Pe	r Rush		3.1		3.8
Average Pe			132.6		165.5
TDs Rushin			16		12
PASSING YAI			2.232		2,020
Comp-Att-I	nt		198-338-18	1	59-292-13
Average Pe			6.6		6.9
Average Pe			11.2		12.7
Average Pe			202.9		183.6
TDs Passin			10		17
TOTAL OFFEI			3,691		3,840
Total Plays			815		768
Average P			4.5		5.0
Average Po			335.5		349.1
KICK RETURNS			40-801		30-784
PUNT RETURN			15-155		24-158
INT RETURNS:			13-95		19-196
KICK RETURN			20.0		26.1
PUNT RETURN			10.3		6.6
INT RETURN A		-	7.3		10.3
FUMBLES-LOS			21-11		16-9
PENALTIES-Ya			57-529		72-661
Average Pe			48.1		60.1
PUNTS-Yards			55-2,178		52-1,999
Average Pe	r Punt		39.6		38.4
Net punt a			-		
KICKOFFS-Yard			_		
Average Pe			_		
Net kick av			_		_
TIME OF POSS		ame	_		
3RD-DOWN Co			_		_
3rd-Down F			_		
4TH-DOWN Co			_		
4th-Down F			_		
SACKS BY-Yard			27.0-195		
TOUCHDOWNS			26		30
FIELD GOALS-			6-16		14-18
ON-SIDE KICK			0-10		14-10
RED-ZONE SCO					
RED-ZONE SCO		c			
PAT-ATTEMPTS		ა	(10-26) 720/	(20	-20) 020/
FAITAL LEMPTS			(19-26) 73%	(28	-30) 93%

RUSHING									
Player	G	Att	Gain	Loss	Net	Avg	TD	Lg	Avg/G
T. Smith	11	122	484	29	455	3.7	5	45	41.4
S. Monk	11	102	451	20	431	4.2	3	53	39.2
J. Grantham	8	90	344	43	301	3.3	3	19	37.6
E. Sanders	10	29	108	2	106	3.7	2	21	10.6
S. Slayden	10	99	327	245	82	0.8	2	19	8.2
W. Charles	6	12	54	9	45	3.8	0	14	7.5
C. Herring	9	2	25	0	25	12.5	0	23	2.8
M. Peacock	11	4	11	0	11	2.8	0	5	1.0
G. Flanagan	11	1	9	0	9	9.0	0	9	0.8
J. Howell	11	1	9	0	9	9.0	0	9	0.8
M. Muschamp	11	8	22	16	6	0.8	1	9	0.5
D. Green	11	1	0	1	-1	-0.1	0	-	-0.1
A. Dilweg	11	6	8	28	-20	-1.8	0	7	-1.8

PASSING Player	G	Effic	C-A-I	Pct	Yds	TD	Lg	Avg/G
S. Slayden	11	-	173-294-13	.588	1,937	10	_	176.1
A. Dilweg	11	-	14-25-2	.560	161	0	-	14.6
M. Muschamp	11	-	11-18-2	.611	134	0	-	12.8
S. Monk	11	-	0-1-1	.000	0	0	-	0.0

RECEIVING							
Player	G	No.	Yds	Avg	TD	Lg	Avg/G
D. Green	11	51	804	15.8	8	71	73.1
J. Cooper	11	24	285	11.9	2	24	25.9
T. Smith	11	24	179	7.5	0	18	16.3
S. Monk	11	23	179	7.8	0	17	16.3
R. Reed	10	20	232	11.6	0	22	23.2
E. Sanders	10	14	79	5.6	0	12	7.9
C. Herring	9	13	208	16.0	0	31	23.1
G. Flanagan	11	13	162	12.5	0	32	14.7
J. Grantham	8	12	81	6.8	0	13	10.1
G. Downs	5	1	16	16.0	0	16	3.2
M. Peacock	11	1	8	8.0	0	8	0.7
W. Charles	6	1	4	4.0	0	4	0.7
J. Howell	11	1	-5	-5.0	0	-5	-0.5

SCURING									
Player	TD	FG	Kick	Rush	Rcv	Pass	Dxp	Saf	Pts
D. Green	8	0-0	0-0	0-0	0	0-0	0	0	48
K. Harper	0	6-16	19-23	0-0	0	0-0	0	0	37
T. Smith	5	0-0	0-0	0-0	0	0-0	0	0	30
J. Grantham	3	0-0	0-0	0-0	0	0-0	0	0	18
S. Monk	3	0-0	0-0	0-0	0	0-0	0	0	18
J. Cooper	2	0-0	0-0	0-0	0	0-0	0	0	12
E. Sanders	2	0-0	0-0	0-0	0	0-0	0	0	12
S. Slayden	2	0-0	0-0	0-3	0	0-0	0	0	12
M. Muschamp	1	0-0	0-0	0-0	0	0-0	0	0	6

Player	No.	Yds	Avg	Lg	TB	FC	i20	50+	Blk
A. Dilweg	54	2,178	40.3	56	-	-	-	-	0
TEAM	1	0	0.0	-	-	-	-	-	1
KICKOFF RET	JRNS No.		Yds	,	lvα		TD		La

PUNTING

Player	No.	Yds	Avg	TD	Lg
S. Monk	22	455	20.7	0	52
M. Diminick	11	210	19.1	0	40
W. Charles	6	125	20.8	0	25
G. Edwards	1	11	11.0	0	11

PUNT RETUR	NS				
Player	No.	Yds	Avg	TD	Lg
D. Green	15	155	10.3	0	49
INTERCEPTIO	NS				
Player	No.	Yds	Avg	TD	Lg
M. Moseley	2	44	22.0	0	28
B. Calamari	2	3	1.5	0	3
A. Scales	2	0	0.0	0	-
C. Owens	1	25	25.0	0	25
J. Godfrey	1	11	11.0	0	11
D. Terry	1	5	5.0	0	5
M. Junkin	1	4	4.0	0	4
H. Woods	1	3	3.0	0	3
T. Laster	1	0	0.0	0	-
F. Williams	1	0	0.0	0	-

ı	FIELD GOAL	LS								
ı	Player	FGM-A	Pct	1-19	20-29	30-394	0-49	50+	Lg	Blk
ı	K. Harper	6-16	.375	-	-	-	-	-	-	_

TOTAL OFFENSE LEADERS										
Player	G	Rush	Pass	Total	Avg/G					
S. Slayden	10	82	1,937	2,019	201.9					
T. Smith	11	455	0	455	41.4					
S. Monk	11	431	0	431	39.2					

ALL PURPOSE YARDAGE LEADERS									
Player	G	Rush	Rec	PR	KOR	IR	Total	Avg/G	
S. Monk	11	431	179	0	455	0	1,065	96.8	
D. Green	11	-1	804	155	0	0	959	87.2	
T. Smith	11	455	179	0	0	0	634	57.6	

TACKLE LEADERS							
Player	G	UA	Α	Tot	TFL/Yds	Sacks/Yds	PBU
M. Junkin	-	105	57	162	12.0-42	1.0-11	3
P. Stubbs	-	73	44	117	6.0-32	2.0-21	3
H. Ward	-	38	59	97	3.0-10	1.0-5	0
D. Adams	-	49	42	91	4.0-13	1.0-7	1
D. Demore	-	40	43	83	5.0-25	3.0-20	0
A. Andreasik	-	36	44	80	7.0-36	3.0-28	3
R. Andrews	-	39	34	73	21.5-98	10.5-76	1
C. Owens	-	23	31	54	3.0-13	1.0-5	0
A. Scales	-	32	20	52	2.0-5	0.0-0	6
F. Williams	-	31	21	52	0.0-0	0.0-0	11
N. Buoniconti	-	20	25	45	3.0-7	1.0-1	0
M. Moseley	-	24	10	34	1.0-7	0.0-0	3
H. Woods	-	27	12	29	0.0-0	0.0-0	1
J. Godfrey	-	26	13	29	1.0-8	1.0-8	0
D. Terry	-	17	11	28	0.0-0	0.0-0	2
B. Calamari	-	14	10	24	0.0-0	0.0-0	2
B. Lucas	-	15	9	24	1.0-3	0.0-0	0
T. Laster	-	7	6	13	0.0-0	0.0-0	1
M. Youmans	-	7	5	12	2.0-9	2.0-9	0
K. McNulty	-	3	8	11	0.0-0	0.0-0	0
R. Curran	-	8	2	10	0.0-0	0.0-0	0
J. Patten	-	7	1	8	0.0-0	0.0-0	0
G. Edwards	-	2	5	7	0.0-0	0.0-0	0

CAUSED FUMBLES

P. Stubbs 4, D. Adams 1, N. Buoniconti 1, M. Junkin 1, B. Lucas 1, M. Moseley 1

FUMBLE RECOVERIES

F. Williams 3, A. Andreasik 1, G. Edwards 1, M. Junkin 1, P. Stubbs 1, H. Ward 1, M. Youmans 1

Overall Record: 4-7 ACC: 2-5 (6th)

Head Coach: Steve Sloan

Assistant Coaches: Richard Bell (Asst. HC/DC/DB), Tommy Bowden (OC/WR) Rodney Allison (OB), Rod Broadway (DL), Jim Collins (ILB), Tommy Limbaugh (RC), Jeff Long (TE), Bob Sanders (OLB), Mark Thomas (OL) Starting Lineup: OFFENSE: OB Steve Slayden, RB Julius Grantham, RB Tracy Smith, WR Doug Green, WR Greg Downs, TE Jason Cooper, OT Chris Port, OG Paul Burke, C Paul Constantino, OG Steve Ryan, OT Ted McNairy; DEFENSE: DE John El-Masry, DT Craig Owens, DT Marc Crayton, DE Dave Demore, LB Andy Andreasik, LB Mike Junkin, LB Jim Godfrey, ROV Bob Calamari, DB Mike Diminick, DB Dewaye Terry, DB Fonda Williams; SPECIAL TEAMS: K Doug Peterson, P Anthony Dilweg

Captains: Paul Constantino & Mike Junkin | Team MVP: Mike Junkin

All-ACC: Mike Junkin¹

All-America: Mike Junkin² | Academic All-America: Mike Diminick¹

Freshman All-America: Chris Port¹ Miscellaneous Awards: -

1st

2nd

3rd

4th

Total

S 6	Northwestern	Α	W	17-6	21,514	Grantham 22-79 rushing; Total offense: Duke 272, NW 342; TOs: Duke 3, NW 4; Junkin 25 tackles; NW zero points over final 3 quarters
S 13	Georgia (-/19)	Α	L	7-31	80,420	UGA RB Tate 11-74 rushing & 1 TD; Halftime: UGA, 3-0; Rushing yards: Duke 15, UGA 269; TOs: Duke 3, UGA 4; Slayden 17-34, 159 yards
S 20	Ohio	Н	W	22-7	28,500	Slayden 18-22, 213 yards & 2 TDs; Grantham 15-82 rushing; Total offense: Duke 395, OHIO 260; Halftime: Duke, 15-0; Junkin 11 tackles & 1 INT
S 27	Virginia	Н	W	20-13	20,500	Slayden 15-23, 220 yards & 3 TDs; UVA 5 drives in 2nd half: 2 punts, 1 FG, 1 TO on downs & end of game; Duke 18:30 TOP in 2nd half
0 4	Vanderbilt	Α	L	18-24	38,874	VANDY RB Woods 13-112 rushing; Duke final drive ends with Slayden INT in EZ (:02; 4th); Total offense: Duke 435, VANDY 344; Peterson 4 FGs
0 18	Clemson (-/17)	Α	L	3-35	81,500	CLEM RB Flagler 20-102 rushing; Rushing yards: Duke 16, CLEM 235; CLEM defense 15.0 TFL & 6.0 sacks; Slayden 199 pass yards; Junkin 16 tackles
0 25	Maryland	Н	L	19-27	18,600	Halftime: MD, 20-3; Peterson PATA wide right after Duke pulls within 20-19 (9:42; 4th); Duke final drive ends with Slayden INT (1:40; 4th)
N 1	Georgia Tech	Α	L	6-34	37,102	GT OB Gast 3 TD passes; Duke 137 total net yards, 10 penalties & 6 TOs; Rushing yards: Duke 68, GT 245; Grantham 14-77 rushing
N 8	Wake Forest	Н	W	38-36	36,200	Peterson GW 32-yard FG (:07; 4th); WF RB McGill 21-yard TD rush & K Hoyle PAT for 36-35 lead (3:51; 4th); Duke 273 rushing yards
N 15	N.C. State	Α	L	15-29	41,800	NCS QB Kramer 214 passing yards; Duke 6 lost fumbles; Total offense: Duke 247, NCS 267; Junkin 12 tackles & 2.0 TFL; Monk 3-42 rushing
N 22	North Carolina	Н	L	35-42	33,500	UNC WR Lewis GW 51-yard TD pass from Maye (2:42; 4th); UNC 605 total yards & 3 TDs of 50+ yards; Slayden 235 pass yards & 3 TDs

Att Gain Loss Net Avg TD

RUSHING

A. Dilweg TEAM

S. Monk

G. Downs

T. Edwards

R. Boone

D. Terry

R. Sally

M. Diminick

M. Peacock

KICKOFF RETURNS Player

2,253 40.2

14

258 92

124

72 53

32

23

18.4

10.2

15.5

14 4 17.7

1	<u>lst</u>	2nd	3rd	4th	Total
Duke	42	68	36	54	200
Opponents	67	72	57	88	284
TEAM STATISTI	CS		Duke	0	pponents
SCORING			200		284
Points Per Ga	me		18.2		25.8
FIRST DOWNS			210		217
Rushing			108		97
Passing			85		104
Penalty			17		16
RUSHING YARD	AGE		1,554		1,963
Yards gained	rushin	g	1,832		2,187
Yards lost rus	hing		278		224
Rushing Atter			442		488
Average Per F	Rush		3.5		4.0
Average Per (Same		141.3		178.5
TDs Rushing			10		16
PASSING YARD	AGE		1,979		2,220
Comp-Att-Int			189-325-15		170-290-6
Average Per F			6.1		7.7
Average Per (Catch		10.6		13.1
Average Per (Game		179.9		201.8
TDs Passing			14		14
TOTAL OFFENS	E		3,533		4,183
Total Plays			767		778
Average Per			4.6		5.4
Average Per			321.2		380.3
KICK RETURNS:			51-777		40-750
PUNT RETURNS:		ls	19-135		30-209
INT RETURNS: #			8-55		16-164
KICK RETURN AV			15.2		18.8
PUNT RETURN A		E	7.1		7.0
INT RETURN AVE	RAGE		6.9		10.3
FUMBLES-LOST			33-16		29-22
PENALTIES-Yards			68-598		77-656
Average Per (ame		54.4		59.6
PUNTS-Yards			57-2,257		45-1,664
Average Per F			39.6		37.0
Net punt aver	age				
KICKOFFS-Yards	<i>.</i> .				
Average Per I					
Net kick aver			-		
TIME OF POSSES					
3RD-DOWN Conv		5			
3rd-Down Pct		_			
4TH-DOWN Conv		5			
4th-Down Pct			- 12		
SACKS BY	CODED		13		
TOUCHDOWNS SO			25		34
FIELD GOALS-ATT	IEMP1)	10-13		15-19
ON-SIDE KICKS					
RED-ZONE SCOR		ıc			
	HIIIIW/N	1	_		_
PAT-ATTEMPTS	IDOMI	13	(14-19) 74%		1-32) 97%

Player	G	Att	Gain	Loss	Net	Avg '	TD	Lg	Αv	g/G
J. Grantham	11	158	719	42	677	4.4	1	43		61.5
T. Smith	10	92	343	15	328	3.6	6	24	3	32.8
S. Monk	11	26	175	10	165	6.3	0	29		15.0
T. Edwards	5	26	172	7	165	6.3	1	64	3	33.0
W. Charles	7	23	114	3	111	4.8	0	32		15.9
S. Slayden	11	83	237	160	77	0.9	2	29		7.0
E. Sanders	10	21	55	4	51	2.4	0	5		5.1
M. Peacock	11	5	6	0	6	1.2	0	5		0.5
C. Hines	11	1	0	5	-5	-5.0	0	-		-0.5
A. Dilweg	11	7	11	32	-21	-1.9	0	6		-1.9
PASSING										
Player	G	Effic	:	C-A-I	Pct	Yds	TD	Lg	Αv	g/G
S. Slayden	11	-	18	3-313-15	.585	1,914	14	-	- 1	74.0
A. Dilweg	11	_		6-12-0	.500	65	0	-		5.9
RECEIVING										
Player	G	No.		/ds	Avg	TD		g		g/G
D. Green	11	46		08	13.2	6		4		55.3
J. Cooper	11	39		138	11.2	1		0		39.8
J. Grantham	11	30	;	218	7.3	1		5		19.8
E. Sanders	10	13		74	5.7	0		3		7.4
S. Monk	11	12		126	10.5	2		9		11.5
G. Flanagan	7	11		176	16.0	3	2	9		24.1
G. Downs	11	8		151	18.9	0		5		13.7
T. Smith	10	7		45	6.4	0		5		4.5
W. Charles	7	6		51	8.5	1		3		7.3
T. Edwards	5	6		38	6.3	0		0		7.6
M. Peacock	11	5		25	5.0	0		4		2.3
C. Hines	11	3		9	3.0	0		5		0.8
D. Colonna	7	1		12	12.0	0		2		1.7
R. Boone	4	1		4	4.0	0		4		1.0
C. White	3	1		4	4.0	0		4		1.3
SCORING										
Player	TD	FG	Kick	Rush	Rcv	Pass	Dx	n S	af	Pts
D. Peterson	0	10-13	14-18	0-0	0	0-0		0	0	44
T. Smith	6	0-0	0-0	2-2	0	0-0		0	0	40
D. Green	6	0-0	0-0	0-0	0	0-0		0	0	36
G. Flanagan	3	0-0	0-0	0-0	0	0-0		0	0	18
J. Grantham	2	0-0	0-0	0-0	0	0-0		0	0	12
S. Monk	2	0-0	0-0	0-0	0	0-0		0	0	12
S. Slayden	2	0-0	0-0	0-2	0	0-0		0	0	12
W. Charles	1	0-0	0-0	0-0	0	0-0		0	0	6
J. Cooper	1	0-0	0-0	0-0	0	0-0		0	0	6
R. Dickerson	1	0-0	0-0	0-0	0	0-0		0	0	6
T. Edwards	1	0-0	0-0	0-0	0	0-0		0	0	6
P. Burke	0	0-0	0-0	0-0	0	0-0		1	0	2
501110			- 0						_	_
PUNTING										
Player	No.	Yds	Avo	ı Lg	ТВ	FC	i20	50	+	Blk
										_

E. Sanders	1	22	2	22.0		0		22
W. Charles	1	15	5	15.0		0		15
T. Laster	1	2	2	2.0		0		2
PUNT RETUR	RNS							
Player	No.	Yds	i	Avg	T	D		Lg
M. Diminick	13	59)	4.5		0		19
D. Green	5	48	3	9.6		0		23
R. Dickerson	1	28	}	28.0		1		28
INTERCEPTION	DNS							
Player	No.	Yds		Avg	T	D		Lg
M. Junkin	3	2		0.7		0		2
M. Diminick	1	28		28.0		0		28
B. Lucas	1	24	ļ	24.0		0		24
D. Terry	1	1	1	1.0		0		1
B. Calamari	1	()	0.0		0		-
J. El-Masry	1	C)	0.0		0		-
FIELD GOALS	-							
Player	FGM-A			30-39 40			Lg	Blk
D. Peterson	10-13	.769 1-	1 4-4	4-4	1-3	0-1	-	-
TOTAL OFFEI								
Player	G	Plays	Rush	Pass		otal		g/G
S. Slayden	11		77	1,914	1	,991		81.0
J. Grantham	11	-	677	0		677		61.5
T. Smith	10	-	328	0		328		32.8
			_					
ALL PURPOS			-					
Player	G	Rush I	Rec P	R KOR	IR	Total	A۱	g/G

TACKLE LEADERS Player	G	UA	Α	Tot	TFL/Yds	Sacks/Yds	PBU
M. Junkin	11	110	78	188	13.0	2.0	2
M. Diminick	11	70	33	103	1.0	0.0	7
J. Godfrey	11	42	58	100	4.0	2.0	0
D. Demore	9	38	43	81	5.0	1.0	1
A. Andreasik	11	33	45	78	4.0	0.0	2
M. Crayton	11	36	29	65	3.0	1.0	1
J. El-Masry	11	25	33	58	4.0	1.0	2
F. Williams	11	45	12	57	0.0	0.0	7
B. Bernard	10	35	22	57	1.0	2.0	1
D. Terry	11	38	11	49	0.0	0.0	7
J. Patten	11	19	27	46	0.0	2.0	0
G. Edwards	11	24	22	46	0.0	0.0	0
C. Owens	7	26	17	43	0.0	0.0	0
M. Youmans	11	23	20	43	1.0	2.0	2
R Lucas	11	18	17	35	1.0	0.0	1

677 608 48 895

656 59.6

438 39.8

M. Ciayton	- 11	30	23	63	3.0	1.0	- 1
J. El-Masry	11	25	33	58	4.0	1.0	2
F. Williams	11	45	12	57	0.0	0.0	7
B. Bernard	10	35	22	57	1.0	2.0	1
D. Terry	11	38	11	49	0.0	0.0	7
J. Patten	11	19	27	46	0.0	2.0	0
G. Edwards	11	24	22	46	0.0	0.0	0
C. Owens	7	26	17	43	0.0	0.0	0
M. Youmans	11	23	20	43	1.0	2.0	2
B. Lucas	11	18	17	35	1.0	0.0	1
R. Sally	11	23	9	32	0.0	0.0	1
B. Calamari	10	20	8	28	0.0	0.0	1
J. Bowker	10	20	7	27	1.0	0.0	1
R. Dickerson	11	22	0	22	0.0	0.0	0
A. Allen	11	9	7	16	0.0	0.0	1
.I Worthington	11	7	7	14	0.0	0.0	0

CAUSED FUMBLES

33 17

35

26 22

20

12

0

J. Grantham

J. Cooper

J. El-Masry 4, G. Edwards 2, D. Demore 2, J. Godfrey 2, M. Junkin 2, A. Andreasik 1, J. Bowker 1, M. Crayton 1

FUMBLE RECOVERIES

D. Demore 5, M. Diminick 3, J. El-Masry 3, B. Calamari 2, M. Crayton 2, J. McDonald 2, F. Williams 2, J. Bowker 1, R. Dickerson 1, M. Junkin 1

1	2	1	6
٠	,	•	ţ

Overall Record: 5-6 ACC: 2-5 (7th)

Head Coach: Steve Spurrier

Assistant Coaches: Richard Bell (Asst. HC/DC/DB), Rod Broadway (DL), Marvin Brown (WR), Rich Coachys (ST), Jim Collins (ILB), Carl Franks (RB), Rich McGeorge (OL), Bob Sanders (OLB), Barry Wilson (RC/TE) Starting Lineup: OFFENSE: OB Steve Slayden, RB Roger Boone, WR Doug Green, WR Clarkston Hines, WR Greg Downs TE Jason Cooper, OT Chris Port, OG Ted McNairy, C Carey Metts, OG Steve Ryan, OT Brett Tulacro; DEFENSE: DE Dave Demore, DT Anthony Allen, DT Brian Bernard, DE Jeff Patten, LB Andy Andreasik, LB Jim Godfrey, LB Randy Sally, DB Dewayne Terry, DB Mike Diminick, DB Eric Volk, DB Rodney Dickerson; SPECIAL TEAMS: K Doug Peterson, P Anthony Dilweg

Captains: Jason Cooper, Dave Demore & Dewayne Terry | Team MVP: Steve Slayden

All-ACC: Clarkston Hines¹

All-America: - | Academic All-America: Mike Diminicki

Miscellaneous Awards: -

<u>S 5</u>	Colgate	Н	W	41-6	18,300	1st game for HC Steve Spurrier; Slayden 15-30, 239 yards & 2 TDs; Dilweg 2 TD passes; COL 6 TOs; Total offense: Duke 487, COL 319
S 12	Northwestern	Н	W	31-16	19,600	Boone 19-112 rushing & 5-92 receiving; Duke 24 straight points to erase 10-7 deficit; Total offense: Duke 440, NW 380; Slayden 269 pass yards
S 19	Vanderbilt	Н	W	35-31	23,100	Monk GW 2-yard TD rush (3:45; 4th); Terry INT ends VANDY final drive (:00; 4th); Slayden 19-29, 297 yards & 4 TDs; VANDY QB Jones 3 TD passes
S 26	Virginia	Α	L	17-42	35,500	UVA QB Secules 4 total TDs (2 pass); Total offense: Duke 391, UVA 488; UVA RB Morgan 18-127 rushing; Slayden 26-44, 236 yards
0 3	Rutgers	Α	L	0-7	13,247	RUT RB Henderson GW 2-yard TD rush (5:41; 4th); Duke 4 drives inside RUT 30: 2 INTs, missed FGA & TO on downs; Monk 25-130 rushing
0 17	Clemson (-/7)	Α	L	10-17	72,000	CLEM RB Johnson 13-93 rushing & 1 TD; Dilweg 23-50, 305 yards; Hines 6-110 receiving; Total offense: Duke 328, CLEM 315; 31 total penalties
0 24	Maryland	Α	L	22-23	37,400	MD WR Joines GW PAT pass from QB O'Donnell after WR Edmunds 9-yard TD pass from O'Donnell (1:55; 4th); MD scored final 16 points
0 31	Georgia Tech	Н	W	48-14	30,800	Slayden 31-50, 396 yards & 6 TDs (ACC single-game record for TD passes); Hines 3 TD receptions; Boone 12-169 receiving; GT 501 yards & 5 TOs
N 7	Wake Forest	Α	L	27-30	23,500	WF RB Young 27-135 rushing & 1 TD; Duke TO on downs at WF 9 (1:17; 4th); Total offense: Duke 423, WF 366; Godfrey 10 tackles
N 14	N.C. State	Н	L	45-47	24,700	NCS K Carter GW 32-yard FG (:29; 4th); Peterson 55-yard FGA short (:00; 4th); Passing yards: Duke 458, NCS 468; Hines 11-192 receiving
N 21	North Carolina	Α	W	25-10	46,000	Hines 5-122 receiving & 2 TDs; Hines sets ACC single-season receiving yards record; Duke defense 7.0 QB sacks; Boone 21-118 rushing
ΝZI	NOLLII CALOIINA	A	W	25-10	40,000	mines 3-122 receiving & 2 105; mines sets ACC single-season receiving yards record; duke defense 7.0 QB sacks; Boone 21-118 rusning

	1st	2nd	3rd	4th	Total
Duke	75	97	61	68	301
Opponents	54	59	54	76	243
TEAM STATIS	STICS		Duke	0	pponents
SCORING			301		243
Points Per	Game		27.4		22.1
FIRST DOWNS			263		227
Rushing			82		90
Passing			150		124
Penalty			31		13
RUSHING YA	RDAGE		1,166		1,507
Yards gain	ed rushing]	1,482		1,840
Yards lost	rushing		316		333
Rushing At	tempts		403		461
Average Pe	er Rush		2.9		3.3
Average Pe	er Game		106.0		137.0
TDs Rushin	ıg		13		16
PASSING YA	RDAGE		3,443		2,911
Comp-Att-I	nt		266-470-20	20	08-367-16
Average Pe	er Pass		7.3		7.9
Average Pe	er Catch		12.9		14.0
Average Pe	er Game		313.0		264.6
TDs Passin	g		23		12
TOTAL OFFE	NSE		4,609		4,418
Total Play	s		873		828
Average P	er Play		5.3		5.3
Average P	er Game		419.0		401.6
KICK RETURN	S: #-Yards	5	41-783		56-1,168
PUNT RETURN	IS: #-Yard	S	25-148		15-188
INT RETURNS	: #-Yards		16-154		20-176
KICK RETURN	AVERAGE		19.1		20.9
PUNT RETURN	I AVERAGI	Ε	5.9		12.5
INT RETURN A	VERAGE		9.6		8.8
FUMBLES-LOS	T		15-6		21-14
PENALTIES-Ya	rds		71-623		96-874
Average Pe	er Game		56.6		79.5
PUNTS-Yards			51-1,909		50-1,913
Average Pe	er Punt		37.4		38.3
Net punt a	verage		-		-
KICKOFFS-Yar	ds		-		-
Average Pe	er Kick		-		-
Net kick av	/erage		-		-
TIME OF POSS	ESSION/G	ame	-		-
3RD-DOWN Co			-		-
3rd-Down I	Pct		-		_
4TH-DOWN Co	nversions	5	-		-
4th-Down	Pct		-		_
SACKS BY			24		-
TOUCHDOWNS	SCORED		37		31
FIELD GOALS-	ATTEMPTS	;	15-22		9-15
ON-SIDE KICK					_
RED-ZONE SC			-		_
RED-ZONE TO		S	_		_
PAT-ATTEMPTS			(34-36) 94%	(24	-28) 86%

RUSHING									
Player	G	Att	Gain	Loss	Net	Avg	TD	Lg	Avg/G
R. Boone	11	137	571	21	550	4.0	4	55	50.0
S. Monk	11	102	413	26	387	3.8	5	30	35.2
W. Charles	10	29	145	3	142	4.9	0	16	14.2
S. Slayden	11	99	260	216	44	0.4	3	17	4.0
R. Jones	8	10	31	1	30	3.0	1	9	3.8
E. Sanders	8	8	19	0	19	2.4	0	5	2.4
J. Rymiszewski	9	5	18	0	18	3.6	0	7	2.0
K. McNulty	7	2	4	0	4	2.0	0	3	0.6
C. Hines	11	2	4	10	-6	-3.0	0	4	-0.5
A. Dilweg	11	9	17	39	-22	-2.4	0	12	-2.0
PASSING									
Player	G	Effic	C	C-A-I	Pc	t Yo	is TD	Lg	Avg/G
S. Slayden	11	-	- 230	0-395-16	58.	2 2,97	24 20	-	265.8

I ASSIITO								
Player	G	Effic	C-A-I	Pct	Yds	TD	Lg	Avg/G
S. Slayden	11	-	230-395-16	58.2	2,924	20	-	265.8
A. Dilweg	11	-	35-73-4	47.9	507	3	-	46.1
D. Green	10	-	1-1-0	100.0	12	0	12	1.2

G	No.	Yds	Avg	TD	Lg	Avg/G
11	62	587	9.5	0	32	53.4
11	57	1,093	19.2	11	73	99.4
10	31	410	13.2	2	38	41.0
10	22	264	12.0	1	26	26.4
11	21	183	8.7	0	31	16.6
11	19	395	15.5	1	42	35.9
7	19	235	12.4	2	28	33.6
11	10	116	11.6	2	29	10.5
10	8	106	8.6	4	49	10.6
8	5	35	7.0	0	20	4.4
9	3	15	5.0	0	6	1.7
7	2	35	17.5	0	18	5.0
5	2	30	15.0	0	25	6.0
10	2	8	4.0	0	5	0.8
11	1	12	12.0	0	12	1.1
2	1	10	10.0	0	10	5.0
8	1	9	9.0	0	9	1.1
	11 11 10 10 10 11 11 7 11 10 8 9 7 5 10	11 62 11 57 10 31 10 22 11 21 11 19 7 19 11 10 10 8 8 5 9 3 7 2 5 2 10 2 11 1 2 1	11 62 587 11 57 1,093 10 31 460 10 22 264 11 21 183 11 19 395 7 19 235 11 10 116 10 8 106 8 5 35 9 3 115 7 2 35 5 2 30 10 2 8 11 1 12 2 1 10	11 62 587 9.5 11 57 1,093 19.2 10 31 410 13.2 10 22 264 12.0 11 21 183 8.7 11 19 395 15.5 7 19 225 12.4 11 10 116 11.6 10 8 106 8.6 8 5 35 7.0 9 3 15 5.0 7 2 35 17.5 5 2 30 15.0 10 2 8 4.0 11 1 12 12.0 2 1 10 10.0	11 62 587 9.5 0 11 57 1,093 19.2 11 10 31 410 13.2 2 10 22 264 12.0 1 11 21 183 8.7 0 11 19 395 15.5 1 7 19 235 12.4 2 11 10 116 11.6 2 10 8 106 8.6 4 8 5 35 7.0 0 9 3 15 5.0 0 7 2 35 17.5 0 5 2 30 15.0 0 10 2 8 4.0 0 11 1 12 12.0 0 2 1 10 10.0 0	11 62 587 9.5 0 32 11 57 1,093 19.2 11 73 10 31 410 13.2 2 38 10 22 264 12.0 1 26 11 21 183 8.7 0 31 11 19 395 15.5 1 42 7 19 235 12.4 2 28 11 10 116 11.6 2 29 10 8 106 8.6 4 49 8 5 35 7.0 0 20 9 3 15 5.0 0 6 7 2 35 17.5 0 18 5 2 30 15.0 0 25 10 2 8 4.0 0 5 11 1 12 12.0

SCORING									
Player	TD	FG	Kick	Rush	Rcv	Pass	Dxp	Saf	Pts
D. Peterson	0	15-22	34-36	0-0	0	0-0	0	0	79
C. Hines	11	0-0	0-0	0-0	0	0-0	0	0	66
S. Monk	5	0-0	0-0	0-0	0	0-0	0	0	30
R. Boone	4	0-0	0-0	0-0	0	0-0	0	0	24
K. Daniel	4	0-0	0-0	0-0	0	0-0	0	0	24
S. Slayden	3	0-0	0-0	0-0	0	0-0	0	0	18
J. Cooper	2	0-0	0-0	0-0	0	0-0	0	0	12
D. Green	2	0-0	0-0	0-0	0	0-0	0	0	12
B. Zuberer	2	0-0	0-0	0-0	0	0-0	0	0	12
D. Colonna	1	0-0	0-0	0-0	0	0-0	0	0	6
R. Dickerson	1	0-0	0-0	0-0	0	0-0	0	0	6
G. Downs	1	0-0	0-0	0-0	0	0-0	0	0	6
R. Jones	1	0-0	0-0	0-0	0	0-0	0	0	6

A. Dilweg	50	1,909	38.2	64	-	-	-	-	0
TEAM	1	0	0.0	-	-	-	-	-	0
KICKOFF RET	TURNS No.		Yds	Α	.vg		TD		Lg
R. Jones	20		395		9.8		0		36
S. Monk	10		224	22	2.4		0		39
W Charles	6		78	13	3.2		0		17

17.2

86

Avg

PUNTING Player

R. Boone

IS				
No.	Yds	Avg	TD	Lg
23	91	4.0	0	13
0	24	-	1	24
1	19	19.0	0	19
1	14	14.0	0	14
NS				
No.	Yds	Avg	TD	Lg
5	19	3.8	0	10
3	46	15.3	0	26
2	40	20.0	0	21
2	14	7.0	0	10
1	16	16.0	0	16
1	15	15.0	0	15
1	4	4.0	0	4
	No. 23 0 1 1 1 No. 5 3 2 2 1 1 1	No. Yds 23 91 0 24 1 19 1 14 VS No. Yds 5 19 3 46 2 40 2 14 1 16 1 15	No. Yds Avg 23 91 4.0 0 24 - 1 19 19.0 1 14 14.0 No. Yds Avg 5 19 3.8 3 46 15.3 2 40 20.0 2 14 7.0 1 15 15.0	No. Yds Avg TD 23 91 4.0 0 0 24 - 1 1 19 19.0 0 1 14 14.0 0 4S No. Yds Avg TD 5 19 3.8 0 3 46 15.3 0 2 40 20.0 0 2 14 7.0 0 1 16 16.0 0 1 15 15.0 0

FIELD GOALS	S								
Player	FGM-A	Pct	1-19	20-29	30-394	0-49	50÷	Lg	Blk
D. Peterson	15-22	.682	1-1	6-7	4-5	3-6	1-3	-	-

TOTAL OFFENSE LEADERS

Player	G	Plays	Rush	Pass	Total	Avg/G
S. Slayden	11	494	44	2,924	2,968	269.8
R. Boone	11	137	550	0	550	50.0
A. Dilweg	11	82	-22	507	487	44.3

ALL PURPOSE YARDAGE LEADERS Player G Rush Rec KOR IR Total Avg/G 550 587 1,137 103.4 R. Boone 0 C. Hines 1,093 1,087 S. Monk 387 183 794 72.2

TACKLE LEADERS							
Player	G	UA	Α	Tot	TFL/Yds	Sacks/Yds	PBU
J. Godfrey	11	77	67	144	1.0	2.0	3
R. Sally	11	55	36	91	1.0	3.0	3
A. Allen	11	51	34	85	6.0	4.0	2
D. Demore	11	36	37	73	7.0	5.0	3
M. Diminick	11	51	20	71	0.0	0.0	9
G. Edwards	8	32	37	69	1.0	0.0	0
J. Patten	11	34	33	67	5.0	4.0	2
B. Bernard	11	39	26	65	6.0	1.0	0
J. Howell	10	30	32	62	1.0	0.0	2
A. Andreasik	11	35	25	60	5.0	3.0	1
D. Terry	11	42	13	55	1.0	0.0	4
R. Dickerson	11	40	10	50	0.0	0.0	1
J. Worthington	6	21	28	49	0.0	0.0	0
M. Crayton	10	30	17	47	4.0	2.0	1
J. Brown	7	18	15	33	2.0	0.0	0
E. Volk	11	26	6	32	0.0	0.0	3
F. Williams	11	16	15	31	0.0	0.0	1
J. Intihar	9	19	7	26	0.0	0.0	3
T. Laster	5	6	10	16	0.0	0.0	0
S. Coyne	11	9	5	14	0.0	0.0	0
D. Atkinson	9	5	3	8	0.0	0.0	0

CAUSED FUMBLES

C. Rising

24

A. Andreasik 2, D. Demore 2, R. Dickerson 2, J. Patten 2, G. Edwards 1, J. Howell 1, D. Terry 1

FUMBLE RECOVERIES

J. Howell 4, R. Sally 2, A. Allen 1, A. Andreasik 1, D. Demore 1, J. Godfrey 1, J. Intihar 1, J. Patten 1, D. Terry 1, F. Williams 1

0.0

0.0

Overall Record: 7-3-1 ACC: 3-3-1 (6th)

Head Coach: Steve Spurrier

Assistant Coaches: Rick Johnson (DC/DB), Rod Broadway (DT), Marvin Brown (WR), Jim Collins (LB), Carl Franks (RB), Rich McGeorge (OL), Bob Sanders (DE), Barry Wilson (TE/RC)

Starting Lineup: OFFENSE: OB Anthony Dilweg, RB Roger Boone, WR Clarkston Hines, WR Walter Jones, FB John Rymiszewski, TE Dave Colonna, LT Chris Port, LG Ted McNairy, C Carey Metts, RG Brett Tulacro, RT Chip Nitowski; DEFENSE: DE John McDonald, DT Dough Kley, DT Anthony Allen, DE Jeff Patten, OLB Randy Sally, ILB John Howell, MLB Jim Worthington, CB Wyatt Smith, FS Erwin Sampson, SS Mike Diminick, CB Quinton McCracken; SPECIAL TEAMS: K Doug Peterson, P Anthony Dilweg, LS Stuart Albright

Captains: Wayne Charles, Anthony Dilweg & Jeff Patten | Team MVP: Anthony Dilweg

All-ACC: Dave Colonna¹, Anthony Dilweg¹, Clarkston Hines¹, Chris Port¹, Roger Boone², Ted McNairy², Doug Peterson²
All-America: Clarkston Hines¹ | Academic All-America: Mike Diminick¹

Miscellaneous Awards: ACC Coach of the Year (Steve Spurrier), ACC Player of the Year (Anthony Dilweg), National Football Foundation Scholar-Athlete Award (Mike Diminick), ACC Jim Tatum Award (Mike Diminick)

S 3	Northwestern	Α	W	31-21	24,713	Dilweg 29-40, 353 yards & 2 TDs; Hines 9-131 receiving & 1 TD; Duke first 28 points; Total offense: Duke 535, NW 266
S 10	Tennessee	Α	W	31-26	93,144	Hines 8-145 receiving & 3 TDs; Duke led 31-7 after 3 quarters; TENN RB Cobb 28-182 rushing; Duke recovered TENN onside kick (1:03; 4th)
S 17	The Citadel	Н	W	41-17	12,400	Dilweg 19-31, 419 yards & 3 TDs; Boone 20-109 rushing; CIT FB Johnson 20-134 rushing; Duke 607 total yards; Sampson 17 tackles
S 24	Virginia	Н	W	38-34	20,200	Dilweg 24-47, 391 yards & 3 TDs; Boone 26-86 rushing & 2 TDs; Hines 7-103 receiving; Halftime: Duke, 31-7; Duke 11-19 3rd down
0 1	Vanderbilt	Α	W	17-15	39,372	Peterson GW 44-yard FG (3:47; 4th); VANDY K Clark 32-yard FGA wide right (:10; 4th); Dilweg 359 pass yards; VANDY WR Mitchell 6-138 receiving
0 15	Clemson (-/11)	Α	L	17-49	83,500	CLEM RB Allen 17-134 rushing; Duke 5 TOs & 11 penalties; CLEM 388 rushing yards; McCracken 96-yard KOR for TD; Howell 16 tackles
0 22	Maryland	Н	L	24-34	23,800	MD RB Johnson 17-105 rushing; MD 20 straight points to erase 16-14 halftime deficit; Duke 4 TOs; Dilweg 379 passing yards
0 29	Georgia Tech	Α	W	31-21	40,393	Peterson GW 37-yard FG (9:12; 4th); Duke 95-yard drive for R. Jones 1-yard TD rush & 34-24 lead (1:47; 4th); R. Jones 93-yard KOR for TD
N 5	Wake Forest	Н	L	16-35	35,500	WF RB Young 20-98 rushing & 2 TDs; Dilweg 475 passing yards; Duke 5 TOs & 16 penalties (131 yards); WF 270 rushing yards & 1 TO
N 12	N.C. State	Α	T	43-43	52,000	NCS K Hartman 37-yard FG (:00; 4th); Hines 8-yard TD pass from Dilweg & Peterson PAT for 43-40 lead (:57; 4th); Boone 3 TDs
N 19	North Carolina	Н	W	35-29	28,600	Boone GW 6-yard TD rush (:23; 4th); Boone 23-157 rushing + 11-138 receiving; Dilweg 3 TD passes; Diminick 15 tackles, 2.0 TFL & 1 INT

t 2nd	3rd	4th Tota
135	41	62 32
85	82	101 32
S	Duke	Opponent
-		32
Δ		29.
		21
		11
		8
		1
CE		2,41
		2,60
		24
		51
		4
me		219.
		2
jE		2,01
		128-254-
		7.
		15
me	351.6	182
	24	1
	5,107	4,42
	867	76
ay	5.9	5.
ame	464.3	402.
Yards	47-995	55-1,19
-Yards	35-177	19-17
ards	11-100	20-13
RAGE	21.2	21
RAGE	5.1	9.
AGE	9.1	6.
	31-15	22-
	88-684	72-65
me	62.2	59.
		55-2,11
nt		38.
	-	-
,,,	_	
·k	_	
	_	
310113		
cions		
310113		
DED		
		4
MY12	12-16	5-1
	-	
OWNS	(37-41) 90%	(36-45) 809
	GE Shing ng ng ts sh me GE SS	S 135 41 S 85 82 S Duke

RUSHING Player	G	Att	Gain	Loce	Net	Avg	TD	Lg	۸,	g/G
R. Boone	11	185	880	44	836	4.5	7	36		76.0
R. Jones	11	97	422	44	388	4.0	4	20		35.3
R. Cuthbert	- 8	8	63	0	63	7.9	0	23	_	7.9
V. Charles	11	4	24	0	24	6.0	0	15		2.2
J. Rymiszewski	11	12	22	1	21	1.8	1	6		1.9
C. Brown	4	5	20	0	20	4.0	0	10		5.0
V. Jones	11	1	9	0	9	9.0	0	9		0.8
(. Hull	5	3	11	2	9	3.0	1	7		1.8
(. Ewell	11	1	0	8	-8	-8.0	0	-		0.7
D. Clements	11	1	0	8	-8	-8.0	0	-		0.7
A. Dilweg	11	55	77	188	-111	-2.0	2	21		-10.1
PASSING	_									
Player	G	Effi		C-A-I			s TD			g/G
A. Dilweg	11		- 287	7-484-18					3	47.6
K. Hull	5			5-12-2	.417	4	4 0			8.8
RECEIVING										
Player	G	No.	v	/ds	Avg	TD		Lq	٨٠	q/G
R. Boone	11	73		30	8.6	2		29		57.3
C. Hines	11	68)67	15.7	10		53		97.0
V. Jones	11	36		578	16.1	3		49		52.5
D. Colonna	11	34		524	15.4	2		41		47.6
(. Ewell	11	18		28	23.8	7		65		38.9
J. Rymiszewski	11	14		154	11.0	0		25		14.0
R. Jones	11	13		90	6.9	0		22		8.2
3. Zuberer	11	9		88	9.8	0		29		8.0
R. Cuthbert	8	9		47	5.2	0		7		5.9
(. Daniel	2	6		81	13.5	0		23	-	40.5
). Clements	11	4		81	20.2	0		36		7.4
A. Anderson	9	3		24	8.0	0		10		2.7
). Parnell	7	2		37	18.5	0		19		5.3
. Volk	11	1		23	23.0	0		23		2.1
C. Brown	4	1		9	9.0	0		9		2.3
M. Fincher	3	1		2	2.0	0		2		0.7
SCORING					_	_	_	_		
Player	TD	FG	Kick			Pas	S D	xp S		
D. Peterson	0	12-16	34-35	0-0	0			0	0	70
C. Hines	10	0-0	0-0	0-0	0			0	0	64 54
R. Boone C. Ewell	7	0-0	0-0	0-2	0			0	0	42
R. Jones	5	0-0	0-0	0-0	0			0	0	30
V. Jones	3	0-0	0-0	0-0	0			0	0	18
). Colonna	2	0-0	0-0	0-0	1		_	0	0	14
A. Dilweg	2	0-0	0-0	0-0	0			0	0	12
K. Hull	1	0-0	0-0	0-0	0		_	0	0	6
Q. McCracken	1	0-0	0-0	0-0	0			0	0	6
J. Rymiszewski	1	0-0	0-0	0-0	0			0	0	6
M. Allen	0	0-0	0-0	0-0	0		-	0	1	2
PUNTING										
Player	No.	Yds	Avg		TB	FC	i20	50	٠	Blk
A. Dilweg	39	1,549	39.7			_			_	_
ΓEAM	1	11	11.0) 11		_	_		_	-
/IOVOEE DE										
CICKOFF RETUR			V.1.							
Player	No.		Yds		Avg		TD			Lg
Q. McCracken	19		483		25.4		1		_	96
R. Jones W. Charles	11 9		340 104		24.3 11.6		0			93
M. Allen	3		32		10.7		0			32
K. Daniel	1		32		32.0		0			32
									_	

JSHING										
ayer	G	Att		Loss			TD	Lg		/g/G
Boone	11	185	880	44	836	4.5	7	36		76.0
Jones	11 8	97 8	422	44	388	4.0	4	20	_	35.3
Cuthbert	8 11	4	63 24	0	63	7.9	0	23 15	_	7.9
Charles Rymiszewski	11	12	22	1	24 21	6.0 1.8	1	6	_	1.9
Brown	4	5	20	0	20	4.0	0	10		5.0
Jones	11	1	9	0	9	9.0	0	9		0.8
Hull	5	3	11	2	9	3.0	1	7		1.8
Ewell	11	1	0	8		-8.0	0	-		0.7
Clements	11	1	0	8		-8.0	0	-		0.7
Dilweg	11	55	77	188	-111	-2.0	2	21		-10.1
SSING	_									
ayer	G	Effi		C-A-I			S TD	Lg		/g/G
Dilweg	11		- 287	-484-18		3,824		_	3	47.6
Hull	5			5-12-2	.417	44	4 0			8.8
CEIVING										
ayer	G	No.		'ds	Avg	TD		Lg		/g/G
Boone	<u>11</u> 11	73 68		30	8.6	10		29		57.3
Jones Jones	11	36	1,0	78	15.7 16.1	3		53 49		97.0 52.5
Colonna	11	34		24	15.4	2		41		47.6
Ewell	11	18		28	23.8	7		65		38.9
Rymiszewski	11	14		54	11.0	0		25		14.0
Jones	11	13		90	6.9	0		22		8.2
Zuberer	11	9		88	9.8	0	- 7	29		8.0
Cuthbert	8	9		47	5.2	0		7		5.9
Daniel	2	6		81	13.5	0		23		40.5
Clements	11	4			20.2	0		36		7.4
Anderson	7	2		24 37	8.0	0		10 19		2.7
Parnell Volk	11	1		23	18.5 23.0	0		23		5.3 2.1
Brown	4	1		9	9.0	0		9	_	2.3
Fincher	3	<u></u>		2	2.0	0		2	_	0.7
								_		
ORING										
ayer	TD	FG	Kick	Rush	Rcv	Pass	s D	xp S	af	Pts
Peterson	0	12-16	34-35	0-0	0			0	0	70
Hines	10	0-0	0-0	0-0	2		-	0	0	64
Boone	9	0-0	0-0	0-2	0	-	-	0	0	54
Ewell	7	0-0	0-0	0-0	0			0	0	42
Jones	<u>5</u>	0-0	0-0	0-0	0	_	_	0	0	30 18
Jones Colonna	2	0-0	0-0	0-0	1			0	0	14
Dilweg	2	0-0	0-0	0-0	0			0	0	12
Hull	1	0-0	0-0	0-0	0	-	-	0	0	6
McCracken	1	0-0	0-0	0-0	0	-	-	0	0	6
Rymiszewski	1	0-0	0-0	0-0	0	-	-	0	0	6
Allen	0	0-0	0-0	0-0	0	-	-	0	1	2
JNTING										
ayer	No.	Yds	Avg		TB	FC	120	50	+	Blk
Dilweg	39	1,549	39.7						-	
AM	1	11	11.0	11					_	_
CKOFF RETUI			V.d.		Auc		70			1-
ayer McCrackon	No. 19		Yds		Avg		TD			Lg 96
McCracken Jones	11		483 340		25.4 24.3		1		_	98
Charles	9		104		11.6		0			22
Allen	3		32		10.7		0			32
Daniel	1		32		32.0		0			32
Smith	1		4		4.0		0			4

PUNT RETUR Player	No.		Yds		Avg		TD		1
W. Smith	21		142		6.8		0		Lg 42
Q. McCracken	5		17		3.4		0		7
M. Mays	7		14		2.0		0		8
M. Diminick	1		5		5.0		0		5
E. Volk	1		-1		-1.0		0		_
INTERCEPTION									
Player	No.		Yds		Avg		TD		Lg
W. Smith	3		-1		-0.3		0		4
E. Sampson	2		28		14.0		0		28
R. Dickerson	2		0		0.0		0		-
M. Diminick	1		58		58.0		0		58
J. Brown	1		15		15.0		0		15
M. Mays	1		0		0.0		0		-
E. Volk	1		0		0.0		0		_
FIELD GOALS	;								
Player	FGM-A	Pct	1-19	20-29	30-394	10-49	50+	Lg	Blk
D. Peterson	12-16	.750	1-1	4-5	5-5	2-5	0-0	_	_
TOTAL OFFEI	ISE LEAD	ERS							
Player	G	Pla	ys	Rush	Pas	S	Total	A۱	/g/G
	11	53				4	3,713	3	

ALL DUDDOC	. VA DD A		FDC					
ALL PURPOSE Player	: YAKDA G	GE LEAL Rush	Rec	PR	KOR	IR	Total	Avg/G
R. Boone	11	836	630	0	0	0	1,466	133.3
C. Hines	11	0	1,067	0	0	0	1,067	97.0
R. Jones	11	388	90	0	340	0	818	74.4

76.0

35.3

R. Boone

R. Jones

R. Jones	11	388	90	0	340	0 818	74.4
TACKLE LEADER	s						
Player	G	UA	Α	Tot	TFL/Yds	Sacks/Yds	PBU
E. Sampson	11	88	62	150	2.0	1.0	8
J. Howell	11	70	47	117	11.0	2.0	2
J. Patten	11	40	33	73	10.0	2.0	2
A. Allen	11	37	24	61	11.0	3.5	0
W. Smith	11	44	14	58	0.0	0.0	13
R. Dickerson	11	39	12	51	0.0	0.0	9
R. Sally	10	13	31	44	0.0	0.0	2
J. McDonald	11	26	17	43	9.0	5.0	0
D. Kley	10	22	21	43	3.0	0.5	0
J. Worthington	10	23	19	42	2.0	1.0	0
P. Anderson	11	26	15	41	4.0	1.0	0
W. Charles	11	26	9	35	0.0	0.0	0
Q. McCracken	11	26	9	35	1.0	0.0	7
M. Diminick	10	23	15	35	4.0	1.0	2
M. Allen	11	12	23	35	3.0	1.0	0
C. Rising	10	15	18	33	1.0	0.0	1
E. Volk	11	18	11	29	0.0	0.0	2
J. Brown	3	13	8	21	2.0	0.0	0
K. Eily	11	11	10	21	5.0	2.0	0
T. Corpus	8	5	10	15	2.0	0.0	0
B. Bernard	6	4	9	13	1.0	0.0	0
M. Crayton	6	3	8	11	0.0	0.0	0
·							

M. Crayton	6	3	8	11	0.0	(
CAUSED FUMBL	.ES					
J. Howell 3, J. Mo	Donald 2	, R. Sal	ly 2, W.	Charles	1, R. Dickersor	ı 1,
Q. McCracken 1, J	I. Patten 1	, E. Sar	npson 1	, W. Smit	h 1	

FUMBLE RECOVERIES J. McDonald 2, M. Allen 1, T. Corpus 1, M. Diminick 1, K. Eily 1, J. Howell 1, J. Patten 1

<u>1989</u>

Overall Record: 8-4 ACC: 6-1 (t1st)

Head Coach: Steve Spurrier

Assistant Coaches: Jim Collins (co-DC/ILB), Bob Sanders (co-DC/OLB), Rod Broadway (DT), Marvin Brown (WR), Fred Chatham (DE), Carl Franks (RB), Dan Hammerschmidt (DB), Rich McGeorge (OL), Barry Wilson (Asst. HC/RC/TE)

Starting Lineup: OFFENSE: OB Billy Ray (8) or Dave Brown (3), RB Roger Boone, WR Clarkston Hines, WR Darryl Clements, FB Chris Brown, TE Dave Colonna, LT Chris Port, LG Peter Petroff, C Carey Metts, RG Brett Tulacro, RT Chip Nitowski; DEFENSE: DE John McDonald, DT Doug Kley, DT Anthony Allen, DE Tom Corpus, ILB George Edwards, ILB John Howell, OLB Rodney Dickerson, CB Wyatt Smith, SS Derrick Jackson, FS Erwin Sampson, CB Quinton McCracken; SPECIAL TEAMS: K Randy Gardner, P Bud Zuberer

Captains: Carey Metts & John Howell | Team MVP: Clarkston Hines

All-ACC: Clarkston Hines¹, Chris Port¹, Randy Cuthbert¹, Carey Metts¹, Dave Colonna², Erwin Sampson², George Edwards™, John McDonald™, Chip Nitowski™

All-America: Clarkston Hines¹, Chris Port¹ | Academic All-America: Doug Kley¹

Miscellaneous Awards: ACC Coach of the Year (Steve Spurrier), ACC Player of the Year (Clarkston Hines), ACC McKevlin Award (Clarkston Hines), ACC Jacobs Blocking Trophy (Chris Port), ACC Jim Tatum Award (Doug Kley)

S 2	South Carolina	Α	L	21-27	74,232	SCAR 17 straight points to erase 13-10 deficit; Hines 1-yard TD pass from Ray pulled Duke to 27-21 (:49; 4th); Duke failed onside kick (:46; 4th)
S 9	Northwestern	Н	W	41-31	15,200	Boone 24-201 rushing & 1 TD + 1 TD reception; Total offense: Duke 512, NW 501; NW QB O'Brien 330 passing yards; NW 37:08 TOP
S 16	Tennessee (-/17)	Α	L	6-28	93,659	TENN RB Cobb 15-109 rushing & 3 TDs; Duke 5 drives into red zone: 2 FGs & 3 TOs; Total offense: Duke 398, TENN 329; Boone 10-59 rushing
S 23	Virginia	Α	L	28-49	37,800	UVA QB S. Moore 14-15, 295 yards & 4 total TDs (2 pass); UVA WR H. Moore 5-134 receiving & 2 TDs; D. Brown 15-20, 135 yards & 3 TDs
S 30	Clemson (-/7)	Н	W	21-17	22,600	C. Brown GW 7-yard TD pass from Ray (3:18; 4th); CLEM final drive TO on downs at Duke 45 (:37; 4th); Ray 262 passing yards; Duke 5 TOs
0 7	Army West Point	Н	W	35-29	25,200	Cuthbert 19-147 rushing & 2 TDs; Hines 8-150 receiving & 3 TDs; Duke led 35-10 after 3 quarters; ARMY 356 rushing yards; Sampson 19 tackles
0 21	Maryland	Α	W	46-25	38,617	Ray 4 total TDs (3 pass); Cuthbert 38-161 rushing; Halftime: Duke, 22-3; Hines becomes ACC career leader for receptions; Jackson 13 tackles
0 28	Georgia Tech	Н	W	30-19	38,621	Cuthbet 32-234 rushing & 3 TDs (Duke single-game yards record); Total offense: Duke 530, GT 258; Ray injured & would miss next 3 games
N 4	Wake Forest	Α	W	52-35	18,600	Brown 1st career start at QB (444 passing yards & 5 total TDs); Hines 6-251 receiving & 3 TDs; Duke 609 yards; WF WR Proehl 11-185 receiving
N 11	N.C. State	Н	W	35-26	41,200	Cuthbert 37-151 rushing; Hines becomes NCAA career leader for TD catches; NCS QB Montgomery 37-73, 535 yards; Smith 64-yard INT for TD
N 18	North Carolina	Α	W	41-0	46,000	Brown 33-54, 479 yards & 3 TDs (Duke single-game yards record); Hines 3 TD catches (sets ACC single-season record for TD receptions [17])
D 28	+Texas Tech (20/24)	N ¹	L	21-49	44,917	MVP: TT RB Gray 33-280 rushing & 4 TDs; TT scores first 28 points; Hines 6-112 receiving; Colonna 2 TD receptions; TT TOP 41:25

N¹ Birmingham, Ala.

⁺ All American Bowl

	1st	2nd	3rd	4th	Total
Duke	81	103	84	88	356
Opponents	61	65	58	102	286
TEAM STATI	STICS		Duke	0	pponents
SCORING			356		286
Points Per	Game		32.4		26.0
FIRST DOWNS			306		233
Rushing	,		128		113
Passing			160		108
Penalty			18		12
RUSHING YA	DDAGE		1,966		1,953
	ed rushing		2,146		2,249
Yards lost			180		296
Rushing A			427		478
Average P			4.6		4.1
Average P			178.7		177.5
TDs Rushii			17		23
PASSING YA			3,553		2,529
Comp-Att-			279-439-20 8.1		176-339-17 7.5
Average P					
Average P			12.7		14.4
Average P			323.0		229.9
TDs Passir	-		29		13
TOTAL OFFE			5,519		4,482
Total Play			866		817
Average F			6.4		5.5
Average F			501.7		407.5
KICK RETURN			44-904		62-1,312
PUNT RETURNS			21-96 17-164		12-138
					20-181
KICK RETURN			20.5		21.2
PUNT RETURN			4.6		11.5
			9.6		9.1
FUMBLES-LOS PENALTIES-Ya			16-8 60-520		16-9 64-554
Average P	er Gallie		47.3		50.4
PUNTS-Yards	Dt		32-1,030		46-1,794
Average P			32.2		39.0
Net punt a					
Average P					
Net kick a					
TIME OF POSS		пе			_
3RD-DOWN C					
3rd-Down					
4TH-DOWN C					-
4th-Down	PCT				
SACKS BY			21.5		
TOUCHDOWN			48		36
FIELD GOALS			9-16		11-15
ON-SIDE KICK					_
RED-ZONE SC					-
RED-ZONE TO					
PAT-ATTEMPT	S		(39-48) 81%	(33	3-36) 92%

RUSHING									
Player	G	Att	Gain	Loss	Net	Avg	TD	Lg	Avg/G
R. Cuthbert	11	187	1,042	9	1,033	5.5	10	60	93.9
R. Boone	10	93	522	8	514	5.5	4	39	51.4
R. Jones	11	33	188	11	177	5.4	0	20	16.1
C. Brown	11	33	144	0	144	4.4	1	15	13.1
B. Ray	9	59	196	81	115	1.9	- 1	15	12.8
K. Ewell	11	2	17	0	17	8.5	0	9	1.5
M. Verona	6	1	11	0	11	11.0	0	11	1.8
C. Hines	11	1	0	5	-5	-5.0	0	-	-0.5
W. Jones	11	1	0	-5	-5	-5.0	0	-	-0.5
D. Brown	8	17	26	-51	-25	-1.5	1	7	-3.1

PASSING								
Player	G	Effic	C-A-I	Pct	Yds	TD	Lg	Avg/G
B. Ray	9	133.7	174-274-14	.635	2,035	15	60	226.1
D. Brown	8	161.0	104-163-6	.638	1,479	14	97	184.9
D. Clements	11	213.8	1-2-0	.500	39	0	39	3.5

RECEIVING							
Player	G	No.	Yds	Avg	TD	Lg	Avg/G
C. Hines	11	61	1,149	18.8	17	97	104.5
R. Cuthbert	11	50	470	9.4	0	27	42.7
D. Colonna	11	35	495	14.1	2	41	45.0
W. Jones	11	33	520	15.8	3	60	47.3
R. Boone	10	32	223	7.0	2	23	22.3
C. Brown	11	18	144	8.0	1	14	13.1
D. Clements	11	15	180	12.0	1	22	16.4
B. Zuberer	11	14	127	9.1	0	22	11.5
R. Jones	11	7	68	9.7	0	23	6.2
A. Shaw	11	4	24	6.0	1	8	2.2
K. Ewell	11	3	72	24.0	1	37	6.5
M. Mays	7	3	27	9.0	1	12	3.9
A. Anderson	11	2	16	8.0	0	11	1.5
B. Ray	9	1	39	39.0	0	39	4.3
P. Petroff	11	1	-1	-1.0	0	-1	-0.1

SCORING										
Player	TD	FG	Kick	Rush	Rcv	Pass	Dxp	Saf	Pts	
C. Hines	17	0-0	0-0	0-0	1	-	0	0	104	
R. Gardner	0	9-16	36-39	0-0	0	-	0	0	63	
R. Cuthbert	10	0-0	0-0	0-0	0	-	0	0	60	
R. Boone	6	0-0	0-0	1-1	0	-	0	0	38	
W. Jones	3	0-0	0-0	0-0	0	-	0	0	18	
D. Colonna	2	0-0	1-1	0-0	0	-	0	0	13	
C. Brown	2	0-0	0-0	0-0	0	-	0	0	12	
W. Smith	2	0-0	0-0	0-0	0	-	0	0	12	
D. Brown	1	0-0	0-0	0-0	0	-	0	0	6	
D. Clements	1	0-0	0-0	0-0	0	-	0	0	6	
K. Ewell	1	0-0	0-0	0-0	0	-	0	0	6	
M. Mays	1	0-0	0-0	0-0	0	-	0	0	6	
A. Shaw	1	0-0	0-0	0-0	0	-	0	0	6	
B. Ray	1	0-0	0-0	0-1	0	-	0	0	6	
PUNTING										
1 01111110										

Player	No.	Yds	Avg	Lg	TB	FC	i20	50+	Blk
R. Gardner	21	708	33.7	50	-	-	10	-	0
B. Zuberer	5	171	34.2	49	-	-	2	-	1
B. Breedlove	5	151	30.2	37	-	-	1	-	0
KICKOFF RETU	JRNS No.		Yds	,	Ava		TD		La

Player	No.	Yds	Avg	TD	Lg
R. Jones	23	477	20.7	0	53
Q. McCracken	13	265	20.4	0	49
R. Cuthbert	4	54	13.5	0	18
M. Allen	3	46	15.3	0	18
W. Jones	1	62	62.0	0	62

PUNT RETURN	S				
Player	No.	Yds	Avg	TD	Lg
W. Smith	13	47	3.6	0	12
R. Boone	6	41	6.8	0	12
Q. McCracken	1	8	8.0	0	8
K DuPoso	1	۸	0.0	0	0

INTERCEPTIONS					
Player	No.	Yds	Avg	TD	Lg

FIELD GOALS

Player	FGM-A	Pct	1-19	20-29	30-39 40)-49	50+	Lg	Blk
R. Gardner	9-16	56.3	-	-	-	-	-	-	-

TOTAL OFFENSE LEADERS

Player	G	Plays	Rush	Pass	Total	Avg/G
B. Ray	9	333	115	2,035	2,150	238.9
D. Brown	8	196	-25	1,479	1,454	181.8
R. Cuthbert	11	187	1,033	0	1,033	93.9

ALL PURPOSE YARDAGE LEADERS

Player	G	Rush	Rec	PR	KOR	IR	Total	Avg/G
R. Cuthbert	11	1,023	470	0	54	0	1,547	140.6
C. Hines	11	-5	1,149	0	0	0	1,144	104.0
R. Boone	10	514	223	41	0	0	778	77.8

TACKLE LEADERS

INCREE LEADERS							
Player	G	UA	Α	Tot	TFL/Yds	Sacks/Yds	PBU
G. Edwards	11	62	54	116	5.0	1.0	0
E. Sampson	11	52	52	104	1.0	0.0	15
R. Dickerson	11	54	36	90	5.0	1.0	7
D. Spells	11	32	36	68	1.0	0.0	2
J. McDonald	11	37	16	53	5.0	5.0	2
D. Jackson	9	35	17	52	4.0	1.5	0
J. Howell	5	30	15	45	8.0	1.0	2
Q. McCracken	11	31	13	44	0.0	0.0	13
A. Allen	11	24	20	44	3.0	0.0	0
D. Kley	11	17	27	44	0.0	1.5	1
S. Youmans	9	23	20	43	4.0	2.5	0
W. Smith	11	28	13	41	0.0	0.0	9
R. Sally	11	22	19	41	0.0	0.0	5
M. Allen	9	17	21	38	1.0	0.5	0
P. Anderson	9	23	14	37	4.0	0.0	0
T. Corpus	10	27	10	37	2.0	5.5	0
F. Williams	11	13	12	25	0.0	1.0	3
E. Volk	11	9	10	19	0.0	0.0	1
D. Atkinson	11	9	10	19	0.0	0.0	0
C. Rising	6	3	9	12	0.0	0.0	0
T. Rhoads	11	6	5	11	0.0	1.0	0
M. Urso	11	6	4	10	0.0	0.0	0
C. Treston	10	4	4	8	0.0	0.0	0
K. DuBose	9	3	4	7	0.0	0.0	0
M. Boland	11	4	1	5	0.0	0.0	0
K. Daniel	10	3	2	5	0.0	0.0	0
K. Ligos	7	3	2	5 2	0.0	0.0	0
K. Page	4	1	1	2	0.0	0.0	0

CAUSED FUMBLES

D. Jackson 2, D. Atkinson 1, T. Corpus 1, Q. McCracken 1, J. McDonald 1, E. Sampson 1 $\,$

FUMBLE RECOVERIES

M. Allen 2, C. Metts 2, A. Allen 1, D. Clements 1, T. Curran 1, R. Dickerson 1, K. Page 1, S. Youmans 1 $\,$

1990

Overall Record: 4-7 ACC: 1-6 (7th)

Head Coach: Barry Wilson

Assistant Coaches: Eddie Wilson (OC/OB), Dale Strahm (DC/ILB), Fred Chatham (RC/TE), Scott Anderson (RB), Rod Broadway (DL), Marvin Brown (WR), Dan Hammerschmidt (DB), Mac McWhorter (OL), Ted Roof (OLB)

Starting Lineup: OFFENSE: OB Billy Ray, RB Randy Cuthbert, WR Walter Jones, WR Marc Mays, FB Chris Brown, TE Aaron Shaw, LT Chip Nitowski, LG Pete Petroff, C Stuart Albright, RG Bobby Highsmith, RT Al

Hagaman; DEFENSE: DT Preston Anderson, NG Scott Youmans, DT Geoff Smith, OLB Duane Marks, ILB Mark Allen, ILB Darrell Spells, OLB Tom Corpus, CB Wyatt Smith, FS Erwin Sampson, ROV Derrick Jackson, CB

Quinton McCracken; SPECIAL TEAMS: K Randy Gardner, P Randy Gardner

Captains: Randy Jones, Chip Nitowski, Erwin Sampson & Mike Urso | Team MVP: Erwin Sampson

All-ACC: Marc Mays², Randy Cuthbert² All-America: — | Academic All-America: —

Miscellaneous Awards: ACC Brian Piccolo Award (Marc Mays)

S 1	South Carolina	Α	L	10-21	71,606	SCAR TB Dingle 22-113 rushing & 1 TD; Duke 177 total yards; Duke defense 7.0 QB sacks; Youmans 10 tackles, 5.0 TFL & 3.0 QB sacks
S 8	Northwestern	Α	W	27-24	28,177	Mays GW 9-yard TD pass from Brown (:38; 4th); Six lead changes in game; Total offense: Duke 475, NW 424; Shaw 9-100 receiving
S 22	Virginia	Н	L	0-59	24,862	UVA QB S. Moore 11-17, 181 yards & 3 TDs; Halftime: UVA, 38-0; Total offense: Duke 268, UVA 543; Duke 7 TOs; UVA 37:34 TOP
S 29	Clemson	Α	L	7-26	81,500	CLEM QB Cameron 3 total TDs (2 pass); CLEM 345 rushing yards; Gallman 78-yard KOR for TD; Duke 218 total yards; Spells 11 tackles
0 6	Army West Point	Α	W	17-16	41,014	Gardner GW PAT after Cuthbert 6-yard TD run (2:48; 4th); Sampson INT ends ARMY final drive (1:44; 4th); Sampson 22 tackles; ARMY 365 rush yards
0 13	Western Carolina	Н	W	49-18	15,700	Ray 3 TD passes; W. Jones 2 TD receptions; R. Jones 88-yard KOR for TD; Duke 653 total yards; TOs: Duke 5, WCU 4; Sampson 2 INTs
0 20	Maryland	Н	L	20-23	23,200	MD K DeArmas GW 20-yard FG (:50; 4th); Total offense: Duke 339, MD 332; Ray 16-21, 208 yards & 2 TDs; W. Jones 2 TD receptions
0 27	Georgia Tech	Α	L	31-48	44,061	GT Bell 18-166 rushing & 1 TD; GT 316 rushing yards; Ray 19-32, 220 yards & 1 TD; Halftime: GT, 17-14; GT eventual national champion
N 3	Wake Forest	Н	W	57-20	32,700	Duke most points since 1952 (57 vs. NCS); Total offense: Duke 508, WF 442; R. Jones 97-yard KOR for TD; WF 5 TOs; Spells 7 tackles & 2 INTs
N 10	N.C. State	Α	L	0-16	36,800	NCS DL Jones 3.0 QB sacks; NCS defense 7.0 sacks & 5 INTs (Savage 2); Ray DNP 2nd half (injury); Cuthbert 15-54 rushing; Spells 10 tackles
N 17	North Carolina	Н	L	22-24	31,600	UNC RB Means 37-256 rushing & 3 TDs; Ray DNP (injury); Brown 25-47, 337 yards & 2 TDs; UNC 319 rushing yards; Allen 15 tackles

	1st	2nd	3rd	4th	Total
Duke	43	73	58	66	240
Opponents	64	102	67	62	295
TEAM STATIST	TICS		Duke	0	pponents
SCORING			240		295
Points Per G	ame		21.8		26.8
FIRST DOWNS			217		206
Rushing			82		133
Passing			126		63
Penalty			9		10
RUSHING YAR	DAGE		1,362		2,576
Yards gained		1	1,672		2,859
Yards lost ru		4	310		283
Rushing Atte			367		559
Average Per			3.7		4.6
			123.8		234.2
Average Per TDs Rushing			123.0		234.2
			2,746		
PASSING YARI				1	1,565
Comp-Att-Int			233-416-19	ı	33-242-14
Average Per			6.6		6.5
Average Per			11.8		11.8
Average Per	Game		249.6		142.3
TDs Passing			16		12
TOTAL OFFENS	SE		4,108		4,141
Total Plays			783		801
Average Per			5.2		5.2
Average Per			373.5		376.5
KICK RETURNS:			49-1,166		38-821
PUNT RETURNS		ls	21-211		30-274
INT RETURNS: ‡			14-103		19-135
KICK RETURN A			23.8		21.6
PUNT RETURN /		E	10.0		9.1
INT RETURN AV	ERAGE		7.4		7.1
FUMBLES-LOST			23-10		14-4
PENALTIES-Yard	ls		74-583		58-458
Average Per	Game		53.0		41.6
PUNTS-Yards			57-1,991		52-2,019
Average Per	Punt		34.9		38.8
Net punt ave	erage		_		_
KICKOFFS-Yards	5		_		_
Average Per	Kick		_		-
Net kick ave	rage		_		-
TIME OF POSSES	SSION/G	ame	27:04		32:56
3RD-DOWN Con	version	S	64/162		78/181
3rd-Down Po	:t		40%		43%
4TH-DOWN Con	versions	5	5/13		9/17
4th-Down Po	t		38%		53%
SACKS BY-Yards			28-185		34-216
TOUCHDOWNS S			30		36
FIELD GOALS-AT		<u> </u>	10-13		16-21
ON-SIDE KICKS		-	-		
RED-ZONE SCOP	RFS		_		
RED-ZONE TOUG		ıs			
PAT-ATTEMPTS	וווויטטווע		(28-30) 93%	/21	
PAI-AIIFMPI					-36) 86%

RUSHING Player	G	Att	Gain	Loss	Net	Avg	TD	Lg	A۱	/g/G
R. Cuthbert	11	136	615	20	595	4.4	4	23		54.1
C. Brown	11	48	210	3	207	4.3	1	16		18.8
B. Ray	8	57	296	127	169	3.0	0	52		21.1
R. Jones	11	24	123	17	106	4.4	1	16		9.6
L. Gallman	9	23	110	7	103	4.5	1	24		11.4
M. Verona	9	7	63	0	63	9.0	1	25		7.0
M. Dyer	11	9	37	0	37	4.1	1	12		3.4
T. Rhoads	11	3	22	0	22	7.3	0	9		2.0
D. Brown	11	40	123	102	21	0.5	1	16		1.9
J.J. Pina	4	3	17	0	17	5.7	0	7		4.3
W. Jones	8	4	18	5	13	3.3	1	13		1.6
K. Gill	6	2	10	0	10	5.0	0	8		1.7
T. Decker	1	4	9	1	8	2.0	0	7		8.0
S. Dorsey	11	2	12	11	1	0.5	0	12		0.1
S. Prince	11	3	7	7	0	0.0	0	4		0.6
M. Mays	11	1	0	3	-3	-3.0	0	-		-0.3
TEAM	11	1	0	7	-7	-7.0	0	_		-0.6
PASSING										
Player D. Brown	G	Effic 103.1		C-A-I -245-12	.527		TD	Lg 42		rg/G 44.4
D. Brown	8	134.8		-245-12)-164-5				57		44.4 55.9
B. Ray S. Prince	11	66.0		J-164-5 4-7-2	.610			20	_	5.0
3. FIIIICE	- 11	00.0		4-1-2	.51	1 33	0	20		5.0
RECEIVING										
Player	G	No.	Y		Avg	TD		.g		/g/G
R. Cuthbert	11	46		74	8.1	1		21		34.0
M. Mays	11	35		57	13.1	2		5		13.1
A. Shaw	10	35		33	10.9	2		9		38.3
D. Clements	11	24		32	13.8	1		26		30.2
W. Jones	8	19		52	18.5	5		7		44.0
C. Brown	11	14		18	8.4	1		8		10.7
S. Dorsey	11	11		31	21.0	4		41		21.0
J. Farguhar	9	11		93	8.5	0		14		10.3
L. Gallman	9	10		97	9.7	0		5		10.8
B. Breedlove	11	8		98	12.3	0		26		8.9
R. Jones	11	8		77	9.6	0		0		7.0
D. Clark	11	5		45	9.0	0		16		4.1
K. Ewell	2	3		39	13.0	0		17		19.5
M. Dyer	11	2		11	5.5	0		11		1.0
D. Swayne N. Blatchford	3	1 1		20 19	20.0 19.0	0		0 19		20.0 6.3
N. DIGICIIIVIU	3			17	17.0	- 0		17		0.3
SCORING			W1.4.	D6	D					ъ.
Player R. Gardner	TD 0	FG 10-13	Kick 26-27	Rush 0-0	Rcv 0	Pass 0-0		p s 0	af 0	Pts 56
W. Jones	6	0-0	0-0	0-0	0	0-0		0	0	38
R. Cuthbert	<u>6</u>	0-0	0-0	0-0	1	0-0		0	0	30
S. Dorsey	4	0-0	0-0	0-0	0	0-0		0	0	24
R. Jones	3	0-0	0-0	0-0	0	0-0		0	0	18
C. Brown	2	0-0	0-0	0-0	0	0-0		0	0	12
L. Gallman	2	0-0	0-0	0-0	0	0-0		0	0	12
M. Mays	2	0-0	0-0	0-0	1	0-0		0	0	14
A. Shaw	2	0-0	0-0	0-0	0	0-0		0	0	12
D. Brown	1	0-0	0-0	0-0	0	0-0		0	0	6
D. Clements	1	0-0	0-0	0-0	0	0-0		0	0	6
M. Dyer	1	0-0	0-0	0-0	0	0-0		0	0	6
M. Verona	1	0-0	0-0	0-0	0	0-0		0	0	6
DUNTING										
PUNTING Player	No.	Yds	Avg	Lg	ТВ	FC	i20	50-	+	Blk
	36	1,309	36.4	51			4		_	0
R. Gardner					_	_	2	-	-	0
R. Gardner T. Davis D. Brown	14	535	38.2	60	=		2	_	-	0

KICKOFF RET									
Player	No.		'ds		vg			TD	Lg
R. Jones	24		578	28				2	97
Q. McCracken	9		83	20				0	38
L. Gallman	5		135		7.0			1	78
B. Breedlove	5		113	22				0	31
J.J. Pina	2		19).5			0	10
W. Jones	1		17		7.0			0	17
G. Gray	1		12		.0			0	12
K. Gill	1		5	5	.0			0	5
D. Clark	1		4	4	.0			0	4
PUNT RETUR	NC								
Player	No.	v	'ds	Δ,	vq			TD	Lg
B. Breedlove	12		40		v <u>y</u> 1.7			0	46
	6		52		3.7			0	14
W. Smith W. Jones	2		17		1.5			0	10
W. Jones K. DuBose	1		2		.0			0	2
r. Dubose	- 1				.0			U	
INTERCEPTIO									
Player	No.	Y	'ds		vg			TD	Lg
E. Sampson	3		14		1.7			0	10
D. Spells	2		17	8	.5			0	17
D. Jackson	2		6	3	.0			0	4
K. DuBose	2		3	1	.5			0	3
T. Pearson	1		40	40	.0			0	40
Q. McCracken	1		15	15	.0			0	15
M. Allen	1		6	6	.0			0	6
G. McConnell	1		2	2	.0			0	2
W. Smith	1		0	0	.0			0	-
FIELD GOALS	:								
Player	FGM-A	Pct	10-29	30-3	20	40-4	10	50+	Lg
R. Gardner	10-13	.769	5-5		-3		-4	0-1	47
n. oaraner	10 13	.107			J		_	- 01	
TOTAL OFFER									
Player	G	Plays		ısh		ass		Total	Avg/G
B. Ray	8			169		247		1,416	177.0
D. Brown	10			21	1,4	144		1,465	146.5
ALL PURPOS	E YARDAGE	LEADE	ERS						
Player	G	Rush	Rec	PR	K	OR	IR	Total	Avg/G
R. Cuthbert	11	595	374	0		0	0	969	88.1
R. Jones	11	106	77	0	6	78	0	861	78.3
TACKLE LEAI	neps								
Player	JERS G	UA	Α	Tot	TFI	/Vde	c	acks/Yds	PBU
M. Allen	11	54	67	121		4.0		1.0	
D. Spells	11	52	56	108		2.0		1.0	
	11	55	46	101		1.0		1.0	
E. Sampson									
S. Youmans	9	23	35	58		9.0		4.0	
D. Marks	10	32	24	56		4.0		1.0	
D. Jackson	11	30	25	55		4.0		3.0	
T. Pearson	11	28	22	50		8.0		4.0	
P. Anderson	11	26	23	49		6.0		3.0	
Q. McCracken	11	28	20	48		1.0		0.0	
W Smith	9	23	22	45		0.0		0.0) 6

W. Smith

K. Ligos B. Sherrod

S. Berdan 1, T. Pearson 1, E. Sampson 1, B. Sherrod 1 $\,$

0.0

40

FUMBLE RECOVERIES

M. Allen 1, K. DuBose 1, D. Marks 1, E. Sampson 1

11

<u> 199</u>

Overall Record: 4-6-1 ACC: 1-6-0 (T-7th)

Head Coach: Barry Wilson

Assistant Coaches: Eddie Wilson (OC/OB), Dale Strahm (DC/ILB), Fred Chatham (RC/TE), Scott Anderson (RB), Rod Broadway (DL), Marvin Brown (WR), Dan Hammerschmidt (DB), Ted Million (OL), Ted Roof (OLB)

Starting Lineup: OFFENSE: OB Dave Brown, RB Leroy Gallman, WR Walter Jones, WR Stanley Dorsey, TE Aaron Shaw, FB Chris Brown, LT Brandon Moore, LG Pete Petroff, C Stuart Albright, RG Steve Alderfer,
RT Matt Williams; DEFENSE: DE Duane Marks, DT Preston Anderson, DT Gregg McConnell, RT Warren Scoville, LB Darrell Spells, LB Brad Sherrod, LB Mark Allen, CB Wyatt Smith, SS Derrick Jackson, FS Erwin
Sampson, CB Quinton McCracken; SPECIAL TEAMS: K Randy Gardner, P Tim Davis

Captains: Erwin Sampson & Pete Petroff | Team MVP: Dave Brown

All-ACC: -

All-America: - | Academic All-America: -

Miscellaneous Awards: -

South Carolina	Α	T	24-24	71,200	Shaw PAT pass from Brown after Jones 4-yard TD pass from Brown (:00; 4th) after successful onside kick; Brown 3-yard TD rush & missed PATA (1:05; 4th)
Rutgers	Н	W	42-22	15,400	Brown 298 passing yards & 4 TDs; Halftime: 7-7; W. Jones 3 TDs; Jackson (57 yards) & Smith (55) INT returns for TDs; RUT 5 TOs & 37:18 TOP
Colgate	Н	W	42-14	20,200	Brown 18-40, 238 yards & 4 total TDs (3 pass); Gallman 7-81 rushing; Total offense: Duke 459, COL 243; Jackson 7 tackles & 2.0 QB sacks
Virginia	Α	L	3-34	43,400	UVA QB Blundin 17-21, 238 yards & 3 TDs; Duke 262 yards & 5 TOs; UVA 31 straight points after 3-3 1st quarter; Gallman 7-76 rushing
Vanderbilt	Н	W	17-13	20,600	Wright 22-87 rushing & 1 TD; VANDY 5 TOs; Total offense: Duke 364, VANDY 357; Halftime: VANDY, 7-3; Pearson 3.0 QB sacks
Maryland	Α	W	17-13	35,423	Breedlove GW 27-yard TD pass from Brown (11:57; 4th); Duke defense 4 INTs (2 in 4th quarter); Brown 334 passing yards; Allen 11 tackles
Georgia Tech	Н	L	6-17	38,732	GT RB Smith 17-120 rushing & 1 TD; Rushing yards: Duke 10, GT 184; Duke 225 total yards, 5 sacks allowed & 3 TOs; W. Jones 5-62 receiving
Wake Forest	Α	L	14-31	15,759	WF RB Leach 19-80 rushing & 1 TD + 1 TD pass; Halftime: Duke, 7-6; Duke 279 yards & 4 TOs; Spells 14 tackles; WF DL McCrary 3.0 QB sacks
N.C. State	Н	L	31-32	28,975	NCS WR Hinton GW PAT pass from QB Harvey after Harvey 1-yard TD rush (:14; 4th); NCS successful onside kick after 38-yard FG (1:56; 4th)
North Carolina	Α	L	14-47	50,500	UNC RB Means 30-181 rushing & 2 TDs; Total offense: Duke 221, UNC 529; Halftime: UNC, 20-0; Allen & Spells 15 tackles each; Duke 3 TOs
+Clemson	N ¹	L	21-33	50,000	CLEM 4 TDs in 4th quarter; Brown 23-48, 385 yards & 3 TDs; Breedlove 5-160 receiving; Rushing yards: Duke 18, CLEM 355; Duke 4 TOs
	Rutgers Colgate Virginia Vanderbilt Maryland Georgia Tech Wake Forest N.C. State North Carolina	Rutgers H Colgate H Virginia A Vanderbilt H Maryland A Georgia Tech H Wake Forest A N.C. State H North Carolina A	Rutgers H W Colgate H W Virginia A L Vanderbilt H W Maryland A W Georgia Tech H L Wake Forest A L N.C. State H L North Carolina A L	Rutgers H W 42-22 Colgate H W 42-14 Virginia A L 3-34 Vanderbilt H W 17-13 Maryland A W 17-13 Georgia Tech H L 6-17 Wake Forest A L 14-31 N.C. State H L 31-32 North Carolina A L 14-47	Rutgers H W 42-22 15,400 Colgate H W 42-14 20,200 Virginia A L 3-34 43,400 Vanderbilt H W 17-13 20,600 Maryland A W 17-13 35,423 Georgia Tech H L 6-17 38,732 Wake Forest A L 14-31 15,759 N.C. State H L 31-32 28,975 North Carolina A L 14-47 50,500

N¹ Tokyo, Japan

⁺ Coca Cola Bowl

	1st	2nd	3rd	4th	Total
Duke	33	45	80	73	231
Opponents	44	78	61	97	280
TEAM STATIS	TICS		Duke	0	pponents
SCORING			231		280
Points Per	Game		21.0		25.5
FIRST DOWNS			211		211
Rushing			72		106
Passing			128		98
Other			11		7
RUSHING YA	RDAGE		919		2,077
Yards gaine	d rushing		1,354		2,313
Yards lost r	ushing		435		236
Rushing Att	empts		334		498
Average Pe			4.1		4.2
Average Pe	r Game		83.5		188.8
TDs Rushin	g		8		20
PASSING YAR	≀DAGE		2,887		2,137
Comp-Att-II	nt		236-450-16	1	70-298-17
Average Pe	r Pass		6.4		7.2
Average Pe	r Catch		12.2		12.6
Average Pe	r Game		262.5		194.3
TDs Passing]		20		13
TOTAL OFFER	4SE		3,806		4,214
Total Plays	i		777		795
Average Pe	er Play		4.9		5.3
Average Pe	er Game		346.0		383.1
KICK RETURNS	S: #-Yards		45-916		31-642
PUNT RETURN	S: #-Yard:	S	20-147		22-134
INT RETURNS:	#-Yards		17-201		13-155
KICK RETURN	AVERAGE		20.4		20.7
PUNT RETURN	AVERAGE		7.4		6.1
INT RETURN A	VERAGE		11.8		11.9
FUMBLES-LOS	Γ		21-15		21-15
PENALTIES-Yar	rds		49-423		57-514
Average Pe	r Game		38.5		46.7
PUNTS-Yards			60-2,193		48-1,886
Average Pe	r Punt		36.6		39.3
Net punt av	/erage		_		
KICKOFFS-Yard	İs		_		_
Average Pe	r Kick		_		
Net kick av					_
TIME OF POSSI			27:00		33:00
3RD-DOWN Co	nversions		62/167		82/184
3rd-Down P			37%		45%
4TH-DOWN Co	nversions		-		_
4th-Down P	'ct		_		_
SACKS BY			25		-
TOUCHDOWNS			30		35
FIELD GOALS-A	ATTEMPTS		7-12		13-18
ON-SIDE KICKS					-
RED-ZONE SCO			_		_
RED-ZONE TOU	JCHDOWN:	S	_		_
PAT-ATTEMPTS			(29-30) 97%	(29	

RUSHING	_		٠.							
Player C. Brown	<u>G</u> 11	83	Gain 349	Loss 29	Net 320	Avg 3.9	TD 0	Lg 21	Avg/G 29.1	
L. Gallman	10	53	287	11	276	5.2	1	76	27.6	
R. Wright	11	61	197	20	177	2.9	2	15	16.1	
R. Cuthbert	2	19	71	12	59	3.1	0	14	29.5	
D. Brown	11	90	334	277	57	0.6	5	23	5.2	
T. Redmon	11	11	58	3	55	5.0	0	15	5.0	
R. Baldwin	10	2	17	0	17	8.5	0	9	1.7	
T. Rhoads	10	2	8	0	8	4.0	0	6	0.8	
K. Ewell S. Prince	6 11	<u>1</u>	6 24	20	<u>6</u> 4	6.0 0.6	0	10	1.0 0.4	
W. Jones	10	1	0	5	-5	-5.0	0	-	-0.5	
S. Dorsey	11	2	0	7	-7	-3.5	0	3	-0.6	
TEAM	11	2	0	48		24.0	0	_	-4.4	
PASSING Player	G	Effic		C-A-I		: Yds	TD		Avg/G	
D. Brown	11	114.6		-437-15		2,794		72	254.0	
S. Prince	11	78.2		5-12-1	41.7			42	6.9	
R. Gardner RECEIVING	11	242.8	3	1-1-0	100.0	17	0	17	1.5	
Player	G	No.		ds	Avg	TD	L		Avg/G	
C. Brown	11	38	30		7.9	3	1		27.5	
W. Jones A. Shaw	10 7	28 28			16.7 11.5	<u>6</u> 2	6 2		51.8 46.0	
J. Farquhar	9	20			13.8	1		<u>2 </u>	30.6	
M. Mays	11	20			12.5	2	3		22.6	
B. Breedlove	10	19			21.0	4	7		39.9	
S. Dorsey	11	18	30	07	17.1	2	3		27.9	
R. Wright	11	18		27	7.1	0	2		11.5	
K. Ewell	6	16			12.3	0	2		10.0	
L. Gallman	10	16		00	6.3	0		2	10.0	
R. Cuthbert	2	5		25	5.0	0		5	12.5	
J. Ellis T. Redmon	10 11	2		30 1 19	9.5	0		7 0	3.0 1.7	
M. Dyer	10	1			2.0	0		2	1.2	
R. Baldwin	10	1		4	4.0	0		4	0.4	
D. Clark	9	1		1	1.0	0		1	0.1	
SCORING Player	TD	FG	Kick	Rush	Rcv	Pass	D X	p Sa	ıf Pts	
R. Gardner	11		28-29	0-0	0	1 033			0 49	
W. Jones	6	0-0	0-0	0-0	0	_			0 36	
D. Brown	5	0-0	0-0	0-0	0	-		0	0 30	
B. Breedlove	4	0-0	0-0	0-0	0	-		0	0 24	
C. Brown	3	0-0	0-0	0-0	0	-			0 18	
S. Dorsey	2	0-0	0-0	0-0	0				0 12	
M. Mays	2	0-0	0-0	0-0	0				0 12	
A. Shaw R. Wright	2	0-0	0-0	0-0	0				0 14 0 12	
J. Farquhar	1	0-0	0-0	0-0	0				0 6	
D. Jackson	1	0-0	0-0	0-0	0				0 6	
L. Gallman	1	0-0	0-0	0-0	0	_			0 6	
W. Smith	1	0-0	0-0	0-0	0	-	. (0	0 6	
PUNTING										
Player T. Davis	No. 29	Yds 1,098	Avg 37.9		TB	FC	i20	50+	Blk	
R. Gardner	20	721	36.1			÷	-		_	
D. Brown	10	374	37.4							
TEAM	1	0	0.0		_	_	_	_	-	

Player	No.	Yds	Avg	TD	Lg
B. Breedlove	17	420	24.7	0	65
Q. McCracken	13	299	23.0	0	42
G. Gray	4	73	18.3	0	40
K. Gill	5	52	10.4	0	17
L. Gallman	4	42	10.5	0	24
K. DuBose	1	19	19.0	0	19
J. Ellis	1	11	11.0	0	1
PUNT RETURN	s				
Player	No.	Yds	Avg	TD	Lg
B. Breedlove	15	105	7.0	0	17
W. Jones	5	42	8.4	0	19
INTERCEPTION	ıs				
Player	No.	Yds	Avg	TD	Lo
W. Smith	3	80	26.7	1	55
D. Jackson	3	70	23.3	1	57
K. DuBose	3	21	7.0	0	14
Q. McCracken	2	14	7.0	0	15
M. Allen	2	10	5.0	0	10
B. Sherrod	2	3	1.5	0	3
S. Berdan	1	3	3.0	0	3
S. Beruan				0	

Player	FGM-A	Pct	1-19	20-29	30-394	0-49	50÷	Lg	Blk
R. Gardner	7-12	58.3	-	_	-	-	-	_	_

Player	G	Plays	Rush	Pass	Total	Avg/G
D. Brown	11	-	57	2,794	2,851	259.2
C. Brown	11	-	320	0	320	29.1
L. Gallman	10	-	276	0	276	27.6

ALL PURPOSE YARDAGE LEADERS											
Player	G	Rush	Rec	PR	KOR	IR	Total	Avg/G			
B. Breedlove	10	0	399	105	420	0	924	92.4			
W. Jones	10	-5	518	42	0	0	555	55.5			
L. Gallman	10	276	100	0	0	0	376	37.6			

TACKLE LEADERS							
Player	G	UA	Α	Tot	TFL/Yds	Sacks/Yds	PBU
D. Spells	11	73	51	124	1.0-4	0.0-0	3
M. Allen	11	61	55	116	2.0-5	0.0-0	2
D. Jackson	11	34	42	76	1.0-6	3.0-23	3
E. Sampson	10	36	24	60	0.0-0	0.0-0	5
B. Sherrod	10	35	18	53	7.0-14	0.0-0	2
S. Berdan	11	24	25	49	1.0-1	0.0-0	0
W. Smith	11	28	18	46	0.0-0	0.0-0	4
P. Anderson	11	22	17	39	2.0-8	1.0-2	0
K. DuBose	11	24	15	39	2.0-8	0.0-0	4
D. Wafle	11	27	12	39	2.0-22	5.0-20	2
G. Smith	11	22	16	38	1.0-2	1.0-6	0
D. Marks	8	22	15	37	2.0-14	6.0-30	3
K. Ligos	11	20	15	35	1.0-1	0.0-0	0
Q. McCracken	11	21	10	31	0.0-0	0.0-0	4
G. McConnell	11	21	7	28	0.0-0	0.0-0	0

CAUSED FUMBLES

FUMBLE RECOVERIES

W. Scoville 6, M. Allen 2, K. DuBose 2, D. Jackson 2, P. Anderson 1, D. Hawkins 1, K. Ligos 1, D. Marks 1, E. Sampson 1, D. Spells 1, D. Wafle 1

1992

Overall Record: 2-9 ACC: 0-8 (9th)

Head Coach: Barry Wilson

Assistant Coaches: Eddie Wilson (OC/OB), Dale Strahm (DC/LB), Fred Chatham (Asst HC/RC/TE), Scott Anderson (RB), Rod Broadway (DT), Marvin Brown (WR), Dan Hammerschmidt (DB), Ted Million (OL), Ted Roof (DE)

Starting Lineup: OFFENSE: OB Spence Fischer, RB Randy Cuthbert, WR Brad Breedlove, WR Stanley Dorsey, TE Dan Clark, FB Tijan Redmon LT Brandon Moore, LG Steve Alderfer, C Jeroenn Egge, RG P.J. Schunke,
RT Matt Williams; DEFENSE: DE Duane Marks, DT Scott Youmans, DT David Wafle, DE Travis Pearson, OLB Darrell Spells, ILB Scott Berdan, OLB Brad Sherrod, CB Keith DuBose, S Derrick Jackson, S Sean Thomas,
CB Jamal Evans; SPECIAL TEAMS: K Randy Gardner, P Tim Davis

Captains: Darrell Spells & Randy Cuthbert | Team MVPs: Randy Cuthbert & Scott Berdan

All-ACC: -

All-America: — | Academic All-America: —

Miscellaneous Awards: ACC Brian Piccolo Award (Randy Cuthbert)

S 5	Florida State	Α	L	21-48	60,751	FSU 1st ACC game; FSU QB Ward 17-33, 269 yards & 4 TDs; Total yards: Duke 324, FSU 494; Duke 16 rushing yards & 4 TOs
S 12	Vanderbilt	Α	L	37-42	40,031	VANDY RB Lewis GW 6-yard TD rush (3:51; 4th); VANDY DB Smith INT of Prince at VANDY 27 (2:43; 4th); Cuthbert 19-110 rushing & 2 TDs
S 19	Rice	Н	W	17-12	11,400	Cuthbert 29-149 rushing; 56-minute weather delay (12:44; 1st); Halftime: 0-0; Total offense: Duke 444, RICE 284; RICE 1-12 3rd down
S 26	Virginia	Н	L	28-55	24,400	UVA RB Kirby 28-207 rushing; Halftime: UVA, 41-7; Total offense: Duke 230, UVA 511; UVA 37:53 TOP; Jackson 18 tackles; Sherrod 16 tackles
0 10	East Carolina	Н	W	45-14	34,100	Cuthbert 23-126 rushing; Halftime: Duke, 28-0; Total offense: Duke 461, ECU 305; Duke defense 3.0 QB sacks & 4 INTs; Dorsey 5-83 receiving
0 17	Clemson	Α	L	6-21	78,000	CLEM QB Solomon 16-104 rushing & 1 TD; Total offense: Duke 288, CLEM 278; CLEM defense 10.0 QB sacks; TOs: Duke 4, CLEM 0
0 24	Maryland	Н	L	25-27	17,850	MD WR Badgett GW 51-yard TD pass from QB Kaleo (:00; 4th); Badgett 9-218 receiving; Cuthbert 27-101 rushing & 3 TDs; Berdan 10 tackles
0 31	Georgia Tech	Α	L	17-20	44,129	GT defense 6.0 QB sacks; Khayat tackled at GT 10 after 46-yard pass from Fischer (:00; 4th); Total offense: Duke 349, GT 216; Cuthbert 18-91 rush
N 7	Wake Forest	Н	L	14-28	33,600	WF QB West 23-37, 263 yards & 3 TDs; WF WR Dixon 7-150 receiving & 3 TDs; Total offense: Duke 299, WF 436; TOs: Duke 3, WF O
N 14	N.C. State	Α	L	27-45	46,350	NCS 24 points off 6 Duke TOs; Gallman 231 KOR yards (ACC single-game record); Cuthbert 22-83 rushing; Rushing yards: Duke 74, NCS 197
N 21	North Carolina	Н	L	28-31	28,680	UNC WR Brooks GW 20-yard TD pass from QB Thomas (2:06; 4th); UNC sack ends Duke final drive (:43; 4th); Prince 268 passing yards

	1st	2nd	3rd	4th	Total
Duke	63	66	59	77	265
Opponents	108	75	108	52	343
TEAM STATI	STICS		Duke	01	ponents
SCORING			265		343
Points Per	Game		24.1		31.2
FIRST DOWNS	5		217		217
Rushina			79		114
Passing			122		95
Penalty			16		8
RUSHING YA	ARDAGE		1,315		2,136
	ed rushing		1,692		2,448
Yards lost			377		312
Rushing A			412		503
Average P			3.2		4.2
Average P			119.5		194.2
TDs Rushir			16		22
PASSING YA	,		2,670		2,360
Comp-Att-			209-395-19	17	5-296-10
Average P			6.8		8.0
Average P			12.8		13.5
Average P			242.7		214.5
TDs Passin			15		17
TOTAL OFFE			3,985		4,496
Total Play			807		799
Average P			4.9		5.6
Average P			362.3		408.7
KICK RETURN			55-1,271		33-763
PUNT RETUR			31-352		35-398
INT RETURNS			9-157		18-258
KICK RETURN			23.1		23.1
PUNT RETUR			11.4		11.4
INT RETURN			17.4		14.3
FUMBLES-LOS			26-14		21-11
PENALTIES-Ya			59-516		80-621
Average P			46.9		56.5
PUNTS-Yards			58-2,269		59-2,150
Average P			39.1		36.4
Net punt a			32.3		30.5
KICKOFFS-Yar					-
Average P			_		
Net kick a			_		_
TIME OF POSS		me	28:43		31:17
3RD-DOWN C		iic .	61/167		61/161
3rd-Down			37%		38%
4TH-DOWN Co			3170		30 /0
4th-Down			_		_
SACKS BY-Yar			19-109		39-258
TOUCHDOWN:			35		46
FIELD GOALS			7-16		8-15
ON-SIDE KICK			1-10		0-13
RED-ZONE SC					
RED-ZONE TO					
PAT-ATTEMPT			(32-35) 91%		
. 7.1. 7.1. Emil 1.			(02 00) 7170		

RUSHING		***	Colo		Nat	A	TD			/c
Player R. Cuthbert	G 11	Att 227	Gain 1,066	Loss 35	Net 1,031	Avg 4.5	TD 6	Lg 53		rg/G 93.7
R. Baldwin	11	73	322	10	312	4.3	7	26		29.3
S. Dorsey	11	3	35	0	35	11.7	0	26		3.2
L. Gallman	11	8	42	10	32	4.0	0	19	_	2.9
J.D. Lewis	11	2	3	0	3	1.5	1	2	_	0.3
T. Cochran	11	1	0	1	-1	-1.0	0	-		-0.1
T. Decker	3	1	0	4	-4	-4.0	0	-		-1.3
R. Wright	11	1	0	4	-4	-4.0	0	-		-0.4
TEAM	11	1	0	14		-14.0	0	-		-1.3
S. Prince	11	26	64	81	-17	-0.7	1	11		-1.5
S. Fischer	9	69	160	218	-58	-0.8	1	20		-6.4
DACCINO										
PASSING		F46:	_		D.		- TD			/c
Player S. Fischer	G 9	Effi		C-A-I			s TD 5 8			<u>19/G</u>
S. Price	11	124.0		3-197-10 0-183-9				60 35	'	67.2 99.1
T. Decker	3	87.9		6-14-0			5 0	20	-	25.0
B. Breedlove	11	0.0		0-1-0			0 0	0		0.0
2. 2. 4. 4. 4. 4. 4. 4. 4. 4. 4. 4. 4. 4. 4.				0.0					_	0.0
RECEIVING										
Player	G	No.	Υ	ds	Avg	TD		.g	A۱	/g/G
R. Cuthbert	11	37	3	45	9.3	1	:	35		31.4
D. Clark	11	30	2	85	9.5	4	i	29		25.9
B. Breedlove	11	29		79	16.5	2		36		43.5
R. Wright	11	26		00	15.4	1		34		36.4
S. Dorsey	11	23		291	12.7	3		88		26.5
R. Baldwin	11	23		97	8.6	0		18		17.9
R. Farmer	11	16		97	12.3	0		0		17.9
B. Khayat	9	12		07 44	17.3	3		17 50	-	23.0
J. Jensen S. Spurrier	7	11 1		18	22.2 18.0	0		18		27.1
J.D. Lewis	11	1		7	7.0	0		7	_	0.6
D.D. LCHIS					1.0				_	0.0
SCORING										
Player	TD	FG	Kick	Rush	Rcv	Pas	s D	cp S	af	Pts
R. Gardner	0	7-16	32-32	0-0	0			0	0	53
R. Cuthbert	7	0-0	0-0	0-0	0	0-		0	0	42
R. Baldwin	7	0-0	0-0	0-0	0			0	0	42
D. Clark	4	0-0	0-0	0-0	0			0	0	24
J. Jensen	3	0-0	0-0	0-0	0			0	0	18
S. Dorsey	3	0-0	0-0	0-0	0			0	0	18
B. Breedlove	2 1	0-0	0-0	0-0	0	0- 0-		0	0	12
R. Farmer S. Fischer	1	0-0	0-0	0-0	0	0-		0	0	6
D. Jackson	1	0-0	0-0	0-0	0	0-		0	0	6
B. Khayat	1	0-0	0-0	0-0	0	0-		0	0	6
J.D. Lewis	1	0-0	0-0	0-0	0			0	0	6
D. Marks	1	0-0	0-0	0-0	0			0	0	6
S. Prince	1	0-0	0-0	0-0	0	0-	0	0	0	6
S. Thomas	1	0-0	0-0	0-0	0	0-		0	0	6
R. Wright	1	0-0	0-0	0-0	0	0-	0	0	0	6
S. Youmans	0	0-0	0-0	0-0	0	0-	0	0	1	2
PUNTING										
Player	No.	Yds	Avg		TB	FC.	i20	50	+	Blk
_	51	2,101	41.2		-	_			-	-
T. Davis			40.0							
T. Davis S. Prince	2	86	43.0					_	_	_
T. Davis			43.0 42.0 20.0	42		_				=

KICKOFF RET	IIDNC				
Player	No.	Yds	Av	n 1	'D Lg
B. Breedlove	15	438	29.		0 83
L. Gallman	14	433	30.		0 82
K. Dubose	9	168			0 51
J. Ellis	8	135	16.	9	0 33
G. Grav	4	31	7.	8	0 10
S. Thomas	2	29	14.	5	0 23
K. Gill	2	18	9.	0	0 9
D. Lowman	1	19	19.	0	0 19
PUNT RETURI					
Player	No.	Yds	Av		'D Lg
K. DuBose	27	301	11	••	0 37
D. Jackson	0	38		-	1 38
B. Breedlove	2	6			0 5
J. Ellis	1	5	5.		0 5
D. Lowman	1	2	2.	0	0 2
INTERCEPTIO	NS				
Player	No.	Yds	Av	g T	D Lg
S. Thomas	2	113	56.	5	1 84
T. Edwards	2	24	12.	0	0 24
S. Berdan	1	19	19.	0	0 19
D. Jackson	1	1	1.	0	0 1
D. Spells	1_	0	0.	0	0 -
K. DuBose	1	0	0.		0 -
J. Ellis	1	0	0.	0	0 -
FIFI D 0041 C					
FIELD GOALS	F014 4	D-4 4 40		20.40.40	FO. 1- D#-
Player	FGM-A		20-29 30	-39 40-49	<u>50+ Lg Blk</u>
R. Gardner	7-16	.438 -	_		
TOTAL OFFEN	SFIFAD	FRS			
Player	G	Rush	Pas	s Tot	al Avo/G
S. Fischer	9	-58	1.50		
S. Prince	11	-17	1.09		
R. Cuthbert	11	1.031		0 1,0	
341115411		.,551		- 1,0	. ,,,,,
ALL PURPOSE	YARDA	GE LEADERS	i		
Player	G	Rush R	ec PR	KOR IR	Total Avg/G

· iuyci		Itusii	ILCU	<u> </u>		***	10141	AT 9/ U			
R. Cuthbert	11	1,031	345	0	0	0	1,376	125.1			
B. Breedlove	11	0	479	0	438	0	917	83.4			
R. Baldwin	11	312	197	0	0	0	505	45.9			
TACKLE LEADERS											
Player	G	UA	A	Tot	TFL/Yds	Sa	cks/Yds	PBU			
D. Spells	11	71	48	119	6.0-40		3.0-33	0			
S. Berdan	10	57	51	108	2.5-7		1.0-4	- 1			
D. Jackson	11	25	54	79	3.0-13		1.0-2	2			
D. Wafle	11	40	31	71	17.0-57		4.0-25	1			
B. Sherrod	11	32	38	70	5.0-15		2.0-12	0			
S. Thomas	11	27	25	52	2.0-3		0.0-0				
D. Marks	9	24	25	49	5.5-34		2.5-14	5			
T. Pearson	11	24	24	48	6.0-28		2.5-18	2			
S. Youmans	7	25	21	46	3.0-6		1.0-2	1			
W. Scoville	11	20	19	39	1.0-6		1.0-6	0			
J. Ellis	11	23	14	37	2.0-4		0.0-0	6			
CAUSED FUMBI	.ES										

S. Berdan 2, K. DuBose 1, T. Edwards 1, D. Marks 1, T. Pearson 1, B. Sherrod 1, S. Thomas 1, D. Wafle 1, S. Wells 1

FUMBLE RECOVERIES

D. Marks 2, S. Thomas 2, S. Youmans 2, S. Berdan 1, D. Jackson 1, J. Kirkland 1, D. Spells 1

DUKE FOOTBALL 2023 MEDIA GUIDE

Overall Record: 3-8 ACC: 2-6 (T-7th)

Head Coach: Barry Wilson (resigned Nov. 1)

Assistant Coaches: Buddy Geis (OC/WR), Dale Strahm (DC/ILB), Fred Chatham (Asst. HC/RC/TE), Scott Anderson (RB), Rod Broadway (DT), Dan Hammerschmidt (DB), Ted Million (OL), Ted Roof (DE), Eddie Wilson (OB) Starting Lineup: OFFENSE: QB Spence Fischer, RB Robert Baldwin, RB David Lowman, WR Brad Breedlove, WR Stanley Dorsey, TE Dan Clark, LT Clarence Collins, LG Steve Alderfer, C Jeroen Egge, RG P.J. Schunke, RT Matt Williams; DEFENSE: DE Duane Marks, DT David Wafle, DT Scott Youmans, DE Travis Pearson, LB John Zuanich, LB Scott Berdan, LB Brad Sherrod, CB Zaid Abdul-Aleem, S Tee Edwards, S Ray Farmer, CB Sean Thomas; SPECIAL TEAMS: K Tom Cochran, P John Krueger

Captains: Steve Alderfer, Robert Baldwin, Brad Sherrod, Scott Youmans | Team MVP: Matt Williams

All-ACC: Brad Sherrod², Ray Farmer³, John Krueger³ All-America: - | Academic All-America: Travis Pearson¹ Miscellaneous Awards: ACC Brian Piccolo Award (Scott Youmans)

S 4	Florida State (-/1)	Н	L	7-45	26,800	FSU QB & eventual Heisman Trophy recipient Ward 22-31, 272 yards & 2 TDs; Total offense: Duke 147, FSU 628; Halftime: FSU, 29-0
S 11	Rutgers	Α	L	38-39	26,854	RUT K Benestad GW 38-yard FG (1:01; 4th); Cochran 43-yard FGA wide left (:04; 4th); Total offense: Duke 495, RUT 453; Fischer 333 pass yards
S 18	Army West Point	Н	W	42-21	21,300	Fischer 29-36, 357 yards & 3 TDs; Total offense: Duke 499, ARMY 301; Halftime: ARMY, 14-13; Breedlove 43-yard PR for TD; Sherrod 11 tackles
S 25	Virginia (-/21)	Α	L	0-35	37,700	UVA OB Willis 24-34, 246 yards & 3 TDs; Total offense: Duke 221, UVA 471; Duke 27 net rushing yards & 5 TOs; Sherrod 16 tackles
0 2	Tennessee (-/11)	Α	L	19-52	96,173	TENN RB Garner 10-129 rushing; TENN QB Shuler 4 TD passes; Gallman 100-yard KOR for TD; Total offense: Duke 338, TENN 464
0 9	Clemson	Н	L	10-13	18,600	CLEM DB McCleon INT of Fischer at CLEM 8 (:03; 4th); Total offense: Duke 378, CLEM 197; Youmans 2-yard FR for TD; Granville 12 tackles
0 16	Maryland	Α	L	18-26	31,487	MD QB Milanovich 29-36, 414 yards & 2 TDs; Total offense: Duke 366, MD 525; Cochran 4 FGs (43, 25, 38 & 39); Zuanich 11 tackles & 2.0 TFL
0 23	Wake Forest	Α	W	21-13	20,123	Fischer 24-39, 275 yards & 2 TDs; Halftime: WF, 13-7; TOs: Duke O, WF 3; WF 2 missed FGAs; Duke defense 4.0 QB sacks; Lowman 13-59 rushing
0 30	Georgia Tech	Н	L	14-47	30,470	GT OB Davis 14-19, 280 yards & 2 TDs; GT RB Levens 13-90 rushing; Halftime: GT, 21-0; Duke 5 TOs; Total offense: Duke 501, GT 593
N 6	N.C. State	Н	W	21-20	15,200	Fischer 2 TD passes; NCS failed PAT pass after WR Hinton 14-yard TD pass from QB Bender trailing 21-20 (2:19; 4th); Halftime: Duke, 21-0
N 30	North Carolina	Α	L	24-38	50,000	UNC RB Johnson 24-142 rushing & 3 total TDs (2 rush); Total offense: Duke 430, UNC 524; Fischer 384 passing yards; Dorsey 7-104 receiving

	1st	2nd	3rd	4th	Total
Duke	33	64	36	81	214
Opponents	84	132	68	65	349
TEAM STATIST	100		Duke	0	pponents
SCORING	163		214	U	349
Points Per G	2mo		19.5		31.7
FIRST DOWNS	aille		237		251
Rushing					122
Passing			151		122
Penalty			12		
RUSHING YAR	DACE		1,167		2,235
Yards gained Yards lost ru			1,407 240		2,490 255
Rushing Atte			343		487
Average Per			3.4		4.6
Average Per			106.1		203.2
TDs Rushing PASSING YARD					
	_		3,011	1	2,624
Comp-Att-Int			250-478-19		94-291-13
Average Per			6.3		9.0
Average Per			12.0		13.5
Average Per	Game		273.7		238.5
TDs Passing			14		4, 859
TOTAL OFFENS	DE		4,178 821		
Total Plays	Dian				778
Average Per			5.1		6.2
Average Per KICK RETURNS:			379.8 49-947		441.7 20-616
PUNT RETURNS:			17-150		29-616 30-442
INT RETURNS: #		3	13-86		18-73
KICK RETURN A			19.3		21.2
PUNT RETURN A			8.8		14.7
INT RETURN AVI		•	6.6		4.1
FUMBLES-LOST	LNAGL		17-9		17-11
PENALTIES-Yard	ıc		75-671		84-681
Average Per			61.0		61.9
PUNTS-Yards	Vallie		51-2,018		45-1,658
Average Per	Dunt		38.8		36.8
Net punt ave			30.3		33.5
KICKOFFS-Yards			30.3		
Average Per					
Net kick ave					
		2mo	30:05		29:55
TIME OF POSSES			69-171		71-145
3RD-DOWN Com 3rd-Down Pc		•	40%		49%
4TH-DOWN Conv			40%		4970
		1			
4th-Down Pc SACKS BY-Yards			24 1/7		21 1/1
TOUCHDOWNS S			24-167 27		21-161 48
	ICMPIS	1	9-17		7-12
FIELD GOALS-AT			_		_
FIELD GOALS-AT ON-SIDE KICKS)EC				
FIELD GOALS-AT ON-SIDE KICKS RED-ZONE SCOR		c			
FIELD GOALS-AT ON-SIDE KICKS		S			<u>-</u>

RUSHING	_					_			10
Player D. Lawman	<u>G</u> 11		Gain L 465	. oss 26	Net 439		TD 5	Lg A 43	vg/G
D. Lowman R. Baldwin	10	110 70	337	5	332	4.0	1	43 19	39.9
T. Redmon	11	58	245	5	240	4.1	1	17	21.8
T.C. White	10	26	106	10	96	3.7	0	25	9.6
J.D. Lewis	11	17	48	0	48	2.8	2	7	4.4
S. Fischer	11	48	167	150	17	0.4	0	25	1.5
J. Jensen	9	2	14	0	14	7.0	0	13	1.5
K. Gill	11	1	7	0	7	7.0	0	7	0.6
L. Gallman	11	1	4	0	4	4.0	0	4	0.4
S. Spurrier	11	1	0	0	0	0.0	0	0	0.0
D. Flemming	6	1	0	7	-7	-7.0	0		-1.2
J. Pickens	5	8	14	37	-23	-2.9	0	7	-4.6
PASSING									
Player	G	Effic	:	C-A-I	Pct	Yds	TD	Lg A	vg/G
S. Fischer	11	113.3		388-14	.549				235.7
J. Pickens	5	76.2		5-87-5	.402			36	82.6
J. Krueger	11	164.7		2-3-0	.667	35	0	22	3.2
RECEIVING									
Player	G	No.	Yd	s	Avg	TD	Lg	j A	vg/G
S. Dorsey	11	44	67		15.4	4	54		61.6
B. Breedlove	11	35	52		15.0	2	34		47.6
R. Baldwin	10	29	26		9.2	0	26		26.8
S. Spurrier	11	24	29		12.5	1	35		27.2
D. Lowman	11	21	12		5.8	0	15		11.0
J. Jensen	9 10	20	31		15.5	3	80		34.4
D. Clark T. Redmon	11	19 15	21 9		6.3	0	20		21.7 8.6
J. Farquhar	11	9	13		14.6	0	24		11.9
B. Khayat	11	9	7		8.4	3	15		6.9
J.D. Lewis	11	8		<u>"</u> 1	8.9	0	32		6.5
R. Wright	11	7	11		15.7	0	27		10.0
T.C. White	10	2	2	3	11.5	0	14	1	2.3
D. Flemming	6	2	2	2	11.0	0	13	3	3.7
L. Gallman	11	2	2	21	10.5	0	12		1.9
R. Farmer	10	1	2		22.0	0	27		2.2
J. Galaska	11	1			12.0	0	12		1.1
J. Nicholson	2	1		7	7.0	0	7		3.5
M. Williams	11	1		4	4.0	0		1	0.4
SCORING									
Player	TD	FG	Kick	Rush	Rcv	Pass			
T. Cochran	0	9-17	21-23		0		. (48
D. Lowman	<u>5</u> 4	0-0	0-0		1		. (30 26
S. Dorsey B. Breedlove	3	0-0	0-0		1				20
J. Jensen	3	0-0	0-0		0		. (18
	3	0-0	0-0		0				18
	2	0-0	0-0	_	0	_	. (12
			0-0	-	0	_			6
B. Khayat J.D. Lewis R. Baldwin	1	0-0					. () 0	6
J.D. Lewis		0-0	0-0	-	0	-		, ,	
J.D. Lewis R. Baldwin	1		0-0	=	0	_			6
J.D. Lewis R. Baldwin D. Clark L. Gallman T. Redmon	1 1 1	0-0 0-0	0-0 0-0	-	0	_	. (0 0	6
J.D. Lewis R. Baldwin D. Clark L. Gallman T. Redmon S. Spurrier	1 1 1 1	0-0 0-0 0-0	0-0 0-0		0 0		. (0 0	6
J.D. Lewis R. Baldwin D. Clark L. Gallman T. Redmon S. Spurrier S. Thomas	1 1 1 1 1	0-0 0-0 0-0 0-0	0-0 0-0 0-0	-	0 0 0	_	· (0 0 0 0 0 0	6 6
J.D. Lewis R. Baldwin D. Clark L. Gallman T. Redmon S. Spurrier S. Thomas	1 1 1 1	0-0 0-0 0-0	0-0 0-0	-	0 0	_	. (0 0 0 0 0 0	6
J.D. Lewis R. Baldwin D. Clark L. Gallman T. Redmon S. Spurrier S. Thomas S. Youmans	1 1 1 1 1 1	0-0 0-0 0-0 0-0 0-0 0-0	0-0 0-0 0-0 0-0 0-0	- - - -	0 0 0 0	- - - -	· (0 0 0 0 0 0 0 0 0 0 0	6 6 6
J.D. Lewis R. Baldwin D. Clark L. Gallman T. Redmon S. Spurrier S. Thomas S. Youmans	1 1 1 1 1 1	0-0 0-0 0-0 0-0 0-0 0-0 Vds	0-0 0-0 0-0 0-0 0-0	- - - -	0 0 0	_	· (0 0 0 0 0 0	6 6
J.D. Lewis R. Baldwin D. Clark L. Gallman T. Redmon S. Spurrier S. Thomas S. Youmans	1 1 1 1 1 1	0-0 0-0 0-0 0-0 0-0 0-0	0-0 0-0 0-0 0-0 0-0	- - - -	0 0 0 0	- - - -	· (0 0 0 0 0 0 0 0 0 0 0	6 6 6

KICKOFF RETI	IDNC								
Player	No.	v	'ds		١٧a	т	D		La
L. Gallman	29		74		3.2		1		100
B. Pollock	6		03		7.2		0		20
G. Gray	5		58		11.6		0		19
K. Gill	4		37		9.3		0		17
R. Wright	3		44	1	4.7		0		20
D. Lowman	1		24	2	4.0		0		24
B. Breedlove	1		7		7.0		0		7
PUNT RETURN	IS								
Player	No.	Υ	ds	-	Avg	T	D		Lg
B. Breedlove	16	1	20		7.5		1		44
S. Wells	1		30	3	0.0		0		30
INTERCEPTIO	NS								
Player	No.	Υ	ds	-	Avg	T	D		Lg
S. Thomas	4		44		11.0		0		18
R. Farmer	3		33		11.0		0		21
T. Edwards	3		0		0.0		0		0
Z. Abdul-Aleem	2		0		0.0		0		0
J. Zuanich	1		9		9.0		0		9
FIELD GOALS									
	FGM-A	Pct 1	-19 2	0-29	30-39 40	-49	50+	La	Blk
T. Cochran	9-17	.529	_	_	_	_	-	_	
									_
TOTAL OFFENS	SE LEAD G			Rush	Dana		Padal	A	- /c
Player S. Fischer	11	Plays		17	Pass 2563		Total 2580		g/G 14.5
D. Lowman	11			439	2363		439	_	9.9 39.9
J. Pickens	11			-23	413		390		19.9 15.5
J. FICKEIIS				-23	413		390	3	5.5
ALL PURPOSE	YARDA	GE LEADE	RS						
Player	G	Rush	Rec	PR	KOR	IR	Total	Av	g/G
L. Gallman	11	4	21	0	674	0	699	6	3.5
S. Dorsey	11	0	678		0	0	678	(61.6
B. Breedlove	11	0	524	120	7	0	651	5	9.2
TACKLE LEAD	FKZ								

TACKLE LEADERS							
Player	G	UA	Α	Tot	TFL/Yds	Sacks/Yds	PBU
B. Sherrod	11	71	42	113	9.0-22	3.0-9	1
J. Zuanich	11	42	40	82	4.0-11	1.0-8	0
R. Farmer	10	37	31	68	0.0-0	0.0-0	4
T. Edwards	11	34	32	66	0.0-0	0.0-0	1
D. Wafle	11	34	27	61	7.0-31	3.0-23	0
S. Thomas	11	39	18	57	1.0-4	0.0-0	6
B. Granville	7	27	27	54	1.0-2	0.0-0	1
J. Kirkland	11	37	12	49	13.0-55	7.0-45	0
T. Pearson	11	27	18	45	2.0-4	1.0-7	1
S. Youmans	9	25	17	42	8.0-39	4.0-28	1
C. Bagley	11	15	21	36	1.0-6	1.0-6	0
M. Stallmeyer	11	19	15	34	3.0-15	1.0-12	0
S. Berdan	4	11	23	34	1.0-1	0.0-0	0
D. Marks	10	17	16	33	1.5-12	2.5-20	1
B. Holsey	10	18	10	28	3.0-5	0.0-0	0
Z. Abdul-Aleem	11	15	13	28	1.0-2	0.0-0	0
I Ritz	9	14	10	24	0.0-0	0.0-0	0

S. Wells

T. Edwards 3, D. Marks 2, R. Farmer 1, J. Ritz 1, B. Sherrod 1

FUMBLE RECOVERIES

B. Sherrod 2, S. Youmans 2, O. Adwaters 1, S. Berdan 1, G. Gray 1, T. Redmon 1, C. Thomas 1, D. Wafle 1

0.0-0

0.0-0

<u> 199</u>

Overall Record: 8-4 ACC: 5-3 (T-4th)

Head Coach: Fred Goldsmith

Assistant Coaches: Craig Bohl (DC), Mike Heimerdinger (OC), Rod Broadway (IDL), Fred Chatham (TE/K/Recruit), Joe DeForest (OLB/ST), Jimmy Gonzales (DB), Ken Matous (WR), Jeff McInerney (DE), John Zernhelt (OL)
Starting Lineup: OFFENSE: OB Spence Fischer, AB Joe Opalenick, BB Robert Baldwin, TE John Farquhar, WR Corey Thomas, WR Jon Jensen, LT Jon Merrill, LG Damon Wallace, C Jereon Egge, RG Chad Melita,
RT Matt Williams; DEFENSE: DT Mike Stallmeyer, NG Bernard Holsey, DE James Kirkland, OLB David Hawkins, ILB Carlos Bagley, ILB Billy Granville, OLB John Zuanich, CB Jamal Ellis, SS Zaid Abdul-Aleem, FS Ray
Farmer, CB Brandon Pollock; SPECIAL TEAMS: K Tom Cochran, P John Krueger

Captains: Zaid Abdul-Aleem, Robert Baldwin & Matt Williams | Team MVP: Robert Baldwin

All-ACC: Robert Baldwin¹, Matt Williams¹, John Zuanich¹, Jeroen Egge², Billy Granville², Bill Khayat²

All-America: Matt Williams², Ray Farmer³, Robert Baldwin^{HM}, Bill Khayat^{HM} | Academic All-America: −

Miscellaneous Awards: ACC Offensive Player of the Year (Robert Baldwin), ACC Player of the Year (Robert Baldwin), National Coach of the Year (Fred Goldsmith), ACC Coach of the Year (Fred Goldsmith)

S 3	Maryland	Н	W	49-16	20,831	Baldwin 33-238 rushing & 4 TDs (Duke single-game yards record); Halftime: Duke, 28-3; Total offense: Duke 531, MD 278; Zuanich 13 tackles
S 10	East Carolina	Н	W	13-10	36,420	Cochran GW 28-yard FG (6:14; 4th); Granville PBU ends ECU final drive on 4th-&-1 at Duke 29 (:34; 4th); Granville 13 tackles & 1 INT
S 15	Army West Point	Н	W	43-7	24,342	Baldwin 19-83 rushing & 3 TDs; Geis 2 TD receptions; Total offense: Duke 366, ARMY 311; Halftime: Duke, 15-0; Granville 17 tackles
S 24	Georgia Tech	Α	W	27-12	40,107	Baldwin 41-162 rushing & 3 TDs; TOs: Duke 0, GT 6; Zuanich 5 tackles, 1.0 TFL, 2 INTs & 1 FR; Granville 4 tackles, 1 INT, 1 FR & 2 PBUs
01	Navy	Α	W	47-14	25,579	Fischer 23-27, 286 yards & 2 TDs (Duke single-game pass completion percentage record [.852]); Duke 517 total yards; Abdul-Aleem 13 tackles
0 15	Clemson (25/-)	Н	W	19-13	29,432	Farmer GW blocked punt recovery in EZ (3:37; 4th); Hawkins sack ends CLEM final drive on 4th-&-9 at Duke 31 (1:13; 4th); Zuanich 14 tackles
0 22	Wake Forest (20/-)	Α	W	51-26	21,445	Baldwin 26-157 rushing; Duke led 27-0 after 1st quarter; Duke defense 4.0 QB sacks; WF 6 TOs; Zuanich 7 tackles & 62-yard FR for TD
0 29	Florida State (16/9)	Α	L	20-59	73,899	FSU QB Kannell 23-41, 394 yards & 3 TDs; Halftime: FSU, 38-6; Total offense: Duke 225, FSU 620; Baldwin 22-96 rushing; Fisher 2 TD passes
N 5	Virginia (23/13)	Н	W	28-25	33,941	Farmer INT ends UVA final drive (:00; 4th); Fischer 3 total TDs (2 rush); Total offense: Duke 315, UVA 402; Duke defense 3.0 QB sacks & 3 INTs
N 12	N.C. State (19/-)	Α	L	23-24	53,900	NCS K Videtich GW PAT after WR Guffie 2-yard TD pass from QB Harvey (5:50; 4th); Cochran 51-yard FGA wide left (1:50; 4th)
N 19	North Carolina (24/21)	Н	L	40-41	40,103	UNC WR Barnes GW 71-yard TD pass from QB Thomas (2:01; 4th); Cochran 60-yard FGA short (:00; 4th); Fischer 33-57, 395 yards & 4 TDs
J 2	+Wisconsin (25/-)	N^1	L	20-34	61,384	WIS RB Fletcher 39-241 rushing; Fischer 28-46, 314 yards; Baldwin 2 rushing TDs; Khayat 11-109 receiving; Farmer 10 tackles; Duke 4 TOs

N¹ Tampa, Fla.

⁺ Hall of Fame Bowl

1	st	2nd	3rd	4th	Total
Duke 9	99	84	76	101	360
Opponents :	34	71	80	62	247
TEAM STATISTI	cs		Duke	0	pponents
SCORING			360		247
Points Per Gar	me		32.7		22.5
FIRST DOWNS			228		222
Rushing			92		94
Passing			123		108
Other			13		20
RUSHING YARD	AGE		1,636		1,410
Yards gained i			1,859		1,807
Yards lost rus			223		397
Rushing Atten			435		412
Average Per R			3.8		3.4
Average Per G			148.7		128.2
TDs Rushing	unic		21		13
PASSING YARD	AGF.		2,468		2,798
Comp-Att-Int			216-367-9	1	199-376-17
Average Per P	228		6.7		7.4
Average Per C			11.4		14.1
Average Per G			224.4		254.4
TDs Passing	unic		19		17
TOTAL OFFENSI	F		4,104		4,208
Total Plays			802		788
Average Per	Plav		5.1		5.3
Average Per			373.1		382.5
KICK RETURNS: ‡			36-685		56-1,304
PUNT RETURNS:			26-300		27-184
INT RETURNS: #-			17-200		9-18
KICK RETURN AV			19.0		23.3
PUNT RETURN AV			11.2		6.8
INT RETURN AVE			11.8		2.0
FUMBLES-LOST	INOL		13-4		31-12
PENALTIES-Yards			87-694		80-630
Average Per G			63.1		57.3
PUNTS-Yards	unic		62-2,587		65-2,345
Average Per P	unt		41.7		36.1
Net punt aver			38.8		31.5
KICKOFFS-Yards	ugc		- 30.0		
Average Per K	ick				
Net kick avera					
TIME OF POSSESS		ıma	31:18		28:42
3RD-DOWN Conve		iiiie	61/161		52/160
3rd-Down Pct			38%		33%
4TH-DOWN Conve			3070		33 70
4th-Down Pct	1310113				
SACKS BY-Yards			30-203		17-95
TOUCHDOWNS SC	UBED		30-203 46		32
FIELD GOALS-ATT			13-22		9-13
	EMIL12		13-22		9-13
ON-SIDE KICKS	c				
RED-ZONE SCORE					
RED-ZONE TOUCH PAT-ATTEMPTS	אשטעונ)	(41-46) 89%	/25	- 5-32) 78%

RUSHING	_		٠.							-
Player D. Daldwin	G	Att	Gain 1,236	Loss	Net		<u>TD</u>	Lg		vg/G
R. Baldwin	11	276 30			1,187	4.3 5.1	12	44		107.9
D. Lowman M. DeOrio	8	16	156 106	0	154 106	6.6	0	29 55		14.0
T.C. White	6	21	114	8	106	5.0	1_	36		17.7
S. Fischer	11	62	153	127	26	0.4	3	16		2.4
C. London	11	10	27	1	26	2.6	0	5		2.4
T. Redmon	11	2	21	2		10.5	0	17		1.9
L. Marshall	11	6	18		16	2.7	0	7		1.5
D. Green	3	3	16	1_	15	5.0	0	9		5.0
C. Thomas	11	1_	7	0	7_	7.0	1	7		0.6
R. Wright	11	2	5	0	5	2.5	0	3		0.5
J. Pickens	6	7	0	33	-33	-4.7	0	_		-5.5
PASSING										
Player	G	Effic	C	C-A-I	Pct	Yds	TD	Lg	Α۱	vg/G
S. Fischer	11	125.	1 20	4-346-8	.590	2,285	16	75	2	207.7
J. Pickens	6	168.8	3	11-18-1	.611	176	2	50		29.3
D. Green	3	488.8	3	1-1-0	1.000	7	' 1	7		2.3
J. Krueger	11	-	-	0-1-0	.000	(0	-		0.0
J. Jensen	11	-	-	0-1-0	.000	(0	-		0.0
RECEIVING										
Player	G	No.	١	/ds	Avg	TD		.q	Δ۱	vq/G
B. Khayat	11	49		62	11.5	2		35		51.1
J. Jensen	11	45		26	11.7	2		75	_	47.8
C. Thomas	11	37		558	15.1	8		14		50.7
R. Baldwin	11	36		258	7.2	1		27		23.5
J. Farguhar	11	22		96	13.5	2		27		29.6
J. Nicholson	5	6		64	10.7	0		 14	_	12.8
J. Opalenick	9	6		53	8.8	0		13	_	5.9
T. Redmon	11	4		42	10.5	1		13	_	3.8
D. Lowman	11	4		22	5.5	0		6	_	2.0
R. Wright	11	3		19	6.3	0		11	_	1.7
A. Geis	11	2		57	28.5	2		ii i0	_	5.2
M. DeOrio	8	2		11	5.5	1		9		1.4
COODING										
SCORING	TP		Wint	Dur 6	Davi	Danie		^	-6	D4.
Player	TD	FG	Kick	Rush	Rcv	Pass		_	af_	Pts
R. Baldwin	13	0-0	0-0	0-0	0	0-0		0	0	78
T. Cochran	0	13-22	37-40	0-0	0	0-0		0	0	76
C. Thomas	9	0-0	0-0	0-0	0	0-0		0	0	54
D. Lowman	4	0-0	0-0	0-0	0	0-0		0	0	24
S. Fischer	3	0-0	0-0	0-0	0	0-	ı	0	0	18

M. DeOrio	8	2		11	5.5	1	9		1.4
SCORING									
Player	TD	FG	Kick	Rush	Rcv	Pass	Dxp	Saf	Pts
R. Baldwin	13	0-0	0-0	0-0	0	0-0	0	0	78
T. Cochran	0	13-22	37-40	0-0	0	0-0	0	0	76
C. Thomas	9	0-0	0-0	0-0	0	0-0	0	0	54
D. Lowman	4	0-0	0-0	0-0	0	0-0	0	0	24
S. Fischer	3	0-0	0-0	0-0	0	0-1	0	0	18
J. Farquhar	2	0-0	0-0	0-0	0	0-0	0	0	12
A. Geis	2	0-0	0-0	0-0	0	0-0	0	0	12
J. Jensen	2	0-0	0-0	0-0	0	0-0	0	0	12
B. Khayat	2	0-0	0-0	0-0	0	0-0	0	0	12
T. Redmon	2	0-0	0-0	0-0	0	0-0	0	0	12
J. Zuanich	2	0-0	0-0	0-0	0	0-0	0	0	12
C. Bunch	1	0-0	0-0	0-0	0	0-0	0	0	6
M. DeOrio	1	0-0	0-0	0-0	0	0-0	0	0	6
R. Farmer	1	0-0	0-0	0-0	0	0-0	0	0	6
S. Wells	1	0-0	0-0	0-0	0	0-0	0	0	6
T.C. White	1	0-0	0-0	0-0	0	0-0	0	0	6
B. Boston	0	0-0	4-4	0-0	0	0-0	0	0	4
TEAM	0	0-0	0-1	0-0	0	0-0	0	2	4
PUNTING									
Plaver	No.	Yds	Ava	La	TB	FC	i20 !	50÷	Blk

157 52 3

J. Krueger S. Fischer TEAM

KICKOFF RET	URNS				
Player	No.	Yds	Avg	TD	Lg
A. Geis	13	232	17.8	0	29
T. Redmon	11	265	24.1	0	36
B. Pollock	8	155	19.4	0	29
C. London	2	18	9.0	0	14
D. Lowman	2	15	7.5	0	10
DUNT DETUD					
PUNT RETURI		Yds			
Player	No.		Avg	TD	Lg 20
A. Geis	20	188	9.4	0	29
S. Wells	1	48	48.0	0	48
C. Thomas R. Farmer	1	21 20	21.0	0	21 20
	1		20.0		
B. Luetgert		19	19.0	0	19
T. Redmon	1	3	3.0	0	3
R. Wright	1	1	1.0	0	1
INTERCEPTIO	NS				
Player	No.	Yds	Ava	TD	Lg
B. Pollock	3	55	18.3	0	44
Z. Abdul-Aleem	3	0	0.0	0	
S. Wells	2	52	26	1	27
J. Zuanich	2	35	17.5	0	35
B. Granville	2	19	9.5	0	12
R. Farmer	2	0	0.0	0	
T. Settles	1	28	28.0	0	28
L. McQueen	1	11	11.0	0	11
T. Edwards	1	0	0.0	0	
FIFI D 0041 C					
FIELD GOALS		D-1 10 00	20 20 40		1 - P#
- 10 1 11	FGM-A		30-39 40-4		Lg Blk
T. Cochran	13-22	.591 6-7	4-4 3	-8 0-3	44 –

TOTAL OFFENSE LEADERS											
Player	G	Plays	Rush	Pass	Total	Avg/G					
S. Fischer	11	-	26	2,285	2,311	210.1					
R Raldwin	11	_	1187	0	1 187	1079					

14.0

Plaver	G	Rush	Rec	PR	KOR	IR	Total	Ava/G
R. Baldwin	11	1,187	258	0	0	0	1,445	131.4
C. Thomas	11	7	558	21	0	0	586	53.3
A Coio	- 11		F7	100	222	_	477	42.4

Player G UA A Tot TFL/Yds Sacks/Y B. Granville 11 69 46 115 8.5-41 2.5- J. Zuanich 11 64 36 100 16.0-72 5.0- C. Bagley 11 58 36 94 2.0-10 1.1- R. Farmer 11 53 29 82 6.0-12 0.0	
J. Zuanich 11 64 36 100 16.0-72 5.0- C. Bagley 11 58 36 94 2.0-10 1.0- R. Farmer 11 53 29 82 6.0-12 0.0-	ds PBU
C. Bagley 11 58 36 94 2.0-10 1.0 R. Farmer 11 53 29 82 6.0-12 0.0	20 7
R. Farmer 11 53 29 82 6.0-12 0.0	49 0
	-9 3
D II 1: # 04 0E (0 440E4 (0	-0 3
D. Hawkins 11 34 35 69 14.0-74 6.0-	44 2
Z. Abdul-Aleem 11 36 31 67 4.0-5 0.0	-0 2
J. Kirkland 11 27 40 67 8.0-49 2.0	-12 2
B. Pollock 11 33 19 52 0.0-0 0.0	-0 1
J. Ellis 11 36 14 50 1.0-1 0.0	-0 10
B. Holsey 11 19 24 43 7.0-34 0.0	-0 2

CAUSED FUMBLES

D. Lowman

D. Hawkins 6, Z. Abdul-Aleem 2, C. Bagley 2, R. Farmer 2, B. Granville 2, J. Kirkland 2, O. Adwaters 1, A. Bullock 1, T. Edwards 1

FUMBLE RECOVERIES

J. Zuanich 4, Z. Abdul-Aleem 1, C. Bunch 1, T. Edwards 1, R. Farmer 1, B. Granville 1, J. Kirkland 1, T. Redmon 1, E. Scheidt 1

DUKE FOOTBALL 2023 MEDIA GUIDE

Overall Record: 3-8 ACC: 1-7 (8th)

Head Coach: Fred Goldsmith

Assistant Coaches: Jeff McInerney (DC/ILB), John Zernhelt (OC/OL), Larry Beckish (OB), Fred Chatham (TE/K/RC), Joe DeForest (OLB/ST), Jimmy Gonzales (DE), Cliff Lewis (IDL), Ken Matous (WR), Greg Williams (DB) Starting Lineup: OFFENSE: 0B Spence Fischer, AB Joe Opalenick, BB Lymarr Marshall, TE Bill Khayat, WR Corey Thomas, WR Marc Wilson, LT Jon Merrill, LG Patrick Mannelly, C Jereon Egge, RG Chad Melita, RT Phillip Chappell; DEFENSE: DT Mike Stallmeyer, NG Bernard Holsey, DE Orlando Adwaters, OLB James Kirkland, ILB Carlos Bagley, ILB Billy Granville, OLB John Zuanich, SS Tawambi Settles, FS Ray Farmer, CB Desi Thomas, CB Sidney Wells; SPECIAL TEAMS: K Tom Cochran, P John Krueger, LS Patrick Mannelly

Captains: Spence Fischer & Jon Merrill | Team MVP: Ray Farmer

All-ACC: Ray Farmer¹, Jeff Hodrick², Bill Khayat², Tom Cochran^{11M}, Jeroen Egge^{1M}, Spencer Fisher^{1M}, James Kirkland^{1M}, John Krueger^{1M}, John Merrill^{11M}, Corey Thomas^{1M}

All-America: - | Academic All-America: -

Miscellaneous Awards: -

S 2	+Florida State	N^1	L	26-70	51,200	FSU RB Dunn 9-124 rushing & 1 TD; Total offense: Duke 404, FSU 797; Fischer 20-39, 227 yards & 2 TDs; Farmer 2 blocked PATs
S 9	Rutgers	Н	W	24-14	25,400	Opalenick GW 13-yard TD pass from Fischer (4:08; 4th); Halftime: 14-14; Total offense: Duke 284, RUT 426; RUT 7 TOs; Pollock 2 INTs
S 16	Army West Point	Α	W	23-21	33,031	Cochran GW 28-yard FG (:04; 4th); Fischer 32-50, 362 yards & 2 TDs; Marshall 20-90 rushing; Farmer 21 tackles; ARMY 2 passing yards
S 23	Maryland	Α	L	28-41	41,013	MD RB Rodgers 13-103 rushing & 2 TDs; MD QB Cummings 299 passing yards; Total offense: Duke 341, MD 544; Marshall 31-115 rushing & 2 TDs
S 30	Navy	Н	L	9-30	29,400	NAVY QB McCoy 22-144 rushing & 1 TD; Rushing yards: Duke 17, NAVY 377; Fischer 241 passing yards; Granville 14 tackles; Farmer 10 tackles
0 7	Georgia Tech	Н	L	21-37	20,110	GT OB Davis 12-18, 206 passing + 12-130 rushing; GT RB Williams 35-185 & 2 TDs; Total offense: Duke 247, GT 518; Duke 1-8 3rd down
0 14	Virginia	Α	L	30-44	40,200	UVA QB Groh 20-41, 346 yards & 4 TDs; UVA 18 straight points to erase 24-13 halftime deficit; Fischer 360 passing yards & 3 TDs
0 21	N.C. State	Н	L	38-41	24,117	NCS RB Stephens 15-121 rushing & 1 TD; NCS DB Davis INT ends Duke final drive at NCS 5 (:26; 4th); NCS 11-14 3rd down
0 28	Wake Forest	Н	W	42-26	31,752	Marshall 22-70 rushing & 3 TDs; Halftime: Duke, 28-0; WF OB LaRue 55-78, 478 yards & 4 TDs (NCAA single-game record for completions)
N 11	Clemson	Α	L	17-34	63,000	CLEM RB Priester 32-263 rushing & 1 TD; CLEM 433 rush yards; Duke 3 TOs; Halftime: CLEM, 17-0; Hodrick 7-88 receiving; McQueen 11 tackles
N 18	North Carolina	Α	L	24-28	47,000	UNC WR Jones GW 4-yard TD pass from Thomas (9:32; 4th); UNC ends Duke final drive with INT (:22; 4th); Total offense: Duke 235, UNC 409

Orlando, Fla.

Texaco Star Classic

	1st	2nd	3rd	4th	Total
Duke	79	85	58	60	282
Opponents	71	132	103	80	386
TEAM STATIS	TICS		Duke	0 p	ponents
SCORING			282		386
Points Per (Game		25.6		35.1
FIRST DOWNS			209		263
Rushing			77		147
Passing			120		105
Penalty			12		11
RUSHING YAI	RDAGE		1,181		2,956
Yards gaine	d rushing		1,372		3,132
Yards lost r	ushing		191		176
Rushing Att	empts		341		543
Average Pe	r Rush		3.5		5.4
Average Pe	r Game		107.4		268.7
TDs Rushing	g		21		28
PASSING YAR	RDAGE		2,718		2,392
Comp-Att-Ir	nt		261-448-14	20	0-326-12
Average Pe	r Pass		6.1		7.3
Average Pe	r Catch		10.4		12.0
Average Pe	r Game		247.1		217.5
TDs Passing]		12		21
TOTAL OFFEN	ISE		3,899		5,348
Total Plays	3		789		869
Average Pe	er Play		4.9		6.2
Average Pe	er Game		354.5		486.2
KICK RETURNS	S: #-Yards		55-1,201		38-901
PUNT RETURN	S: #-Yards		32-183		32-262
INT RETURNS:	#-Yards		12-95		11-80
KICK RETURN	AVERAGE		21.8		23.7
PUNT RETURN	AVERAGE		8.7		8.2
INT RETURN A	VERAGE		7.9		7.3
FUMBLES-LOST	Г		15-11		23-15
PENALTIES-Yar	ds		65-549		66-530
Average Pe	r Game		49.9		48.2
PUNTS-Yards			65-2,685		50-1,720
Average Pe	r Punt		41.3		34.4
Net punt av	erage		37.3		30.7
KICKOFFS-Yard	ls		-		-
Average Pe	r Kick		-		_
Net kick av	erage		_		_
TIME OF POSSI	ESSION/Game		28:20		31:40
3RD-DOWN Co			52/155		38/901
3rd-Down P	ct		34%		36%
4TH-DOWN Cor			-		-
4th-Down P			_		-
SACKS BY-Yard			10-59		16-89
TOUCHDOWNS			34		51
FIELD GOALS-A			14-18		13-18
ON-SIDE KICKS			-		-
RED-ZONE SCO			_		_
RED-ZONE TOU			_		_
PAT-ATTEMPTS			(32-33) 97%	(35-	43) 81%
			,	,55	-, 5.,5

RUSHING										
Player	G	Att	Gain	Loss	Net	Avg	TD	Lg	Α.	/q/G
L. Marshall	11	188	741	33	708	3.8	13	32		64.4
C. London	11	62	310	19	291	4.7	5	51		26.5
S. Fischer	11	64	215	111	104	1.6	3	27		9.5
D. Rasheed	11	14	78	4	74	5.3	0	14		6.7
D. Green	3	4	13	9	4	1.0	0	13		1.3
M. DeOrio	11	3	8	5	3	1.0	0	7		0.3
T. Redmon	11	1	3	0	3	3.0	0	3		0.3
J. Hendrick	11	1	1	0	1	1.0	0	1		0.1
TEAM	11	1	0	1	-1	-1.0	0	_		-0.1
R. Owens	11	3	3	9	-6	-2.0	0	3		-0.5
PASSING										
Player	G	Effic		C-A-I			TD	Lg		/g/G
S. Fischer	11	112.3		-438-14		1 2,668		63	2	42.5
D. Green	3	78.4		4-8-0	.500			10		9.0
J. Hodrick	11	146.6	i	1-2-0	.500) 23	3 0	23		2.1
RECEIVING										
Player	G	No.		'ds	Avg	TD		.g		/g/G
M. Wilson	11	47		531	11.3	2		61		48.3
C. Thomas	11	45		05	11.2	6		14		45.9
J. Hodrick	11	34		96	11.6	0		14		36.0
R. Owens	11	24		39	10.0	0		3		21.7
L. Marshall	11	24		161	6.7	0		18		14.6
B. Khayat	5	23		92	6.7	1		18		38.4
J. Opalenick	8	22		40	10.9	2		28		30.0
G. Ford	11	11	1	35	12.3	0		28		12.3
C. London	11	11		70	6.4	0		12	_	6.4
D. Flemming	11	8		111	13.9	1		23		10.1
T. Redmon	11	7		65	9.3	0		17		5.9
M. DeOrio	11	2		38	19.0	0		29		3.5
S. Fischer	10	1			23.0	0		23		0.7
C. Tate A. Geis	7	1		7 5	7.0 5.0	0		7 5		0.7
SCORING										
Player	TD	FG	Kick	Rush	Rcv	Pass	i Do	cp S	af	Pts
L. Marshall	13	0-0	0-0	0-0	0	0-0)	0	0	78
T. Cochran	0		32-33	0-0	0	0-0		0	0	74
C. Thomas	6	0-0	0-0	0-0	0	0-0		0	0	36
C. London	5	0-0	0-0	0-0	0	0-0		0	0	30
S. Fischer	3	0-0	0-0	0-0	0	1-		0	0	18
M. Wilson	2	0-0	0-0	0-0	1	0-0		0	0	14
J. Opalenick	2	0-0	0-0	0-0	0	0-0		0	0	12
B. Khayat	<u>1</u> 1	0-0	0-0	0-0	0	0-0		0	0	6
A. Moyer	1	0-0	0-0	0-0	0	0-0		0	0	6
D. Flemming T. Settles	0	0-0	0-0	0-0	0	0-0		1	0	6 2
PUNTING										
Plaver	No.	Yds	Avo	ı La	ТВ	FC	i20	50	+	Blk
	62	2517	40.6						-	0
J. Krueger	h/									

1,065 99

19

23.7 19.8

6.3

KICKOFF RETURNS Player T. Redmon C. Tate

C. London

J. Hodrick M. DeOrio

PUNT RETUR	RNS										
Player	No.		Yds	ı	Avg	T	D	Lg			
R. Owens	12		115		9.6		0	29			
A. Geis	8		49		6.1		0	35			
D. Flemming	1		19	1	9.0		0	19			
INTERCEPTION	ONC										
Player	No.		Yds	,	١٧a	т	D	Lg			
B. Pollock	2		17		8.5		0	17			
T. Settles	2		7		3.5		0	7			
S. Wells	2		0		0		0	<u>-</u> -			
R. Farmer	2		-2		1.0		0				
A. Moyer	1		40		0.0		1	40			
C. Egbuniwe	1		20		0.0		0	20			
B. Granville	1		13		3.0		0	13			
							0	- 13			
<u>D. Thomas</u> 1 0 0.0 0											
FIELD GOALS											
Player	FGM-A	Pct	10-29	30-39	40-49	50+	La	Blk			
T. Cochran	14-18	.778	8-8	4-5	2-5	0-0	45	-			
i. cociii aii	14 10	.110	00	7 3		00					
TOTAL OFFE	NSF I FADE	RS									
Player	G	Pla	ve	Rush	Pass	1	otal	Avg/G			
S. Fischer	11		_	104	2.668		.772	252.0			
L. Marshall	11		-	708	0		708	64.4			
C. London	11		-	291	0		291	26.5			
0. 20.14011								20.0			
ALL PURPOS	E YARDAG	E LEA	DERS								
Player	G	Rush		: PR	KOR	IR	Total	Avg/G			
T. Redmon	11	3			1.065	0	1.133	103.0			
L. Marshall	11	708	16	1 0	0	0	869	79.0			
M. Wilson	11	0	53	1 0	0	0	531	48.3			
TACKLE LEA	DERS										
Player	G	UA	Α	Tot	TFL/Yd	s Sa	cks/Yds	PBU			
R. Farmer	11	72	39	111	4.0-		0.0-0				
C. Bagley	11	56	40	96	3.5-1	5	1.0-5				
C. Egbuniwe	11	55	29	84	0.0-	_	0.0-0				
T. Settles	11	48		76	5.0-1		0.0-0				
B. Granville	6	49	21	70	3.0-		0.0-0				
J. Kirkland	11	38		56	14.0-3		2.0-7				
S. Wells	11	37	16	53	3.0-		0.0-0				
J. Zuanich	10	28		53	1.0-	•	0.0-0				
M. Stallmeyer		32	19	51	3.0-		1.0-5				
L. McQueen	8	31		43	2.0-		0.0-0				
0. Adwaters	11	22		39	8.0-2		0.0-0				
D. Thomas	11	30		38	0.0-2		0.0-0				
B. Holsev	10	25	13	38	3.0-		1.0-3				
E. Coordon	10	45	10	30	3.0-	^	1.0-3	, 1			

11	56	40	96	3.5-15	1.0-5	2
11	55	29	84	0.0-0	0.0-0	3
11	48	28	76	5.0-10	0.0-0	2
6	49	21	70	3.0-6	0.0-0	0
11	38	17	56	14.0-31	2.0-7	0
11	37	16	53	3.0-7	0.0-0	8
10	28	25	53	1.0-5	0.0-0	1
11	32	19	51	3.0-7	1.0-5	1
8	31	12	43	2.0-5	0.0-0	1
11	22	17	39	8.0-20	0.0-0	0
11	30	8	38	0.5-1	0.0-0	6
10	25	13	38	3.0-9	1.0-3	1
11	15	19	34	3.0-10	0.0-0	0
11	17	10	27	4.0-23	2-18	1
11	16	6	22	1.0-3	0.0-0	1
7	7	13	20	0.0-0	0.0-0	0
11	11	8	19	0.0-0	0.0-0	0
11	8	8	16	0.0-0	0.0-0	0
11	11	5	16	0.0-0	0.0-0	0
11	9	5	14	0.0-0	0.0-0	0
10	10	3	13	0.0-0	0.0-0	1
11	7	5	12	1.0-3	1.0-3	0
	11 11 6 11 10 11 18 8 11 11 10 11 11 11 11 11 11 11 11	11 55 11 48 66 49 11 38 11 37 10 28 31 11 32 8 31 11 22 11 30 10 25 11 15 11 16 7 7 11 16 7 7 11 11 11 8 11 19	11 55 29 11 48 28 6 49 21 11 38 17 11 37 16 10 28 25 11 32 19 8 31 12 11 22 17 11 30 8 10 25 13 11 15 19 11 17 10 11 16 6 7 7 13 11 11 8 11 8 8 11 1 1 8 11 8 8 11 1 9 5 10 3	11 55 29 84 11 48 28 76 6 49 21 70 11 38 17 56 11 37 16 53 10 28 25 53 11 32 19 51 8 31 12 43 11 22 17 39 11 30 8 38 10 25 13 38 11 15 19 34 11 17 10 27 11 16 6 22 7 7 13 20 11 11 8 16 11 11 8 8 11 19 5 14 10 10 3 13	11 55 29 84 0.0-0 11 48 28 76 5.0-10 6 49 21 70 3.0-6 11 38 17 56 14.0-31 11 37 16 53 3.0-7 10 28 25 53 1.0-5 11 32 19 51 3.0-7 8 31 12 43 2.0-5 11 30 8 38 0.5-1 10 25 13 38 3.0-9 11 15 19 34 3.0-10 11 17 10 27 4.0-23 11 16 6 22 1.0-3 7 7 13 20 0.0-0 11 18 8 16 0.0-0 11 8 8 16 0.0-0 11 19 5 14	11 55 29 84 0.0-0 0.0-0 11 48 28 76 5.0-10 0.0-0 6 49 21 70 3.0-6 0.0-0 11 38 17 56 14.0-31 2.0-7 11 37 16 53 3.0-7 0.0-0 10 28 25 53 1.0-5 0.0-0 11 32 19 51 3.0-7 1.0-5 8 31 12 43 2.0-5 0.0-0 11 22 17 39 80-20 0.0-0 10 25 13 38 3.0-9 1.0-3 11 15 19 34 3.0-10 0.0-0 11 17 10 27 4.0-23 2-18 11 16 6 22 1.0-3 0.0-0 7 7 13 20 0.0-0 0.0-0

CAUSED FUMBLES

10

C. Bagley 4, B. Granville 2, J. Kirkland 2, C. Thomas 2, C. Bunch 1, L. McQueen 1, E. Scheidt 1, T. Settles 1, S. Wells 1

O. Adwaters 2, B. Granville 2, E. Scheidt 2, J. Zuanich 2, R. Farmer 1, J. Kirkland 1, J. Kovach 1, B. McCormack 1, M. Stallmeyer 1, J. Ritz 1, S. Wells 1

Overall Record: 0-11 ACC: 0-8 (9th)

Head Coach: Fred Goldsmith

Assistant Coaches: Larry Beckish (OC/OB), Bob Trott (DC/DB), Scott Brown (DL), Fred Chatham (TE/K/Recruit), Joe DeForest (OLB/ST), Joe DeLamielleure (OL), George Edwards (ILB), Clay Helton (RB), Ken Matous (WR) Starting Lineup: OFFENSE: OB Dave Green, AB Reco Owens, BB Lymarr Marshall, WR Corey Thomas, WR Dominique Flemming, TE Gerald Ford, LT Phillip Chappell, LG Lennie Friedman, C John Gordon, RG Chad Melita, RT Austin Smithwick; DEFENSE: DT Chris Combs, NG Eric Scanlan, DE Chris Ruzic, OLB Brian McCormack, ILB Chike Egbuniwe, ILB Billy Granville, OLB LeVance McQueen, SS Darius Clark, FS Tawambi Settles, CB Alonzo Moyer, CB Kenan Holley; SPECIAL TEAMS: K Sims Lenhardt, P John Kreuger, LS Patrick Mannelly

Captains: Gerald Ford, Billy Granville & John Krueger | Team MVP: Billy Granville

All-ACC: John Krueger²

All-America: - | Academic All-America: -

Miscellaneous Awards: -

S 7	Florida State (-/3)	A	L	7-44	70,161	FSU RB Dunn 14-70 & 1 TD; Halftime: FSU, 27-0; FSU DE Wilson 13 tackles, 3.0 TFL & 3 PBUs; Duke 91 total yards, 6 TOs & 4-18 3rd down
S 14	Northwestern	Н	L	13-38	29,321	NW RB D. Autry 23-157 rushing & 2 TDs; Halftime: NW, 18-10; NW 20 straight points to open 2nd half; Thomas 8-95 receiving; Duke 4 TOs
S 21	Army West Point	Α	L	17-35	36,049	ARMY QB McAda 7-8, 225 passing & 1 TD + 20-88 rushing & 2 TDs; Total offense: Duke 324, ARMY 529; Thomas 7-73 receiving
S 26	Georgia Tech	Α	L	22-48	44,145	GT OB Hamilton 15-19, 207 passing & 2 TDs; Halftime: GT, 38-0; GT 2 defensive TDs; Rader 13-26, 144 yards & 1 TD; Wilks 8-70 rushing
0 5	Navy	Α	L	27-64	31,365	NAVY RB Nelson 15-118 rushing; Halftime: 21-21; NAVY 43 straight points to open 2nd half; Total offense: Duke 379, NAVY 478; Duke 7 TOs
0 12	Clemson	Н	L	6-13	22,586	CLEM QB Greene 13-24, 231 yards & 1 TD; Total offense: Duke 300, CLEM 369; Rader 15-25, 165 yards; Settles 12 tackles & 1 INT; Lenhardt 2 FGs
0 26	Maryland	Н	L	19-22	18,751	MD RB Rodgers 31-176 rushing; Wilks 19-137 rushing & 2 TDs; Duke lost fumble ends final drive at MD 40 (3:17; 4th); Granville 12 tackles
N 2	Virginia (-/16)	Н	L	3-27	28,276	UVA RB Barber 24-125 rushing & 2 TDs; Halftime: UVA, 27-0; Duke 145 total yards & 3 TOs; Wilks 16-49 rushing; Clark 9 tackles & 2.0 TFL
N 9	N.C. State	Α	L	22-44	47,200	NCS RB Stephens 23-108 rushing & 1 TD; Total offense: Duke 375, NCS 415; TOs: Duke 3, NCS 1; NCS led 38-7 after 3 quarters; Settles 10 tackles
N 16	Wake Forest	Α	L	16-17	17,842	WF K Burkick GW PAT after WR Clark 13-yard TD pass from QB Kuklick (1:27; 4th); Lenhardt 49-yard FGA short (:35; 4th); Duke 449 yards
N 23	North Carolina	Н	L	10-27	30,264	UNC RB L. Johnson 30-167 rushing & 2 TDs; Green 18-33, 233 yards & 1 TD; Total offense: Duke 258, UNC 471; Duke 25 net rushing yards

	1st	2nd	3rd	4th	Total
Duke	17	67	27	51	162
Opponents	74	147	81	77	379
TEAM STATIS	TICS		Duke		Opponents
SCORING	1103		162		379
Points Per (Game		14.7		34.5
FIRST DOWNS	ounic		192		214
Rushing			79		116
Passing			94		88
Penalty			19		10
RUSHING YAI	RDAGE		1,144		2,280
Yards gaine			1,559		2,567
Yards lost r			415		287
Rushing Att			400		511
Average Pe			2.9		4.5
Average Pe			104.0		207.3
TDs Rushing			8		22
PASSING YAR			2,061		2,188
Comp-Att-Ir			186-349-12		148-262-5
Average Pe			5.9		8.4
Average Pe			11.1		14.8
Average Pe			187.4		198.9
TDs Passing			11		16
TOTAL OFFEN			3,205		4,468
Total Plays			749		686
Average Pe			4.3		6.5
Average Pe	er Game		291.4		406.2
KICK RETURNS	S: #-Yards		54-944		38-738
PUNT RETURN	S: #-Yards		19-110		33-526
INT RETURNS:	#-Yards		5-22		12-92
KICK RETURN	AVERAGE		17.5		19.4
PUNT RETURN	AVERAGE		5.8		15.9
INT RETURN A	VERAGE		4.4		7.7
FUMBLES-LOST	Г		29-20		18-10
PENALTIES-Yar	ds		50-423		89-731
Average Pe	r Game		38.5		66.5
PUNTS-Yards			63-2,767		51-1,959
Average Pe	r Punt		43.9		38.4
Net punt av	erage		-		
KICKOFFS-Yard	ls		-		
Average Pe	r Kick				
Net kick av					
TIME OF POSSI		е	29:08		30:52
3RD-DOWN Co			48/154		68/164
3rd-Down P			31%		42%
4TH-DOWN Cor	nversions		3/17		8/13
4th-Down P			18%		62%_
SACKS BY-Yard			24-119		37-165
TOUCHDOWNS			19		47
FIELD GOALS-A			9-15		19-25
ON-SIDE KICKS					
RED-ZONE SCO					
RED-ZONE TOU			_		
PAT-ATTEMPTS			(15-18) 83%	(3	88-43) 88%

RUSHING										
Player	G	Att	Gain	Loss	Net	Ava	TD	Lo		vq/G
L. Wilks	11	116	588	34	554	4.8	2	56		50.4
L. Marshall	11	115	428	38	390	3.4	3	18		35.5
D. Rasheed	10	31	166	4	162	5.2	1	26	_	16.2
C. London	11	12	39	2	37	3.1	0	15		3.4
C. Thomas	11	2	38	6	32	16.0	0	38		2.9
R. Owens	11	9	17	5	12	1.3	0	- 6		1.1
D. Green	8	48	120	112	8	0.2	1	17		1.0
M. DeOrio	10	1	4	0	4	4.0	0			0.4
J. Hodrick	11	1	4	0	4	4.0	0			0.4
M. Rader	7	51	136	142	-6	-0.1	1	15		-0.9
J. Krueger	11	1	0	11	-11	-11.0	0	-		-1.0
TEAM	11	1	0	13	-13	-13.0	0	-		-1.2
K. Thompson	5	12	19	48	-29	-2.4	0	7	7	-5.8
PASSING										
Player	G	Effic		C-A-I	Pc	t Yd	s TD	L	g A	vg/G
D. Green	8	106.5		88-165-3	.53	3 95	B 4	4	3	119.8
M. Rader	7	110.3		35-150-6	.56	7 90	5 5	6	7 1	29.3
K. Thompson	5	82.4		12-32-3	.37	5 16	4 2	3	7	32.8
J. Krueger	11	385.6		1-1-0	1.000	0 3	4 0	3	4	3.1
J. Hodrick	11	0.0		0-1-0	.00	0 (0 0		0	0.0
RECEIVING										
Player	G	No.		Yds	Avg	TD		Lg	A	vg/G
C. Thomas	11	38		527	13.9	4		67		47.9
J. Hodrick	11	34		350	10.3	1		38		31.8
R. Owens	11	23		194	8.4	2		22		17.6
M. Wilson	11	17		217	12.8	1		38		19.7
G. Ford	11	14		116	8.3	0		16		10.5
L. Marshall	11	13		118	9.1	0		26		10.7
L. Wilks	11	12		67	5.6	0		16		6.1
J. Opalenick	11	10		105	10.5	0		23		9.5
D. Flemming	11	9		143	15.9	1		45		13.0
S. Montgomery	11	9		134	14.9	1		37		12.2
R. Flowers	11	5		51	10.2	1		15		4.6
K. Holley	11	1			34.0	0		34		3.1
M. DeOrio	10	1		5	5.0	0		5		0.5
SCORING										
Player	TD	FG	Kick	Rush	Rcv	Pas		хр	Saf	Pts
S. Lenhardt	0	9-15	15-18	0-0	0			0	0	42
C. Thomas	4	0	0	0-0	0		_	0	0	24
L. Marshall	3	0	0	1-1	0			0	0	20
L. Wilks	2	0	0	0-0	0			0	0	12
R. Owens	2	0	0	0-0	0			0	0	12
D. Rasheed	1	0	0	0-0	0			0	0	6
S. Montgomery	1	0	0	0-0	0		_	0	0	6
R. Flowers	<u></u>	0	0	0-0	0			0	0	6
M. Rader	1	0	0	0-0	0			0	0	6
D. Flemmina	1	0	0	0-0	0		_	0	0	6
M. Wilson	1	0	0	0-0	0		_	0	0	6
D. Green	1	0	0	0-0	0			0	0	6
J. Hodrick	<u></u>	0	0	0-0	0			0	0	6
L. Grant								1	0	2
	Λ	Ω	Λ	n-n	Ω	n-1				
TEAM	0	0	0	0-0	0			0	1	2

PUNTING

J. Krueger

Plaver

Yds

Ava 58 2619 45.2 67 TB FC i20 50+

Player	No.	Yds	Avg	TD	Lg
R. Flowers	27	512	19.0	0	40
C. Tate	13	271	20.9	0	37
D. Flemming	6	68	11.3	0	24
S. Montgomery	3	46	15.3	0	24
A. Geis	3	34	11.3	0	25
C. Egbuniwe	1	7	7.0	0	7
D. Rasheed	1	6	6.0	0	6
PUNT RETURN	S				
Player	No.	Yds	Avg	TD	Lg
A. Geis	15	95	6.3	0	15
R. Owens	1	10	10.0	0	10
C. Thomas	1	2	2.0	0	2
TEAM	2	3	1.5	0	17
INTERCEPTION	-				
Player	No.	Yds	Avg	TD	Lg
T. Settles	1	14	14.0	0	14
D. Clark	1_	8	8.0	0	8
C. Egbuniwe	1	0	0.0	0	-
L. Grant	1	0	0.0	0	-
K. Lewis	1	0	0.0	0	-

riayei	I OM-A	ru	10-22	30-37	40-47	JUT	Ly	DIN
S. Lenhardt	9-15	.600	4-4	4-7	1-4	0-0	47	-
TOTAL OFFE	NSE LEAD	ERS						
Player	G	Play	s	Rush	Pass	Tot	tal	Avg/G
D. Green	8	21	3	8	958	9	66	120.8
M D 1								

Player	G	Plays	Rush	Pass	Total	Avg/G
D. Green	8	213	8	958	966	120.8
M. Rader	7	201	-6	905	899	128.4
L. Wilks	11	-	554	0	554	50.4

ALL PURPOSE YARDAGE LEADERS											
Player	G	Rush	Rec	PR	KOR	IR	Total	Avg/G			
L. Wilks	11	554	67	0	0	0	621	56.5			
R. Flowers	11	0	51	0	512	0	563	51.2			
L. Marshall	11	390	118	0	0	0	508	46.2			

TACKLE LEADERS							
Player	G	UA	Α	Tot	TFL/Yds	Sacks/Yds	PBU
B. Granville	11	61	73	134	3.5-23	0.5-11	1
T. Settles	11	84	22	106	3.0-13	0.0-0	5
C. Egbuniwe	11	52	51	103	2.0-2	0.0-0	2
D. Clark	11	46	27	73	10.0-32	2.0-15	5
B. McCormack	11	42	23	65	8.5-34	3.5-22	1
K. Lewis	11	29	29	58	5.0-32	2.0-25	0
C. Ruzic	11	28	21	49	3.0-16	1.0-8	0
C. Combs	11	26	27	53	11.0-60	8.0-50	1
E. Scanlan	11	28	23	51	8.0-19	2.0-13	2
A. Moyer	11	23	9	41	1.0-1	0.0-0	0
L. Grant	10	18	10	28	1.0-2	0.0-0	5
L. McQueen	6	15	13	28	0.0-0	0.0-0	0
K. Holley	10	15	12	27	0.0-0	0.0-0	2
R. Stallmeyer	11	14	11	25	0.0-0	0.0-0	1
E. Jones	11	10	11	21	0.0-0	0.0-0	0

CAUSED FUMBLES

B. Granville 3, T. Settles 3, D. Clark 1, R. Jenkins 1, B. McCormack 1, A. Moyer 1, R. Stallmeyer 1

FUMBLE RECOVERIES

D. Clark 2, J. Bachstein 1, L. Burdine 1, C. Egbuniwe 1, B. McCormack 1, C. Ruzic 1, T. Settles 1, M. Steinbaugh 1

DUKE FOOTBALL 2023 MEDIA GUIDE

Overall Record: 2-9 ACC: 0-8 (9th)

Head Coach: Fred Goldsmith

Assistant Coaches: Larry Beckish (OC/OB), Bob Trott (DC/DB), Scott Brown (DL), Fred Chatham (RB/RC), Joe D'Alessandris (OL), Joe DeForest (OLB/ST), Joe DeLamielleure (TE), Ken Matous (WR), Brad Sherrod (ILB)
Starting Lineup: OFFENSE: QB Bobby Campbell, WR Scottie Montgomery, WR Corey Thomas, RB Letavious Wilks, FB Dawud Rasheed, TE Jeff Hodrick, LT Patrick Mannelly, LG Lennie Friedman, C John Gordon, RG Chad Melita, RT Austin Smithwick; DEFENSE: DT Chris Combs, NG Eric Scanlan, DT Chris Ruzic, OLB Kendral Knight, ILB Chike Egbuniwe, ILB Ryan Stallmeyer, OLB Kevin Lewis, SS Darius Clark, FS Eric Jones, CB Lamar Grant, CB Tawambi Settles; SPECIAL TEAMS: K Sims Lenhardt, P Brian Morton, LS Patrick Mannelly

Captains: Jeff Hodrick & Chike Egbuniwe | Team MVP: Chike Egbuniwe All-ACC: Sims Lenhardt¹, Chris Melia², Chris Combs², Scottie Montgomery²

All-America: - | Academic All-America: -

Miscellaneous Awards: -

S 6	N.C. State	Н	L	14-45	33,214	NCS OB Barnette 15-19, 224 yards & 1 TD; NCS 28 1st downs & 531 total yards; Campbell 13-26, 189 yards in 1st career start at OB
S13	Northwestern	Α	L	20-24	36,225	NW RB A. Autry GW 1-yard TD rush (4:00; 4th); Duke TO on downs ends final drive (:00; 4th); Autry 23-117 rushing & 2 TDs; Halftime: Duke, 13-3
S 20	Army West Point	Н	W	20-17	21,748	Lenhardt GW 27-yard FG (:51; 4th); Duke snaps 15-game losing streak; Romine 12-20, 159 yards & 1 TD in 1st career start at OB
S 27	Navy	Н	W	26-17	17,370	Wilks 15-68 rushing; Lenhardt 4 FGs; Romine 11-19, 151 yards & 2 TDs; Total offense: Duke 365, NAVY 316; NAVY 1-9 3rd down
0 4	Maryland	Α	L	10-16	23,206	MD QB Cummings 17-23, 242 yards & 1 TD; MD K Kopka 3 FGs; Total offense: Duke 248, MD 309; Stallmeyer 17 tackles & 1.0 QB sack
0 11	Florida State (-/4)	Н	L	27-51	21,557	FSU QB Busby 15-32, 250 yards & 1 TD + 2 rushing TDs; FSU WR Warrick 5-134 receiving; Montgomery 6-94 receiving; Duke 3 TOs
0 18	Virginia	Α	L	10-13	36,600	UVA K Roberts GW 29-yard FG (2:31; 4th); Duke TO on downs ends final drive at UVA 42 (1:15; 4th); TOs: Duke 2, UVA 5; Duke 190 total yards
0 25	Wake Forest	Н	L	24-38	28,276	WF RB Gary GW 6-yard TD rush (6:33; 4th); Total offense: Duke 145, WF 423; Campbell 15-35, 196 yards & 2 TDs; Montgomery 6-94 receiving
N 8	Clemson	Α	L o	т 20-29	61,500	OT: CLEM K Richardson 36-yard FG & CLEM LB Abdullah 63-yard INT for TD; Lenhardt 46-yard FGA wide right with score 20-20 (2:23; 4th)
N 15	Georgia Tech	Н	L	38-41	22,638	GT OB Hamilton 22-30, 294 yards & 2 TDs; Thomas 16-276 receiving & 4 TDs (ties Duke game record for TD rec.; all 4 TDs from Green in 4th qtr.)
N 22	North Carolina (-/8)	Α	L	14-50	53,500	UNC QB Keldorf 19-32, 256 yards & 4 TDs; UNC RB Linton 36-199 rushing; Halftime: 14-14; Total offense: Duke 188, UNC 527

	1st	2nd	3rd	4th	OT.	Total
Duke	54	68	31	70	0	223
Opponents	62	119	78	9	9	341
TEAM STATIS	STICS			Duke	Орр	onents
SCORING				223		341
Points Per	Game			20.3		31.0
FIRST DOWNS				173		213
Rushing				76		110
Passing				85		96
Penalty				12		7
RUSHING YA	RDAGE			1,387		2,088
Yards gain	ed rushi	na		1,660		2,334
Yards lost		,		273		246
Rushing At				404		492
Average Pe				3.4		4.2
Average Pe				126.1		189.8
TDs Rushin				10		23
PASSING YA				1,992		2,414
Comp-Att-I			164	-332-19	164	-275-10
Average Pe				6.0		8.8
Average Pe				12.1		14.7
Average Pe				181.1		219.5
TDs Passin				13		15
TOTAL OFFE				3,379		4,502
Total Play				733		772
Average P				4.6		5.8
Average P		•		307.2		409.3
KICK RETURN				48-969		40-859
PUNT RETURN				22-191		31-256
INT RETURNS				10-124		19-213
KICK RETURN				20.2		21.5
PUNT RETURN				8.7		8.3
INT RETURN A				12.4		11.2
FUMBLES-LOS				17-9		20-11
PENALTIES-Ya				59-487		88-686
Average Pe				44.3		62.4
PUNTS-Yards			6.	3-2,528	-	49-1,871
Average Pe	er Punt			40.1		38.2
Net punt a				-		_
KICKOFFS-Yar	ds			-		_
Average Pe				-		_
Net kick av				-		_
TIME OF POSS		Game		29:38		30:19
3RD-DOWN Co				60/166		66/160
3rd-Down				36%		41%
4TH-DOWN Co	nversio	15		8/18		7/9
4th-Down				44%		78%
SACKS BY-Yar				21-148		23-73
TOUCHDOWNS)		25		42
FIELD GOALS-				16-20		17-26
ON-SIDE KICK				_		
RED-ZONE SC				_		_
RED-ZONE TO		NS		_		_
PAT-ATTEMPTS			(23-23) 100%	(36-4	0) 90%

RUSHING	_								
Player	<u>G</u> 11	70	Gain	Loss	Net		TD_	Lg	Avg/G
L. Marshall D. Rasheed	11	78	364 332	5 1	359 321	5.1 4.1	2	58 25	32.6 29.2
L. Wilks	11	79	329	24	305	3.9	1	16	27.7
D. Epperson	10	51	228	11	217	4.3	0	23	21.7
B. Campbell	9	53	205	123	82	1.5	4	29	9.1
S. Romine	6	39	129	58	71	1.8	0	35	11.8
D. Green	4	12	31	13	18	1.5	0	8	4.5
S. Montgomery	11	3	16	9	7	2.3	0	8	0.6
C. Thomas	11	1	5	0	5	5.0	0	5	0.5
M. DeOrio	11	2	4	0	4	2.0	0	3	0.4
B. Morton	11	1	4	0	4	4.0	0	4	0.4
J. Hodrick	11	1	1	0	1	0.1	0	1	0.1
K. Thompson	2	11	22	22	0	0.0	0	9	0.0
TEAM	11	3	0	7	-7	-2.3	0	0	-0.2
DACCINO									
PASSING Player	G	Effic		C-A-I	Pct	Vdo	TD	Lg	Avg/G
B. Campbell	9	84.8		5-176-10				48	102.8
D. Green	4	127.3		39-73-5				50	131.3
S. Romine	- 6	114.1		34-65-3				52	72.0
K. Thompson	2	95.5		5-17-1				61	39.5
B. Morton	11	360.4		1-1-0				31	2.8
RECEIVING									
Player	G	No.		/ds	Avg	TD	Lo		Avg/G
S. Montgomery	11	51		33	12.4	4	6		57.5
C. Thomas	11	45		707	15.7	7	50		64.3
D. Epperson	10	22		211	9.6	0	48		21.1
L. Wilks	11	16 10		101	6.3 14.2	0	2		9.2
J. Hodrick T. Dupree	11	5		142 68	13.6	1	37		12.9
B. Erdeljac	11	4		23	5.8	0	14		2.1
L. Marshall	11	4		9	2.3	0			0.8
R. Flowers	2	3		62	20.7	1	27		31.0
R. Owens	1	2		17	8.5	0		-	17.0
M. DeOrio	11	1		15	15.0	0	15		1.4
D. Rasheed	11	1		4	4.0	0	4	4	4.0
SCORING				_					
Player	TD_	FG 16 20	Kick		Rcv	Pass			
S. Lenhardt	7	16-20 0	22-22 0	0-0	0	0-0			0 70 0 42
C. Thomas S. Montgomery	4	0	0	0-0	1	0-0			0 42
B. Campbell	4	0	0	0-0	0	1-1			0 24
L. Marshall	3	0	0	0-0	0	0-0			0 18
D. Rasheed	2	0	0	0-0	0	0-0			0 12
D. Clark	1	0	0	0-0	0	0-0			0 6
T. Dupree	1	0	0	0-0	0	0-0	()	0 6
R. Flowers	1	0	0	0-0	0	0-0	()	0 6
B. Krenzel	1	0	0	0-0	0	0-0)	0 6
L. Wilks	1	0	0	0-0	0	0-0			0 6
M. Mapes	0	0-0	1-1	0-0	0	0-0	()	0 1
PUNTING		V.1					100		DI
Player P. Morton	No.	7 4 4 E	Avo		TB	FC	i20	50+	
B. Morton B. Campbell	59 2	2,445 66	41.4 33.0						· 1
o. Gailloucii	~	00	ا.دد	ال ر					
S. Lenhardt	1	17	17.0) 17	_	_	_	_	. 0

KICKOFF RET	IDNC								
Player	No.	,	/ds	Avo		1	ΓD	Lg	
S. Montgomey	26		596	22.9			0	53	
D. Epperson	14	- 7	253	18.	1	0			
B. Erdeljac	4		56	14.0)		0	19	
A. Geis	2		35	17.5	5		0	21	
M. DeOrio	2		29	14.5	j .		0	15	
PUNT RETURN	IS								
Player	No.	1	/ds	Ave	ı	1	ΓD	Lg	
B. Erdeljac	10		95	9.5	5		0	57	
A. Geis	8		57	7.	1		0	14	
D. Epperson	3		25	8.3	3		0	9	
D. Pierce	1		12	12.0)		0	12	
B. Krenzel	0		2				1	2	
INTERCEPTION Player	NS No.	,	/ds	Avo		,	ГD	Lg	
E. Jones	- NO. 4		64	16.0			0	<u>Ly</u> 38	
E. Scanlan	2		27	13.5			0	18	
L. Grant	1		15	15.0			0	15	
R. Stallmeyer	1		11	11.0			0	11	
C. Egbuniwe	1		7	7.0			0	7	
T. Settles	1		0	0.0			0	0	
i. Setties				0.0	<u> </u>				
FIELD GOALS									
	FGM-A	Pct		30-39			50+	Lg	
S. Lenhardt	16-20	80.0	5-6	3-3	7	-8	1-3	50	
TOTAL OFFEN	SE LEAD	ERS							
Player	G	Plays	R	ush	Pass		Total	Avg/G	
B. Campbell	9	229		82	925		1,007	111.9	
D. Green	4	85		18	525		543	135.8	
S. Romine	6	-		71	432		503	83.8	
ALL PURPOSE Plaver	YARDA(SE LEAD! Rush	ERS Rec	PR	KOR	IR	Total	Avg/G	
	11		633		596		1.236	112.4	
S. Montgomery C. Thomas	11	7	707	0	596	0	712	64.7	
D. Ennorcon	10	217	211	25	252	0	706	70.6	

TACKLE LEADERS							
Player	G	UA	Α	Tot	TFL/Yds	Sacks/Yds	PBU
C. Egbuniwe	11	82	50	132	9.5-46	4.5-40	0
R. Stallmeyer	11	75	53	128	8.0-25	3.0-12	0
K. Lewis	11	46	37	83	5.0-26	3.0-23	0
C. Combs	11	56	18	74	17.0-50	6.0-28	3
T. Settles	11	56	14	70	2.0-3	0.0-0	11
E. Jones	11	43	21	64	1.0-1	0.0-0	3
D. Clark	10	39	23	62	3.0-11	2.0-10	1
L. Grant	11	35	9	44	1.0-5	0.0-0	5
B. Krenzel	11	26	16	42	1.0-4	0.0-0	0
M. Steinbaugh	11	13	14	27	1.0-8	1.0-8	0
C. Ruzic	10	16	11	27	3.5-17	1.5-15	0
G. Shepherd	11	9	15	24	0.0-0	0.0-0	0
E. Scanlan	11	11	10	21	3.0-9	1.0-5	0
A. Moyer	9	9	8	17	2.0-3	0.0-0	1
N. Krill	5	10	6	16	2.0-7	1.0-3	0

707 217

CAUSED FUMBLES

D. Epperson

K. Lewis 3.5, D. Clark 1.5, C. Combs 1, C. Egbuniwe 1, L. Grant 1, B. Krenzel 1, L. Roush 1, C. Ruzic 1, E. Scanlan 1, R. Stallmeyer 1

FUMBLE RECOVERIES

D. Clark 1, C. Combs 1, C. Egbuniwe 1, L. Grant 1, E. Jones 1, B. Krenzel 1, S. Lenhardt 1, K. Lewis 1, A. Moyer 1, T. Settles 1, R. Stallmeyer 1

Overall Record: 4-7 ACC: 2-6 (t6th)

Head Coach: Fred Goldsmith

Assistant Coaches: Les Koenning (OC/OB), Bob Trott (DC/DB), Scott Brown (DL), Fred Chatham (RB/RC), Joe D'Alessandris (OL), Joe DeForest (OLB/ST), Joe DeLamielleure (TE), Ken Matous (WR), Brad Sherrod (ILB) Starting Lineup: OFFENSE: OB Spencer Romine, TB B.J. Hill, TE Terrence Dupree, WR Richmond Flowers, WR Scottie Montgomery, FB Dawud Rasheed, LT Wes White, LG Lennie Friedman, C Troy Andrew, RG Shawn Lynch, RT Austin Smithwick; DEFENSE: DT Chris Combs, NG Eric Scanlan, DT Gannon Shepherd, OLB Brian McCormack, ILB Ryan Stallmeyer, ILB Todd DeLamielleure, OLB Kevin Lewis, SS Darius Clark, FS Eric Jones, CB Lamar Grant, CB Alonzo Moyer; SPECIAL TEAMS: K Sims Lenhardt, P Brian Morton, LS Dan Umbel

Captains: Lennie Friedman, Dawud Rasheed & Eric Scanlan | Team MVP: Scottie Montgomery

All-ACC: Chris Combs¹, Sims Lenhardt²

All-America: - | Academic All-America: -

Miscellaneous Awards: -

<u>S 5</u>	Western Carolina	Н	W	24-10	22,460	Hill 23-121 rushing; Romine 3 total TDs (2 pass); Total offense: Duke 304, WCU 258; Combs 6 tackles, 2.0 TFL & 1 FR; WCU 3-17 3rd down
S 12	Northwestern	Α	W	44-10	40,178	Romine 20-37, 303 yards & 1 TD; Flowers 7-124 receiving; Total offense: Duke 575, NW 205; Duke 30 1st downs & 11-22 3rd down
S 19	Florida State	Α	L	13-62	80,032	FSU QB Weinke 11-19, 241 yards & 3 TDs; Total offense: Duke 165, FSU 427; Epperson 10-56 rushing; TOs: Duke 3, FSU 0
S 26	Virginia	Н	L	0-24	24,380	UVA RB Womack 10-119 rushing & 1 TD; Halftime: UVA, 3-0; Total offense: Duke 361, UVA 402; TOs: Duke 8, UVA 2; Jones 1 INT & 1 FR
0 3	Georgia Tech	Α	L	13-41	35,724	GT QB Hamilton 20-32, 259 yards & 3 TDs; Flowers 8-125 receiving; Total offense: Duke 362, GT 465; DeLamielleure 14 tackles & 1.0 QB sack
0 10	Wake Forest	Α	W	19-16	22,037	Lenhardt GW 32-yard FG (1:48; 4th); Krill sack of QB Kuklick on 4th down ends WF final drive (:48; 4th); Hill 26-72 rushing; DeLamielleure 10 tackles
0 17	N.C. State	Α	L	27-24	50,200	NCS QB Barnette 18-34, 379 yards & 2 TDs; Total offense: Duke 344, NCS 397; NCS 18 net rushing yards; Campbell 188 passing yards
0 24	Clemson	Н	W	28-23	30,360	Hill 18-86 rushing & 1 TD; Wilks 2 rushing TDs; Total offense: Duke 268, CLEM 362; Holley INT of QB Streeter ends CLEM final drive (:35; 4th)
0 31	Vanderbilt	Α	L 20T	33-36	27,214	20T: VANDY K Markham GW 19-yard FG after Duke lost fumble; Montgomery 12-243 receiving & 2 TDs; Lenhardt 4 FGs (25, 54, 53 & 45)
N 14	Maryland	Н	L	25-42	15,272	MD RB Jones 11-115 rushing; Campbell 4 total TDs (2 pass) & 7 INTs; MD 260 rushing yards; Halftime: MD, 21-17; Clark 9 tackles & 2 FRs
N 21	North Carolina	Н	L	6-28	25,740	UNC WR N. Brown 2 TD receptions; UNC RB R. Brown 17-83 rushing; Hill 23-97 rushing; Mapes 2 FGs; Total offense: Duke 248, UNC 290

	1st	2nd	3rd	4th	OT.	Total
Duke	58	75	48	45	3	229
Opponents	47	93	106	67	6	313
TEAM STATIS	TICS			Duke	Орр	onents
SCORING				229		313
Points Per (Game			20.8		28.5
FIRST DOWNS				199		184
Rushing				91		81
Passing				96		89
Penalty				12		14
RUSHING YAI				1,615		1,716
Yards gaine		ng		1,942		2,078
Yards lost r				327		362
Rushing Att				482		404
Average Pe				3.3		4.2
Average Pe				146.8		156.0
TDs Rushing				15		20
PASSING YAR			477	2,119	4.0	2,116
Comp-Att-Ir			1//	-365-14	163	3-329-8
Average Pe				5.8		6.4
Average Pe				12.0		6.4
Average Pe				192.6		192.4
TDs Passing				9		17
TOTAL OFFEN				3,728		3,382
Total Plays				847		661
Average Pe				4.4		5.1
Average Pe				338.9		307.5
KICK RETURNS				42-899		42-830
PUNT RETURN				21-168		33-420
INT RETURNS:				8-66		14-161
KICK RETURN				21.4		19.8
PUNT RETURN)Ľ		8.0		12.7
FUMBLES-LOST				8.3 28-12		11.5
PENALTIES-Yar				80-738		26-8
						72-673
Average Pe PUNTS-Yards	Gaine			67.1 74-2952		61.2 2-2802
Average Pe	r Dunt			39.9		38.9
Net punt av				37.7		30.7
KICKOFFS-Yard						
Average Pe						
Net kick av						
TIME OF POSSI		Camo		31:37		28:23
3RD-DOWN Co				61/190		48/163
3rd-Down P		13		32%		29%
4TH-DOWN Cor		10		11/21		6/13
4th-Down P		13		52%		46%
SACKS BY-Yard				24-155		27-203
TOUCHDOWNS)		25		40
FIELD GOALS-A				20-27		14-20
ON-SIDE KICKS		J				14 20
RED-ZONE SCO						
RED-ZONE SCO		NC				
PAT-ATTEMPTS	CHDOW	113	(22-22) 100%	(27-2	8) 97%
INI NI ILIII I I I			(23 23	, 100 /0	(31-3	0, 11 /0

RUSHING										
Player	G	Att	Gain	Loss	Net	Avg	TD	L	g A	vg/G
B.J. Hill	11	192	828	30	798	4.2	2	3	30	72.5
L. Wilks	10	109	384	22	362	3.3	6	i	22	36.2
D. Epperson	10	44	197	2	185	4.2	2		21	18.5
S. Montgomery	11	22	155	2	128	5.8	1		37	11.6
B. Campbell	11	38	146	85	61		2		17	5.5
S. Romine	9	53	158	125	33		2		21	3.7
M. Verille	11	6	18	0	18		0		5	1.6
D. Rasheed	11	8	17	1	16		0		4	1.5
E. Jones	9	1	16	0	16		0		16	1.8
R. Flowers	9	1	9	0	9		0		9	1.0
F. Harris	6	4	5	1_	4		0		2	0.7
K. Thompson	11	3	9	24	-15	-5.0	0		6	-1.4
PASSING										
Player	G	Effic		C-A-			ds T			vg/G
B. Campbell	11	99.8		01-206-		90 1,1				109.0
S. Romine	9	96.1		71-147-			62		12	95.8
K. Thompson	11	77.8		4-10-0			45		18	4.1
B. Morton	11	209.2		1-1-(_		13	1.2
N. Hartofilis	8	0.0		0-1-0	0.0	00	0	0	0	0
RECEIVING										
Player	G	No.	,	Yds	Avg	TI	1	Lg	Δ	vg/G
S. Montgomery	11	60		793	13.2	3	_	88		72.1
R. Flowers	9	48		704	14.7	4		42		78.2
M. Hart	11	21		289	13.8	2		31		26.3
B.J. Hill	11	14		70	5.0	0		23		6.4
T. Dupree	11	12		110	9.2	0		24		10.0
D. Epperson	10	6		43	7.2	0		14		4.3
L. Wilks	10	6		15	2.5	0		7		1.5
K. Moore	4	4		39	9.8	0		16		9.8
T. Liferidge	11	1		21	21.0	0		21		1.9
M. Verille	11	1		13	13.0	0		13		1.2
T. Brady	5	1		9	9.0	0		9		1.8
B. Ament	8	1		7	7.0	0		7		8.8
D. Rasheed	11	1		5	5.0	0		5		0.5
K. Shanahan	8	1		1	1.0	0		1		0.1
SCORING										
Player	TD	FG	Kick	Rush	Ro	v Pa	SS	Dxp	Saf	Pts
S. Lenhardt	0	16-22	21-21	0-0)	0 0	-0	0	0	69
L. Wilks	6	0-0	0-0	0-0)	0 0	-0	0	0	36
R. Flowers	4	0-0	0-0	0-0)	0 0	-0	0	0	24
S. Montgomery	4	0-0	0-0	0-0)	0 0	-0	0	0	24
M. Mapes	0	4-5	2-2	0-0)	0 0	-0	0	0	14
B. Campbell	2	0-0	0-0	0-0)	0	1-1	0	0	12
D. Epperson	2	0-0	0-0	0-0)	0 0	-0	0	0	12
M. Hart	2	0-0	0-0	0-0)	0 0	-0	0	0	12
B.J. Hill	2	0-0	0-0	0-0)	0 0	-0	0	0	12
S. Romine	2	0-0	0-0	0-0)	0 0	-0	0	0	12
T. Dupree	0	0-0	0-0	0-0)	1 0	-0	0	0	2
PUNTING										
Player	No.	Yds	Αv	g Lg	,	B F		20 !	50÷	Blk
B. Morton	73	2,952	40.				- 15	_	_	1
TEAM	1	_,,,,,	٠.٠.	0 0			_	_	_	- '

R. Flowers

R. Hamilton

S. Montgomery D. Epperson

KICKOFF RETURNS Player

13

Yds

457

286

111

30

15

14.7

22.0

15.9

30.0

PUNT RETURN	s							
Player	No.		Yds	А	vq	1	ΓD	Lg
R. Hamilton	14		94		5.7		0	14
R. Owens	5		47		9.4		0	14
L. Roush	1		13		3.0		0	13
D. Epperson	1		7		7.0		0	7
A. Moyer	0		7		-		0	7
INTERCEPTION	ıs							
Player	No.		Yds	Α	vq	1	ΓD	Lg
K. Holley	3		44		4.7		0	40
D. Clark	2		0).0		0	0
E. Jones	1		22		2.0		0	0
L. Grant	1		0).0		0	0
R. Hamilton	1		0).0		0	0
FIELD GOALS								
	GM-A	Pct	10-29	30-	39 40-4	10	50+	Lg
S. Lenhardt	16-22	72.7	4-5			-9	4-6	54
M. Mapes	4-5	80.0	2-2			-0	0-0	38
т. тарез	4 3	00.0			2.3 0	0	0 0	30
TOTAL OFFENS								
Player	G	Play		ısh	Pass		Total	Avg/G
B. Campbell	11	24	4	61	1199		1260	114.6
S. Romine	9			33	862		895	99.4
B.J. Hill	11		- 1	798	0		798	72.5
ALL PURPOSE	YARDAG	E LEAD	ERS					
Plaver	G	Rush	Rec	PR	KOR	IR	Total	Avg/G
S. Montgomery	11	128	793	0	286	0	1.207	109.7
R. Flowers	9	9	704	0	457	0	1,170	130.0
B.J. Hill	11	798	70	0	30	0	898	81.6
TACKLE LEADE	De							
Player	.n.s G	UA	Α	Tot	TFL/Yds		acks/Yds	PBU
R. Stallmeyer	11	45	40	85	9.5-43		3.0-33	
	11		25	81			1.0-6	
D. Clark K. Lewis	11	56 57	21	78	2.5-8		2.0-22	
		53	22	75				
T. DeLamielleur	e 9 11	43	20	63	8.0-23		3.0-12	
K. Holley					0.0-0		0.0-0	
C. Combs	11	30	17	47	14.5-48		4.0-27	
L. Burdine	11	32	14	46	7.0-28		0.5-9	
L. Grant	11	32	14	46	2.0-42		0.0-0	
K. Knight	11	24	6	30	6.0-13		4.0-10	
R. Hamilton	11	23	5	28	1.0-3		0.0-0	
B. McCormack	10	15	12	27	2.0-12		2.0-12	
M. Steinbaugh	11	15	8	23	4.0-18		1.0-9	
A. Moyer	11	17	5	22	0.0-0)	0.0-0	
G. Shepherd	11	13	9	22	6.0-20)	2.0-14	
E. Jones	9	15	3	18	0.0-0)	0.0-0	3
N. Krill	11	9	8	17	3.0-24		1.5-17	0
E. Scanlan	11	6	8	14	0.0-0)	0.0-0	0
L. Roush	11	10	0	10	0.0-0		0.0-0	
			U	10	0.0-0	,	0.0 0	U
C. Norkus	11	8	2	10	0.0-0		0.0-0	

0.0-0

0.0-0

0

0

CAUSED FUMBLES

R. Jenkins

L. Johnson

46

27

30

15

0

D. Clark 2, C. Combs 2, K. Holley 2, T. DeLamielleure 1, K. Knight 1, N. Krill 1, K. Lewis 1, D. Rasheed 1, R. Stallmeyer 1

0.0-0

0.0-0

FUMBLE RECOVERIES

D. Clark 2, C. Combs 1, E. Jones 1, K. Knight 1, K. Lewis 1, D. Rasheed 1, E. Scanlan 1

Overall Record: 3-8 ACC: 3-4 (t6th)

Head Coach: Carl Franks

Assistant Coaches: Bob Trott (DC/DB), Ben Bennett (OB), Scott Brown (DL), Fred Chatham (DC), Joe D'Alessandris (OL), Joe DeLamielleure (TE), Aubrey Hill (WR), Brad Sherrod (LB)

Starting Lineup: OFFENSE: QB Spencer Romine, RB Duane Epperson, TE Terrence Dupree, WR Scottie Montgomery, WR Richmond Flowers, FB Kyle Moore, LT Wes White, LG Shawn Lynch, C Troy Andrew, RG John Miller, RT Austin Smithwick; DEFENSE: DT Chris Combs, NG Mike Steinbaugh, DT Gannon Shepherd, OLB Kendral Knight, ILB Ryan Stallmeyer, ILB Todd DeLamielleure, OLB Kevin Lewis, SS Darius Clark, FS Eric Jones, CB Ronnie Hamilton, CB Lamar Grant; SPECIAL TEAMS: K Sims Lenhardt, P Brian Morton, LS Dan Umbrel

Captains: Chris Combs, Eric Jones, Scottie Montgomery & Austin Smithwick | Team MVP: Scottie Montgomery

All-ACC: Chris Combs¹, Sims Lenhardt², Scottie Montgomery², Brian Morton²

All-America: Chris Combs^{HM}, Sims Lenhardt^{HM} | Academic All-America: −

2nd

3rd

4th

OT

Total

Miscellaneous Awards: -

East Carolina	Α	L	9-27	42,052	ECU QB Garrard 22-34, 268 yards & 2 TDs; Lenhardt 3 FGs; Halftime: ECU, 10-9; Total offense: Duke 309, ECU 461; Flowers 5-101 receiving
Northwestern	Н	L ot	12-15	18,720	0T: NW WR Simmons 27-yard TD pass from QB Kreinbrink after Lenhardt 20-yard FG; Total offense: Duke 210, NW 212; Lenhardt 5 FGs
Vanderbilt	Н	L	14-31	20,483	VANDY RB McGrath 24-111 rushing; VANDY QB Zolman 2 rushing TDs; Campbell 251 passing yards; Clark 16 tackles, 2.0 TFL & 2 INTs
Florida State	N	L	23-51	37,310	FSU QB Weinke 19-27, 290 yards & 5 TDs; FSU WR Warrick 6-67 receiving & 3 TDs; Halftime: FSU, 44-0; Total offense: Duke 251, FSU 509
Virginia	Α	W 20T	24-17	43,600	20T: Grant INT ends UVA drive after Watson GW 7-yard TD pass from Romine; Both teams missed FGAs in 1st OT; Montgomery 8-172 receiving
Georgia Tech	Н	L	31-38	16,648	GT RB Gregory GW 19-yard TD rush (2:56; 4th); Duke TO on downs ends final drive at Duke 32 (1:04; 4th); Romine 4 total TDs; GT 520 yards
N.C. State	Н	L ot	24-31	26,179	OT: NCS DB Wilson INT in EZ ends Duke drive after NCS QB Barnette GW 7-yard TD rush; Hill 23-107 rushing; Total offense: Duke 384, NCS 443
Maryland	Α	W	25-22	30,222	Montgomery GW 14-yard TD pass from Romine (1:42; 4th); Stallmeyer INT ends MD final drive (:56; 4th); Romine 27-42, 404 yards & 3 TDs
Clemson	Α	L	7-58	75,000	CLEM RB Zachary 17-141 rushing & 4 TDs; Halftime: CLEM, 31-7; Total offense: Duke 202, CLEM 558; Duke 5 TOs; Montgomery 5-94 receiving
Wake Forest	Н	W	48-35	29,457	Montgomery 3 TDs via rush, reception & KOR; Duke 34 points in 1st quarter; Wilks 20-128 rushing; Duke defense 5.0 QB sacks & 4 INTs
North Carolina	Α	L	0-38	35,000	UNC K McGee 6 FGs; Total offense: Duke 222, UNC 366; Wilks 12-60 rushing; TOs: Duke 6, UNC 0; Stallmeyer 11 tackles & 1.0 TFL
	Northwestern Vanderbilt Florida State Virginia Georgia Tech N.C. State Maryland Clemson	Northwestern H Vanderbilt H Florida State N Virginia A Georgia Tech H N.C. State H Maryland A Clemson A Wake Forest H	Northwestern	Northwestern H L or 12-15 Vanderbilt H L 14-31 Florida State N L 23-51 Virginia A W 207 24-17 Georgia Tech H L 01 24-31 Mc.C. State H L 07 24-31 Maryland A W 25-22 Clemson A L 7-58 Wake Forest H W 48-35	Northwestern H L or 12-15 18,720 Vanderbilt H L 14-31 20,483 Florida State N L 23-51 37,310 Virginia A W 207 24-17 43,600 Georgia Tech H L 01 24-31 26,179 M.C. State H L 07 24-31 26,179 Maryland A W 25-22 30,222 Clemson A L 7-58 75,000 Wake Forest H W 48-35 29,457

	1st	2nd	3rd	4th	OT_	<u>Total</u>
Duke	44	75	47	41	10	217
Opponents	79	128	73	70	13	363
TEAM STATIS	STICS			Duke	Орр	onents
SCORING				217		363
Points Per	Game			19.7		33.0
FIRST DOWNS				184		235
Rushing				53		110
Passing				119		109
Penalty				12		16
RUSHING YA	RDAGE			811		1,992
Yards gain	ed rushir	ng		1,221		2,318
Yards lost	rushing			410		326
Rushing At	tempts			166		467
Average Pe	er Rush			2.21		4.27
Average Pe				73.64		181.09
TDs Rushin	q			13		19
PASSING YA	RDAGE			2,584		2,653
Comp-Att-I			196·	-421-22	212	2-374-16
Average Pe				6.1		7.1
Average Pe	r Catch			13.2		12.5
Average Pe	er Game			234.91		241.18
TDs Passin				11		21
TOTAL OFFE				3,394		4,645
Total Play				787		841
Average P				4.3		5.5
Average P		,	3	08.55	-	422.27
KICK RETURN				39-916		38-853
PUNT RETURN				26-264		35-252
INT RETURNS				16-167		22-237
KICK RETURN				23.5		22.4
PUNT RETURN				10.2		7.2
INT RETURN A				10.4		10.8
FUMBLES-LOS				20-8		15-8
PENALTIES-Ya				76-637		73-667
Average Pe				57.9		60.6
PUNTS-Yards			7	5-3,125	5	9-2,503
Average Pe	r Punt			41.7		42.4
Net punt a						
KICKOFFS-Yar						
Average Pe						
Net kick av				_		_
TIME OF POSS		Game		29:07		30:57
3RD-DOWN Co				58/179		58/169
3rd-Down		13		32%		34%
4TH-DOWN Co		16		8/15		11/19
4th-Down Pct		13		53%		58%
SACKS BY-Yar				19-149		33-265
TOUCHDOWNS		1		25		43
FIELD GOALS-		13		14-21		21-28
ON-SIDE KICK						
RED-ZONE SCI		NC				
RED-ZONE TO		N2	(22.2	4) 060/	/40 4	-
PAT-ATTEMPTS	-		(23-2	4) 96%	(40-4	1) 98%

RUSHING									
Player	G	Att	Gain	Loss	Net	Avg	TD	Lg	Avg/G
L. Wilks	10	95	373	39	334	3.52	3	48	33.4
D. Epperson	9	117	358	34	324	3.0	2	15	36
B.J. Hill	8	66	245	8	237	3.6	2	32	29.6
D. Pierce	11	6	38	0	38	6.3	0	23	3.5
R. Flowers	11	5	35	6	20	4.0	0	10	1.8
B. Erdeljac	9	2	16	0	16	8.0	0	8	1.8
S. Montgomery	11	6	24	9	15	2.5	1	6	1.4
K. Moore	11	4	13	6	7	1.8	0	11	1.8
K. Thompson	11	15	30	47	-17	-1.1	0	15	-1.6
TEAM	11	3	0	22	-22	-7.3	0	-	-2.0
B. Campbell	6	9	3	47	-44	-2.1	0	-	-7.3
S. Romine	7	46	95	192	-97	-2.1	3	26	-13.9
PASSING	_				_				
Player	G	Rtng		C-A-I	Pc		s TD	Lg	
S. Romine	7	104.7		3-243-13	.506			69	234.0
B. Campbell	6	75.5		37-96-6	.385			45	87.7
K. Thompson	11	94.3	1	35-80-2	.438	3 4	11 3	36	37.4
S. Montgomery	11	505.6	<u> </u>	1-1-0	1.000)	9 1	9	1.8
B. Morton	10	-200.0)	0-1-1	.000)	0 0	-	0.0

Player	G	No.	Yds	Avg	TD	Lg	Avg/G
S. Montgomery	11	51	819	16.1	5	50	74.5
R. Flowers	11	42	649	15.5	5	69	59.0
B. Erdeljac	9	19	268	14.1	0	36	29.8
T. Dupree	11	18	236	13.1	0	35	21.5
B.J. Hill	8	11	80	7.3	0	18	10.0
D. Epperson	9	9	43	4.8	0	18	4.8
B. Watson	11	8	93	11.6	1	28	8.5
N. Hartofilis	11	7	71	10.1	0	14	6.5
L. Wilks	10	6	54	9.0	0	14	5.4
D. Pierce	11	5	72	14.4	0	20	6.5
M. Hart	8	4	65	16.3	0	19	8.1
B. Ament	3	2	15	7.5	0	8	5.0
C. Kennedy	5	1	8	8.0	0	8	1.6

SCORING									
Player	TD	FG	Kick	Rush	Rcv	Pass	Dxp	Saf	Pts
S. Lenhardt	0	14-18	17-17	0-0	0	0-0	0	0	59
S. Montgomery	7	0-0	0-0	0-0	0	0-0	0	0	42
R. Flowers	5	0-0	0-0	0-0	1	0-0	0	0	32
S. Romine	3	0-0	0-0	0-0	0	1-1	0	0	18
L. Wilks	3	0-0	0-0	0-0	0	0-0	0	0	18
D. Epperson	2	0-0	0-0	0-0	0	0-0	0	0	12
B.J. Hill	2	0-0	0-0	0-0	0	0-0	0	0	12
K. Thompson	2	0-0	0-0	0-0	0	0-0	0	0	12
B. Morton	0	0-3	6-7	0-0	0	0-0	0	0	6
B. Watson	1	0-0	0-0	0-0	0	0-0	0	0	6
D. Watsuii		0-0	0-0	0-0		0-0			
PUNTING									

KICKOFF RETURNS											
Player	No.	Yds	Avg	TD	Lg						
S. Montgomery	21	587	28.0	1	99						
R. Flowers	7	154	22.0	0	32						
B. Erdeljac	8	105	13.1	0	21						
V Maara	2	70	22.2	^	27						

Avg

80

3,125 42.81

Player

TEAM

B. Morton

No.	Yds	Avg	TD	Lg
15	113	7.5	0	14
8	144	18.00	0	64
1	6	6.0	0	6
2	1	0.5	0	3
No.	Yds	Avg	TD	Lg
				38
4	17	4.3	0	17
3	23	7.7	0	22
				23
2	5	2.5	0	
2	5 20	2.5 20.0	0	23 3 20
	15 8 1 2 No. 5	15 113 8 144 1 6 2 1 No. Yds 5 102 4 17	15 113 7.5 8 144 18.00 1 6 6.0 2 1 0.5 No. Yds Avg 5 102 20.4 4 17 4.3	15 113 7.5 0 8 144 18.00 0 1 6 6.0 0 2 1 0.5 0 No. Yds Avg TD 5 102 20.4 0 4 17 4.3 0

FIELD GOAL	S							
Player	FGM-A	Pct	1-29	30-39 4	10-49	50÷	Lg	Blk
S. Lenhardt	14-18	.778	2-3	5-7	6-7	1-1	50	-
B. Morton	0-3	.000	0-0	0-3	0-0	0-0	-	-

TOTAL OFFEN	SE LEAD	ERS				
Player	G	Plays	Rush	Pass	Total	Avg/G
S Romine	7	289	-97	1 638	1 541	2201

ALL PURPOSE YARDAGE LEADERS											
Player	G	Rush	Rec	PR	KOR	IR	Total	Avg/G			
S. Montgomery	11	15	819	144	587	0	1.565	142.3			

3. Montgomery	II	IJ	017	144	301	0 1,303	144.3
TACKLE LEADERS	S						
Player	G	UA	Α	Tot	TFL/Yds	Sacks/Yds	PBU
R. Stallmeyer	11	70	40	110	9.0-58	2.0-25	1
T. DeLamielleure	11	71	32	103	10.0-27	1.0-7	4
D. Clark	11	72	16	88	5.0-14	0.0-0	2
K. Lewis	11	47	29	76	10.0-30	1.0-5	3
C. Combs	11	42	15	57	15.0-48	2.0-18	0
E. Jones	11	43	13	56	1.0-12	0.0-0	2
M. Steinbaugh	11	30	18	48	4.0-16	2.0-14	1
L. Grant	8	34	6	40	2.0-2	0.0-0	8
R. Hamilton	11	34	6	40	0.0-0	0.0-0	11
B. McCormack	11	27	10	37	8.0-35	3.0-23	1
J. Kreider	9	21	12	33	0.0-0	0.0-0	0
K. Knight	11	21	10	31	8.0-56	4.0-44	1
N. Krill	8	18	9	27	7.0-13	1.0-2	0
F. Harris	11	14	4	18	0.0-0	0.0-0	0
Q. Holley	9	15	2	17	5.0-3	0.0-0	5
C. Porter	10	11	5	16	0.0-0	0.0-0	1
L. Roush	11	14	2	16	0.0-0	0.0-0	1
G. Shepherd	7	10	6	16	4.0-14	2.0-12	0
R. Ament	11	10	1	11	0.0-0	0.0-0	0
L. Johnson	10	0	5	5	0.0-0	0.0-0	0
J. Small	9	2	3	5	0.0-0	0.0-0	0
N. Wilson	7	3	2	5	0.0-0	0.0-0	0

Q. Holley	9	15	2	17	5.0-3	0.0-0	
C. Porter	10	11	5	16	0.0-0	0.0-0	
L. Roush	11	14	2	16	0.0-0	0.0-0	
G. Shepherd	7	10	6	16	4.0-14	2.0-12	-
R. Ament	11	10	1	11	0.0-0	0.0-0	
L. Johnson	10	0	5	5	0.0-0	0.0-0	
J. Small	9	2	3	5	0.0-0	0.0-0	-
N. Wilson	7	3	2	5	0.0-0	0.0-0	-
A. Ross	11	3	1	4	0.0-0	0.0-0	
T. Austin	7	1	0	1	1.0-4	0.0-0	
J. Davis	5	1	0	1	0.0-0	0.0-0	-
T. Grissom	2	1	0	1	0.0-0	0.0-0	
B. Santanna	11	1	0	1	0.0-0	0.0-0	

FUMBLE RECOVERIES

R. Stallmeyer 2, T. Austin 1, C. Combs 1, T. DeLamielleure 1, L. Johnson 1, D. Pierce 1, M. Steinbaugh 1

2000 Overall Re

Overall Record: 0-11 ACC: 0-8 (9th)

Head Coach: Carl Franks

Assistant Coaches: Bob Trott (DC/DB), Ben Bennett (OB), Scott Brown (DL), Fred Chatham (RB), Joe D'Alessandris (OL), Joe DeForest (ST/OLB), Joe DeLamielleure (TE), Aubrey Hill (WR), Brad Sherrod (ILB)

Starting Lineup: OFFENSE: OB D. Bryant, TB Duane Epperson, FB Devin Pierce, WR Reggie Love, WR Ben Erdeljac, TE Mike Hart, LT Drew Strojny, LG Daryl Lewis, C Troy Andrew, RG John Miller, RT Wes White;

DEFENSE: DE Troy Austin, NG Tyran Grissom, DE Shawn Johnson, OLB Kendal Knight, ILB Todd DeLamielleure, ILB Jamyon Small, OLB Ryan Fowler, CB Ronnie Hamilton, SS Fred Harris, FS Josh Kreider, CB Jeff
Phillips; SPECIAL TEAMS: K Brent Garber, P Brian Morton, LS Seth Carter

Captains: Troy Andrew, Troy Austin, Todd DeLamielleure & Spencer Romine | Team MVP: Mike Hart

All-ACC: Mike Hart², Brian Morton¹

All-America: Brian Morton¹ | Academic All-America: -

Freshman All-America: Ryan Fowler²

Miscellaneous Awards: -

S 2	East Carolina	Н	L	0-38	30,224	ECU QB Garrard 22-29, 264 yards & 1 TD; 1st downs: Duke 9, ECU 24; Total offense: Duke 140, ECU 428; DeLamielleure 8 tackles
S 9	Northwestern	Α	L	5-38	23,209	NW RB Anderson 21-187 rushing & 2 TDs; NW defense 6.0 QB sacks & 4 INTs; Total offense: Duke 174, NW 472; DeLamielleure 10 tackles
S 16	Virginia	Н	L	10-26	18,776	UVA OB Ellis 20-30, 333 yards & 3 TDs; UVA WR McMullen 8-189 receiving & 2 TDs; Epperson 12-61 rushing; Davis 14 tackles
S 23	Vanderbilt	Α	L	7-26	35,391	VANDY K Markham 4 FGs; VANDY QB Zolman 23-37, 266 yards & 2 TDs; Hartofilis 4-45 receiving & 1 TD; DeLamielleure 13 tackles
S 30	Clemson (-/7)	Н	L	22-52	16,872	CLEM QB Dantzler 308 total yards & 4 TDs (3 rush); Halftime: CLEM, 35-0; Douglas 4-51 rushing & 2 TDs; Total offense: Duke 235, CLEM 527
0 14	Florida State (-/7)	Α	L	14-63	80,280	FSU OB Weinke 37-47, 536 yards & 5 TDs; Halftime: FSU, 42-0; Hamilton 84-yard PR for TD; Total offense: Duke 260; FSU 607
0 21	Georgia Tech	Α	L	10-45	36,908	GT WR Campbell 6-127 receiving & 2 TDs; Halftime: GT, 31-3; Bryant 20-38, 184 yards & 1 TD; DeLamielleure & Fowler 9 tackles each
0 28	Maryland	Н	L	9-20	20,033	MD RB Jordan 21-158 rushing & 2 TDs; Halftime: Duke, 3-0; Total offense: Duke 266, MD 354; Fowler 10 tackles & 3.0 TFL
N 4	Wake Forest	Α	L	26-28	19,224	WF RB Williams 17-154 rushing & 3 TDs; Duke failed onside kick after Bryant 1-yard TD rush & Garber PAT (0:53; 4th)
N 11	N.C. State	Α	L	31-35	51,680	NCS OB Rivers GW 7-yard TD run (0:32; 4th); Rivers 32-50, 413 yards & 3 TDs; Bryant 23-36, 310 yards & 3 TDs; Moore 2 TDs; Fowler 9 tackles
N 18	North Carolina	Н	L	21-59	24,673	UNC OB Curry 323 total yards & 4 TDs (2 rush); Douglas 12-78 rushing & 2 TDs; Halftime: UNC, 52-7; Kreider 9 tackles

	1st	2nd	3rd	4th	OT	Total
Duke	26	19	57	53	_	155
Opponents	109	150	96	75	-	430
TEAM STATIS	TICS			Duke	Opp	onents
SCORING				155		430
Points Per (Game			14.1		39.1
FIRST DOWNS				181		245
Rushing				61		99
Passing				96		131
Penalty				24		15
RUSHING YAI	RDAGE			906		2,039
Yards gaine		nα		1,416		2,392
Yards lost r		iig		510		353
Rushing Att				375		439
Average Pe				2.4		4.6
Average Pe				82.4		185.4
TDs Rushing				10		30
PASSING YAR				2.183		2,996
Comp-Att-Ir			195-	204-22	219	9-344-8
Average Pe			173	10.7		8.7
Average Pe				11.2		13.7
Average Pe				198.5		272.4
TDs Passing				8		21
TOTAL OFFEN				3,089		5,035
Total Plays				776		783
Average Pe				4.0		6.4
Average Pe		ρ.		280.8		457.7
KICK RETURNS				53-1,183		25-522
PUNT RETURN				21-166		35-429
INT RETURNS:				8-61		22-246
KICK RETURN				22.3		20.9
PUNT RETURN				7.9		12.3
INT RETURN A				7.6		11.2
FUMBLES-LOST				22-6		18-7
PENALTIES-Yar				104-817		104-916
Average Pe				74.3		83.3
PUNTS-Yards	· ounic		7	8-3,514	- 5	4-2,163
Average Pe	r Punt			45.1		40.1
Net punt av				-		-
KICKOFFS-Yard						
Average Pe						
Net kick av						
TIME OF POSSI		Game .		30:52		29:08
3RD-DOWN Co				40/172		61/149
3rd-Down P		113		23%		41%
4TH-DOWN Cor		ns		18/33		5/8
4th-Down P		113		55%		63%
SACKS BY-Yard				22-150		- 55 /0
TOUCHDOWNS		D		19		55
FIELD GOALS-A				7-12		15-18
ON-SIDE KICKS		13		- 1 12		13 10
RED-ZONE SCO						
RED-ZONE TOU		NS 2N				
	שטעווטי	113				_
PAT-ATTEMPTS			(16-10	9) 84%	(E/cE)	5) 98%

RUSHING									
Player	G	Att	Gain	Loss	Net	Avg	TD	Lg	Avg/G
C. Douglas	11	110	533	30	503	4.6	6	69	45.7
D. Epperson	11	111	420	20	400	3.6	0	18	36.4
A. Wade	9	20	66	0	66	3.3	1	9	7.3
D. Pierce	11	4	34	0	34	8.5	0	26	3.1
K. Moore	10	7	36	11	25	3.6	0	15	2.5
J. Battier	10	3	14	0	14	4.7	0	7	1.4
B. Erdeljac	11	1	5	0	5	5.0	1	5	0.5
R. Love	10	2	4	5	-1	-0.5	0	4	-0.1
B. Campbell	8	4	18	20	-2	-0.5	0	10	-0.3
S. Romine	6	33	81	127	-46	-1.4	1	16	-6.6
D. Bryant	11	79	201	297	-96	-1.2	1	23	-8.7
PASSING									
Player	G	Effic	:	C-A-I	Pc	t Yd	s TD	Lg	Avg/G
D. Bryant	11	95.79	12	9-258-10	.50	0 1,44	8 5	67	131.6
S. Romine	6	76.09		53-118-9	.44	9 61	3 1	53	102.2
B. Campbell	8	46.50	· -	9-20-3	.45	0 7	5 0	23	9.4
D. Epperson	11	361.60		2-2-0	1.00	0 2	3 1	14	2.1

1-1-0 1.000

1-1-0 1.000

0-1-0 .000

20 1 20

4 0

1.8

0.4

K. Moore

11 598.00

11 133.60

0.00

B. Erdeljac

B. Morton TEAM

RECEIVING							
Player	G	No.	Yds	Avg	TD	Lg	Avg/G
M. Hart	11	31	540	17.4	0	67	49.1
B. Erdeljac	11	31	329	10.6	1	23	29.9
D. Epperson	11	23	146	6.3	0	14	13.3
C. Douglas	11	22	168	7.6	1	26	15.3
N. Hartofilis	11	21	229	10.9	1	33	20.8
K. Moore	10	17	280	16.5	3	53	28.0
N. Brzezinski	11	12	177	14.8	0	28	16.1
J. Battier	10	12	78	6.5	0	13	7.8
R. Love	10	8	101	12.6	1	20	10.1
A. Wade	9	8	78	9.8	0	23	8.7
D. Pierce	11	4	25	6.2	0	10	2.3
D. Bryant	11	2	29	14.5	1	20	2.6
J. Phillips	10	2	9	4.5	0	5	0.9
R. Fowler	11	1	4	4.0	0	4	0.4
W. White	10	1	-10	-10.0	0	-	-1.0

SCORING									
Player	TD	FG	Kick	Rush	Rcv	Pass	Dxp	Saf	Pts
C. Douglas	7	0-0	0-0	0-0	0	0-0	0	0	42
B. Garber	0	7-13	6-18	0-0	0	0-0	0	0	37
K. Moore	3	0-0	0-0	0-0	0	0-0	0	0	18
D. Bryant	2	0-0	0-0	0-0	0	0-1	0	0	12
B. Erdeljac	2	0-0	0-0	0-0	0	0-0	0	0	12
R. Hamilton	1	0-0	0-0	0-0	0	0-0	0	0	6
N. Hartofilis	1	0-0	0-0	0-0	0	0-0	0	0	6
R. Love	1	0-0	0-0	0-0	0	0-0	0	0	6
S. Romine	1	0-0	0-0	0-0	0	0-0	0	0	6
A. Wade	1	0-0	0-0	0-0	0	0-0	0	0	6
C. Porter	0	0-0	0-0	0-0	0	0-0	0	1	2
TEAM	0	0-0	0-0	0-0	0	0-0	0	1	2

PUNTING Player	No.	Yds	Avg	Lg	ТВ	FC	i20	50+	Bik
B. Morton	77	3,478	45.2	63	10	10	13	-	1
TEAM	1	36	36.0	36	0	0	0	-	0

Player	No.	Yds	Avg	TD	Lg
C. Douglas	35	766	21.9	0	42
K. Moore	13	335	25.8	0	49
D. Epperson	3	62	20.7	0	24
B. Erdeljac	2	20	10.0	0	15
PUNT RETURN	IS				
Player	No.	Yds	Avg	TD	Lg
R. Hamilton	18	151	8.4	1	84
B. Erdeljac	2	0	0.0	0	-
F. Harris	1	10	10.0	0	10
C. Douglas	0	5	0.0	0	5
INTERCEPTION	NS				
Player	No.	Yds	Avg	TD	Lg
F. Harris	2	21	10.5	0	19
R. Hamilton	2	0	0.0	0	-
J. Phillips	2	0	0.0	0	-
R. Fowler	1	37	37.0	0	37
J. Kreider	1	3	3.0	0	3

FIELD GOAI	LS								
Player	FGM-A	Pct	1-19	20-29	30-394	0-49	50÷	Lg	Blk
B. Garber	7-12	.583	0-0	3-3	1-1	3-4	0-4	47	2

TOTAL OFFENS	SE LEAD	ERS				
Player	G	Plays	Rush	Pass	Total	Avg/G
D. Bryant	11	337	-96	1,448	1,352	122.9
S. Romine	6	151	-46	613	567	94.5
C. Daurdea	- 11	110	EO2	^	EO2	4E 7

C. Douglas	11	110)	503	0		503	45.7
ALL PURPOSE	YARDA	GE LEAD	ERS					
Player	G	Rush	Rec	PR	KOR	IR	Total	Avg/G
C Douglas	11	503	168	5	766	0	1 442	1311

0 335

0 640

25 280

TACKLE LEADERS							
Player	G	UA	Α	Tot	TFL/Yds	Sacks/Yds	PBU
R. Fowler	11	59	28	87	13.0-85	7.0-59	2
T. DeLamielleure	10	60	25	85	6.0-23	0.0-0	1
J. Kreider	11	565	12	68	8.0-31	2.0-10	2
R. Hamilton	11	53	10	63	0.0-0	0.0-0	6
J. Small	11	32	18	50	4.0-12	1.0-7	3
F. Harris	11	26	14	40	1.0-6	0.0-0	2
J. Davis	8	20	15	35	0.0-0	0.0-0	0
K. Knight	11	21	13	34	5.0-10	0.0-0	1
T. Austin	11	15	17	32	8.0-32	2.0-10	0
C. Porter	10	18	8	26	6.0-17	1.0-3	3
S. Johnson	11	10	13	23	4.0-22	1.0-12	1
R. Ament	11	17	6	23	1.0-1	0.0-0	1
D. Lee	11	17	5	22	0.0-0	0.0-0	2
T. Smith	4	20	2	22	1.0-1	0.0-0	2
J.T. Cape	9	12	9	21	3.0-13	2.0-12	0
T. Grissom	11	16	5	21	8.0-33	2.0-7	1
M. Zielinski	6	11	8	19	0.0-0	0.0-0	0
A. Roberts	11	12	4	16	1.0-14	1.0-14	0
J. Phillips	10	12	1	13	0.0-0	0.0-0	0
D O'Donald	11	12	1	13	0.0-0	0.0-0	1

AUSED FUMBLES T Cane 2 R Fowler 2 T Grissom 1 R Ha

J.T. Cape 2, R. Fowler 2, T. Grissom 1, R. Hamilton 1, J. Kreider 1, A. Roberts 1

FUMBLE RECOVERIES

R. Ament 1, R. Fowler 1, T. Grissom 1, K. Knight 1, J. Small 1, M. Zielinski 1

DUKE FOOTBALL 2023 MEDIA GUIDE

2001

Overall Record: 0-11 ACC: 0-8 (9th)

Head Coach: Carl Franks

Assistant Coaches: Bob Trott (DC/DB), Scott Brown (DL), Fred Chatham (RB/RC), Louis Clyburn (TE), Denny Creehan (LB/ST), Joe D'Alessandris (DL), Aubrey Hill (WR), Jim Pry (OB), Brad Sherrod (ILB)

Starting Lineup: OFFENSE: OB D. Bryant, TB Chris Douglas, TE Mike Hart, WR Ben Erdeljac, WR Kyle Moore, WR Khary Sharpe, LT Drew Strojny, LG Daryl Lewis, C Shawn Lynch, RG Rusty Wilson, RT Christian Mitchell; DEFENSE: DE Tyran Grissom, NG Matt Zielinski, DE Charles Porter, OLB Nate Krill, ILB Jamyon Small, ILB Jim Scharrer, OLB Ryan Fowler, CB Ronnie Hamilton, FS Josh Kreider, SS Anthony Roberts, CB Terrell Smith; SPECIAL TEAMS: K Brent Garber, P Trey McDonald, LS Seth Carter

Captains: Ben Erdeljac, Ronnie Hamilton, Mike Hart & Nate Krill | Team MVP: Mike Hart

All-ACC: Chris Douglas^{HM}, Ronnie Hamilton^{HM}, Mike Hart^I All-America: Mike Hart^{HM} | Academic All-America: —

Freshman All-America: Jim Scharrer⁴

Miscellaneous Awards: -

S 1	Florida State (-/6)	Н	L	13-55	23,312	FSU RB Maddox 174 all-purpose yards & 2 TDs; Hamilton 68-yard PR for TD; Douglas 304 all-purpose yards including 78-yard TD reception
S 8	Rice	Α	L	13-15	17,745	RICE SS Gatlin INT ends Duke final drive (:24; 4th); Duke failed PAT rush trailing 15-13 (1:36; 4th); Douglas 30-112 rushing & 1 TD; Fowler 18 tackles
S 22	Northwestern (-/16)	Н	L	7-44	18,427	NW RB Anderson 23-189 rushing & 4 TDs; Douglas 209 all-purpose yards; Halftime: NW, 20-6; Total offense: Duke 308, NW 638
S 29	Virginia	Α	L	10-31	54,653	UVA OB Spinner 15-23, 194 yards & 2 TDs; UVA WR McMullen 5-53 receiving & 2 TDs; Douglas 24-101 rushing & 1 TD; Fowler 10 tackles
0 6	Georgia Tech (-/17)	Н	L	10-37	10,431	GT QB Godsey 24-40, 295 yards & 2 TDs; Halftime: GT, 17-10; Douglas 23-94 rushing & 1 TD; Fowler 17 tackles & 1 INT
0 13	Wake Forest	Н	L	35-42	10,835	WF RB Staton GW 5-yard TD run (7:05; 4th); Bryant 1-yard TD rush & Garber PAT tied game, 35-35 (11:30; 4th); Halftime: WF, 28-0
0 20	Maryland (-/12)	Α	L	17-59	43,528	MD QB Hill 26-32, 323 yards & 1 TD + 105 rushing yards; MD TDs on 1st 6 possessions & 697 total yards; Wade 13-88 rushing
0 27	Vanderbilt	Н	L	28-42	18,332	VANDY RB Williams 18-155 rushing & 2 TDs; Halftime: 14-14; VANDY 21 points in 3rd quarter; Douglas 29-169 rushing; Duke 537 total yards
N 3	N.C. State	Н	L	31-55	35,206	NCS scored first 49 points; NCS 2 defensive TDs; Hart 10-165 receiving & 2 TDs; Bryant 31-54, 400 yards & 2 TDs; Fowler 12 tackles
N 17	North Carolina	Α	L	17-52	52,000	UNC QB Curry 4 total TDs (3 pass); Halftime: UNC, 24-10; Total offense: Duke 231, UNC 560; UNC scored final 28 points
D 1	+Clemson	Α	L	31-59	72,000	CLEM QB Dantzler 378 total yards & 5 TDs (4 pass); Bryant 23-56, 283 yards & 2 TDs; Total offense: Duke 394, CU 608; Fowler 8 tackles

+Duke-Clemson game was originally scheduled for September 15, but shifted to December 1 following series of terrorist attacks on the United States on September 11

	1st	2nd	3rd	4th	OT	Tota
Duke	44	40	52	76	-	212
Opponents	142	140	134	75	-	491
TEAM STATI	STICS			Duke	Орр	onents
SCORING				212		49
Points Per	Game			19.3		44.6
FIRST DOWNS				207		235
Rushing				80		85
Passing				109		125
Penalty				18		25
RUSHING YA	ARDAGE			1,243		2,702
Yards gain	ed rushi	ng		1,575		2,907
Yards lost				332		205
Rushing A	ttempts			418		494
Average P				3.0		5.5
Average P				113.0		245.6
TDs Rushii				14		36
PASSING YA	RDAGE			2,543		2,710
Comp-Att-			195-	406-19	20	1-329-7
Average P				6.3		8.2
Average P				13.0		13.5
Average P	er Game			231.2		246.4
TDs Passir				12		25
TOTAL OFFE				3,786		5,412
Total Play				824		823
Average F				4.6		6.6
Average F				344.2		492.0
KICK RETURN			5	6-1,162		22-558
PUNT RETUR	NS: #-Yaı	rds		24-346		47-462
INT RETURNS	: #-Yard	S		7-36		19-266
KICK RETURN	I AVERAG	E		20.8		25.4
PUNT RETUR	N AVERA	GE		14.4		9.8
INT RETURN	AVERAGE			5.1		14.0
FUMBLES-LOS				21-11		16-9
PENALTIES-Ya	ards			73-584		83-750
Average P				53.1		68.
PUNTS-Yards			7	1-2,628		-
Average P	er Punt		-	37.0		-
				37.0 -		
Average P Net punt a KICKOFFS-Ya	everage			37.0 		-
Net punt a KICKOFFS-Ya	average rds			37.0 - - -		- - -
Net punt a KICKOFFS-Yar Average P	average rds er Kick			37.0 - - -		- - - -
Net punt a KICKOFFS-Ya Average P Net kick a	rds er Kick verage	'Game		37.0 - - - - 29:26		30:34
Net punt a KICKOFFS-Yar Average P Net kick a TIME OF POSS	average rds er Kick verage SESSION/			- - - - 29:26		
Net punt a KICKOFFS-Yai Average P Net kick a TIME OF POSS 3RD-DOWN C	average rds er Kick verage SESSION/ onversio			- - - 29:26 67/179		79/163
Net punt a KICKOFFS-Yai Average P Net kick a TIME OF POSS 3RD-DOWN C 3rd-Down	average rds er Kick verage SESSION/ onversion Pct	ns		- - - 29:26 67/179 37%		79/163 48%
Net punt a KICKOFFS-Yai Average P Net kick a TIME OF POSS 3RD-DOWN C 3rd-Down	average rds er Kick verage SESSION/ onversion Pct onversion	ns		- - - 29:26 67/179		79/163 48% 10/15
Net punt a KICKOFFS-Yai Average P Net kick a TIME OF POS: 3RD-DOWN C 3rd-Down 4TH-DOWN C	average rds er Kick verage SESSION/ onversion Pct onversion Pct	ns		- - 29:26 67/179 37% 9/26		79/163 48% 10/15
Net punt a KICKOFFS-Yai Average P Net kick a TIME OF POS: 3RD-DOWN C 3rd-Down 4TH-DOWN C 4th-Down SACKS BY-Yai	average rds er Kick verage SESSION/ onversion Pct onversion Pct rds	ns		- - 29:26 67/179 37% 9/26 35% 16-80		79/163 48% 10/15 67%
Net punt a KICKOFFS-Yai Average P Net kick a TIME OF POS: 3RD-DOWN C 3rd-Down 4TH-DOWN C 4th-Down SACKS BY-Yai TOUCHDOWN	average rds er Kick verage SESSION/ onversion Pct onversion Pct rds S SCOREI	ns ns		- - 29:26 67/179 37% 9/26 35%		79/163 48% 10/15 67%
Net punt a KICKOFFS-Yai Average P Net kick a TIME OF POS: 3RD-DOWN C 3RD-DOWN C 4th-DOWN C 4th-DOWN SACKS BY-Yai TOUCHDOWN FIELD GOALS	average rds er Kick verage SESSION/ onversion Pct onversion Pct rds S SCOREI -ATTEMP	ns ns		- - 29:26 67/179 37% 9/26 35% 16-80 28		79/163 48% 10/15 67%
Net punt a KICKOFFS-Yai Average P Net kick a TIME OF POS: 3RD-DOWN C 3rd-Down 4TH-DOWN C 44h-Down SACKS BY-Yai TOUCHDOWN: FIELD GOALS ON-SIDE KICH	average rds er Kick verage SESSION/ onversion Pct onversion Pct rds S SCOREI -ATTEMP	ns ns		- - 29:26 67/179 37% 9/26 35% 16-80 28		79/163 48% 10/15 67%
Net punt a KICKOFFS-Yai Average P Net kick a TIME OF POS: 3RD-DOWN C 3RD-DOWN C 4th-DOWN C 4th-DOWN SACKS BY-Yai TOUCHDOWN.	average rds er Kick verage SESSION/ onversion Pct onversion Pct rds S SCOREI -ATTEMP	ns ns O		- - 29:26 67/179 37% 9/26 35% 16-80 28		30:3 ⁴ 79/163 48% 10/15 67%

Player	G	Att	Gain	Loss	Net	Avg	TD	Lg	Avg/G
C. Douglas	11	218	901	60	841	3.9	7	33	76.5
A. Wade	11	64	249	0	249	3.9	4	22	22.6
C. Dargan	9	22	96	4	92	4.6	0	12	10.2
K. Moore	11	12	67	1	66	5.5	0	14	6.0
K. Sharpe	11	3	17	1	16	5.3	0	7	1.5
D. Bryant	11	83	215	200	15	0.2	3	19	1.4
J. Pastore	1	4	13	0	13	3.2	0	4	13.0
B. Erdeljac	11	2	9	6	3	1.5	0	8	0.3
S. Landrum	10	2	5	3	2	1.0	0	5	0.2
TEAM	11	1	0	6	-6	-6.0	0	-	-0.5
A. Smith	5	5	0	21	-21	-4.2	0	-	-4.2
T. McDonald	11	2	3	30	-27	-13.5	0	3	-2.5

PASSING								
Player	G	Effic	C-A-I	Pct	Yds	TD	Lg	Avg/G
D. Bryant	11	102.99	187-284-17	.487	2,454	11	78	223.1
A. Smith	5	42.46	5-13-1	.385	30	0	10	6.0
C. Wispelwey	3	248.00	2-4-0	.500	55	1	29	18.3
T. McDonald	11	66.80	1-2-0	.500	4	0	4	0.4
C. Douglas	11	-100.00	0-2-1	.000	0	0	0	0.0
B. Erdeljac	11	0.00	0-1-0	.000	0	0	0	0.0

RECEIVING							
Player	G	No.	Yds	Avg	TD	Lg	Avg/G
B. Erdeljac	11	42	684	16.3	1	70	62.2
M. Hart	10	30	476	15.9	4	46	47.6
C. Douglas	11	26	233	9.0	1	78	21.2
K. Sharpe	11	23	274	11.9	2	35	24.9
R. Love	10	18	266	14.8	0	38	26.6
A. Wade	11	16	158	9.9	0	22	14.4
N. Brzezinski	11	13	133	10.2	3	22	12.1
K. Moore	11	10	119	11.9	1	37	10.8
S. Landrum	10	5	44	8.8	0	21	4.4
C. Dargan	9	4	47	11.8	0	18	5.2
C. Powell	10	3	65	21.7	0	33	6.5
D. Scott	9	2	11	5.5	0	6	1.2
L. Johnson	9	1	19	19.0	0	19	2.1
Z. Novak	11	1	8	8.0	0	8	0.9
J. Pastore	1	1	6	6.0	0	6	6.0

SCUKING									
Player	TD	FG	Kick	Rush	Rcv	Pass	Dxp	Saf	Pts
C. Douglas	8	0-0	0-0	0-0	0	0-0	0	0	48
B. Garber	0	6-9	18-20	0-0	0	0-0	0	0	36
M. Hart	4	0-0	0-0	1-1	0	0-0	0	0	26
A. Wade	4	0-0	0-0	0-0	0	0-0	0	0	24
D. Bryant	3	0-0	0-0	0-0	0	0-1	0	0	18
N. Brzezinski	3	0-0	0-0	0-0	0	0-0	0	0	18
K. Sharpe	2	0-0	0-0	0-0	0	0-0	0	0	12
B. Erdeljac	1	0-0	0-0	0-0	0	0-0	0	0	6
H. Freeman	0	0-0	6-6	0-0	0	0-0	0	0	6
R. Hamilton	1	0-0	0-0	0-0	0	0-0	0	0	6
K. Moore	1	0-0	0-0	0-0	0	0-0	0	0	6
A. Roberts	1	0-0	0-0	0-0	0	0-0	0	0	6

PUNTING									
Player	No.	Yds	Avg	Lg	TB	FC	i20	50+	Blk
T. McDonald	60	2,304	38.4	53	2	6	10	-	2
M. Brooks	8	312	39.0	49	0	1	1	-	0
TEAM	3	12	4.0	12	0	0	0	-	1

Player	No.	Yds	Avg	TD	Lg
C. Douglas	37	775	20.9	0	36
K. Stanford	9	195	21.7	0	29
K. Moore	9	181	20.1	0	37
K. Sharpe	1	11	11.0	0	11
PUNT RETURI Player	NS No.	Yds	Ava	TD	La
R. Hamilton	20	311	15.6	1	68
P. Erdoliac	2	20	6.7	0	11

Player	No.	Yds	Avg	TD	Lg
INTERCEPTIO	NS				
S. Landrum	0	3	0.0	0	3
K. Stanford	1	12	12.0	0	12
B. Erdeljac	3	20	6.7	0	11
R. Hamilton	20	311	15.6	1	68

No.	Yds	Avg	TD	Lg
1	20	20.0	1	20
1	13	13.0	0	13
1	3	3.0	0	3
1	0	0.0	0	_
1	0	0.0	0	_
1	0	0.0	0	_
1	0	0.0	0	-
	No. 1 1 1 1 1 1 1 1 1 1 1 1 1 1	1 20	1 20 20.0 1 13 13.0 1 3 3.0 1 0 0.0 1 0 0.0 1 0 0.0	1 20 20.0 1 1 13 13.0 0 1 3 3.0 0 1 0 0.0 0 1 0 0.0 0 1 0 0.0 0 1 0 0.0 0

ı	FIELD GOAL	.S								
ı	Player	FGM-A	Pct	1-19	20-29	30-394	0-49	50+	Lg	Blk
l	B. Garber	6-9	.667	0-0	2-2	2-4	2-2	0-1	48	0

TOTAL OFFENS	SE LEAD	ERS				
Player	G	Plays	Rush	Pass	Total	Avg/G
D. Bryant	11	467	15	2,454	2,469	224.5
C. Douglas	11	220	841	0	841	76.5
A. Wade	11	64	249	0	249	22.6

ALL PURPOSE	YARDA	GE LEAD	ERS					
Player	G	Rush	Rec	PR	KOR	IR	Total	Avg/G
C. Douglas	11	841	233	0	775	0	1,849	168.1
B. Erdeljac	11	3	684	20	0	0	707	64.3
M. Hart	10	0	476	0	0	0	476	47.6

TACKLE LEADERS							
Player	G	UA	Α	Tot	TFL/Yds	Sacks/Yds	PBU
R. Fowler	11	70	57	127	7.0-24	3.0-16	1
J. Small	11	52	31	83	4.0-10	0.0-0	3
J. Scharrer	10	45	24	69	7.0-14	1.0-8	1
J. Kreider	11	38	16	54	2.0-3	0.0-0	3
T. Smith	11	41	12	53	1.0-3	0.0-0	2
K. Stanford	11	42	6	48	5.0-13	0.0-0	7
C. Porter	11	29	18	47	6.0-27	0.0-0	1
R. Hamilton	11	45	2	47	2.0-7	0.0-0	9
M. Zielinski	11	34	12	46	5.0-15	2.0-9	2
B.J. Hill	11	35	11	46	3.0-6	0.0-0	1
N. Krill	11	33	12	45	7.0-31	2.0-14	1
A. Green	11	24	12	36	1.0-2	0.0-0	3
A. Roberts	11	20	12	32	3.0-3	1.0-1	3
M. Harris	11	22	9	31	2.0-4	0.0-0	0
S. Johnson	11	21	10	31	5.0-11	2.0-7	0
G. Aguanno	10	17	9	26	4.0-8	1.0-3	0
P. Alexander	10	12	13	25	0.0-0	0.0-0	2

CAUSED FUMBLES R. Fowler 3, T. Smith 2, M. Zielinski 2, R. Hamilton 1, S. Johnson 1,

R. Roberts 1, J. Small 1

FUMBLE RECOVERIES

N. Krill 2, C. Porter 2, J. Small 2, A. Green 1, S. Johnson 1, M. Zielinski 1

Overall Record: 2-10 ACC: 0-8 (9th)

Head Coach: Carl Franks

Assistant Coaches: Ted Roof (DC), Scott Brown (DL), Fred Chatham (RB/RC), Louis Clyburn (TE), Denny Creehan (DB), Aubrey Hill (WR), Rich McGeorge (OL), Jim Pry (OB), Brad Sherrod (ILB) Starting Lineup: OFFENSE: OB Adam Smith, TB Chris Douglas, TE Andy Roland, WR Senterrio Landrum, WR Khary Sharpe, WR Lance Johnson, LT Drew Strojny, LG Daryl Lewis, C Luke Bayer, RG Rusty Wilson, RT Christian Mitchell; DEFENSE: DE Micah Harris, DT Matt Zielinski, DT Orrin Thompson, DE Shawn Johnson, LB Jamyon Small, LB Ryan Fowler, LB Brendan Dewan, CB Brian Greene, S Terrell Smith, S Alex Green, CB Kenneth Stanford; SPECIAL TEAMS: K Brent Garber, P Trey McDonald, LS Seth Carter

Captains: Ryan Fowler, Jamyon Small & Drew Strojny | Team MVP: Alex Wade Alf-ACC: Ryan Fowler™, Shawn Johnson¹, Alex Wade², Matt Zielinski™

All-America: - | Academic All-America: Shawn Johnson²

Miscellaneous Awards: -

A 31 E	East Carolina	Н	W	23-16	23,276	Dewan 12 tackles, 3.0 TFL, FR & 28-yard INT return for TD; Duke snaps 23-game losing streak; Duke led 20-0 in 2nd quarter; Garber 3 FGs
S 7	Louisville	Н	L	3-40	25,486	LOU QB Ragone 23-34, 258 yards & 2 TDs; Halftime: LOU, 26-3; Total offense: Duke 175, LOU 452; LOU 6.0 QB sacks; Duke 0-15 3rd down
S 14 I	Northwestern	Α	L	21-26	22,910	NW QB Basanez GW 1-yard TD rush (10:39; 4th); Wade 25-134 rushing; Smith 2 TD passes; Johnson 4.0 TFL; Total offense: Duke 428, NW 430
S 21	Florida State (-/5)	Α	L	17-48	82,397	FSU OB Rix 16-22, 244 yards & 2 TDs; FSU WR Boldin 7-110 receiving & 1 TD; FSU 517 total yards & 30 1st downs; Dapolito 2 TD passes
S 28	Navy	Α	W	43-17	31,647	Wade 21-123 rushing & 2 TDs; Duke 40 straight points to erase 10-3 deficit; Rushing yards: Duke 288, NAVY 240 (N: 304.7 avg. entering game)
05 \	Virginia	Н	L	22-27	17,638	UVA OB Schaub 27-45, 315 yards & 1 TD; Rushing yards: Duke 2, UVA 150; Smith 26-42, 256 yards & 2 TDs; UVA CB Curry INT (0:00; 4th)
0 12 N	Wake Forest	Α	L	10-36	25,856	WF 2 non-offensive TDs in 1st quarter; Wade 23-165 rushing & 1 TD; Duke 59 total yards in 2nd half; Total offense: Duke 338, WF 224
0 19	N.C. State (-/13)	Α	L	22-24	51,500	NCS OB Rivers 26-37, 364 yards & 2 TDs; Garber 65-yard FGA short (:00; 4th) after successful onside kick; Smith 28-41, 353 yards & 1 TD
0 26	Maryland	Н	L	12-45	23,451	MD QB McBrien 16-21, 264 yards & 2 TDs + 1 TD rush; Halftime: MD, 31-0; Johnson 7-69 receiving & 1 TD; Fowler 13 tackles; Stanford 1 INT
N 2	Clemson	Н	L	31-34	16,479	CLEM K Hunt GW 21-yard FG (:08; 4th); CLEM 24 points in 4th; CLEM 0B Whitehurst 34-52, 420 yards & 4 TDs; Smith 23-44, 290 yards & 3 TDs
N 16 (Georgia Tech	Α	L	2-17	41,335	GT RB Clinkscale 22-71 rushing & 2 TDs; Zero combined 2nd half points; Douglas 12-77 rushing; Fowler 17 tackles; GT 4.0 QB sacks
N 23	North Carolina	Н	L	21-23	33,002	UNC K Orner GW 47-yard FG (:00; 4th); Landrum 33-yard TD pass from Smith & Garber PAT gave Duke 21-20 lead (:53; 4th); Wade 25-138 rush

1	st	2nd	3rd	4th	OT.	Total
Duke 3	38	76	44	69	-	227
Opponents :	77	112	63	101	-	353
TEAM STATISTI	cs			Duke	Opp	onents
SCORING				227		353
Points Per Gar	me			18.9		29.4
FIRST DOWNS				220		235
Rushing				106		85
Passing				99		125
Penalty				14		25
RUSHING YARD	ACE			1,901		1,446
Yards gained r		20		2,299		1,848
Yards lost rus		iy		398		402
Rushing Atter				487		402
Average Per R				3.9		3.4
Average Per G	ame			158.4		120.5
TDs Rushing				8		20
PASSING YARDA	AGE			2,399		3,056
Comp-Att-Int			206	5-385-13	245	-407-12
Average Per P				6.2		7.5
Average Per C				9.2		12.5
Average Per G	ame			199.9		254.7
TDs Passing				18		18
TOTAL OFFENSI	E			4,300		4,502
Total Plays				872		832
Average Per I	Play			4.9		5.4
Average Per (Game	•		358.3		375.2
KICK RETURNS: ‡	t-Yar	ds		40-685		31-711
PUNT RETURNS:	#-Yar	ds		32-187		42-378
INT RETURNS: #-	Yards	5		12-82		13-132
KICK RETURN AV	ERAG	E		17.1		24.9
PUNT RETURN AV	/ERA	GE		5.8		9.0
INT RETURN AVEI	RAGE			6.8		10.2
FUMBLES-LOST				21-10		23-13
PENALTIES-Yards				65-532		87-726
Average Per G				44.3		60.5
PUNTS-Yards			-	70-2,651		_
Average Per P	unt			37.9		
Net punt avera				-		_
KICKOFFS-Yards	90					
Average Per K	ick					
Net kick avera				_		
TIME OF POSSESS		Gamo		32:04		27:56
3RD-DOWN Conve				73/199		72/174
3rd-Down Pct		13		37%		41%
4TH-DOWN Conve				9/21		7/14
	21 2101	15				
4th-Down Pct			-	43%		50%
SACKS BY-Yards	ODE	,		0.5-226		
TOUCHDOWNS SC				27		44
FIELD GOALS-ATT	LMP1	15		14-27		16-22
ON-SIDE KICKS						
RED-ZONE SCORE						
RED-ZONE TOUCH PAT-ATTEMPTS	IDOW	NS		_		_
			(21-2	24) 88%	(39-4	21 0207

RUSHING									
Player	G	Att	Gain	Loss	Net	Avg	TD	Lg	Avg/G
A. Wade	12	201	1,103	34	979	4.9	4	43	81.6
C. Douglas	11	131	662	22	640	4.9	2	46	58.2
S. Landrum	12	16	151	1	150	9.4	1	69	12.5
C. Dapolito	9	38	149	61	88	2.3	1	29	9.8
M. Ruff	9	17	71	1	70	4.1	0	10	7.8
R. Elliott	12	4	67	0	67	16.8	0	51	5.6
K. Sharpe	11	7	28	1	27	3.9	0	13	2.5
C. Dargan	3	4	26	3	23	5.8	0	18	7.7
C. Wispelwey	6	3	16	21	-5	-1.7	0	9	-0.3
TEAM	12	3	0	5	-5	-1.7	0	-	-0.2
B. Garber	12	1	0	14	-14	-14.0	0	-	-1.2
A. Smith	12	62	116	235	-119	-1.9	0	22	-9.9

PASSING								
Player	G	Effic	C-A-I	Pct	Yds	TD	Lg	Avg/G
A. Smith	12	118.90	174-308-9	.565	2,031	12	54	169.2
C. Dapolito	9	83.55	26-67-4	.388	295	4	34	32.8
C. Wispelwey	6	212.53	5-6-0	.833	53	1	24	8.8
D. Scott	11	299.00	1-2-0	.500	20	1	20	1.8
TEAM	12	0.00	0-2-0	.000	0	0	0	0.0

RECEIVING							
Player	G	No.	Yds	Avg	TD	Lg	Avg/G
K. Sharpe	11	30	458	15.3	6	54	41.6
S. Landrum	12	29	294	10.1	3	36	24.5
L. Johnson	11	25	262	10.5	2	26	23.8
A. Roland	12	22	344	15.6	2	41	28.7
R. Love	8	22	238	10.8	1	22	29.8
C. Douglas	11	21	254	12.1	3	45	23.1
C. Powell	12	20	259	12.9	1	34	23.5
A. Wade	12	20	159	7.9	0	17	13.2
R. Elliott	12	9	76	8.4	0	30	11.7
Z. Novak	12	1	8	8.0	0	8	0.7
M. Wigal	9	1	6	6.0	0	6	0.7
A. Smith	12	1	-12	-12.0	0	-	-1.0

SCORING									
Player	TD	FG	Kick	Rush	Rcv	Pass	Dxp	Saf	Pts
B. Garber	0	14-26	21-23	0-0	0	0-0	0	0	63
K. Sharpe	6	0-0	0-0	0-0	0	0-0	0	0	36
C. Douglas	5	0-0	0-0	0-0	0	0-0	0	0	30
S. Landrum	4	0-0	0-0	0-0	0	0-0	0	0	24
A. Wade	4	0-0	0-0	0-0	0	0-0	0	0	24
L. Johnson	2	0-0	0-0	0-0	0	0-0	0	0	12
A. Roland	2	0-0	0-0	0-0	0	0-0	0	0	12
C. Dapolito	1	0-0	0-0	0-0	0	0-0	0	0	6
B. Dewan	1	0-0	0-0	0-0	0	0-0	0	0	6
C. Powell	1	0-0	0-0	0-0	0	0-0	0	0	6
R. Love	1	0-0	0-0	0-0	0	0-0	0	0	6
TEAM	0	0-1	0-0	0-0	0	0-0	0	1	2
M. Brooks	0	0-0	0-1	0-0	0	0-0	0	0	0
A. Smith	0	0-0	0-0	0-0	0	0-1	0	0	0

Player	No.	Yds	Avg	Lg	TB	FC	i20	50÷	Blk
T. McDonald	49	1,923	39.2	64	5	4	11	-	1
M. Brooks	14	470	33.6	48	1	3	3	-	0
KICKOFF RET	JRNS								

PUNTING

KICKUFF KEI	UNNS				
Player	No.	Yds	Avg	TD	Lg
R. Elliott	17	294	17.3	0	27
S. Landrum	12	12	234	0	31
C. Douglas	7	125	17.9	0	29

PUNT RETUR	NS				
Player	No.	Yds	Avg	TD	Lg
K. Sharpe	26	162	6.2	0	21
INTERCEPTIO	NS				
Player	No.	Yds	Avg	TD	Lq
A. Green	3	31	10.0	0	31
T. Smith	3	17	5.7	0	11
K. Stanford	3	-7	-2.3	0	-
B. Greene	1	0	0.0	0	-
B. Dewan	1	28	28.0	1	28
T. George	1	13	13.0	0	13

ı	FIELD GOA	LS								
ı	Player	FGM-A	Pct	1-19	20-29	30-394	0-49	50+	Lg	Blk
	B. Garber	14-27	.519	0-0	7-8	0-3	4-8	3-7	56	2

TOTAL OFFEN	SE LEAD	ERS				
Player	G	Plays	Rush	Pass	Total	Avg/G
A. Smith	12	370	-119	2,031	1,912	159.3
A. Wade	12	201	979	0	979	81.6
C. Douglas	11	131	640	0	640	58.2

ALL PURPOSE	YARDA	GE LEAD	ERS					
Player	G	Rush	Rec	PR	KOR	IR	Total	Avg/G
A. Wade	12	979	159	0	0	0	1,138	94.8
C. Douglas	11	640	254	0	125	0	1,019	92.6
C Landrum	12	150	20/	۸	22/	0	678	56.5

PBU 4 3 3 7 2
4 3 3 7
3 3 7
3 7
2
2
2
11
2
2
1
2
0
2
0
0
0
1
0
0
0

CAUSED FUMBLES

M. Zielinski 3, A. Green 2, B. Greene 2, A. Roland 2, B. Benion 1, B. Dewan 1, R. Fowler 1, J. Kimbrough 1, A. Roberts 1, T. Smith 1, O. Thompson 1

FUMBLE RECOVERIES

T. Smith 4, A. Roberts 2, B. Dewan 1, M. Ruff 1, J. Small 1, K. Stanford 1, M. Thompson 1, O. Thompson 1, M. Zielinski 1

2003

Overall Record: 4-8 ACC: 2-6 (8th)

Head Coach: Carl Franks

Assistant Coaches: Jim Pry (OC/OB), Ted Roof (DC/DB), Scott Brown (OL), Fred Chatham (RB/RC), Louis Clyburn (TE), Aubrey Hill (WR), Rich McGeorge (OL), Brad Sherrod (ILB), Don Yanowsky (OLB/ST)

Starting Lineup: OFFENSE: OB Mike Schneider, TB Chris Douglas, WR Senterrio Landrum, WR Reggie Love, WR Lance Johnson, TE Andy Roland, LT Drew Strojny, LG Daryl Lewis, C Luke Bayer, RG Rusty Wilson, RT Christian Mitchell; DEFENSE: DE Micah Harris, DT Matt Zielinski, DT Orrin Thompson, DE Phillip Alexander, LB Ryan Fowler, LB Guiseppe Aguanno, LB Brendan Dewan, CB Brian Greene, S Terrell Smith, S Alex Green, CB Kenneth Stanford; SPECIAL TEAMS: K Brent Garber, P Trey McDonald, LS Seth Carter

Captains: Ryan Fowler, Terrell Smith, Drew Strojny & Alex Wade | Team MVPs: Chris Douglas, Ryan Fowler & Terrell Smith

All-ACC: Chris Douglas¹, Ryan Fowler², Terrell Smith², Matt Zielinski¹

All-America: - | Academic All-America: -

Freshman All-America: Ben Patrick²

Miscellaneous Awards: ACC Jim Tatum Award (Chris Douglas)

NOTE: Carl Franks was dismissed on October 19; Ted Roof served as interim head coach for the final 5 games; Roof was named head coach on December 6

TEAM

A 30	Virginia (-/18)	Α	L	0-27	61,737	UVA RB Lundy 21-88 rushing & 1 TD; UVA TE Miller 5-52 receiving; Douglas 19-89 rushing & becomes Duke career all-purpose yards leader
S 6	Western Carolina	Н	W	29-3	18,022	Smith 13-20, 120 yards & 2 TDs; Douglas 22-106 rushing & 1 TD; Rushing yards: Duke 215, WCU 4; TOs: Duke 0, WCU 4; Duke 39:15 TOP
S 13	Rice	Н	W 01	27-24	18,742	OT: Garber 30-yard GW FG & RICE K Skeen 34-yard FGA wide left; Douglas 18-110 & 1 TD; Total offense: Duke 410, RICE 407; RICE 346 rush yards
S 20	Northwestern	Н	L	10-28	21,143	NW RB Wright 27-149 & 2 TDs; Total offense: Duke 298, NW 463; Halftime: NW, 14-7; Schneider 12-24, 130 yards & 1 TD; Alexander 5.0 TFL
S 27	Florida State (-/6)	Н	L	7-56	24,370	FSU OB Rix 16-25, 274 yards & 2 TDs; FSU 14 points in each quarter; Total offense: Duke 275, FSU 424; Douglas 19-48 rushing & 1 TD
0 11	Maryland	Α	L	20-33	50,084	MD QB McBrien 18-32, 238 yards & 1 TD; MD K Novack 4 FGs; MD led 27-0 after 3 quarters; Duke 20 points in 4th; Schneider 270 pass yards
0 18	Wake Forest	Н	L	13-42	17,314	WF RB Barclay 22-163 rushing & 3 TDs; Halftime: WF, 42-0; WF 256 rush yards; Wade 11-62 rushing; HC Carl Franks dismissed Sunday, 0 19
0 25	N.C. State	Н	L	21-28	27,614	NCS OB Rivers 23-31, 369 yards & 3 TDs; NCS WR Hall 8-142 receiving & 3 TDs; Douglas 25-125 rushing; Zielinski 12 tackles; NCS 9.0 TFL
N 1	Tennessee (-/19)	Α	L	6-23	104,772	TENN K Wilhoit 3 FGs (45, 38 & 29); Halftime: 6-6; Total offense: Duke 299, TENN 355; Douglas 29-128 rushing; Zielinski 3.0 TFL & 2.0 QB sacks
N 8	Georgia Tech	Н	W	41-17	12,976	Douglas 30-218 rushing & 2 TDs; Duke snaps 30-game ACC losing streak; Ruff 42-yard INT return for TD; Stanford 11 tackles & 1 INT
N 15	Clemson	Α	L	7-40	70,000	CLEM QB Whitehurst 27-40, 331 yards & 3 TDs; Halftime: CLEM, 24-0; Douglas 16-62 rushing & becomes Duke career rushing yards leader
N 22	North Carolina	Α	W	30-22	48,000	Douglas 27-119 rushing & 1 TD; Dargan 17-52 rushing & 2 TDs; Halftime: Duke, 22-0; Zielinski sack of QB Durant ends UNC final drive (2:00; 4th)

1	st	2nd	3rd	4th	OT.	Total
Duke :	39	61	29	79	3	211
Opponents	97	85	75	86	0	343
TEAM STATISTI	cs			Duke	Opp	onents
SCORING				211		343
Points Per Gai	me			17.6		28.6
FIRST DOWNS				239		223
Rushing				123		97
Passing				99		117
Penalty				17		9
RUSHING YARD	ΔGF			2,065		1,896
Yards gained i	_	na		2,458		2,167
Yards lost rus		19		393		271
Rushing Atten				546		430
Average Per R				3.8		4.4
Average Per G				172.1		158.0
TDs Rushing	unic			16		24
PASSING YARD	AGE			2,051		2,603
Comp-Att-Int	IOL		17	6-359-8	20	7-351-11
Average Per P	228			5.7		7.4
Average Per C				11.7		12.6
Average Per G				170.9		216.9
TDs Passing	unic			8		15
TOTAL OFFENSI	E			4,116		4,499
Total Plays				905		781
Average Per	Plav			4.5		5.8
Average Per		1		343.0		374.9
KICK RETURNS: ‡				41-943		28-576
PUNT RETURNS:				33-178		38-307
INT RETURNS: #-	Yards	;		11-67		8-197
KICK RETURN AV				23.0		20.6
PUNT RETURN AV				5.4		8.1
INT RETURN AVE	RAGE			6.1		24.6
FUMBLES-LOST				17-9		18-10
PENALTIES-Yards				72-535		80-718
Average Per G				44.6		59.8
PUNTS-Yards			7	0-2,754	5	9-2,464
Average Per P	unt			39.3		41.8
Net punt aver				-		_
KICKOFFS-Yards				_		_
Average Per K	ick			_		_
Net kick avera				_		_
TIME OF POSSESS		Game		33:03		26:57
3RD-DOWN Conve				66/192		57/157
3rd-Down Pct				34%		36%
4TH-DOWN Conve	rsion	ıs		11/23		9/15
4th-Down Pct	,,,,,,,,,,,,,,,,,,,,,,,,,,,,,,,,,,,,,,,			48%		60%
SACKS BY-Yards				19-100		35-239
TOUCHDOWNS SC	ORF)		25		43
FIELD GOALS-ATT				13-21		14-17
ON-SIDE KICKS	_m11 1			13 21		- 17
RED-ZONE SCORE						_
RED-ZONE TOUCH		NS				_
PAT-ATTEMPTS	1001	113	(20-2	22) 91%	(A1-A	2) 98%

RUSHING									
Player	G	Att	Gain	Loss	Net	Avg	TD	Lg	Avg/G
C. Douglas	12	236	1,181	43	1,138	4.8	6	50	94.8
C. Dargan	11	69	278	14	264	3.8	5	25	24.0
A. Wade	9	58	265	13	252	4.3	2	25	28.0
M. Schneider	10	84	340	159	181	2.2	1	20	18.1
S. Landrum	12	24	172	11	161	6.7	0	24	13.4
C. Dapolito	6	29	117	32	85	2.9	0	18	14.2
A. Fryer	4	8	25	0	25	3.1	0	7	6.2
R. Elliott	11	3	10	0	10	3.3	0	4	0.9
D. Adams	9	1	0	2	-2	-2.0	0	-	-0.2
K. Sharpe	10	7	20	30	-10	-1.4	0	12	-1.0
A. Smith	7	21	50	68	-18	-0.9	2	14	-2.6
TEAM	7	6	0	21	-21	-3.5	0	-	-3.0
PASSING									
Player	G	Effic	:	C-A-	l Pc	t Yd	ls TD	Lg	Avg/G
M. Schneider	10	96.48	3 9	97-208-6	.46	6 1,22	0 4	40	122.0
A. Smith	7	102.76	5	49-94-0	.52	1 48	8 2	34	69.7
C. Dapolito	6	113.73	3	30-54-2	2 .55	6 34	3 2	31	57.2
D. Scott	9	0.00)	0-2-0	.00	0	0 0	_	0.0

RECEIVING							
Player	G	No.	Yds	Avg	TD	Lg	Avg/G
R. Love	12	27	290	10.7	4	40	24.2
L. Johnson	12	23	247	10.7	1	32	20.6
K. Sharpe	10	23	233	10.1	0	30	23.3
C. Douglas	12	20	212	10.6	0	36	17.7
B. Patrick	10	17	218	12.8	1	26	21.8
A. Roland	12	14	254	18.1	1	34	21.2
A. Wade	9	11	131	11.9	0	16	14.6
S. Landrum	12	11	101	9.2	0	33	8.4
C. Powell	11	9	134	14.9	0	26	12.2
C. Dargan	11	8	64	8.0	0	12	5.8
R. Elliott	11	7	92	13.1	1	28	8.4
A. Fryer	4	3	33	11.0	0	13	8.2
D. Adams	9	1	21	21.0	0	21	2.3
J. Pastore	6	1	13	13.0	0	13	2.2
D. Scott	9	1	8	8.0	0	8	0.9

0-1-0 .000

0 0

0.00

SCORING									
Player	TD	FG	Kick	Rush	Rcv	Pass	Dxp	Saf	Pts
C. Douglas	6	0-0	0-0	0-0	0	0-0	0	0	36
M. Brooks	0	6-9	15-17	0-0	0	0-0	0	0	33
C. Dargan	5	0-0	0-0	0-0	0	0-0	0	0	30
B. Garber	0	7-12	5-5	0-1	0	0-0	0	0	26
R. Love	4	0-0	0-0	0-0	0	0-0	0	0	24
A. Smith	2	0-0	0-0	0-0	0	0-0	0	0	12
A. Wade	2	0-0	0-0	0-0	0	0-0	0	0	12
L. Johnson	1	0-0	0-0	0-0	1	0-0	0	0	8
R. Elliott	1	0-0	0-0	0-0	0	0-0	0	0	6
B. Patrick	1	0-0	0-0	0-0	0	0-0	0	0	6
A. Roland	1	0-0	0-0	0-0	0	0-0	0	0	6
M. Ruff	1	0-0	0-0	0-0	0	0-0	0	0	6
M. Schneider	1	0-0	0-0	0-1	0	0-0	0	0	6

PUNTING									
Player	No.	Yds	Avg	Lg	TB	FC	i20	50+	Blk
T. McDonald	55	2236	40.7	56	0	4	15	-	0
M. Brooks	15	518	34.5	43	4	1	8	-	0

Player	No.	Yds	Avg	TD	Lg
S. Landrum	25	709	28.4	0	63
R. Elliott	7	121	17.3	0	32
C. Douglas	5	93	18.6	0	22
M. Ruff	1	14	14.0	0	14
B. Dewan	1	6	6.0	0	6
K. Felder	1	0	0.0	0	-
J. Edwards	1	0	0.0	0	-
PUNT RETURN	IS				
Player	No.	Yds	Avg	TD	Lg
L. Johnson	21	105	5.0	0	24
J. Pastore	11	65	5.9	0	16
D. Bryant	1	8	8.0	0	8

Player	No.	Yds	Avg	TD	Lg
T. George	2	2	1.0	0	2
A. Green	2	4	2.0	0	4
J. Talley	2	0	0.0	0	-
M. Ruff	1	42	42.0	1	42
K. Stanford	1	19	19.0	0	19
G. Aguanno	1	0	0.0	0	-
B. Dewan	1	0	0.0	0	_
B. Greene	1	0	0.0	0	-

LILLD OOM									
Player	FGM-A	Pct	1-19	20-29	30-394	0-49	50+	Lg	Blk
B. Garber	7-12	.583	0-0	2-2	1-1	3-7	1-2	54	3
M. Brooks	6-9	.667	1-1	1-1	3-6	1-1	0-0	44	0
M. BIOOKS	6-9	100.	171	171	3-0	1-1	0-0	44	

IDIAL OFFENSE LEADERS											
Player	G	Plays	Rush	Pass	Total	Avg/G					
M. Schneider	10	292	181	1,220	1,401	140.1					
C. Douglas	12	236	1,138	0	1,138	94.8					
A. Smith	7	115	-18	488	470	67.1					

ALL PURPOSE YARDAGE LEADERS											
Player	G	Rush	Rec	PR	KOR	IR	Total	Avg/G			
C. Douglas	12	1,138	212	0	93	0	1,443	120.2			
S. Landrum	12	161	101	0	709	0	971	80.9			
A Wado	10	252	131	0	n	n	383	42.6			

TACKLE LEADERS							
Player	G	UA	Α	Tot	TFL/Yds	Sacks/Yds	PBU
T. Smith	12	75	65	140	8.0-18	1.0-3	1
R. Fowler	12	79	57	136	12.5-30	0.5-1	4
B. Dewan	12	47	44	91	2.5-6	0.5-3	3
M. Zielinski	12	58	17	75	18.0-49	7.0-34	4
K. Stanford	12	46	17	63	3.0-6	0.0-0	12
G. Aguanno	12	29	31	60	8.0-25	1.0-7	1
P. Alexander	12	42	17	59	18.5-79	6.5-45	5
A. Green	12	34	22	56	3.5-5	0.0-0	8
M. Ruff	12	25	15	40	5.0-19	1.0-8	0
D. White	12	23	16	39	1.0-11	0.0-0	0
B. Greene	12	32	5	37	3.0-6	0.0-0	5
M. Harris	10	14	18	32	5.5-18	2.5-14	4
J. Talley	12	17	15	32	0.0-0	0.0-0	3

CAUSED FUMBLES M. Zielinski 3, P. Alexander 2, M. Harris 2, C. Camero 1, B. Dewan 1, J. Edwards 1, R. Fowler 1, T. McDonald 1, T. Smith 1, K. Stanford 1

FUMBLE RECOVERIES P. Alexander 2, B. Dewan 2, R. Fowler 2, T. Smith 2, O. Thompson 2, M. Zielinski 1

2004
Head Coach: Ted Roof

Overall Record: 2-9 ACC: 1-7 (t10th)

Assistant Coaches: David Kelly (Assoc. HC/WR), Glenn Spencer (Asst. HC/DB/RC), Marty Galbraith (OC/TE), Jerry Azzinaro (Co-DC), Scott Brown (Co-DC/DL), Fred Chatham (RB/ST), Tom Knotts (QB), Brad Sherrod (LB), Don Yanowsky (OL)

Starting Lineup: OFFENSE: OB Mike Schneider, TB Cedric Dargan, TE Andy Roland, TE Ben Patrick, WR Ronnie Elliott, WR Corey Thompson, LT Jim Moravchik, LG Chris Best, C Dan Mooney, RG Tyler Krieg, RT Christian Mitchell; DEFENSE: DE Eli Nichols, DT Orrin Thompson, DT Casey Camero, DE Justin Kitchen, LB Brendan Dewan, LB Guiseppe Aguanno, LB Malcolm Ruff, CB John Talley, S Alex Green, S Brian Greene, CB Kenneth Stanford; SPECIAL TEAMS: K Matt Brooks, P Trey McDonald, LS Seth Carter

Captains: Giuseppe Aguanno, Phillip Alexander, Chris Dapolito & Kenneth Stanford | Team MVP: Giuseppe Aguanno

All-ACC: John Talley²

All-America: — | Academic All-America: — Freshman All-America: Chris Davis²

Miscellaneous Awards: -

S 4	Navy	Α	L	12-27	29,027	NAVY QB Polanco 23-130 rushing & 1 TD; NAVY FB Eckel 23-100 rushing & 2 TDs; Halftime: 6-6; Dargan 20-114 rushing; TOs: Duke 0, NAVY 3
S 11	Connecticut	Α	L	20-22	40,000	UCONN K Nuzie GW 21-yard FG (3:40; 4th); Brooks 36-yard FGA wide left (:06; 4th); UCONN 16 straight points to erase 20-6 4th quarter deficit
S 18	Virginia Tech	Α	L	17-41	65,115	VT 1st ACC game; VT OB Randall 12-24, 138 yards & 1 TD; Halftime: VT, 24-7; Total offense: Duke 197, VT 422; Wright 2-68 receiving
S 25	Maryland (-/23)	Н	L	21-55	16,298	MD QB Statham 22-37, 362 yards & 4 TDs; Total offense: Duke 185, MD 685; Davis 94-yard KOR for TD; Talley 85-yard INT return for TD
0 2	The Citadel	Н	W	28-10	16,814	Schneider 17-24, 190 yards & 2 TDs; Roland 3-39 receiving & 2 TDs; Total offense: Duke 397, CIT 281; Greene 11 tackles & 1 INT
0 16	Georgia Tech	Α	L	7-24	46,856	GT RB Daniels 24-114 rushing & 1 TD; GT WR Johnson 6-92 receiving & 1 TD; Total offense: Duke 184, GT 330; Schneider 9-20, 81 yards
0 23	Virginia (-/14)	Н	L	16-37	24,157	UVA RB Pearman 38-223 rushing & 1 TD; UVA scores final 14 points; Rushing yards: Duke 81, UVA 348; Patrick 5-97 receiving
0 30	Wake Forest	Α	L	22-24	25,762	WF RB Barclay 26-134 rushing & 1 TD; Elliott 3-yard TD pass from Schneider & Brooks PAT (1:04; 4th); Duke failed onside kick (1:02; 4th)
N 6	Florida State (-/13)	Α	L	7-29	80,598	FSU K Cismesia 5 FGs; Halftime: FSU, 9-7; Total offense: Duke 230, FSU 494; TOs: Duke 5, FSU 1; Lowe 7 tackles, 2.0 TFL & 1 INT
N 13	Clemson	Н	W	16-13	24,714	Brooks GW 53-yard FG (:00; 4th); McCormick INT of CLEM QB Whitehurst (1:07; 4th) set up GW drive (4-6, 1:07); Total offense: Duke 234, CLEM 250
N 20	North Carolina	Н	L	17-40	30,541	UNC RB Scott 26-144 rushing & 2 TDs; Halftime: UNC, 20-17; Schneider 19-34, 181 yards; Stanford 70-yard blocked FG return for TD

	1st	2nd	3rd	4th	OT	Total
Duke	57	40	32	37	-	166
Opponents	42	83	82	75	-	282
TEAM STATIS	TICS			Duke	Орр	onents
SCORING				166		282
Points Per G	ame			16.6		28.2
FIRST DOWNS				147		207
Rushing				52		114
Passing				80		85
Penalty				15		8
RUSHING YAR	DAGE			982		2,198
Yards gaine	d rushir	ng		1,336		2,393
Yards lost ru	ushing			354		195
Rushing Att	empts			361		448
Average Per	Rush			2.7		4.9
Average Per	Game			98.2		219.8
TDs Rushing	1			6		18
PASSING YAR	DAGE			1,704		2,007
Comp-Att-In	t		161	-279-10	145	-253-15
Average Per	Pass			6.1		7.9
Average Per	Catch			10.6		13.8
Average Per	Game			170.4		200.7
TDs Passing				10		12
TOTAL OFFEN	SE			2,686		4,205
Total Plays				640		701
Average Pe	r Play			4.2		6.0
Average Pe	r Game	!		268.6		420.5
KICK RETURNS	: #-Yard	İs		45-965		35-539
PUNT RETURNS	S: #-Yar	ds		12-76		34-237
INT RETURNS:	#-Yards			15-246		10-85
KICK RETURN A	AVERAG	E		21.4		15.4
PUNT RETURN	AVERAG	E		6.3		7.0
INT RETURN AV	'ERAGE			16.4		8.5
FUMBLES-LOST				18-12		19-10
PENALTIES-Yar				54-386		64-601
Average Per	Game			38.6		60.1
PUNTS-Yards			60)-2,300	:	37-1,441
Average Per				38.3		38.9
Net punt av				34.4		36.9
KICKOFFS-Yard						_
Average Per				-		_
Net kick ave						
TIME OF POSSE				30:47		29:12
3RD-DOWN Cor		ıs		46/144		49/130
3rd-Down P				32%		38%
4TH-DOWN Cor		IS		11/15		5/12
4th-Down P				73%		42%
SACKS BY-Yard				11-53		33-237
TOUCHDOWNS				19		32
FIELD GOALS-A		S		12-18		20-23
ON-SIDE KICKS						
RED-ZONE SCO						
RED-ZONE TOU	CHDOW	NS		_		_
PAT-ATTEMPTS			(16-1	7) 94%	(30-3	2) 94%

	_						•		_	_
RUSHING	_									-
Player	<u>G</u> _	Att	Gain	Loss	Net		TD	Lg	A۱	/g/G
C. Dargan	6	116	438	24	414	3.6	1	47		69.0
J. Boyle	<u>8</u> 5	47	220	8	212	4.5	0	83		26.5
A. Fryer		39	115	7	108	2.8		9	_	21.6
R. Drummer	7	23	95	5	90	3.9	0	24		12.9
D. Adams	7	10	78	1	77	7.7	0	28		11.0
T. Ball	10	15	55	1	54	3.6	_	12		5.4
C. Dukes	<u>6</u> 8	16 23	69	21 47	48 23	3.0	1	16 21		8.0
C. Dapolito			70			1.0			_	2.9
J. Wright	10	1	9	0	9	9.0	0	9		0.9
R. Elliott	10	1	4	0	4	4.0	0	4		0.4
C. Young	10	1	3	0	3	3.0	0	3		0.3
A. Roland	10	0	-5	0	-5 -9	0.0	0	_		-0.5
S. Landrum	7	1	0	9		-9.0	0		_	-1.3
M. Schneider	10	63	185	227	-42	-0.7	2	23	_	-4.2
DACCINO										
PASSING		F46:-			D-4	V.1.	TD		۸.	IC
Player M. Cabacidas	G	Effic		C-A-I	Pct		TD	Lg		/g/G
M. Schneider	10	118.02		31-219-6	.598			45		34.6
C. Dapolito	8	93.25		20-37-2	.541			47		22.6
C. Dukes	6	96.3		6-17-1	.353			35		18.0
T. McDonald	10 7	175.60		2-2-0	1.000	18		9		1.8
D. Adams		314.20		2-2-0	1.000			31		7.3
C. Dargan	6	200.00		0-0-1	.000		0		_	0.0
RECEIVING										
Player	G	No.	,	/ds	Avg	TD		.q	۸.	rg/G
B. Patrick	10	30		297	9.9	<u>- 1</u>		.y 15	A	29.7
R. Elliott	10	25		284	11.4	<u>_</u>		33	_	28.4
A. Roland	10	19		226	11.9	3		17		22.6
J. Wright	10	17			18.8	<u>3</u>		+ <i>r</i> 35	_	31.9
	9	15		163	10.9	1		13		18.1
C. Thompson D. McCormick	9	14		113	8.1	0		26	_	12.6
R. Drummer	7	8		64	8.0	1		20	_	9.1
	6			42	6.0	0		11	_	7.0
C. Dargan	7	4		53				33	_	7.6
S. Landrum T. Ball										7.0
					13.2	0				2 4
	10	4		34	8.5	0		12		
M. Wigal	10 10	3		34 28	8.5 9.3	0		12 15		2.8
M. Wigal C. Dukes	10 10 6	4 3 3		34 28 22	8.5 9.3 7.3	0 0		12 15 11		2.8 3.7
M. Wigal C. Dukes J. Boyle	10 10 6 8	4 3 3 3		34 28 22 7	8.5 9.3 7.3 2.3	0 0 0		12 15 11 4		2.8 3.7 0.9
M. Wigal C. Dukes J. Boyle C. Young	10 10 6 8 10	4 3 3 3 2		34 28 22 7 12	8.5 9.3 7.3 2.3 6.0	0 0 0 0		12 15 11 4 8		3.4 2.8 3.7 0.9 1.2
M. Wigal C. Dukes J. Boyle C. Young A. Fryer	10 10 6 8 10 5	4 3 3 3 2 2		34 28 22 7 12	8.5 9.3 7.3 2.3 6.0 5.5	0 0 0 0		12 15 11 4 8		2.8 3.7 0.9 1.2 2.2
M. Wigal C. Dukes J. Boyle C. Young A. Fryer C. Powell	10 10 6 8 10 5	4 3 3 3 2 2 2		34 28 22 7 12 11 5	8.5 9.3 7.3 2.3 6.0 5.5 2.5	0 0 0 0 0 0		12 15 11 4 8 8		2.8 3.7 0.9 1.2 2.2 0.5
M. Wigal C. Dukes J. Boyle C. Young A. Fryer C. Powell M. Schneider	10 10 6 8 10 5 10	4 3 3 2 2 2 2		34 28 22 7 12 11 5	8.5 9.3 7.3 2.3 6.0 5.5 2.5 15.0	0 0 0 0 0 0 0		12 15 11 4 8 8 3		2.8 3.7 0.9 1.2 2.2 0.5 1.5
M. Wigal C. Dukes J. Boyle C. Young A. Fryer C. Powell M. Schneider M. Rumsey	10 10 6 8 10 5 10 10	4 3 3 3 2 2 2 2 1		34 28 22 7 12 11 5 15	8.5 9.3 7.3 2.3 6.0 5.5 2.5 15.0 5.0	0 0 0 0 0 0 0 2		12 15 11 4 8 8 3 15 5		2.8 3.7 0.9 1.2 2.2 0.5 1.5
	10 10 6 8 10 5 10	4 3 3 2 2 2 2		34 28 22 7 12 11 5	8.5 9.3 7.3 2.3 6.0 5.5 2.5 15.0	0 0 0 0 0 0 0		12 15 11 4 8 8 3		2.8 3.7 0.9 1.2 2.2 0.5 1.5
M. Wigal C. Dukes J. Boyle C. Young A. Fryer C. Powell M. Schneider M. Rumsey D. Adams	10 10 6 8 10 5 10 10	4 3 3 3 2 2 2 2 1		34 28 22 7 12 11 5 15	8.5 9.3 7.3 2.3 6.0 5.5 2.5 15.0 5.0	0 0 0 0 0 0 0 2		12 15 11 4 8 8 3 15 5		2.8 3.7 0.9 1.2 2.2 0.5 1.5
M. Wigal C. Dukes J. Boyle C. Young A. Fryer C. Powell M. Schneider M. Rumsey D. Adams SCORING	10 10 6 8 10 5 10 10	4 3 3 3 2 2 2 2 1	Kick	34 28 22 7 12 11 5 15	8.5 9.3 7.3 2.3 6.0 5.5 2.5 15.0 5.0	0 0 0 0 0 0 0 2		12 15 11 4 8 8 3 15 5	af	2.8 3.7 0.9 1.2 2.2 0.5 1.5 0.7
M. Wigal C. Dukes J. Boyle C. Young A. Fryer C. Powell M. Schneider M. Rumsey	10 10 6 8 10 5 10 10 7	4 3 3 3 2 2 2 2 1 1	Kick 16-17	34 28 22 7 12 11 5 15 5 4	8.5 9.3 7.3 2.3 6.0 5.5 2.5 15.0 5.0 4.0	0 0 0 0 0 0 0 2 0	i Da	12 15 11 4 8 8 3 15 5	af 0	2.8 3.7 0.9 1.2 2.2 0.5 1.5

D. Adams	- 1			4	4.0	U	4		0.6
SCORING Player	TD	FG	Kick	Rush	Rcv	Pass	Dxp	Saf	Pts
M. Brooks	0	12-18	16-17	0-0	0	0-0	0	0	52
A. Roland	3	0-0	0-0	0-0	0	0-0	0	0	18
M. Schneider	2	0-0	0-0	0-0	0	0-2	0	0	12
C. Powell	2	0-0	0-0	0-0	0	0-0	0	0	12
J. Talley	2	0-0	0-0	0-0	0	0-0	0	0	12
D. Adams	1	0-0	0-0	0-0	0	0-0	0	0	6
J. Boyle	1	0-0	0-0	0-0	0	0-0	0	0	6
C. Dapolito	1	0-0	0-0	0-0	0	0-0	0	0	6
C. Dargan	1	0-0	0-0	0-0	0	0-0	0	0	6
C. Davis	1	0-0	0-0	0-0	0	0-0	0	0	6
R. Drummer	1	0-0	0-0	0-0	0	0-0	0	0	6
R. Elliott	1	0-0	0-0	0-0	0	0-0	0	0	6
B. Patrick	1	0-0	0-0	0-0	0	0-0	0	0	6
C. Thompson	1	0-0	0-0	0-0	0	0-0	0	0	6
J. Wright	1	0-0	0-0	0-0	0	0-0	0	0	6

PUNTING									
Player	No.	Yds	Avg	Lg	TB	FC	i20	50÷	Blk
T. McDonald	57	2,261	39.7	66	2	4	11	-	1
M. Brooks	1	39	39.0	39	0	0	0	-	0
TEAM	2	0	0.0	0	0	0	0	-	1
KICKOFF RET	URNS								
Player	No.		Yds	- 1	Avg		TD		Lg
C. Davis	19		497	2	6.2		1		94
R. Drummer	14		269	1	9.2		0		29
S. Landrum	6		100	1	6.7		0		21
C. Young	3		67	2	2.3		0		27
R. Elliott	2		31	1	5.5		0		17
A. Roland	1		1		1.0		0		1
PUNT RETUR	NS								
Player	No.		Yds		Avg		TD		Lo
C. Davis	7		25		3.6		0		12
M. Wigal	2		17		8.5		0		12
D. Charbonnet	1		25	2	5.0		0		25
J. Pastore	1		5		5.0		0		5
C. Dapolito	1		4		4.0		0		
INTERCEPTIO	NS								
Player	No.		Yds	-	Ava		TD		Lo
J. Talley	4		172	4	3.0		2		85
C.J. Woodard	2		20	1	0.0		0		20
K. Stanford	2		0		0.0		0		-
C. Lowe	1		26	2	6.0		0		26
C. Davis	1		9		9.0		0		9
J. Kitchen	1		9		9.0		0		9
D. McCormick	1		8		8.0		0		8
E. Nichols	1		2		2.0		0		2
B. Dewan	1		0		0.0		0		-
b. Dewali	1		0		0.0		0		_
A. Green									
A. Green									
		Pct	1-19 20	n-20 ·	20-20	40-41	50	+ Lg	Bik

J. Boyle	8	4	41 212		0		212	26.5
ALL PURPOSE	YARDA	GE LEAD	ERS					
Player	G	Rush	Rec	PR	KOR	IR	Total	Avg/G
C. Davis	9	0	0	25	497	9	531	59.0

Avg/G

130.4

69.0

Player	G	Rush	Rec	PR	KOR	IR	Total	Avg/G
C. Davis	9	0	0	25	497	9	531	59.0
C. Dargan	6	414	42	0	0	0	456	76.0
R. Drummer	7	90	64	0	269	0	423	60.4

TACKLE LEADERS							
Player	G	UA	Α	Tot	TFL/Yds	Sacks/Yds	PBU
G. Aguanno	10	51	31	82	6.5-14	2.0-6	4
A. Green	10	58	14	72	2.0-7	1.5-7	3
B. Dewan	10	41	31	72	3.0-8	0.5-2	3
J. Talley	10	47	11	58	1.5-2	0.0-0	14
M. Ruff	9	41	17	58	2.5-5	0.0-0	1

CAUSED FUMBLES

C. Camero 2, A. Green 2, P. Alexander 1, M. Ruff 1 $\,$

FUMBLE RECOVERIES

G. Aguanno 2, P. Alexander 1, B. Dewan 1, C. Camero 1, D. Charbonnet 1, R. Drummer 1, A. Green 1, B. Greene 1, C. Lowe 1

DUKE FOOTBALL 2023 MEDIA GUIDE

Overall Record: 1-10 ACC: 0-8 (6th/Coastal)

Head Coach: Ted Roof

Assistant Coaches: David Kelly (Assoc. HC/WR), Glenn Spencer (Asst. HC/DB/RC), Bill O'Brien (OC/OB), Jerry Azzinaro (Co-DC), Scott Brown (Co-DC/DL), Fred Chatham (RB/ST), Brad Sherrod (LB), John Strollo (TE), Don Yanowsky (OL)

Starting Lineup: OFFENSE: QB Zack Asack, TB Cedric Dargan (4) or Justin Boyle (3), FB Malcolm Ruff, WR Eron Riley, H-Back Ben Patrick, TE Andy Roland, LT Lavdrim Bauta, LG Jim Moravchik, C Matt Rumsey, RG Tyler Krieg, RT Demetrius Warrick; DEFENSE: DE Eli Nichols, DT Brian Sallee, DT Casey Camero, DE Phillip Alexander, LB Brendan Dewan, LB Michael Tauiliili, LB Patrick Bailey, CB John Talley, S Chris Davis, S Brian Greene, CB Deonto McCormick; SPECIAL TEAMS: K Joe Surgan, P Chris Sprague, LS Casey Hales

Captains: Phillip Alexander, Brendan Dewan & Ronnie Elliott | Team MVP: John Talley

All-ACC: John Talley

All-America: - | Academic All-America: Eli Nichols² Freshman All-America: Zack Asack^{HM}, Michael Tauiliili¹ Miscellaneous Awards: ACC Jim Tatum Award (Brendan Dewan)

S 3	East Carolina	Α	L	21-24	35,107	ECU QB Pinkney 17-21, 235 yards & 1 TD; Drummer 100-yard KOR for TD; TOs: Duke 4, ECU 2; Duke TOs on last 2 drives; Bailey 2 CF
S 10	Virginia Tech (-/7)	Н	L	0-45	25,014	VT QB Vick 12-19, 172 yards & 3 TDs; Halftime: VT, 21-0; Total offense: Duke 35, VT 362; Dewan 8 tackles & 2.0 TFL; Talley 1 INT
S 17	VMI	Н	W	40-14	10,126	Boyle 15-113 rushing & 2 TDs; Halftime: Duke, 21-0; Total offense: Duke 351, VMI 179; Nichols 10 tackles, 3.0 TFL & 2.0 QB sacks; Talley 1 INT
S 24	Virginia (-/23)	Α	L	7-38	61,021	UVA OB Hagans 13-21, 174 yards & 4 TDs; Halftime: UVA, 10-0; UVA 21 points in 3rd quarter; Boyle 14-44 rushing; Talley 10 tackles
0 1	Navy	Н	L	21-28	15,246	NAVY QB Owens GW 2-yard TD rush (1:18; 4th); Asack 6-yard TD rush & Riley PAT reception tied game, 21-21 (3:20; 4th); Boyle 16-64 rush
0 8	Miami (-/9)	Α	L	7-52	40,315	MIA OB Wright 18-31, 255 yards & 3 TDs; Drummer 9-101 rushing & 1 TD (81; longest vs. MIA since 1976); MIA 557 total yards
0 15	Georgia Tech	Н	L	10-35	17,451	GT RB Choice 15-107 rushing & 2 TDs; Halftime: Duke, 10-7; GT TDs on 4 straight possessions in 3rd quarter; Boyle 27-88 rushing
0 22	Florida State (-/11)	Н	L	24-55	21,731	FSU OB Weatherford 24-32, 276 yards & 2 TDs; Boyette 10-123 rushing & 1 TD; Boyle 2 rushing TDs; Total offense: Duke 243, FSU 539
0 29	Wake Forest	Н	L	6-44	15,347	WF RB Barclay 18-204 rushing & 2 TDs; Halftime: WF, 20-6; Total offense: Duke 203, WF 557; WF 419 rushing yards; Tauiliili 15 tackles
N 3	Clemson	Α	L	20-49	77,000	CLEM QB Proctor 13-21, 201 yards & 2 TDs; Asack 26-43, 328 yards & 1 TD; Riley 4-130 receiving & 1 TD; Total offense: Duke 407, CLEM 450
N 19	North Carolina	A	L	21-24	50,000	UNC RB McGill GW 3-yard TD rush (1:38; 4th); Drummer 24-yard TD & Surgan PAT for 21-17 Duke lead (5:02; 4th); Tauiliili 14 tackles & 3.0 TFL

	1st	2nd	3rd	4th	OT	Total
Duke	35	47	43	52	-	177
Opponents	94	85	146	83	-	408
TEAM STATIS	TICC			Duke	0	ononto
	1163			177	Орр	onents
SCORING Don't	C			16.1		408
Points Per (ballle					37.1
FIRST DOWNS				154		232
Rushing				79		108
Passing				60		103
Penalty	20405			15		21
RUSHING YAI				1,398		2,280
Yards gaine		ng		1,770		2,567
Yards lost r				372		287
Rushing Att				435		444
Average Pe				3.2		5.1
Average Pe				127.1		207.3
TDs Rushing				16		30
PASSING YAR			20.4	1,331	20	2,244
Comp-Att-Ir			284	1-134-17	29	6-176-9
Average Pe				4.7		7.6
Average Pe				9.9		12.8
Average Pe				121.0		204.0
TDs Passing				5		22
TOTAL OFFEN				2,729		4,524
Total Plays				719		740
Average Pe				3.8		6.1
Average Pe			-	248.1		411.3
KICK RETURNS			5	0-1,089		32-600
PUNT RETURN				25-159		42-430
INT RETURNS:				9-74		17-152
KICK RETURN				21.8		18.8
PUNT RETURN				6.4		10.2
INT RETURN A				8.2		8.9
FUMBLES-LOST				22-9		25-9
PENALTIES-Yar				81-701		75-630
Average Pe	r Game		-	63.7		57.3
PUNTS-Yards	- D4			6-3,144		15-1,755
Average Pe				41.4		39.0
Net punt av			-	35.4		35.5
KICKOFFS-Yard			4	0-2,170		75-4,611
Average Pe				54.2		61.5
Net kick av		/c		36.8		40.6
TIME OF POSSI				30:46		29:14
3RD-DOWN Co		ns		58/172		58/143
3rd-Down P				34%		41%
4TH-DOWN Cor		ns		12/18		8/16
4th-Down P				67%		50%
CACKC DAYA		_		19-121		31-206
SACKS BY-Yard				22		54
TOUCHDOWNS	SCORE			7.10		40 45
TOUCHDOWNS FIELD GOALS-A	SCOREI Attemp			7-10		10-15
TOUCHDOWNS FIELD GOALS-A ON-SIDE KICKS	SCOREI ATTEMP			0-0		0-0
TOUCHDOWNS FIELD GOALS-A ON-SIDE KICKS RED-ZONE SCO	SCOREI ATTEMP S ORES	TS		0-0 4) 79%		0-0 3) 87%
TOUCHDOWNS FIELD GOALS-A ON-SIDE KICKS	SCOREI ATTEMP S ORES ICHDOW	TS	(16-2	0-0	(38-5	0-0

RUSHING										
Player	G 10	134	<u>Gain</u> 490	Loss 32	Net 458	Avg 3.4	TD 9		.g .	45.8
J. Boyle R. Drummer	11	33	352	15	337	10.2	2		81	30.6
R. Boyette	9	60	271	19	252	4.2	1		78	28.0
C. Dargan	5	52	160	10	150	2.9	2		19	30.0
Z. Asack	9	78	242	147	95	1.2	2		18	10.6
C. Harris	9	21	77	2	75	3.6	0	- 7	22	8.3
C. Dukes	6	11	55	14	41	3.7	0		15	6.8
D. Adams	8	2	25	0	25	12.5	0		22	3.1
M. Jones	11	9	28	17	11	1.2	0		13	1.0
M. Ruff	10	3	5	0	5	1.7	0		4	0.5
R. Elliott	7	1	0	2	-2	-2.0	0		-	-0.3
C. Sprague	11	23	0	2 76	-2 -11	-2.0	0		- 11	-0.2
M. Schneider	<u>8</u> 7		65			-0.5	0			-1.4 -5.1
TEAM		7	0	36	-36	-5.1	0		_	-5.1
PASSING										
Player	G	Effic		C-A-I	Pc	t Yo	ls Ti	D	Lg .	Avg/G
Z. Asack	9	95.36		90-180-8	.500	96	6 !	5 (66	107.3
M. Schneider	8	68.00		41-86-6	.47		51 (0 7	26	43.9
M. Jones	11	7.20		2-7-1	.286			0	9	0.5
C. Dukes	6	-38.80		1-6-2	.16			0	8	1.3
TEAM	7	0.00		0-3-0	.000			0	0	0.0
C. Harris	9	0.00		0-1-0	.000			0	0	0.0
C. Sprague	11	0.00		0-1-0	.000)	0 (0	0	0.0
RECEIVING										
Player	G	No.	,	Yds	Avg	TD		Lg		Avg/G
B. Patrick	10	30		252	8.4	0		20	-	25.2
R. Elliott	7	19		176	9.3	0		20		25.1
A. Roland	11	13			13.5	1		54		16.0
E. Riley	9	11			2.5	2		66		27.4
M. Jones	11	11		90	8.2	1		17		8.2
D. Adams	8	10	1	00 1	0.0	0		26		12.5
J. Wright	5	8	1		19.4	1		30		31.0
R. Drummer	11	7		19	2.7	0		12		1.7
R. Boyette	9	7		14	2.0	0		13		1.6
R. Wood	10	4		26	6.5	0		9		2.6
N. Stefanow	10	3		20	6.7	0		9		2.0
J. Boyle M. Ruff	10	2		6 15	7.5	0		<u>3</u>		0.6 1.5
C. Dargan	5	2		14	7.0	0		8		2.8
R. Chestnut	9	2		12	6.0	0		7		1.3
K. Stubbs	7	2		9	4.5	0		6		1.3
SCORING										
Player	TD	FG	Kick		Rcv	Pas		Dxp	Sa	
J. Boyle	9	0-0	0-0		0	0-		0	(
J. Surgan	0	6-8	15-16		0	0-		0	(
R. Drummer	3	0-0	0-0		0	0-		0	(
E. Riley	2	0-0	0-0		1	0-		0	(
Z. Asack	2	0-0	0-0		0	0-	-1	0	(
C. Dargan R. DeSmyter	0	1-2	4-4		0	0-		0	(
R. Boyette	1	0-0	0-0		0	0-		0		
M. Jones	1	0-0	0-0		0	0-		0	_	
A. Roland	1	0-0	0-0		0	0-		0	(
J. Wright	1	0-0	0-0		0	0-		0		
TEAM	0	0-0	0-0		0	0-		0		1 2
G. Meyers	0	0-0	1-1		0	0-		0	(
PUNTING										
Player	No.	Yds	Av		TB				50+	
C. Sprague	76	3.144	41.	4 64	1	1 8	2	0	0	0

76 3,144 41.4 64

C. Sprague

1 8 20

KICKOFF RET									
Player	No.		Yds		vg	1	ΓD		Lg
C. Davis	20		425		.2		0		35
R. Drummer	16		382	23			1		100
E. Riley	9		213		3.7		0		32
C. Harris	2		47	23	1.5		0		36
M. Dowling	2		6		.0		0		6
A. Williams	1		16	16	0.0		0		16
PUNT RETUR									
Player	No.		Yds		vg]	<u>rd</u>		Lg
C. Davis	22		167		7.6		0		23
R. Wood	11		-4		.0		0		_
TEAM	1		-4		.0		0		-
R. Radloff	1		0	0	0.0		0		-
INTERCEPTIO			V-l-				- D		1
Player L Tallov	No. 5		73		vg 1.6		Γ D 0	_	Lg
J. Talley	2				1.5				35
C. Davis B. Greene	2		0		1.0		0		1
FIFI D COAL C									
FIELD GOALS Player	FGM-A	Pct	1-19 20)-29 3	0-39 40-	49	50+	Lg	Blk
R. DeSmyter	1-2	.500	0-0	0-1	0-0	1-1	0-0	40	0
J. Surgan	6-8	.750	0-0	1-1	1-2	1-5	0-0	49	1
TOTAL OFFER	ASE FEWNE								
Player Z. Asack	G 9	Play 25	8	ush 95	Pass 966		Total 1,061	A	vg/G 117.9
Z. Asack J. Boyle	9	25 13	8 4	95 458	966 0		1,061 458	A	117.9 45.8
Z. Asack J. Boyle M. Schneider	9 10 8	25: 13: 10:	8 4 9	95	966		1,061	A	117.9
Z. Asack J. Boyle M. Schneider ALL PURPOS	9 10 8 E YARDAG	25: 13: 10: E LEAL	8 4 9 DERS	95 458 -11	966 0 351		1,061 458 340		117.9 45.8 42.5
Z. Asack J. Boyle M. Schneider ALL PURPOS Player	9 10 8 E YARDAG G	Play 25: 13: 10: E LEAD Rush	8 4 9 DERS Rec	95 458 -11 PR	966 0 351 KOR	IR	1,061 458 340 Total		117.9 45.8 42.5 vg/G
Z. Asack J. Boyle M. Schneider ALL PURPOS Player R. Drummer	9 10 8 E YARDAG	25: 13: 10: E LEAL	8 4 9 DERS	95 458 -11 PR 0	966 0 351 KOR 382		1,061 458 340 Total 738		117.9 45.8 42.5 vg/G 67.1
Z. Asack J. Boyle M. Schneider ALL PURPOS Player	9 10 8 E YARDAG G 11	25: 13: 10: E LEAD Rush 337	8 4 9 DERS Rec 19	95 458 -11 PR	966 0 351 KOR	IR 0	1,061 458 340 Total		117.9 45.8 42.5 vg/G
Z. Asack J. Boyle M. Schneider ALL PURPOS Player R. Drummer C. Davis J. Boyle TACKLE LEAI Player	9 10 8 E YARDAG G 11 11 10 DERS	Play 25: 13: 10: E LEAD Rush 337 0 458	8 4 9 DERS Rec 19 0 6	95 458 -11 PR 0 167 0	966 0 351 KOR 382 425 0	IR 0 1	1,061 458 340 Total 738 593 464	A	117.9 45.8 42.5 vg/G 67.1 53.9 46.4
Z. Asack J. Boyle M. Schneider ALL PURPOS Player R. Drummer C. Davis J. Boyle TACKLE LEAI Player M. Brown	9 10 8 E YARDAG G 11 11 10 DERS G	Play 25: 13: 10: E LEAE Rush 337 0 458 UA 56	8 4 9 DERS Rec 19 0 6	95 458 -11 PR 0 167 0 Tot 92	966 0 351 KOR 382 425 0 TFL/Yds	IR 0 1	1,061 458 340 Total 738 593 464 acks/Yd	A	117.9 45.8 42.5 vg/G 67.1 53.9 46.4 PBU 0
Z. Asack J. Boyle M. Schneider ALL PURPOS Player R. Drummer C. Davis J. Boyle TACKLE LEAI Player M. Brown B. Dewan	9 10 8 E YARDAG G 11 11 10 DERS G 11	Play 25: 13: 10: E LEAE Rush 337 0 458 UA 56 42	8 4 9 9 DERS Rec 19 0 6	95 458 -11 PR 0 167 0 Tot 92 69	966 0 351 KOR 382 425 0 TFL/Yds 10.0-26 9.5-24	IR 0 1	1,061 458 340 Total 738 593 464 acks/Yd 1.0-1 2.0-	A	117.9 45.8 42.5 vg/G 67.1 53.9 46.4 PBU 0
Z. Asack J. Boyle M. Schneider ALL PURPOS Player R. Drummer C. Davis J. Boyle TACKLE LEAI Player M. Brown B. Dewan B. Greene	9 10 8 E YARDAG G 11 11 10 DERS G H 11 11	25: 13: 10' E LEAD Rush 337 0 458 UA 56 42 44	8 4 9 9 DERS Rec 19 0 6 A 36 27	95 458 -11 PR 0 167 0 Tot 92 69 62	966 0 351 KOR 382 425 0 TFL/Yds 10.0-26 9.5-24 3.0-17	IR 0 1	1,061 458 340 Total 738 593 464 1.0-1 2.0- 2.0-1	A	117.9 45.8 42.5 vg/G 67.1 53.9 46.4 PBU 0
Z. Ásack J. Boyle M. Schneider M. Schneider ALL PURPOS Player R. Drummer C. Davis J. Boyle TACKLE LEAI Player M. Brown B. Dewan B. Greene P. Bailey	9 10 8 E YARDAG G 11 11 10 DERS G H 11 11 11 11 11 11 11 11 11 11 11 11 1	25: 13: 10: E LEAD Rush 337 0 458 UA 56 42 44 30	8 4 9 9 DERS Rec 19 0 6 A 36 27 18 22	95 458 -11 PR 0 167 0 Tot 92 69 62 52	966 0 351 KOR 382 425 0 TFL/Yds 10.0-26 9.5-24 3.0-17 2.0-7	IR 0 1	1,061 458 340 Total 738 593 464 1.0-1 2.0- 2.0-1 0.5	A (s) (s) (0) (7) (3) (-1)	117.9 45.8 42.5 vg/G 67.1 53.9 46.4 PBU 0 0
Z. Ásack J. Boyle M. Schneider M. Schneider ALL PURPOS Player C. Davis J. Boyle TACKLE LEAI Player M. Brown B. Dewan B. Greene P. Bailey J. Talley	9 10 8 E YARDAG G 11 11 10 DERS G 11 11 11 11 11 11 11	25i 13: 10i E LEAU Rush 337 0 458 UA 56 42 44 30 38	8 4 9 9 DERS Rec 19 0 6 A 36 27 18 22	95 458 -11 PR 0 167 0 Tot 92 69 62 52 50	966 0 351 KOR 382 425 0 TFL/Yds 10.0-26 9.5-24 3.0-17 2.0-7 1.5-2	IR 0 1	1,061 458 340 Total 738 593 464 1.0-1 2.0- 2.0-1 0.5 0.0-	A	117.9 45.8 42.5 vg/G 67.1 53.9 46.4 PBU 0 0 0 1 0 8
Z. Ásack J. Boyle M. Schneider M. Schneider ALL PURPOS Player R. Drummer C. Davis J. Boyle TACKLE LEAI Player M. Brown B. Dewan B. Greene P. Bailey	9 10 8 E YARDAG G 11 11 10 DERS G H 11 11 11 11 11 11 11 11 11 11 11 11 1	Play 255 13.1 100 E LEAU Rush 337 0 458 UA 44 44 30 38 30 30	8 4 9 9 PERS Rec 19 0 6 A 36 27 18 22 12 18	95 458 -11 PR 0 167 0 Tot 92 69 62 52 50 48	966 0 351 KOR 382 425 0 TFL/Yds 10.0-26 9.5-24 3.0-17 2.0-7	IR 0 1	Total 738 593 464 1.0-1 2.0- 2.0-1 0.5 0.0- 3.0-1	8 0 7 3 -1 0 6	117.9 45.8 42.5 vg/G 67.1 53.9 46.4 PBU 0 0
Z. Ásack J. Boyle M. Schneider M. Schneider ALL PURPOS Player C. Davis J. Boyle TACKLE LEAI Player M. Brown B. Dewan B. Greene P. Bailey J. Talley	9 10 8 E YARDAG G 11 11 10 DERS G 11 11 11 18 8 11 11	25i 13: 10i E LEAU Rush 337 0 458 UA 56 42 44 30 38	8 4 9 9 PERS Rec 19 0 6 A 36 27 18 22 12 18 22	95 458 -11 PR 0 167 0 Tot 92 69 62 52 50	966 0 351 KOR 382 425 0 TFL/Yds 10.0-26 9.5-24 3.0-17 2.0-7 1.5-2	IR 0 1	Total 738 593 464 1.0-1 2.0- 0.5 0.0- 3.0-1 1.5-1	A	117.9 45.8 42.5 67.1 53.9 46.4 PBU 0 0 1 0 8 2 2
Z. Ásack J. Boyle M. Schneider M. Schneider ALL PURPOS Player R. Drummer C. Davis J. Boyle TACKLE LEAI Player M. Brown B. Dewan B. Greene P. Bailey J. Talley E. Nichols J. Edwards C. Davis	9 10 8 E YARDAG G 11 11 10 DERS G 11 11 11 11 11 11 11 11 11	Play 25: 13: 10: 15: 15: 15: 15: 15: 15: 15: 15: 15: 15	B 4 4 9 9 PERS Rec 19 0 6 6 A 36 27 18 22 12 18 22 15	95 458 -11 PR 0 167 0 Tot 92 69 62 52 50 48 47 46	966 0 351 KOR 382 425 0 TFL/Yds 10.0-26 9.5-24 3.0-17 2.0-7 1.5-2 8.0-29 3.5-21 4.0-24	IR 0 1	1,061 458 340 Total 738 593 464 1.0-1 2.0- 2.0-1 0.5 0.0- 0.5 1.5-1 1.5-1	A s 0 7 3 -1 0 6 6 4	117.9 45.8 42.5 67.1 53.9 46.4 PBU 0 0 1 0 8 2 2 3
Z. Ásack J. Boyle M. Schneider M. Schneider ALL PURPOS Player R. Drummer C. Davis J. Boyle TACKLE LEAI Player M. Brown B. Oewan B. Greene P. Bailey J. Talley E. Nichols J. Edwards C. Davis C. Davis C. Davis C. Davis	9 10 8 E YARDAG G 11 11 10 DERS G 11 11 11 11 11 11 11 11 11 11	Play 25: 13: 10: 15: 15: 15: 15: 15: 15: 15: 15: 15: 15	8 4 9 9 PERS Rec 19 0 6 A 36 27 18 22 12 18 22 15 21	95 458 -11 PR 0 167 0 Tot 92 69 62 52 50 48 47 46 46	966 0 351 KOR 382 425 0 10.0-26 9.5-24 3.0-17 2.0-7 1.5-2 8.0-29 3.5-21 4.0-24 3.0-11	IR 0 1	1,061 458 340 Total 738 593 464 1.0-1 2.0-1 0.5 0.0-5 0.0-1 1.5-1 1.5-1	A	117.9 45.8 42.5 42.5 67.1 53.9 46.4 PBU 0 0 1 0 8 2 2 3 0
Z. Ásack J. Boyle M. Schneider M. Schneider ALL PURPOS Player R. Drummer C. Davis J. Boyle TACKLE LEAI Player M. Brown B. Dewan B. Greene P. Bailey J. Talley E. Nichols J. Edwards C. Davis	9 10 8 E YARDAG G 11 11 10 DERS G 11 11 11 11 11 11 11 11 11	Play 25: 13: 10: 15: 15: 15: 15: 15: 15: 15: 15: 15: 15	DERS Rec 19 0 6 8 27 18 22 12 18 22 15 13 13	95 458 -11 PR 0 167 0 Tot 92 69 62 52 50 48 47 46 46 41	966 0 351 KOR 382 425 0 TFL/Yds 10.0-26 9.5-24 3.0-17 2.0-7 1.5-2 8.0-29 3.5-21 4.0-24 3.0-11 6.5-25	IR 0 1	Total 738 593 464 1.0-1 2.0-1 0.5 0.0- 3.0-1 1.5-1 1.0-1 2.5-1	8 0 7 3 -1 0 6 6 4 -7	117.9 45.8 42.5 42.5 67.1 53.9 46.4 PBU 0 0 1 0 8 2 2 3 0 2
Z. Ásack J. Boyle M. Schneider M. Schneider ALL PURPOS Player R. Drummer C. Davis J. Boyle TACKLE LEAI Player M. Brown B. Oewan B. Greene P. Bailey J. Talley E. Nichols J. Edwards C. Davis C. Davis C. Davis C. Davis	9 10 8 E YARDAG G 11 11 10 DERS G 11 11 11 11 11 11 11 11 11 11	Play 25: 13: 10: 15: 15: 15: 15: 15: 15: 15: 15: 15: 15	DERS Rec 19 0 6 A 36 27 18 22 12 18 22 15 13 5	95 458 -11 PR 0 167 0 Tot 92 69 62 52 50 48 47 46 46	966 0 351 KOR 382 425 0 10.0-26 9.5-24 3.0-17 2.0-7 1.5-2 8.0-29 3.5-21 4.0-24 3.0-11	IR 0 1	1,061 458 340 Total 738 593 464 1.0-1 2.0-1 0.5 0.0-5 0.0-1 1.5-1 1.5-1	8 0 7 3 -1 0 6 6 4 -7	117.9 45.8 42.5 42.5 67.1 53.9 46.4 PBU 0 0 1 0 8 2 2 3 0
Z. Asack J. Boyle M. Schneider M. Schneider M. Schneider M. Schneider M. Schneider C. Davis J. Boyle TACKLE LEAI Player M. Brown B. Greene P. Bailey J. Talley E. Nichols J. Edwards C. Davis D. White P. Alexander	9 10 8 E YARDAG G 11 11 10 DERS G 11 11 11 11 11 11 11 11 11 11 11	Play 250 133 100 100 100 100 100 100 100 100 10	DERS Rec 19 0 6 8 27 18 22 12 18 22 15 13 13	95 458 -11 PR 0 167 0 Tot 92 69 62 52 50 48 47 46 46 41	966 0 351 KOR 382 425 0 TFL/Yds 10.0-26 9.5-24 3.0-17 2.0-7 1.5-2 8.0-29 3.5-21 4.0-24 3.0-11 6.5-25	IR 0 1	Total 738 593 464 1.0-1 2.0-1 0.5 0.0- 3.0-1 1.5-1 1.0-1 2.5-1	8 0 7 3 -1 0 6 6 4 -7 9 -1	117.9 45.8 42.5 42.5 67.1 53.9 46.4 PBU 0 0 1 0 8 2 2 3 0 2
Z. Ásack J. Boyle M. Schneider M. Schneider R. Drummer C. Davis J. Boyle TACKLE LEAI Player M. Brown B. Dewan B. Greene P. Bailey J. Talley E. Nichols J. Edwards C. Davis D. White P. Alexander D. McCormick	9 10 8 E YARDAG G 11 11 10 DERS G 11 11 11 11 11 11 11 11 11 11 11 11 1	Play 250 130 100 100 100 100 100 100 100 100 10	DERS Rec 19 0 6 A 36 27 18 22 12 18 22 15 13 5	95 458 -11 PR 0 167 0 Tot 92 69 62 52 50 48 47 46 46 41 41	966 0 351 KOR 382 425 0 10.0-26 9.5-21 2.0-7 1.5-2 8.0-29 3.5-21 4.0-24 3.0-11 6.5-25 0.5-25	IR 0 1	Total 738 593 464 1.0-1 2.0-1 0.5- 0.0- 3.0-1 1.5-1 1.5-1 1.0-1	A s 0 7 3 -1 0 6 6 4 -7 9 -1 8	117.9 45.8 42.5 67.1 53.9 46.4 PBU 0 0 1 0 8 2 2 3 0 2 4
Z. Ásack J. Boyle M. Schneider M. Schneider M. Schneider M. Schneider M. Schneider M. Schneider C. Davis J. Boyle TACKLE LEAI Player M. Brown B. Dewan B. Greene P. Bailey J. Talley E. Nichols J. Edwards C. Davis D. White P. Alexander P. Alexander D. McCormick C. Camero	9 10 8 E YARDAG G 11 11 10 DERS G 111 111 111 111 111 111 111 111	Play 253 133 100 100 100 100 100 100 100 100 10	DERS Rec 19 0 6 A 36 27 18 22 12 18 22 15 21 13 5 14	95 458 -11 PR 0 167 0 Tot 92 69 62 52 50 48 47 46 46 46 41 41 39	966 0 351 KOR 382 425 0 10.0-26 9.5-24 3.0-17 1.5-2 8.0-29 3.5-21 4.0-24 3.0-11 6.5-25 0.5-1	IR 0 1	Total 738 593 464 1.0-1 2.0-1 0.5 0.5 0.5 1.5-1 1.0-1 1.5-1 1.0-1	A S O O O O O O O O O	117.9 45.8 42.5 67.1 53.9 46.4 PBU 0 0 1 0 8 2 2 3 0 2 4
Z. Ásack J. Boyle M. Schneider M. Schneider M. Schneider M. Schneider M. Schneider C. Davis J. Boyle TACKLE LEAI Player M. Brown B. Greene P. Bailey J. Talley E. Nichols J. Edwards C. Davis D. White P. Alexander D. McCormick C. Camero D. Kitchen	9 10 8 E YARDAG G 11 11 10 DERS G 11 11 11 11 11 11 11 11 11 11 11 11 1	Play 250 130 100 100 100 100 100 100 100 100 10	DERS Rec 19 0 6 A 36 27 18 22 12 18 22 15 21 13 5 14 10	95 458 -11 PR 0 167 0 Tot 92 69 62 52 50 48 47 46 46 41 41 41 39 24	966 0 351 KOR 382 425 0 10.0-26 3.0-17 2.0-7 1.5-2 8.0-29 3.5-21 4.0-24 3.0-11 6.5-25 0.5-1 4.5-13	IR 0 1	Total 738 340 454 758 340 754 758 759 759 759 759 759 759 759 759 759 759	A S S O O O O O O O O	117.9 45.8 42.5 vvg/G 67.1 53.9 46.4 PBU 0 0 1 0 8 2 2 3 0 2 4 4 0 2
Z. Ásack J. Boyle M. Schneider M. Schneider M. Schneider M. Schneider M. Schneider C. Davis J. Boyle TACKLE LEAI Player M. Brown B. Dewan B. Greene P. Bailey J. Talley E. Nichols J. Edwards C. Davis D. White P. Alexander D. McCormick C. Camero J. Kitchen B. Sallee	9 10 8 E YARDAG G 11 11 10 DERS G 11 11 11 11 11 11 11 11 11 11 11 11 1	Play 25:3 13:10:0 13:10:10:0 13:10:0 13:10:0 13:10:0 13:10:0 13:10:0 13:10:0 13:10:0 1	DERS Rec 19 0 6 6 8 27 18 22 15 13 5 14 10 7	95 458 -11 0 167 0 Tot 92 69 62 52 50 48 47 46 46 41 41 39 24 24	966 0 351 KOR 382 425 0 0 TFL/Yds 10.0-26 3.0-17 1.5-2 3.0-17 4.0-24 3.0-14 4.5-25 0.5-14 5.5-3 3.5-14	IR 0 1	Total 738 593 464 1.0-1 2.0-1 0.5 0.0-0 3.0-1 1.5-1 1.0-0 2.5-1 0.0-0 1.5-1 1.0-0 1.5-1 1.0-0 1.5-1 1.0-0 1.5-1 1.0-0 1.5-1 1.0-0 1.5-1 1.0-0 1.5-1 1.0-0 1.5-1	A S S S S S S S S S S S S S S S S S S S	117.9 45.8 42.5 67.1 53.9 46.4 PBU 0 0 1 0 8 2 2 3 0 2 4 0 2 1
Z. Ásack J. Boyle M. Schneider M. Schneider M. Schneider M. Schneider M. Schneider M. Schneider C. Davis J. Boyle TACKLE LEAI Player M. Brown B. Dewan B. Greene P. Bailey J. Talley E. Nichols J. Edwards C. Davis D. White P. Alexander D. McCormick C. Camero J. Kitchen B. Sallee G. Williams	9 10 8 E YARDAG G 11 11 10 DERS G 11 11 11 11 11 11 11 11 11 11 11 11 1	Play 25: 13: 10: 10: 10: 10: 10: 10: 10: 10: 10: 10	DERS Rec 19 0 6 A 36 27 18 22 12 18 22 15 14 10 7 7 7	95 458 -11 0 167 0 Tot 92 69 62 52 50 48 47 46 46 41 41 39 24 24 21	966 0 351 KOR 382 425 0 TFL/Yds 10.0-26 9.5-24 3.0-17 2.0-7 1.5-2 8.0-29 3.5-21 4.0-24 3.0-16 5-25 4.0-24 3.0-15 4.0-25 3.5-14 2.5-3 5-3 5-3 5-3 5-3 5-3 5-3 5-3 5-3 5-3	IR 0 1	Total 458 340 Total 738 464 1.0-1 2.0-0 2.0-1 1.5-1 1.0-1 1.5-1 1.0-0 0.0-0	A S S S S S S S S S S S S S S S S S S S	117.9 45.8 42.5 67.1 53.9 46.4 0 0 0 1 0 8 2 2 3 0 2 4 0 2 1 1

CAUSED FUMBLES

P. Bailey 3, M. Brown 3, G. Williams 2, P. Alexander 1, L. Bauta 1, C. Camero 1, C. Davis 1, J. Edwards 1, B. Greene 1, J. Talley 1

FUMBLE RECOVERIES

D. McCormick 2, P. Alexander 1, C. Camero 1, B. Dewan 1, J. Edwards 1, B. Greene 1, C. Lowe 1, E. Nichols 1

200

Overall Record: 0-12 ACC: 0-8 (6th/Coastal)

Head Coach: Ted Roof

Assistant Coaches: Glenn Spencer (Asst. HC/DB/RC), Bill O'Brien (OC/QB), Jerry Azzinaro (Co-DC/OLB), Scott Brown (Co-DC/DL), Larry Kerr (ILB/ST), Charles London (RB), Scottie Montgomery (WR), Brad Sherrod (TE), John Strollo (OL)

Starting Lineup: OFFENSE: QB Thaddeus Lewis, RB Justin Boyle, FB Tielor Robinson, WR Jomar Wright, WR Eron Riley, TE Nick Stefanow, LT Cameron Goldberg, LG Zach Maurides, C Matt Rumsey, RG Rob Schirmann, RT Fred Roland; DEFENSE: DE Eli Nichols, DT Casey Camero, DT Vince Oghobaase, RUE Patrick Bailey, LB Codey Lowe, LB Jeramy Edwards, LB Michael Tauiliili, CB Deonto McCormick, S Chris Davis, S Adrian Aye-Darko, CB John Talley; SPECIAL TEAMS: K Joe Surgan, P Alex Feinberg, LS Casey Hales

Captains: Casey Camero, Eli Nichols & John Talley | Team MVP: John Talley

All-ACC: John Talley

All-America: − | Academic All-America: Eli Nichols² Freshman All-America: Thaddeus Lewis^{HM}, Vince Oghobaase^{HM}

Miscellaneous Awards: -

S 2	Richmond	Н	L	0-13	27,546	RICH RB Hightower 20-86 rushing; Total offense: Duke 210, RICH 225; Duke 2 drives inside RICH 5 in 4th qtr.: TO downs (5:15) & fumble (1:58)
S 9	Wake Forest	Α	L	13-14	26,071	WF K Swank GW PAT after RB Andrews 2-yard TD rush (1:28; 4th); Surgan 28-yard FGA blocked (:00; 4th); Lewis 21-32, 305 yards & 1 TD
S 16	Virginia Tech (-/14)	Α	L	0-36	66,233	VT QB Glennon 15-25, 305 yards & 2 TDs; VT WR Clowney 4-120 receiving; VT WR Royal 58-yard PR for TD; Total offense: Duke 139, VT 418
S 30	Virginia	Н	L	0-37	19,241	UVA RB Snelling 18-92 rushing & 1 TD; Rushing yards: Duke -21, UVA 106; TOs: Duke 5, UVA 1; Lewis 11-25, 121 yards; Bailey 8 tackles
0 7	Alabama	Α	L	14-30	92,138	ALA OB Wilson 18-30, 220 yards & 1 TD; Halftime: Duke, 14-10; Total offense: Duke 275, ALA 354; Boyette 9-97 rushing; Lowe 3.0 TFL
0 14	Florida State	Н	L	24-51	17,525	FSU OB Weatherford 16-24, 321 yards & 4 TDs; Lewis 19-41, 255 yards & 1 TD; Talley 50-yard INT return for TD; FSU 478 total yards
0 21	Miami	Н	L	15-20	16,291	MIA QB Wright 24-41, 299 yards & 2 TDs; MIA LB Cooper INT of Lewis pass in EZ ends Duke final drive (:00; 4th); Lewis 284 passing yards
0 28	Vanderbilt	Н	L	28-45	14,198	VANDY QB Nickson 400 total yards & 5 TDs (3 rush); VANDY WR Bennett 9-184 receiving & 1 TD; Boyle 14-113 rushing & 4 TDs
N 4	Navy	Н	L	13-38	17,782	NAVY QB Kaheaku-Enhada 14-119 rushing & 1 TD; NAVY 38 straight points to erase 7-0 deficit; Boyle 15-76 rushing; Edwards 15 tackles
N 11	Boston College (-/22)	Α	L	7-28	42,326	BC QB Ryan 23-37, 219 yards & 2 TDs; Halftime: BC, 14-7; Total offense: Duke 301, BC 501; Harris 6-59 rushing & 1 TD; Bailey 10 tackles
N 18	Georgia Tech (-/18)	Α	L	21-49	46,768	GT OB Ball 7-13, 122 yards & 3 TDs; GT first 28 points; Lewis 19-32, 237 yards & 2 TDs; Total offense: Duke 278, GT 462; Lowe 8 tackles
N 25	North Carolina	Н	L	44-45	24,478	Duke PATA blocked after Bailey 21-yard INT return for TD made score 45-44 (2:49; 4th); Robinson 3 TD receptions; Lewis 285 pass yards

	1st	2nd	3rd	4th	ОТ	Total
Duke	19	61	31	68	-	179
Opponents	120	105	82	99	-	406
TEAM STATIS	TICS			Duke	Орр	onents
SCORING				179		406
Points Per 0	Game			14.9		33.8
FIRST DOWNS				195		235
Rushina				72		99
Passing				97		118
Penalty				26		18
RUSHING YAF	RDAGE			1,179		2,016
Yards gaine		na		1.617		2,356
Yards lost r		iig		438		340
Rushing Att				412		441
Average Per				2.9		4.6
Average Per				98.2		168.0
TDs Rushing				10		21
PASSING YAR				2,222		2,728
Att-Comp-Ir			359	3-189-17	3/13	-206-10
Average Per			330	6.2	373	8.0
Average Per				11.8		13.2
Average Per				185.2		227.3
TDs Passing				12		27
TOTAL OFFEN				3,401		4,744
Total Plays				770		784
Average Pe				4.4		6.1
Average Pe				283.4		395.3
KICK RETURNS				55-1281		24-452
PUNT RETURNS				21-107		37-396
INT RETURNS:				10-184		17-219
KICK RETURN A				23.3		18.8
PUNT RETURN				5.1		10.7
INT RETURN A				18.4		12.9
FUMBLES-LOST				33-14		25-13
PENALTIES-YAF				72-564		92-798
Average Per				47.0		66.5
PUNTS-YARDS	Gaille			3-2,485		6-1,864
Average Per	- Dunt		- 00	36.5	- 4	40.5
Net punt av				30.4		36.5
KICKOFFS-Yard			2	9-2,241	7	30.3 B-4.722
Average Per				54.9		60.5
Net kick ave				38.2		38.5
TIME OF POSSE		CAME		30:03		29:57
3RD-DOWN COL	_			49/165		69/157
3rd-Down Col		UNS		30%		44%
4TH-DOWN COI		ONC		8/24		
		ONS				7/15
4th-Down P				33% 14-108		47% 40-238
SACKS BY-YARI		1				
TOUCHDOWNS				24		54
FIELD GOALS-A		13		4-11		10-15
ON-SIDE KICKS			40.5	1-1	20	0-0
RED-ZONE SCO		NC.		89 49%		18 79%
RED-ZONE TOU PAT-ATTEMPTS	CHDOM	И2	17-3	39 44%	31-4	18 65%
			45.5	20 75%	FA :	3 94%

RUSHING Player	G	Att	Gain	Loss	Net	Avg	TD	Lg	Δ	/q/G
R. Boyette	12	87	421	33	388	4.5	2	33		32.3
J. Boyle	10	91	398	40	358	3.9	5	32		35.8
C. Harris	12	56	234	28	206	3.7	1	52		17.2
R. Drummer	10	29	188	40	148	5.1	1	48		14.8
T. Robinson	12	21	79	1	78	3.7	0	16		6.5
J. Marshall	12	8	64	2	62	7.8	0	22		5.2
A. Fryer	7	5	23	0	23	4.6	0	9		3.3
J. Wright	12	1	0	4	-4	-4.0	0	-		-0.3
M. Jones	11	15	20	26	-6	-0.4	0	7		-0.5
T. Lewis	12	99	190	264	-74	-0.7	1	13		-6.2
PASSING										
Player	G	Effic		C-A-I			s TD			/g/G
T. Lewis	12	106.93)-340-16				54		177.8
M. Jones	11	106.34		8-14-0				38		7.5
C. Harris	12	140.20		1-2-1			6 1	6		0.5
TEAM	4	0.00		0-2-0	.000	1	0 0			0.0
DESCRIVING										
RECEIVING Plaver	G	No.	,	/ds	Avg	TD		La	۸.	/q/G
J. Wright	12	40		561	14.0	2		Ly 54		46.8
R. Chestnut	12	39		375	9.6	2		20		31.2
E. Riley	11	32		543	20.1	3		52		58.5
R. Drummer	10	16		114	7.1	0		25		11.4
T. Robinson	12	15		139	9.3	4		33		11.6
N. Stefanow	12	10		113	11.3	1		21		9.4
M. Jones	11	10		84	8.4	0		12		7.6
R. Boyette	12	9		49	5.4	0		14		4.1
J. Boyle	10	8		66	8.2	0		14		6.6
B. King	11	7		54	7.7	0		12		4.9
N. Gee	9	2		18	9.0	0		12		2.0
C. Harris	12	1		6	6.0	0		6		0.5
SCORING										
Player	TD	FG	Kick		Rcv	Pas		xp S		
J. Boyle	5	0-0	0-0		0	0-	-	0	0	30
T. Robinson	4	0-0	0-0		1	0-		0	0	26
E. Riley	3	0-0	0-0		0	0-		0	0	18
J. Surgan	0	3-10	9-12		0	0-		0	0	18

Player	TD	FG	Kick	Rush	Rcv	Pass	Dxp	Saf	Pts
_									
J. Boyle	5	0-0	0-0	0-0	0	0-0	0	0	30
T. Robinson	4	0-0	0-0	0-0	1	0-0	0	0	26
E. Riley	3	0-0	0-0	0-0	0	0-0	0	0	18
J. Surgan	0	3-10	9-12	0-0	0	0-0	0	0	18
R. Boyette	2	0-0	0-0	1-2	0	0-0	0	0	14
R. Chestnut	2	0-0	0-0	0-0	0	0-0	0	0	12
J. Wright	2	0-0	0-0	0-0	0	0-0	0	0	12
R. DeSmyter	0	1-1	6-8	0-0	0	0-0	0	0	9
P. Bailey	1	0-0	0-0	0-0	0	0-0	0	0	6
R. Drummer	1	0-0	0-0	0-0	0	0-0	0	0	6
C. Harris	1	0-0	0-0	0-0	0	0-0	0	0	6
T. Lewis	1	0-0	0-0	0-0	0	0-0	0	0	6
N. Stefanow	1	0-0	0-0	0-0	0	0-0	0	0	6
J. Talley	1	0-0	0-0	0-0	0	0-0	0	0	6
V. Oghobaase	0	0-0	0-0	0-0	0	0-0	0	1	2
TEAM	0	0-0	0-0	0-0	0	0-0	0	1	2

PUNTING									
Player	No.	Yds	Avg	Lg	TB	FC	i20	50+	Blk
A. Feinberg	63	2,366	37.6	49	1	4	13	-	1
R. DeSmyter	4	119	29.8	42	0	0	0	-	0
TEAM	1	0	0.0	0	0	0	0	-	0

Player	No.	Yds	Avg	TD	Lg
J. Marshall	38	953	25.1	0	67
L. Wright	6	116	19.3	0	27
R. Drummer	5	129	25.8	0	29
E. Riley	2	43	21.5	0	24
Ale. Williams	1	16	16.0	0	16
T. Robinson	1	11	11.0	0	11
Alf. Williams	1	7	7.0	0	7
A. Fryer	1	6	6.0	0	6
PUNT RETURN	IS				
Player	No.	Yds	Avg	TD	Lg
L. Wright	15	91	6.1	0	22
C. Davis	5	13	2.6	0	5
R. Wood	1	3	3.0	0	3

			_		
Player	No.	Yds	Avg	TD	Lg
J. Talley	7	150	21.4	1	50
P. Bailey	1	21	21.0	1	21
A. Aye-Darko	1	13	13.0	0	13
I Wright	1	0	0.0	0	_

FIELD GOALS	S								
Player	FGM-A	Pct	1-19	20-29	30-39	40-49	50+	Lg	Blk
J. Surgan	3-10	.300	0-0	1-5	1-2	1-3	0-0	40	3
R. DeSmyter	1-1	1.000	0-0	1-1	0-0	0-0	0-0	25	0

TOTAL OFFENSE LEADERS										
Player	G	Plays	Rush	Pass	Total	Avg/G				
T. Lewis	12	439	-74	2,134	2,060	171.7				
R. Boyette	12	87	388	0	388	32.3				
J. Boyle	10	91	358	0	358	35.8				

ALL PURPOSE	YARDA	GE LEAD	ERS					
Player	G	Rush	Rec	PR	KOR	IR	Total	Avg/G
J. Marshall	12	62	0	0	953	0	1,015	84.6
E. Riley	11	0	643	0	43	0	686	62.4
J. Wright	12	-4	561	0	0	0	557	46.4

TACKLE LEADERS							
Player	G	UA	Α	Tot	TFL/Yds	Sacks/Yds	PBU
M. Tauiliili	12	32	61	93	11.0-33	0.5-3	1
J. Edwards	12	49	40	89	12.0-36	1.0-8	0
P. Bailey	12	45	32	77	12.5-48	3.5-26	1
C. Lowe	12	37	33	70	14.0-66	3.0-25	1
C. Davis	12	37	27	64	1.0-1	0.0-0	4
A. Aye-Darko	12	29	26	55	2.5-17	1.5-12	3
G. Williams	12	26	25	51	2.5-11	2.0-10	2
J. Talley	12	27	15	42	5.5-12	0.0-0	8
D. McCormick	12	23	16	39	1.0-4	0.0-0	9
V. Oghobaase	11	9	17	26	6.5-18	1.0-6	0
G. Akinbiyi	12	11	15	26	2.5-5	0.0-0	0
C. Camero	12	9	16	25	2.5-11	1.0-9	2
T. Ball	12	11	7	18	1.5-5	0.0-0	0
E. Nichols	8	7	11	18	1.5-4	0.0-0	1
L. Wright	11	12	5	17	0.0-0	0.0-0	0

CAUSED FUMBLES

A. Aye-Darko 2, J. Edwards 2, J. Talley 2, T. Ball 1, C. Lowe 1, C, Respress 1, M. Tauiliili 1, G. Williams 1

FUMBLE RECOVERIES

C. Lowe 3, J. Marshall 2, P. Bailey 1, D. McCormick 1, A. Okpokowuruk 1, V. Rey 1, M. Tauiliili 1, J. Talley 1, G. Williams 1 DUKE FOOTBALL 2023 MEDIA GUIDE

2007

Overall Record: 1-11 ACC: 0-8 (6th/Coastal)

Head Coach: Ted Roof

Assistant Coaches: Glenn Spencer (Asst. HC/ILB/RC), Peter Vaas (OC/OB), Scott Brown (DL), John Gutekunst (DB), Larry Kerr (OLB), Scottie Montgomery (WR), Danny Pearman (TE/ST), Brad Sherrod (RB), John Strollo (OL)
Starting Lineup: OFFENSE: QB Thaddeus Lewis, RB Re'quan Boyette, RB Clifford Harris, TE Nick Stefanow, WR Eron Riley, WR Jomar Wright, LT Cameron Goldberg, LG Zach Maurides, C Matt Rumsey, RG Rob
Schirmann, RT Fred Roland; DEFENSE: RUE Greg Akinbiyi, NG Ayanga Okpokowuruk, DT Vince Oghobaase, DE Wesley Oglesby, WLB Vincent Rey, MLB Michael Tauiliili, SLB Marcus Jones, CB Leon Wright, FS Chris
Davis, SS Adrian Aye-Darko, CB Glenn Williams; SPECIAL TEAMS: K Nick Maggio, P Kevin Jones, LS Casey Hales

Captains: Patrick Bailey, Chris Davis, Matt Rumsey & Jomar Wright | Team MVP: Eron Riley

All-ACC: Eron Riley²

All-America: — | Academic All-America: — Freshman All-America: Kevin Jones^{HM}

Miscellaneous Awards: -

S 1	Connecticut	Н	L	14-45	17,251	UCONN QB Lorenzen 22-30, 298 yards & 2 TDs; Halftime: Duke, 14-11; Marshall 94-yard KOR for TD; Total offense: Duke 169, UCONN 487
S 8	Virginia	Α	L	13-24	58,554	UVA RB Peerman 19-137 rushing & 1 TD; Halftime: UVA, 17-2; UVA led 17-13 after 3 quarters; Total offense: Duke 229, UVA 324
S 15	Northwestern	Α	W	20-14	23,716	Lewis 19-23, 246 yards & 3 TDs; NW final drive ends with 4 incomplete passes from Duke 7 (:00; 4th); Total offense: Duke 309, NW 506
S 22	Navy	Α	L	43-46	31,278	NAVY K Bullen GW 44-yard FG (:00; 4th); Lewis 23-36, 428 yards & 4 TDs; Riley 6-235 receiving & 4 TDs; Navy scored final 14 points
S 29	Miami	Α	L	14-24	30,614	MIA QB Wright 19-23, 230 yards & 2 TDs; Lewis 18-27, 241 yards & 2 TDs; Halftime: MIA, 10-0; Boyette 14-71 rushing; MIA 430 total yards
0 6	Wake Forest	Н	L	36-41	20,134	WF WR Moore 11-100 receiving + 2 TD rushes; Duke failed onside kick after Kelly 19-yard TD pass from Lewis (1:05; 4th); Riley 8-143 receiving & 2 TDs
0 13	Virginia Tech (-/12)	Н	L	14-43	23,691	VT QB Glennon 16-21, 258 yards & 2 TDs; Halftime: VT, 34-7; Total offense: Duke 194, VT 445; Tauiliili 13 tackles, 1.0 QB sack, 1 FR & 1 INT
0 27	Florida State	Α	L	6-25	79,159	FSU WR Parker 8-89 receiving & 2 TDs; FSU K Cismesia 4 FGs; Halftime: FSU, 9-0; Lewis 16-30, 198 yards & 1 TD; FSU 534 total yards
N 3	Clemson (-/25)	Н	L	10-47	20,457	CLEM OB Harper 17-26, 184 yards & 2 TDs; CLEM RB Spiller 84-yard KOR for TD; Rushing yards: Duke 28, CLEM 152; Tauiliili 11 tackles
N 10	Georgia Tech	Н	L	24-41	18,788	GT RB Choice 24-170 rushing & 2 TDs; Wright 24-yard FR for TD; GT 17 straight points to erase 10-7 deficit; Total offense: Duke 146, GT 477
N 17	Notre Dame	Α	L	7-28	80,975	ND QB Clausen 16-32, 194 yards & 3 TDs; Total offense: Duke 232, ND 414; Tauiliili 12 tackles; Oghobaase 2.0 TFL; ND 35:35 TOP
N 24	North Carolina	Α	L ot	14-20	52,000	0T: UNC RB Little GW 25-yard TD rush after Surgan 42-yard FGA wide left; Maggio 40-yard FGA wide left (:00; 4th); Lewis 219 passing yards

	1st	2nd	3rd	4th	ОТ	Total
Duke	84	141	107	127	-	459
Opponents	85	116	107	65	-	373
TEAM STATIS	TICS			Duke	Орр	onents
SCORING				215		398
Points Per G	ame			17.9		33.2
FIRST DOWNS				172		261
Rushina				61		118
Passing				88		128
Penalty				23		15
RUSHING YAR	DAGE			768		2,163
Yards gained		na		1.205		2,574
Yards lost ru		9		437		411
Rushing Atte				376		504
Average Per				2.0		4.3
Average Per				64.0		180.2
TDs Rushing				6		24
PASSING YAR				2,485		2,929
Comp-Att-In			210	-383-10	24	2-376-11
Average Per			210	6.5	L-1	7.8
Average Per				11.8		12.1
Average Per				207.1		244.1
TDs Passing				21		21
TOTAL OFFEN				3,253		5,092
Total Plays	JL			759		880
Average Pe	r Dlav			4.3		5.8
Average Pe				271.1		424.3
KICK RETURNS			7	0-1.462		39-767
PUNT RETURNS				17-118		27-254
INT RETURNS:				11-68		10-140
KICK RETURN A				20.9		19.7
PUNT RETURN						9.4
INT RETURN AV				6.9		14.0
FUMBLES-LOST				24-11		13-7
PENALTIES-Yard				73-635		87-824
				52.9		68.7
Average Per	Gaille		0.		-	
PUNTS-Yards	Dunk		01	0-2,979		0-1,906
Average Per				37.2 33.6		38.1 34.2
Net punt ave			41			
KICKOFFS-Yard			43	5-2,449 54.4		9-5,019
Average Per						63.5
Net kick ave		/C a.m.a		36.9 27:34		42.7 32:26
3RD-DOWN Cor						
		115		57/180		80/183
3rd-Down Po				32%		44%
4TH-DOWN Con		15		11/24		8/22
4th-Down Po				46%		36%
SACKS BY-Yard		`		25-160		45-278
TOUCHDOWNS				29		48
FIELD GOALS-A		12		3-11		20-27
ON-SIDE KICKS				0-0		0-0
DED BANK CO.						
RED-ZONE SCO	RES		(20-2			5) 80%
RED-ZONE SCO RED-ZONE TOU PAT-ATTEMPTS	RES	NS	(17-2	5) 80% 5) 68% 2) 91%	(31-5	5) 80% 5) 56% 5) 93%

RUSHING										
Player	G		Gain	Loss			TD	Lg	Avg	
R. Boyette J. Boyle	12	104 75	472 249	40 23	432 226	3.0	1	62 17		6.0 0.5
R. Drummer	12	47	139	20	119	2.5	0	12		9.9
C. Harris	12	16	73	3	70	4.4	0	19		5.8
T. Robinson	3	14	54	2	52	3.7	0	12		7.3
Z. Asack	6	14	43	20	23	1.6	1	8		3.8
J. Wright	12	1	6	0	6	6.0	0	6		0.5
E. Riley	12	4	12	10	2	0.5	0	6		0.2
J. Ringfield	7	1	0	5		-5.0	0	-		0.7
TEAM	6	4	0	9		-2.2	0	-		1.5
T. Lewis	12	96	157	305	-148	-1.5	2	12	-1	2.3
PASSING										
	G	Effic		C-A-I	Pct	Vda	TD	La	A	. /c
Player T. Lewis	12	125.67		C-A-I 0-360-10		2,430		Lg 76	20	2.5
Z. Asack	6	60.73		10-22-0	.455	40		12		6.7
K. Jones	12	226.00			1.000			15		1.2
RECEIVING										
Player	G	No.		/ds	Avg	TD		.g	Avo	
J. Wright	12	56		99	10.7	5		5		9.9
E. Riley	12	40			20.8	9		6		9.2
R. Drummer	12	24		196	8.2	2	5			6.3
A. Kelly	12	15 15		186 155	12.4	1		8		5.5
C. Harris R. Boyette	12	14		77	10.3 5.5	0		31		2.9 6.4
R. Chestnut	5	12	1	188	15.7	0		0		7.6
B. King	12	10		76	7.6	4		9		6.3
J. Boyle	11	10		42	4.2	0		0		3.8
N. Stefanow	11	8		90	11.2	0	1	8		8.2
S. Bell	10	4		34	8.5	0		4		3.4
T. Robinson	3	1		9	9.0	0		9		3.0
B. Huffman	8	1		3	3.0	0		3		0.4
SCORING Player	TD	FG	Kick	Rush	Rcv	Pass	D.,		af I	Pts
E. Riley	9	0-0	0-0	0-0	0	0-0		<u>р э</u>	0	54
J. Wright	5	0-0	0-0	0-0	0	0-0		0	0	30
B. King	4	0-0	0-0	0-0	0	0-0		0	0	24
N. Maggio	0	2-5	13-13	0-0	0	0-0		0	0	19
R. Boyette	2	0-0	0-0	0-0	0	0-0	ı	0	0	12
R. Drummer	2	0-0	0-0	0-0	0	0-0		0	0	12
T. Lewis	2	0-0	0-0	0-1	0	4-5		0	0	12
J. Surgan	0	1-5	4-6	0-0	0	0-0		0	0	7
Z. Asack	1	0-0	0-0	0-0	0	0-0		0	0	6
J. Boyle	1	0-0	0-0	0-0	0	0-0		0	0	6
A. Kelly J. Marshall	1	0-0	0-0	0-0	0	0-0		0	0	6
L. Wright	1	0-0	0-0	0-0	0	0-0		0	0	6
N. Stefanow	0	0-0	0-0	0-0	2	0-0		0	0	4
TEAM	0	0-0	0-0	0-0	0	0-0		0	2	4
G. Meyers	0	0-1	3-3	0-0	0	0-0		0	0	3
C. Harris	0	0-0	0-0	0-1	1	0-0	1	0	0	2
T. Robinson	0	0-0	0-0	0-0	1	0-0		0	0	2
PUNTING										
Player	No.	Yds	Avo		TB	FC	i20	50-		Blk
K. Jones	75	2,871	38.3		2	18	15		4	1
N. Maggio	3	79	26.3		0	0	0)	0
Z. Asack TEAM	1	29 0	29.0		0	0	0))	0
LAM	- 1	U	0.0	, 0	U	U	U	- '	,	U

KICKOFF RE	TURNS								
Player	No.		Yds		Avg		TD		Lg
J. Marshall	38		933		24.6		1		94
C. Davis	11		211		19.2		0		28
C. Harris	9		148		16.4		0		25
R. Drummer	5		105		21.0		0		25
D. Parker	3		16		5.3		0		16
K. Rucker	2		26		13.0		0		20
T. Robinson	1		17		17.0		0		17
A. Williams	1		6		6.0		0		6
PUNT RETU	one.								
Player	No.		Yds		Ava		TD		Lg
L. Wright	15		85		5.7		0		26
T. Jackson	1		28		28.0		0		28
C. Davis	1		5		5.0		0		5
INTERCEPTI					_				
Player	No.		Yds		Avg		TD		Lg
M. Tauiliili	3		38		12.7		0		24
L. Wright	3		9		3.0		0		9
C. Davis	1		10		10.0		0		10
C. Robinson	1		9		9.0		0		9
M. Jones	1		2		2.0		0		2
J. Marshall	1		0		0.0		0		
C. Gainey	1_		0		0.0		0		
FIELD GOALS	S								
Player	FGM-A	Pct	1-19	20-29	30-39	40-49	50+	Lg	Blk
J. Surgan	1-5	.200	0-0	1-2	0-0	0-3	0-0	21	0
G. Meyers	0-1	.000	0-0	0-0	0-1	0-0	0-0	0	0
N. Maggio	2-5	.400	0-0	0-0	1-2	1-3	0-0	40	0
TOTAL OFFE	NSE LEAD	ERS							

n. maggio	2-5	.400	0-0	0-0	1-2	1-3	0-0	40	U
TOTAL OFFEN	SE LEAD	ERS							
Player	G	Plays	5	Rush	Pass		Total	Av	g/G
T. Lewis	12	456	5	-148	2,430	- 7	2,282	19	0.2
R. Boyette	12	104	1	432	0		432	3	6.0
J. Boyle	11	75	5	226	0		226	2	0.5

ALL PURPOSE	YARDA	GE LEAD	ERS					
Player	G	Rush	Rec	PR	KOR	IR	Total	Avg/G
J. Marshall	12	0	0	0	933	0	933	77.8
E. Riley	12	2	830	0	0	0	832	69.3
J. Wright	12	6	599	0	0	0	605	50.4

TACKLE LEADERS							
Player	G	UA	Α	Tot	TFL/Yds	Sacks/Yds	PBU
V. Rey	12	49	62	111	8.5-40	2.5-23	4
M. Tauiliili	11	53	55	108	13.0-37	4.0-22	2
C. Davis	12	36	34	70	5.5-11	0.5-4	5
L. Wright	12	54	13	67	2.0-3	0.0-0	8
G. Williams	12	37	29	66	2.0-7	0.5-3	3
A. Aye-Darko	12	32	26	58	1.0-1	0.5-0	5
V. Oghobaase	12	20	29	49	12.0-42	4.5-29	0
C. Gainey	12	28	20	48	1.5-4	0.0-0	0
P. Bailey	6	21	16	37	7.0-35	4.5-28	0
W. Oglesby	12	24	13	37	6.5-19	1.0-6	0
G. Akinbiyi	12	16	17	33	3.5-8	0.0-0	0
M Innes	12	18	1//	32	2 5-6	0.0-0	٥

CAUSED FUMBLES

C. Davis 3, V. Rey 3, G. Akinbiyi 1, P. Bailey 1, A. Banks 1, W. Oglesby 1, M. Tauiliili 1

FUMBLE RECOVERIES

A. Banks 1, C. Davis 1, M. Jones 1, W. Oglesby 1, V. Rey 1, M. Tauiliili 1, L. Wright 1

Overall Record: 4-8 ACC: 1-7 (6th/Coastal)

Head Coach: David Cutcliffe

Assistant Coaches: Ron Middleton (Assoc. HC/TE), Mike MacIntyre (DC), Marrion Hobby (DC/DE), Kurt Roper (OC/OB), Matt Luke (OC/OL), Scottie Montgomery (WR), Zac Roper (ST/RB), Jim Collins (LB), Derek Jones (DB) Starting Lineup: OFFENSE: QB Thaddeus Lewis, RB Clifford Harris, FB Tielor Robinson, TE Brett Huffman, WR Johnny Williams, WR Eron Riley, LT Cameron Goldberg, LG Kyle Hill, C Bryan Morgan, RG Rob Schirmann, RT Fred Roland; DEFENSE: DE Greg Akinbiyi, NG Clifford Respress, DT Vince Oghobaase, DE Ayanga Okpokowuruk, WLB Vincent Rey, MLB Michael Tauiliili, SLB Marcus Jones, CB Leon Wright, S Catron Gainey, S Adrian Aye-Darko, CB Glenn Williams; SPECIAL TEAMS: K Nick Maggio, P Kevin Jones, LS Chris Shannon

Captains: Greg Akinbiyi, Re'quan Boyette, Cameron Goldberg, Eron Riley, Vincent Rey, Tielor Robinson, Michael Tauiliili & Glenn Williams | Team MVP: Michael Tauiliili

All-ACC: Thaddeus Lewis², Vince Oghobaase^{HM}, Eron Riley², Michael Tauiliili¹

All-America: Michael Tauiliili² | Academic All-America:

Freshman All-America: Kyle Hill¹ Miscellaneous Awards: -

A 30	James Madison	Н	W	31-7	32,571	1st game for HC David Cutcliffe; Harris 17-95 rushing & 2 TDs; Riley 2 TD receptions; Total offense: Duke 364, JMU 239; Akinbiyi 2 FRs
S 6	Northwestern	Н	L	20-24	23,614	NW RB Conteh GW 2-yard TD rush (9:04; 4th); Duke 2 drives inside NW 25 trailing 24-20 (both TO on downs); Total offfense: Duke 472, NW 328
S 13	Navy	Н	W	41-31	25,082	Lewis 25-35, 317 yards & 3 TDs; Riley 8-137 receiving & 3 TDs; Rey 37-yard FR for TD; Halftime: NAVY, 24-20; Tauiliili & Rey 13 tackles each
S 27	Virginia	Н	W	31-3	25,527	Tauiliili 16 tackles, 1 INT & 1 FR; Halftime: 3-3; Lewis 18-32, 160 yards & 2 TDs; Marshall 42-yard INT return for TD; TOs: Duke 2, UVA 6
0 4	Georgia Tech	Α	L	0-27	46,104	GT FB Dwyer 23-159 rushing; Halftime: GT, 3-0; Total offense: Duke 132, GT 454; Duke 2-11 3rd down; Tauiliili 11 tackles; Akinbiyi 3.0 TFL
0 18	Miami	Н	L	31-49	32,011	MIA OB Harris 5 total TDs (4 pass); MIA 35 straight points to erase 17-14 halftime deficit; Lewis 2 TD passes; Jackson 11-69 rushing
0 25	Vanderbilt	Α	W	10-7	38,270	Rwabukamba INT ends VANDY final drive at Duke 1 (:38; 4th); Lewis 21-36, 222 yards & 1 TD; Total offense: Duke 250, VANDY 291; Rey 8 tackles
N 1	Wake Forest	Α	L	от 30-33	32,226	OT: WF K Popham GW 28-yard FG & WF CB Smith INT of Lewis in EZ; Maggio 42-yard FGA wide right (:00; 4th); Lewis 2 TD passes
N 8	N.C. State	Н	L	17-27	31,964	NCS OB Wilson 13-25, 218 yards & 2 TDs; NCS CB Neal 94-yard KOR for TD; Halftime: NCS, 24-10; Lewis 37-52, 317 yards & 2 TDs
N 15	Clemson	Α	L	7-31	74,272	CLEM RB Spiller 201 all-purpose yards & 2 TDs; Lewis injured in 1st quarter; Asack 10-22, 61 yards & 1 TD; Oghobaase 2.0 QB sacks
N 22	Virginia Tech	Α	L	3-14	66,233	VT CB Harris 23-yard INT return for TD only 2nd half points (1:23; 4th); Halftime: VT, 7-3; Total offense: Duke 136, VT 334; TOs: Duke 4, VT 5
N 29	North Carolina	Н	L	20-28	30,322	UNC OB Yates 3 TD passes; UNC S Goddard INT of Lewis pass ends Duke final drive at UNC 4 (:15: 4th); Rey 36-yard FR for TD; Tauiliili 20 tackles

	1st	2nd	3rd	4th	OT.	Total
Duke	48	60	74	59	0	241
Opponents	78	71	69	60	3	281
TEAM STATIST	ICS			Duke	Орр	onents
SCORING				241		281
Points Per Ga	ame			20.1		23.4
FIRST DOWNS				213		212
Rushing				81		85
Passing				118		113
Penalty				14		14
RUSHING YARI	DAGE			1,274		1,818
Yards gained	rushi	ng		1,549		2,105
Yards lost ru:	shing			275		287
Rushing Atte	mpts			419		475
Average Per				3.0		3.8
Average Per				106.2		151.5
TDs Rushina				9		16
PASSING YARD	AGE			2,372		2,465
Comp-Att-Int			248	3-410-12	179	9-315-15
Average Per				5.8		7.8
Average Per				9.6		13.8
Average Per				197.7		205.4
TDs Passing				17		17
TOTAL OFFENS				3,646		4,283
Total Plays				829		790
Average Per	Play			4.4		5.4
Average Per				303.8		356.9
KICK RETURNS:				41-887		17-1.033
PUNT RETURNS:				23-127		35-201
INT RETURNS: #				15-151		12-104
KICK RETURN A				21.6		22.0
PUNT RETURN A				5.5		5.7
INT RETURN AVI				10.1		8.7
FUMBLES-LOST				23-9		20-11
PENALTIES-Yard	<u> </u>			56-526		56-490
Average Per				43.8		40.8
PUNTS-Yards	ounic		7.	4-2,904	6	2-2,352
Average Per	Punt			39.2	- 0	37.9
Net punt ave				34.9		34.9
KICKOFFS-Yards				50-3,115	5	6-3,418
Average Per			•	62.3		61.0
Net kick aver				40.8		41.6
TIME OF POSSES		Game		30:21		29:39
3RD-DOWN Conv	_			67/183		66/168
3rd-Down Pc		113		37%		39%
4TH-DOWN Conv	_	ne		7/19		5/19
4th-Down Pc		13		37%		26%
SACKS BY-Yards				27-138		22-142
TOUCHDOWNS S	CUBEI	1		29		35
FIELD GOALS-AT				13-18		11-15
ON-SIDE KICKS	ILMP	13		1-3		0-0
	EC		(20.4		(21.2	
RED-ZONE SCOR		MC		0) 70%		7) 84%
RED-ZONE TOUC	UNUM	CN		0) 47%		7) 59%
PAT-ATTEMPTS			(20-28) 100%	(34-34	J 100%

RUSHING									
Player	G	Att	Gain	Loss	Net	Avg	TD	Lg	Avg/G
J. Hollingsworth	12	108	415	16	399	3.7	1	24	33.2
C. Harris	10	98	356	11	345	3.5	3	54	34.5
T. Jackson	11	76	304	45	259	3.4	0	23	23.5
Z. Asack	11	52	216	44	172	3.3	1	19	15.6
T. Lewis	11	69	226	130	96	1.4	2	22	8.7
T. Robinson	12	6	21	1	20	3.3	2	15	1.7
R. Chestnut	10	0	6	0	6	0.0	0	-	0.6
A. Kelly	11	1	5	0	5	5.0	0	5	0.5
J. Williams	11	1	0	3	-3	-3.0	0	-	-0.3
K. Jones	12	1	0	3	-3	-3.0	0	-	-0.2
D. Varner	10	1	0	8	-8	-8.0	0	-	-0.8
TEAM	7	6	0	14	-14	-2.3	0	-	-2.0
DACCINIO									
PASSING									
Player	G	Effic		C-A-I			TD	Lg	Avg/G
	11	Effic 122.95		C-A-I 24-361-6		2,17	15	52	Avg/G 197.4
Player	11	122.95 65.02	2		.620	2,17	15	52 28	197.4 14.7
Player T. Lewis	11	122.95	2	24-361-6	.620	2,17	15	52	197.4
Player T. Lewis Z. Asack	11	122.95 65.02	; 2: :	24-361-6 23-48-6	.620	2,17 162	1 15 2 2 0 0	52 28	197.4 14.7
Player T. Lewis Z. Asack C. Harris	11 11 10	122.95 65.02 427.60	; 2: :	24-361-6 23-48-6 1-1-0	.620 .479 1.000	2,17 162	1 15 2 2 0 0	52 28 39	197.4 14.7 3.9
Player T. Lewis Z. Asack C. Harris	11 11 10	122.95 65.02 427.60	i 2:	24-361-6 23-48-6 1-1-0 0-0-0	.620 .479 1.000) 2,171) 162) 39	1 15 2 2 0 0	52 28 39	197.4 14.7 3.9
Player T. Lewis Z. Asack C. Harris J. Williams	11 11 10 11	122.95 65.02 427.60 0.00	2	24-361-6 23-48-6 1-1-0 0-0-0	.620 .479 1.000 0.0	2,171 162 39 0 C	1 15 2 2 0 0	52 28 39 0	197.4 14.7 3.9 0.0
Player T. Lewis Z. Asack C. Harris J. Williams RECEIVING Player E. Riley	11 11 10 11	122.95 65.02 427.60 0.00	2	24-361-6 23-48-6 1-1-0 0-0-0	.620 .479 1.000 0.0) 2,171) 162) 39	1 15 2 2 0 0	52 28 39 0	197.4 14.7 3.9 0.0
Player T. Lewis Z. Asack C. Harris J. Williams RECEIVING Player	11 11 10 11	122.95 65.02 427.60 0.00	21	24-361-6 23-48-6 1-1-0 0-0-0	.620 .479 1.000 0.0	2,171 162 39 0 C	1 15 2 2 0 0	52 28 39 0	197.4 14.7 3.9 0.0
Player T. Lewis Z. Asack C. Harris J. Williams RECEIVING Player E. Riley	11 11 10 11 G	122.95 65.02 427.60 0.00 No.	21	24-361-6 23-48-6 1-1-0 0-0-0 Yds 693	.620 .479 1.000 0.0 Avg	2,171 162 1 39 1 0 0	1 15 2 2 0 0 0 0	52 28 39 0	197.4 14.7 3.9 0.0 Avg/G 57.8
Player T. Lewis Z. Asack C. Harris J. Williams RECEIVING Player E. Riley J. Williams	11 11 10 11 G 12	122.95 65.02 427.60 0.00 No. 61	1	24-361-6 23-48-6 1-1-0 0-0-0 Yds 693 327	.620 .479 1.000 0.0 Avg 11.4 10.9	2,171 0 162 0 39 0 0 TD 8 0 2	1 15 2 2 0 0 0 0	52 28 39 0	197.4 14.7 3.9 0.0 Avg/G 57.8 29.7
Player T. Lewis Z. Asack C. Harris J. Williams RECEIVING Player E. Riley J. Williams J. Hollingsworth	11 11 10 11 G 12 11	122.95 65.02 427.60 0.00 No. 61 30 25	2 2 2 2 2 2 2 2 2 2 2 2 2 2 2 2 2 2 2	24-361-6 23-48-6 1-1-0 0-0-0 Yds 693 327 188	.620 .479 1.000 0.0 Avg 11.4 10.9 7.5	2,171 0 162 0 39 0 0 TD 8 0 2	1 15 2 2 0 0	52 28 39 0 Lg 52 31	197.4 14.7 3.9 0.0 Avg/G 57.8 29.7 15.7
Player T. Lewis Z. Asack C. Harris J. Williams RECEIVING Player E. Riley J. Williams J. Hollingsworth D. Varner	11 11 10 11 G 12 11 12	122.95 65.02 427.60 0.00 No. 61 30 25	2 2 2 2 2 2 2 2 2 2 2 2 2 2 2 2 2 2 2	24-361-6 23-48-6 1-1-0 0-0-0 Yds 593 327 188 164	.620 .479 1.000 0.0 Avg 11.4 10.9 7.5 7.8	2,171 0 162 0 39 0 0 TD 8 0 2	1 15 2 2 0 0	52 28 39 0 52 31 39 36	197.4 14.7 3.9 0.0 Avg/G 57.8 29.7 15.7 16.4
Player T. Lewis Z. Asack C. Harris J. Williams RECEIVING Player E. Riley J. Williams J. Hollingsworth D. Varner R. Chestnut	11 11 10 11 G 12 11 12 10	122.95 65.02 427.60 0.00 No. 61 30 25 21	2 2 2 2 2 2 2 2 2 2 2 2 2 2 2 2 2 2 2	24-361-6 23-48-6 1-1-0 0-0-0 Yds 593 327 188 164 185	.620 .479 1.000 0.0 Avg 11.4 10.9 7.5 7.8 9.7	2,171 0 162 0 39 0 0 TD 8 0 2	1 15 2 2 0 0 0	52 28 39 0 Lg 52 31 39 36	197.4 14.7 3.9 0.0 Avg/G 57.8 29.7 15.7 16.4 18.5

Player	G	No.	Yds	Avg	TD	Lg	Avg/G
E. Riley	12	61	693	11.4	8	52	57.8
J. Williams	11	30	327	10.9	0	31	29.7
J. Hollingsworth	12	25	188	7.5	2	39	15.7
D. Varner	10	21	164	7.8	1	36	16.4
R. Chestnut	10	19	185	9.7	1	23	18.5
T. Robinson	12	16	97	6.1	0	16	8.1
B. Huffman	12	14	171	12.2	1	26	14.2
C. Harris	10	14	127	9.1	3	33	12.7
S. Bell	12	14	93	6.6	0	15	7.8
A. Kelly	11	13	142	10.9	0	20	12.9
T. Jackson	11	12	106	8.8	1	38	9.6
J. Ringfield	12	5	48	9.6	0	16	4.0
D. Parker	11	3	25	8.3	0	14	2.3
R. Wood	11	1	6	6.0	0	6	0.5

SCORING									
Player	TD	FG	Kick	Rush	Rcv	Pass	Dxp	Saf	Pts
N. Maggio	0	11-14	28-28	0-0	0	0-0	0	0	61
E. Riley	8	0-0	0-0	0-0	0	0-0	0	0	48
C. Harris	6	0-0	0-0	0-0	0	0-0	0	0	36
J. Hollingsworth	3	0-0	0-0	0-0	0	0-0	0	0	18
T. Lewis	2	0-0	0-0	0-0	0	0-0	0	0	12
V. Rey	2	0-0	0-0	0-0	0	0-0	0	0	12
T. Robinson	2	0-0	0-0	0-0	0	0-0	0	0	12
Z. Asack	1	0-0	0-0	0-0	0	0-1	0	0	6
R. Chestnut	1	0-0	0-0	0-0	0	0-0	0	0	6
B. Huffman	1	0-0	0-0	0-0	0	0-0	0	0	6
T. Jackson	1	0-0	0-0	0-0	0	0-0	0	0	6
J. Marshall	1	0-0	0-0	0-0	0	0-0	0	0	6
J. Surgan	0	2-4	0-0	0-0	0	0-0	0	0	6
D. Varner	1	0-0	0-0	0-0	0	0-0	0	0	6

No.	Yds	Avg	Lg	TB	FC	i20	50+	Blk
71	2,899	40.8	68	6	10	27	10	0
2	-22	-11.0	0	0	0	0	0	1
1	27	27.0	27	0	0	1	0	0
		71 2,899 2 -22	71 2,899 40.8 2 -22 -11.0	71 2,899 40.8 68 2 -22 -11.0 0	71 2,899 40.8 68 6 2 -22 -11.0 0 0	71 2,899 40.8 68 6 10 2 -22 -11.0 0 0 0	71 2,899 40.8 68 6 10 27 2 -22 -11.0 0 0 0 0	71 2,899 40.8 68 6 10 27 10 2 -22 -11.0 0 0 0 0 0

Player	No.	Yds	Avg	TD	Lo
J. Marshall	31	744	24.0	0	38
J. Hollingsworth	6	94	15.7	0	19
R. McFadyen	1	20	20.0	0	20
T. Jackson	1	15	15.0	0	15
D. Thornton	1	9	9.0	0	9
T. Robinson	1	5	5.0	0	į
T. Robinson PUNT RETURNS		5 Yds			! Le
T. Robinson PUNT RETURNS Player	1 No. 8		5.0 Avg 3.8	0 TD 0	<u>L</u> : 2:
T. Robinson PUNT RETURNS Player L. Wright	No.	Yds	Avg	TD	L
T. Robinson	No. 8	Yds 30	Avg 3.8	TD 0	L (
T. Robinson PUNT RETURNS Player L. Wright L. Butler	No. 8 7	Yds 30 53	Avg 3.8 7.6	TD 0 0	<u>L</u> 2.

Player	No.	Yds	Avg	TD	Lg
M. Tauiliili	4	15	3.8	0	14
A. Aye-Darko	3	14	4.7	0	14
J. Marshall	2	109	54.5	1	67
M. Daniels	1	9	9.0	0	9
V. Rey	1	2	2.0	0	2
G. Williams	1	2	2.0	0	2
C. Gainey	1	0	0.0	0	-
C. Rwabukamba	1	0	0.0	0	-
L. Wright	1	0	0.0	0	-

FIELD GOAL	.S								
Player	FGM-A	Pct	1-19	20-29	30-394	10-49	50+	Lg	Blk
N. Maggio	11-14	.786	0-0	6-6	2-3	3-5	0-0	46	0
J. Surgan	2-4	.500	0-0	0-0	0-0	0-0	2-4	55	0

TOTAL OFFENSE	TOTAL OFFENSE LEADERS												
Player	G	Plays	Rush	Pass	Total	Avg/G							
T. Lewis	11	430	96	2171	2,267	206.1							
J. Hollingsworth	12	108	399	0	399	33.2							
C Harris	10	90	3/15	30	384	38 4							

ALL PURPOSE YARDAGE LEADERS											
Player	G	Rush	Rec	PR	KOR	IR	Total	Avg/G			
J. Marshall	12	0	0	0	744	109	853	71.1			
E. Riley	12	0	693	0	0	0	693	57.8			
J. Hollingsworth	12	399	188	0	94	0	681	56.8			

TACKLE LEADERS							
Player	G	UA	Α	Tot	TFL/Yds	Sacks/Yds	PBU
M. Tauiliili	12	63	77	140	13.0-28	0.5-3	5
V. Rey	12	61	48	109	10.5-24	2.0-12	4
C. Gainey	12	36	30	66	1.0-1	1.0-1	1
G. Williams	12	38	22	60	3.0-21	2.0-16	5
A. Aye-Darko	12	42	16	58	1.5-3	0.0-0	1
G. Akinbiyi	12	23	32	55	14.5-58	6.0-34	0
V. Oghobaase	12	22	29	51	9.0-38	6.0-33	0
M. Jones	12	22	25	47	2.0-13	1.0-8	3
C. Respress	12	14	26	40	5.5-16	2.0-8	0
J. Marshall	12	21	9	30	1.0-4	0.0-0	2

CAUSED FUMBLES

M. Tauiliili 3, G. Williams 3, G. Akinbiyi 1, R. Chestnut 1, W. Oglesby 1, V. Rey 1, L. Wright 1

FUMBLE RECOVERIES

G. Akinbiyi 2, C. Gainey 2, V. Rey 2, M. Daniels 1, W. Oglesby 1, M. Tauiliili 1, K. Rucker 1, C. Shannon 1

Overall Record: 5-7 ACC: 3-5 (5th/Coastal)

Head Coach: David Cutcliffe

Assistant Coaches: Ron Middleton (Assoc. HC/ST/TE), Mike MacIntyre (DC), Marion Hobby (DC/DL), Kurt Roper (OC/QB), Matt Luke (OC/OL), Scottie Montgomery (WR), Zac Roper (ST/RB), Jim Collins (LB), Derek Jones (DB) Starting Lineup: OFFENSE: OB Thaddeus Lewis, RB Desmond Scott, TE Brett Huffman, WR Austin Kelly, WR Conner Vernon, WR Donovan Varner, LT Kyle Hill, LG Mitchell Lederman, C Bryan Morgan, RG Brian Moore, RT Jarrod Holt; DEFENSE: DE Patrick Egboh, NG Charlie Hatcher, DT Vince Oghobaase, DE Ayanga Okpokowuruk, SLB Abraham Kromah, MLB Vincent Rey, WLB Damian Thornton, CB Chris Rwabukamba, CB Leon Wright, RS Matt Daniels, LS Catron Gainey; SPECIAL TEAMS: K Will Snyderwine, P Kevin Jones, LS Jackson Anderson

Captains: Thaddeus Lewis & Vincent Rey | Team MVP: Thaddeus Lewis

All-ACC: Thaddeus Lewis², Vince Oghobaase^{HM}, Vincent Rey², Will Snyderwine², Donovan Varner¹, Leon Wright^{HM}

All-America: Vince Oghobaase³ | Academic All-America:

Freshman All-America: Conner Vernon¹

Miscellaneous Awards: AFCA National Assistant Coach of the Year (Mike MacIntyre)

S 5	Richmond	Н	L	16-24	33,311	Rushing yards: Duke 19, RICH 125; Lewis 34-55, 350 yards & 1 TD; Halftime: RICH, 14-9; Rey 14 tackles; Zero combined TOs
S 12	Army	Α	W	35-19	25,698	Renfree 7-8, 106 yards & 2 TDs off bench in collegiate debut; Wright INT returns for TDs (51 & 33) on consecutive snaps (4th); Halftime: ARMY, 10-7
S 19	Kansas (-/22)	Α	L	16-44	50,101	KAN OB Reesing 28-41, 338 yards & 3 TDs; KAN 27 straight points to erase 7-0 deficit; Total offense: Duke 394, KAN 490; Lewis 1 TD rush
S 26	N.C. Central	Н	W	49-14	26,390	Scott 16-100 rushing & 1 TD; Lewis 3 total TDs (2 pass); Rey 16-yard FR for TD; Total offense: Duke 487, NCCU 181; Duke 35:13 TOP
0 3	Virginia Tech (-/6)	Н	L	26-34	26,211	VT QB Taylor 17-22, 327 yards & 2 TDs; Duke failed onside kick after Kelly 4-yard TD pass from Lewis (:25; 4th); Lewis 22-40, 359 yards & 2 TDs
0 10	N.C. State	Α	W	49-28	56,452	Lewis 40-50, 459 yards & 6 total TDs (5 pass); Varner 7-154 receiving; Halftime: 21-21; Total offense: Duke 502, NCS 338; Duke 40:24 TOP
0 24	Maryland	Н	W	17-13	24,650	Duke defense 2 TOs in final 5 minutes; Lewis 30-43, 371 yards & 2 TDs; Halftime: Duke, 10-6; Varner 8-120 receiving; Daniels 9 tackles
0 31	Virginia	Α	W	28-17	41,713	Vernon GW 42-yard TD pass from Lewis (3:45; 4th); Hatcher 7-yard FR for TD (3:22; 4th); Total offense: Duke 424, UVA 196; Rey 10 tackles
N 7	North Carolina	Α	L	6-19	59,750	UNC RB Houston 37-164 rushing; UNC K Barth 4 FGs; Total offense: Duke 125, UNC 311; Rushing yards: Duke 12, UNC 192; Gainey 12 tackles
N 14	Georgia Tech (-/7)	Н	L	10-49	25,899	GT 49 straight points to erase 10-0 1st quarter deficit; GT RB Dwyer 14-110 rushing & 2 TDs; Rushing yards: Duke 25, GT 306
N 21	Miami (-/20)	Α	L	16-34	38,200	MIA 24 straight points to erase 16-10 deficit; Lewis 20-37, 303 yards & 1 TD; Varner 8-165 receiving & 1 TD; Total offense: Duke 358, MIA 496
N 28	Wake Forest	Н	L	34-45	21,420	WF QB Skinner 372 passing yards; WF 519 total yards; Lewis 28-48, 387 yards & 3 TDs; Varner 11-174 receiving & 2 TDs; Rey 11 tackles

	1st	2nd	3rd	4th	ОТ	Total
Duke	94	53	54	101	-	302
Opponents	79	91	78	92	-	340
TEAM CTATIC	TIOC			Dester		
TEAM STATIS	1102			Duke	Орр	onents
SCORING				302		340
Points Per	Game			25.2		28.3
FIRST DOWNS				229		225
Rushing				58		109
Passing				155		106
Penalty				16		10
RUSHING YA				762		1,834
Yards gaine		ng		1,085		2,103
Yards lost r				323		269
Rushing Att				339		458
Average Pe				2.2		4.0
Average Pe				63.5		152.8
TDs Rushin				6		18
PASSING YAR				3,660		2,589
Comp-Att-I	nt		308	-501-10	19	7-341-8
Average Pe	r Pass			7.3		7.6
Average Pe	r Catch			11.9		13.1
Average Pe	r Game			305.0		215.8
TDs Passing	9			24		18
TOTAL OFFER	NSE			4,422		4,423
Total Plays	5			840		799
Average Po	er Play			5.3		5.5
Average Po	er Game			368.5		368.6
KICK RETURNS	S: #-Yard	1s		62-1375		56-1246
PUNT RETURN	IS: #-Yar	ds		19-117		31-243
INT RETURNS:	#-Yards	5		8-162		10-312
KICK RETURN	AVERAG	E		22.2		22.2
PUNT RETURN	AVERAC	GE		6.2		7.8
INT RETURN A	VERAGE			20.2		31.2
FUMBLES-LOS	T			14-6		22-10
PENALTIES-Yai	rds			59-530		63-626
Average Pe	r Game			44.2		52.2
PUNTS-Yards			6	1-2,347	į	54-2,121
Average Pe	r Punt			38.5		39.3
Net punt av	/erage			32.9		34.9
KICKOFFS-Yard	ds		(55-3,811	7	0-4,367
Average Pe	r Kick			58.6		62.4
Net kick av	erage			38.2		41.0
TIME OF POSS	ESSION/	Game		29:35		30:25
3RD-DOWN Co	nversion	ıs		68/183		77/171
3rd-Down F	ct			37%		45%
4TH-DOWN Co	nversior	ıs		11/20		5/15
4th-Down F	ct			55%		33%
SACKS BY-Yard	İs			19-107		28-200
TOUCHDOWNS	SCORED)		35		42
FIELD GOALS-				19-24		16-18
ON-SIDE KICKS				0-0		0-0
RED-ZONE SCO			(32-3	9) 82%	(35-4	3) 81%
RED-ZONE TOU		NS		9) 46%		3) 60%
PAT-ATTEMPTS) 100%		1) 98%
			,		•	

RUSHING									
Player	G	Att	Gain	Loss	Net	Avg	TD	Lg	Avg/G
D. Scott	9	70	285	23	262	3.7	1	23	29.1
J. Hollingsworth	11	54	179	0	179	3.3	0	10	16.3
P. Kurunwune	11	34	154	5	149	4.4	1	26	13.5
R. Boyette	9	63	160	30	130	2.1	0	17	14.4
T. Lewis	12	86	245	197	48	0.6	4	21	4.0
C. Jones	5	7	32	0	32	4.6	0	11	6.4
B. King	12	3	8	0	8	2.7	0	5	0.7
B. Moore	12	0	5	0	5	0.0	0	0	0.4
J. Williams	11	1	1	0	1	1.0	0	1	0.1
S. Renfree	6	6	16	28	-12	-2.0	0	9	-2.0
TEAM	10	15	0	40	-40	-2.7	0	0	-4.0
PASSING									
Player	G	Effic	:	C-A-I	Pc	t Yd	s TD	Lg	Avg/G
T. Lewis	12	134.46	5 27	74-449-8	61.0	3,33	0 20	74	277.5
Sean Renfree	5	141.84	1	34-50-2	68.0	33	0 4	31	66.0
TEAM	10	0.00)	0-1-0	0.0)	0 0	0	0.0
Austin Kelly	12	0.00)	0-1-0	0.0)	0 0	0	0.0

RECEIVING							
Player	G	No.	Yds	Avg	TD	Lg	Avg/G
D. Varner	12	65	1,047	16.1	8	64	87.2
C. Vernon	11	55	746	13.6	3	74	67.8
A. Kelly	12	54	625	11.6	4	66	52.1
J. Williams	11	31	385	12.4	1	54	35.0
B. Huffman	12	18	167	9.3	3	25	13.9
D. Scott	9	18	147	8.2	0	26	16.3
R. Boyette	9	17	154	9.1	2	22	17.1
J. Hollingsworth	11	17	87	5.1	0	20	7.9
B. King	12	9	162	18.0	1	48	13.5
T. Watkins	4	7	48	6.9	0	20	12.0
D. Parker	12	6	42	7.0	2	16	3.5
S. Bell	12	5	27	5.4	0	13	2.2
J. Trezvant	11	3	15	5.0	0	8	1.4
P. Kurunwune	11	3	8	2.7	0	7	0.7

SCORING									
Player	TD	FG	Kick	Rush	Rcv	Pass	Dxp	Saf	Pts
W. Snyderwine	0	17-20	24-24	0-0	0	0-0	0	0	75
D. Varner	8	0-0	0-0	0-0	0	0-0	0	0	48
T. Lewis	4	0-0	0-0	0-0	0	0-2	0	0	24
A. Kelly	4	0-0	0-0	0-0	0	0-0	0	0	24
B. Huffman	3	0-0	0-0	0-0	0	0-0	0	0	18
C. Vernon	3	0-0	0-0	0-0	0	0-0	0	0	18
N. Maggio	0	2-4	9-9	0-0	0	0-0	0	0	15
R. Boyette	2	0-0	0-0	0-0	0	0-0	0	0	12
L. Wright	2	0-0	0-0	0-0	0	0-0	0	0	12
D. Parker	2	0-0	0-0	0-0	0	0-0	0	0	12
A. Banks	1	0-0	0-0	0-0	0	0-0	0	0	6
B. King	1	0-0	0-0	0-0	0	0-0	0	0	6
J. Williams	1	0-0	0-0	0-0	0	0-0	0	0	6
D. Scott	1	0-0	0-0	0-0	0	0-0	0	0	6
P. Kurunwune	1	0-0	0-0	0-0	0	0-0	0	0	6
C. Hatcher	1	0-0	0-0	0-0	0	0-0	0	0	6
V. Rey	1	0-0	0-0	0-0	0	0-0	0	0	6
TEAM	0	0-0	0-0	0-0	0	0-0	0	1	2
C. Rwabukamba	0	0-0	0-0	0-0	0	0-0	0	0	0

PUNTING									
Player	No.	Yds	Avg	Lg	TB	FC	i20	50+	Blk
K. Jones	54	2,120	39.3	59	5	11	14	3	1
A. King	6	227	37.8	49	0	1	2	0	0
TEAM	1	0	0.0	0	0	0	0	0	0

KICKOFF RETUR	RNS				
Player	No.	Yds	Avg	TD	Lg
J. Williams	20	413	20.6	0	38
D. Scott	18	452	25.1	0	68
C. Vernon	12	295	24.6	0	55
R. Boyette	5	102	20.4	0	25
J. Hollingsworth	2	37	18.5	0	20
P. Kurunwune	2	23	11.5	0	20
L. Wright	1	20	20.0	0	20
E. Reks	1	10	10.0	0	10

PUNT RETUR	NS				
Player	No.	Yds	Avg	TD	Lg
J. Williams	13	108	8.3	0	48
L. Wright	4	11	2.8	0	9
J. Byas	1	6	6.0	0	1
W. Canty	1	-8	-8.0	0	-

INTERCEPTION	ONS				
Player	No.	Yds	Avg	TD	Lg
L. Wright	5	146	29.2	2	51
V. Rey	2	16	8.0	0	9
I Dutler	1	۸	0.0	۸	

FIELD GOALS									
Player	FGM-A	Pct	1-19	20-29	30-39	40-49	50+	Lg	Blk
N. Maggio	2-4	.500	0-0	2-2	0-2	0-0	0-0	26	0
W. Snyderwine	17-20	85.0	0-0	5-6	6-7	5-5	1-2	51	1

TOTAL OFFEN	SE LEAD	ERS				
Player	G	Plays	Rush	Pass	Total	Avg/G
T. Lewis	12	535	48	3330	3,378	281.5
S. Renfree	5	56	-12	330	318	63.6
D. Scott	9	70	262	0	262	29.1

ALL PURPOSE	YARDA	GE LEAD	DERS					
Player	G	Rush	Rec	PR	KOR	IR	Total	Avg/G
D. Varner	12	0	1,047	0	0	0	1,047	87.2
C. Vernon	11	0	746	0	295	0	1,041	94.6
J. Williams	11	1	385	108	413	0	907	82.5

TACKLE LEADERS							
Player	G	UA	Α	Tot	TFL/Yds	Sacks/Yds	PBU
V. Rey	12	44	54	98	8.5-20	1.0-5	3
C. Gainey	12	46	37	83	0.0-0	0.0-0	5
M. Daniels	12	56	27	83	3.0-6	0.5-3	6
D. Thornton	12	31	29	60	6.0-18	0.5-5	0
L. Wright	12	36	22	58	2.0-9	0.0-0	8
C. Rwabukamba	12	36	10	46	2.0-5	1.0-4	7
A. Kromah	7	24	16	40	2.5-8	0.0-0	2
A. Okpokowuruk	12	19	21	40	9.5-54	6.0-44	2
L. Butler	12	25	14	39	2.5-3	1.0-1	4
C. Hatcher	12	17	22	39	7.0-15	1.0-2	2
V. Oghobaase	8	18	19	37	7.5-33	2.5-15	1
P. Egboh	12	15	19	34	3.0-5	1.0-1	2
J. Drew	12	11	23	34	3.0-4	0.5-0	2
A. Banks	12	21	12	33	0.0-0	0.0-0	0
J. Byas	12	15	5	20	1.5-9	0.0-0	0

M. Daniels 3, A. Okpokowuruk 2, A. Kromah 1, C. Rwabukamba 1, L. Wright 1

A. Banks 1, J. Drew 1, T. Foster 1, C. Hatcher 1, B. King 1, W. Oglesby 1, V. Rey 1, K. Rucker 1, C. Rwabukamba 1, L. Wright 1

DUKE FOOTBALL 2023 MEDIA GUIDE

2010

Overall Record: 3-9 ACC: 1-7 (t5th/Coastal)

Head Coach: David Cutcliffe

Assistant Coaches: Scottie Montgomery (Assoc. Hc/WR), Kurt Roper (Asst. Hc/Oc/OB), John Latina (Asst. Hc/OL), Jim Knowles (DC), Jim Collins (Asst. Dc/LB), Zac Roper (ST/TE), Re'quan Boyette (RB), Rick Petri (DL)

Starting Lineup: OFFENSE: OB Sean Renfree, RB Desmond Scott, TE Brandon King, WR Conner Vernon, WR Donovan Varner, WR Austin Kelly, LT Kyle Hill, LG Dave Harding, C Bryan Morgan, RG Brian Moore, RT

Perry Simmons; DEFENSE: DE Patrick Egboh, NG Charlie Hatcher, DT Sydney Sarmiento, DE Wesley Oglesby, MLB Abraham Kromah, WLB Kelby Brown, CB Chris Rwabukamba, S Ross Cockrell, S Matt Daniels, CB

Lee Butler, S Jordon Byas; SPECIAL TEAMS: K Will Snyderwine, P Alex King, LS Jackson Anderson

Captains: Abraham Kromah, Bryan Morgan & Chris Rwabukamba | Team MVP: Sean Renfree

All-ACC: Cooper Helfet^{HM}, Abraham Kromah^{HM}, Will Snyderwine¹, Conner Vernon¹

All-America: Will Synderwine¹ | Academic All-America: -

Freshman All-America: Kelby Brown⁴, Ross Cockrell³, Dave Harding³, Sydney Sarmiento³, Perry Simmons^{HM}

Miscellaneous Awards: -

S 4	Elon	Н	W	41-27	33,941	Renfree 31-39, 350 yards & 2 TDs; Vernon 10-129 receiving; Total offense: Duke 542, ELON 406; Duke 32 1st downs & 36:05 TOP
S 11	Wake Forest	Α	L	48-54	31,673	WF QB Price 3 TD passes; Renfree 28-44, 358 yards & 4 TDs; Vernon 8-181 receiving & 2 TDs; Total offense: Duke 487, WF 500; Duke 4 TOs
S 18	Alabama (-/1)	Н	L	13-62	39,042	ALA RB Ingram 9-151 rushing & 2 TDs; ALA 28 points in 1st quarter; Largest home crowd at Duke since 1994; Snead 14-83 rushing
S 25	Army West Point	Н	L	21-35	28,289	ARMY OB Steelman 4-6, 85 yards & 2 TDs; ARMY led 35-7 after 3 quarters; Army 28 points off 4 Duke TOs; Vernon 8-129 receiving & 1 TD
0 2	Maryland	Α	L	16-21	39,106	MD WR Logan 84-yard PR for TD; Duke 3 FGs on 4 1st half possessions; Renfree 28-56, 351 yards & 1 TD; Kromah 15 tackles
0 16	Miami	Н	L	13-28	25,911	MIA RB Berry 25-111 rushing & 1 TD; Total offense: Duke 292, Miami 448; MIA defense 5 INTs & 2 FRs; Kromah & Daniels 12 tackles each
0 23	Virginia Tech (-/23)	Α	L	7-44	66,233	VT QB Taylor 13-17, 280 yards & 3 TDs; Halftime: VT, 27-0; Total offense: Duke 208, VT 491; Kromah 12 tackles & 1.0 QB sack
0 30	Navy	Α	W	34-31	34,117	Renfree 28-30, 314 yards & 1 TD + 2 rushing TDs (Duke single-game pass completion pct. record [.933]); Halftime: Duke, 24-0; Duke 36:57 TOP
N 6	Virginia	Н	W	55-48	22,741	Scott GW 35-yard TD run (0:40; 4th); Total offense: Duke 489, UVA 643; Renfree 3 total TDs (2 rush); Canty 12 tackles & 1 INT
N 13	Boston College	Н	L	16-21	21,420	BC DE Holloway PBU of Renfree pass ends Duke final drive at BC 4 (0:46; 4th); Campbell 95-yard FR for TD; BC LB Kuechley 21 tackles
N 20	Georgia Tech	Α	L	20-30	42,110	GT CB Butler 85-yard INT return for TD; Halftime: Duke, 13-6; GT 17 points in 3rd quarter; Renfree 30-41, 334 yards & 1 TD; GT 62-320 rushing
N 27	North Carolina	Н	L	19-24	30,904	UNC QB Yates 28-35, 264 yards & 1 TD; Renfree 24-39, 242 yards & 1 TD; Total offense: Duke 275, UNC 519; Kromah 20 tackles

	1st	2nd	3rd	4th	OT	Total
Duke	81	87	40	95	-	303
Opponents	83	123	120	99	-	425
TEAM STATIS	STICS			Duke	Орр	onents
SCORING				303		425
Points Per	Game			25.2		35.4
FIRST DOWNS				239		261
Rushina				73		130
Passing				153		116
Penalty				13		15
RUSHING YA	RDAGE			1,320		2,499
Yards gain		าต		1,611		2,699
Yards lost		.9		291		200
Rushing At				383		519
Average Pe				3.4		4.8
Average Pe				110.0		208.2
TDs Rushir				19		26
PASSING YA	,			3,256		2,902
Comp-Att-			205	-489-19	180)-329-8
Average Pe			273	6.7	100	8.8
Average Pe				11.0		16.1
Average Pe				271.3		241.8
TDs Passin				14		25
TOTAL OFFE				4,576		
						5,401
Total Play				872		848
Average P				5.2 381.3		6.4 450.1
Average P						450.1 48-946
KICK RETURN PUNT RETURN				23-188		
						20-288
INT RETURNS				8-63		19-278
KICK RETURN				20.9		19.7
PUNT RETURN)L		8.2		14.4
INT RETURN A				7.9		14.6
FUMBLES-LOS				22-9		23-9
PENALTIES-Ya				55-487		80-662
Average Pe	er Game			40.6		55.2
PUNTS-Yards			5	7-2,326	4	8-1,904
Average Pe				40.8		39.7
Net punt a				33.6		34.5
KICKOFFS-Yar			60	0-3,883	7	7-4,872
Average Pe				64.7		63.3
Net kick a		_		45.3		42.5
TIME OF POSS				29:06		30:54
3RD-DOWN Co		15		73/183		68/163
3rd-Down				40%		42%
4TH-DOWN Co		ıs		9/19		13/20
4th-Down				47%		65%
SACKS BY-Yar				12-78		25-166
TOUCHDOWNS				34		56
FIELD GOALS-		S		21-24		11-14
ON-SIDE KICK	S			4-6		0-2
RED-ZONE SC	ORES		(38-4	3) 88%	(44-5	2) 85%
RED-ZONE TO	UCHDOW	NS	(22-4	3) 51%	(38-5	2) 73%
PAT-ATTEMPTS	5		(32-32) 100%	(50-50) 100%

RUSHING										
Player	G		Gain	Loss	Net	Avg	TD	Lg		g/G
D. Scott	12	120	549	19	530	4.4	3	63		14.2
B. Connette	12	78	370	49	321	4.1	8	48		6.8
J. Snead	10	45	222	1_	221	4.9	1	27		22.1
J. Hollingsworth	12	45	184	9	175	3.9	2	22		14.6
J. Thompson	11	25	88	1	87	3.5	0	15		7.9
C. Vernon	12	5	40	0	40	8.0	0	14		3.3
A. King	11	1	16	0	16	16.0	0	16		1.5
P. Kurunwune	10	3	9	0	9	3.0	0	9		0.9
D. Varner	12	6 4	14	12 34	2	0.3	1	0		0.2
TEAM S. Renfree	12	51	119	166	-34 -47	-8.5 -0.9	<u>0</u>	37		-5.7 -3.9
s. Reniree	12	21	119	100	-41	-0.9	4	31		-3.9
PASSING										
Player	G	Effic		C-A-I	P	. Yd	s TD	Lg	Δν	g/G
S. Renfree	12	120.73		5-464-17	.614			70		0.9
B. Connette	12	75.00		10-22-2				40		10.4
A. King	11	0.00		0-1-0	0.0		0 0	0		0.0
TEAM	6	0.00		0-1-0	0.0		0 0	0		0.0
C. Vernon	12	0.00		0-1-0			0 0	0		0.0
		0.00								
RECEIVING										
Player	G	No.	1	/ds	Avg	TD		Lg	Αv	g/G
C. Vernon	12	73	9	973	13.3	4		70		81.1
D. Varner	12	60	7	736	12.3	1		39		61.3
A. Kelly	11	47		186	10.3	4		37	4	4.2
C. Helfet	11	34	3	880	11.2	2		40	3	34.5
D. Scott	12	34	2	266	7.8	0		31		2.2
B. Braxton	12	14	1	180	12.9	1		36		15.0
J. Trezvant	12	7		65	9.3	0		25		5.4
T. Watkins	12	7		34	4.9	0		11		2.8
B. King	11	7		34	4.9	2		11		3.1
J. Hollingsworth	12	5		29	5.8	0		13		2.4
J. Thompson	11	3		41	13.7	0		21		3.7
B. Huffman	4	3		22	7.3	0		9		5.5
T. Foster	12	1		10	10.0	0		10		0.8
SCORING Player	TD	FG	Kick	Rush	Rcv	Pas	. n	xp S	af	Pts
W. Snyderwine	0		32-32	0-0	0	0-		0 0	0	95
B. Connette	- 8	0-0	0-0	1-2	0	0-		0	0	50
C. Vernon	4	0-0	0-0	0-0	0	0-		0	0	24
A. Kelly	4	0-0	0-0	0-0	0	0-		0	0	24
S. Renfree	4	0-0	0-0	0-0	0	0-		0	0	24
D. Scott	3	0-0	0-0	0-0	0	0-		0	0	18
D. Varner	2	0-0	0-0	0-0	0	0-		0	0	12
C. Helfet	2	0-0	0-0	0-0	0	0-		0	0	12
J. Hollingsworth	2	0-0	0-0	0-0	0	0-		0	0	12
B. King	2	0-0	0-0	0-0	0	0-		0	0	12
J. Snead	1	0-0	0-0	0-0	0	0-		0	0	6
B. Braxton	1	0-0	0-0	0-0	0	0-		0	0	6
A. Campbell	1	0-0	0-0	0-0	0	0-		0	0	6
C. Hatcher	0	0-0	0-0	0-0	0	0-		0	1	2
PUNTING										
Plaver	No.	Yds	Ave	g Lg	ТВ	FC	i20	50		Blk
A. King	55	2262	41.		- 10		21		0	0
K. Jones	2	64	32.0		0		0		0	0
Jones		0-1	JL.(- 0

Player	No.	Yds	Avg	TD	Lg
J. Snead	22	483	22.0	0	36
D. Scott	15	287	19.1	0	36
J. Thompson	15	326	21.7	0	33
P. Kurunwune	7	140	20.0	0	36
C. Vernon	6	143	23.8	0	32
K. Anunike	1	10	10.0	0	10
L. Butler	1	20	20.0	0	20
C. Helfet	1	10	10.0	0	10
PUNT RETURN	s				
Player	No.	Yds	Avg	TD	Lg
L. Butler	21	181	8.6	0	33
J. Williams	2	7	3.5	0	7
INTERCEPTION	S				
Player	No.	Yds	Avg	TD	Lg
R. Cockrell	3	15	5.0	0	15
L. Butler	1	0	0.0	0	0
M. Daniels	1	0	0.0	0	0
C. Rwabukamba	1	28	28.0	0	28
W. Canty	1	20	20.0	0	20
A. Kromah	1	0	0.0	0	0

FIELD GOALS									
Player	FGM-A	Pct	1-19	20-29	30-394	0-49	50+	Lg	Blk
W. Snyderwine	21-24	.875	0-0	8-8	5-6	7-8	1-2	52	0

IUIAL UFFEN	SE LEAD	EKS				
Player	G	Plays	Rush	Pass	Total	Avg/G
S. Renfree	12	515	-47	3,131	3,084	257.0
D. Scott	12	120	530	0	530	44.2
B. Connette	12	100	321	125	446	37.2

ALL PURPOSE	YARDA	GE LEAD	ERS					
Player	G	Rush	Rec	PR	KOR	IR	Total	Avg/G
C. Vernon	12	40	973	0	143	0	1,156	96.3
D. Scott	12	530	266	0	287	0	1,083	90.2
D. Varner	12	2	736	0	0	0	738	61.5

TACKLE LEADERS							
Player	G	UA	Α	Tot	TFL/Yds	Sacks/Yds	PBU
A. Kromah	12	47	82	129	9.5-29	1.0-7	1
M. Daniels	12	46	47	93	6.0-12	0.0-0	7
W. Canty	12	24	39	63	1.0-3	0.0-0	1
Kel. Brown	9	20	43	63	5.5-17	1.5-12	0
P. Egboh	12	22	40	62	6.5-36	4.5-33	2
R. Cockrell	12	37	23	60	0.0-0	0.0-0	7
L. Butler	12	32	26	58	0.0-0	0.0-0	8
C. Rwabukamba	12	26	25	51	2.0-4	0.0-0	4
C. Hatcher	12	15	31	46	7.5-26	1.0-4	1
W. Oglesby	12	11	31	42	4.5-15	0.0-0	1
J. Byas	12	13	15	28	1.5-6	0.0-0	0
D. Thornton	10	6	22	28	1.0-9	1.0-9	0
A. Gamble	12	5	22	27	1.0-1	1.0-1	0
S. Sarmiento	12	14	12	26	1.0-3	0.0-0	1
K. Anunike	12	6	17	23	1.5-2	0.0-0	0
J. Foxx	11	11	11	22	2.0-9	1.0-8	0

CAUSED FUMBLES

M. Daniels 3, J. Byas 2, K. Anunike 1, W. Canty 1, A. Kromah 1, M. Pridemore 1, C. Rwabukamba 1, S. Sarmiento 1, A. Young-Wiseman 1

FUMBLE RECOVERIES

Kel. Brown 4, M. Daniels 2, J. Byas 1, A. Campbell 1, W. Oglesby 1

DUKE FOOTBALL 2023 MEDIA GUIDE

Overall Record: 3-9 ACC: 1-7 (6th/Coastal)

Head Coach: David Cutcliffe

Assistant Coaches: Ron Middleton (Assoc. HC/TE), Jim Knowles (DC), Kurt Roper (OC/OB), Matt Luke (Run Game/OL), Jim Collins (Asst. DC/LB), Matt Lubick (WR), Zac Roper (RB), Derek Jones (DB), Rick Petri (DL) Starting Lineup: OFFENSE: QB Sean Renfree, RB Juwan Thompson, TE Cooper Helfet, WR Conner Vernon, WR Donovan Varner, WR Brandon Braxton, LT Kyle Hill, LG John Coleman, C Dave Harding, RG Laken Tomlinson, RT Perry Simmons; DEFENSE: DE Jordan DeWalt-Ondijo, NG Charlie Hatcher, DT Sydney Sarmiento, DE Justin Foxx, MLB Kelby Brown, WLB Austin Gamble, CB Ross Cockrell, CB Johnny Williams, S Matt Daniels, S Walt Canty, S Jordon Byas; SPECIAL TEAMS: K Will Snyderwine, P Alex King, LS Jackson Anderson

Captains: Matt Daniels, Charlie Hatcher, Kyle Hill, Sean Renfree | Team MVP: Matt Daniels

All-ACC: Matt Daniels¹, Cooper Helfet^{HM}, Alex King², Conner Vernon²

All-America: Matt Daniels² | Academic All-America: -

Freshman All-America: Laken Tomlinson¹

Miscellaneous Awards: ACC Postgraduate Scholarship (Matt Daniels)

S 3	Richmond	Н	L	21-23	32,741	RICH RB Turner GW 1-yard TD rush (10:12; 4th); Duke 2 missed FGAs in 4th qtr.; Total offense: RICH 288, Duke 379; Scott 11-80 rushing & 1 TD
S 10	Stanford (-/6)	Н	L	14-44	24,785	STAN QB Luck 20-28, 290 yards & 4 TDs; Butler 76-yard INT return for TD; Total offense: Duke 335, STAN 504; Daniels 13 tackles
S 17	Boston College	Α	W	20-19	35,812	Renfree GW 1-yard TD rush (9:57; 4th); BC K Freese 23-yard FGA off left upright (0:43; 4th); Renfree 41-53, 368 yards & 2 TDs + 1 TD rush
S 24	Tulane	Н	W	48-27	20,138	Renfree 3 TDs (2 rush); Vernon 6-96 receiving; Duke led 45-13 after 3 quarters; Total yards: Duke 484, TUL 318; Duke 36:12 TOP
0 1	FIU	Α	W	31-27	22,682	Thompson GW 9-yard TD rush (6:52; 4th) after DeWalt-Ondijo sack & CF; FIU TO on downs at Duke 12 (2:29; 4th); Renfree 28-43, 335 yards & 2 TDs
0 15	Florida State	Н	L	16-41	24,687	FSU OB Manuel 301 total yards & 4 TDs (2 pass); FSU Freeman 19-109 rush & 1 TD; Total offense: Duke 289, FSU 481; Daniels 14 tackles
0 22	Wake Forest	Н	L	23-24	22,258	WF WR Givens GW 65-yard TD pass from QB Price (6:52; 4th); Halftime: WF, 17-3; Total offense: WF 305, Duke 372; Boone 2 TD rushes
0 29	Virginia Tech (-/15)	Н	L	10-14	27,392	VT RB Wilson 23-148 rushing; Daniels 13 tackles & 2 INTs; Scott 10-72 rushing & 1 TD; Total offense: VT 433, Duke 326; Duke 1-4 FGA
N 5	Miami	Α	L	14-49	62,053	MIA QB Harris 14-20, 202 yards & 3 TDs; MIA RB Miller 20-147 rushing & 2 TDs; MIA 5 TDs on first 5 drives; Daniels 11 tackles
N 12	Virginia	Α	L	21-31	45,733	UVA QB Rocco 3 TD passes; Renfree 21-38, 303 yards & 1 TD; Total offense: Duke 337, UVA 356; Varner 7-132 receiving; Canty 15 tackles
N 19	Georgia Tech	Н	L	31-38	18,747	GT QB Washington 17-136 rushing & 1 TD; Renfree 26-42, 250 yards & 4 TDs; Total offense: Duke 351, GT 549; Vernon 9-92 receiving
N 26	North Carolina	A	L	21-37	58,500	UNC WR Jones 10-101 receiving & 3 TDs; UNC RB Bernard 30-165 rushing & 1 TD; Total offense: Duke 331, UNC 508; Daniels 18 tackles

Att Gain Loss Net Avg TD

457 4.2

47 40.8

12.9

367 5.1

129

107

472

72 383

44 136

10 27

12

RUSHING Player

D. Scott

A. Boone

J. Thompson

J. Hollingsworth

	1st	2nd	3rd	4th	OT_	Total		
Duke	55	83	65	67	_	270		
Opponents	111	110	70	83	-	374		
TEAM STATIST	TICS			Duke	Орр	onents		
SCORING				270		374		
Points Per G	ame			22.5		31.2		
FIRST DOWNS				235		242		
Rushing				67		112		
Passing				144		118		
Penalty				24		12		
RUSHING YAR	DAGE			1,129		2,168		
Yards gained	l rushi	ng		1,386		2,376		
Yards lost ru	shing			257		208		
Rushing Atte	mpts			365		441		
Average Per	Rush			3.1		4.9		
Average Per	Game			94.1		180.7		
TDs Rushing				19		22		
PASSING YARI	DAGE			3,266		2,937		
Comp-Att-Int	t		315	-493-12	194	1-338-6		
Average Per	Pass			6.6		8.7		
Average Per	Catch			10.4		15.1		
Average Per	Game			272.2		244.8		
TDs Passing				15		23		
TOTAL OFFENS	SE			4,395		5,105		
Total Plays				858		779		
Average Per	Play			5.1		6.6		
Average Per	r Game	•		366.2		425.4		
KICK RETURNS:	#-Yar	ds	6	3-1,286		44-789		
PUNT RETURNS	: #-Yaı	rds		25-226	19-13			
INT RETURNS: ‡	‡-Yard	S		6-158		12-139		
KICK RETURN A	VERAG	E		20.4	17.			
PUNT RETURN /	AVERA	GE		9.0	7.			
INT RETURN AV	ERAGE			26.3	11.			
FUMBLES-LOST				15-9	16-5			
PENALTIES-Yard	ls			56-467		68-644		
Average Per	Game			38.9	53.			
PUNTS-Yards			5	51-2,104	5	6-2,324		
Average Per	Punt			41.3		41.5		
Net punt ave	erage			37.0		35.7		
KICKOFFS-Yards				51-3,281		73-4,611		
Average Per	Kick			64.3		63.2		
Net kick ave				46.5		44.2		
TIME OF POSSES	SSION/	'Game		30:57		29:03		
3RD-DOWN Con	versio	ns		74/189		64/149		
3rd-Down Po				39%		43%		
4TH-DOWN Con		15		22/36		6/9		
4th-Down Po				61%	679			
SACKS BY-Yards				17-101	19-14			
TOUCHDOWNS S	CORE)		35	4			
FIELD GOALS-AT	TEMP	ΓS		9-20	16-18			
ON-SIDE KICKS				3-5	0-0			
RED-ZONE SCOP	RES		(34-4	7) 72%	(44-50) 88%			
RED-ZONE TOUG		NS		7) 55%		0) 68%		
) 100%	(44-4			

J. Hollingsworth	12	21	114		107	4.0		17	0.9
D. Varner	12	5	57	0		11.4	0	39	4.8
P. Kurunwune	12	22	62	6	56	2.5	0	8	4.7
J. Crowder	12	8	45	3	42	5.2	0	16	3.5
G. DeLuca	2	1	1_	0	1	1.0	0	1	0.5
C. Vernon	12	3	1	1	0	0.0	0	1	0.0
B. Connette	2	8	6	20		-1.8	1	6	-7.0
TEAM	7	7	0	15	-15	-2.1	0	0	-2.1
S. Renfree	12	58	109	167	-58	-1.0	4	8	-4.8
PASSING									
Player	G	Effic		C-A-I		Yds			lvg/G
S. Renfree	12	126.5		-434-11	.650	2,891	14		240.9
A. Boone	10	106.29		30-53-1	.566	298	1	38	29.8
B. Connette	2	197.00)	1-2-0	.500	35	0	35	17.5
J. Crowder	12	138.20)	1-2-0	.500	21	0	21	1.8
TEAM	7	0.00)	0-1-0	.000	0	0	0	0.0
A. King	12	276.40)	1-1-0	1.000	21	0	21	1.8
RECEIVING									
Player	G	No.	Y	ds	Avg	TD	Lo	ı /	vg/G
C. Vernon	12	70	95	6 1	3.7	6	53		79.7
D. Varner	12	61	71	13	11.7	3	64	1	59.4
C. Helfet	12	43	39	5	9.2	4	28	3	32.9
B. Braxton	12	40	35	2	8.8	0	4	1	29.3
D. Scott	9	25	13		5.4	0	17	7	15.0
J. Thompson	12	22	18		8.3	1	70		15.2
J. Crowder	12	14	16		11.6	1	45		13.6
J. Hollingsworth	12	13	12		9.6	0	38		10.4
T. Watkins	11	10			7.0	0	13		6.4
B. Deaver	12	8	10		3.4	0	4		8.9
B. Holliday	10	3			0.0	0	1		3.0
D. Parker	12	3			6.3	0	10		1.6
A. Boone	10	1			21.0	0	2		2.1
P. Kurunwune	12	1			1.0	0		<u>. </u>	0.1
C. Gattis	11				3.0	0	(-0.3
c. oattis	- "				5.0				0.5
SCORING									
Player	TD	FG	Kick	Rush	Rcv	Pass	Dxp	Saf	Pts
W. Snyderwine	0		28-28	0-0	0	0-0	(52
J. Thompson	- 8	0-0	0-0	0-0	0	0-0			48
C. Vernon	6	0-0	0-0	0-0	0	0-0			36
A. Boone	4	0-0	0-0	0-0	0	0-0	(24
S. Renfree	4	0-0	0-0	0-0	0	0-0	(24
C. Helfet	4	0-0	0-0	0-0	0	0-0	(24
	3	0-0	0-0	0-0		0-0			
D. Varner					0		(18
D. Scott	2	0-0	0-0	0-0	0	0-0	(12
J. Ijjas	0	1-3	5-5	0-0	0	0-0	(8
J. Hollingsworth	1	0-0	0-0	0-0	0	0-0			6
J. Crowder	1_	0-0	0-0	0-0	0	0-0			6
B. Connette	1_	0-0	0-0	0-0	0	0-0			6
L. Butler	1	0-0	0-0	0-0	0	0-0	() 0	6
PUNTING									
Player	No.	Yds	Avg		TB	FC	i20	50+	Blk
A. King	50	2,104	42.1	60	4	8	17	7	1
TEAM	1	0	0.0	0	0	0	0	0	0

KICKOFF RET	URNS									
Player	No.		Yds		Avg		TD		Lg	
J. Crowder	38		814		21.4		0		35	
D. Scott	19		375		19.7		0		31	
P. Kurunwune	3		50		16.7		0		19	
D. Parker	2		24		12.0		0		16	
C. Gattis	1		23		23.0		0		23	
PUNT RETURN	NS									
Player	No.		Yds		Avg		TD		Lg	
J. Crowder	13		122		9.4		0		29	
L. Butler	7		66		9.4		0		20	
C. Vernon	3		38		12.7		0		31	
B. Braxton	2		0		0.0		0		0	
INTERCEPTIO	NS									
Player	No.		Yds		Avg		TD		Lg	
M. Daniels	2		43		21.5		0		43	
A. Campbell	1		39		39.0		0		39	Ī
R. Cockrell	1		0		0.0		0		0	
L. Butler	1		76		76.0		1		76	
W. Canty	1		0		0.0		0		0	
										Ī
FIELD GOALS										
Player	FGM-A	Pct	1-19	20-29	30-394	0-49	50÷	Lg	Blk	
W. Snyderwine	8-17	.471	1-1	3-7	3-5	1-2	0-2	40	1	
J. Ijjas	1-3	.333	0-0	1-1	0-1	0-1	0-0	26	0	

Player	G	Plays	Rush	Pass	Total	Avg/G
S. Renfree	12	492	-58	2,891	2,833	236.1
J. Thompson	12	110	457	0	457	38.1
A. Boone	10	97	129	298	427	42.7

ALL PURPOSE	YARDA	GE LEAD	ERS					
Player	G	Rush	Rec	PR	KOR	IR	Total	Avg/G
J. Crowder	12	42	163	122	814	0	1,141	95.1
C. Vernon	12	0	956	38	0	0	994	82.8
D. Scott	9	367	135	0	375	0	877	97.4

TACKLE LEADERS							
Player	G	UA	Α	Tot	TFL/Yds	Sacks/Yds	PBU
M. Daniels	12	65	61	126	4.0-4	0.0-0	14
W. Canty	12	50	37	87	4.0-18	0.0-0	5
Kel. Brown	10	31	34	65	7.0-32	1.5-12	3
R. Cockrell	11	35	21	56	1.0-2	0.0-0	9
A. Gamble	12	16	27	43	5.5-18	2.0-11	1
J. Byas	11	18	22	40	2.0-5	0.0-0	0
S. Sarmiento	12	12	20	32	1.5-10	1.0-9	0
A. Campbell	11	16	15	31	3.5-6	0.0-0	0
T. Foster	11	24	7	31	0.0-0	0.0-0	3
C. Hatcher	12	12	18	30	3.5-19	2.0-16	1
J. Foxx	11	12	18	30	4.5-18	2.0-12	0
D. Helton	9	11	14	25	2.5-6	1.5-6	0
C.J. France	11	9	14	23	0.0-0	0.0-0	0
J. Williams	9	16	7	23	0.0-0	0.0-0	4
C. Hazelton	12	9	13	22	0.0-0	0.0-0	0
D. Johnson	12	6	14	20	3.0-11	1.0-5	0
Z. Greene	10	11	8	19	0.5-2	0.0-0	1

W. Canty 3, Kel. Brown 1, M. Daniels 1, J. DeWalt-Ondijo 1, J. Foxx 1, Z. Greene 1, J. Wallace 1. K. Anunike 1

FUMBLE RECOVERIES

Z Greene 1, C. Hatcher 1, S. Sarmiento 1, C. Vernon 1, A. Young-Wiseman 1

2012

Overall Record: 6-7 ACC: 3-5 (5th/Coastal)

Relk Rowl

Head Coach: David Cutcliffe

Assistant Coaches: Ron Middleton (Assoc. HC/TE), Jim Knowles (DC), Kurt Roper (OC/OB), Jim Collins (Asst. DC/LB), Matt Lubick (WR), Derek Jones (DB), John Latina (OL), Rick Petri (DL), Zac Roper (RB)

Starting Lineup: OFFENSE: OB Sean Renfree, RB Juwan Thompson, TE David Reeves, WR Conner Vernon, WR Jamison Crowder, WR Desmond Scott, LT Takoby Cofield, LG Dave Harding, C Brian Moore, RG Laken Tomlinson, RT Perry Simmons; DEFENSE: DE Kenny Anunike, NG Sydney Sarmiento, DT Nick Sink, DE Justin Foxx, MLB Austin Gamble, WLB C.J. France, CB Lee Butler, CB Ross Cockrell, S Brandon Braxton, S Walt Canty, S Jordon Byas; SPECIAL TEAMS: K Ross Martin, P Will Monday, LS Jackson Anderson

Captains: Walt Canty, Ross Cockrell, Sean Renfree & Conner Vernon | Team MVP: Sean Renfree

All-ACC: Kenny Anunike^{IM}, Walt Canty², Ross Cockrell¹, Jamison Crowder^{IM}, Dave Harding^{IM}, Ross Martin^{IM}, Will Monday¹, Perry Simmons^{IM}, Conner Vernon¹

PECEIVING

PUNTING

Player W. Monday

All-America: Ross Cockrell^{HM}, Ross Martin^{HM} | Academic All-America: Perry Simmons²

Freshman All-America: Ross Martin¹, Will Monday¹

Miscellaneous Awards: ACC Coach of the Year (David Cutcliffe), ACC Jim Tatum Award (Sean Renfree), NFF Scholar-Athlete (Sean Renfree), Pop Warner National College Football Award (Sean Renfree)

S 1	FIU	Н	W	46-26	31,117	Renfree 21-30, 290 yards & 2 TDs; Vernon 10-180 receving & 1 TD; Duke 30 points in 2nd quarter; Total offense: Duke 420, FIU 513
S 8	Stanford (-/25)	Α	L	13-50	44,016	STAN QB Nunes 3 TD passes; STAN scored first 23 points; Duke 5-20 3rd down; Crowder 10-112 & Scott 11-83 receiving; Canty 11 tackles
S 15	N.C. Central	Н	W	54-17	22,829	Renfree 24-33 passing, 274 yards & 3 TDs; Butler 76-yard PR for TD; Cockrell 32-yard INT return for TD; Duke led 41-10 after 3 quarters
S 22	Memphis	Н	W	38-14	23,658	Renfree 26-27 passing, 314 yards & 4 TDs; Total offense: Duke 500, MEM 152; MEM zero points in 2nd half & 1-11 3rd down
S 29	Wake Forest	Α	W	34-27	28,743	Boone GW 4-yard TD rush (11:35; 4th) after DeWalt-Ondijo sack & CF (12:11; 4th); Scott 11-134 receiving; Renfree DNP 4th quarter (injury)
0 6	Virginia	Н	W	42-17	26,856	Boone 18-31, 212 yards & 4 TDs in 1st career start; Vernon ACC career leader in receptions; Halftime: UVA, 17-14; Canty 14 tackles; Renfree DNP (inj.)
0 13	Virginia Tech	Α	L	20-41	65,632	VT 41 straight points to erase 20-0 deficit; Rushing yards: Duke 22, VT 269; Crowder 8-127 receiving & 1 TD; Byas 20-yard INT return for TD
0 20	North Carolina	Н	W	33-30	33,941	Crowder GW 5-yard TD pass from Renfree caps 14-play, 87-yard drive (0:13; 4th); Vernon 6-124 receiving; Martin 4 FGs; Duke 234 rush yards
0 27	Florida State (-/11)	Α	L	7-48	71,467	FSU RB Freeman 12-104 rushing & 2 TDs; Total offense: Duke 232, FSU 560; Duke 12 punts; Duncan 1 TD rush; Norman 13 tackles & 2 FRs
N 3	Clemson (-/10)	Н	L	20-56	31,894	CLEM OB Boyd 6 total TDs (5 pass); Halftime: CLEM, 42-17; Total offense: Duke 342, CLEM 719; Crowder 7-167 receiving; Byas 15 tackles
N 17	Georgia Tech	Α	L	24-42	41,904	GT QB Washington 4 total TDs (3 pass); Rushing yards: Duke 77, GT 330; Vernon becomes ACC career leader in receiving yards; France 15 tackles
N 24	Miami	Н	L	45-52	26,895	MIA RB Johnson 16-176 rushing & 3 TDs; Renfree 36-59, 432 yards & 4 TDs; Crowder 8-203 receiving & 1 TD (NCAA record 99 yards from Renfree)
D 27	+Cincinnati	N^1	L	34-48	48,128	CIN TE Kelce GW 83-yard TD pass from QB Kay (:44; 4th); Snead fumble at CIN 6 with score 34-34 (1:20; 4th); Total offense: Duke 560, CIN 554

N¹ Charlotte, N.C.

1st

2nd

3rd

4th

OT.

Total

+ Belk Bowl

	1st	2nd	3rd	4th	<u> </u>	Total
Duke	114	104	94	98	-	410
Opponents	127	123	105	113	-	468
TEAM STATIS	TICS			Duke	Орр	<u>onents</u>
SCORING				410		468
Points Per (Game			31.5		36.0
FIRST DOWNS				288		276
Rushing				92		139
Passing				167		123
Penalty				29		14
RUSHING YAI	RDAGE			1,628		2,625
Yards gaine	d rushir	ıg		1,865		2,902
Yards lost r	ushing			237		277
Rushing Att	tempts			439		524
Average Pe	r Rush			3.7		5.0
Average Pe	r Game			125.2		201.9
TDs Rushing	g			18		26
PASSING YAR	RDAGE			3,691		3,474
Comp-Att-Ir	nt		352	-551-12	224	-389-11
Average Pe	r Pass			6.7		8.9
Average Pe	r Catch			10.5		15.5
Average Pe	r Game			283.9		267.2
TDs Passing]			27		29
TOTAL OFFEN	NSE			5,319		6,099
Total Plays	6			990		913
Average Pe	er Play			5.4		6.7
Average Pe	er Game	!		409.2		469.2
KICK RETURNS				3-1,043		46-993
PUNT RETURN				24-358		26-323
INT RETURNS:				11-86		12-282
KICK RETURN				18.0		21.6
PUNT RETURN		jE		14.9		12.4
INT RETURN A				7.8		23.5
FUMBLES-LOST				17-9		20-12
PENALTIES-Yar				76-637		80-710
Average Pe	r Cama			49.0		
	i Gaine					54.6
			6	7-2,991	53	3-2,097
PUNTS-Yards Average Pe	r Punt		6	7-2,991 44.6	53	3-2,097 39.6
Average Pe Net punt av	r Punt ⁄erage			7-2,991 44.6 37.6		3-2,097 39.6 32.3
Average Pe Net punt av KICKOFFS-Yard	r Punt verage ds			7-2,991 44.6 37.6 7-4,823		3-2,097 39.6 32.3 5-5,298
Average Pe Net punt av KICKOFFS-Yard Average Pe	r Punt verage ds r Kick			7-2,991 44.6 37.6 7-4,823 62.6		39.6 39.6 32.3 5-5,298 61.6
Average Pe Net punt av KICKOFFS-Yarc Average Pe Net kick av	r Punt verage ds r Kick erage			7-2,991 44.6 37.6 7-4,823 62.6 40.3		3-2,097 39.6 32.3 5-5,298 61.6 41.6
Average Pe Net punt av KICKOFFS-Yarc Average Pe Net kick av TIME OF POSSI	r Punt /erage ds r Kick erage ESSION/		77	7-2,991 44.6 37.6 7-4,823 62.6 40.3 31:08		3-2,097 39.6 32.3 5-5,298 61.6 41.6 28:52
Average Pe Net punt av KICKOFFS-Yard Average Pe Net kick av TIME OF POSSI 3RD-DOWN Co	r Punt verage ds r Kick erage ESSION/ nversior		77	7-2,991 44.6 37.6 7-4,823 62.6 40.3 31:08 69/199		3-2,097 39.6 32.3 5-5,298 61.6 41.6 28:52 76/182
Average Pe Net punt av KICKOFFS-Yard Average Pe Net kick av TIME OF POSSI 3RD-DOWN Co 3rd-Down P	r Punt verage ds r Kick erage ESSION/ nversion	ıs	77	7-2,991 44.6 37.6 7-4,823 62.6 40.3 31:08 69/199 35%		3-2,097 39.6 32.3 5-5,298 61.6 41.6 28:52 76/182 42%
Average Pe Net punt av KICKOFFS-Yarc Average Pe Net kick av TIME OF POSSI 3RD-DOWN Co 3rd-Down P	r Punt verage ds r Kick erage ESSION/i nversion Pct	ıs	77	7-2,991 44.6 37.6 7-4,823 62.6 40.3 31:08 69/199 35% 15/27		3-2,097 39.6 32.3 5-5,298 61.6 41.6 28:52 76/182 42% 14/27
Average Pe Net punt av KICKOFFS-Yard Average Pe Net kick av TIME OF POSSI 3RD-DOWN Co 3rd-Down P 4TH-DOWN Co 4th-Down P	r Punt verage ds r Kick erage ESSION/ nversior ct nversior	ıs	77	7-2,991 44.6 37.6 7-4,823 62.6 40.3 31:08 69/199 35% 15/27 56%		3-2,097 39.6 32.3 5-5,298 61.6 41.6 28:52 76/182 42% 14/27 52%
Average Pe Net punt av KICKOFFS-Yarc Average Pe Net kick av TIME OF POSSI 3RD-DOWN Co 3rd-Down P 4TH-DOWN Co 4th-Down P SACKS BY-Yard	r Punt verage ds r Kick erage ESSION/i nversion ect nversion ect	is	77	7-2,991 44.6 37.6 7-4,823 62.6 40.3 31:08 69/199 35% 15/27 56% 25-146		3-2,097 39.6 32.3 5-5,298 61.6 41.6 28:52 76/182 42% 14/27
Average Pe Net punt av KICKOFFS-Yard Average Pe Net kick av TIME OF POSSI 3RD-DOWN Co 3rd-Down P 4TH-DOWN Co 4th-Down P	r Punt verage ds r Kick erage ESSION/i nversion ect nversion ect	is	77	7-2,991 44.6 37.6 7-4,823 62.6 40.3 31:08 69/199 35% 15/27 56%		3-2,097 39.6 32.3 5-5,298 61.6 41.6 28:52 76/182 42% 14/27 52%
Average Pe. Net punt av KICKOFFS-Yarc Average Pe. Net kick av TIME OF POSSI 3RD-DOWN Co. 3rd-Down P. 4TH-DOWN Co. 4th-Down P. SACKS BY-Yard TOUCHDOWNS FIELD GOALS-A	r Punt verage dis r Kick erage ESSION/o nversior Pct nversior ct ds SCORED	is	77	7-2,991 44.6 37.6 7-4,823 62.6 40.3 31:08 69/199 35% 15/27 56% 25-146 50 20-23		3-2,097 39.6 32.3 5-5,298 61.6 41.6 28:52 76/182 42% 14/27 52% 19-147 60 17-24
Average Pe Net punt av KICKOFFS-Yarc Average Pe Net kick av TIME OF POSSI 3RD-DOWN Co 3rd-Down P 4TH-DOWN Co 4th-Down P SACKS BY-Yard TOUCHDOWNS	r Punt verage dis r Kick erage ESSION/o nversior Pct nversior ct ds SCORED	is	77	7-2,991 44.6 37.6 7-4,823 62.6 40.3 31:08 69/199 35% 15/27 56% 25-146 50		3-2,097 39.6 32.3 5-5,298 61.6 41.6 28:52 76/182 42% 14/27 52% 19-147
Average Pe. Net punt av KICKOFFS-Yarc Average Pe. Net kick av TIME OF POSSI 3RD-DOWN Co. 3rd-Down P. 4TH-DOWN Co. 4th-Down P. SACKS BY-Yard TOUCHDOWNS FIELD GOALS-A	r Punt verage ds r Kick erage ESSION/ nversion ct nversion ct ds SCORED	is	77	7-2,991 44.6 37.6 7-4,823 62.6 40.3 31:08 69/199 35% 15/27 56% 25-146 50 20-23	86	3-2,097 39.6 32.3 3-5,298 61.6 41.6 28:52 76/182 42% 14/27 52% 19-147 60 17-24
Average Pe Net punt av KICKOFFS-Yarc Average Pe Net kick av TIME OF POSSI 3RD-DOWN Co 3rd-Down P 4TH-DOWN Co 4th-Down P SACKS BY-Yard TOUCHDOWNS FIELD GOALS-F	r Punt verage ds r Kick erage ESSION/i nversion ct nversion ct ds SCORED ATTEMPT S DRES	ns ns	(45-54	7-2,991 44.6 37.6 7-4,823 62.6 40.3 31:08 69/199 35% 25-146 50 20-23 1-5	(42-4	3-2,097 39.6 32.3 5-5,298 61.6 41.6 28:52 76/182 42% 14/27 52% 19-147 60 17-24 1-3

G	Att	Gain	Loss	Net	Avg	TD	Lg	Avg/G
13	109	569	16	553	5.1	4	58	42.5
13	99	505	9	496	5.0	2	22	38.2
12	75	356	4	352	4.7	1	34	29.3
13	28	96	3	93	3.3	0	8	7.2
12	41	95	4	91	2.2	8	8	7.6
12	26	99	17	82	3.2	2	14	6.8
11	3	22	0	22	7.3	0	13	2.0
13	3	19	6	13	4.3	0	12	1.0
13	1	4	0	4	4.0	0	4	0.3
13	1	0	0	0	0.0	0	0	0.0
13	3	2	4	-2	-0.7	0	2	-0.2
7	12	0	26	-26	-2.2	0	0	-3.7
12	38	98	148	-50	-1.3	1	25	-4.2
	13 13 12 13 12 12 12 11 13 13 13 13 7	13 109 13 99 12 75 13 28 12 41 12 26 11 3 13 3 13 1 13 1 13 3 7 12	13 109 569 13 99 505 12 75 356 13 28 96 12 41 95 12 26 99 11 3 22 13 3 19 13 1 4 13 1 4 13 3 2 7 12 0	13 109 569 16 13 99 505 9 12 75 356 4 13 28 96 3 12 41 95 4 12 26 99 17 11 3 22 0 13 1 4 0 13 1 0 0 13 2 4 7 12 0 26	13 109 569 16 553 13 99 505 9 496 12 75 356 4 352 13 28 96 3 93 12 41 95 4 91 12 26 99 17 82 11 3 22 0 22 13 3 19 6 13 13 1 4 0 4 13 1 0 0 0 13 3 2 4 -2 7 12 0 26 -26	13 109 569 16 553 5.1 13 39 505 9 496 5.0 12 75 356 4 352 4.7 13 28 96 3 93 3.3 12 41 95 4 91 2.2 12 26 99 17 82 3.2 11 3 22 0 22 7.3 13 3 19 6 13 4.3 13 1 4 0 4 4.0 13 1 0 0 0 0.0 13 3 2 4 2 0.7 7 12 0 26 -26 -2.2	13 109 569 16 553 5.1 4 13 99 505 9 496 5.0 2 12 75 356 4 352 4.7 1 13 28 96 3 93 3.3 0 12 41 95 4 91 2.2 8 12 26 99 17 82 3.2 2 11 3 22 0 22 7.3 0 13 3 19 6 13 4.3 0 13 1 4 0 4 4.0 0 13 1 0 0 0 0 0 13 2 4 -2 -0.7 0 7 12 0 26 -26 -2.2 0	13 109 569 16 553 5.1 4 58 13 99 505 9 496 5.0 2 22 12 75 356 4 352 4.7 1 34 13 28 96 3 93 3.3 0 8 12 241 95 4 91 2.2 8 8 12 26 99 17 82 3.2 2 14 11 3 22 0 22 7.3 0 13 13 3 19 6 13 4.3 0 12 13 1 4 0 4 4.0 0 4 13 1 0 0 0 0 0 0 13 3 2 4 2 0 0 2 7 12 0 26 <

PASSING								
Player	G	Effic	C-A-I	Pct	Yds	TD	Lg	Avg/G
S. Renfree	12	136.32	297-441-10	.673	3,113	19	99	259.4
A. Boone	12	111.69	49-95-2	.516	531	5	54	44.2
B. Connette	12	139.17	5-13-0	.385	38	3	17	3.2
TEAM	7	0.00	0-1-0	.000	0	0	0	0.0
W. Monday	13	175.60	1-1-0	1.000	9	0	9	0.7

RECEIVING							
Player	G	No.	Yds	Avg	TD	Lg	Avg/G
C. Vernon	13	85	1,074	12.6	8	49	82.6
J. Crowder	13	76	1,074	14.1	8	99	82.6
D. Scott	13	66	666	10.1	2	39	51.2
I. Blakeney	13	32	290	9.1	1	54	22.3
J. Thompson	12	24	128	5.3	2	21	10.7
J. Duncan	13	19	89	4.7	0	14	6.8
D. Reeves	13	18	122	6.8	3	20	9.4
B. Connette	12	11	85	7.7	1	22	7.1
J. Snead	13	10	46	4.6	1	18	3.5
C. Gattis	11	6	63	10.5	0	27	5.7
M. McCaffrey	13	2	31	15.5	0	18	2.4
E. Schneider	13	1	13	13.0	0	13	1.0
J. Wise	12	1	6	6.0	1	6	0.5
S. Powell	13	1	4	4.0	0	4	0.3

TD	FG	Kick	Rush	Rcv	Pass	Dxp	Saf	Pts
0	20-23	46-47	0-0	0	0-0	0	0	106
9	0-0	0-0	0-0	0	0-0	0	0	54
8	0-0	0-0	0-0	0	0-0	0	0	48
8	0-0	0-0	0-0	0	0-0	0	0	48
4	0-0	0-0	0-0	0	0-0	0	0	24
3	0-0	0-0	0-0	0	0-0	0	0	18
3	0-0	0-0	0-0	0	0-0	0	0	18
3	0-0	0-0	0-0	0	0-0	0	0	18
2	0-0	0-0	0-0	0	0-0	0	0	12
2	0-0	0-0	0-0	0	0-0	0	0	12
2	0-0	0-0	0-0	0	0-0	0	0	12
1	0-0	0-0	0-0	1	0-0	0	0	8
1	0-0	0-0	0-0	0	1-1	0	0	6
1	0-0	0-0	0-0	0	0-0	0	0	6
1	0-0	0-0	0-0	0	0-0	0	0	6
1	0-0	0-0	0-0	0	0-0	0	0	6
1	0-0	0-0	0-0	0	0-0	0	0	6
0	0-0	0-0	0-0	0	0-0	1	0	2
0	0-0	0-0	0-1	0	0-1	0	0	0
	9 8 8 4 4 3 3 3 3 2 2 2 2 2 1 1 1 1 1 1 1 1 1 1 1	9 0-0 8 0-0 8 0-0 3 0-0 3 0-0 3 0-0 2 0-0 2 0-0 1 0-0 1 0-0 1 0-0 1 0-0 0 0-0	9 0-0 0-0 8 0-0 0-0 8 0-0 0-0 4 0-0 0-0 3 0-0 0-0 3 0-0 0-0 2 0-0 0-0 2 0-0 0-0 1 0-0 0-0 1 0-0 0-0 1 0-0 0-0 1 0-0 0-0 1 0-0 0-0 1 0-0 0-0 1 0-0 0-0 1 0-0 0-0 1 0-0 0-0 0 0-0 0 0-0 0-0	9 0-0 0-0 0-0 0-0 8 0-0 0-0 0-0 0-0 0-0 0	9 0-0 0-0 0-0 0 8 0-0 0-0 0-0 0-0 0 4 0-0 0-0 0-0 0-0 0 3 0-0 0-0 0-0 0-0 0 3 0-0 0-0 0-0 0-0 0 3 0-0 0-0 0-0 0-0 0 2 0-0 0-0 0-0 0-0 0 2 0-0 0-0 0-0 0-0 0 1 0-0 0-0 0-0 0-0 1 1 0-0 0-0 0-0 0-0 0 1 0-0 0-0 0-0 0-0 0	9 0-0 0-0 0-0 0-0 0 0-0 8 0-0 0-0 0-0 0-0	9 0-0 0-0 0-0 0-0 0 0-0 0 8 0-0 0-0 0-0 0-0 0 0-0 0 4 0-0 0-0 0-0 0-0 0 0-0 0 3 0-0 0-0 0-0 0 0-0 0 3 0-0 0-0 0-0 0-0 0-0 0 3 0-0 0-0 0-0 0-0 0-0 0 2 0-0 0-0 0-0 0-0 0-0 0 2 0-0 0-0 0-0 0-0 0-0 0 2 0-0 0-0 0-0 0-0 0 0-0 0 2 0-0 0-0 0-0 0-0 0 0-0 0 1 0-0 0-0 0-0 0-0 1 0-0 0 1 0-0 0-0 0-0 0-0 1 0-0 0 1 0-0 0-0 0-0 0-0 0-0 0 1 0-0 0-0 0-0 0-0 0-0 0 1 0-0 0-0 0-0 0-0 0-0 0 1 0-0 0-0 0-0 0-0 0-0 0 1 0-0 0-0 0-0 0-0 0-0 0 1 0-0 0-0 0-0 0-0 0-0 0 1 0-0 0-0 0-0 0-0 0-0 0 1 0-0 0-0 0-0 0-0 0-0 0 0 0-0 0-0 0-0 0-0	9 0-0 0-0 0-0 0-0 0 0-0 0 0 0 0 0 0 0 0

67 2,991 44.6

Avg Lg TB FC i20 50+ Blk

KICKOFF KEIL	JKN2				
Player	No.	Yds	Avg	TD	Lg
L. Butler	17	342	20.1	0	45
T. Burton	13	260	20.0	0	27
J. Duncan	9	147	16.3	0	20
D. Scott	7	128	18.3	0	26
J. Crowder	5	90	18.0	0	21
P. Kurunwune	3	46	15.3	0	19

PUNT RETUR	NS				
Player	No.	Yds	Avg	TD	Lg
L. Butler	11	187	17.0	1	65
C. Vernon	6	80	13.3	0	25
J. Crowder	5	66	13.2	0	19
T. Foster	1	26	26.0	1	0
C. Gattis	1	-1	-1.0	0	0

INTERCEPTIO	M2				
Player	No.	Yds	Avg	TD	Lg
R. Cockrell	5	46	9.2	1	32
J. Byas	2	40	20.0	1	20
L. Butler	1	0	0.0	0	0
W. Canty	1	0	0.0	0	0
C.J. France	1	0	0.0	0	0
T. Foster	1	0	0.0	0	0

FIELD GOAL	.s								
Player	FGM-A	Pct	1-19	20-29	30-39	40-49	50+	Lg	Blk
R. Martin	20-23	.870	0-0	8-9	5-6	5-6	2-2	52	0

Player	G	Plays	Rush	Pass	Total	Avg/G
S. Renfree	12	479	-50	3,113	3,063	255.2
A. Boone	12	121	82	531	613	51.1
J. Duncan	13	109	553	0	553	42.5

ALL PURPOSE	YARDA	GE LEAD	DERS					
Player	G	Rush	Rec	PR	KOR	IR	Total	Avg/G
J. Crowder	13	13	1,074	66	90	0	1,243	95.6
C. Vernon	13	-2	1,074	80	14	0	1,166	89.7
D. Scott	13	0	666	0	128	0	794	61.1

INCINEE EEADERS							
Player	G	UA	Α	Tot	TFL/Yds	Sacks/Yds	PBU
W. Canty	13	53	56	109	6.5-21	0.5-5	4
J. Byas	10	44	39	83	7.0-17	0.5-3	2
R. Cockrell	13	47	24	71	4.0-16	1.0-5	13
D. Norman	13	32	28	60	0.5-1	0.0-0	1
C.J. France	13	27	33	60	1.5-1	0.0-0	3
D. Helton	13	19	36	55	2.5-5	0.0-0	0
Kel. Brown	12	22	29	51	1.5-1	0.0-0	3
J. Foxx	9	22	24	46	4.5-29	4.5-29	0
K. Anunike	12	16	28	44	6.0-40	5.0-38	0
B. Braxton	8	20	18	38	1.5-4	0.0-0	1
A. Gamble	13	14	23	37	1.5-7	0.5-1	1
T. Foster	13	25	12	37	1.5-2	0.5-1	6
L. Butler	11	23	8	31	0.0-0	0.0-0	4

CAUSED FUMBLES

TACKLE LEADERS

TOTAL OFFENCE LEADEDS

L. Butler 2, K. Anunike 1, Ky. Brown 1, J. Byas 1, W. Canty 1, R. Cockrell 1, J. DeWalt-Ondijo 1, J. Duncan 1, C.J. France 1, A. Gamble 1, S, Ingram 1, D. Norman 1, J. Wallace 1

FUMBLE RECOVERIES

D. Norman 2, J. Woodruff 2, J. Anderson 1, J. Bruce 1, A. Campbell 1, W. Canty 1, J. Foxx 1, A Gamble 1, S. Sarmiento 1, A. Young-Wiseman 1

DUKE FOOTBALL 2023 MEDIA GUIDE

Overall Record: 10-4 ACC: 6-2 (1st/Coastal) Final National Ranking: 22nd (USA Today/Coaches); 23rd (AP); 24th (BCS)

Head Coach: David Cutcliffe

Assistant Coaches: Scottie Montgomery (Assoc. HC/WR), Kurt Roper (Asst. HC/OC/OB), John Latina (Asst. HC/OL), Jim Knowles (DC), Jim Collins (Asst. DC/LB), Zac Roper (ST/TE), Re'quan Boyette (RB), Derek Jones (DB),

Starting Lineup: OFFENSE: QB Anthony Boone, RB Josh Snead, TE Braxton Deaver, WR Jamison Crowder, WR Brandon Braxton, WR Max McCaffrey, LT Takoby Cofield, LG Dave Harding, C Matt Skura, RG Laken Tomlinson, RT Perry Simmons; DEFENSE: DE Kenny Anunike, NG Jamal Bruce, DT Sydney Sarmiento, DE Justin Foxx, MLB Kelby Brown, WLB David Helton, CB Ross Cockrell, CB Garett Patterson, S Jeremy Cash, S Deondre Singleton, S DeVon Edwards; SPECIAL TEAMS: K Ross Martin, P Will Monday, LS Thomas Hennessy

Captains: Anthony Boone, Ross Cockrell, Justin Foxx, Dave Harding & Juwan Thompson | Team MVP: Jamison Crowder

Alf-ACC: Kenny Anunike², Kelby Brown¹, Jeremy Cash¹, Ross Cockrell¹, Jamison Crowder¹, Braxton Deaver³, DeVon Edwards³, Ross Martin^{1M}, Will Monday², Perry Simmons³, Laken Tomlinson¹

All-America: Jeremy Cash², Jamison Crowder², DeVon Edwards² | Academic All-America: Perry Simmons¹

Freshman All-America: DeVon Edwards¹

Miscellaneous Awards: ACC Coach of the Year (David Cutcliffe), National Coach of the Year (David Cutcliffe), ACC Jim Tatum Award (Perry Simmons), NFF Scholar-Athlete (Perry Simmons)

A 31	N.C. Central	Н	W	45-0	22,521	Boone 16-20, 176 yards; Connette 3 total TDs (2 pass); Crowder 76-yard PR for TD; NCCU 184 total yards; Duke first home shutout since 1978
S 7	Memphis	Α	W	28-14	44,237	Blakeney GW 22-yard TD pass from Connette (9:50; 4th); Connette 14-21, 198 yards & 2 TDs; Boone injured (10:48; 2nd); Crowder 11-140 receiving
S 14	Georgia Tech	Н	L	14-38	21,267	GT OB Lee 5 total TDs (4 pass); GT 28 straight points to erase 7-3 deficit; Kel. Brown 17 tackles; Cash 14 tackles; GT 38:32 TOP
S 21	Pittsburgh	Н	L	55-58	22,714	PITT QB Savage 23-33, 424 yards & 6 TDs; Connette 1st Duke history & 4th ACC history with 300+ passing & 100+ rushing yards (323 & 101)
S 28	Troy	Н	W	38-31	30,126	Connette 20-28, 324 yards & 5 total TDs (3 pass); Crowder 7-149 receiving; Cash INT ends TROY final drive (:00; 4th); Helton 15 tackles
0 12	Navy	Н	W	35-7	23,749	Boone 31-38, 295 yards & 3 TDs; Blakeney 2 TDs; Duke 7 points allowed fewest vs. FBS foe since 10-7 win at Vanderbilt in 2008
0 19	Virginia	Α	W	35-22	39,071	Deaver GW 47-yard TD pass from Connette (11:44; 4th); Duke 35 straight points to erase 22-0 deficit; Deaver 2 TDs; Crowder 9-113 receiving
0 26	Virginia Tech (-/16)	Α	W	13-10	63,326	Martin 2 FGs (51 & 53); Kel. Brown 14 tackles & 1 INT; Helton 19 tackles; Boone 1 TD rush; Duke 1st road win over ranked foe since 1971
N 9	N.C. State	Н	W	38-20	32,010	Connette GW 5-yard TD run (3:31; 4th); D. Edwards INT returns for TDs (25 & 45) on consecutive snaps in 4th qtr. + 100-yard KOR for TD
N 16	Miami (-/24)	Н	W	48-30	30,044	Connette 5 total TDs (4 rush to equal school record); Duke 358 rushing yards; Duke 18-point margin largest in win over top-25 team since 1944
N 23	Wake Forest (25/-)	Α	W	28-21	28,463	Boone 24-29, 256 yards & 3 TDs + 7-57 rushing; Crowder 10-121 receiving & 2 TDs; WF led 14-0 in 2nd quarter; WF 248 total yards
N 30	North Carolina (24/-)	Α	W	27-25	62,000	Martin GW 27-yard FG (2:22; 4th); D. Edwards INT of OB Williams ends UNC final drive (:13; 4th); Boone 23-34, 274 yards & 2 TDs; Cash 13 tackles
D 7	^Florida State (20/1)	N^1	L	7-45	67,694	FSU OB Winston 389 total yards & 4 TDs (3 pass); Borders ACCCG record 2 INTs; Boone 20-40, 138 yards; FSU eventual national champion
D 31	+Texas A&M (22/20)	N ²	L	48-52	67,946	TAMU QB Manziel 455 total yards & 4 TDs (3 pass); Halftime: Duke, 38-17; Boone 29-45, 427 yards & 4 total TDs (3 pass); Snead 17-104 rush
N1 Cha	arlotte N.C. N ² Atlanta G	ia				

[^] Dr Pepper ACC Championship Game; +Chick-fil-A Bowl

1	st	2nd	3rd	4th	OT.	Total
Duke 8	84	141	107	127	-	459
Opponents 8	85	116	107	65	-	373
TEAM STATISTI	cs			Duke	Onn	onents
SCORING	-			459		373
Points Per Gar	mρ			32.8		26.6
FIRST DOWNS	iiic			298		311
Rushing				138		141
Passing				151		150
Penalty				9		20
RUSHING YARD	ACE			2,492		2,438
Yards gained i		\d		2,690		2,740
Yards lost rus		iy		198		302
Rushing Atten				544		573
Average Per R				4.6		4.3
Average Per G				178.0		174.1
TDs Rushing	anic			28		17
PASSING YARDA	ACE			3,474		3,414
Comp-Att-Int	AUL		200	3,414 3-472-19	26.4	-460-18
Average Per P	lacc		270	7.4		7.4
Average Per C				11.7		12.9
Average Per G				248.1		243.9
	dille			246.1		
TDs Passing	_					25
TOTAL OFFENSI Total Plays	_			5,966 1,016		5,852 1,033
Average Per	Dlav			5.9		5.7
				426.1		418.0
Average Per (KICK RETURNS: ‡				36-890		54-1,113
PUNT RETURNS:						
INT RETURNS: #-				29-423 18-216		20-219 19-229
KICK RETURN AV				24.7		20.6
PUNT RETURN AV				14.6		10.9
INT RETURN AVE) E		12.0		12.1
FUMBLES-LOST	KAGE					
PENALTIES-Yards				16-6		15-8
				64-570		86-750
Average Per G	dille			40.7	7	53.6
PUNTS-Yards			- 6	9-2,945	- 1	5-3,020
Average Per P				42.7		40.3
Net punt aver	age			37.8		34.1
KICKOFFS-Yards	iak			81-5,017	-	74-4,617
Average Per K				61.9		62.4
Net kick avera		•		41.1		38.5
TIME OF POSSESS				29:04		30:56
3RD-DOWN Conve		15		79/200		79/212
3rd-Down Pct				40%		37%
4TH-DOWN Conve		IS		16/23		15/28
4th-Down Pct				70%		54%
SACKS BY-Yards				23-155		17-93
TOUCHDOWNS SC				60		48
FIELD GOALS-ATT	EMPT	2		13-19		12-23
ON-SIDE KICKS				1-4		0-0
RED-ZONE SCORE				8) 86%		5) 82%
RED-ZONE TOUCH	HDOW	NS	(40-5	8) 69%	(29-4	5) 64%
PAT-ATTEMPTS						

RUSHING									
Player	G	Att	Gain	Loss	Net	Avg	TD	Lg	Avg/G
J. Snead	14	107	670	19	651	6.1	2	56	46.5
J. Duncan	13	113	573	11	562	5.0	3	20	43.2
J. Thompson	14	64	355	7	348	5.4	1	41	24.9
S. Powell	14	62	347	3	344	5.5	2	33	24.6
B. Connette	13	101	381	44	337	3.3	14	37	25.9
A. Boone	11	66	284	70	214	3.2	5	23	19.5
J. Crowder	14	8	71	0	71	8.9	1	22	5.1
E. Adams	2	3	9	2	7	2.3	0	6	3.5
TEAM	11	20	0	42	-42	-2.1	0	0	-3.8
PASSING									
Player	G	Effic	:	C-A-I	Pc	t Yo	is TD	Lg	Avg/G
A. Boone	11	128.18	20	6-322-13	.64	0 2.26	0 13	75	205.5

PASSING								
Player	G	Effic	C-A-I	Pct	Yds	TD	Lg	Avg/G
A. Boone	11	128.18	206-322-13	.640	2,260	13	75	205.5
B. Connette	13	153.59	90-145-6	.621	1,212	13	75	93.2
TEAM	11	0.00	0-2-0	.000	0	0	0	0.0
W. Monday	14	108.40	2-2-0	1.00	2	0	6	0.1
J. Crowder	14	0.00	0-1-0	.000	0	0	0	0.0

RECEIVING							
Player	G	No.	Yds	Avg	TD	Lg	Avg/G
J. Crowder	14	108	1,360	12.6	8	75	97.1
B. Deaver	14	46	600	13.0	4	47	42.9
B. Braxton	14	39	361	9.3	2	75	25.8
M. McCaffrey	14	26	282	10.8	4	48	20.1
I. Blakeney	14	19	244	12.8	4	32	17.4
J. Barnes	12	15	217	14.5	0	50	18.1
J. Duncan	13	13	123	9.5	1	29	9.5
S. Powell	14	8	90	11.2	1	40	6.4
J. Thompson	14	7	46	6.6	0	21	3.3
J. Snead	14	6	29	4.8	1	11	2.1
D. Reeves	14	3	38	12.7	1	21	2.7
A. Nash	7	3	31	10.3	0	14	4.4
R. Smith	5	2	41	20.5	0	39	8.2
N. Sink	7	2	7	3.5	0	11	1.0
B. Connette	13	1	5	5.0	0	5	0.4

SCORING									
Player	TD	FG	Kick	Rush	Rcv	Pass	Dxp	Saf	Pts
R. Martin	0	13-19	58-58	0-0	0	0-0	0	0	97
B. Connette	14	0-0	0-0	0-1	0	0-0	0	0	84
J. Crowder	11	0-0	0-0	0-0	0	0-0	0	0	66
A. Boone	5	0-0	0-0	0-0	0	1-1	0	0	30
M. McCaffrey	4	0-0	0-0	0-0	0	0-0	0	0	24
D. Edwards	4	0-0	0-0	0-0	0	0-0	0	0	24
I. Blakeney	4	0-0	0-0	0-0	0	0-0	0	0	24
J. Duncan	4	0-0	0-0	0-0	0	0-0	0	0	24
B. Deaver	4	0-0	0-0	0-0	0	0-0	0	0	24
J. Snead	3	0-0	0-0	0-0	0	0-0	0	0	18
S. Powell	3	0-0	0-0	0-0	0	0-0	0	0	18
B. Braxton	2	0-0	0-0	0-0	0	0-0	0	0	12
D. Reeves	1	0-0	0-0	0-0	1	0-0	0	0	8
J. Thompson	1	0-0	0-0	0-0	0	0-0	0	0	6

PUNTING Player	No.	Yds	Avg	Lg	ТВ	FC	i20	50+	Bik
W. Monday	69	2,945	42.7	72	6	11	21	14	0
KICKOFF RET	URNS								
Player	No.		Yds	-	lvg		TD		Lg

Player	No.	Yds	Avg	TD	Lg
D. Edwards	19	574	30.2	2	100
J. Barnes	10	204	20.4	0	28
S. Powell	6	116	19.3	0	27
D. Beilinson	1	-4	-4.0	0	0

PUNT RETURN	S				
Player	No.	Yds	Avg	TD	Lg
J. Crowder	25	401	16.0	2	82
M. McCaffrey	3	7	2.3	0	7
J. Snead	1	15	15.0	0	0
INTERCEPTION	IS				
Player	No.	Yds	Avg	TD	Lg
J. Cash	4	18	4.5	0	14
B. Borders	4	51	12.8	0	19
R. Cockrell	3	19	6.3	0	19
D. Edwards	3	78	26.0	2	45
Kel. Brown	2	12	6.0	0	8
D. Singleton	1	14	14.0	0	14
G. Patterson	1	24	24.0	0	24

ı	FIELD GOA	LS								
	Player	FGM-A	Pct	1-19	20-29	30-394	0-49	50÷	Lg	Blk
	R. Martin	13-19	.684	1-1	4-4	5-7	1-4	2-3	53	0

TOTAL OFFENS	TOTAL OFFENSE LEADERS												
Player	G	Plays	Rush	Pass	Total	Avg/G							
A. Boone	11	388	214	2,260	2,474	224.9							
B. Connette	13	246	337	1,212	1,549	119.2							
I Snead	14	107	651	0	651	46.5							

ALL PURPOSE YARDAGE LEADERS												
Player	G	Rush	Rec	PR	KOR	IR	Total	Avg/G				
J. Crowder	14	71	1,360	401	0	0	1,832	130.9				
J. Snead	14	651	29	15	0	0	695	49.6				
I Duncan	12	E42	122		^	^	40E	E2.7				

TACKLE LEADERS							
Player	G	UA	Α	Tot	TFL/Yds	Sacks/Yds	PBU
D. Helton	14	46	87	133	4.0-7	1.0-2	2
J. Cash	14	64	57	121	9.5-25	0.0-0	4
Kel. Brown	13	57	57	114	11.0-29	1.0-9	2
K. Anunike	14	22	45	67	13.5-68	6.0-44	2
D. Edwards	14	37	27	64	0.5-2	0.0-0	6
D. Singleton	12	41	22	63	3.0-7	0.0-0	4
J. Foxx	14	21	33	54	5.5-26	4.0-23	0
R. Cockrell	13	35	11	46	2.0-4	1.0-3	13
D. Norman	10	31	12	43	1.0-3	0.0-0	0
B. Fields	14	27	15	42	1.0-9	1.0-9	6
J. Bruce	14	14	19	33	2.0-4	1.0-2	0
C. Wray	14	16	15	31	0.5-1	0.0-0	1
A. Young-Wiseman	11	16	15	31	0.0-0	0.0-0	0
G. Patterson	14	15	12	27	0.0-0	0.0-0	3
B. Borders	14	14	12	26	0.0-0	0.0-0	8
C. McCarthy	13	15	8	23	1.0-11	1.0-11	0
D. Johnson	14	8	14	22	2.5-6	1.0-3	1
Ky. Brown	11	10	12	22	2.0-9	1.0-8	1
C.J. France	12	8	12	20	0.0-0	0.0-0	0
S. Sarmiento	14	5	14	19	2.0-3	0.0-0	3
J. Woodruff	12	9	8	17	4.0-19	3.0-18	1
D. Williams	14	5	12	17	0.5-0	0.0-0	0
J. Thompson	14	8	5	13	0.0-0	0.0-0	0
S. Powell	14	4	7	11	0.0-0	0.0-0	0

CAUSED FUMBLES

Kel. Brown 2, J. Cash 2, D. Johnson 2, G. Patterson 1, C. Wray 1

FUMBLE RECOVERIES

Kel. Brown 2, J. Cash 2, D. Singleton 2, K. Anunike 1, Ky. Brown 1, R. Cockrell 1. D. Norman 1

Overall Record: 9-4 ACC: 5-3 (2nd/Coastal)

Hyundai Sun Bowl

Head Coach: David Cutcliffe

Assistant Coaches: Scottie Montgomery (Assoc. HC/OC/QB), John Latina (Asst. HC/OL), Jim Knowles (DC), Jim Collins (Asst. DC/LB), Zac Roper (ST/TE), Re'quan Boyette (RB), Derek Jones (CB), Rick Petri (DL), Jeff Faris

Starting Lineup: OFFENSE: OB Anthony Boone, RB Shaquille Powell, TE David Reeves, WR Jamison Crowder, WR Issac Blakeney, WR Max McCaffrey, LT Takoby Cofield, LG Lucas Patrick, C Matt Skura, RG Laken Tomlinson, RT Casey Blaser; DEFENSE: DE Dezmond Johnson, NG Jamal Bruce, DT Carlos Wray, DE Jordan DeWalt-Ondijo, MLB David Helton, WLB C.J. France, CB Breon Borders, CB Bryon Fields, S Jeremy Cash, S Deondre Singleton, S DeVon Edwards; SPECIAL TEAMS: K Ross Martin, P Will Monday, LS Thomas Hennessy

Captains: Anthony Boone, Kelby Brown, Jeremy Cash, Jamison Crowder & Laken Tomlinson | Team MVP: Anthony Boone

Alf-ACC: Anthony Boone^{MM}, Jeremy Cash², Takoby Cofield³, Jamison Crowder^{IRS & WR}, DeVon Edwards ^{3/RS & HM/S}, David Helton¹, Ross Martin³, Will Monday³, Matt Skura³, Laken Tomlinson¹

All-America: Jeremy Cash², DeVon Edwards^{HM}, Ross Martin^{HM}, Will Monday^{HM}, Laken Tomlinson¹ | Academic All-America: David Helton¹

Freshman All-America: Shaun Wilson™

Miscellaneous Awards: William V. Campbell Trophy (David Helton), ACC Jim Tatum Award (David Helton), NFF Scholar-Athlete (David Helton), Orange Bowl-FWAA Courage Award (Laken Tomlinson)

A 30	Elon	Н	W	52-13	31,213	Boone 22-33, 247 yards & 4 TDs; Sirk 2 rushing TDs; Blakeney 4-45 receiving & 2 TDs; Crowder 7-93 receiving & 2 TDs; D. Edwards 7 tackles
S 6	Troy	Α	W	34-17	21,331	Boone 315 total yards & 3 TDs (2 rush); Duke 21 straight points to erase 14-3 deficit; Helton 15 tackles; DeWalt-Ondijo 2.0 OB sacks
S 13	Kansas	Н	W	41-3	25,203	Wilson 12-245 rushing & 3 TDs (69, 68 & 45) (Duke single-game rushing yards record); Boone 19-32, 180 yards & 2 TDs; Cash 12 tackles
S 20	Tulane	Н	W	47-13	20,197	Crowder 6-119 receiving; Sirk 5-94 rushing & 1 TD; Duke defense 3.0 QB sacks, 4 INTs (2 returned for TDs) & 1 FR; Total offense: Duke 497, TUL 391
S 27	Miami	Α	L	10-22	44,559	MIA RB Johnson 25-155 rushing & 1 TD; Cash 10 tackles, 1.0 TFL, 2 CFs & 1 PBU; Powell 8-58 rushing & 1 TD; 3rd down: Duke 2-16, MIA 2-13
0 11	Georgia Tech (-/22)	Α	W	31-25	44,281	Snead 14-102 rushing & 1 TD; Sirk 2 rushing TDs; Halftime: Duke, 14-12; Duke 17 straight points to open 2nd half after 77-minute weather delay
0 18	Virginia	Н	W	20-13	28,131	Reeves GW 3-yard TD pass from Sirk (7:23; 4th); UVA QB Johns 22-45, 325 yards; Helton 14 tackles; Total offense: Duke 334, UVA 465
N 1	Pittsburgh (24/-)	Α	W 20T	51-48	39,293	20T: Sirk GW 5-yard TD rush after PITT K Blewitt 43-yard FG; Blewitt 26-yard FGA wide left (:00; 4th); PITT RB Conner 38-263 rushing & 3 TDs
N 8	Syracuse (22/-)	Α	W	27-10	39,331	Crowder GW 52-yard PR for TD (12:45; 4th); Blakeney 3-94 receiving & 2 TDs; Borders 2 INTs; Total offense: Duke 259, Syracuse 224
N 15	Virginia Tech (19/-)	Н	L	16-17	30,107	VT K Slye GW PAT after TE Hodges 15-yard TD pass from QB Brewer (12:47; 4th); Martin 40-yard FGA wide left (2:26; 4th); TOs: Duke 3, VT 1
N 20	North Carolina (25/-)	Н	L	20-45	33,941	UNC QB Williams 374 total yards; Halftime: UNC, 28-7; Total offense: Duke 378, UNC 592; Helton 17 tackles; D. Edwards 15 tackles
N 29	Wake Forest	Н	W	41-21	22,247	Crowder 8-102 receiving & 1 TD; Blaser offensive FR in EZ for TD; Halftime: Duke, 27-14; D. Edwards 13 tackles; Duke 11-18 3rd down
D 27	+Arizona State (-/15)	N^1	L	31-36	47,809	AZST RB Richard GW 4-yard TD pass from QB Kelly (4:45; 4th); AZST DB Brown INT of Boone in EZ ends Duke final drive (:45; 4th); Powell 29-117 rush

N¹ El Paso, Texas; + Hyundai Sun Bowl 1st

2nd 3rd

4th

OT Total

D 1	131	406	Jiu	100	42	10101
Duke	115	106	84	103	13	421
Opponents	80	81	56	56	10	283
TEAM STATIS	STICS			Duke	Орр	onents
SCORING				421		283
Points Per	Game			32.4		21.8
FIRST DOWNS				286		285
Rushing				133		152
Passing				130		118
Penalty				23		15
RUSHING YA	RDAGE			2,364		2,508
Yards gain	ed rushing			2,547		2,884
Yards lost	rushing			183		376
Rushing At	tempts			492		564
Average Pe	er Rush			4.8		4.4
Average Pe	er Game			181.8		192.9
TDs Rushir				24		19
PASSING YA				2,814		2,688
Comp-Att-I			26	8-471-8	23!	5-421-1
Average Pe				6.0		6.4
Average Pe				10.5		11.4
Average Pe				216.5		206.8
TDs Passin				23		14
TOTAL OFFE				5,178		5,196
Total Play				963		985
Average P				5.4		5.3
Average P				398.3		399.7
KICK RETURN				36-909		51-1186
PUNT RETUR		5		24-325		16-33
INT RETURNS				11-159		8-89
KICK RETURN				25.2		23.3
PUNT RETUR				13.5		2.
INT RETURN A				14.5		11.
FUMBLES-LOS				22-7		22-10
PENALTIES-Ya				64-503		89-785
Average Pe	er Game			38.7		60.4
PUNTS-Yards			59	9-2,537	63	3-2,603
Average Pe				43.0		41.3
Net punt a				39.7		34.9
KICKOFFS-Yar				9-4,951	60)-3,650
Average Pe				62.7		60.8
Net kick av				38.5		36.1
TIME OF POSS				29:07		30:49
3RD-DOWN Co				84/201		64/186
3rd-Down				42%		34%
4TH-DOWN Co				16/29		9/3
4th-Down				55%		29%
SACKS BY-Yar				29-227		13-9
TOUCHDOWNS				52		34
FIELD GOALS-				19-21		17-22
ON-SIDE KICK			,	1-2	,	0-2
DED 36			(49-5)	6) 88%	(45-5	1) 88%
RED-ZONE SC						
RED-ZONE SC RED-ZONE TO PAT-ATTEMPTS	UCHDOWNS	5	(35-5	6) 63%	(30-5	1) 59% 0) 93%

ZST RB Richard									
Z31 KD Kicilaru	J 11 T Y	aiu ib	Jass I	עט וווטוו	itelly	(5,	¬ui),	ALJ I	שוטוט טט
RUSHING									
Player	G	Att	Gain	Loss	Net	Avg	TD	Lg	Avg/G
S. Powell	12	134	622	4	618	4.6	2	17	51.5
S. Wilson	13	78	604	6	598	7.7	5	69	46.0
J. Snead	13	81	417	16	401	5.0	3	19	30.8
A. Boone	13	94	484	109	375	4.0	5	30	28.8
T. Sirk	12	47	241	3	238	5.1	8	50	19.8
J. Ajeigbe	13	41	153	3	150	3.7	0	14	11.5
P. Boehme	3	3	14	0	14	4.7	0	9	4.7
J. Crowder	13	2	9	0	9	4.5	0	6	0.7
E. Adams	3	2	3	0	3	1.5	0	3	1.0
C. Blaser	13	0	0	0	0	0.0	1	0	0.0
TEAM	7	10	0	42	-42	-4.2	0	0	-6.0
PASSING									
Player	G	Effic	:	C-A-I	Pct	Yds	TD	Lg	Avg/G
A. Boone	13	116.67	25	5-453-8	.563	2,700	19	54	207.7
T. Sirk	12	182.34	ļ	10-14-0	.714	67	7 3	18	5.6
P. Boehme	3	71.00)	1-2-0	.500		5 0	5	1.7
W. Monday	13	352.00)	1-1-0	1.000	30	0 0	30	2.3
J. Crowder	13	530.80)	1-1-0	1.000	12	2 1	12	0.9
RECEIVING									
Player	G	No.	1	Yds	Avg	TD		Lg	Avg/G
J. Crowder	13	85	1,0)44	12.3	6	į	52	80.3
I. Blakeney	13	47		559	11.9	7	Ę	54	43.0
M. McCaffrey	13	37	- 3	385	10.4	3	- 3	36	29.6
J. Barnes	13	23	- 7	237	10.3	1	4	15	18.2
S. Wilson	13	18		179	9.9	1	7	29	13.8
S. Powell	12	18		154	8.6	1	3	32	12.8
D. Reeves	13	13		103	7.9	3		18	7.9
J. Snead	13	12		92	7.7	0		19	7.1
E. Schneider	13	6		19	3.2	1		6	1.5
J. Ajeigbe	13	2		23	11.5	0		14	1.8
A. Nash	9	2		16	8.0	0		14	1.8
T 411								-	

Player	G	No.	Yds	Avg	TD	Lg	Avg/G
J. Crowder	13	85	1,044	12.3	6	52	80.3
I. Blakeney	13	47	559	11.9	7	54	43.0
M. McCaffrey	13	37	385	10.4	3	36	29.6
J. Barnes	13	23	237	10.3	1	45	18.2
S. Wilson	13	18	179	9.9	1	29	13.8
S. Powell	12	18	154	8.6	1	32	12.8
D. Reeves	13	13	103	7.9	3	18	7.9
J. Snead	13	12	92	7.7	0	19	7.1
E. Schneider	13	6	19	3.2	1	6	1.5
J. Ajeigbe	13	2	23	11.5	0	14	1.8
A. Nash	9	2	16	8.0	0	14	1.8
T. Alls	13	2	14	7.0	0	9	1.1
D. Koppenhaver	3	1	5	5.0	0	5	1.7
R. Smith	6	1	0	0.0	0	0	0.0
A. Boone	13	1	-16	-16.0	0	0	-1.2

SCORING									
Player	TD	FG	Kick	Rush	Rcv	Pass	Dxp	Saf	Pts
R. Martin	0	19-21	50-50	0-0	0	0-0	0	0	107
T. Sirk	8	0-0	0-0	0-0	0	0-0	0	0	48
J. Crowder	8	0-0	0-0	0-0	0	0-0	0	0	48
I. Blakeney	7	0-0	0-0	0-0	0	0-0	0	0	42
S. Wilson	6	0-0	0-0	0-0	0	0-0	0	0	36
A. Boone	5	0-0	0-0	0-0	0	0-1	0	0	30
J. Snead	3	0-0	0-0	0-0	0	0-0	0	0	18
M. McCaffrey	3	0-0	0-0	0-0	0	0-0	0	0	18
D. Reeves	3	0-0	0-0	0-0	0	0-0	0	0	18
S. Powell	3	0-0	0-0	0-0	0	0-0	0	0	18
D. Edwards	1	0-0	0-0	0-0	0	0-0	0	0	6
J. Barnes	1	0-0	0-0	0-0	0	0-0	0	0	6
J. Ajeigbe	1	0-0	0-0	0-0	0	0-0	0	0	6
B. Fields	1	0-0	0-0	0-0	0	0-0	0	0	6
E. Schneider	1	0-0	0-0	0-0	0	0-0	0	0	6
C. Blaser	1	0-0	0-0	0-0	0	0-0	0	0	6
TEAM	0	0-0	0-0	0-0	0	0-0	0	1	2

PUNTING									
Player	No.	Yds	Avg	Lg	TB	FC	i20	50+	Blk
W. Monday	59	2,537	43.0	65	8	20	17	13	0

Player	No.	Yds	Avg	TD	Lg
D. Edwards	29	745	25.7	1	99
J. Barnes	3	100	33.3	0	60
J. Ajeigbe	1	20	20.0	0	20
S. Powell	1	15	15.0	0	15
E. Schneider	1	3	3.0	0	3
J. Crowder	1	26	26.0	0	26
PUNT RETURN	IS				
Player	No.	Yds	Avg	TD	Lq
J. Crowder	22	280	12.7	2	68
R. Smith	2	45	22.5	0	45
INTERCEPTION	NS				
		W.1.	A	TD	
Player	No.	Yds	Avg	TD	Lg

Player	No.	Yds	Avg	TD	Lg
B. Borders	3	15	5.0	0	15
Z. Carmichael	2	25	12.5	0	25
J. Cash	2	38	19.0	0	23
D. Edwards	1	13	13.0	0	13
B. Fields	1	22	22.0	1	22
E. Edwards	1	34	34.0	0	34
J. Ajeigbe	1	12	12.0	1	12

ı	FIELD GOAL	LS								
ı	Player	FGM-A	Pct	1-19	20-29	30-394	10-49	50+	Lg	Blk
ı	R. Martin	19-21	.905	1-1	8-8	5-5	5-6	0-1	49	0

TOTAL OFFENSE LEADERS											
Player	G	Plays	Rush	Pass	Total	Avg/G					
A. Boone	13	547	375	2,700	3,075	236.5					
S. Powell	12	134	618	0	618	51.5					
S Wilson	13	78	598	0	598	46.0					

ALL PURPOSE	YARDA	GE LEAI	DERS					
Player	G	Rush	Rec	PR	KOR	IR	Total	Avg/G
J. Crowder	13	9	1,044	280	26	0	1,359	104.5
S. Powell	12	618	154	0	15	0	787	65.6
S. Wilson	13	598	179	0	0	0	777	59.8

TACKLE LEADERS							
Player	G	UA	Α	Tot	TFL/Yds	Sacks/Yds	PBU
D. Helton	13	50	84	134	5.0-15	1.5-9	1
D. Edwards	13	77	56	133	7.5-48	4.5-43	9
J. Cash	13	68	43	111	10.5-55	5.5-43	7
D. Singleton	13	41	29	70	0.5-1	0.0-0	7
B. Fields	13	41	29	70	2.5-11	0.0-0	2
C.J. France	11	27	32	59	1.5-7	0.5-3	0
J. DeWalt-Ondijo	13	19	26	45	7.5-43	4.5-39	0
B. Borders	13	33	6	39	0.5-1	0.0-0	6
C. Wray	13	12	27	39	2.0-13	1.5-12	0
C. Holmes	13	12	18	30	2.5-11	0.0-0	1
J. Bruce	13	11	13	24	5.0-12	2.0-9	3
K. Brown	13	9	15	24	2.0-11	1.0-10	0
D. Norman	13	12	11	23	3.0-32	3.0-32	2
A.J. Wolf	13	13	10	23	1.5-2	0.0-0	0
J. Jones	13	12	9	21	1.0-7	1.0-7	0
Z. Carmichael	13	8	12	20	0.0-0	0.0-0	0
D. Johnson	10	9	11	20	5.5-28	2.5-16	1

CAUSED FUMBLES

D. Edwards 5, J. Cash 4, J. DeWalt-Ondijo 2, J. Barnes 1, J. Bruce 1

FUMBLE RECOVERIES

B. Borders 1, J. Cash 1, J. DeWalt-Ondijo 1, B. Fields 1, C.J. France 1, D. Helton 1, J. Jones 1, M. Ramsay 1, D. Singleton 1, A.J. Wolf 1

2015

Overall Record: 8-5 ACC: 4-4 (t3rd/Coastal)

New Era Pinstripe Bowl

Head Coach: David Cutcliffe

Assistant Coaches: Scottie Montgomery (Assoc. HC/OC/OB), John Latina (Asst. HC/OL), Jim Knowles (DC/LB), Jim Collins (Asst. DC/OLB/DE), Zac Roper (ST/TE), Re'quan Boyette (RB), Derek Jones (CB), Matt Guerrieri (S), Jeff Faris (WR)

Starting Lineup: OFFENSE: OB Thomas Sirk, RB Shaquille Powell, TE David Reeves, WR Max McCaffrey, WR Anthony Nash, WR T.J. Rahming, LT Gabe Brandner, LG Lucas Patrick, C Matt Skura, RG Tanner Stone, RT Casey Blaser; DEFENSE: DE Ky. Brown, DT A.J. Wolf, DT Carlos Wray, DE Deion Williams, MLB Tinashe Bere, WLB Dwayne Norman, CB Breon Borders, CB Alonzo Saxton II, S Jeremy Cash, S Deondre Singleton, S DeVon Edwards; SPECIAL TEAMS: K Ross Martin, P Will Monday, LS Thomas Hennessy

Captains: Jeremy Cash & Matt Skura | Team MVP: Jeremy Cash

All-ACC: Casey Blaser^{HM}, Jeremy Cash¹, DeVon Edwards^{VRS & HM/S}, Ross Martin², Will Monday³, Dwayne Norman², Lucas Patrick^{HM}, Matt Skura¹

All-America: Jeremy Cash', DeVon Edwards*M, Ross Martin*M, Matt Skura² | Academic All-America: A.J. Wolf', DeVon Edwards², Ross Martin²

Freshman All-America: Tinashe Bere™, T.J. Rahming™

Miscellaneous Awards: ACC Defensive Player of the Year (Jeremy Cash), ACC Jim Tatum Award (Jeremy Cash), New Era Pinstripe Bowl co-MVPs (Thomas Sirk & Shaun Wilson)

S 3	Tulane	Α	W	37-7	25,470	Sirk 27-40, 289 yards & 2 TDs; Barnes 11-109 receiving & 1 TD; Tulane 25 net rushing yards; Total offense: Duke 530, Tulane 271
S 12	N.C. Central	Н	W	55-0	33,941	Sirk 15-22, 315 yards & 3 TDs; Wilson 89-yard TD reception; Duke 7 scoring drives of 60+ yards; Total offense: Duke 655, NCCU 186
S 19	Northwestern (-/23)	Н	L	10-19	24,127	NW RB Jackson 35-120 rushing; Sirk 24-39, 150 yards; Halftime: Duke, 7-3; NW RB Vault 98-yard KOR for TD to open 3rd quarter
S 26	Georgia Tech (-/20)	Н	W	34-20	20,101	Cash 12 tackles, 3.0 TFL, 1.0 sack & 2 CFs; D. Edwards 100-yard KOR for TD; Duke led 19-3 after 1st quarter; GT 6-24 on 3rd & 4th downs
03	Boston College	Н	W	9-7	20,009	Martin 3 FGs (36, 38 & 53); Duke 1st win without TD since 1978; Rahming 5-75 receiving; Norman 11 tackles; Total offense: Duke 228, BC 305
0 10	Army West Point	Α	W	44-3	39,712	Duncan 8-78 rushing & 2 TDs; Boehme 2 rushing TDs; Halftime: Duke, 27-0; Norman 11 tackles; Total offense: Duke 458, ARMY 168
0 24	Virginia Tech (23/-)	Α	W 401	45-43	63,257	40T: Sirk GW PAT rush after own 25-yard TD pass to Schneider; First 40T game in ACC history; Sirk 19-39, 270 yards & 3 TDs + 109 rushing yards
0 31	Miami (22/-)	Н	L	27-30	30,143	MIA CB GW Elder 91-yard KOR for TD (0:00; 4th) after Sirk 1-yard TD rush & PAT rush (:06; 4th); ACC officials suspended following review
N 7	North Carolina (-/21)	Α	L	31-66	60,000	UNC OB Williams 23-35, 494 yards & 4 TDs; Duncan 13-115 rushing & 1 TD; Sirk 2 rushing TDs; Duke 327 rushing yards; UNC 704 total yards
N 14	Pittsburgh	Н	L	13-31	30,241	PITT RB Ollison 26-111 rushing; PITT OB Peterman 3 TD passes; Sirk DNP (injury); Boehme 328 total yards (248 pass); Halftime: 10-10
N 21	Virginia	Α	L	34-42	35,178	UVA OB Johns 24-33, 344 yards & 2 TDs; D. Edwards 94-yard KOR for TD; Rahming 12-190 receiving & 1 TD; UVA led 42-20 after 3 quarters
N 28	Wake Forest	Α	W	27-21	26,435	Sirk 26-39, 275 yards & 2 TDs; McCaffrey 5-93 receiving & 2 TDs; Deaver recovers WF onside kick attempt (1:46; 4th); Borders 7 tackles & 1 INT
D 27	+Indiana	N¹	W 01	44-41	37,218	0T: Martin GW 36-yard FG & IND 38-yard FGA wide right; Co-MVPs: Sirk (318 total yards & 3 TDs) & Wilson (103 rush yards & 98-yard KOR for TD)

N¹ New York, N.Y.; + New Era Pinstripe Bowl

2nd

3rd

4th

OT.

Total

1st

Duke	97	86	87	116	24	410
Opponents	66	71	91	83	19	330
TEAM STATE	CTICC			Duka	0	4-
TEAM STATE	21102			Duke	Орр	onents
SCORING	C			410		330
Points Per				31.5		25.4
FIRST DOWNS				310		262
Rushing				120		118
Passing				156		125
Penalty	DDAGE			34		19
RUSHING YA				2,508		1,999
	ed rushing			2,687		2,407
Yards lost				179		408
Rushing At				524		553
Average Pe				4.8		3.6
Average Pe				192.9		153.8
TDs Rushir				25		17
PASSING YA				3,204		3,132
Comp-Att-l			294	-509-10	223	-403-11
Average Pe				6.3		7.8
Average Pe				10.9		14.0
Average Pe				246.5		240.9
TDs Passin				18		23
TOTAL OFFE				5,712		5,131
Total Play				1,033		956
Average P				5.5		5.4
Average P				439.4		394.7
KICK RETURN				38-995		48-942
PUNT RETURN				30-212		14-42
INT RETURNS				11-57		10-83
KICK RETURN				26.2		19.6
PUNT RETURN				7.1		3.0
INT RETURN A				5.2		8.3
FUMBLES-LOS	ST			15-11		23-9
PENALTIES-Ya	rds			71-615		86-695
Average Pe	er Game			47.3		53.5
PUNTS-Yards			6	5-2,826	8	1-3,365
Average Pe	er Punt			43.5		41.5
Net punt a	verage			38.8		37.7
KICKOFFS-Yar	ds		7	7-4,535	6	2-3,729
Average Pe	er Kick			58.9		60.1
Net kick a	/erage			39.2		34.8
TIME OF POSS	ESSION/Ga	me		28:41		31:19
3RD-DOWN Co	onversions			93/215		77/203
3rd-Down	Pct			43%		38%
4TH-DOWN Co	nversions			11/22		9/22
4th-Down	Pct			50%		41%
TIII DOWN	dc			17-147		18-91
SACKS BY-Yar	us			47		42
SACKS BY-Yar TOUCHDOWNS	SCORED			26-30		13-18
SACKS BY-Yar TOUCHDOWNS FIELD GOALS-	S SCORED ATTEMPTS			26-30 0-2		13-18 0-2
SACKS BY-Yar TOUCHDOWNS FIELD GOALS- ON-SIDE KICK	S SCORED ATTEMPTS S		(46-5	0-2	(34-40	0-2
SACKS BY-Yar TOUCHDOWNS FIELD GOALS-	ATTEMPTS S ORES					

RUSHING									
Player	G	Att	Gain	Loss	Net	Avg	TD	Lg	Avg/G
T. Sirk	12	163	879	76	803	4.9	8	73	66.9
S. Powell	13	125	557	15	542	4.3	3	30	41.7
J. Duncan	10	67	469	9	460	6.9	4	52	46.0
S. Wilson	11	84	432	8	424	5.0	3	85	38.5
P. Boehme	10	45	225	44	181	4.0	5	77	18.1
N. Pierre	11	15	76	0	76	5.1	0	12	6.9
Z. Boden	12	9	34	0	34	3.8	2	10	2.8
J. Ajeigbe	8	4	11	3	8	2.0	0	5	1.0
W. Monday	13	1	3	0	3	3.0	0	3	0.2
T.J. Rahming	12	1	1	0	1	1.0	0	1	0.1
TEAM	8	10	0	24	-24	-2.4	0	0	-3.0

PASSING								
Player	G	Effic	C-A-I	Pct	Yds	TD	Lg	Avg/G
T. Sirk	12	119.04	251-427-8	.588	2,625	16	89	218.8
P. Boehme	10	123.38	43-78-1	.551	579	2	52	57.9
A. Nash	11	0.00	0-1-0	.000	0	0	0	0.0
W. Monday	13	0.00	0-1-0	.000	0	0	0	0.0
S. Wilson	11	-200.00	0-1-1	.000	0	0	0	0.0
N. Pierre	11	0.00	0-1-0	.000	0	0	0	0.0

RECEIVING							
Player	G	No.	Yds	Avg	TD	Lg	Avg/G
M. McCaffrey	13	52	643	12.4	5	43	49.5
T.J. Rahming	12	43	571	13.3	2	59	47.6
S. Powell	13	35	212	6.1	2	24	16.3
J. Barnes	10	34	411	12.1	2	44	41.1
A. Nash	11	32	475	14.8	1	52	43.2
B. Deaver	12	21	183	8.7	2	18	15.2
S. Wilson	11	19	207	10.9	1	89	18.8
E. Schneider	13	15	123	8.2	3	25	9.5
D. Reeves	13	13	104	8.0	0	17	8.0
J. Duncan	10	11	89	8.1	0	18	8.9
R. Smith	13	6	85	14.2	0	32	6.5
T. Alls	4	6	56	9.3	0	15	14.0
C. Taylor	9	5	36	7.2	0	27	4.0
J. Ajeigbe	8	1	11	11.0	0	11	1.4
N. Pierre	11	1	-2	-2.0	0	0	-0.2

SCORING									
Player	TD	FG	Kick	Rush	Rcv	Pass	Dxp	Saf	Pts
R. Martin	0	26-30	42-42	0-0	0	0-0	0	0	120
T. Sirk	8	0-0	0-0	2-2	0	1-1	0	0	52
M. McCaffrey	5	0-0	0-0	0-0	1	0-0	0	0	32
S. Wilson	5	0-0	0-0	0-0	0	0-0	0	0	30
S. Powell	5	0-0	0-0	0-0	0	0-0	0	0	30
P. Boehme	5	0-0	0-0	0-0	0	0-0	0	0	30
J. Duncan	4	0-0	0-0	0-0	0	0-0	0	0	24
E. Schneider	3	0-0	0-0	0-0	0	0-0	0	0	18
D. Edwards	3	0-0	0-0	0-0	0	0-0	0	0	18
T.J. Rahming	2	0-0	0-0	0-0	0	0-0	0	0	12
Z. Boden	2	0-0	0-0	0-0	0	0-0	0	0	12
B. Deaver	2	0-0	0-0	0-0	0	0-0	0	0	12
J. Barnes	2	0-0	0-0	0-0	0	0-0	0	0	12
A. Nash	1	0-0	0-0	0-0	0	0-0	0	0	6
TEAM	0	0-0	0-0	0-0	0	0-0	0	1	2
W. Monday	0	0-0	0-0	0-2	0	0-0	0	0	0

PUNTING									
Player	No.	Yds	Avg	Lg	TB	FC	i20	50+	Blk
W. Monday	65	2,826	43.5	71	13	20	31	20	0

KICKOFF RETU	JRNS				
Player	No.	Yds	Avg	TD	Lg
D. Edwards	24	700	29.2	3	100
S. Wilson	4	164	41.0	1	98
E. Schneider	3	22	7.3	0	10
J. Barnes	2	51	25.5	0	26
J. Ajeigbe	1	26	26.0	0	26
J. Lloyd	1	16	16.0	0	16
Z. Boden	1	9	9.0	0	9
R. Smith	1	7	7.0	0	7
R Deaver	1	0	0.0	0	0

PUNT RETURNS										
Player	No.	Yds	Avg	TD	Lg					
R. Smith	29	207	7.1	0	69					
J. Barnes	1	5	5.0	0	5					

INTERCEPTION	IS				
Player	No.	Yds	Avg	TD	Lg
B. Borders	3	6	2.0	0	3
J. McDuffie	1	25	25.0	0	25
D. Edwards	1	24	24.0	0	24
D. Norman	1	2	2.0	0	2
Z. Carmichael	1	0	0.0	0	0
P. Carter	1	0	0.0	0	0
A. Jackson	1	0	0.0	0	0
C. McCarthy	1	0	0.0	0	0
A. Saxton II	1	0	0.0	0	0

FIELD GOA	LS								
Player	FGM-A	Pct	1-19	20-29	30-39	40-49	50÷	Lg	Blk
R. Martin	26-30	86.7	0-0	7-8	11-13	4-5	4-4	53	0

TOTAL OFFENSE LEADERS										
Player	G	Plays	Rush	Pass	Total	Avg/G				
T. Sirk	12	590	803	2,625	3,428	285.7				
P. Boehme	10	123	181	579	760	76.0				
S. Powell	13	125	542	0	542	41.7				

ALL PURPOSE YARDAGE LEADERS											
Player	G	Rush	Rec	PR	KOR	IR	Total	Avg/G			
T. Sirk	12	803	0	0	0	0	803	66.9			
S. Wilson	11	424	207	0	164	0	795	72.3			
S. Powell	13	542	212	0	0	0	754	58.0			

Plaver	G	UA	Α	Tot	TFL/Yds	Sacks/Yds	PBU
D. Norman	13	63	51	114	8.5-30	1.0-10	4
D. Edwards	13	50	51	101	2.0-4	1.0-2	6
J. Cash	12	57	44	101	18.0-80	2.5-26	4
D. Singleton	13	44	35	79	6.0-21	0.0-0	4
T. Bere	11	25	33	58	4.5-19	1.5-12	0
B. Borders	13	39	17	56	4.0-20	1.0-2	9
A.J. Wolf	13	21	33	54	4.0-11	0.5-4	0
C. Wray	13	19	28	47	4.5-30	2.0-18	2
Ky. Brown	11	13	25	38	2.0-7	0.0-0	1
D. Williams	13	16	22	38	3.5-26	1.0-13	0
A. Saxton II	13	24	14	38	2.0-9	0.0-0	2

CAUSED FUMBLES J. Cash 3, D. Norman 2, D. Singleton 2, J. Barnes 1, T. Bere 1, B. Boyce 1, Z. Carmichael 1, B. Humphreys 1, S. Powell 1, A. Saxton II 1

FUMBLE RECOVERIES

D. Singleton 2, J. Barnes 1, J. Cash 1, B. Grier 1, B. Humphreys 1, Q. Mann 1, D. Reeves 1. D. Williams 1

Overall Record: 4-8 ACC: 1-7 (t6th/Coastal)

Head Coach: David Cutcliffe

Assistant Coaches: Zac Roper (Assoc. Hc/Oc/OB), Jim Bridge (Asst. Hc/ST/TE), Jim Knowles (DC/LB), Ben Albert (Assoc. DC/DL), Re'quan Boyette (RB), Derek Jones (CB), Matt Guerrieri (S), Jeff Faris (WR), Marcus Johnson

Starting Lineup: OFFENSE: QB Daniel Jones, RB Shaun Wilson, TE Erich Schneider, WR T.J. Rahming, WR Anthony Nash, WR Johnathan Lloyd, LT Gabe Brandner, LG Zach Harmon, C Austin Davis, RG Tanner Stone, RT Casey Blaser; DEFENSE: DE Marquies Price, DT A.J. Wolf, DT Mike Ramsay, DE Dominic McDonald, MLB Ben Humphreys, WLB Joe Giles-Harris, CB Breon Borders, CB Bryon Fields, S Corbin McCarthy, S Deondre Singleton, S Alonzo Saxton II; SPECIAL TEAMS: K AJ Reed, P Austin Parker (7) or Danny Stirt (5), LS Thomas Hennessy

Captains: Jela Duncan, DeVon Edwards, Thomas Sirk & A.J. Wolf | Team MVP: Daniel Jones

All-ACC: Breon Borders³, Joe Giles-Harris™, Ben Humphreys³

All-America: - | Academic All-America: A.J. Wolf1 Freshman All-America: Joe Giles-Harris¹, Daniel Jones^{HM} Miscellaneous Awards: NFF Scholar-Athlete (DeVon Edwards)

S 3	N.C. Central	Н	W	49-6	35,049	Jones 10-15, 189 yards & 2 TDs + 1 rush TD; Duncan 15-115 rushing & 2 TDs; Wolf 3.0 OB sacks; Total offense: Duke 535, NCCU 112
S 10	Wake Forest	Н	L	14-24	21,077	WF RB Carney 17-108 rushing & 3 TDs; Jones 31-48, 332 yards; Nash 8-112 receiving; Giles-Harris 15 tackles, 1 INT & 1 FR; Halftime: 7-7
S 17	Northwestern	Α	L	13-24	34,464	NW QB Thorson 18-39, 320 yards & 3 TDs; Jones 27-48, 279 yards; McCarthy 3.0 TFL; Halftime: 7-7; Duke 3-12 on 3rd down in 2nd half
S 24	Notre Dame	Α	W	38-35	80,795	Reed GW 19-yard FG (1:24; 4th); ND TO downs at own 40 (:40; 4th); Jones 24-32, 290 yards & 3 TDs; Wilson 96-yard KOR for TD trailing, 14-0
0 1	Virginia	Н	L	20-34	25,201	UVA QB Benkert 23-41, 336 yards & 3 TDs; Jones 33-54, 324 yards & 1 TD; Nash 8-82 receiving; TOs: Duke 6, UVA 1; UVA 11-21 on 3rd down
0 8	Army West Point	Н	W	13-6	20,613	Total offense: Duke 189, ARMY 214; TOs: Duke 1, ARMY 3; Jones & Boehme 1 TD pass each; Heavy rain & wind (Hurricane Matthew)
0 14	Louisville (-/7)	Α	L	14-24	55,121	LOU QB Jackson 325 total yards & 2 TDs (1 rush); Jones 14-21, 129 yards & 2 TDs; Duke TOP 37:12; LOU entered game w/ 58.0 ppg average
0 29	Georgia Tech	Α	L	35-38	43,886	GT RB Lynch GW 21-yard TD pass from QB Thomas (5:38; 4th); Duke punt on final drive (1:45; 4th); Helm 6-72 receiving & 2 TDs
N 5	Virginia Tech (-/23)	Н	L	21-24	38,217	VT OB Evans 275 total yards & 1 rushing TD; Jones 18-99 rushing & 2 TDs; Humphreys 16 tackles; Duke punt final drive from VT 47 (4:06; 4th)
N 10	North Carolina (-/15)	Н	W	28-27	39,212	Jones 22-34, 240 yards & 1 TD + 16-94 rushing & 2 TDs; Koppenhaver 2-yard TD pass from Jones + Reed PAT for 28-24 lead (2:10; 3rd)
N 19	Pittsburgh	Α	L	14-56	35,425	PITT RB Conner 14-101 rushing & 2 TDs; Rahming 10-116 receiving; Rushing yards: Duke 25, PITT 224; PITT defense 5.0 sacks
N 26	Miami	Α	L	21-40	57,396	MIA QB Kaaya 22-35, 396 yards & 4 TDs; Jones 34-50, 316 yards & 3 TDs; Halftime: MIA, 16-14; MIA 24 unanswered points after intermission

1	lst	2nd	3rd	4th	OT.	Total
Duke	84	100	45	51	0	280
Opponents	93	92	88	65	0	338
TEAM STATISTI	CS			Duke	Opp	onents
SCORING				280		338
Points Per Ga	me			23.3		28.2
FIRST DOWNS	inc			258		216
Rushing				95		103
Passing				143		102
Penalty				20		1
RUSHING YARD	AGE			1,843		2,099
Yards gained				2,137		2,453
Yards lost rus				294		354
Rushing Atter				474		469
Average Per F				3.9		4.5
Average Per (153.6		174.9
TDs Rushing	aille			19		19
PASSING YARD	ACE			2,877		2,877
Comp-Att-Int	AUL			-443-9	177	
	2000		211		1//	322-10
Average Per F				6.5		8.9
Average Per (10.4		16.3
Average Per (ame			239.8		239.8
TDs Passing	_			18		2
TOTAL OFFENS	Ŀ			4,720		4,976
Total Plays	D 1			917		791
Average Per				5.1		6.3
Average Per				393.3		414.7
KICK RETURNS:				10-982		42-784
PUNT RETURNS:		,		21-175		16-150
INT RETURNS: #				10-50		9-38
KICK RETURN AV				24.5		18.7
PUNT RETURN A				8.3		9.4
INT RETURN AVE	RAGE			5.0		4.2
FUMBLES-LOST				18-14		15-9
PENALTIES-Yards			6	52-485		72-585
Average Per (Same			40.4		48.8
PUNTS-Yards						
			68	3-2640	6	
Average Per F			68	38.8	6	42.2
Average Per F Net punt aver				38.8 35.4		42.2 37.5
Average Per F Net punt aver KICKOFFS-Yards	age			38.8 35.4 0-3000		42.2 37.5 8-4305
Average Per F Net punt aver	age			38.8 35.4 0-3000 60.0		42.2 37.5 8-4305 63.3
Average Per F Net punt aver KICKOFFS-Yards Average Per F Net kick aver	age (ick age			38.8 35.4 0-3000		42.2 37.5 8-4305 63.3
Average Per F Net punt aver KICKOFFS-Yards Average Per F Net kick aver TIME OF POSSES	age (ick age SION/Ga		50	38.8 35.4 0-3000 60.0 41.3 31:25		42.2 37.5 8-4305 63.3 38.6 28:35
Average Per F Net punt aver KICKOFFS-Yards Average Per F Net kick aver	age (ick age SION/Ga		50	38.8 35.4 0-3000 60.0 41.3		42.2 37.5 8-4305 63.3 38.6 28:35
Average Per F Net punt aver KICKOFFS-Yards Average Per F Net kick aver TIME OF POSSES	age Kick age SION/Ga ersions		50	38.8 35.4 0-3000 60.0 41.3 31:25 80/186 43%		42.2 37.5 8-4305 63.3 38.6 28:35 69/174 40%
Average Per F Net punt aver KICKOFFS-Yards Average Per F Net kick aver. TIME OF POSSES 3RD-DOWN Conv	age (ick age SION/Ga ersions		50	38.8 35.4 0-3000 60.0 41.3 31:25 80/186		42.2 37.5 8-4305 63.3 38.6 28:35 69/174 40%
Average Per F Net punt aver KICKOFFS-Yards Average Per F Net kick aver TIME OF POSSES 3RD-DOWN Conv 3rd-Down Pct	age Kick age SION/Ga ersions		50	38.8 35.4 0-3000 60.0 41.3 31:25 80/186 43%		7-2828 42.2 37.5 8-4305 63.3 38.6 28:35 69/174 40% 3/12 25%
Average Per F Net punt aver KICKOFFS-Yards Average Per F Net kick aver TIME OF POSSES 3RD-DOWN Conv 3rd-Down Pct 4TH-DOWN Conv	age Kick age SION/Ga ersions		50	38.8 35.4 0-3000 60.0 41.3 31:25 80/186 43% 9/24		42.2 37.5 8-4305 63.3 38.6 28:35 69/174 40% 3/12
Average Per F Net punt aver KICKOFFS-Yards Average Per F Net kick aver IIME OF POSSES 3RD-DOWN Conv 3rd-Down Pct 4TH-DOWN Conv 4th-Down Pct	age (ick age SION/Ga ersions ersions		50	38.8 35.4 0-3000 60.0 41.3 31:25 80/186 43% 9/24 38%		42.2 37.5 8-4305 63.3 38.6 28:35 69/174 40% 3/12 25% 31-162
Average Per F Net punt aver KICKOFFS-Yards Average Per F Net kick aver. TIME OF POSSES 3RD-DOWN Conv 3rd-Down Pott 4th-Down Pott 4th-Down Pct SACKS BY-Yards	age (ick age SION/Ga ersions ersions		50	38.8 35.4 0-3000 60.0 41.3 31:25 80/186 43% 9/24 38% 29-163		42.2 37.5 8-4305 63.3 38.6 28:35 69/174 40% 3/12 25% 31-162
Average Per F Net punt aver KICKOFFS-Yards Average Per F Net kick aver. TIME OF POSSES 3RD-DOWN Conv 3rd-Down Pct 4TH-DOWN Conv 4th-Down Pct SACKS BY-Yards TOUCHDOWNS SX	age (ick age SION/Ga ersions ersions		50	38.8 35.4 9-3000 60.0 41.3 31:25 80/186 43% 9/24 38% 29-163 39		42.2 37.5 8-4305 63.3 38.6 28:35 69/17 ⁴ 40% 3/12 25% 31-162 43
Average Per F Net punt aver KICKOFFS-Yards Average Per F Net kick aver- TIME OF POSSES 3RD-DOWN Conv 3rd-Down Pct 4TH-DOWN Conv 4th-Down Pct ASACKS BY-Yards TOUCHDOWNS S(FIELD GOALS-AT)	age (ick age SION/Ga ersions ersions		50	38.8 35.4 0-3000 60.0 41.3 31:25 80/186 43% 9/24 38% 29-163 39 3-10	6	42.2 37.5 8-4305 63.3 38.6 28:35 69/174 40% 3/12 25%
Average Per F Net punt aver KICKOFFS-Yards Average Per F Net kick aver TIME OF POSSES 3RD-DOWN Conv 3rd-Down Pct 4TH-DOWN Conv 4th-Down Pct SACKS BY-Yards TOUCHDOWNS SG FIELD GOALS-ATI ON-SIDE KICKS	age (ick age SION/Ga ersions ersions CORED TEMPTS		(33-41	38.8 35.4 0-3000 60.0 41.3 31:25 80/186 43% 9/24 38% 29-163 39 3-10	(30-3	42.2 37.5 8-4305 63.3 38.6 28:35 69/174 40% 3/12 25% 31-162 43 13-17 0-0

RUSHING									
Player	G	Att	Gain	Loss	Net	Avg	TD	Lg	Avg/G
S. Wilson	12	151	642	19	623	4.1	4	57	51.9
D. Jones	12	141	683	197	486	3.4	7	29	40.5
J. Duncan	7	88	458	8	450	5.1	6	50	64.3
J. Ajeigbe	12	42	167	6	161	3.8	1	28	13.4
P. Boehme	5	12	81	17	64	5.3	1	34	12.8
Z. Boden	11	12	42	5	37	3.1	0	7	3.4
N. Pierre	5	7	22	0	22	3.1	0	8	4.4
Q. Mann	12	7	22	9	13	1.9	0	9	1.1
Q. Harris	1	3	10	1	9	3.0	0	6	9.0
G. Carter	1	1	4	0	4	4.0	0	4	4.0
J. Lloyd	12	1	3	0	3	3.0	0	3	0.2
T.J. Rahming	12	1	0	1	-1	-1.0	0	0	-0.1
A. Parker	7	2	3	15	-12	-6.0	0	0	-1.7
TEAM	4	6	0	16	-16	-2.7	0	0	-4.0
PASSING									
Player	G	Effic		C-A-I			is TD	Lg	
D. Jones	12	126.28	3 27	0-430-9	62.	8 2,83	36 16	64	236.3
P. Boehme	5	189.38	3	7-9-0	77.	8 -	41 2	18	8.2

0-3-0 0.0

0-1-0 0.0 0 0

0 0 0

0.0

RECEIVING							
Player	G	No.	Yds	Avg	TD	Lg	Avg/G
T.J. Rahming	12	70	742	10.6	1	51	61.8
J. Lloyd	12	34	301	8.9	3	55	25.1
E. Schneider	12	30	269	9.0	3	26	22.4
A. Nash	7	29	398	13.7	2	64	56.9
C. Taylor	12	29	315	10.9	1	59	26.2
D. Helm	12	21	235	11.2	2	25	19.6
D. Koppenhaver	12	17	157	9.2	2	31	13.1
Q. Chambers	11	15	187	12.5	2	43	17.0
A. Young	11	11	124	11.3	2	30	11.3
S. Wilson	12	8	76	9.5	0	39	6.3
J. Ajeigbe	12	6	42	7.0	0	33	3.5
J. Duncan	7	5	33	6.6	0	9	4.7
D. Jones	12	1	0	0.0	0	0	0.0
Q. Mann	12	1	-2	-2.0	0	0	-0.2

0.00

0.00

Q. Harris

A. Parker

SCORING									
Player	TD	FG	Kick	Rush	Rcv	Pass	Dxp	Saf	Pts
AJ Reed	0	3-10	37-38	0-0	0	0-0	0	0	46
D. Jones	7	0-0	0-0	0-0	0	0-0	0	0	42
J. Duncan	6	0-0	0-0	0-0	0	0-0	0	0	36
S. Wilson	5	0-0	0-0	0-0	0	0-0	0	0	30
J. Lloyd	3	0-0	0-0	0-0	0	0-0	0	0	18
E. Schneider	3	0-0	0-0	0-0	0	0-0	0	0	18
Q. Chambers	2	0-0	0-0	0-0	0	0-0	0	0	12
A. Young	2	0-0	0-0	0-0	0	0-0	0	0	12
D. Koppenhaver	2	0-0	0-0	0-0	0	0-0	0	0	12
A. Nash	2	0-0	0-0	0-0	0	0-0	0	0	12
D. Helm	2	0-0	0-0	0-0	0	0-0	0	0	12
T.J. Rahming	1	0-0	0-0	0-0	0	0-0	0	0	6
P. Boehme	1	0-0	0-0	0-0	0	0-0	0	0	6
B. Fields	1	0-0	0-0	0-0	0	0-0	0	0	6
C. Taylor	1	0-0	0-0	0-0	0	0-0	0	0	6
J. Ajeigbe	1	0-0	0-0	0-0	0	0-0	0	0	6
D. Stirt	0	0-0	0-0	0-1	0	0-0	0	0	0

PUNTING									
Player	No.	Yds	Avg	Lg	TB	FC	i20	50+	Blk
A. Parker	38	1,556	40.9	68	2	14	13	10	1
D. Stirt	25	913	36.5	50	2	12	6	1	0
D. Jones	2	71	35.5	43	0	0	1	0	0
P. Boehme	2	100	50.0	52	0	0	2	1	0
TEAM	1	0	0.0	0	0	0	0	0	0
KICKOFF RETU									
Player	No.		Yds		lvg		TD		Lg
S. Wilson	37		924	2	5.0		1_		96
D. Edwards	2		41	2	0.5		0		21
J. Ajeigbe	1		17	1	7.0		0		17
PUNT RETURN	IS								
Player	No.		Yds		Avg		TD		Lg
R. Smith	20		178		8.9		0		36
S. Wilson	1		-3	-	3.0		0		0
INTERCEPTION	NS								
Player	No.		Yds		\vg		TD		Lg
D. Singleton	3		0		0.0		0		0

Player	No.	Yds	Avg	TD	Lg
D. Singleton	3	0	0.0	0	0
B. Fields	2	36	18.0	1	36
B. Borders	2	0	0.0	0	0
B. Humphreys	1	11	11.0	0	11
A. Saxton II	1	0	0.0	0	0
J. Giles-Harris	1	3	3.0	0	3

FIELD GOA	LS								
Player	FGM-A	Pct	1-19	20-29	30-394	10-49	50+	Lg	Blk
AJ Reed	3-10	30.0	1-1	1-1	1-6	0-2	0-0	38	1

TOTAL OFFENSE LEADERS											
Player	G	Plays	Rush	Pass	Total	Avg/G					
D. Jones	12	571	486	2,836	3,322	276.8					
S. Wilson	12	151	623	0	623	51.9					
J. Duncan	7	88	450	0	450	64.3					

ALL PURPOSE	YARDA	GE LEAD	ERS					
Player	G	Rush	Rec	PR	KOR	IR	Total	Avg/G
S. Wilson	12	623	76	-3	924	0	1,620	135.0
T.J. Rahming	12	-1	742	0	0	0	741	61.8
D. Jones	12	486	0	0	0	0	486	40.5

TACKLE LEADERS Player	G	UA	Α	Tot	TFL/Yds	Sacks/Yds	PBU
J. Giles-Harris	12	55	52	107	9.5-29	4.0-12	2
B. Humphreys	12	51	55	106	11.0-49	4.5-33	1
De. Singleton	12	39	21	60	3.0-8	0.0-0	2
C. McCarthy	12	28	31	59	12.0-56	3.5-26	2
A. Saxton II	12	32	21	53	3.0-9	1.0-4	3
A.J. Wolf	12	26	21	47	8.5-37	5.5-30	0
M. Ramsay	12	10	20	30	2.5-6	0.5-1	0
B. Fields	12	24	6	30	0.5-2	0.0-0	6
D. Edwards	4	18	11	29	3.0-17	3.0-17	1
B. Borders	9	20	7	27	2.5-9	0.0-0	11
J. Hayes	10	14	10	24	1.5-8	0.5-6	0
D. McDonald	10	11	13	24	3.5-19	1.5-5	0

CAUSED FUMBLES

B. Fields 2, De. Singleton 2, B. Borders 1, D. Edwards 1, C. McCarthy 1, A. Saxton II 1, A.J. Wolf 1

FUMBLE RECOVERIES

B. Humphreys 2, A. Saxton II 2, T. Bere 1, B. Borders 1, B. Feamster 1, J. Giles-Harris 1, De. Singleton 1

Overall Record: 7-6 ACC: 3-5 (t4th/Coastal)

Quick Lane Bowl

Head Coach: David Cutcliffe

Assistant Coaches: Zac Roper (Assoc. Hc/Oc/OB), Jim Bridge (Asst. Hc/ST/TE), Jim Knowles (DC/LB), Ben Albert (Assoc. DC/DL), Re'quan Boyette (RB), Derek Jones (CB), Matt Guerrieri (S), Jeff Faris (WR), Marcus Johnson

Starting Lineup: OFFENSE: OB Daniel Jones, RB Shaun Wilson, TE Daniel Helm, WR T.J. Rahming, WR Chris Taylor, WR Johnathan Lloyd, LT Gabe Brandner, LG Zach Harmon, C Austin Davis, RG Julian Santos, RT Evan Lisle; **DEFENSE:** DE Victor Dimukeje, DT Edgar Cerenord, DT Mike Ramsay, DE Tre Hornbuckle, MLB Ben Humphreys, WLB Joe Giles-Harris, CB Mark Gilbert, CB Bryon Fields, S Jeremy McDuffie, S Jordan Hayes, S Alonzo Saxton II; SPECIAL TEAMS: K Austin Parker, P Austin Parker, LS Ben Wyatt

Captains: Austin Davis, Bryon Fields Jr., Daniel Jones & Mike Ramsay | Team MVP: Joe Giles-Harris

All-ACC: Mark Gilbert¹, Joe Giles-Harris¹, Austin Davis³, Jeremy McDuffie³, Mike Ramsay³, T.J. Rahming^{HM}, Shaun Wilson^{HM}

All-America: Mark Gilbert⁴, Joe Giles-Harris² | Academic All-America: –

Freshman All-America: Victor Dimukeje¹

Miscellaneous Awards: Quick Lane Bowl MVP (Daniel Jones)

2nd 3rd

4th

S 2	N.C. Central	ш	W	60-7	20 477	Jones 19-25, 213 yards & 2 TDs + 1 rush TD; Fields Jr. 28-yard INT return for TD; Duke: most points since 1949; Total offense: Duke 524, NCCU 154
3 2	N.C. Cellulai	П	YY	00-1	30,477	
S 9	Northwestern	Н	W	41-17	20,241	Jones 29-45, 305 yards & 1 TD + 16-108 rushing & 2 TDs for 2nd 300-100 game in school history; Total offense: Duke 538, NW 191
S 16	Baylor	Н	W	34-20	26,714	Wilson 18-176 rushing & 2 TDs (50 & 65); Brown 18-86 rushing; Giles-Harris 12 tackles; Humphreys 22-yard INT return for TD; Duke 38:57 TOP
S 23	North Carolina	Α	W	27-17	59,000	Wilson GW 1-yard TD rush (6:09; 4th); Fields Jr. 61-yard INT return for TD (4:01; 4th); Humphreys 2.0 TFL; McDuffie 10 tackles
S 29	Miami (-/14)	Н	L	6-31	36,314	MIA OB Rosier 15-26, 270 yards & 2 TDs; Wilson 9-63 rushing; Lloyd 9-82 receiving; 3rd downs: Duke 5-19, MIA 4-12; Halftime: MIA, 17-6
0 7	Virginia	Α	L	21-28	38,638	UVA OB Benkert 24-43, 182 yards & 3 TDs; Giles-Harris 15 tackles & 3.5 TFL; Jones 14-42, 124 yards & 1 TD; McDuffie INT; Halftime: 14-14
0 14	Florida State	Н	L	10-17	31,073	FSU RB Akers GW 42-yard TD rush (8:23; 4th); FSU QB Blackman 18-21, 197 yards & 1 TD; Jones 22-35, 204 yards; FSU TOP 36:44
0 21	Pittsburgh	Н	L	17-24	22,621	PITT RB Hall GW 4-yard TD rush (10:48; 4th); Hall 24-254 rushing & 3 TDs (79, 92 & 4); PITT TOP 39:27; Humphreys 11 tackles
0 28	Virginia Tech (-/13)	Α	L	3-24	60,914	VT RB McClease 15-75 rushing & 1 TD; Jones 10-24, 82 yards + 17-65 rushing; Total offense: Duke 183, VT 387; Weather: cold & rainy
N 11	Army West Point	Α	L	16-21	38,851	ARMY OB Bradshaw 20-96 rushing & 1 TD; ARMY blocked punt for TD (14:40; 2nd); Total offense: Duke 253, ARMY 268; Quansah 13 tackles
N 18	Georgia Tech	Н	W	43-20	20,141	Brown 14-116 rushing & 1 TD; Jones 18-26, 181 yards & 1 TD + 16-91 rushing; Halftime: 20-20; Dimukje INT; GT QB Marshall 20-140 rushing
N 25	Wake Forest	Α	W	31-23	27,016	Jones GW 1-yard TD rush (13:53; 4th); Jones 25-44, 346 yards & 2 TDs; Rashming 8-90 rec.; Gilbert 2 INTs; Total offense: Duke 443, WF 336
D 26	+Northern Illinois	N^1	W	36-14	20,211	MVP Jones 27-40, 252 yards & 2 TDs + 16-86 rushing & 1 TD; Wilson 2 TDs; Total offense: Duke 465, NIU 299; Duke TOP 38:21
ALL D. I	"L M" L . O . L L	D 1				

N¹ Detroit, Mich.; + Quick Lane Bowl 1st

	121 7	.iiu	JIU	4111	<u> </u>	IVLai
Duke	75	112	74	84	0	345
Opponents	79	89	50	45	0	263
TEAM STATI	STICS			Duke	Орр	onents
SCORING				345		263
Points Per	Game			26.5		20.2
FIRST DOWNS				299		212
Rushing				141		103
Passing				136		87
Penalty				22		22
RUSHING YA	RDAGE			2,228		1,992
Yards gain	ed rushing			2,587		2,339
Yards lost	rushing			359		347
Rushing At	ttempts			547		498
Average Po	er Rush			4.1		4.0
Average Po	er Game			171.4		153.2
TDs Rushir	-			22		16
PASSING YA				2,774		2,332
Comp-Att-			266-	469-12	167-	-330-15
Average Po				5.9		7.
Average Po				10.4		14.0
Average Po				213.4		179.4
TDs Passin				16		16
TOTAL OFFE				5,002		4,324
Total Play				1,016		828
Average P				4.9		5.2
Average P				384.8 30-698	F-	332.6
KICK RETURN PUNT RETURI				19-107	3/	2-1,008 26-186
INT RETURNS				15-224		12-99
KICK RETURN				23.3		19.4
PUNT RETURI				5.6		7.2
INT RETURN A				14.9		8.2
FUMBLES-LOS				18-7		10-4
PENALTIES-Ya				62-541		74-695
Average Po				41.6		53.5
PUNTS-Yards			6	8-2,791	73	3-3,282
Average Po	er Punt			41.0		45.0
Net punt a				35.4		42.9
KICKOFFS-Yar			73	3-4,518	56	5-3,433
Average Po	er Kick			61.9		61.3
Net kick a	verage			41.6		38.6
TIME OF POSS	SESSION/Gar	ne		31:23		28:37
3RD-DOWN Co	onversions			82/209		57/178
3rd-Down	Pct			39%		32%
4TH-DOWN Co				17/27		6/27
4th-Down				63%		22%
				29-184		29-203
SACKS BY-Yar				42		34
TOUCHDOWNS				18-22		9-13
TOUCHDOWNS	-ATTEMPTS					
TOUCHDOWNS FIELD GOALS ON-SIDE KICK	-ATTEMPTS (S			0-0		
TOUCHDOWNS FIELD GOALS- ON-SIDE KICK RED-ZONE SC	-ATTEMPTS (S ORES			3) 83%		0-1 5) 84%
TOUCHDOWNS FIELD GOALS ON-SIDE KICK	-ATTEMPTS IS ORES UCHDOWNS		(26-53		(15-25	

RUSHING									
Player	G	Att	Gain	Loss	Net	Avg	TD	Lg	Avg/G
S. Wilson	13	162	855	37	818	5.0	6	65	62.9
B. Brown	13	130	719	18	701	5.4	7	39	53.9
D. Jones	13	161	767	249	518	3.2	7	33	39.8
D. Jackson	12	32	101	4	97	3.0	0	9	8.1
Q. Harris	10	29	81	10	71	2.4	2	12	7.1
N. Pierre	10	11	29	3	26	2.4	0	10	2.6
P. Boehme	12	2	21	6	15	7.5	0	21	1.2
E. Deveaux	1	2	4	0	4	2.0	0	2	4.0
J. Lloyd	13	1	3	0	3	3.0	0	3	0.2
T.J. Rahming	13	4	7	4	3	0.8	0	3	0.2
TEAM	11	13	0	28	-28	-2.2	0	0	-2.5
PASSING									
Player	G	Effic		C-A-I				Lg	Avg/G
D. Jones	13	111 97	7 25	7-453-11	56	7 26	91 14	58	207.0

PASSING								
Player	G	Effic	C-A-I	Pct	Yds	TD	Lg	Avg/G
D. Jones	13	111.97	257-453-11	56.7	2,691	14	58	207.0
Q. Harris	10	164.32	7-10-0	70.0	73	1	17	7.3
S. Wilson	13	131.80	1-2-1	50.0	4	1	4	0.3
P. Boehme	12	75.20	1-2-0	50.0	6	0	6	0.5
T.J. Rahming	13	0.00	0-1-0	0.0	0	0	0	0.0
TEAM	11	0.00	0-1-0	0.0	0	0	0	0.0

RECEIVING							
Player	G	No.	Yds	Avg	TD	Lg	Avg/G
T.J. Rahming	13	65	795	12.2	2	57	61.2
J. Lloyd	13	39	367	9.4	1	41	28.2
S. Wilson	13	36	263	7.3	4	58	20.2
C. Taylor	13	25	332	13.3	1	52	25.5
D. Helm	13	22	261	11.9	2	33	20.1
D. Koppenhaver	13	17	154	9.1	3	28	11.8
A. Young	13	16	219	13.7	1	54	16.8
B. Brown	13	14	161	11.5	0	40	12.4
Q. Chambers	12	9	87	9.7	0	23	7.2
S. Bracey	11	8	73	9.1	0	15	6.6
N. Gray	12	5	37	7.4	2	17	3.1
K. Fuller	12	5	17	3.4	0	7	1.4
D. Jackson	12	4	4	1.0	0	6	0.3
T. Lee	8	1	4	4.0	0	4	0.5

Player	TD	FG	Kick	Rush	Rcv	Pass	Dxp	Saf	Pts
A. Parker	0	17-21	33-35	0-0	0	0-0	0	0	84
S. Wilson	10	0-0	0-0	0-1	0	0-0	0	0	60
B. Brown	7	0-0	0-0	0-0	0	0-0	0	0	42
D. Jones	7	0-0	0-0	0-1	0	0-1	0	0	42
D. Koppenhaver	3	0-0	0-0	0-0	0	0-0	0	0	18
B. Fields Jr.	2	0-0	0-0	0-0	0	0-0	0	0	12
N. Gray	2	0-0	0-0	0-0	0	0-0	0	0	12
D. Helm	2	0-0	0-0	0-0	0	0-0	0	0	12
T.J. Rahming	2	0-0	0-0	0-0	0	0-0	0	0	12
Q. Harris	2	0-0	0-0	0-0	0	0-0	0	0	12
W. Holmquist	0	1-1	4-5	0-0	0	0-0	0	0	7
J. Lloyd	1	0-0	0-0	0-0	0	0-0	0	0	6
C. Taylor	1	0-0	0-0	0-0	0	0-0	0	0	6
A. Young	1	0-0	0-0	0-0	0	0-0	0	0	6
B. Humphreys	- 1	0-0	0-0	0-0	0	0-0	0	0	6
J. McDuffie	1	0-0	0-0	0-0	0	0-0	0	0	6
TEAM	0	0-0	0-0	0-0	0	0-0	0	1	2
V. Dimukeje	0	0-0	0-0	0-0	0	0-0	0	0	0

Player	No.	Yds	Avg	Lg	TB	FC	i20	50÷	BII
A. Parker	61	2,565	42.0	59	9	16	10	10	
W. Holmquist	5	177	35.4	48	0	1	2	0	(
TEAM	1	4	4.0	4	0	0	0	0	
D. Jones	1	45	45.0	45	1	0	0	0	-
KICKOFF RETI	URNS								
Player	No.		Yds		Avg		TD		L
S. Wilson	26		609		23.4		0		7
D. Jackson	2		39		19.5		0		2
M. Birmingham	1		12		12.0		0		1
B. Brown	1		38		38.0		0		3
DUNT DETUDA									
PUNT RETURN									
Player	No.		Yds		Avg		TD		L
T.J. Rahming	13		91		7.0		0		3
S. Wilson	5		7		1.4		0		
M. Hudzick	1		9		9.0		0		
INTERCEPTION	NS								
Player	No.		Yds		Avg		TD		L
M. Gilbert	6		7		1.2		0		
J. McDuffie	3		78		26.0		1		4
			81		27.0		2		6
B. Fields Jr.	3								2
B. Fields Jr. B. Humphreys	1		22		22.0		1		
			22 26		22.0 26.0		0		_
B. Humphreys	1								2
B. Humphreys V. Dimukeje J. Giles-Harris	1		26		26.0		0		2
B. Humphreys V. Dimukeje J. Giles-Harris	1	Pct	26 10		26.0	10-49	0	+ La	1
B. Humphreys V. Dimukeje J. Giles-Harris	1 1	Pct 81.0	26 10		26.0 10.0	10-49	0 0		1

Plaver	G	Plavs	Rush	Pass	Total	Ava/G
D. Jones	13	614	518	2691	3209	246.8
S. Wilson	13	164	818	4	822	63.2
B. Brown	13	130	701	0	701	53.9

ALL PURPOSE	YARDA	GE LEAD	ERS					
Player	G	Rush	Rec	PR	KOR	IR	Total	Avg/G
S. Wilson	13	818	263	7	609	0	1697	130.5
B. Brown	13	701	161	0	38	0	900	69.2
T.J. Rahming	13	3	795	91	0	0	889	68.4

TACKLE LEADERS							
Player	G	UA	Α	Tot	TFL/Yds	Sacks/Yds	PBU
J. Giles-Harris	13	54	71	125	16.0-45	4.5-19	4
A. Saxton II	13	48	43	91	5.5-22	1.0-10	2
B. Humphreys	11	33	37	70	9.0-30	2.5-15	3
J. McDuffie	11	34	24	58	0.5-1	0.0-0	9
K. Quansah	13	30	22	52	4.0-9	1.0-5	0
J. Hayes	13	26	24	50	3.0-7	1.0-4	7
T. Hornbuckle	13	19	31	50	9.5-38	1.0-10	0

CAUSED FUMBLES

K. Quansah 2, M. Carter II 1, T. Hornbuckle 1, J. Giles-Harris 1, T. McSwain 1, A. Saxton II 1

V. Dimukeje 1, D. Jordan 1, K. Quansah 1, A. Saxton II 1

Overall Record: 8-5 ACC: 3-5 (6th/Coastal)

Walk-On's Independence Bowl

Head Coach: David Cutcliffe

Assistant Coaches: Zac Roper (Deputy HC/OC/OB), Derek Jones (Assoc. HC/DB), Ben Albert (Co-DC/DL), Matt Guerrieri (Co-DC/Recruiting Coordinator [D]/DS), Jim Bridge (OL), Jeff Faris (Recruiting Coordinator [D]/TE), Re'quan Boyette (RB), Lanier Goethie (LB), Gerad Parker (WR), Kirk Benedict (Special Teams & Defense)

Starting Lineup: OFFENSE: OB Daniel Jones, RB Deon Jackson, TE Daniel Helm, WR T.J. Rahming, WR Chris Taylor, WR Johnathan Lloyd, LT Christian Harris, LG Zach Harmon, C Jack Wohlabaugh, RG Rakavius Chambers, RT Robert Kraeling; DEFENSE: DE Victor Dimukeje, DT Trevon McSwain, DT Derrick Tangelo, DE Drew Jordan, MLB Ben Humphreys, WLB Joe Giles-Harris, CB Brandon Feamster, CB Michael Carter II, S Leonard Johnson, S Marquis Waters, S Dylan Singleton; SPECIAL TEAMS: K Collin Wareham, P Austin Parker, LS John Taylor (PAT/FG) and Ben Wyatt (punt)

Captains: Joe Giles-Harris, Ben Humphreys, Daniel Jones & Johnathan Lloyd | Team MVP: Daniel Jones

All-ACC: Joe Giles-Harris¹, Deon Jackson², Daniel Helm³, T.J. Rahming³, Ben Humphreys^{HM}, Dylan Singleton^{HM}

All-America: - | Academic All-America: -Freshman All-America: Chris Rumph II¹

Miscellaneous Awards: Walk-On's Independence Bowl Offensive Player of the Game (Daniel Jones)

A 31	Army West Point	Н	W	34-14	26,017	Jones 13-17, 197 yards & 1 TD + 1 rush TD; Young 4-114 receiving & 1 TD; Singleton 11 tackles; TOP: AWP 36:06, Duke 23:54; TOs: AWP 2, Duke 1
8 2	Northwestern	Α	W	21-7	40,654	Jones 16-22, 192 yards & 3 TDs; Jones fractured clavicle 3rd qtr.; NW RB Larkin 24-121 rushing & 1 TD; NW scoreless over final 54:10
S 15	Baylor	Α	W	40-27	40,442	Harris 12-30, 174 yards & 3 TDs in 1st career start; Rahming 2 TD receptions; Johnson 53-yard INT return for TD; TOs: Duke 0, BAY 2
S 22	N.C. Central	Н	W	55-13	25,132	Harris 15-27, 202 yards & 3 TDs; Brown 13-118 rushing & 1 TD; Hubbard 20-96 rushing; Tangelo 11 tackles; Total offense: NCCU 187, Duke 628
S 29	Virginia Tech (-/22)	Н	L	14-31	32,177	VT QB Willis 17-27, 332 yards & 3 TDs; Jones 23-35, 226 yards & 1 TD (missed previous 2 games); VT defense: 8.0 TFL, 3.0 sacks & 1 INT
0 13	Georgia Tech	Α	W	28-14	41,709	Rumph II 7 tackles, 4.0 TFL, 1.0 sack & 1 FR; Jones 17-27, 206 yards & 3 TDs; Giles-Harris 15 tackles; Halftime: 7-7; Duke 21 points in 3rd quarter
0 20	Virginia	Н	L	14-28	20,277	UVA QB Perkins 20-32, 189 yards & 1 TD + 2 rushing TDs; Rushing yards: UVA 178, Duke 58; UVA defense: 4.0 sacks, 7 PBUs & 2 INTs
0 27	Pittsburgh	Α	L	45-54	31,510	PITT OB Pickett GW 25-yard TD pass to WR Ffrench (:05; 4th); Jackson 403 AP yards (162 rush); Jones 4 TD passes; Offense: PITT 634; Duke 619
N 3	Miami	Α	W	20-12	62,754	Jackson 14-113 rushing & 1 TD (75-yard TD on 1st play of game); Duke 1st win at Miami since 1976; Halftime: MIA 12, Duke 7; Weather: Heavy rain
N 10	North Carolina	Н	W	42-35	35,493	Jones 31-54, 361 yards & 3 TDs + 15-186 rush & 1 TD; Jones school record 547 total yards; Hill 10 tackles; UNC RB Carter 18-148 rushing & 1 TD
N 17	Clemson (2/-)	Α	L	6-35	81,313	CLEM QB Lawrence 21-38, 251 yards & 2 TDs; CLEM defense 4.0 sacks, 9 PBUs & 5 QBHs; Half: CLEM, 14-6; Total offense: CLEM 459, Duke 262
N 24	Wake Forest	Н	L	7-59	20,782	WF QB Newman 18-23, 177 yards & 4 TDs; WF RB Carney 31-223 & 2 TDs; Total offense: WF 517, Duke 251; Half: WF, 31-7; Young IV 15 tackles
D 27	+Temple	N^1	W	56-27	27,492	Offensive POTG Jones 30-41, 423 yards & 5 TDs + 1 rush TD; Rahming 12-240 receiving & 2 TDs; Total offense: TEM 281, Duke 563; Half: TEM, 27-21

N¹ Shreveport, La.; + Walk-On's Independence Bowl

		2nd	3rd	4th	OT	Total
Duke	85	114	122	61	0	382
Opponents	79	108	86	83	0	356
TEAM STATIS	STICS			Duke	Орр	onents
SCORING				382		356
Points Per (Game			29.4		27.4
FIRST DOWNS				267		272
Rushing				113		134
Passing				137		124
Penalty				17		14
RUSHING YA	RDAGE			2,075		2,721
Yards gaine				2,339		2,974
Yards lost r				264		253
Rushing Att				480		546
Average Pe				4.3		5.0
Average Pe				159.6		209.3
TDs Rushing				19		27
PASSING YA				3,199		2,593
			270.		220	_
Comp-Att-Ir			218	-476-10		9-418-4
Average Pe				6.7		6.2
Average Pe				11.5		11.3
Average Pe				246.1		199.5
TDs Passing				31		17
TOTAL OFFE				5,274		5,314
Total Plays				956		964
Average Po				5.5		5.5
Average Po				405.7		408.8
KICK RETURN				37-720		43-845
PUNT RETURN				28-160		26-226
INT RETURNS				4-76		10-94
KICK RETURN	AVERAGE			19.5		19.7
PUNT RETURN	N AVERAGE			5.7		8.7
INT RETURN A	AVERAGE			19.0		10.4
FUMBLES-LOS	ST			17-10		23-9
I OMDELS LOS				54-452		
PENALTIES-Ya	ırds					69-669
				34.8		
PENALTIES-Ya				34.8 I-2,865		51.5
PENALTIES-Ya Average Pe PUNTS-Yards	r Game			1-2,865		51.5 5-3,042
PENALTIES-Ya Average Pe PUNTS-Yards Average Pe	r Game r Punt			1-2,865 40.4		51.5 5-3,042 40.0
PENALTIES-Ya Average Pe PUNTS-Yards Average Pe Net punt av	r Game r Punt rerage		7	1-2,865 40.4 36.0	76	51.5 5-3,042 40.0 37.7
PENALTIES-Ya Average Pe PUNTS-Yards Average Pe Net punt av KICKOFFS-Yar	r Game r Punt rerage rds		7	1-2,865 40.4 36.0 2-4,150	76	51.5 5-3,042 40.0 37.7 5-3,900
PENALTIES-Ya Average Pei PUNTS-Yards Average Pei Net punt av KICKOFFS-Yar Average Pei	r Game r Punt rerage rds r Kick		7	1-2,865 40.4 36.0 2-4,150 57.6	76	51.5 6-3,042 40.0 37.7 6-3,900 60.0
PENALTIES-Ya Average Pe PUNTS-Yards Average Pe Net punt av KICKOFFS-Yar Average Pe Net kick ave	r Game r Punt rerage rds r Kick erage	ma	7	1-2,865 40.4 36.0 2-4,150 57.6 39.7	76	51.5 5-3,042 40.0 37.7 5-3,900 60.0 38.9
PENALTIES-Ya Average Per PUNTS-Yards Average Per Net punt av KICKOFFS-Yar Average Per Net kick aver TIME OF POSS	r Game r Punt rerage rds r Kick erage SESSION/Gai	me	7:	1-2,865 40.4 36.0 2-4,150 57.6 39.7 27:50	76	51.5 5-3,042 40.0 37.7 5-3,900 60.0 38.9 32:10
PENALTIES-Ya Average Pei PUNTS-Yards Average Pei Net punt av KICKOFFS-Yar Average Pei Net kick ave TIME OF POSS 3RD-DOWN Co	r Game r Punt rerage rds r Kick erage SESSION/Gar ponversions	ne	7:	1-2,865 40.4 36.0 2-4,150 57.6 39.7 27:50 87/205	76	51.5 5-3,042 40.0 37.7 5-3,900 60.0 38.9 32:10 78/195
PENALTIES-Ya Average Pel PUNTS-Yards Average Pel Net punt av KICKOFFS-Yar Average Pel Net kick av TIME OF POSS 3RD-DOWN Co	r Game r Punt rerage rds r Kick erage SESSION/Gar ponversions	me	7:	1-2,865 40.4 36.0 2-4,150 57.6 39.7 27:50 87/205 42%	76	51.5 6-3,042 40.0 37.7 6-3,900 60.0 38.9 32:10 78/195 40%
PENALTIES-Ya Average Pel PUNTS-Yards Average Pel Net punt av KICKOFFS-Yar Average Pel Net kick ave TIME OF POSS 3RD-DOWN Cd 3rd-Down P	r Game r Punt rerage rds r Kick erage SESSION/Gar ponversions rct ponversions	me	7:	1-2,865 40.4 36.0 2-4,150 57.6 39.7 27:50 87/205 42% 12/28	76	51.5 5-3,042 40.0 37.7 5-3,900 60.0 38.9 32:10 78/195 40% 11/25
PENALTIES-Ya Average Pel PUNTS-Yards Average Pel Net punt av KICKOFFS-Yar Average Pel Net kick av TIME OF POSS 3RD-DOWN Cd 3rd-Down Pd 4TH-DOWN Cd	r Game r Punt rerage rds r Kick erage SESSION/Gar ponversions rct ponversions	me	7:	1-2,865 40.4 36.0 2-4,150 57.6 39.7 27:50 87/205 42% 12/28 43%	76	51.5 5-3,042 40.0 37.7 5-3,900 60.0 38.9 32:10 78/195 40% 11/25 44%
PENALTIES-Ya Average Pel PUNTS-Yards Average Pel Net punt av KICKOFFS-Yar Average Pel Net kick av TIME OF POSS 3RD-DOWN CO 3rd-DOWN CO 4th-DOWN CO	r Game r Punt rerage rds r Kick erage SESSION/Gar ponversions rct ponversions	ne	7:	1-2,865 40.4 36.0 2-4,150 57.6 39.7 27:50 87/205 42% 12/28 43% 24-142	76	51.5 -3,042 40.0 37.7 5-3,900 60.0 38.9 32:10 78/195 40% 11/25 44% 30-184
PENALTIES-Ya Average Pel PUNTS-Yards Average Pel Net punt av KICKOFFS-Yar Average Pel Net kick av TIME OF POSS 3RD-DOWN CC 3rd-Down P 4TH-DOWN CC 4th-DOWN C	r Game r Punt erage ds r Kick erage SESSION/Gai ponversions ct onversions dd dd	ne	7:	1-2,865 40.4 36.0 2-4,150 57.6 39.7 27:50 87/205 42% 12/28 43% 24-142 37	76	51.5 5-3,042 40.0 37.7 5-3,900 60.0 38.9 32:10 78/195 40% 11/25 44% 30-184
PENALTIES-Ya Average Per PUNTS-Yards Average Per Net punt av KICKOFFS-Yar Average Per Net kick avv Tilme OF POSS 3RD-DOWN CO 3rd-Down Per 4TH-DOWN CO 4th-Down Per ACKS BY-Yar MISC YARDS	r Punt erage 'ds r Kick erage SESSION/Gai ponversions ct ct onversions ct ds S SCORED	me	7:	1-2,865 40.4 36.0 2-4,150 57.6 39.7 27:50 87/205 42% 12/28 43% 24-142 37	76	51.5 5-3,042 40.0 37.7 5-3,900 60.0 38.9 32:10 78/195 40% 11/25 44% 30-184
PENALTIES-Ya Average Per PUNTS-Yards Average Per Net punt av KICKOFFS-Yar Average Per Net kick avi TIME OF POSS 3RD-DOWN CC 3rd-Down P 4TH-DOWN CC 4th-Down P SACKS BY-Yar TOUCHDOWNS FIELD GOALS-	r Game r Punt rerage ds r Kick erage EESSION/Gai onversions cct ds s SCORED ATTEMPTS	me	7:	1-2,865 40.4 36.0 2-4,150 57.6 39.7 27:50 87/205 42% 12/28 43% 24-142 37 51 9-13	76	51.5 37.7 40.0 37.7 5-3,900 60.0 38.9 32:10 78/195 40% 11/25 44% 30-184 11 48 7-15
PENALTIES-Ya Average Pei PUNTS-Yards Average Pei Net punt av KICKOFFS-Yar Average Pei Net kick av TIME OF POSS 3rd-DOWN CC 3rd-DOWN CC 4th-DOWN C 4th-DOWN SACKS BY-Yar MISC YARDS TOUCHDOWNS FIELD GOALS- ON-SIDE KICK	r Game r Punt r	ne	7.	1-2,865 40.4 36.0 2-4,150 57.6 39.7 27:50 87/205 42% 12/28 43% 24-142 37 51 9-13 1-1	65	51.5 5-3,042 40.0 37.7 5-3,900 60.0 38.9 32:10 78/195 40% 11/25 44% 30-184 11 48 7-15 0-2
PENALTIES-Ya Average Pel PUNTS-Yards Average Pel Net punt av KICKOFFS-Yar Average Pel Net kick av TIME OF POSS 3RD-DOWN CO 3rd-DOWN CO 4th-DOWN CO 4th-DOWN CO 4th-DOWN CO 4th-DOWN CO 5ACKS BY-Yar MISC YARDS TOUCHDOWNS FIELD GOALS- ON-SIDE KICK RED-ZONE SC	r Game r Punt rerage dds r Kick erage SESSION/Gai onversions dct ds s SCORED ATTEMPTS S ORES	me	7.	1-2,865 40.4 36.0 2-4,150 57.6 39.7 27:50 87/205 42% 12/28 43% 24-142 37 51 9-13 1-1 7) 85%	65	69-669-669- 51.5-3,042 40.0 37.7.3,900 60.0 38.9,9 32:10 78/195 40% 11/25 44% 30-184 11 48 7-155 0-22
PENALTIES-Ya Average Pel PUNTS-Yards Average Pel Net punt av KICKOFFS-Yar Average Pel Net kick av TIME OF POSS 3RD-DOWN CC 3rd-Down P 4TH-DOWN CC 4th-DOWN C	r Game r Punt rerage dds r Kick erage SESSION/Gai onversions dct ds s SCORED ATTEMPTS S ORES	me	7.	1-2,865 40.4 36.0 2-4,150 57.6 39.7 27:50 87/205 42% 12/28 43% 24-142 37 51 9-13 1-1	65	51.5 5-3,042 40.0 37.7 5-3,900 60.0 38.9 32:10 78/195 40% 11/25 44% 30-184 11 48 7-15 0-2

RUSHING									
Player	G	Att	Gain	Loss	Net	Avg	TD	Lg	Avg/G
D. Jackson	13	161	868	21	847	5.3	7	75	65.2
B. Brown	9	80	389	20	369	4.6	3	43	41.0
D. Jones	11	104	504	185	319	3.1	3	68	29.0
Q. Harris	12	46	213	18	195	4.2	5	28	16.2
M. Hubbard III	5	30	122	4	118	3.9	0	16	23.6
T.J. Rahming	13	9	82	0	82	9.1	0	38	6.3
N. Pierre	8	7	50	0	50	7.1	1	34	6.2
M. Durant	9	17	47	4	43	2.5	0	9	4.8
G. Carter	3	8	23	1	22	2.8	0	7	7.3
G. Holmberg	- 1	1	19	0	19	19.0	0	19	19.0
E. Deveaux	2	4	10	0	10	2.5	0	4	5.0
R. Wolitzer	2	2	5	0	5	2.5	0	3	2.5
J. Lloyd	13	2	4	0	4	2.0	0	3	0.3
C. Katrenick	2	2	3	0	3	1.5	0	3	1.5
TEAM	7	7	0	11	-11	-1.6	0	0	-1.6

PASSING								
Player	G	Effic	C-A-I	Pct	Yds	TD	Lg	Avg/G
D. Jones	11	131.7	237-392-9	60.5	2,674	22	85	243.1
Q. Harris	12	135.0	34-68-1	50.0	437	7	66	36.4
C. Katrenick	2	107.0	5-12-0	41.7	54	1	28	27.0
TEAM	7	0.0	0-2-0	0.0	0	0	0	0.0
T.J. Rahming	13	614.8	1-1-0	100.0	22	1	22	1.7
D. Jackson	13	200.8	1-1-0	100.0	12	0	12	0.9

RECEIVING

RECEIVING							
Player	G	No.	Yds	Avg	TD	Lg	Avg/G
T.J. Rahming	13	75	811	10.8	8	85	62.4
J. Lloyd	13	51	604	11.8	5	68	46.5
C. Taylor	13	31	419	13.5	3	52	32.2
D. Helm	13	26	271	10.4	2	37	20.8
D. Jackson	13	26	253	9.7	2	74	19.5
N. Gray	13	20	234	11.7	1	26	18.0
D. Koppenhaver	13	14	115	8.2	7	22	8.8
J. Bobo	13	10	167	16.7	1	31	12.8
A. Young	2	7	139	19.9	1	61	69.5
D. Philyaw-Johns	on 11	6	57	9.5	0	14	5.2
S. Bracey	10	3	27	9.0	0	15	2.7
K. Fuller	13	2	15	7.5	0	8	1.2
T. Lee	6	2	13	6.5	0	9	2.2
M. Hubbard III	5	2	0	0.0	0	1	0.0
B. Brown	9	1	44	44.0	1	44	4.9
Q. Harris	12	1	24	24.0	0	24	2.0
D. Jones	11	1	6	6.0	0	6	0.5

TD	FG	Kick	Rush	Rcv	Pass	Dxp	Saf	Pts
0	9-13	49-51	0-0	0	0-0	0	0	76
9	0-0	0-0	0-0	0	0-0	0	0	54
8	0-0	0-0	0-0	0	0-0	0	0	48
7	0-0	0-0	0-0	0	0-0	0	0	42
5	0-0	0-0	0-0	0	0-0	0	0	30
5	0-0	0-0	0-0	0	0-0	0	0	30
4	0-0	0-0	0-0	0	0-0	0	0	24
3	0-0	0-0	0-0	0	0-0	0	0	18
3	0-0	0-0	0-0	0	0-0	0	0	18
2	0-0	0-0	0-0	0	0-0	0	0	12
1	0-0	0-0	0-0	0	0-0	0	0	6
1	0-0	0-0	0-0	0	0-0	0	0	6
1	0-0	0-0	0-0	0	0-0	0	0	6
1	0-0	0-0	0-0	0	0-0	0	0	6
1	0-0	0-0	0-0	0	0-0	0	0	6
	0 9 8 7 5 5 4 3 3 2 1 1 1	0 9-13 9 0-0 8 0-0 7 0-0 5 0-0 4 0-0 3 0-0 2 0-0 1 0-0 1 0-0 1 0-0	0 9-13 49-51 9 0-0 0-0 8 0-0 0-0 7 0-0 0-0 5 0-0 0-0 5 0-0 0-0 3 0-0 0-0 3 0-0 0-0 1 0-0 0-0 1 0-0 0-0 1 0-0 0-0 1 0-0 0-0 1 0-0 0-0	0 9·13 49·51 0·0 9 0·0 0·0 0·0 8 0·0 0·0 0·0 7 0·0 0·0 0·0 5 0·0 0·0 0·0 4 0·0 0·0 0·0 3 0·0 0·0 0·0 3 0·0 0·0 0·0 1 0·0 0·0 0·0 1 0·0 0·0 0·0 1 0·0 0·0 0·0 1 0·0 0·0 0·0 1 0·0 0·0 0·0 1 0·0 0·0 0·0	0 9-13 49-51 0-0 0 9 0-0 0-0 0-0 0-0 8 0-0 0-0 0-0 0-0 5 0-0 0-0 0-0 0-0 5 0-0 0-0 0-0 0-0 4 0-0 0-0 0-0 0-0 3 0-0 0-0 0-0 0-0 3 0-0 0-0 0-0 0-0 2 0-0 0-0 0-0 0-0 1 0-0 0-0 0-0 0-0 1 0-0 0-0 0-0 0-0 1 0-0 0-0 0-0 0-0 1 0-0 0-0 0-0 0-0 1 0-0 0-0 0-0 0-0 1 0-0 0-0 0-0 0-0 1 0-0 0-0 0-0 0-0 1 0-0 0-0 0-0 0-0 1 0-0 0-0 0-0 0-0 1 0-0 0-0 0-0 0-0	0 9-13 49-51 0-0 0 0-0 9 0-0 0-0 0-0 0-0 0-0 8 0-0 0-0 0-0 0-0 0-0 7 0-0 0-0 0-0 0-0 0-0 5 0-0 0-0 0-0 0-0 0-0 4 0-0 0-0 0-0 0-0 0-0 3 0-0 0-0 0-0 0-0 0-0 3 0-0 0-0 0-0 0-0 0-0 2 0-0 0-0 0-0 0-0 0-0 1 0-0 0-0 0-0 0-0 0-0 1 0-0 0-0 0-0 0-0 0-0 1 0-0 0-0 0-0 0-0 0-0 1 0-0 0-0 0-0 0-0 0-0 1 1 0-0 0-0 0-0 0-0 0-0 0-0 <td< td=""><td>0 9-13 49-51 0-0 0 0-0 0 9 0-0 0-0 0-0 0-0 0 0-0 0 8 0-0 0-0 0-0 0-0 0-0 0 7 0-0 0-0 0-0 0-0 0-0 0 5 0-0 0-0 0-0 0-0 0-0 0 5 0-0 0-0 0-0 0-0 0-0 0 4 0-0 0-0 0-0 0-0 0-0 0 3 0-0 0-0 0-0 0-0 0-0 0 2 0-0 0-0 0-0 0-0 0-0 0 1 0-0 0-0 0-0 0-0 0-0 0 1 0-0 0-0 0-0 0-0 0-0 0 1 0-0 0-0 0-0 0-0 0-0 0 1 0-0 0-0 0-0 0-0 0-0 0 1 0-0 0-0 0-0 0-0 0-0 0</td><td>0 9-13 49-51 0-0 0 0-0 <t< td=""></t<></td></td<>	0 9-13 49-51 0-0 0 0-0 0 9 0-0 0-0 0-0 0-0 0 0-0 0 8 0-0 0-0 0-0 0-0 0-0 0 7 0-0 0-0 0-0 0-0 0-0 0 5 0-0 0-0 0-0 0-0 0-0 0 5 0-0 0-0 0-0 0-0 0-0 0 4 0-0 0-0 0-0 0-0 0-0 0 3 0-0 0-0 0-0 0-0 0-0 0 2 0-0 0-0 0-0 0-0 0-0 0 1 0-0 0-0 0-0 0-0 0-0 0 1 0-0 0-0 0-0 0-0 0-0 0 1 0-0 0-0 0-0 0-0 0-0 0 1 0-0 0-0 0-0 0-0 0-0 0 1 0-0 0-0 0-0 0-0 0-0 0	0 9-13 49-51 0-0 0 0-0 0 <t< td=""></t<>

PUNTING									
Player	No.	Yds	Avg	Lg	TB	FC	i20	50÷	Blk
A. Parker	67	2,772	41.4	57	4	27	23	15	0
D. Jones	2	54	27.0	29	0	0	2	0	0
J. Hubbard	1	39	39.0	39	0	0	0	0	0
TEAM	1	0	0.0	0	0	0	0	0	1
KICKOFF RET									
Player	No.		Yds		lvg		TD		Lg
D. Jackson	23		502	2	1.8		0		46
D D	5		115	2	3.0		0		32
B. Brown									
J. Lloyd	4		28		7.0		0		17
			28 18		7.0 9.0		0		17 9

Player	NO.	Yas	AVG	עו	Lg
D. Jackson	23	502	21.8	0	46
B. Brown	5	115	23.0	0	32
J. Lloyd	4	28	7.0	0	17
D. Helm	2	18	9.0	0	9
J. McDuffie	2	38	19.0	0	21
J. Bobo	1	19	19.0	0	19

PUNI RETURNS											
Player	No.	Yds	Avg	TD	Lg						
T.J. Rahming	25	146	5.8	0	32						
J. Bobo	3	14	4.7	0	7						

INTERCEPTIONS												
Player	No.	Yds	Avg	TD	Lg							
B. Feamster	1	8	8.0	0	8							
M. Waters	1	10	10.0	0	10							
M. Carter II	1	5	5.0	0	5							
I Johnson	1	53	53.0	1	53							

FIELD GOALS										
Player	FGM-A	Pct	1-19	20-29	30-394	0-49	50+	Lg	Blk	
C. Wareham	9-13	69.2	0-0	3-4	6-6	0-3	0-0	35	1	

TOTAL OFFENSE LEADERS											
Player	G	Plays	Rush	Pass	Total	Avg/G					
D. Jones	11	496	319	2674	2993	272.1					
D. Jackson	13	162	847	12	859	66.1					
Q. Harris	12	114	195	437	632	52.7					

ALL PURPOSE	YARDA	GE LEAD	ERS					
Player	G	Rush	Rec	PR	KOR	IR	Total	Avg/G
D. Jackson	13	847	253	0	502	0	1602	123.2
T.J. Rahming	13	82	811	146	0	0	1039	79.9
I Hovd	13	4	604	0	28	n	636	48 9

TACKLE LEADERS							
Player	G	UA	Α	Tot	TFL/Yds	Sacks/Yds	PBU
J. Giles-Harris	9	34	47	81	7.0-20	1.0-7	2
D. Singleton	10	41	32	73	2.0-3	0.5-1	1
M. Waters	13	40	28	68	3.0-3	0.0-0	4
B. Humphreys	11	25	42	67	6.5-15	1.0-3	1
L. Johnson	13	41	18	59	6.0-23	2.0-13	3
D. Tangelo	13	19	27	46	4.5-12	1.5-9	0
T. McSwain	13	22	21	43	3.0-13	1.0-6	1
B. Hill	13	19	23	42	0.0-0	0.0-0	0
V. Dimukeje	13	19	23	42	8.5-37	3.5-28	0

CAUSED FUMBLES

V. Dimukeje 2, D. Singleton 2, D. Tangelo 2, J. Blackwell 1, E. Cerenord 1, M. Durant 1, B. Humphreys 1, J. Jackson 1, L. Johnson 1, D. Jordan 1, T. McSwain 1, D. Neal 1, A. Nyembwe 1

FUMBLE RECOVERIES

B. Humphreys 2, M. Carter II 1, B. Hill 1, C. Rumph II 1, D. Singleton 1, D. Tangelo 1, M. Waters 1

<u> 2019</u>

Overall Record: 5-7 ACC: 3-5 (6th/Coastal)

Head Coach: David Cutcliffe

Assistant Coaches: Zac Roper (Deputy HC/OC/OB), Derek Jones (Assoc. HC/DB), Ben Albert (Co-DC/DL), Matt Guerrieri (Co-DC/Recruiting Coordinator [D]/DS), Jim Bridge (OL), Jeff Faris (Recruiting Coordinator [O]/TE), Re'quan Boyette (RB), Lanier Goethie (LB), Trooper Taylor (Asst. HC/WR), Kirk Benedict (Special Teams & Defense)

Starting Lineup: OFFENSE: OB Quentin Harris, RB Deon Jackson, TE Noah Gray, WR Scott Bracey, WR Jalon Calhoun, WR Aaron Young, LT Casey Holman, LG Zach Baker, C Jack Wohlabaugh, RG Rakavius Chambers, RT Jacob Monk; DEFENSE: DE Victor Dimukeje, DT Trevon McSwain, DT Edgar Cerenord, DE Drew Jordan, MLB Koby Quansah, WLB Shaka Heyward (XX) or Brandon Hill (XX), CB Leonard Johnson, CB Josh Blackwell, S Marquis Waters, S Michael Carter II, S Dylan Singleton; SPECIAL TEAMS: K AJ Reed, P Austin Parker, LS John Taylor (PAT/FG) and Ben Wyatt (punt)

Captains: Zach Baker, Edgar Cerenord, Quentin Harris, Tre Hornbuckle, Koby Quansah, Dylan Singleton | Team MVP: Dylan Singleton

All-ACC: Victor Dimukeje², Noah Gray², Damond Philyaw-Johnson², Koby Quansah³, Chris Rumph II³, Austin Parker™, AJ Reed™, Jack Wohlabaugh™

All-America: Chris Rumph II¹, Noah Gray², Damond Philyaw-Johnson⁴ | Academic All-America: -

Freshman All-America: Jalon Calhoun^{HM}, Eli Pancol^{HM}

Miscellaneous Awards: AFCA Good Works Team (Koby Quansah)

A 31	+Alabama (2/-)	N^1	L	3-42	71,916	ALA QB Tagovailoa 26-31, 336 yards & 4 TDs; Gray 5-45 receiving; Singleton 13 tackles; Half: ALA, 14-3; Total offense: ALA 512, Duke 204
S 7	North Carolina A&T	Н	W	45-13	38,313	Harris 30-42, 345 yards & 4 TDs + 13-83 rushing & 1 TD; Calhoun 8-105 receiving & 2 TDs; Singleton 9 tackles; Total offense: Duke 574, A&T 249
S 14	Middle Tennessee	Α	W	41-18	19,852	Harris 24-27, 237 yards & 4 TDs + 11-107 rushing; Young 6-106 receiving & 2 TDs; Rumph 4.0 TFL, 3 QBH; Duke: 6.0 sacks; Half: Duke, 31-3
S 27	Virginia Tech	Α	W	45-10	59,537	Harris 20-27, 163 & 2 TDs + 17-100 rushing & 1 TD; Duke: 31 unanswered points in 2nd/3rd QTRs; Duke: largest margin in ACC win since 1989
0 5	Pittsburgh	Н	L	30-33	22,610	PITT RB Carter GW 26-yard TD pass from QB Pickett (:38; 4th); Duke rallied from 26-3 3Q deficit to take 30-26 lead (1:29; 4th); Quansah 11 tkls
0 12	Georgia Tech	Н	W	41-23	21,741	Jackson 20-69 rushing & 2 TDs; Dimukeje 6 tackles & 3.0 sacks; Hill & Quansah 11 tackles; Duke: 28 points in 2nd qtr. for 38-14 lead at halftime
0 19	Virginia	Α	L	14-48	52,847	UVA QB Perkins 13-26, 141 yards + 22-62 rushing & 3 TDs; Total offense: UVA 307, Duke 250; UVA led 17-0 at halftime & 27-0 mid-3rd qtr
0 26	North Carolina	Α	L	17-20	50,500	UNC K Ruggles GW 40-yard FG (7:00; 4th); UNC LB Surratt INT (:14; 4th); Heyward 15 tackles, 2.0 TFL, 1,0 sack, 1 FR; Rumph II 3.0 TFL
N 9	Notre Dame (15/-)	Н	L	7-38	40,004	ND QB Book 18-32, 181 yards & 4 TDs + 12-139 rushing; Carter II 7 tackles, 1.0 TFL, 1 INT; Total offense: ND 469, Duke 197; Halftime: ND, 21-7
N 16	Syracuse	Н	L	6-49	16,286	SYR RBs Howard & Neal 115 rushing yards & 1 TD each; TOs: Duke 3, SYR 0; Halftime: SYR, 14-6; Total offense: SYR 395, Duke 279
N 23	Wake Forest	Α	L	27-39	24,130	WF RB Walker GW 14-yard TD rush (8:24; 4th); Philyaw-Johnson NCAA record 2 KORs for TDs (97 & 98); Total offense: WF 618, Duke 290
N 30	Miami	Н	W	27-17	15,913	Jackson GW 2-yard rush (9:37; 4th); Rumph II 3.5 sacks; Duke defense: 9 sacks; Halftime: MIA, 14-13; Total offense: Duke 287, MIA 259

N¹ Atlanta, Ga.; +Chick-fil-A Kickoff Game

2nd

3rd

4th

ОТ

Total

	1st	2nd	3rd	4th	<u> 0T</u>	Tota
Duke	47	116	64	76	0	303
Opponents	64	85	124	77	0	350
TEAM STATIS	STICS			Duke	Opp	onents
SCORING				303		350
Points Per (Game			25.25		29.1
FIRST DOWNS				224		232
Rushing				101		110
Passing				102		10
Penalty				21		2
RUSHING YA	RDAGE			1,804		2,167
Yards gaine		1		2,039		2,974
Yards lost r		,		235		38
Rushing Att				495		499
Average Pe				3.6		4.3
Average Pe				150.3		180.6
TDs Rushing				16		19
PASSING YA				2,152		2,388
Comp-Att-Ir			213	-378-14	181	5-353-9
Average Pe			LIJ	5.7	10.	6.8
Average Pe				10.1		12.9
Average Pe				279.3		199.0
TDs Passing				18		2
TOTAL OFFE				3,956		4,555
Total Plays				873		4,555 852
Average Po				4.5		5.3
Average Po				329.7		379.6
KICK RETURN		le.		37-923		30-629
PUNT RETURN				21-231		20-19
INT RETURNS				9-88		14-19
KICK RETURN				25.0		20.
PUNT RETURN				11.0		9.
INT RETURN A		L				13.
FUMBLES-LOS				9.8 23-14		15-8
PENALTIES-Ya						68-619
Average Pe				63-544 45.33		51.58
PUNTS-Yards	danie		-	7-3,018	-	3-2,64
	r Dunt		0	45.0	00	38.9
Average Pe				40.4		34.
Net punt av KICKOFFS-Yar				2-3,464	7	2-4,33!
			02	55.9		60.7
Average Pe				39.3		37.0
		`				
TIME OF POSS 3RD-DOWN Co				29:02 64/193		30:58 68/183
		5				
3rd-Down P				33% 20/33		379/ 11/2
4TH-DOWN Co		5				
4th-Down P				61%		52%
SACKS BY-Yar	as			35-207		28-140
MISC YARDS	CCODES			0		(
TOUCHDOWNS				37		43
FIELD GOALS-		٥		15-18		17-20
	5		,	2-2	16.5	0-0
ON-SIDE KICK			(20-2)		(38-4	51 R/10/
RED-ZONE SC	ORES			2) 91%		
	ORES UCHDOWI	NS		2) 59%	(27-4	5) 60% 5) 98%

RUSHING									
Player	G	Att	Gain	Loss	Net	Avg	TD	Lg	Avg/G
D. Jackson	12	172	660	19	641	3.7	6	32	53.4
Q. Harris	12	160	658	148	510	3.2	7	65	42.5
M. Durant	12	97	469	8	461	4.8	1	42	38.4
B. Brown	3	12	56	0	56	4.7	0	16	18.7
C. Katrenick	5	13	49	2	47	3.6	1	11	9.4
A. Parker	12	3	45	0	45	15.0	0	28	3.8
J. Coleman	9	15	50	8	42	2.8	0	23	4.7
E. Pancol	12	3	20	0	20	6.7	1	9	1.67
E. Deveaux	3	6	18	0	18	3.0	0	7	6.0
J. Waters	4	2	8	0	8	4.0	0	7	2.0
J. Calhoun	12	4	6	4	2	0.5	0	3	0.2

PASSING								
Player	G	Effic	C-A-I	Pct	Yds	TD	Lg	Avg/G
Q. Harris	12	116.1	209-357-11	58.5	2,078	16	49	173.2
C. Katrenick	5	64.7	3-13-1	23.1	49	1	23	9.8
J. Calhoun	12	640.0	1-1-0	100	25	1	25	2.1
D. Jackson	12	-200	0-1-1	0.0	0	0	0	0.0
A. Parker	12	0.0	0-1-0	0.0	0	0	0	0.0
A. Young	12	0.0	0-1-0	0.0	0	0	0	0.0
J. Bobo	8	0.0	0-2-0	0.0	0	0	0	0.0

RECEIVING							
Player	G	No.	Yds	Avg	TD	Lg	Avg/G
J. Calhoun	12	46	420	9.1	4	49	35.0
N. Gray	12	51	392	7.7	3	23	32.7
A. Young	12	29	367	12.7	3	29	30;6
S. Bracey	11	21	270	12.9	2	37	24.6
D. Jackson	12	21	192	9.1	2	44	16.0
D. Harding Jr.	10	8	130	16.25	0	41	13.0
J. Bobo	8	10	122	12.2	0	17	15.3
M. Durant	12	16	117	7.3	1	22	9.8
E. Pancol	12	6	91	15.2	3	39	7.6
D. Philyaw-John	son 11	2	31	15.5	0	26	2.8
B. Brown	3	2	13	6.5	0	10	4.3
J. Marwede	9	1	7	7.0	0	7	0.8

JUDICINO									
Player	TD	FG	Kick	Rush	Rcv	Pass	Dxp	Saf	Pts
AJ Reed	0	15	34-34	0-0	0	0-0	0	0	79
D. Jackson	8	0	0	0-0	0	0-0	0	0	48
Q. Harris	7	0	0	0-1	0	0-0	0	0	42
J. Calhoun	4	0	0	1-1	0	0-0	0	0	26
E. Pancol	4	0	0	0-0	0	0-0	0	0	24
A. Young	3	0	0	0-0	0	0-0	0	0	18
N. Gray	3	0	0	0-0	0	0-0	0	0	18
S. Bracey	2	0	0	0-0	0	0-0	0	0	12
M. Durant	2	0	0	0-0	0	0-0	0	0	12
D. Philyaw-Johnson	2	0	0	0-0	0	0-0	0	0	12
J. Jackson	1	0	0	0-0	0	0-0	0	0	6
C. Katrenick	1	0	0	0-0	0	0-0	0	0	6
-									

SCORING

PUNTING

D. Jackson

J. Jackson

Player	No.	Yds	Avg	Lg	TB	FC	i20	50÷	Blk
A. Parker	66	3,018	45.7	72	6	21	24	26	1
KICKOFF RET	URNS								
Player	No.		Yds	ı	lvg		TD		Lg
D. Philyaw-Joh	nson 17		549	3	2.3		2		98
M. Carter II	13		261	2	0.1		0		31

70

PUNT RETURN	(S				
Player	No.	Yds	Avg	TD	Lg
J. Blackwell	13	142	10.9	0	32
M. Hudzick	3	30	10.0	0	21
J. Bobo	2	21	10.5	0	14
J. Jackson	0	14	-	1	14
X. Gagnon	1	11	11.0	0	0
R. Shelton II	1	10	10.0	0	0
S. Bracey	1	3	3.0	0	3
INTERCEPTION	NS				

IS				
No.	Yds	Avg	TD	Lg
2	42	21.0	0	22
2	0	0.0	0	0
2	17	8.5	0	9
1	17	17.0	0	17
1	12	12.0	0	12
1	0	0.0	0	0
		No. Yds	No. Yds Avg 2 42 21.0 2 0 0.0 2 17 8.5 1 17 17.0 1 12 12.0	No. Yds Avg TD 2 42 21.0 0 2 0 0.0 0 2 17 8.5 0 1 17 17.0 0 1 12 12.0 0

FIELD GUA	r2								
Player	FGM-A	Pct	1-19	20-29	30-394	10-49	50÷	Lg	Blk
AJ Reed	15-18	83.3	0-0	2-2	8-8	3-6	2-2	51	0
	Player		Player FGM-A Pct	Player FGM-A Pct 1-19	Player FGM-A Pct 1-19 20-29	Player FGM-A Pct 1-19 20-29 30-39 4	Player FGM-A Pct 1-19 20-29 30-39 40-49	Player FGM-A Pct 1-19 20-29 30-39 40-49 50+	Player FGM-A Pct 1-19 20-29 30-39 40-49 50+ Lg

E LEAD	CKO				
G	Plays	Rush	Pass	Total	Avg/G
12	517	510	2078	2588	215.7
12	173	641	0	641	53.4
12	97	461	0	461	38.4
5	26	47	49	96	19.2
3	12	56	0	56	18.7
	G 12 12	12 517 12 173 12 97 5 26	G Plays Rush 12 517 510 12 173 641 12 97 461 5 26 47	G Plays Rush Pass 12 517 510 2078 12 173 641 0 12 97 461 0 5 26 47 49	G Plays Rush Pass Total 12 517 510 2078 2588 12 173 641 0 641 12 97 461 0 461 5 26 47 49 96

Plaver	G	Rush	Rec	PR	KOR	IR	Total	Ava/G
D. Jackson	12	641	192	0	70	0	903	75.3
D. Philyaw-Joh	nson 11	0	31	0	549	0	580	52.7
M. Durant	12	461	117	0	0	0	578	48.2
Q. Harris	12	510	0	0	0	0	510	42.5
I Calhoun	12	2	420	0	n	Λ	122	35.3

TACKLE LEADERS							
Player	G	UA	Α	Tot	TFL/Yds	Sacks/Yds	PBU
K. Quansah	12	42	63	105	12.0-37	2.5-13	3
D. Singleton	12	47	40	87	4.0-18	1.0-8	1
M. Waters	12	47	26	73	2.0-3	0-0	7
S. Heyward	12	39	29	68	6.5-26	3.5-21	0
M. Carter II	12	30	23	53	2.0-9	0.5-5	8
B. Hill	9	22	30	52	4.5-23	1.0-16	3
L. Johnson	12	35	13	48	1.5-2	0-0	7
C. Rumph II	12	19	28	47	13.5-44	6.5-30	3
V. Dimukeje	12	18	23	41	9.5-60	8.5-59	1
T. McSwain	12	13	21	34	7.0-29	4.0-21	1
T. Hornbuckle	11	15	19	34	5.5-24	4.0-21	0
J. Blackwell	10	22	7	29	0-0	0-0	7
E. Cerenord	12	8	18	26	2.0-5	1.5-4	0

CAUSED FUMBLES T. McSwain 3, D. Singleton 2, T. Hornbuckle 2, L. Johnson 1, E. Cerenord 1,

T. McSwain 3, D. Singleton 2, T. Hornbuckle 2, L. Johnson 1, E. Cerenord 1, C. Katrenick 1, V. Dimukeje.

FUMBLE RECOVERIES

TOTAL OFFENCE LEADEDS

S. Heyward 2, K. Quansah 2, D. Singleton 1, T. Hornbuckle 1, L. Johnson 1, R. Shelton II 1,

2020

Overall Record: 2-9 ACC: 1-9 (t14th *one ACC division due to COVID-19 pandemic*)

Head Coach: David Cutcliffe

Assistant Coaches: Zac Roper (Deputy HC/OC/OB), Ben Albert (Co-DC/DL), Matt Guerrieri (Co-DC/Recruiting Coordinator [D]/DS), Kirk Benedict (Special Teams & Defense), Re'quan Boyette (RB), Jeff Faris (Recruiting Coordinator [D]/TE), Greg Frey (OL), Lanier Goethie (LB), Chris Hampton (CB), Trooper Taylor (Asst. HC/WR)

Starting Lineup: OFFENSE: OB Chase Brice, RB Deon Jackson, TE Noah Gray, WR Jake Bobo, WR Jalon Calhoun, WR Dennis Smith, LT Casey Holman, LG Rakavius Chambers, C Will Taylor (6) or Graham Barton (5), RG Jacob Monk, RT Devery Hamilton; DEFENSE: DE Victor Dimukeje, DT Derrick Tangelo, DT Ben Frye, DE Chris Rumph II, MLB Shaka Heyward, WLB Rocky Shelton II (8) or Dorian Mausi (3), CB Leonard Johnson, CB Jeremiah Lewis, S Marquis Waters, S Michael Carter II, S Nate Thompson (5) or Lummie Young IV (4); SPECIAL TEAMS: K Charlie Ham, P Porter Wilson, LS John Taylor

Captains: Michael Carter II, Noah Gray, Deon Jackson, Chris Rumph II, Jack Wohlabaugh | Team MVP: Mataeo Durant

All-ACC: Chris Rumph II², Michael Carter II³, Victor Dimukeje^{HM}

All-America: - | Academic All-America: -

Freshman All-America: Graham Barton², Porter Wilson² Miscellaneous Awards: AFCA Good Works Team (Rak Chambers)

S 12	Notre Dame (10/-)	Α	L	13-27	10,097	ND RB Williams 12-112 rushing & 2 TDs; Brice 20-37, 259 yards; Gray 5-68 receiving; Heyward 8 tackles; Duke entered 4th qtr trailing, 13-17
S 19	Boston College	Н	L	6-26	0	BC OB Jurkovic 17-23, 300 yards & 2 TDs; BC WR Flowerz 5-162 receiving & 1 TD; Durant 6-59 rushing & 1 TD; Duke offense: 5 TOs
S 26	Virginia	Α	L	20-38	1,000	UVA OB Armstrong 24-45, 269 yards & 2 TD + 10-47 rushing & 1 TD; Brice 16-36, 246 yards & 2 TDs; Duke led, 20-17, entering 4th qtr
0 3	Virginia Tech	Н	L	31-38	0	VT RB Herbert 19-207 rushing & 2 TDs + 2-150 KOR; VT DE Belmar: 3.0 sacks; Gray 6-51 receiving & 1 TD; Halftime: VT, 10-7
0 10	Syracuse	Α	W	38-24	0	Jackson 30-169 rushing; Durant 23-163 rushing & 2 TDs; Brice 22-38, 270 yards & 2 TDs; Ham 3 FGs; Duke 12-17 3rd downs
0 17	N.C. State	Α	L	20-31	4,032	NCS RB Person: 14-83 rushing; NCS LB Wilson 19 tackles & 2 INTs; Bobo 6-62 receiving & 1 TD; Halftime: Duke, 20-14
0 31	Charlotte	Н	W	53-19	0	Durant 12-104 rushing & 2 TDs; Jackson 10-101 rushing & 2 TDs; Heyward 12 tackles, 2.0 TFL & 1.0 sack; Rumph II 3.0 sacks
N 7	North Carolina	Н	L	24-56	0	UNC OB Howell 18-27, 235 yards & 3 TDs; UNC RB Williams 12-151 rushing & 3 TDs; Durant 11-132 rushing & 1 TD; Halftime: UNC, 42-10
N 28	Georgia Tech	Α	L	33-56	11,000	GT OB Sims 13-23, 146 yards & 3 TDs + 12-108 rushing; Calhoun: 4-50 receiving; Heyward 5 tackles, FR for TD & safety; Halftime: GT, 28-26
D 5	Miami (9/-)	Н	L	0-48	0	MIA QB King 16-24, 248 yards & 3 TDs; Total offense: MIA 524, Duke 177; Halftime: MIA, 21-0
D 12	Florida State	Α	L	35-56	14,872	FSU RB Toafili 7-117 rushing & 1 TD; Durant 13-127 rushing & 1 TD; Thompson 7 tackles, FR & INT; Halftime: FSU, 28-21

	1st	2nd	3rd	4th	OT.	Total
Duke	74	80	57	62	0	273
Opponents	98	100	113	108	0	419
TEAM STATIS	STICS			Duke	Орр	onents
SCORING				273		419
Points Per G	Same			24.8		38.1
FIRST DOWNS				237		247
Rushina				93		121
Passing				118		111
Penalty				26		15
RUSHING YA	RDAGE			1,728		2,345
Yards gaine		ı		2,138		2,669
Yards lost ru				410		324
Rushing Att				438		462
Average Per	-			3.9		5.1
Average Per				157.1		213.2
TDs Rushing				19		31
PASSING YAI				2,449		2,548
Comp-Att-In			220)-391-19	18	4-321-9
Average Per				6.3		7.9
Average Per				11.1		13.8
Average Per				222.6		231.6
TDs Passing				11		22
TOTAL OFFEI				4,177		4,893
Total Plays				829		783
Average Pe				5.0		6.2
Average Pe				379.7		444.8
KICK RETURNS		S		35-704		25-550
PUNT RETURN				18-170		16-12
INT RETURNS:	#-Yards			9-36		19-207
INT RETURNS:				9-36 20.1		19-207 22.0
KICK RETURN	AVERAGE			20.1		22.0
KICK RETURN PUNT RETURN	AVERAGE I AVERAG			20.1 9.4		22.0
KICK RETURN PUNT RETURN INT RETURN A	AVERAGE I AVERAG IVERAGE			20.1 9.4 4.0		22.0 0.8 10.9
KICK RETURN PUNT RETURN INT RETURN A FUMBLES-LOS	AVERAGE I AVERAG IVERAGE T			20.1 9.4 4.0 26-20		22.0 0.8 10.9 16-11
KICK RETURN PUNT RETURN INT RETURN A FUMBLES-LOS PENALTIES-Ya	AVERAGE I AVERAG VERAGE T rds			20.1 9.4 4.0 26-20 62-566		22.0 0.8 10.9 16-11 59-589
KICK RETURN PUNT RETURN INT RETURN A FUMBLES-LOS PENALTIES-Ya Average Per	AVERAGE I AVERAG VERAGE T rds			20.1 9.4 4.0 26-20 62-566 51.5		22.0 0.8 10.9 16-11 59-589 53.5
PUNT RETURN PUNT RETURN INT RETURN A FUMBLES-LOS PENALTIES-Yal Average Per PUNTS-Yards	AVERAGE VERAGE T rds Game			20.1 9.4 4.0 26-20 62-566 51.5 4-2,276		22.0 0.8 10.9 16-11 59-589 53.5 3-2,175
PUNT RETURN INT RETURN A FUMBLES-LOS PENALTIES-Yai Average Per PUNTS-Yards Average Per	AVERAGE I AVERAGE VERAGE T rds Game			20.1 9.4 4.0 26-20 62-566 51.5 4-2,276 42.1		22.0 0.8 10.9 16-11 59-589 53.5 3-2,175 41.0
KICK RETURN PUNT RETURN INT RETURN A FUMBLES-LOS PENALTIES-Yal Average Per PUNTS-Yards Average Per Net punt average	AVERAGE VERAGE T rds Game Punt erage		54	20.1 9.4 4.0 26-20 62-566 51.5 4-2,276 42.1 41.2	5	22.0 0.8 10.9 16-11 59-589 53.5 3-2,175 41.0 35.6
KICK RETURN PUNT RETURN A FUMBLES-LOS PENALTIES-Yai Average Per PUNTS-Yards Average Per Net punt ave KICKOFFS-Yard	AVERAGE I AVERAGE T rds Game Punt erage ds		54	20.1 9.4 4.0 26-20 62-566 51.5 4-2,276 42.1 41.2 4-3,251	5	22.0 0.8 10.9 16-11 59-589 53.5 3-2,175 41.0 35.6 6-4,792
KICK RETURN PUNT RETURN INT RETURN A FUMBLES-LOS PENALTIES-Yai Average Per Net punt avi KICKOFFS-Yari Average Per	AVERAGE I AVERAGE T rds Game Punt erage ds Kick		54	20.1 9.4 4.0 26-20 62-566 51.5 4-2,276 42.1 41.2 4-3,251 60.2	5	22.0 0.8 10.9 16-11 59-589 53.5 3-2,175 41.0 35.6 6-4,792 63.1
KICK RETURN PUNT RETURN INT RETURN A FUMBLES-LOS PENALTIES-Ya Average Per PUNTS-Yards Average Per Net punt av KICKOFFS-Yard Average Per Net kick ave	AVERAGE I AVERAGE T rds Game Punt erage ds Kick	E	54	20.1 9.4 4.0 26-20 62-566 51.5 4-2,276 42.1 41.2 4-3,251 60.2 41.7	5	22.0 0.8 10.9 16-11 59-589 53.5 3-2,175 41.0 35.6 6-4,792 63.1 41.3
KICK RETURN PUNT RETURN INT RETURN A FUMBLES-LOS PENALTIES-Yal Average Per PUNTS-Yards Average Per Net punt ave KICKOFFS-Yar Average Per Net kick ave TIME OF POSS	AVERAGE I AVERAGE T rds Game Punt erage ds Kick erage ESSION/O	E Same	54	20.1 9.4 4.0 26-20 62-566 51.5 4-2,276 42.1 41.2 4-3,251 60.2 41.7 28:34	5	22.0 0.8 10.9 16-11 59-589 53.5 3-2,175 41.0 35.6 6-4,792 63.1 41.3 31:26
RICK RETURN PUNT RETURN INT RETURN A FUMBLES-LOS PENALTIES-Yal Average Per PUNTS-Yards Average Per Net punt ave KICKOFFS-Yari Average Per Net kick ave TIME OF POSS 3RD-DOWN CO	AVERAGE I AVERAGE T rds Game Punt erage ds Kick erage ESSION/Conversion	E Same	54	20.1 9.4 4.0 26-20 62-566 51.5 4-2,276 42.1 41.2 4-3,251 60.2 41.7 28:34 65/168	5	22.0 0.8 10.9 16-11 59-589 53.5 3-2,175 41.0 35.6 6-4,792 63.1 41.3 31:26 64/155
KICK RETURN PUNT RETURN INT RETURN A FUMBLES-LOS PENALTIES-Yal Average Per Net punt ave KICKOFFS-Yar Average Per Net kick ave TIME OF POSS 3RD-DOWN Co	AVERAGE I AVERAGE T rds Game Punt erage ds Kick erage ESSION/Conversion	E Same s	54	20.1 9.4 4.0 26-20 62-566 51.5 4-2,276 42.1 41.2 4-3,251 60.2 41.7 28:34 65/168 39%	5	22.0 0.8 10.9 16-11 59-589 53.5 3-2,175 41.0 35.6 6-4,792 63.1 41.3 31:26 64/155 41%
KICK RETURN PUNT RETURN INT RETURN INT RETURN FUMBLES-LOS PENALTIES-Ya Average Per PUNTS-Yards Average Per Net punt ave KICKOFFS-Yard Average Per Net kick ave TIME OF POSS 3RD-DOWN Co 3rd-DOWN Co	AVERAGE I AVERAGE T rds Game Punt erage ds Kick erage ESSION/Conversion ct	E Same s	54	20.1 9.4 4.0 26-20 62-566 51.5 4-2,276 42.1 41.2 4-3,251 60.2 41.7 28:34 65/168 39% 11/23	5	22.0 0.8 10.9 16-11 59-589 53.5 3-2,175 41.0 35.6 6-4,792 63.1 41.3 31:26 64/155 41% 14/21
KICK RETURN PUNT RETURN INT RETURN INT RETURN INT RETURN FUMBLES-VOS PENALTIES-YA Average Per Net punt aw KICKOFFS-Yard Average Per Net kick ave TIME OF POSS 3RD-DOWN Co 3rd-Down Po 4th-Down Po	AVERAGE I AVERAGE T rds Game Punt erage ds Kick erage ESSION/Conversion ct	E Same s	54	20.1 9.4 4.0 26-20 62-566 51.5 4-2,276 42.1 41.2 4-3,251 60.2 41.7 28:34 65/168 39% 11/23 48%	5	22.0 0.8 10.9 16-11 59-589 53.5 3-2,175 41.0 35.6 6-4,792 63.1 41.3 31:26 64/155 41% 14/21 67%
KICK RETURN PUNT RETURN INT RETURN A FUMBLES-LOS PENALTIES-Ya Average Per PUNTS-Yards Average Per Net punt av KICKOFFS-Yar Average Per Net kick ave TIME OF POSS 3RD-DOWN Co 3rd-Down Pi ATH-DOWN Co 4th-Down Po SACKS BY-Yard	AVERAGE I AVERAGE T rds Game Punt erage ds Kick erage ESSION/Conversion ct	E Same s	54	20.1 9.4 4.0 26-20 62-566 51.5 4-2,276 42.1 41.2 4-3,251 60.2 41.7 28:34 65/168 39% 11/23 48% 31-197	5	22.0 0.8 10.9 16-11 59-589 53.5 3-2,175 41.0 35.6 6-4,792 63.1 41.3 31:26 64/155 41% 14/21 67% 37-195
KICK RETURN PUNT RETURN INT RETURN A FUMBLES-LOS AVERAGE PER PUNTS-YARDS AVERAGE PER NET PUNTS-YARDS AVERAGE PER NET WITH AVER AVERAGE PER NET WITH AVER AVERAGE PER NET WITH AVER AVERAGE PER AVER AVERAGE PER AVER AVER AVER AVER AVER AVER AVER AV	AVERAGE I AVERAGE T rds Game Punt erage ds Kick erage ESSION/Conversion ct universion ct	E Same s	54	20.1 9.4 4.0 26-20 62-566 51.5 4-2,276 42.1 41.2 4-3,251 60.2 41.7 28:34 65/168 39% 11/23 11/23 48% 31-197 0	5	22.0 0.8 10.9 16-11 59-589 53.5 41.0 35.6 6-4,792 63.1 41.3 31:26 64/155 41% 14/21 67% 37-195
KICK RETURN PUNT RETURN INT RETURN A FUMBLES-LOS PENALTIES-Yal Average Per Net punt ave KICKOFFS-Yar Average Per Net kick ave TIME OF POSS 3RD-DOWN Co 3rd-Down Pe 4th-Down Pe 4th-Down Pe MICKOFFS-Yar MISC YARDS TOUCHDOWNS	AVERAGE I AVERAGE I T rds Game Punt erage ds Kick erage ESSION/Conversion ct inversion ct ds SCORED	Game s	54	20.1 9.4 4.0 26-20 62-566 51.5 4-2,276 42.1 41.2 4-3,251 60.2 41.7 28:34 65/168 39% 11/23 48% 31-197 0 33	5	22.0 0.8 10.9 16-11 59-589 53.5 3-2,175 41.0 35.6 6-4,792 63.1 41.3 31:26 64/155 41% 14/21 67% 37-195 0 56
KICK RETURN PUNT RETURN INT RETURN INT RETURN FUMBLES-LOS PENALTIES-Ya Average Per PUNTS-Yards Average Per Net punt av KICKOFFS-Yar Average Per Net kick ave TIME OF POSS 3rd-Down Poss Average Per 4TH-DOWN Co 4th-Down Poss ACKS BY-Yard MISC YARDS TOUCHDOWNSFIELD GOALS	AVERAGE I AVERAGE I Trds Game Punt erage ds Kick erage ESSION/Conversion ct inversion ct ATTEMPT	Game s	54	20.1 9.4 4.0 26-20 62-566 51.5 4-2,276 42.1 41.2 4-3,251 60.2 41.7 28:34 65/168 39% 11/23 48% 31-197 0 33 13-15	5	22.0 0.8 10.9 16-11 59-589 53.5 3-2,175 41.0 35.6 6-4,792 63.1 41.3 31:26 64/155 41% 14/21 67% 37-195 0 56 10-13
KICK RETURN PUNT RETURN INT RETURN INT RETURN INT RETURN FUMBLES-LOS PENALTIES-Ya Average Per Net punt aw KICKOFFS-Yard Average Per Net kick ave TIME OF POSS 3RD-DOWN CO 4th-DOWN CO 4th-DOWN CO 4th-DOWN CO TOUCHDOWNS FIELD GOALS- ON-SIDE KICK	AVERAGE I AVERAGE I AVERAGE T rds Game Punt erage dds Kick erage ESSION/Conversion ct inversion ct ds SCORED ATTEMPT: S	Game s	5	20.1 9.4 4.0 26-20 62-566 51.5 4-2,276 42.1 41.2 4-3,251 60.2 41.7 28:34 65/168 39% 31/23 48% 31-197 0 0 33 33 33 33 13-15 0-1	70	22.0 0.8 10.9 16-11 59-589 53.5 53.5 33-2,175 41.0 35.6 64-4,792 63.1 14/21 67% 37-195 0 0 10-13
KICK RETURN PUNT RETURN INT RETURN INT RETURN FUMBLES-LOS PENALTIES-Ya Average Per PUNTS-Yards Average Per Net punt av KICKOFFS-Yar Average Per Net kick ave TIME OF POSS 3rd-Down Poss Average Per 4TH-DOWN Co 4th-Down Poss ACKS BY-Yard MISC YARDS TOUCHDOWNSFIELD GOALS	AVERAGE I AVERAGE I AVERAGE I T rds Game Punt erage ds Kick erage ESSION/C inversion ct inversion ct ds SCORED ATTEMPT S DRES DRES	Game s s	5	20.1 9.4 4.0 26-20 62-566 51.5 4-2,276 42.1 41.2 4-3,251 60.2 41.7 28:34 65/168 39% 11/23 48% 31-197 0 33 13-15	7(37-4-	22.0 0.8 10.9 16-11 59-589 53.5 3-2,175 41.0 35.6 6-4,792 63.1 41.3 31:26 64/155 41% 14/21 67% 37-195 0 56 10-13

RUSHING									
Player	G	Att	Gain	Loss	Net	Avg	TD	Lg	Avg/G
M. Durant	11	120	837	20	817	6.8	8	64	74.3
D. Jackson	11	161	723	41	682	4.2	5	65	62.0
J. Waters	11	16	103	3	100	6.2	2	70	9.1
C. Brice	11	91	311	218	93	1.0	1	23	8.5
L. Diamont	1	12	65	5	60	5.0	0	23	60.0
E. Pancol	11	4	31	11	20	5.0	1	22	1.8
G. Holmberg	6	23	64	55	9	0.4	1	12	1.5
N. Gray	10	2	3	0	3	1.5	0	2	0.3
D. Karlin	1	1	1	0	1	1.0	1	1	1.0
J. Calhoun	11	1	0	4	-4	-4.0	0	0	-0.4
C. Katrenick	1	3	0	6	-6	-2.0	0	0	-6.0
PASSING									
Player	G	Effic	:	C-A-I	Po	t Y	ds TD	Lg	Avg/G
C. Brice	11	107.47	19	3-352-15	54.	8 217	70 10	55	197.3
G. Holmberg	6	110.10)	18-25-2	72.	0 1	61 0	17	26.8
L. Diamont	1	77.40)	5-8-1	62.	5	38 0	17	38.0
C. Katrenick	1	178 67	7	2-3-0	66	7 4	10 0	28	40.0

1-1-0 100.0

1-1-0 100.0

0-1-1 0.0

11 0

-0.6

10 192.40

11 673.60

11 -200.00

N. Gray

D. Jackson

J. Calhoun

J. Waters

RECEIVING							
Player	G	No.	Yds	Avg	TD	Lg	Avg/G
J. Calhoun	11	39	349	8.9	2	34	31.7
J. Bobo	11	32	358	11.2	1	26	32.5
N. Gray	10	29	285	9.8	2	24	28.5
E. Pancol	11	24	241	10.0	1	55	21.9
D. Smith	10	16	235	14.7	1	44	23.5
J. Garner	10	13	274	21.1	2	52	27.4
J. Marwede	11	13	145	11.2	1	55	13.2
D. Harding Jr.	11	12	160	13.3	0	31	14.5
M. Durant	11	12	107	8.9	1	30	9.7
D. Jackson	11	10	85	8.5	0	47	7.7
D. Philyaw-Johns	on 9	7	96	13.7	0	34	10.7
J. Roberton	11	4	25	6.2	0	13	2.3
N. Dalmolin	9	3	42	14.0	0	17	4.7
M. Bowen-Sims	7	3	36	12.0	0	13	5.1
D. Carter	11	1	11	11.0	0	11	1.0
M. Birmingham	9	1	7	7.0	0	7	0.8

SCORING									
Player	TD	FG	Kick	Rush	Rcv	Pass	Dxp	Saf	Pts
C. Ham	0	13-15	30-32	0-0	0	0-0	0	0	69
M. Durant	9	0-0	0-0	0-0	0	0-0	0	0	54
D. Jackson	5	0-0	0-0	0-0	0	0-0	0	0	30
E. Pancol	2	0-0	0-0	0-0	0	0-0	0	0	12
J. Waters	2	0-0	0-0	0-0	0	0-0	0	0	12
J. Garner	2	0-0	0-0	0-0	0	0-0	0	0	12
J. Calhoun	2	0-0	0-0	0-0	0	0-0	0	0	12
N. Gray	2	0-0	0-0	0-0	0	0-0	0	0	12
C. Brice	1	0-0	0-0	1-1	0	0-0	0	0	8
S. Heyward	- 1	0-0	0-0	0-0	0	0-0	0	1	8
D. Mausi	1	0-0	0-0	0-0	0	0-0	0	0	6
J. Stinson	1	0-0	0-0	0-0	0	0-0	0	0	6
D. Smith	1	0-0	0-0	0-0	0	0-0	0	0	6
J. Bobo	1	0-0	0-0	0-0	0	0-0	0	0	6
J. Marwede	- 1	0-0	0-0	0-0	0	0-0	0	0	6
D. Karlin	1	0-0	0-0	0-0	0	0-0	0	0	6
G. Holmberg	1	0-0	0-0	0-0	0	0-0	0	0	6
J. Lewis	0	0-0	0-0	0-0	0	0-0	1	0	2

Player	No.	Yds	Ava	La	TB	FC	i20	50÷	Blk
P. Wilson	53	2,276	42.9	70	2	14	21	12	1
KICKOFF RETU	DNC								
Plaver	No.		Yds		Ava		TD		La
D. Philyaw-Johns			349		9.4		0		39
J. Stinson	17		355		0.9		0		40
PUNT RETURNS	5								
Player	No.		Yds	-	Avg		TD		Lg
J. Robertson	7		55		7.9		0		21
J. Blackwell	5		35		7.0		0		13
J. Bobo	2		6		3.0		0		9
J. Calhoun	2		3		1.5		0		3
D. Harding Jr.	1		15	1	5.0		0		0
I. Fisher-Smith	1		24	2	4.0		0		(
D. Mausi	0		32		0.0		1		32
INTERCEPTION	-								
Player	No.		Yds		Avg		TD		Lg
M. Carter II	2		33		6.5		0		33
J. Lewis	2		0		0.0		0		0
R. Shelton II	1		3		3.0		0		3
M. Gilbert	1		0		0.0		0		(
N. Thompson	1		0		0.0		0		(
L. Young IV	1		0		0.0		0		(
L. Johnson	- 1		0		0.0		0		0

FIELD GO	ALS								
Player	FGM-A	Pct	1-19	20-29	30-394	0-49	50+	Lg	Blk
C. Ham	13-15	86.7	0-0	5-5	5-6	3-4	0-0	47	0

TOTAL OFFENS	E LEAD	ERS				
Player	G	Plays	Rush	Pass	Total	Avg/G
C. Brice	11	443	93	2170	2263	205.7
M. Durant	11	120	817	0	817	74.3
D. Jackson	11	162	682	29	711	64.6
G. Holmberg	6	48	9	161	170	28.3
J. Waters	11	16	100	0	100	9.1

ALL PURPOSE YAR	ALL PURPOSE YARDAGE LEADERS											
Player	G	Rush	Rec	PR	KOR	IR	Total	Avg/G				
M. Durant	11	817	107	0	0	0	924	84.0				
D. Jackson	11	682	85	0	0	0	767	69.7				
D. Philyaw-Johnson	9	0	96	0	349	0	445	49.4				
J. Bobo	11	0	358	6	0	0	364	33.1				
.l Stinson	11	0	0	0	355	0	355	32.3				

Player	G	UA	Α	Tot	TFL/Yds	Sacks/Yds	PBU
S. Heyward	11	49	31	80	8.5-25	3.0-11	0
M. Waters	11	46	25	71	7.0-16	1.0-6	7
C. Rumph II	11	25	28	53	12.5-70	8.0-54	1
J. Lewis	11	25	21	46	3.5-3	0.0-0	10
V. Dimukeje	11	23	21	44	11.5-61	7.5-54	1
N. Thompson	11	33	10	43	1.0-2	0.0-0	0
M. Carter II	11	26	15	41	3.0-8	0.0-0	8
D. Tangelo	11	24	16	40	4.0-14	2.0-11	1

CAUSED FUMBLES

D. Tangelo 3, V. Dimukeje 2, C. Rumph II 1, L. Young IV 1, L. Johnson 1, C. Hood 1

FUMBLE RECOVERIES

D. Jordan 3, S. Heyward 1, C. Rumph II 1, V. Dimukeje 1, N. Thompson 1, D. Tangelo 1, L. Johnson 1, C. Hood 1, J. Stinson 1

DUKE FOOTBALL 2023 MEDIA GUIDE

2021

Overall Record: 3-9 ACC: 0-8 (6th/Coastal)

Head Coach: David Cutcliffe

Assistant Coaches: Zac Roper (Deputy HC/TE), Trooper Taylor (Assoc. HC/CB), Ben Albert (Co-DC/DL), Re'quan Boyette (Co-OC/WR), Jeff Faris (Co-OC/OB), Matt Guerrieri (Co-DC/Recruiting Coordinator [D]/DS), Kirk Benedict (Special Teams & Defense), Greg Frey (Offensive Recruiting Coord./OL), Calvin Magree (RB), Sam McGrath (LB)

Starting Lineup: OFFENSE: OB Gunnar Holmberg, RB Mataeo Durant, TE Jake Marwede, WR Jake Bobo, WR Jalon Calhoun, WR Eli Pancol (6) or Darrell Harding Jr. (5), LT Graham Barton, LG Maurice McIntyre, C Jack Wohlabaugh, RG Jacob Monk, RT John Gelotte (9) or Carson Van Lynn (3); DEFENSE: DE R.J. Oben, DT Gary Smith III, DT DeWayne Carter, DE Ben Frye, MLB Shaka Heyward, WLB Dorian Mausi, CB Leonard Johnson, CB Josh Blackwell, S Jaylen Stinson (5) or Jalen Alexander (5), S Nate Thompson (6) or J'Marick Woods (4), S Lummie Young IV; SPECIAL TEAMS: K Charlie Ham, P Porter Wilson, LS John Taylor Captains: Jake Bobo, DeWayne Carter, Gunnar Holmberg, Leonard Johnson | Team MVP: Mataeo Durant

All-ACC: Mataeo Durant¹, Jake Bobo³, DeWayne Carter³, Shaka Heyward³, Jacob Monk^{HM}, Jaylen Stinson^{HM}, Jack Wohlabuagh^{HM}

All-America: - | Academic All-America: Jackson Hubbard¹

Freshman All-America: — Miscellaneous Awards: —

S 3	Charlotte	Α	L	28-31	14,125	CHAR WR Byrd GW 11-yard TD pass from QB Reynolds (1:11; 4th); Durant 29-255 rushing & 3 TD (Duke single-game rushing yards record)
S 10	N.C. A&T	Н	W	45-17	18,091	Holmberg 20-27, 270 yards + 5-30 rushing & 2 TDs; Durant 3 rushing TDs; Heyward 16 tackles
S 18	Northwestern	Н	W	30-23	12,323	Duke 27 unanswered points to open game; Durant 22-102 rushing & 1 TD; Holmberg 31-44, 314 yards & 1 TD; Duke 558 total yards
S 25	Kansas	Н	W	52-33	19,128	Durant 21-124 rushing & 1 TD; Holmberg 22-29, 328 yards & 1 TD; KAN OB Bean 19-32, 323 yards & 1 TD; Total offense: Duke 607, KAN 530
0 2	North Carolina	Α	L	7-38	45,812	UNC 24 unanswered points to open game; UNC WR Downs 13-168 receiving & 1 TD; Durant 19-114 rushing; Calhoun 6-103 receiving & 1 TD
0 9	Georgia Tech	Н	L	27-31	11,849	GT WR Sanders GW 36-yard pass from QB Sims (:51; 4th); Durant 43-152 rushing & 1 TD (Duke single-game rushing attempts record)
0 16	Virginia	Α	L	0-48	38,489	UVA QB Armstrong 25-45, 364 yards & 2 TDs; UVA LB Jackson 11 tackles, 4.0 TFL, 1.0 sack; Young IV 10 tackles; Total offense: Duke 325, UVA 528
0 30	Wake Forest	Α	L	7-45	31,613	WF OB Hartman 24-37, 402 yards & 3 TDs; Durant 20-103 rushing; Halftime: WF 28, Duke 0; Total offense: Duke 315, WF 677
N 6	Pittsburgh	Н	L	29-54	20,693	PITT OB Pickett 28-43, 416 yards & 3 TDs; PITT WR Addison 7-171 receiving & 1 TD; Holmberg 16-23, 174 yards & 1 TD
N 13	Virginia Tech	Α	L	17-48	56,730	VT RB Blackshear 12-117 rushing & 1 TD; VT QB Burmeister 9-15, 215 yards & 3 TD; Moore 6-12, 63 yards & 1 TD + 17-113 rushing & 1 TD
N 18	Louisville	Н	L	22-62	8,493	LOU QB Cunningham 18-25, 303 yards & 5 TD + 11-224 rushing & 2 TD; Bobo 9-102 receiving; Total offense: Duke 458, LOU 687
N 27	Miami	Н	L	10-47	17,391	MIA OB Van Dyke 34-49, 381 yards & 3 TD; MIA scored game's final 44 points (trailed 10-3); Johnson 13 tackles, 1.0 TFL, 1 CF & 1 PBU

	1st	2nd	3rd	4th	OT	Total
Duke	60	81	69	64	0	274
Opponents	100	170	104	103	0	477
.,,						
TEAM STATIS	STICS			Duke	Орр	onents
SCORING				274		477
Points Per G	ame			22.8		39.8
FIRST DOWNS				267		289
Rushing				111		114
Passing				131		155
Penalty				25		20
RUSHING YA	RDAGE			2,157		2,474
Yards gaine		п		2,479		2,694
Yards lost ru		9		322		220
Rushing Att				524		468
Average Per				4.1		5.3
Average Per				179.8		206.2
TDs Rushing				22		26
PASSING YAI				2,855		3,741
Comp-Att-In			26	5-410-9	24	1-405-8
Average Per				7.0		9.2
Average Per				10.8		15.5
				237.9		
Average Per				231.9		311.8 32
TDs Passing						
TOTAL OFFEI				5,012		6,215
Total Plays				934		873
Average Pe				5.4		7.1
Average Pe				417.7		517.9
KICK RETURNS				43-995		19-288
PUNT RETURN				15-127		26-221
INT RETURNS:				8-101		9-115
KICK RETURN				23.1		15.2
PUNT RETURN				8.5		8.5
INT RETURN A				12.6		12.8
FUMBLES-LOS				21-12		21-6
PENALTIES-Ya				78-740		77-643
Average Per	Game			61.7		53.6
PUNTS-Yards				51-2,732		17-1,947
Average Per				44.8		41.4
Net punt av				40.2		37.1
KICKOFFS-Yar			6	0-3,372	9	91-5,601
Average Per				56.2		61.5
Net kick ave				37.4		38.5
TIME OF POSS				29:19		29:31
3RD-DOWN Co		ns		86/204		84/175
3rd-Down Po				42%		48%
4TH-DOWN Co	nversio	15		11/29		9/13
4th-Down P	ct			38%		69%
SACKS BY-Yard	1s			21-122		27-181
MISC YARDS				0		0
TOUCHDOWNS	SCORE)		33		60
FIELD GOALS-	ATTEMP	rs		14-21		20-23
ON-SIDE KICK	S			1-1		0-0
RED-ZONE SCO			(31-4	3) 72%	(51-5	5) 93%
RED-ZONE TOU		NS		3) 47%		5) 67%
PAT-ATTEMPTS		-		3) 97%		0) 95%
-						

RUSHING Player	G	Att	Gain	Loss	Net	Avg	TD	La	Avg/G
M. Durant	12	255	1,317	76	1,241	4.9	9	59	103.4
G. Holmberg	11	88	298	137	161	1.8	6	26	14.6
R. Leonard	7	47	230	57	173	3.7	2	35	24.7
Jo. Moore	10	44	244	23	221	5.0	3	40	22.1
J. Waters	10	39	206	9	197	5.1	1	30	19.7
J. Coleman	9	11	19	5	14	1.3	0	5	1.6
N. Kyei-Donkor	5	10	20	2	18	1.8	0	5	3.6
Tr. Davis	3	9	29	0	29	3.2	0	6	9.7
Ja. Moore	11	5	12	0	12	2.4	0	5	1.1
L. Diamont	2	4	48	0	48	12.0	0	38	24.0
N. Montgomery	9	3	28	0	28	9.3	0	16	3.1
J. Calhoun	12	2	13	0	13	6.5	1	7	1.1
P. Wilson	12	2	11	1	10	5.0	0	11	0.8
D. Carter	12	1	0	1	-1	-1.0	0	0	-0.1
J. Robertson	12	1	4	0	4	4.0	0	4	0.3
PASSING									

PASSING								
Player	G	Effic	C-A-I	Pct	Yds	TD	Lg	Avg/G
G. Holmberg	11	130.3	217-324-8	67.0	2,358	7	80	214.4
R. Leonard	7	113.4	37-62-1	59.7	381	1	39	54.4
Jo. Moore	10	106.7	9-19-0	47.4	95	1	36	9.5
L. Diamont	2	125.5	2-3-0	66.7	21	0	17	10.5

RECEIVING							
Player	G	No.	Yds	Avg	TD	Lg	Avg/G
J. Bobo	12	74	794	10.7	1	48	66.2
J. Calhoun	12	56	718	12.8	3	80	59.8
M. Durant	12	27	256	9.5	2	53	21.3
E. Pancol	12	17	233	13.7	1	28	19.4
J. Robertson	12	17	115	6.8	0	18	9.6
J. Marwede	12	16	140	8.8	0	33	11.7
N. Dalmolin	12	15	121	8.1	1	28	10.1
D. Harding Jr.	12	12	141	11.8	0	50	11.8
J. Garner	12	10	119	11.9	0	30	9.9
J. Waters	10	6	76	12.7	1	43	7.6
M. Bowen-Sims	7	5	40	8.0	0	14	5.7
C. Finney	12	5	101	20.2	0	39	8.4
N. Kyei-Donkor	5	3	0	0.0	0	4	0.0
Tr. Davis	3	1	0	0.0	0	0	0.0
S. Hagans	4	1	5	5.0	0	5	1.3

SCORING									
Player	TD	FG	Kick	Rush	Rcv	Pass	Dxp	Saf	Pts
C. Ham	0	14-20	32-32	0-0	0	0-0	0	0	74
M. Durant	11	0-0	0-0	0-0	0	0-0	0	0	66
G. Holmberg	6	0-0	0-0	0-0	0	0-0	0	0	36
J. Calhoun	4	0-0	0-0	0-0	0	0-0	0	0	24
Jo. Moore	3	0-0	0-0	0-0	0	0-0	0	0	18
J. Waters	2	0-0	0-0	0-0	0	0-0	0	0	12
J. Stinson	2	0-0	0-0	0-0	0	0-0	0	0	12
R. Leonard	2	0-0	0-0	0-0	0	0-0	0	0	12
J. Bobo	1	0-0	0-0	0-0	0	0-0	0	0	6
E. Pancol	1	0-0	0-0	0-0	0	0-0	0	0	6
N. Dalmolin	1	0-0	0-0	0-0	0	0-0	0	0	6

PUNTING									
Player	No.	Yds	Avg	Lg	TB	FC	i20	50+	Blk
P. Wilson	61	2,732	44.8	69	3	16	22	17	0

KICKOFF RETU	JRNS				
Player	No.	Yds	Avg	TD	Lg
J. Stinson	34	818	24.1	2	94
S. Hagans	5	109	21.8	0	30
Tr. Davis	2	47	23.5	0	28
G. Anderson	1	8	8.0	0	8
J. Robertson	1	13	13.0	0	13
PUNT RETURN	S				
Player	No.	Yds	Avg	TD	Lg
S. Boylan	8	73	9.1	0	22
J. Blackwell	7	54	7.7	0	29
INTERCEPTION	IS				
Player	No.	Yds	Avg	TD	Lq
J. Lewis	2	35	17.5	0	26
L. Johnson	2	30	15.0	0	23
S. Heyward	1	26	26.0	0	26
R. Oben	1	8	8.0	0	8
L. Young IV	1	2	2.0	0	2
N. Thompson	1	0	-	0	-

FIELD GOALS	;								
Player	FGM-A	Pct	1-19	20-29	30-39	40-49	50+	Lg	Blk
C. Ham	14-20	70.0	0-0	7-7	4-6	2-4	1-3	50	0
M. Alswanger	0-1	-	0-0	0-1	0-0	0-0	0-0	-	0

TOTAL OFFENS	E LEAD	ERS				
Player	G	Plays	Rush	Pass	Total	Avg/G
G. Holmberg	11	412	161	2,358	2,519	229.0
M. Durant	12	255	1,241	0	1,241	103.4
R. Leonard	7	109	173	381	554	79.1
Jo. Moore	10	63	221	95	316	31.6
J. Waters	10	39	197	0	197	19.7
L. Diamont	2	7	48	21	69	34.5
Tr. Davis	3	9	29	0	29	9.7

II. Davis	3	,	,	29	U		29	9.1
ALL PURPOSE	YARDA	GE LEAD	ERS					
Player	G	Rush	Rec	PR	KOR	IR	Total	Avg/G
M. Durant	12	1,241	256	0	0	0	1,497	124.8
J. Stinson	12	0	0	0	818	0	818	68.2
J. Bobo	12	0	794	0	0	0	794	66.2
J. Calhoun	12	13	718	0	0	0	731	60.9
J. Waters	10	197	76	0	0	0	273	27.3
E. Pancol	12	0	233	0	0	0	233	19.4

0 0

TACKLE LEADERS							
Player	G	UA	Α	Tot	TFL/Yds	Sacks/Yds	PBU
S. Heyward	12	38	60	98	11.5-27	3-11	1
L. Young IV	10	31	33	64	1-10	1-10	7
D. Johnson	12	29	32	61	1-4	0-0	2
D. Mausi	12	23	36	59	2-7	0.5-3	1
J. Stinson	12	28	15	43	1-1	0-0	3
J. Alexander	12	33	9	42	2-6	0-0	5
B. Fyre	12	23	19	42	6.5-37	2-23	2
N. Thompson	8	22	18	40	1.5-5	0.5-2	2
D. Carter	12	14	23	37	7.5-34	4.5-29	3
J. Blackwell	12	23	12	35	1-2	0-0	7

CAUSED FUMBLES

Jo. Moore

10 221

D. Carter 4, R. Oben 3, L. Young IV 2, C Campbell 1, A. Craig 1, D. Johnson 1, D. Mausi 1, D. Long 1, R. Smith 1

FUMBLE RECOVERIES

B. Frye 2, B. Johnson 1, D. Johnson 1, J. Franklin 1, T. Davis 1

2022

Overall Record: 9-4 ACC: 5-3 (t2nd/Coastal)

Head Coach: Mike Elko

Assistant Coaches: Kevin Johns (OC/OB), Robb Smith (DC/LB), Jess Simpson (Co-DC/DL), Trooper Taylor (Assoc. HC/RB), Ishmael Aristide (CB), Harland Bower (DE), Zohn Burden (Pass Game Coordinator/WR), Adam Cushing (Run Game Coordinator/OL), Patrick Dougherty (Special Teams Coordinator/TE), Lyle Hemphill (S)

Starting Lineup: OFFENSE: OB Riley Leonard, RB Jordan Waters (9) or Jaylen Coleman (4), TE Nicky Dalmolin (10) or Cole Finney (3), WR Jalon Calhoun, WR Eli Pancol (8) or Sahmir Hagans (5), WR Jordan Moore, LT Graham Barton, LG Chance Lytle (7) or Maurice McIntyre (6), C Jake Burns (8) or Jacob Monk (5), RG Jacob Monk (5) or Chance Lytle (5) or Justin Pickett (3), RT Andre Harris Jr., DEFENSE: DE R.J. Oben, DT Ja'Mion Franklin, DT DeWayne Carter, DE Vincent Anthony Jr., MLB Shaka Heyward, WLB Dorian Mausi (6) or Cam Dillon (6), CB Joshua Pickett (8) or Chandler Rivers (5), CB Datrone Young, S Jaylen Stinson, S Darius Joiner, N Brandon Johnson, SPECIAL TEAMS: K Charlie Ham (7) or Todd Pelino (6), P Porter Wilson, LS Evan Deckers, H Jackson Hubbard

Captains: DeWayne Carter, Shaka Heyward, Jacob Monk | Team MVP: Riley Leonard

All-ACC: Graham Barton', DeWayne Carter², Jalon Calhoun^{3,3,HM}, Darius Joiner³, Shaka Heyward^{HM}, Brandon Johnson^{HM}, Riley Leonard^{HM}, Jacob Monk^{HM}, Porter Wilson^{HM}

All-America: DeWayne Carter³, Graham Barton™, Andre Harris Jr.™ | Academic All-America: Darius Joiner²

Freshman All-America: Chandler Rivers^{HM}

Miscellaneous Awards: ACC Coach of the Year (Mike Elko), AFCA Good Works Team (DeWayne Carter), Military Bowl MVP (Riley Leonard)

S 2	Temple	Н	W	30-0	20,722	1st game & win for HC Mike Elko; Leonard 24-30, 328 yards & 2 TDs + 11-64 rushing; Heyward 5 tackles; Total offense: Duke 500, TEM 179
S 10	Northwestern	Α	W	31-23	24,622	Stinson CF at GL + Johnson FR in EZ (Hull rush; 0:12; 4th); Waters 10-91 rushing & 2 TDs; NW RB Hull 17-65 rushing & 1 TD + 14-213 receiving & 1 TD
S 17	North Carolina A&T	Н	W	49-20	32,803	Leonard 11-12, 155 yards & 2 TDs + 5-66 rushing & 2 TDs; Johnson 6 tackles, 2.0 TFL, 1.0 sack & 1 CF; A&T RB Tuten 13-133 rushing;
S 24	Kansas	Α	L	27-35	47,233	KAN QB Daniels 19-23, 324 yards & 4 TDs + 11-83 rushing & 1 TD; Leonard 24-35, 324 yards & 1 TD; Duke TO on downs at KAN 31 (1:15; 4th)
0 1	Virginia	Н	W	38-17	15,152	Leonard 18-24, 129 yards & 1 TD + 9-59 rushing & 2 TDs; Calhoun 6-65 receiving & 1 TD; Heyward 13 tackles; Rushing yards: Duke 248, UVA 93
0 8	Georgia Tech	Α	L ot	20-23	32,041	OT: GT K Stewart 37-yard FG & Ham 52-yard FGA wide left; Dalmolin 2-yard TD pass from Leonard + Ham PAT (0:08; 4th); Hagans 81-yard PR for TD
0 15	North Carolina	Н	L	35-38	40,004	UNC WR Green 8-yard TD pass from Maye (0:16; 4th); Leonard 20-31, 245 yards & 1 TD + 14-130 rushing & 1 TD; Maye 28-38, 380 yards & 3 TDs
0 22	Miami	Α	W	45-21	57,421	Leonard 13-25, 136 yards & 1 TD + 14-61 rushing & 3 TDs; Johnson 9 tackles, 2.0 sacks, 1 FR & 1 INT (TD); Miami 8 TOs (3 INTs & 5 fumbles)
N 4	Boston College	Α	W	38-31	34,092	Leonard 16-24, 158 yards & 1 TD + 13-96 rushing & 1 TD; Ja. Moore 15-82 rushing & 2 TDs; Heyward 12 tackles & 1.0 sack; Duke 5 sacks
N 12	Virginia Tech	Н	W	24-7	20,857	Leonard 19-31, 262 yards & 2 TDs; Robertson 5-81 receiving & 1 TD; Johnson 6 tackles, 2.0 sacks & 1 PBU; VT scoreless over final 48:34
N 19	Pittsburgh	Α	L	26-28	45,362	Jo. Moore PAT rush failed after Coleman 19-yard TD pass from Leonard (0:47; 4th); Jo. Moore 14-199 receiving & 1 TD; Leonard 290 pass yards
N 26	Wake Forest	Н	W	34-31	17,492	Hagans 20-yard TD pass from Leonard + Pelino PAT (2:04; 4th); Joiner INT ends WF final drive (1:22; 4th); Heyward 13 tackles & 1.0 sack
D 28	+UCF	N^1	W	30-13	17,974	Leonard 19-28, 173 yards + 10-63 & 2 TDs; Pelino 3 FGs (22, 48 & 38); Dillon 9 tackles & 2.0 sacks; Joiner 7 tackles, 1.0 sack, 1 CF, 1 FR & 1 PBU
All A	and the Malana Milliana Da	1				

N¹ Annapolis, Md.; + Military Bowl

SCORING Points Per Game FIRST DOWNS Rushing Passing Penalty RUSHING YARDAGE 2, Yards qained rushing Rushing Attempts Average Per Rush Average Per Game TDs Rushing PASSING YARDAGE 3, Comp-Att-Int Average Per Pass Average Per Catch Average Per Game 2 TDs Passing TOTAL OFFENSE TOTAL OFFENSE TOTAL Plays Average Per Pay Average Per Pay Average Per Game 4 KICK RETURNS: #-Yards 13: INT RETURNS: #-Yards 13: INT RETURNS: #-Yards 13: INT RETURNS: #-Yards 14: KICK RETURN AVERAGE PUNT RETURN AVERAGE FUMBLES-LOST PENALTIES-Yards Average Per Game 4 EVENT RETURN AVERAGE FUMBLES-LOST PENALTIES-Yards Average Per Game PUNTS-Yards 46-1 Average Per Game PUNTS-Yards 46-1 Average Per Game MICKOFFS-Yards Average Per Game PUNTS-Yards 46-1 Average Per Game PUNTS-Yards 46-1 Average Per Fkick Net kick average TIME OF POSSESSION/Game 33-5 AVERAGE TIME OF POSSESSION/Game 33-6 ANG-DOWN Conversions 73 3rd-Down Pct 44-DOWN Conversions 16-4 AH-DOWN Conversions 16-4 AH-DOWN Conversions 16-4 AH-DOWN CONVERSIONS MISC YARDS	133	0 427
TEAM STATISTICS SCORING POINTS PER Game FIRST DOWNS Rushing Passing Penalty RUSHING YARDAGE Z, Yards gained rushing Rushing Attempts Average Per Rush Average Per Game TDS Rushing PASSING YARDAGE 3, Comp-Att-Int 255-40 Average Per Catch Average Per Catch Average Per Game ZDS Passing TOTAL OFFENSE Total Plays Average Per Bays Average Per Game AVICK RETURNS: #-Yards INT RETURNS: #-Yards INT RETURNS: #-Yards INT RETURNS: #-Yards INT RETURNS: #-Yards INT RETURN AVERAGE INT RETURN AVERAGE FUMBLES-LOST PENALTIES-Yards Average Per Game Average Per Game Average Per Game KICK OFFS-Yards Average Per Game INT RETURN AVERAGE INT RETURN AVERAGE FUMBLES-LOST PENALTIES-Yards Average Per Game MICKOFFS-Yards Average Per Game MICKOFFS-Yards Average Per Game INT RETURN AVERAGE FUMBLES-LOST PENALTIES-Yards Average Per Game MICKOFFS-Yards Average Per Game INT RETURN AVERAGE INT	7/	0 421
SCORING Points Per Game FIRST DOWNS Rushing Passing Penalty RUSHING YARDAGE 2, Yards gained rushing Rushing Attempts Average Per Rush Average Per Game 10 TDs Rushing PASSING YARDAGE 3, Comp-Att-Int Average Per Catch Average Per Catch Average Per Game 2 TDs Passing TOTAL OFFENSE 5, Total Plays Average Per Play Average Per Game 4 KICK RETURNS: #-Yards 13 INT RETURNS: #-Yards 13 INT RETURNS: #-Yards 13 INT RETURNS: #-Yards 16 INT RETURN AVERAGE PUNT RETURN AVERAGE FUMBLES-LOST PENALTIES-Yards Average Per Game MICK RETURN AVERAGE FUMBLES-LOST PENALTIES-Yards 68 Average Per Game MICKOFFS-Yards 46-1 Av	76	0 287
Points Per Game FIRST DOWNS Rushing Passing Penalty RUSHING YARDAGE 2, Yards gained rushing Rushing Attempts Average Per Rush Average Per Game TDS Rushing PASSING YARDAGE 3, Comp-Att-Int Average Per Catch Average Per Game TDS Rushing PASSING YARDAGE 3, Comp-Att-Int Average Per Catch Average Per Game TDS Passing TOTAL OFFENSE TOS PASSING TOTAL OFFENSE TOS PASSING TOTAL OFFENSE TOTAL PIAYS Average Per Game 4KICK RETURNS: #-Yards 13INT RETURNS: #-Yards 13INT RETURNS: #-Yards 11NT RETURNS: #-Yards 11NT RETURNS: #-Yards 11NT RETURN AVERAGE PUNT RETURN AVERAGE FUMBLES-LOST PENALTIES-Yards Average Per Game MICKOFFS-Yards Average Per Game MICKOFFS-Yards Average Per Game PUNTS-YardS 46-1 Average Per Game MICKOFFS-YardS Average Per Game TME OF POSSESSION/Game 3RD-DOWN Conversions 73 3rd-Down Pct 4TH-DOWN Conversions 1-4 4TH-DOWN Conversions 1-5 AKCKS BY-Yards 36 MISC YARDS	Duke	Opponents
Points Per Game FIRST DOWNS Rushing Passing Penalty RUSHING YARDAGE 2, Yards gained rushing Rushing Attempts Average Per Rush Average Per Game TDS Rushing PASSING YARDAGE 3, Comp-Att-Int Average Per Catch Average Per Game TDS Rushing PASSING YARDAGE 3, Comp-Att-Int Average Per Catch Average Per Game TDS Passing TOTAL OFFENSE TOS PASSING TOTAL OFFENSE TOS PASSING TOTAL OFFENSE TOTAL PIAYS Average Per Game 4KICK RETURNS: #-Yards 13INT RETURNS: #-Yards 13INT RETURNS: #-Yards 11NT RETURNS: #-Yards 11NT RETURNS: #-Yards 11NT RETURN AVERAGE PUNT RETURN AVERAGE FUMBLES-LOST PENALTIES-Yards Average Per Game MICKOFFS-Yards Average Per Game MICKOFFS-Yards Average Per Game PUNTS-YardS 46-1 Average Per Game MICKOFFS-YardS Average Per Game TME OF POSSESSION/Game 3RD-DOWN Conversions 73 3rd-Down Pct 4TH-DOWN Conversions 1-4 4TH-DOWN Conversions 1-5 AKCKS BY-Yards 36 MISC YARDS	427	287
Rushing Passing Penalty RUSHING YARDAGE 2, Yards gained rushing Rushing Attempts Average Per Rush Average Per Game TDS Rushing PASSING YARDAGE 3, Comp-Att-Int Average Per Catch Average Per Catch Average Per Game 2 TDS Passing TOTAL OFFENSE 5, Total Plays Average Per Bas Average Per Game 4 KICK RETURNS: #-Yards 13INT RETURNS: #-Yards 13INT RETURNS: #-Yards 14INT RETURNS: #-Yards 15INT RETURNS: #-Yards 16INT RETURN AVERAGE 16INT AVERAGE 16INT RETURN AVERAGE 16INT AVERAGE 16INT AVERAGE 16IN	32.8	22.1
Rushing Passing Penalty RUSHING YARDAGE 2, Yards gained rushing Rushing Attempts Average Per Rush Average Per Game TDS Rushing PASSING YARDAGE 3, Comp-Att-Int Average Per Catch Average Per Catch Average Per Game 2 TDS Passing TOTAL OFFENSE 5, Total Plays Average Per Bas Average Per Game 4 KICK RETURNS: #-Yards 13INT RETURNS: #-Yards 13INT RETURNS: #-Yards 14INT RETURNS: #-Yards 15INT RETURNS: #-Yards 16INT RETURN AVERAGE 16INT AVERAGE 16INT RETURN AVERAGE 16INT AVERAGE 16INT AVERAGE 16IN	283	270
Passing Penalty RUSHING YARDAGE Z, Yards gained rushing Rushing Attempts Average Per Rush Average Per Game TDS Rushing PASSING YARDAGE 3, Comp-Att-Int Average Per Catch Average Per Catch Average Per Game TDS Passing TOTAL OFFENSE TOTAL OFFENSE TOTAL PIBYS Average Per Play Average Per Play Average Per Base Average Per Base Average Per Base Average Per Base Average Per Game TIDS Passing TOTAL OFFENSE TOTAL OFFENSE TOTAL OFFENSE TOTAL PIBYS AVERAGE PER BASE AVERAGE PER BASE AVERAGE PER BASE AVERAGE FUNT RETURNS: #-Yards INT RETURNS: #-Yards INT RETURNS: #-Yards INT RETURN AVERAGE INT RETURN AVERAGE FUMBLES-LOST PENALTIES-Yards Average Per Game PUNTS-Yards Average Per Game FUNTS-Yards Average Per Game TIME OF POSSESSION/Game 3RD-DOWN Conversions 73 3rd-Down Pct 44 TH-DOWN Conversions 15 AKKS BY-Yards 36 MISC YARDS	128	99
Penality RUSHING YARDAGE Q: Yards gained rushing Q: Yards gained rushing Rushing Attempts Average Per Rush Average Per Rush Average Per Game TDs Rushing PASSING YARDAGE 3, Comp-Att-Int Average Per Pass Average Per Catch Average Per Game TDs Passing TOTAL OFFENSE Total Plays Average Per Bas Average Per Game 4KICK RETURNS: #-Yards INT RETURNS: #-Yards INT RETURNS: #-Yards INT RETURNS: #-Yards INT RETURNS: #-Yards INT RETURNS: #-Yards INT RETURNS AVERAGE PUNT RETURN AVERAGE FUMBLES-LOST PENALTIES-Yards Average Per Game VICKOFFS-Yards Average Per Game PUNTS-Yards Average Per Game PUNTS-Yards Average Per Game PUNTS-Yards Average Per Game PUNTS-Yards Average Per Game INT RETURN AVERAGE FUMBLES-LOST PENALTIES-Yards Average Per Game PUNTS-Yards Average Per Game PUNTS-Yards Average Per Game TIME OF POSSESSION/Game 33RD-DOWN Conversions 373-d-Down Pct 44TH-DOWN Conversions 46EI AMISC YARDS	128	153
RUSHING YARDAGE Yards gained rushing Rushing Attempts Average Per Rush Average Per Game TDS Rushing PASSING YARDAGE 3, Comp-Att-Int Average Per Game TDS Rushing PASSING YARDAGE 3, Comp-Att-Int Average Per Catch Average Per Game TDS Passing TOTAL OFFENSE TOS PASSING TOTAL OFFENSE TOS PASSING Average Per Play Average Per Play Average Per Game 4KICK RETURNS: #-Yards 13INT RETURNS: #-Yards 11NT RETURNS: #-Yards 11NT RETURNS: #-Yards 11NT RETURNS: #-Yards 11NT RETURNS: #-Yards 11NT RETURNS: #-Yards 12NT RETURN AVERAGE PUNT RETURN AVERAGE FUMBLES-LOST PENALTIES-Yards Average Per Game MINT RETURN AVERAGE FUMBLES-10ST PENALTIES-Yards Average Per Game MINT RETURN AVERAGE FUMBLES-10ST PENALTIES-YardS Average Per Game MINT RETURN AVERAGE INT RETURN AVERAGE FUMBLES-LOST PENALTIES-YardS Average Per Game MINT RETURN AVERAGE TIMB OF POSSESSION/Game 33RD-DOWN Conversions 3rd-Down Pct 44TH-DOWN Conversions 44TH-DOWN Conversions 44TH-DOWN Conversions 44TH-DOWN CONVERSIONS MISC YARDS	27	18
Yards qained rushing Yards lost rushing Rushing Attempts Average Per Rush Average Per Game TDs Rushing PASSING YARDAGE 3, Comp-Att-Int Average Per Catch Average Per Catch Average Per Game TDs Passing TOTAL OFFENSE Total Plays Average Per Fame Average Per Game Average Per Game TOS Passing TOTAL OFFENSE TOTAL O	394	1,576
Yards lost rushing Rushing Attempts Average Per Rush Average Per Game TDS Rushing PASSING YARDAGE 3, Comp-Att-Int 255-40 Average Per Catch Average Per Catch Average Per Game 2 TDS Passing TOTAL OFFENSE 5, Total Plays Average Per Bay Average Per Game 4 KICK RETURNS: #-Yards 31-PUNT RETURNS: #-Yards 11x RETURNS: #-Yards 11x RETURNS: #-Yards 11x RETURNS: #-Yards 11x RETURNS: #-Yards 11x RETURN AVERAGE PUNT RETURN AVERAGE INT RETURN AVERAGE INT RETURN AVERAGE FUMBLES-LOST PENALTIES-Yards Average Per Game 14c-1 Return Average 15x Average Per Game 16x Average Per Game 17x Average Per Game 18x Average Per Game 19x Average Per Game 19x Average Per Game 19x Average Per Game 10x Average Per Game 10x Average Per Game 10x Average Per Game 10x Average Per Funt 10x Ave	,585	1,953
Rushing Attempts Average Per Rush Average Per Game TDS Rushing PASSING YARDAGE 3, Comp-Att-Int 255-40 Average Per Pass Average Per Catch Average Per Catch Average Per Game TDS Passing TOTAL OFFENSE 5, Total Plays Average Per Play Average Per Play Average Per Base Average Per Base Average Per Base Average Per Jase Average Per Jase Average Per Jase KICK RETURNS: #-Yards 13 INT RETURNS: #-Yards 13 INT RETURNS: #-Yards 16 KICK RETURN AVERAGE INT RETURN AVERAGE INT RETURN AVERAGE FUMBLES-LOST PENALTIES-Yards Average Per Game PUNTS-Yards Average Per Game KICKOFFS-Yards Average Per Punt Net punt average KICKOFFS-Yards Average Per Funt Net punt average KICKOFFS-Yards Average Per Kick Net kick average TIME OF POSSESSION/Game 3 RD-DOWN Conversions 3rd-Down Pct 4th-Down Pct 5ACKS BY-Yards 36 MISC YARDS	191	377
Average Per Rush Average Per Game 18 TDs Rushing PASSING YARDAGE 3, Comp-Att-Int 255-40 Average Per Pass Average Per Catch Average Per Game 2 TDs Passing TOTAL OFFENSE 5, Total Plays Average Per Game 4 KICK RETURNS: #-Yards 13 PUNT RETURNS: #-Yards 13 FUNT RETURNS: #-Yards 14 KICK RETURN AVERAGE PUNT RETURN AVERAGE INT RETURN AVERAG	484	425
Average Per Game TDs Rushing PASSING YARDAGE 3, Comp-Att-Int Average Per Pass Average Per Catch Average Per Game TDs Passing TOTAL OFFENSE Total Plays Average Per Game Average Per Game KICK RETURNS: #-Yards INT RETURNS: #-Yards INT RETURNS: #-Yards INT RETURNS: #-Yards INT RETURNS: #-Yards INT RETURNS: #-Yards INT RETURNS: #-Yards INT RETURNS: #-Yards INT RETURNS #-Yards INT RETURN AVERAGE PUNT RETURN AVERAGE FUMBLES-LOST PENALTIES-Yards Average Per Game VINTS-Yards Average Per Game KICK OFFS-Yards Average Per Funt Net punt average KICKOFFS-Yards Average Per Fick Net kick average TIME OF POSSESSION/Game 3RD-DOWN Conversions 73 3rd-Down Pct 44 441H-DOWN Conversions 144 ALSS MISC YARDS	4.9	3.7
TDS Rushing PASSING YARDAGE Comp-Att-Int 255-4(Average Per Pass Average Per Catch Average Per Game TDS Passing TOTAL OFFENSE Total Plays Average Per Game AVERAGE PER Game AVERAGE PER GAME KICK RETURNS: #-Yards INT RETURNS: #-Yards INT RETURNS: #-Yards INT RETURNS: #-Yards INT RETURN AVERAGE PUNT RETURN AVERAGE INT RETURN AVERAGE FUMBLES-LOST PENALTIES-Yards Average Per Game KICK OFFS-Yards Average Per Game MICK OFFS-Yards Average Per Game INT RETURN AVERAGE INT RETURN AVERAGE FUMBLES-LOST PENALTIES-Yards Average Per Game INT RETURN AVERAGE INT RETURNS: #-Yards AVERAGE AVERAGE INT RETURN AVERAGE INT RETURNS: #-Yards AVERAGE AVERAGE INT RETURNS: #-Yards AVERAGE AVERAGE INT RETURNS: #-Yards AVERAGE AVERAGE INT RETURNS: #-Yards AVERAGE AVERAGE INT RETURNS: #-Yards AVERAGE AVERAGE INT RETURNS: #-Yards AVERAGE AVERAGE INT RETURNS: #-Yards AVERAGE AVERAGE INT RETURNS: #-Yards AVERAGE AVERAGE INT RETURNS: #-Yards AVERAGE AVERAGE INT RETURNS: #-Yards AVERAGE AVERAGE AVERAGE AVERAGE INT RETURNS: #-Yards AVERAGE AVERAGE INT RETURNS: #-Yards AVERAGE AVERAGE INT RETURNS: #-Yards AVERAGE AVERAGE INT RETURNS: #-Yards AVERAGE AVERAGE INT RETURNS: #-Yards AVERAGE AVERAGE INT RETURNS: #-Yards AVERAGE AVERAGE AVERAGE AVERAGE INT RETURNS: #-Yards AVERAGE AVERAGE INT RETURNS: #-Yards AVERAGE AVERAGE INT RETURNS: #-Y	84.2	121.2
PASSING YARDAGE 3,	31	10
Comp-Att-Int 255-40	,010	3,345
Average Per Pass Average Per Catch Average Per Game 7DS Passing TOTAL OFFENSE 5, Total Plays Average Per Game 4 KICK RETURNS: #-Yards MIT RETURNS: #-Yards MIT RETURNS: #-Yards INT RETURNS: #-Yards INT RETURNS: #-Yards INT RETURNS: #-Yards INT RETURN AVERAGE PUNT RETURN AVERAGE INT RETURN AVERAGE INT RETURN AVERAGE INT RETURN AVERAGE INT RETURN AVERAGE KICK PET AVERAGE INT RETURN AVERAGE 46-1 AVERAGE PER GAME AVERAGE PER GAME INT RETURN AVERAGE INT RETURN		283-465-10
Average Per Catch	7.5	7.2
Average Per Game TDS Passing TOTAL OFFENSE Total Plays Average Per Play Average Per Game KICK RETURNS: #-Yards INT RETURNS: #-Yards INT RETURNS: #-Yards INT RETURNS: #-Yards INT RETURN AVERAGE PUNT RETURN AVERAGE INT RETURN AVERAGE PUNT RETURN AVERAGE FUMBLES-LOST PENALITIES-Yards Average Per Game PUNTS-Yards Average Per Funt Net punt average KICKOFFS-Yards Average Per Funt Net punt average KICKOFFS-Yards Average Per Funt Net punt average KICKOFFS-Yards Average Per Kick Net kick average TIME OF POSSESSION/Game 3RD-DOWN Conversions 3rd-Down Pct 4th-Down Pct 5ACKS BY-Yards 36 MISC YARDS	11.8	11.8
TDS Passing TOTAL OFFENSE 5, Total Plays Average Per Game 4 KICK RETURNS: #-Yards 13 HVERTURNS: #-Yards 11 KICK RETURNS: #-Yards 11 KICK RETURN AVERAGE INT RETURN AVERAGE INT RETURN AVERAGE INT RETURN AVERAGE FUMBLES-LOST PENALTIES-Yards Average Per Game VINTS-Yards Average Per Funt Net punt average KICKOFFS-Yards Average Per Funt Net punt average KICKOFFS-Yards Average Per Kick Net kick average TIME OF POSSESSION/Game 3 3RD-DOWN Conversions 73 3rd-Down Pct 44 TH-DOWN Conversions 14 4th-Down Pct 5 SACKS BY-Yards 36 MISC YARDS	231.5	257.3
TOTAL OFFENSE 5, Total Plays Average Per Play Average Per Game 4 KICK RETURNS: #-Yards 13 INT RETURNS: #-Yards 16 KICK RETURN AVERAGE PUNT RETURN AVERAGE INT RETURN AVERAGE INT RETURN AVERAGE PUNT RETURN AVERAGE FUMBLES-LOST PENALTIES-Yards 68 Average Per Game 99 PUNTS-Yards 46-1 Average Per Punt Net punt average KICKOFFS-Yards 83-5 Average Per Kick Net kick average TIME OF POSSESSION/Game 3 3RD-DOWN Conversions 73 3rd-Down Pct 44 4th-Down Pct 5 SACKS BY-Yards 36 MISC YARDS	20	25
Total Plays Average Per Play Average Per Game KICK RETURNS: #-Yards INT RETURNS: #-Yards INT RETURNS: #-Yards INT RETURNS: #-Yards KICK RETURN AVERAGE PUNT RETURN AVERAGE INT RETURN AVERAGE INT RETURN AVERAGE INT RETURN AVERAGE INT RETURN AVERAGE INT RETURN AVERAGE INT RETURN AVERAGE INT RETURN AVERAGE INT RETURN AVERAGE INT RETURN AVERAGE KUCK FEVAR AVERAGE INT RETURN AVERAGE SAVERAGE PER GAME VINTS-YARDS 46-1 AVERAGE PER VINTS-YARDS 83-5 AVERAGE PER KICK NET KICK AVERAGE IME OF POSSESSION/GAME 33 3RD-DOWN Conversions 73 3rd-DOWN CONVERSIONS 44 TH-DOWN CONVERSIONS AVERAGE SACKS BY-YARDS MISC YARDS	404	4,921
Average Per Play	884	890
Average Per Game	6.1	5.5
KICK RETURNS: #-Yards 13	15.7	378.5
INT RETURNS: #-Yards KICK RETURN AVERAGE PUNT RETURN AVERAGE INT RETURN AVERAGE INT RETURN AVERAGE INT RETURN AVERAGE FUMBLES-LOST PENALTIES-Yards Average Per Game PUNTS-Yards 46-1 Average Per Punt Net punt average KICKOFFS-Yards 83-5 Average Per Kick Net kick average TIME OF POSSESSION/Game 33 RD-DOWN Conversions 73 3rd-Down Pct 4TH-DOWN Conversions 44 TH-DOWN Conversions 5ACKS BY-Yards 36 MISC YARDS	-645	31-533
KICK RETURN AVERAGE PUNT RETURN AVERAGE INT RETURN AVERAGE INT RETURN AVERAGE FUMBLES-LOST PENALTIES-Yards Average Per Game PUNTS-Yards Average Per Punt Net punt average KICKOFFS-Yards Average Per Kick Net kick average TIME OF POSSESSION/Game 33RD-DOWN Conversions 73 3rd-Down Pct 4TH-DOWN Conversions 4th-Down Pct 5ACKS BY-Yards 36 MISC YARDS	-259	13-74
PUNT RETURN AVERAGE INT RETURN AVERAGE FUMBLES-LOST PENALTIES-Yards 68 Average Per Game 9 PUNTS-Yards 46-1 Average Per Punt Net punt average KICKOFFS-Yards 83-5 Average Per Kick Net kick average TIME OF POSSESSION/Game 33 RD-DOWN Conversions 73 3rd-Down Pct 4 TH-DOWN Conversions 14 4th-Down Pct 5 SACKS BY-Yards 36 MISC YARDS	0-93	6-23
INT RETURN AVERAGE	20.8	17.2
FUMBLES-LOST PENALTIES-Yards 68: Average Per Game 9: PUNTS-Yards 46-1 Average Per Punt Net punt average KICKOFFS-Yards 83-5 Average Per Kick Net kick average TIME OF POSSESSION/Game 3: 3RD-DOWN Conversions 73 3rd-Down Pct 4 TH-DOWN Conversions 1: 4th-Down Pct 5 SACKS BY-Yards 36 MISC YARDS	19.9	5.7
PENALTIES-Yards 68 Average Per Game 9 PUNTS-Yards 46-1 Average Per Punt 1 Net punt average 83-5 AVERAGE PER KICK 83-5 AVERAGE PER KICK 1 Net kick average 1 TIME OF POSSESSION/Game 33 3RD-DOWN Conversions 73 3rd-Down Pct 4 4TH-DOWN Conversions 1-4 4th-Down Pct 5 SACKS BY-Yards 36 MISC YARDS	9.3	3.8
Average Per Game 1	12-4	24-16
PUNTS-Yards 46-1 Average Per Punt 46-1 Net punt average 83-5 KICKOFFS-Yards 83-5 Average Per Kick Net kick average TIME OF POSSESSION/Game 33 3RD-DOWN Conversions 73 3rd-Down Pct 4 4TH-DOWN Conversions 1- 4th-Down Pct 5 SACKS BY-Yards 36 MISC YARDS	-657	65-645
Average Per Punt	50.5	49.6
Net punt average	,984	55-2,234
KICKOFFS-Yards 83-5 Average Per Kick Net kick average TIME OF POSSESSION/Game 3. 3RD-DOWN Conversions 73 3rd-Down Pct 4 4TH-DOWN Conversions 1- 4th-Down Pct 5 SACKS BY-Yards 36 MISC YARDS	43.1	40.6
Average Per Kick Net kick average	39.4	34.1
Net kick average TIME OF POSSESSION/Game 33 3RD-DOWN Conversions 73 3rd-Down Pct 4 4TH-DOWN Conversions 11 4th-Down Pct 5 SACKS BY-Yards 36 MISC YARDS	,077	59-3,517
TIME OF POSSESSION/Game 33 3RD-DOWN Conversions 73 3rd-Down Pct 2 4TH-DOWN Conversions 1- 4th-Down Pct 5 SACKS BY-Yards 36 MISC YARDS	61.2	59.6
3RD-DOWN Conversions 73 3rd-Down Pct 4 4TH-DOWN Conversions 1- 4th-Down Pct 5 SACKS BY-Yards 36 MISC YARDS	39.7	38.2
3rd-Down Pct 4 4TH-DOWN Conversions 14 4th-Down Pct 5 SACKS BY-Yards 36 MISC YARDS	2:52	26:53
4TH-DOWN Conversions 14 4th-Down Pct 5 SACKS BY-Yards 36 MISC YARDS	3/172	77/179
4th-Down Pct 5 SACKS BY-Yards 36 MISC YARDS 36	42%	43%
SACKS BY-Yards 36 MISC YARDS	4/25	11/26
MISC YARDS	56%	42%
	-248	17-107
TOUGHDOWNS COORED	0	0
TOUCHDOWNS SCORED	54	36
FIELD GOALS-ATTEMPTS 1	17-24	12-15
ON-SIDE KICKS	0-2	0-2
RED-ZONE SCORES (46-56) 8	82%	(36-41) 88%
RED-ZONE TOUCHDOWNS (35-56) 6		(27-41) 66%
PAT-ATTEMPTS (52-52) 10	00%	(33-33) 100%

RUSHING									
Player	G	Att	Gain	Loss	Net	Avg	TD	Lg	Avg/G
R. Leonard	13	124	812	113	699	5.6	13	74	53.8
J. Waters	13	123	581	15	566	4.6	8	42	43.5
Ja. Moore	11	79	513	5	508	6.4	5	59	46.2
J. Coleman	9	102	491	11	480	4.7	4	37	53.3
T. Moore	8	29	130	2	128	4.4	0	17	16.0
Jo. Moore	13	4	33	0	33	8.3	0	12	2.5
E. Weatherly	2	2	16	0	16	8.0	1	14	8.0
R. Allen	9	3	9	0	9	3.0	0	6	1.0
H. Belin IV	1	3	0	16	-16	-5.3	0	0	-16.0
TEAM	13	15	0	29	-29	-1.9	0	0	-2.2

PASSING								
Player	G	Effic	C-A-I	Pct	Yds	TD	Lg	Avg/G
R. Leonard	13	141.1	250-392-6	63.8	2,967	20	81	228.2
H. Belin IV	1	143.5	5-6-0	83.3	43	0	18	43.0
TEAM	13	0.0	0-2-0	0.0	0	0	0	0.0
DECEIVING								

KECEIVING							
Player	G	No.	Yds	Avg	TD	Lg	Avg/G
J. Calhoun	13	62	873	14.1	4	51	67.2
Jo. Moore	13	60	656	10.9	5	52	50.5
S. Hagans	13	31	400	12.9	5	41	30.8
E. Pancol	9	23	347	15.1	0	81	38.6
N. Dalmolin	10	21	170	8.1	4	38	17.0
J. Waters	13	16	106	6.6	0	19	8.2
J. Robertson	12	14	191	13.6	1	38	15.9
Ja. Moore	11	7	81	11.6	0	32	7.4
J. Coleman	9	6	49	8.2	1	26	5.4
C. Finney	13	4	47	11.8	0	20	3.6
T. Moore	8	4	26	6.5	0	15	3.3
D. Harding Jr.	9	3	21	7.0	0	8	2.3
M. Bowen-Sims	11	2	18	9.0	0	12	1.6
L. Diamont	2	1	18	18.0	0	18	9.0
N. Lampert	2	1	7	7.0	0	7	3.5

SCORING									
Player	TD	FG	Kick	Rush	Rcv	Pass	Dxp	Saf	Pts
R. Leonard	13	0-0	0-0	0	0	0	0	0	78
C. Ham	0	9-15	29-29	0	0	0	0	0	56
J. Waters	8	0-0	0-0	0	0	0	0	0	48
T. Pelino	0	8-9	23-23	0	0	0	0	0	47
S. Hagans	6	0-0	0-0	0	0	0	0	0	36
J. Coleman	5	0-0	0-0	0	0	0	0	0	30
Jo. Moore	5	0-0	0-0	0	0	0	0	0	30
Ja. Moore	5	0-0	0-0	0	0	0	0	0	30
J. Calhoun	4	0-0	0-0	0	0	0	0	0	24
N. Dalmolin	4	0-0	0-0	0	0	0	0	0	24
D. Carter	1	0-0	0-0	0	0	0	0	0	6
J. Robertson	1	0-0	0-0	0	0	0	0	0	6
B. Johnson	1	0-0	0-0	0	0	0	0	0	6
E. Weatherly	1	0-0	0-0	0	0	0	0	0	6

1 014111140									
Player	No.	Yds	Avg	Lg	TB	FC	i20	50+	Blk
P. Wilson	46	1,984	43.1	64	3	16	16	12	0
KICKOFF RETU	JRNS No.		Yds	,	۱va		TD		La
J. Stinson	15		380		5.3		0		67
J. Robertson	6		130		21.7		0		33
R. Shelton II	3		12		4.0		0		9
T Moore	2		F7	- 1	0.0		_		22

13.0

DUNTING

J. Calhoun

PUNT RETUR Player	No.	Yds	Ava	TD	La
S. Hagans	4	146	36.5	1	81
J. Calhoun	9	113	12.6	0	43
INTERCEPTIO					
	NS No.	Yds	Avg	TD	Lg
Player		Yds 8	Avg 4.0	TD 0	Lg 8
Player S. Heyward				TD 0	
Player S. Heyward J. Stinson D. Joiner	No. 2	8	4.0	TD 0 0 0	8

									_
FIELD GOA	LS								
Player	FGM-A	Pct	1-19	20-29	30-394	0-49	50+	Lg	Blk
C. Ham	9-15	60.0	1-1	3-4	4-6	1-2	0-2	45	0
T Pelino	8-9	88 9	0-0	3-3	3-3	2-3	0-0	48	0

D. Young

TOTAL OFFENS	TOTAL OFFENSE LEADERS												
Player	G	Plays	Rush	Pass	Total	Avg/G							
R. Leonard	13	516	699	2,967	3,666	282.0							
J. Waters	13	123	566	0	566	43.5							
Ja. Moore	11	79	508	0	508	46.2							
J. Coleman	9	102	480	0	480	53.3							
T. Moore	8	29	128	0	128	16.0							
Jo. Moore	13	4	33	0	33	2.5							
H. Belin IV	1	9	-16	43	27	27.0							
E. Weatherly	2	2	16	0	16	8.0							
R. Allen	9	3	9	0	9	1.0							
TEAM	12	^	20	^	20	2.2							

Player	G	Rush	Rec	PR	KOR	IR	Total	Avg/G
J. Calhoun	13	0	873	113	26	0	1,012	77.8
R. Leonard	13	699	0	0	0	0	699	53.8
Jo. Moore	13	33	656	0	0	0	689	53.0
J. Waters	13	566	106	0	0	0	672	51.7
Ja. Moore	11	508	81	0	0	0	589	53.5
S. Hagans	13	0	400	146	40	0	586	45.1
J. Coleman	9	480	49	0	0	0	529	58.8
J. Stinson	13	0	0	0	380	28	408	31.4
E. Pancol	9	0	347	0	0	0	347	38.6
J. Robertson	12	0	191	0	130	0	321	26.8
T. Moore	8	128	26	0	57	0	211	26.4
N. Dalmolin	10	0	170	0	0	0	170	17.0

TACKLE LEADERS							
Player	G	UA	Α	Tot	TFL/Yds	Sacks/Yds	PBU
D. Joiner	13	62	35	97	8.0-36	4.0-29	5
S. Heyward	12	48	45	93	6.0-30	2.0-18	6
J. Stinson	13	44	30	74	1.5-2	1.0-1	1
C. Dillon	13	29	32	61	5.0-44	3.0-37	1
B. Johnson	13	30	25	55	7.5-45	5.5-43	7
C. Rivers	13	33	19	52	2.0-6	0.5-3	6
D. Young	12	30	15	45	1.0-4	-	7
D. Mausi	11	19	25	44	1.0-1	-	1

CAUSED FUMBLES

D. Carter 3, D. Joiner 2, C. Dillon 2, B. Johnson 2, R. Oben 2, J. Stinson 1, A. Nelson Jr. 1, A. Peebles 1, R. Smith 1, C. Ham 1, C. Bergeron 1

FUMBLE RECOVERIES

24

D. Carter 3, S. Heyward 2, B. Johnson 2, D. Joiner 1, J. Stinson 1, C. Dillion 1, D. Young 1, V. Anthony Jr. 1, J. Franklin 1, A. Nelson Jr. 1, T. Moore 1, C. Bergeron 1

JACOB MONK g d MKE AGG DUKE **DEWAYNE CARTER** JA'MION FRANKLIN RILEY LEONARD 2024

