

ANNOUNCING



Model 4 Desktop Computer Was \$1999 in Cat. RSC-11

129900

AS LOW AS
573 PER
MONTH

A TRS-80° Model 4 for your office and a



Whether you're in business, education, government or just want to use a computer at home, our TRS-80 Model 4 computers make the ideal tool for

you, at prices you wouldn't expect. The Model 4 Desktop Computer and Model 4P Transportable run the programs that make quick and easy work of routine chores such as word processing, spreadsheet analysis, data base management and personal tasks. And that gives you the benefit of time . . . time you can use more effectively to plan and make decisions.

No Programming Required

We've got a huge library of software you can put right to work. And with the optional CP/M Plus operating system, you can take advantage of literally thousands of non-Radio Shack programs.

Features that Work for You

Both versions of our Model 4 are stand-alone workstations with features you'd have to pay extra for on other computers. For instance, word processing is a snap with Model 4's electric typewriter-quality keyboard and 80-character by 24-line display. A built-in parallel interface makes printer connection easy. 64K memory (expandable to 128K) and two built-in disk drives make fast work of jobs like financial forecasting and modeling. The 12" high-resolution monitor (9" on Model 4P) and our optional High-Resolution Graphics package make the creation of sophisticated charts and graphs quick and easy, too. An RS-232C interface lets you share files directly with other computers, or over the phone (requires modem and communications software). If you need more data storage, expand with hard disk drives.

Increase Office Productivity

The Model 4 Desktop Computer is the perfect tool for increasing your personal productivity.

NEW LOW PRICES!



Model 4P Transportable Was \$1799 in Cat. RSC-11

129900

AS LOW AS

Rode Place

573 PER

MONTH

transportable Model 4P for the road!



You'll be amazed at how fast you'll accomplish those routine office chores which used to take hours to perform. Model 4 lets you expand with options like a telephone modem and communications software for sharing data with other computers—whether micro, mini or mainframe. Or access national information services such as Dow Jones News/Retrieval® and CompuServe® for services like electronic mail, shop-at-

home and news and stock quotes.

Take the Office with You

The Model 4P Transportable is a disk-based desktop computer with a difference: it has a handle. So wherever your work may take you, you can get a handle on scheduling problems, everchanging sales projections, and last minute reports. It weighs just 26 pounds and works on AC power. And since 4P shares files directly with Model 4, you can download the data you need and continue your work while on business trips.

Enjoy Total Support

Software, service, leasing plans and friendly faces are just around the corner at over 6600 locations nationwide. Find out more at your nearby Radio Shack Computer Center, participating store or dealer today.



Radio Shaek

The biggest name in little computers

Send me a free TRS-80 Computer Catalog today!

Mail To: Radio Shack, Dept. 85-A-54
300 One Tandy Center, Fort Worth, Texas 76102

COMPANY ______ADDRESS _____

CITY ______ STATE _____ ZIP _____
TELEPHONE



HURRY!!—-\$50 OFF!

70% OFF!!-PRICE TEST

To prove LOWER prices bring MORE sales!

-- AS A PRICE TEST, WE ARE OFFERING A \$69.95

SOFTWARE PACKAGE FOR

-—TO FIND OUT THE EFFECT ON VOLUME SALES!

This bargain, called "AUKS-CFS" is software that programs your computer for you -- No programming experience necessary!! -- But those with experience can produce even more SPECTACULAR RESULTS!!!

InfoWorld Software Report Card AUK's 0008 Performance DDMO Documentation Ease of Use DOOP Error Handling DERE

"INFOWORLD" REVIEWED AND **RATED AUKS PERFORMANCE &** EASE OF USE -- "EXCELLENT"!!

AUKS WAS TESTED & AWARDED THE "RECOMMENDED SEAL OF APPROVAL" by the Professional Software Programmers Association!

AUKS is EASY to learn, SIMPLE to use & can CREATE HUNDREDS of PROGRAMS. each handling a different task! -- Enter, Add, Delete, Change, Sort, Search, Printout, Locate, & Manipulate without having to alter the original input!! -can printout labels & reports from the same entry -- It will even CALCULATE & give you TOTALS on whatever field you wish (if you have a printer)!!!

EVEN THOSE WHO PAID \$70.00 ARE PLEASED! THEY WROTE-

"Simple, yet powerful!" * "Best Information system I've seen!" * "Easy to work with" * "...your program is far superior to Profile." * "Meets or Exceeds my expectations" THIS IS THE EXACT SAME SOFTWARE—— The only difference is in the manual, which isn't quite as fancy, BUT FOR \$50 OFF! -- WHO CARES!!

Order AUKS now at \$50 SAVINGS--- YOUR ORDER MAY ENCOURAGE OTHER SOFTWARE PRICES TO DROP!

You must be more than pleased with "AUKS-CFS", or return the package within 30 DAYS for a refund!!

AUKS is on disk, complete with an easy-to-follow manual. All you need is a TRS-80 (Tandy Trademark) Model I, III or IV, minimum 32K & only ONE disk drive!

Order within 72hrs & you'll also get a surprise GIFT VALUED at \$10-- YOURS TO KEEP EVEN IF YOU RETURN AUKS FOR A REFUND!!

Write AUKS, your name & address on a piece of paper, enclose \$19.95 (CA res + tx, \$21.15) + \$2 ship & handling (VISA, Mastercard OK - Give # & exp data or Call (916) 786-7981) to:

Market Masters, Dept. M-9 209 Kenroy Lane #5, Roseville, CA 95678

¥ 423

EDITOR-IN-CHIEF Eric Maloney

MANAGING EDITOR (EDITORIAL) Peter E. McKie

MANAGING EDITOR (PRODUCTION)

Deborah M. Sargent REVIEW EDITOR

Susan Gubernat COPY EDITORS

Robert Mitchell (New Products) Penelope Hamblin

> **TECHNICAL EDITORS** Bradford N. Dixon

Mare-Anne Jarvela Keith Johnson (Load 80) Beverly Woodbury

EDITORIAL ADMINISTRATION Carole Macioci

> EDITORIAL ASSISTANT Justina Alsfeld

ASSOCIATE EDITORS Hardin Brothers David Engelhardt

John B. Harrell III

Terry Kepner Thomas L. Quindry

EDITORIAL DIRECTOR CWCP PUBLICATIONS Jeffrey D. DeTray

EDITORIAL OPERATIONS MANAGER John C Burnett

ADVERTISING SALES

SALES MANAGER William Smith

SALES REPRESENTATIVES Elizabeth Butler Michael Wozmak 1-800-441-4403

WEST COAST OFFICE 1060 Marsh Road Menlo Park, CA 94025 415-328-3470

> SALES MANAGER Giorgio Saluti

SALES REPRESENTATIVES Allison Walsh Karen Letendre





Cover by Don Martin

The left bracket [_replaces the ub arrow used by Radio Shack to indicate exponentiation on our printouts. When entering programs published in 80 Micro, you should make this change. 80 formats its program isstings to run 84-characters wide, the way they look on your video screen. This accounts for the occasional wreparound you will notice in our program listings. Don't left it throw you, particularly when entering assembly listings. Bon't left it throw you, particularly when entering assembly listings.

Article submissions from our readers are welcomed and encouraged. Altricle submissions of Storie, 80 Per Street, Peterborough, NH 03458 incliude an SASE for a copy of "How to Write for Mirco." Payment for accepted articles is made at a rate of approximately \$50 per printed page, all rights are purchased. "TRS-80. Sciegal, and TRSDOS are trademans of Radio Shack, a division of Tandy Corp.

80 Micro (ISSN 0744-788)) is published monthly by CW Communications? Petrotrongly Inc. 80 Pine St. Petrotrongh NH 03458. Phone 50320-8471. Second class postage paid at Petrotrongh, NH, and addition at mailing offices. Subscription rates in US are \$24.97 for one year, \$50 for tro-years, and 55 for three years. In Canada and Melaios \$27.97 —one year only, US. Sunds drawn on a US. bars. Nationally distributed by international Cincuistion Destrolytics. Foreign subscriptions survices mail; \$49.97—one year only, US. Sunds drawn on a US. bars. Foreign subscriptions air mail; please inquire in South Africa contract 60 Micro. P.O. Blox 78201; Sandton, South Africa 2146. All subscription correspondence should be addressed to 80 Micro. Subscription Department, P.O. Blox 78201; Sandton, Please include your address label with any correspondence. Postimaster, South Africa 2146, All subscription correspondence should be addressed to 80 Micro. Subscription Department, P.O. Blox 78201; Sandton, Farmingdale, NY 11737.

Entire contents @copyright 1984 by CW Communications/ rborough Inc. No part of this publication may be reprinted, or reproduced by any means, without prior written permis-sion from the publisher. All programs are published for per-sonal use only. All rights recognitions sonal use only. All rights reserved

September 1984

80 micro







On the Cover

- **42. Drive Ways** by Vincent E. Meyer
 How to do your own simple disk drive repairs—and how to avoid repairs in the first place.
- 72. Keeping Time by Mark D. Goodwin Isn't it time you checked up on your disk drive speed? (Models III and 4: Load 80)

Features

- 58. Making Your Selection: Choosing the Right Editor/Assembler by Hardin Brothers A consumer's guide to nine popular packages for the TRS-80.
- 86. Taking Stock by Robert C. Bazzell Keep your investment records straight and figure your profits and losses. (Models I and III; Load 80)
- 96. The Direct Approach by Seth Monger
 You, too, can directly access the Model 4 screen and keyboard.
 (Model 4: Load 80)

Reviews

- 33. Assembly Language Tutor
- 36. microMERLIN
- 38. Assembly Language Development System (ALDS)
- 166. Super Utility 4/4P
- 168. Videotex Plus
- 172. Volcano Hunter
- 174. Learning TRS-80 Model 4/4P Basic

Departments

by Roger C. Alford

6. Load 80 Directory 122. **BBS** Express by J. Stewart Schneider 8. Side Tracks and Charles E. Bowen by Eric Maloney 126. **Basic Takes** 10. Input by Richard Ramella 14. Feedback Loop 138. Pascalculations by Terry Kepner by Bruce Powel Douglass 144. The Next Step 21. Pulse Train by Hardin Brothers edited by Bradford N. Dixon 152. 2000 Plus 29. Reader Exchange by John B. Harrell III 102. Project 80 176. New Products

page 58

edited by Robert Mitchell



oad 80 gathers together selected programs from this issue of 80 Micro and puts them on a magnetic medium for your convenience. It is available on tape or disk, and runs on the Models I, III, and 4.

Load 80 can be useful to you in several ways. First, all programs are ready to run, and can therefore save you hours of time typing in and debugging listings. Second, Load 80 will give you access to Assembly-language programs if you don't have an editor/assembler. And third, Load 80 can let you build a substantial software library for later reference and use.

Using Load 80 is simple. If you own a tape system, you load the Load 80 tape as per the instructions provided. If you own a Model I or III disk system, you boot the Load 80 disk and transfer the files to a TRSDOS system disk according to simple on-screen directions. If you own a Model 4, you must convert the programs from Model III TRSDOS to Model 4 disk using the Model 4 CONV command.

Not all programs will run on your system. Some Model III programs, for instance, will run on the Model 4 in the Model III mode, but not in the Model 4 mode. You should check the keybox that accompanies the article to find out what system configuration individual programs require.

Space permitting, we try to provide both the object and the source code for Assembly-language programs. The source code will let you examine and modify the program if you own an editor/assembler; the object code will let you run the program directly from your TRS-DOS disk.

This page contains a list of this month's Load 80 programs. If you have any questions about them, call Keith Johnson at 603-924-9471.

Yearly subscriptions to Load 80 are \$199.97 for disk, or \$99.97 for cassette. Individual loaders are available on disk for \$21.97 or on cassette for \$11.47, including postage. Direct subscription problems or orders for Load 80 to Lori Eaton, c/o 80 Micro, 80 Pine St., Peterborough, NH 03458.

Directory

Timer

Article: Keeping Time (p. 72) System: Models III and 4, 32K RAM

Language: Assembly

Test the timing of your Model III and 4 disk drives. Disk filespec: Model III: TIME3A/SRC (source code). TIMER3/CMD (object code). Model 4: TIME4B/SRC (source code). TIME4/CMD (object code). Source code requires EDTASM. Cassette filespec: Model III: TIMER3.

Stock

Article: Taking Stock (p. 86) System: Models I and III, 16K cassette, 32K disk

Language: Basic

Keep track of stock investments by entering buying, selling, and current-price information on your investments.

Cassette filespec: B. Disk filespec: STOCKVAL/BAS.

Sample

Article: The Direct Approach (p. 96)

System: Model 4, 64K RAM

Language: Basic

Access the Model 4 screen and keyboard without using PRINT@ statements or TRSDOS 6.0 Restart routines.

Disk filespec: SAMPLE/BAS.

List

Article: BBS Express (p. 122) System: Models I and III,

48K RAM

Language: Basic
This BBS Express file management module stores bulletin board
system information in sequential

Cassette filespec: C. Disk filespec: LIST4/BAS.

Macro

Article: The Next Step System: Models I and III,

32K RAM

Language: Basic/Assembly

Add macros to standard source code from special library files.

Cassette filespec: D. LISTIN. Disk filespec: MACRO/BAS. MACRO/SRC (source code). Source code requires EDTASM.

PRODUCTION DIRECTOR Nancy Salmon

ASSISTANT PRODUCTION MANAGER/MANUFACTURING Susan Gross

TYPESETTING MANAGER Dennis Christensen

FILM PRODUCTION MANAGER Robert M. Villeneuve

PHOTOGRAPHY MANAGER Nathaniel Haynes

> CREATIVE DIRECTOR Christine Destrempes

DESIGN MANAGER Joyce Pillarella

> DESIGNERS Beth Krommes Nicholas Diaz

VICE PRESIDENT/GENERAL MANAGER Debra Wetherbee VICE PRESIDENT/FINANCE Roger Murphy ASSISTANT TO VP/GM Matt Smith

ASSISTANT TO VP/FINANCE Dominique Smith

DIRECTOR OF MARKETING AND SALES

DIRECTOR OF ADVERTISING Stephen Twombly MARKETING MANAGER Pamela Esty

DIRECTOR OF CIRCULATION William P. Howard

ASSISTANT CIRCULATION MANAGER Frank Smith

DIRECT AND NEWSSTAND SALES MANAGER Ginnie Boudricau 1-800-343-0728

DIRECTOR OF CREDIT, SALES, AND COLLECTION William M. Boyer DIRECTOR OF PUBLIC RELATIONS James Leonard

> PUBLISHER/PRESIDENT Wayne Green

80 Micro is a member of the CW Communicationsino, group, the world's surgest publisher of computer-related information. The group publishers 52 computer publishers in 19 major countries. Nine million people read one or more of the group's publishers in 19 major countries. Nine million people read one or more of the group is clude, a special product in the service of the group include. Appentina's Computer-world/Ampentina's Australia's Australia's

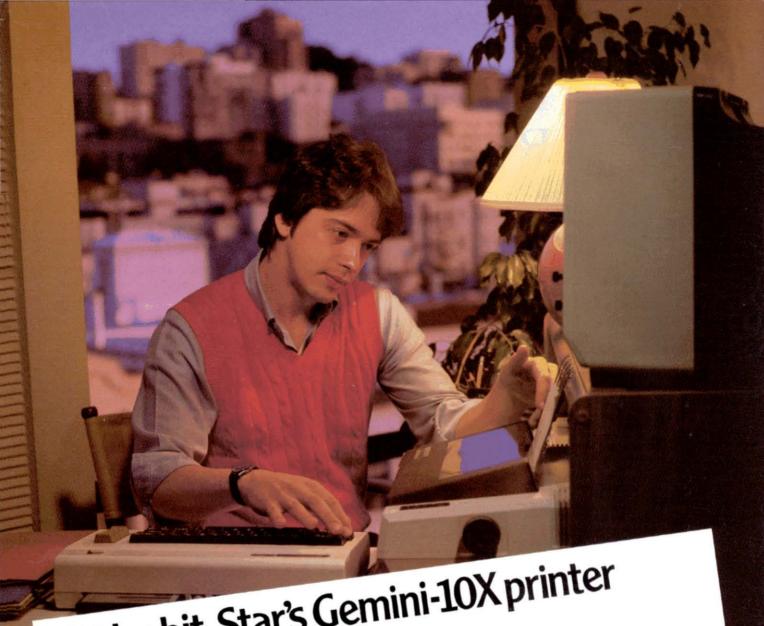
Problems with Subscriptions: Send a description of the problem and your current and/or most recent address to: 80 Micro, Subscription Department, P.O. Box 981, Farmingdale, NY 11737.

Problems with Load 80 Circulation: Address correspondence to Lori Eaton, 80 Pine St., Peterborough, NH 03458. Problems with Advertisers: Send a description of the problem and your current address to: 80 Mioro, Rt. 101 & Elm Street, Peterborough, NH 03458, ATTN: Rita B. Rivard, Customer Service Manager. If urgent, call 1-800-441-4403. Change of Address: Send old label or copy of old address and

Change of Address: Send old label or copy of old address an new address to: 80 Micro, P.O. Box 981, Farmingdale, NY 11737. Please give eight weeks advance notice. Microfilm: This publication is available in microform from

Microfilm: This publication is available in microform from University Microfilms International. United States address: 300 North Zeeb Road, Dept. P.R., Ann Arbor, MI 48106. Foreign address: 18 Bedford Row, Dept. P.R., London, WC1R4EJ, Explanal.

Dealers: Contact Ginnie Boudrieau, Retail Sales Manager, 80 Micro, Pine St., Peterborough, NH 03458. (800) 343-0728.



Bit by bit, Star's Gemini-10X printer will grow with you.

"Having a quickly growing marketing business means more and more paperwork. And the way

"I chose the Gemini-10X dot matrix printer because I wanted a printer that could do it all. I type, I knew early on that I needed a printer.

Tenose the Gemini-10A dot matrix primer because I wanted a primer that could do it all.

"First, the Gemini type is excellent. Actually good enough for letters. And I can also create my Own type. For example, I designed "SteveScript." It's a combination of two different type styles and it

"Plus, my Gemini can do all sorts of advanced graphics, which a daisywheel can't. "And it's much faster. No more time wasted typing. It was a pleasure to throw the whiteout away." makes my letters really stand out.

With Star's Gemini-10X printer you get 120 characters per second of clean, crisp type, multi-function versatility and steady,



Mind Space vs. Retail Overload

Indicate space. It's an interesting phrase, and it identifies one of the major problems facing computer retailers.

According to Ed Juge, Radio Shack's director of market planning, mind space is "the number of products a retail sales team can demonstrate and support in a professional manner." In other words, salespeople can only effectively sell so many products before they suffer overload.

Juge, writing in the June 18, 1984, Micro Marketworld, points out that retail managers can expect a salesperson to become familiar with 30 to 50 software/CPU combinations. And that, he feels, is "simply not a reasonable expectation."

The problem is all too familiar to many Radio Shack customers. Walking into a Radio Shack store is an adventure: You never know whether the salesperson will be knowledgeable or ignorant, helpful or rude. Even the ones who have some savvy rarely know everything about every TRS-80 computer, peripheral, and software product. Also, even when your salesperson knows his stuff, you can never be sure that he'll be there in a year when your system breaks down or you want to buy some support products.

Juge offers several possible solutions. First, he says, store personnel could each be responsible for a specific number of products. Second, stores could make available to customers commercial programs and documentation for hands-on examination. And third, Juge suggests self-running, instore demonstration programs.

But each solution has its drawbacks. Dividing responsibilities among personnel doesn't work if you have a small staff. Demonstration software doesn't address the problems accompanying hardware. Also, as Juge points out, "the expertise for after-sale support is still missing."



And finally, this solution overlooks the natural desire people have for human contact. Would you want to go to a car dealer if no one was there to answer questions before and after the test-drive?

In the end, perhaps the only effective solutions are good training and quality control. Radio Shack salespeople should be required to demonstrate a working knowledge of the products they sell. And they should be required to show periodically that they've maintained their education.

Training is expensive and difficult for a company as large as Radio Shack. But the rewards are happy customers with a long-term commitment to Tandy products.

The Model 100 Market

The press coverage for the Model 100 has far exceeded that computer's success. The 100 was the first popular, truly portable computer. It's an elegant, well-made machine. But Radio Shack hasn't been able to sell it in quantity to the consumer market.

The reason why the 100 has received so much attention is simple. The machine is being used primarily by journalists. And journalists like to write about what's under their noses.

Tandy may have accidentally stumbled on a new marketing strategy. If you're going to pick a vertical market to sell to, pick writers. You may not sell as many machines as you'd like, but you'll get a heap of good publicity.

Ask Tandy

Coming soon in 80 Micro: "Ask Tandy," a question-and-answer column that will let you query Fort Worth directly about their products and services. Heard a rumor about a new product? Want to know something about some aspect of Radio Shack's operations? This is your chance to find out from the guys who know the most. Address your questions to Ask Tandy, 80 Micro, 80 Pine St., Peterborough, NH 03458.

Net Fever

Now for something completely trivial. I've been keeping a running list of company, product, and service names ending in "net." I'm up to 80. For what it's worth, here they are:

AGNET, Accunet, AllNet, Alternet, Applenet, Arcnet, Arpanet, Avnet, B/C-Net, Biznet, C-Net, COMNET, Copynet, CSNet, Cullinet, Davox-Net, Deafnet, Decision Net, DECnet, EdNET, Edunet, Energynet, Ethernet, Execunet, Exo/Net, Fordnet, FundsNet, Futurenet, GAS-Net, GEnet, Hamnet, Hermenet, HiNet, IBS-NET, IDEAnet, Internet, Lightnet, and Litho/Net.

Also, M/Net, Macomnet, Mailnet, MARK-NET, MCFIS/NET, Med-Net, Miconet, MicroNet, MITRE-NET, Mouse-net, MultI/NET, Omninet, PACnet, Pacxnet, PerComNet, PCnet, PETnet, Phonenet, Photonet, Pixnet, Powernet, Primenet, Pronet, Rapidnet, Sharenet, SiteNet, Special-Net, Synet, Telenet, 10-NET, Termi-Net, Texnet, 3BNet, TRX-Net, 12/net, Tymnet, Video Net, Vim/Net, Wordnet, X-NET, Z-NET, and Zero-Net.

Try sorting that list with CMD "O". ■



Allwrite!

Models I, III, 4, and 4P. It is fast, safe, and easy to use. You can write all kinds of documents with it, from simple letters to customized Form Letters and large books. Then, at the touch of a key, you can print them on any of the dozens of printers ALIWRITE controls for you. Right-justified proportional printing is just one of the hundreds of standard, built-in features available for your use.

ALLWRITE! is easy to learn and use because its two-key commands are based on the English language. Writing a letter is simple with ALLWRITE, because it has pre-defined "Soft Keys" for common functions such as "paragraph" and "center." Writing a term paper or a text book is straightforward with ALLWRITE, because it can develop a Table of Contents, an Index, and Footnotes; and can easily process several diskettes as a single document.

ALLWRITE! has an on-line "HELP" library with over fifty subjects available at the touch of a key, and a Quick Reference Cue Card that fits right on your keyboard. This 350-page book includes a 40-page introductory tutorial to help you get started.

Whether your writing needs are simple or complex, you now have the one Word Processor that does it all—ALLWRITE!

PROSOTT'

Box 560 • North Hollywood, CA 91603 (818) 764-3131

The Premier
Word Processor For Your
TRS-80 Model I,III or 4

REGULAR PRICE: \$249.95

Special Introductory

Offer \$195.00 until August 15, 1984

ORDER NOW, TOLL-FREE

(800) 824-7888, oper. 422

PROSOFT

Dep't C, Box 560, No. Hollywood, CA 91603

(818) 764-3131 for Information and Same-Day Processing.

TERMS: VISA, MasterCard, checks, C.O.D. Please add sales fax in California. Most orders filled within one day.

Small Is Better

Radio Shack's TP-10 printer would be useful if it had a parallel data feed to accommodate the Model 100. Although such a printer can't replace my Okidata 92, its quiet thermal technology would do a great job late at night when others are sleeping, and is ideal for a crowded office.

Pass the word to Tandy that small computers need small printers. Perhaps their market researchers don't know that some of us do little word processing, don't use spreadsheet programs, and aren't interested in insipid games driven by random number generators.

John L. Wright Cortland, NY

Off the Mark

I welcome all benchmark timing articles, such as Beve Woodbury's "Marking Time" in the May 1984 issue (p. 96), but in one area most of these tests fail.

Microsoft Basic, used for these comparisons, has hidden features that can give misleading results. For example, the computer can store and process numbers as 2-byte integers, 4-byte single-precision numbers, or 8-byte double-precision numbers. However, it takes longer to process an 8-byte double-precision number than a 2-byte integer.

Most benchmark tests involve counting loops, so all the loops use 2-byte integers (or the most efficient variable type for the machine) for comparison.

Woodbury chose, like most other testers, to use the default variable type for the counting variable. This works, to the extent that the machine completes the process, but it isn't fair to machines like the Model 100 in which variables default to 8-byte double-precision.

This explains why the Model 100 showed poor results.

Merrill Cook Masonville, NY



Kudos

I've been reading 80 Micro since it started and have heard all kinds of problems with the Model I. I bought my Model I in July 1979 and have had only two problems with it: a video RAM chip that was under warranty and a bad power supply that cost \$21.10 to replace.

My Model I has been with me for four years and is more reliable than any other piece of electronic equipment I own. 80 Micro and its advertisers have helped my system grow from infancy to adulthood. I have learned more about my computer from your magazine than any other source.

I guess I'm trying to say "Thanks." I wouldn't trade my Model I for anything.

Jim Bohan Tucson, AZ

Electric Webster Redefined

In response to Mr. Scholl's letter in the May issue (p. 12), I'd like to clarify the operation of Electric Webster (EW) with SuperScripsit.

When you use EW with SuperScripsit, it displays all words that you choose to correct in the text before you can correct them. If you use the dictionary display feature to find the correct spelling, you must wait until the word appears in the text before making the correction.

In the optional Grammar and Style feature, EW limits you to marking grammar and style errors for future correction instead of making the corrections instantly.

When ordering EW, it's important to specify the machine and word processor you are using.

Phil Manfield President Cornucopia Software

Mail-Order Kudos

With all the attention given these days to disappearing vendors and poor service, I'd like to comment on my good experiences.

Over the past three years I've bought hardware and software from more than a dozen 80 Micro advertisers and received all goods promptly. Everything works as advertised, and communications with these companies is courteous.

Also, Hardin Brothers' "The Next Step" is an excellent column—probably the most educational feature ever presented by 80 Micro. Roger Smith's contributions are also excellent. Please thank them for me.

Ronald R. Ostromecki Erie, PA

Great Expectations

I have been reading 80 Micro for several years now, and each issue shows evidence of the magazine's metamorphosis.

I've seen the loss of a few old friends such as Color Computer and Model II/12/16 support, The Gamer's Cafe, Fun House, and Reload 80.

Though I'm sad to see these go, I am happy to see some new features, including clearer typesetting, better organized table of contents, more and better articles on the Models I/III/4, and easier to understand product reviews.

As I sit back savoring each issue, I'm still intrigued—what changes will there be next issue?

Mark Rife Baltimore, MD

What would you like to see?—Eds.

T/Maker Integrated Software. Simple, Powerful, Well Liked.



"The program is a pleasure to use... [it] is well implemented, well documented, and is quick in operation. It deserves an AA rating."

- F.M. Remley, 7/83

InfoWorld The Newsweekly for Microcomputer Users

"T/Maker is a superb product! I have yet to see anything that comes close to its level of system integration, overall ease of use and general sophistication."

-Tim Daneliuk, 7/11/83

Excellent

Performance
Documentation
Ease of Use
Error Handling



"...if you regularly prepare documents combining text, charts, and lists, ...if you belong to an organization

that uses several different kinds of microcomputers...if you want to reduce the training burden and improve the capability of sharing files...T/Maker can become the key program in your software library."

- Frank J. Derfler, Jr. 4/84

INIERFACE AGE Magazine

"After using T/Maker for some time, my reaction is that this program accomplishes its job simply and without effort."

-Michael Heck, 3/84

POPULAR_____COMPUTING

"T/Maker is an excellent choice... Unlike the other (integrated) programs, it is available for the vast number of 8-bit computers running the CP/M operating system as well as for the more powerful 16-bit computers."

-Michael J. Miller, 12/83

Everything in <u>ONE</u> Program.

Available for Kaypro,TRS-80 Model II, 4/4P, 12, 16 (requires CP/M)
Also available for IBM PC, TANDY 2000, TI PRO, DEC Rainbow, requires 128K.

Suggested Retail: \$450

Ask your local Radio Shack Center for more information or call:
T/Maker Company
2115 Landings Drive
Mountain View, CA 94043
415 962-0195

T/Naker/.
Integrated Software

Word Processing Spread Sheet Analysis Relational Data Base Mangement Spelling Checker Bar Chart Graphics Plus On Line Help

© 1984, T/Maker Company

Feelings II quote from "T/Maker III", V4N7, © 1984, Peelings II, Inc., reprinted by permission, all rights reserved. InfoWorld quote from "T/Maker III", V4N7, © 1984, Peelings II, Inc., reprinted by permission, all rights reserved. PC Magazine quote from "Prepare to meet Your T/Maker (Y3N7, © 1984, PC Communications, Corp., reprinted by permission, all rights reserved. Pc Magazine quote from "Prepare to meet Your T/Maker (Y3N7, © 1984, PC Communications, Corp., reprinted by permission, all rights reserved. Pc Magazine, United States (Y4N8), © 1984, Pc Poblications, Inc., reprinted by permission, all rights reserved. Interface Age quote from "T/Maker III, Integration at a Modest Price", V9N3, © 1984, Interface Age Magazine, Inc., reprinted by permission, all rights reserved. Reprints available on request.

INPUT

Don't Forget Montezuma

We enjoyed the "DOS Dilemma" article (July 1984, p. 48), but were astonished that you left out Montezuma Micro's CP/M 2.2, which was available for the 4/4P six months before Radio Shack delivered CP/M Plus. Our CP/M has received the highest ratings in reviews by the press and from our users.

Unlike Radio Shack's CP/M Plus, 2.2 fully supports double-sided and other types of drives; includes a communications program; can read, write, and format over 25 different manufacturers' CP/M formats; and can run most CP/M programs available. It has more disk and user memory space, is easier to use, and offers faster boot and back-up times.

Our latest release allows user-programmable keys, high-capacity data disks with standard Radio Shack drives, fast back-ups, and automatic memory disk drive on 128K machines.

The major advantage of CP/M 2.2 is that it lets users tap into the vast store of software available. It offers the user not just another DOS but another computer—he can run CP/M software written for such 8-bit systems as the Kaypro, Hewlett-Packard, and DEC. CP/M 2.2 is still the standard; we know of no popular software that requires CP/M Plus.

It is disappointing to see the bible of the TRS-80 world present only half of the facts to its readers. They've been deprived of the whole CP/M story as it applies to the Model 4/4P.

> John Lancione President Montezuma Micro Dallas, TX

Thanks for the information. Our intent was not to slight Montezuma's CP/M, which reviewer John B. Harrell gave five stars in our March 1984 issue (p. 94). Readers interested in 2.2 should refer to that review or write Montezuma at Redbird Airport, Hangar #18, P.O. Box 32027, Dallas, TX 75232.—Eds.

Rough Start

Radio Shack has duplicated its "exceptional" marketing of the Model 16 by selling an operating system for the Model 4 that doesn't work as described, and for which no software is available.

CBASIC, advertised since last spring, is still unavailable. In addition, few of the escape sequences listed in the manual work.

The manual is especially misleading regarding CP/M Plus programs, since Radio Shack hasn't offered any programs for CP/M Plus. I'm having trouble finding other CP/M vendors that supply material for CP/M Plus.

I've written to Radio Shack numerous times and have yet to receive a satisfactory answer.

> Nate Salsbury New Bern, NC

It is true that Radio Shack's CP/M Plus has had problems since its long-awaited release. According to Radio Shack's Doug Dilhoff, the bugs will be fixed and an updated version available by the time you read this. With accurate instructions, the Escape sequences do work.

Dilhoff also notes that Radio Shack never said that they would provide additional software for CP/M Plus. He suggests calling an independent distributor such as Westico which sells CP/M software for the Model 4. Westico is located at 25 Van Zant St., Norwalk, CT 06855.—Eds.

Re-View

After reading Carl Oppedahl's review of my book, Computer Buyer's Protection Guide (June 1984, p. 218), I realize that many of his criticisms are judgement calls. This is evident in both his statement on finding the best price for goods and the discussion on non-goods software warranties.

With competition being what it is, the cost difference between a store with a toll-free number and one without is minimal. After you add in the cost of calling long-distance to discover the best possible price, any savings that might have existed have disappeared.

As for non-goods software, Oppedahl feels that I failed to explain the rights of non-goods software buyers. Non-goods software is custom software, which is not widely offered in the micro world.

The Uniform Commercial Code (UCC) does not apply to custom software as it is considered a service. Therefore, the buyer's rights depend solely on the negotiated contract between the two parties.

Contrary to Oppedahl's review, Radio Shack can't disclaim all warranties by stating that its software is sold "as is" or "with all faults."

Express warranties are created in a variety of ways. The most prevalent is by affirmation of a fact promise. This affirmation does not have to be in the form of an explicit promise, but rather can be created by advertising literature, trade journals, and instruction manuals, to name a few.

Regarding buyer recourse when a product doesn't work as stated, I outline an effective policy in my book, aimed at protecting the consumer. I strongly suggest that Carl Oppedahl reread Computer Buyer's Protection Guide.

L. J. Kutten La Jolla, CA

I'd like to clarify some specific issues Kutten raises. First, I reject Kutten's proposed boycott of merchants without 800 numbers. Toll-free numbers are expensive, and oftentimes the best prices are found at stores without 800 numbers.

Because Kutten devotes three chapters to the legal rights provided by the UCC, I am concerned that the reader will incorrectly conclude that all buyers are protected by UCC rights. Unfortunately, UCC rights apply only to consumers who have bought "goods," a term defined before microcomputers existed.

In terms of "as is" warranties, I simply meant to point out that these words are used often, rather than seldom. Radio Shack, for instance, routinely uses such language.

In closing, I will reassert my original conclusion that "shortcomings not-withstanding, the Computer Buyer's Protection Guide is well-written and informative."

Carl Oppedahl New York, NY

Send correspondence to Input, c/o 80 Micro, 80 Pine St., Peterborough, NH 03458.

ANSWERS QUESTIONS YET TO BE ASKED!

· Dhl sidod?

TRSDOS/LS - DOS 6.x

"THE SOURCE"

ΧТ

;Sectors/gran ;Pick up extent 1

AD ØFBH DISKEI),A Read in sysres; EI instruction; stuffed into FDCDVE; Continue system init

RDBYTE A NZ,LOAD2 GETADR RDBYTE ZHI \ A he TRSDOS/LS-DOS 6.x operating system assembled source listings, with comments, as implemented on the TRS-80 Model 4. The three volume set of over 1000 pages, covering the SYSTEM, the LIBRARIES and the UTILITIES is priced at just \$249 for the complete set, or \$99 individually.

To order call (800) 248-3535 For information (414) 355-5454 Shipping and handling not included.

@1984 Logical Systems Inc.

|OGICAL |SYSTEMS |INC.

8970 North 55th Street

P.O. Box 23956

Milwaukee, WI 53223

- 25

■ It appears that E.F. of Augsburg, Germany (January 1984, p. 28) has the same machine as I: a Model III with VR Data drives and controller. I converted mine to work on a 220-volt, 50-cycle current.

To do so, you should first step down the local voltage to 110 volts with a step-down transformer.

Second, rearrange several video sync circuit straps/jumpers. According to the Radio Shack service manual and my experience, you must make the following strapping arrangement on the main circuit board: Jumper A to B, D to E, M to L, and G to H. It might be necessary to strap V to W and CC to BB. These straps are small, about 1/8 by 3/8 of an inch, with the long dimension standing out from the circuit board. They slide over two of three pins, either up/down or right/ left. Make the changes under a strong light as it's difficult to read the designations on the circuit board.

The third change is the program HZ50/CMD. It modifies the TRS-DOS clock to operate at 50 Hz instead of 60 Hz. TRSDOS 1.3 works without the modification, as does LDOS and NEWDOS. The clock loses time on each disk access, so HZ50/CMD is worthwhile only if you need an accurate clock and don't read/write disk files with your programs. (J.L. Kissel, Isleworth, Middlesex, England)

Like E.F., I had trouble with spurious disk activity after my computer arrived in Europe. I'd had a long history of reboots and nondestructive restarts caused by the J-4 (CPU power) connector, and shipping the unit was apparently the last straw. The solution was to reseat all the cables between the disk controller and the CPU board and to solder the wires onto J-4 from the computer power supply.

The switching power supplies in the Model III aren't sensitive to 50 Hz



power. They and the disk drives should operate normally with a step-down transformer. I've had only one problem: My nonstandard drive power supply is linear and the transformer's magnetic field causes the right half of the video screen to oscillate slightly at 50 Hz. (CW3 Larry Bourne, APO NY)

Over the last year or so I've read several letters about operating a TRS-80 in Europe. I'm a serviceman stationed in Worms, Germany, and I own a Model III with two drives, one a single-sided 40-track unit and the other a double-sided drive. With the aid of an external transformer (220V to 110V), my system works just fine. A friend living near Stuttgart has used a dual disk Model III for over 18 months on a transformer like mine without a problem. We feel you don't need fancy electronic solutions to operate in Europe.

Now for my question. A while back I began getting CRC errors on disks in drive 1; I think head alignment problems are the cause. Who in Europe can repair Tandon 40/40 drives? Radio Shack can't. If I'm forced to go stateside for repairs, whom would you recommend? (Donald Brown, APO NY)

And there you have it, folks:
four people using Model III's
in Europe without problems. That
should take care of that question.

To Donald Brown: Offhand, I can't help you with the double-sided Tandon drive. If you don't mind going into the machine yourself, and you have the technical manual for the Tandon, contact J & M Systems (137 Utah NE, Albuquerque, NM 87108) about their Disk Drive Analyzer. They sell the program on disk, and it comes with a special alignment disk for testing and fixing your drive's head alignment, motor speed, index hole timing, azimuth, hysteresis, and other important areas. I've seen this program in action, and it actually can replace an oscilloscope in troubleshooting your drive. The program costs \$79 for single-sided drives and \$99 for double-sided drives.

Have you heard of a program that monitors the line voltage and cycle my Model I is running on? I have to live with erratic diesel generators that usually run anywhere from 58 to 62 cycles and suffer from low voltage periods. Also, when I move to an area with regular power, will my disks still be readable? (J.R. Lewall, Hartley Bay, B.C., Canada)

■ Monitoring the line voltage ■ and cycles requires a hardware device between the supply and the computer, and a program to scan the hardware device for information. I don't know of any such device for the Model I.

You can buy power line monitors, but most run into the hundreds of dollars and only tell you what's happening; they don't do anything about it. Your best bet would be to buy an uninterruptible power supply (UPS) that monitors the power to the computer and uses its own battery for auxiliary power whenever the normal

Newclock-80 \$69.95

The right time at the right price! Keep the time and date with quartz accuracy, even when your computer is off. The backup lithium battery (included) will last for over 2 years. Software on tape or disk, please specify. Use "TIMESET" once to set the clock. Use "SETCLK" to set your computer's internal clock (at power up) or use "TSTRING" so that the "TIME\$" function reads the Newclock. Connection: Model I: plugs into the keyboard or expansion interface. Model III: plugs into the 50-pin I/O bus. Compatible with all operating systems.



Printswitch \$59.00

Do you have 2 printers? Get a Printswitch. Stop plugging and unplugging those printer cables. With the Printswitch, you can have 2 printers connected to your computer and you can select either one at the flick of a switch. Works with any printer, plotter, or device that uses the parallel printer port. Simply plug the 14 inch Printswitch cable into your computer, and plug your existing printer cables into the Printswitch. This is the nicest unit on the market. Superior quality board with gold plated edge connectors. For Models I,III, 4 and 4P.



Alpha Joystick \$27.95

When it's time for fun, don't be without your Alpha Joystick. Do you know that most action games are Joystick compatible? Stop pounding on your keyboard and enjoy real arcade control. The joystick can also be used with BASIC programs; simply do J=INP(0) to read the joystick position (8 directions and fire button). Model I: plugs into keyboard or expansion interface. Model III, 4 and 4P: plugs into 50-pin I/O bus. The Alpha Joystick comes fully assembled and tested, ready to plug in and enjoy. (Specify Model I, or Model III,4).



Interfacer-80 \$159.00

Low cost input and output device. The outputs consist of 8 relays (rated 2 Amp@125V), easily controlled using "OUT" commands. For example, OUT 0.0 turns all the relays off. Eight LED's show the states of the relays. The 8 inputs are optically isolated, so it's safe and easy to connect external devices (switches, sensors, thermostats, etc.). Simple "INP" commands read the inputs. Connection: Mod I: 40 pin bus: Mod III, 4, 4P; requires 50-pin I/O bus converter (\$39.95), plugs into 50-pin I/O bus. Comes complete with power supply, cable, and detailed manual (Up to 8 interfacers can be connected to your TRS-80 using our Y- cables)




Analog-80 \$139.00 8 channel 8 bit Analog to Digital converter. Your TRS-80 can read voltages. temperatures, pressures, light levels, etc. • Input range: 0 to 5.1 Volts. Resolution: 20mV.
 Conversion time: 120 microseconds. In BASIC, you can take up to 100 readings per second. • Port address: selectable. Up to 8 Analog-80's can be connected to your TRS-80 for a total of 64 channels! Connection: Model I: 40 pin I/O bus. Model III. 4, 4P: requires 50-pin bus adapter (\$39.95) Comes complete with power supply, cable, and manual,



Special Cables

Disk drive extender cable (8")...C160:\$9.95 Y-Cable for Mod I bus (40 pin): • x2-40...\$29 • x3-40...\$44 • x4...\$59 • x5..\$74 Y-Cable for Mod 3 & 4 bus (50-pin): • x2-50...\$34 • x3-50...\$49 • x4-50...\$64 Disk drive cable (34 pin): • 2-drive...C162:\$32 • 4-drive...C163:\$45 For printer and drive (34-pin)...C165:\$22 Extension cable, 4 foot: For Mod I bus (40-pin)...C167:\$24For Mod 3 & 4 bus (50-pin)...C169:\$28



Keyboard to E/I (40-pin, 8")...C161:\$21 If this is confusing send for our Cable Flyer. Our cables are made with high quality gold plated connectors to ensure utmost reliability

NO RISK We know that ordering by mail can sometimes be a hassle, but with Alpha, you are fully protected.

1) Our 15 day money back guarantee protects you from disapointment.

2) All our products are tested on a TRS-80 and waranteed to 90 days (parts & labor) 3) We ship 90% of our orders within 24 hours.

4) We are committed to help you

Do your eyes a favor, put on a green screen. Tens of thousands are in use for a good reason: they work. Contrast is enhanced and eve fatigue is greatly reduced. Our green screen is curved; it fits right on the face of the tube. (Fits Models I.II,III.4.12.16)

Green Screen \$12.50





Toll Free Order Line 800-221-0916 Orders Only. NY & into call (212) 296-5916. Hours: 9-5 Eastern Standard Time Add \$3.00 Per Order For Shipping And Handling. We Accept Visa Mastercard, Checks, M.O. C.O.D. Add Sales Tax. Overseas, FPO APO, Add 10% Dealer Discounts Available COD and \$3 00 extra.

FEEDBACK LOOP

power line drops too low to properly drive the computer.

These are expensive, usually \$500 or more, but you're guaranteed that you'll always have enough power to run your computer, even if the main power supply totally cuts off. In the last case, you'll usually have 15-30 minutes of operational time before you'll have to shut down your computer and stop work.

If you can reliably read your disks with such wide power supply fluctuations, you shouldn't have any trouble using them in a normal, steady power line situation.

having difficulty with the USR function in Disk Basic. Each time my program reaches the USR statement, I get one of several weird reactions, from crazy error messages to exit to TRSDOS. I have ensured that the Assembly-language program is correctly loaded, the DEFUSR statement points to the correct starting address, and high memory is protected.

I've tried rebooting, using my original TRSDOS distribution disk, and using every conceivable combination of syntax variations (blanks, punctuation, and so on) in the USR statement, and it still doesn't work. Is something wrong with Basic, or am I doing something wrong? (D.M.W., Lake Charles, LA)

■I think you're doing something wrong, but I'm not sure what. The correct procedure for using machine language and Basic is to load the machine-language program into memory from DOS, load Basic, set the number of disk file buffers, set memory size, then load the Basic program. The correct syntax is: DEF USR1=&HXXXX, where XXXX is the hexadecimal (hex) execution address of the routine (for example, &H7D00).

One other word of caution: You can't use the last 2 bytes at the top of memory (&HFFEF and &HFFFFF); these are reserved for use by Basic.

The only other possibility is that your machine-language routine is at fault; it's either loading into a different area than you think or it has bugs. Does anyone else have any suggestions?

When uploading files from my Model I, I either lose the first three or four characters of the document, or get garbage in their place. The remainder of the document transfers correctly.

I have used three software programs: Microconnections Smart80D, Omniterm, and LDOS's LCOMM utility—all with the same results. When I tried uploading from my Model 100 to a friend's LNW, however, the entire document was transmitted without error.

At a local user's group I was advised to send nulls. I also tried another cable without success. As per the manual, I'm using a Radio Shack null modem and extender cable. My equipment consists of a 48K Model I with three disk drives and an LNW interface. I've set both computers to 300 baud, even parity, 1 stop bit, and 7-bit word length.

Although this is a minor annoyance, I would like to correct it if possible. Also, how does one insert a null or nulls within a Text document, or after a TELCOM prompt? (William Sones, Cerritos, CA)

■ I use Omniterm on my Model I under MULTIDOS to transfer documents back and forth to my Model 100, and I've never had a problem with garbage characters appearing (except when the RS-232 connection on my Radio Shack Expansion Interface needed cleaning, or the RS-232 board warped away from its contacts).

Since you've experienced the same problem with three different communications programs (and I assume with more than just LDOS), I think the problem might lie with the LNW interface.

Have you tried sending keyboard data to the Model I before sending the document? If the problem appears every time you start an upload, the problem is probably hardware oriented and you need to discuss it with the LNW people.

If you really want to send nulls, go into Text and create a short, 5-byte (all the same) file called Null. Now use a

short Basic program to locate those 5 bytes in memory:

10 FORI = 32767 TO 62000:A = PEEK(I): PRINT I;:IFA>32THEN PRINTCHR\$(I): NEXT:ELSE PRINT:NEXT

When you see them appear, use the Basic command POKE to replace the three middle characters with CHR\$(0).

Now you can use the Paste buffer to transfer the blank characters from the Null file to your text file, and delete the leading and trailing special characters used to define the null characters.

■ In your February 1984 column (p. 17), Stephen Milliken asked about his inability to use dual disks for backing up or transferring data. This is the same problem I had about a year ago.

I wrote a letter to you people in which I expressed the negative feelings I was (at the time) getting from your magazine and the advertisers. One said that the equipment I purchased will not work correctly because Tandy uses bad ICs and other junk not worth mentioning.

The real problem was that the supplier didn't do a complete job in his directions to the installer of his kit. Two grounding problems existed.

What I did was run a ground wire from the chassis of each drive to the third (ground) post of the system (the ground, or safety, wire of the 110V ac supply). Next I took the advertiser's disk drives' power supply and mounted four metal mounting posts (available at any hardware store) to the power supply. The printed circuit board has four spots for doing this (one is a PCB ground).

I then bolted these posts to a piece of flat sheet metal, and put a ground plane under the power supply. I also ran a wire from the ground plane to the system ground mentioned previously. All this properly grounded the power supply, which the drive supplier's directions never said was necessary.

The TRS-80 now works fine. (Griffith Jones, Bath, ME)

Thanks for the information.

I'm sure the owners of non-

GIVE YOUR COMPUTER A

As Well as a Mind

VS-100 VOICE SYNTHESIZER

FOR RADIO SHACK MODELS I, III, 4P and Color Computer

Introducing
the "No Compromise"
Voice Synthesizer at a
price that speaks for itself!
Price includes synthesizer, module,
power supply, 40 page manual
editing and demo software.

Call our "NEW" Demo Hot-Line
212 296-0399
And hear it for yourself!

VS 100 \$ 6 9

32

Speaker not included, add \$5.95

Talker 1.4 \$19.95

• Talker 2.0....\$29.95

An Impressive List of Features:

- Unlimited vocabulary.
- Automatic inflection
- Proven VOTRAX technology
- We use the famous VOTRAX SC01 phoneme synthesizer 4 programable pitch level.
- Built in audio amplifier with volume control.
- You can add voice to any basic program in minutes.
- Super efficient: one single line in Basic will produce a full sentence!
- Works with any speaker (or add \$5.95 for handsome speaker module).

- Price breakthrough: same performance as units costing hundreds of dollars.
- Voice editor will help you create unlimited number of words, sound effects, etc.
- Hundreds of applications—now cost effective in education, robotics, speech therapy, monitoring, games, aid to handicapped, security, prompting...
- Fully assembled and tested
- Ready to plug in and talk
- Plugs into 50 pin I/O bus on Model 3
- As usual our 15-day money back guarantee protects you

Text to Speech Software for the VS-100

TALKER 1.4

- Unlimited vocabulary translation of English text to speech
- √ Very easy to use: In BASIC simply type PRINT*"I talk"
- √ Reads numbers up to 999 trillion
- Reads many abbreviations correctly (such as Mrs., Mr., Ib., Co., etc.)
- √ Very fast machine language program is only 4.5K long
- √ Loads in high memory

Only \$19.95. Specify disk or tape

TALKER 2.0

- ✓ Same features as TALKER 1.4 plus:
- ✓ Automatic keyboard echo option
- ✓ Automatic video display echo option
- ✓ Punctuation pronunciation if desired
- And many control codes for increased versatility
- ✓ Self relocatable program is only 6¼K long
- ✓ New BASIC command: PRINT! prints and talks.

\$29.95. On disk only



Toll Free Order Line 800-221-0916

Orders Only. NY & Info call (212) 296-5916. Hours: 9-5 Eastern Standard Time Add \$3.00 Per Order For Shipping And Handling, We Accept Visa. Mastercard, Checks, M.O. C.O.D. Add Sales Tax. Overseas, FPO APO; Add 10% Dealer Discounts Available C.O.D. add \$3.00 extra

FEEDBACK LOOP

Tandy drives will check their systems for a properly installed and grounded power supply if they're having erratic drive operation.

The solution you gave J.S. Bellefontaine in the February 1984 Feedback Loop (p. 22) might not be adequate for his problem. You suggested using TAPEDISK to make the desired back-ups.

Since TAPEDISK is merely two utilities, a tape file loader and a memory dump routine linked together, using it causes two nasty problems. First, you must know the start, end, and execution addresses of the program for a proper disk memory dump. Second, if the program loads into the address space of TAPEDISK or TRSDOS, the results could be disastrous.

In the first case, if you wrote the program yourself, you won't have a problem. However, if you want to use a commercial program or the code from a high-level language like Fortran or Pascal, finding the proper addresses is difficult at best.

What you need is a program that reads the tape file byte-by-byte into a buffer, converts it to a disk core image file format, and saves it to disk.

When I was writing a disassembler, I noticed the need for such a program, so I wrote one called T2D2T, short for tape-to-disk-to-tape. It performs the operations I mentioned above, and it also goes from disk to tape. It's not an LMOFFSET, which also adds a loading routine to the program to let you use the target program with DOS intact, but it will easily transfer System tapes to disk files and vice versa.

It also preserves any strange results, like messages that appear on the video while the program is loading. If Mr. Bellefontaine or anyone else would like a copy, he can send me (Joe Sewell, 6776 Sheridan Road, Melbourne, FL 32901) a disk or tape and I will put a copy of the program onto it for him. Remember, the program is for TRSDOS 2.3. (Joe Sewell, Melbourne, FL)

Thanks for the offer; it's appreciated.

I have a 48K, single-drive (35-track Vista 80) Model I. I want to expand by adding another

disk drive, but I can't get satisfactory answers concerning compatibility with other makes of disk drives or with drives of greater track capacity.

First, can I mix drives of different track capacities (i.e., 35 and 40)? If so, will this present any problems should I decide to upgrade to double density in the future? What about a single-sided disk drive with a double-sided disk drive? Does it make any difference if the second drive is a Vista? (Lt. Malcom E. Baird, USN, Cape Canaveral, FL)

First, you can mix and match most 51/4-inch drives in any order; the restrictions are primarily software derived. TRSDOS 2.3 can only address single-sided, 35-track disk drives, so getting higher track count drives or double-sided drives is a waste of money. If you want to upgrade your system using better drives, you have to get a new DOS capable of using them (most of the other DOSes can).

Selecting the new drives becomes a matter of convenience. If you have a 35-track and 40-track drive, backing up from the 35 to the 40 is easy. However, the reverse won't work because the first drive lacks the necessary five extra tracks, so you'll have to make the 40-track back-up as if you had only one drive. The situation becomes even more drastic with one 35-track and one 80-track drive.

You can use 40-track disks in the 35-track drive, but you can't access the upper five tracks, so trying to read any data on those tracks (put there by the 40-track drive) results in data error messages from the disk drive. The 35-/40-track drives can't read 80-track disks without having lots of problems, although 80-track drives can read 35-/40-track disks (the drive thinks the 35-/40-track disk is an 80-track disk with every odd-numbered track identical to the previous even-numbered track).

Writing to the 35-/40-track disk with the 80-track drive will make the disk useless in the 35-/40-track drive, since half the directory track will have information from the 80-track drive. This will confuse the 35-/40-track drive since it'll pick up both the old information and the new.

Double-sided drives lead to similar but more complex problems because most DOSes logically treat double-sided drives as single-sided drives with twice as many sectors per track (each side has half the sectors). In that situation, backing up becomes a real chore. Also, some DOSes restrict the use of double-sided drives to two.

My suggestion is to get two new drives of the same type, and sell the older 35-track drive or keep it as an emergency back-up unit in case of drive failure.

Almost all disk drives now sold are capable of double-density operation. However, you must make sure your DOS will support the double-density mode when you add that modification to your Model I. (Don't get the Tandy board; it isn't compatible with most of the double-density DOSes, and isn't compatible with most of Tandy's software.) In many cases, going to double density adds greater disk capacity without losing access to any programs.

The source of the disk drives shouldn't make any difference, and you don't have to stick with any one supplier. (By the way, are you sure the Vista drive is only 35-track? It might be a 40-track drive that TRSDOS is using as a 35-track unit. If you can borrow another DOS, try formatting a data disk to 40 tracks and see if you can use the full count.)

Terry Kepner is a free-lance writer and programmer. He's been writing about microcomputers since 1979.

Frequently Needed Numbers

Radio Shack, National Parts Division, 900 E. Northside Drive, Forth Worth, TX 76102, 817-870-5662. M/C and Visa accepted—each order includes \$1.50 handling charge.

IJG Inc., 1953 W. 11th St., Upland, CA 91786, 714-946-5805. Publisher of TRS-80 Disk and Other Mysteries (\$22.50), Microsoft Basic Decoded and Other Mysteries (\$29.95), The Custom TRS-80 and Other Mysteries (\$29.95), Basic Faster and Better (\$29.95), Machine-language Disk I/O and Other Mysteries (\$29.95), TRS-DOS 2.3 Decoded and Other Mysteries (Model I) (\$29.95), How to do it on the TRS-80 (\$29.95), and the Electric Pencil Word Processor (\$89.95).

Welcome to the second issue of In Touch. This month, let's answer some common questions about the VS-100 voice synthesizer.

■ How good is the voice?

We think it's incredible for the price, but you can judge for yourself by calling our 24 hour Demo Line: (212) 296-0399.

■ What does it take to make my BASIC programs

With TALKER 1.4, it's simple. With TALKER 2.0, it's incredibly easy. If you add an asterisk after a "PRINT" command, the PRINT now speaks. (e.g. PRINT★ "Hello Judy" will speak, not If you add an exclamation point instead of an asterisk, the PRINT command will print as usual, and in addition, it will speak! To add speech to your favorite BASIC program simply sprinkle a few "★" and "!" where you want speech. Could it be any

■ Is it compatible with my DOS?

The software and hardware do not rely on any DOS feature, therefore the VS-100 system works with any Model I or III DOS.

■ Do I need any cables?

No, the VS-100 plugs directly into your TRS-It uses the expansion port on your computer, so it doesn't interfere with any printer, disk drive, or RS232 device. On the Model 4P, the card edge is recessed: be sure to order the special 50-pin extender cable



■ Do I need an amplifier?

No, the amplifier with volume control is built into the VS-100. All you need is a small speaker; we recommend our handsome minispeaker (\$5,95).

■ Which port does it use?

All communication between the computer and the VS-100 is done using port 11.

■ Can I purchase the user manual alone? Yes, it is available for \$5 plus \$1 shipping and handling. (The \$5 is applicable towards purchase of the VS-100).

■ How many words can the VS-100 say?

There are two ways to make speech synthesizers. One is to use a limited look-up dictionary. The VS-100, on the other hand, uses a much more powerful approach: the "text to speech" automatic translator. This means that any word will be pronounced. The text to speech translator, with its 400 pronunciation rules, achieves a 96% success rate.

■ Can I get speech automatically, without doing any programming at all?

Yes, Talker 2.0 has very powerful "automatic keyboard echo" and "screen echo" options. Everything that is typed and/or printed on the screen can also be spoken.

We would like to thank all our customers for the very nice feedback that we receive. (Such as the letter at right).



ALPHA Prod

79-04 Jamaica Ave., Woodhaven, NY 11421

To Alpha Products, 79-04 Jamaica Ave., Woodhaven, NY 11421

Gentlemen:

I seldom write manufacturers of Computer products. However, I am so pleased with my purchase of the VS-100 Voice synthesizer, I felt I must let you know it.

The unit performs EXACTLY as advertised. The documentation furnished is clear, understandable and straightforward. The disk software seems absolutely flawless in use.

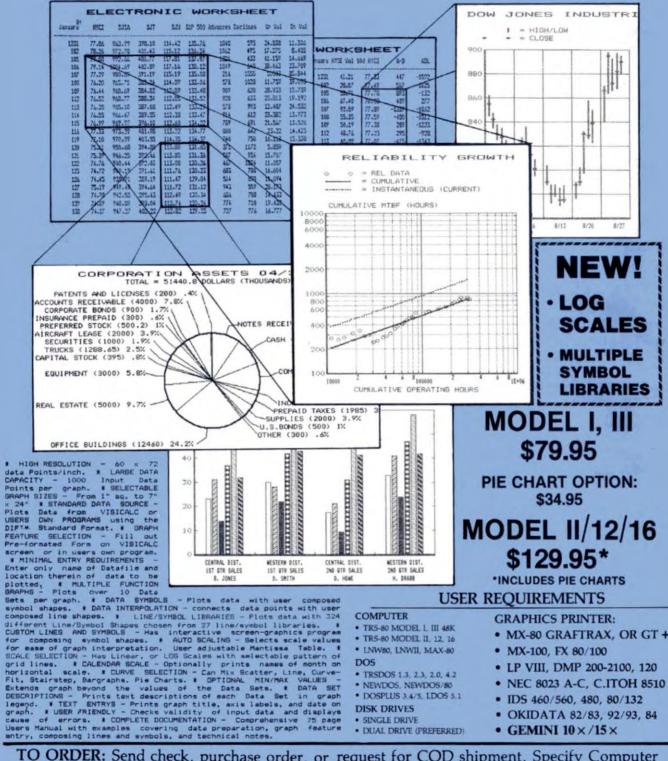
The VS-100 is simple to program and flexible enough in programming to accomplish exactly what I wish. I have incorporated it into all my computer tutorials. Congratulations on your product!

Reprinted with permission- original on tile.

DATAGRAP

PRINTER PROGRAM

TRANSFORM YOUR VISICALC'* FILES INTO HIGH-RESOLUTION CUSTOM GRAPHS ON YOUR TRS-80" COMPUTER AND GRAPHICS PRINTER.



COMPLITER

- . TRS-80 MODEL I, III 48K
- TRS-80 MODEL II, 12, 16 . LNW80, LNWII, MAX-80

- TRSDOS 1.3, 2.3, 2.0, 4.2 • NEWDOS, NEWDOS/80
- DOSPLUS 3,4/5, LDOS 5.1

DISK DRIVES

 SINGLE DRIVE · DUAL DRIVE (PREFERRED)

GRAPHICS PRINTER:

- MX-80 GRAFTRAX, OR GT +
- MX-100, FX 80/100
- LP VIII, DMP 200-2100, 120
- NEC 8023 A-C, C.ITOH 8510
- IDS 460/560, 480, 80/132
- OKIDATA 82/83, 92/93, 84
- GEMINI 10×/15×

TO ORDER: Send check, purchase order, or request for COD shipment. Specify Computer and Printer Type. Include \$2.50 for postage and handling. Calif. residents add 6% tax.

MICRO SOFTWARE SYSTEMS • MICROPLOT, INC.

DEALER **INQUIRIES** WELCOME 1815 SMOKEWOOD AVE. • FULLERTON, CA 92631 • (714) 526-8435



Apple, Radio Shack, and Commodore Make the Grade

MicroTrends

According to a report in the May/June issue of Electronic Learning, over 50 percent of the nation's public schools owned or bought microcomputers during the 1982-83 school year.

The big three in education are the same as those at the end of the 1981-82 school year, with Apple, Radio Shack, and Commodore retaining their respective 1-2-3 positions.

Radio Shack's secondplace status is strong with 21 percent of the classroom market, while Apple leads with 54 percent, and Commodore follows with 13 percent. The remainder

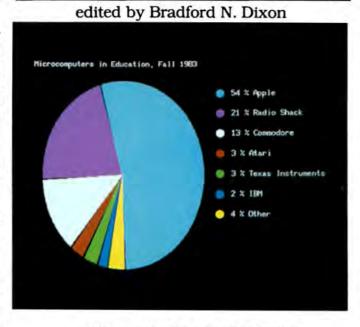
of the pack includes Atari and Texas Instruments with 3 percent each, IBM with 2 percent, Franklin at 1 percent, and miscellaneous systems accounting for 3 percent of the market.

The survey doesn't mention which of Tandy's machines predominates in schools, but last spring Ed Juge, Tandy's director of marketing, said, "We'd make money on the Model 4 if we sold it only to schools."

Along with the Model 4, the Color Computer 2 enjoys a large user base in America's schools. This base grows as Tandy and other software manufacturers increase their educational software offerings.

The solution to the Soviet boycott of this year's Summer Olympics was easy for Michael Katz, president and chief executive officer of Epyx Computer Software of Sunnyvale, CA. If the Russians aren't coming to the Olympics, Katz figured, he'd send the Olympics to the Russians.

Katz sent complimentary samples of their new C-64, IBM, Apple, and Atari game called Summer Games to



Microcomputer brands in public-school classrooms.

Russian ambassadors Anatoliy Dobrynin and Oleg Troynanowsky. Epyx also offered to supply additional copies of the game at no charge if the ambassadors liked it.

The Olympics events featured in Summer Games include diving, swimming, pole vaulting, skeet shooting, and others. Players can compete on the national team of any one of 18 countries, including the U.S.S.R. Perhaps in an updated version for the 1988 Olympics, Epyx will include a race-for-Olympics-tickets competition.

In most product marketing schemes, companies renew the life cycle of their money makers by repackaging the product and adding "new and improved" to the label. But in software marketing, updated versions of popular products usually sport a new version number.

Ashton-Tate Inc. of Culver City, CA, has upgraded their venerable dBase II data base manager to dBase III, which was scheduled to debut in June. Ashton-Tate released dBase II for Tandy's Model 2000 last spring, but they haven't yet mentioned a 2000 version of dBase III.

The new dBase III comes "not a moment too soon" according to Ashton-Tate's president and chief executive officer, David C. Cole. "There are over 100 [dBase II] competitors now. We have easily over half the market, and we intend to keep it," he said.

dBase III includes a tutorial program called dBase Assistant and offers greatly increased recordkeeping capacity, dBase II can store 65,000 records, but dBase III stores as many as 2 billion records.

The "new and improved" marketing strategy for dBase III includes

cutting dBase II's \$695 price to \$495 while dBase III will now retail for \$695.

Model 2000 owners looking to get the most out of their machine in a data base application can only hope Ashton-Tate considers them before announcing new and improved dBase IV.

Last November, Electric Mail and Micro Systems (EMMS) of Norwalk, CT, surveyed 13 electronic mail systems to determine which gives consumers the best service.

EMMS compared the electronic mail services on the basis of standard use comprising 35 messages in a typical month. The news is bad for CompuServe and The Source subscribers. Canada's CNCP EOS in Toronto, Ontario, had the best overall rating of all the electronic mail services (at a cost of \$55.80 per month), while Tymeshare of Cupertino, CA, had the lowest monthly cost of U.S.-based electronic services (\$59.43).

ITT Dialcom (\$68.57 per month), GTE Telemail (\$70.10/month), and MCI Mail (\$74 a month) finished somewhere in the middle of the list. In the loser's bracket were The Source, rated 11th in the survey at a monthly charge of \$102.12, and CompuServe, ranked 12th at \$138.33/month. The worst electronic mail service in terms of price was Western Union's Easylink, which showed a monthly cost of \$139.70 according to the survey.

Hot Items

Software piracy will always be a harsh reality for commercial software companies. Radio Shack is as aware of the problem as any other software developer and recently took steps to protect its products by incorporating the Prolok copy protection system in some of their products.

Vault Corp. of Westlake Village, CA, markets Prolok. The system involves a master "fingerprinted" floppy disk that you use in conjunction with your software. While you can make program back-ups, the programs won't run unless the finger-printed disk is present.

Tandy currently plans to sell some of its educational software with the Prolok protection on it, but the extent of Prolok's use depends on licensing agreements with Tandy. The Prolok system will eventually be available on Tandy's Model 2000 software as well.

The biggest user complaint against Tandy's Model 2000 is its incompatibility with the IBM PC.

Tandy's heard the gripes and they're trying to make 2000 owners with PC access a bit happier. By the time this issue hits the newsstands, Tandy should have released a utility that formats disks in IBM's 40-track format and lets the user write information to them.

The Tandy 2000 has always been able to read many IBM-formatted disks, but this utility brings the machine one step closer toward complete compatibility with the PC.

Tandyland

During September, October, and November, Radio Shack will sponsor five TRS-80 trade shows and seminars in different cities across the U.S. The shows are scheduled to run in Hous-

ton, Atlanta, Los Angeles, New York, and Chicago.

Although Radio Shack will supply the hardware for the shows and seminars, the company's involvement will be minimal. The whole idea is to highlight the support industry for the wide range of Radio Shack's computers and peripherals. Tandy's Director of Marketing Ed Juge said, "We're doing this to show people the kind of support our machines have out there by companies other than ourselves."

This approach is something new to Tandy and is yet another example of the company's move away from limiting third-party involvement in their computers. In light of the disappearance of many software companies supporting TRS-80s, the Radio Shack community can only hope this trend continues.

When was the last time you saw the Tandy 2000 commercial featuring Bill Bixby? It's been a while. This spring's shortage of Intel's 80186 chips ham-

pered Tandy's ad push for the Model 2000. But now the shortage is easing and you'll soon see a new 2000 campaign on the tube.

80 Micro asked Tandy if they would air the same ad, but Ed Juge, director of marketing, noted that a new campaign is in the making. He also indicated that Tandy would be giving the 10-month-old MS-DOS micro some heavy television exposure.

Perhaps Tandy will follow other computer companies' example and add more color and clamor to its fall television advertising. Given the amount of time and money computer companies devote to television ads, it'll be interesting to see how Tandy stacks up.

Tandy's in-house TRS-80 publication, Microcomputer News, stopped publication with its June issue. According to Ed Juge, director of marketing, one reason Tandy had for discontinuing the monthly was the expense involved in maintaining the publica-

A New Image?

In the past, Tandy has been satisfied with consumer response from their national advertisements. But with their recent slow-down in computer sales, perhaps Tandy should consider another approach.

Last spring, Radio Shack hired adman Gregory T. Lincoln as media director of the company's inhouse advertising agency. In that capacity, Lincoln's responsible for planning and buying national media advertising in magazines and on television and radio.


In an interview with 80 Micro, Lincoln commented on Radio Shack's future advertising plans. Lincoln noted that, for the time being at least, Radio Shack's ad campaigns "will stay pretty much the same" with regard to the dollar amount spent and the distribution of funds among the various media. According to Lincoln, Radio Shack doesn't intend to beef up its television advertising in spite of the barrage of ads aired by Apple, IBM, and Commodore.

When asked if he thought all the

noise on TV actually sways potential computer buyers, Lincoln stated, "I don't believe any potential buyer makes a decision on one ad he sees on TV or in a magazine." The role of Radio Shack's advertising in magazines and on TV, Lincoln continued, "is to provide information about a product and to try to persuade a potential buyer to go to a store and check it out."

Lincoln mentioned that Radio Shack is considering a slight change in the thrust of their ad campaign for the 1984-85 fall and winter seasons, but declined to be more specific. Lincoln also claimed that Radio Shack's ad budget won't change even while other computer manufacturers outspend them 5- or 10-to-1.

Although Radio Shack seems content with their current position in the computer market, they aren't getting much attention for their efforts in the press or on the air. In an era when flash and glitter are the norm, Radio Shack might do better to alter their advertising strategy a little. It might not hurt as much as they think it will.



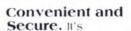
Mass storage used to mean a big, expensive unit that wasn't the least bit portable. And guarding against uninvited intruders was a royal pain. Today's business pharaoh can have portability and convenient security in one affordable mass storage system. With 5 or 10 megabyte removable cartridge hard disk systems from Micro-Design, you can take it with you.

Use hard disk cartridges the same way you use a floppy disk system. Just switch them out as needed — one cartridge for wordprocessing, another for accounting, and another for backup storage. Add additional cartridges whenever you like.

Double duty. With cartridges you get backup capabilities PLUS the benefit of having another full 5 or to megabytes of on-line storage added to your TRS-80® Model III or 4.

Fast. Cartridges run as fast, or faster, than fixed hard disk drives. A 5 megabyte backup

takes only a few minutes. Switching out cartridges takes just a few seconds.



easy to lock-up sensitive files — just re move the cartridge and put it somewhere safe. If you

share a computer with others, everyone can have their own cartridge.

TRS® Tandy Corporation

One year warranty. Network compatible

-463

Unlimited Expansion. No more erasing old data to increase space on your hard disk. Fact is, there's no limit to the amount of off-line storage you can add.

Our DATA Series 5 and 10 megabyte cartridge hard disks are external drives available in removable only, or paired with 10, 20, or 33 megabyte fixed drives. Our SQ Series features 5 megabyte cartridge drives, in matching external cases or ready for internal installation. They're all plug compatible with no additional hardware required and your choice of operating systems — LDOS 5.1, DOSPLUS 3.5, DOSPLUS 4 or TRSDOS 6.0.

Get the convenience of portability in a mass storage system. Ask your local computer dealer about Micro-Design's versatile hard disk cartridge units. Or, call us for details on our full product line and ordering information. Dealer inquiries invited.

We've got a complete line of mass storage devices, including floppy drives. Prices start as low as \$1549 for a 20 megabyte fixed hard disk drive. Call for our FREE catalog today!



Micro-Design

Making The Most Of Your Micro.

See our ad on page 51

Call 1-800-531-5002.

In Texas, call 512-441-7890.

6301 B Manchaca Rd., Austin, TX 78745

PULSE TRAIN

tion's 100,000-reader circulation.

"It [Microcomputer News] was just getting too big for us to handle anymore," Juge said. "We were beginning to compete with other, larger magazines and didn't want to incur that kind of expense." Juge went on to say that all current subscribers would have the option of choosing one of the other TRS-80 magazines for the remainder of each subscriber's term.

Tandy has relocated most of the staff from *Microcomputer News* to Juge's marketing department. The expanded marketing staff is working to strengthen Tandy's image in print and in public by working closely with TRS-80 magazines and on a variety of other special public relations projects.

Tandy gained the attention of Business Week magazine this spring in a May 21 article prompted by Radio Shack's April sales decline of 4 percent from April 1983. It was the first month Radio Shack showed a year-to-year decline since February 1978, when the CB radio boom went bust.

These days, Tandy faces a brandname recognition problem. People don't know quite what to make of a store that sells stereos and stuffed-animal radios in front and computers in back.

In fact, Tandy's computer sales have cooled despite its past role as a microcomputer pioneer, to the point where they could use another new product to buoy the company. John V. Roach, Tandy's chief executive officer, told *Business Week*, "While the sales pace has been trending down, we believe our computer business will continue to grow at very acceptable rates."

Roach and others in the Tandy Towers are betting on newly installed telephone centers as the company's hot new product. And although the tone is upbeat in Fort Worth, market analyst Douglas A. Cayne of the Gartner Group thinks, "They [Tandy] will be successful in telephones, but there is no way telephones will make a mark in the company before fiscal 1986."

New Threads

It won't be long before you can walk into your local Radio Shack Computer Center and see a full line of telephones as well as computers.

John V. Roach, Tandy Corp.'s chief executive officer, cited the advantage of "synergy in both customers and equipment with Radio Shack Computer Centers" as part of the reasoning behind adding telephone centers to the computer centers. He also mentioned economy of operation and expected profits. Thank goodness Tandy decided not to get into video games.

Update

Fortunately for Olivetti, their engineers decided to go with a time-proven



Olivetti's M10 portable computer.

Olivetti's engineers decided to go with a time-proven design when they introduced their portable computer.

and popular design when they introduced their portable computer last May. The result is a Model 100 clone that's the same size and weight, has the same firmware, the same retail price, and the same limitations as the Tandy totable.

In fact, the only way to describe the machine is through its few differences from the Model 100. First, the entire screen tilts to make the LCD more visible instead of using the 100's LCD dial

Second, the keyboard is different. It's been described as a cross between an IBM and a Model III keyboard. The function keys are the same and it includes all ASCII characters from the keyboard.

The last difference is the color. The Olivetti M10 is gray—a bit darker than Radio Shack's old Mercedes silver.

If imitation is the sincerest form of flattery, Olivetti has given Tandy quite a compliment.

Al Jackson, public relations representative at the Dallas, TX-based Portable Computer Support Group, cited "developmental delays" as the reason for the scarcity of their Model 100 portable disk drive.

As of June 5, 1984, PCSG hadn't shipped any of the long-awaited battery-powered devices, and Jackson didn't expect shipment until the third week in June. He also stated that the first shipment had sold out, and the second wouldn't occur until late August.

Percom Data, also of Dallas, TX, manufactures the \$799, 3½-inch portable disk drive that is the only competition for Holmes Engineering's Bullet wafer storage system. The Murray, UT, firm's retail price for the Bullet is only \$369.99. However, rumor has it that Holmes might not be content with the success of their rapid-access wafer system, and might introduce a portable disk system by the end of the summer.







OKIDATA EPSON Datalife TAVA PC KAYPROII BASE

We Make Computerizing A PAINLESS PROCESS!



- 100 cps
- · Tractor paper feed
- 128 Typestyles
- 7 graphic modes
- Proportional space
- · 10" carriage



- Tractor paper feed
- 128 Typestyles
- 7 graphic modes
- Proportional space
- 15" carrriage

FX80 - 160 cps, 10" carriage printer\$549



with 256 K Ram, two 360 K drives by Teac. Amdek 300 amber monitor, graphics adapter, and parallel port.



Sugg. Retail Price	Sugg. Retail Price
SANYO MBC 555 5995	MAILMERGE \$250
SECOND DRIVE \$400	CALSTAR \$250
SANYO MONITOR \$150	INFOSTAR\$495
MSDOS	WORDSTAR\$450
SPELLSTAR \$250	
CHOOSECTED DETAIL	

The Sanyo MBC 555 is a new 16 bit computer that runs much of the same software as the IBM PC. Features include 8088 Microprocessor, 128K RAM expandable to 256 RAM, parallel printer port, graphics capability, game paddle port, 8087 match co-processor port.





The most advance dot matrix printer in its price range.

\$ 439



The first 10"

\$329



GEMINI 1



The price performance \$289 leader

STAR GEMINI	15	×.	. ,			į		į	i		\$449
STAR DELTA	10 .										.\$479
OKIDATA 82						ř			į.		\$349
OKIDATA 93.					į.						.\$719
NEC 8023		÷				è					.\$399
NEC 2030		j.		i.	à		į.				. 5899
NEC 3530			. ,								\$1599
BROTHER HR	15										.\$459
BROTHER HR											
OKIDATA 84.					,						. \$945
SILVER REED	500	1					è			,	. \$429
SILVER REED	550)									. \$629
TOSHIBA 135	0	è									\$1549

WE'RE GIVING MAIL ORDER A GOOD NAME!



22295 Euclid Ave. Euclid, Ohio 44117

A SUBSIDIARY OF THE COMPUTER WAREHOUSE. INC. OF OHIO

IF ANYTHING BEATS OUR SELECTION IT'S OUR PRICES!



TOLL FREE 1-800-321-3552 IN OHIO & OTHER INQUIRIES 216-481-4993

MODEL III & IV DISK UPGRADE

NOW ADD UP TO 4 INTERNAL DISK DRIVES TO A **RADIO SHACK MODEL 3 &** MODEL 4. UP TO 1.3 MEGABYTES OF DISK STORAGE!

· Gold Plated Edge Connectors · Metal Disk Drive Brackets . All Hardware and Cables . Switching Power Supply . 1 hour or less for installation . Supports 5" or 8" Drives • 40 80 Track supported • Single Dual Head supported • 100% compatible . No Soldering needed . 180 days warrranty on Controller

DISKIT III w/o Drives
DISKIT III
w/one Teac 55A 40 Track Drive\$385.00
DISKIT III
w/two Teac 55A 40 Track Drive\$555.00
DISKIT III
w/two Teac 55B 40/40 Dual Drive \$659.00
DISKIT III
w/four Teac 55B 40/40 Dual Drive \$995.00

LNW

TRS-80 Mod. I Expansion

- RS2332c serial I/O
- · Parallel printer port
- · Gold-plated connectors
- Floppy disk controller
- Full 32k 200ns RAM
- · Real time clock
- · 6 month warranty
- · Heavy steel case
- · Thousands of users
- . Works with any DOS 100%



......

,,,,,,,

91

BARE DISK DRIVES

The extremely reliable Teac slim-line now requires half the power plus includes our exclusive 6-month double extended MFR warranty. (Was 3 months).

• TEAC 514" 55A 40 TRK \$169
• TEAC 514" 55B 40/40 TRK\$219
• Tandon TM100-1 40 TRK \$169
• Tandon TM100-2 40/40 TRK \$239
• Tandon TM100-4 80/80 \$319

PRINTER BUFFERS

FOR MOST COMPUTERS QUADRAM MICROFAZER

Parallel to Parallel w/8K		. 4			.,			S	149.00
Parallel to Serial w/8K .						,		\$	179.00
Serial to Serial w/8K								\$	179.00
Serial to Parallel w/8K .									179.00
Each Add's 8K Upgrade								S	10.00
All come with pause contr and can be upgra	o	95	an	d	51	2	K.	fe	ature,

SPRINTER

Double Your Speed

Speed-up cuts computer operation time in half, saves time and money. Fast 4 MHz Z80B CPU included, installs in 15 minutes with no soldering or cutting.

SPRINTER III for MOD III \$89.95 SPRINTER I for MOD I \$89.95

MODEL I **Double Density Package**

Everything you need to convert your TRS-80 Model I to run double density. Complete with software, hardware and instructions; installs in minutes with no soldering, wiring or cutting.

Dosplus V 3.4 w/LNDOUBLER 5/8 \$194.00 LNDOUBLER 5/8 Board w/o dos \$159.00

MODEL III & IV

RS-232 Communication

Direct replacement for RS-2332, fully tested and burned in, easy installation, 120 day warranty.

RS-232\$78.95

MODEL IV — 64K MEMORY EXPANSION Guaranteed 1 full year Set of 8

w/PAL CHIP to go from


16 K RAM SPECIAL MEMORY UPGRADE

4116, 200ns. Guaranteed one full year.

\$17.95

NOW ONLY \$11.95

with the purchase of \$25 or more! (while supply lasts)



As Low As \$1.39 - Buy in Bulk and Save! 514 Soft Sectors Bulk ingle density with hub ring 100

5'4 Soft Sectors Bulk





22295 Euclid Ave. Euclid, Ohio 44117

SUBSIDIARY OF THE COMPUTER WAREHOUSE, INC. OF OHIO



TOLL FREE 1-800-321-3552

IN OHIO & OTHER INQUIRIES 216-481-4993

ORGANIZE AND PROTECT



ROLLTOP 100 Disk File Model #RT100

Twice the capacity (100 - 51/4" Disks) of the leading "flip top" file. But it takes no more desk space! An outstanding design that combines contemporary styling with the elegance of a rolltop enclosure and a textured buff plastic body. It includes 10 diskette dividers and anti-skid

Locking Model #RT100L\$46.00

DOTWRITER 3.0

Lets you create words and drawings quickly and easily, right on the screen of your TRS-80.

"DOTWRITER" uses high-resolution "dot graphics" to create fancy lettersets.


DATAGRAPH

Transforms your VISI-CALC Miles into high-resolution custom graphs on your TRS-80TM computer and graphics printer. Super 3rd generation printer graphics program.

DATAGRAPH .

ULTRA TERM Version 2

Supports borth manual and auto dial modems. Exclusive Ultra Term direct disk file transfer mode, allows unattended operation at the receiving computer. Line printer support with a 1K print buffer. Half & full duplex support. Universal ASCII format file transfer with a 33K buffer and a full featured host program \$49.95



VERSABUSINESS SERIES

The Most Powerful Business Software Ever! Model I. III & IV

Each Versabusiness module can be purchased and used independently or can be linked in any combination to form a complete, coordinated business system.

VERSARECEIVABLES \$84.95

A complete menu-driven accounts receivalbe, invoicing and monthly statement generating system. Keeps track of all information relating to who owes you or your company money and can provide automatic billing for past due accounts.

Designed to keep track of current and aged payables, keeping you in touch with all the information regarding how much money your company owes and to whom.

VERSAPAYROLL \$84.95

Powerful and sophisticated yet easy to use! Complete employee records are maintained and all necessarry payroll calculations are peformed automatically.

VERSAINVENTORY

Just what you need to maintain complete control of your inventory system. Gives you instant access to data on any item. Keeps track of all information related to what items are in stock, etc.

This complete accounting system grows with your business. Can function as a simple personal checkbook register, a small business bookkeeping system or a large corporate genreal ledger system!



ELECTRIC WEBSTER

w/correcting	feature									S	119.	00
Hyphenation												
Grammatical	feature									5	39.	00
co	MPLETE		s	Y	s	T	E	м				
All four prog	rams	į								s	189.	ØO
"Cadillac	" of Sp	e	III	in	g	,	C	h	90	k	ers	
	80 Micro	0	9	1/8	82	2.						
Available	on Mo)(d	e	ı	I,		III	1	&	IV	

ELECTRIC PENCIL Version II

Disk	Version							\$79.95
Tape	Version					٠		\$69.95



Model I. Model III. & IV PMC-80 LNW-80. MAX-80.



7.1\$99.95 With Labels\$114.95




DATALIFE Premium Diskettes at Affordable Prices 51: MD525-01 IS/D Den (box of 10)

Soft-Sectored Diskettes

2S/D Den (MD550-01)

\$34.90

\$49.90





22295 Euclid Ave. Euclid, Ohio 44117

SUBSIDIARY OF THE COMPUTER WAREHOUSE, INC. OF OHIO

To Our Friends.

Thank you for making MICRO DATA SUPPLIES one of the fastest growing computer dealers in the U.S. We pledge to continue offering the most complete selection of computers, peripherals, software and supplies at discount prices-to help you save more...and to serve you better. Russikustle



Russ Knots . President

THE HOME ACCOUNTANT

The #1 best selling program for home and small business accounting is now available for TRS-80 Model 3. handles up to 99 accounts. five checkbooks, multiple income accounts, and can split transactions to any number of accounts. Prints net worth statements, income statements, as well as custom designed reports. Displays a bar chart and trend for any selected category. It's easy to use and yet provides all the power you'll need (by Continental Software, requires Model 3, 2 drives; 48K) ... \$62.95

NEWDOS/80 Version II

Let your TRS-80™ Test Itself With THE FLOPPY DOCTOR & MEMORY DIAGNOSTIC

Disk Drive & Memory Diagnostic Program

by David Stambaugh

For MODEL I\$24.00 For MODEL III\$26.00

LDOS/5.1\$109.95

THE WAIT IS OVER

Model 4

Now, for the first time, you can unleash the powerful features resident in your MODEL 4 computer. Open up the vast store of CP/M software such as Wordstar, dBase II and Multiplan, along with thousands of others!

- · Includes INTERCHANGE: a utility that allows reading, writing and copying 20 different manufacturer's disk formats such as IBM, KAYPRO, OSBORNE, XEROX, etc.
- . Complete with the following CP/M utilities: ASM. DDT, DUMP, ED, LOAD, PIP, STAT and SYSGEN
- . NO copy protection. Backups may be made for your own use and protection.
- . The CONFIGURATION program supports a full range of 514" disk drives: 335, 40, 77 and 80 tracks, single and dual sided in any combination as well as the standard Model 4 drives.
- . Includes MODEM 7, a powerful public domain communications program for file tranfer and remote data base access.
- . Supports 80 x 24 video, reverse video, direct cursor addressing and more.
- . Utilizes the Model 4 function keys and allows user defined keys.
- · Auto execute command for turnkey applications.
- . FORMAT utility permits up to 52 disk formats to be constructed, all menu drive.

\$189.95

POWER DIRECTORS

Choosing a Line conditioner for your computer is pure logic! Model P12 CALL Call or write for free brochure!

BOOKS

OTHER MYSTERIES TRS-80 DISK\$19.95
Microsoft Basic Decoded \$24.95
The Custom TRS-80
Basic Faster & Better\$25.95
How To Do It On The TRS-80 \$24.95
TRSDOS 2.3 Decoded \$24.95
The Custom Apple\$24.95
Machine Language Disk I/O \$25.95
CP/M Printer\$15.95

MISC. Avery Tabulables

5000 - 31/2 x 15/16"\$15.95
514" File Box for 75 Diskettes
LABLEMAKER Kit w/400 1 up labels .\$29.95
Casslabel Kit w/200 Casette Labels and 200 1 up Labels

WE ACCEPT

\$1194815511166888888888888888


- Visa
 Mastercard
- Checks
- Money Orders
- C.O.D.

MOST SCHOOL, GOVT. AND FORTUNE 1000 CO. P.O.'S ACCEPTED Add 3% Serv. Chg. Min. order \$50

ADD \$3.00 FOR SHIPPING & HANDLING \$6.00 Extra for C.O.D. Orders Add 696 Sales Tax



1S/DD/SS - Box of 10 \$23.95 2S/DD/SS - Box of 10 Purchase 10 boxes of disks and you \$21.95 per box



Prices, Specifications, Offerings subject to change without notice



22295 Euclid Ave. Euclid, Ohio 44117

SUBSIDIARY OF THE COMPUTER WAREHOUSE, INC. OF OHIO

MAIL ORDER **PRICES ONLY**

Don't Swap Now

I'd like to share a trick that saves a lot of work when I back up TRSDOS 1.3 data disks on my Model III with two drives.

Radio Shack's TRSDOS manual never explains the procedure for backing up data disks without an operating system. If I use BACKUP:0:0 or BACKUP:1:1, I get prompts to swap disks repeatedly, even though one of the drives is idle.

Recently I discovered a shortcut. I put any system disk in drive zero, the destination disk in drive 1, and type in the command BACKUP:0:1. When the computer asks for the source disk master password, I cheat: I remove the system disk from drive zero and insert the source disk instead. Only then do I answer the password question. It works. The procedure even ends gracefully with an "insert system disk" message blinking on the screen.

T.P. Eggarter Chantadata Inc. Ramirez Mitchell 358 5700 San Luis, Argentina

Random Thoughts

Model 100 users: Instead of using the seconds portion of TIME\$ as the random number generator (p. 175 of the Model 100 manual), use PEEK(63791), which is a timer that rapidly decreases from 125 to zero.

The line:

FOR I = 1 TO PEEK(63791): DUMMY = RND(1): NEXT I

at the beginning of your programs will give you more random numbers.

> Chris Miller 1328 Geiser St. Larchwood, IA 51241

Due Process

My thanks to Delmer Hinrichs for sharing his word processor program (March 1984, p. 100). However, I couldn't get it to run until I changed



line 90 from "IF T\$<>""..." to "IF T\$ = ...". The program still seems to work, but I'm having trouble getting it to exit the insert function in the edit mode. Also, I have to check carefully to make sure that what I type on the screen actually gets picked up by the memory.

Larry D. Hollan 156 Lee Ave. Vidalia, LA 71373

Line 90 is correct as listed; it assures that all texts have a title specifying whether they're text or address files. If this title (in variable T\$) is null, you'll have problems with the program.

You sometimes have to press the enter key twice to leave the insert function in the edit mode.

As for losing characters, if they get to the screen, they're in memory. However, a fast touch-typist can get ahead of the program, and Basic's occasional garbage collection pause can cause the loss of some characters.

> Delmer Hinrichs 2116 S.E. 377th Ave. Washougal, WA 98671

True/False Test

For Boolean operations in Basic, here's a simple way to perform the exclusive Or function: Implement $C = A \times B$ as C = A <> B. It returns the logical variable C as true (with the

value - 1) if A and B are not both true or both false.

Roxton Baker Box 8272 APO San Francisco 96555

My Back Pages

I stumbled across an easy way to get Scripsit to print a single page of a multi-page text. Turn off the printer's power switch, then start the page-by-page printing process (
break> P,P). Repeat this until you're up to the page you want to print (six times for page 7, and so on). Then turn on the printer and press the enter key, and Scripsit prints the page you need.

I've used this method with regular Model I Scripsit, and with the Acorn SuperScripsit patch. I've used Diablo and Epson protocol printers. This trick should work with any operating system, though.

Steven Lenkowsky 284 Highland Ave. S. Norwalk, CT 06854

Help Wanted

I'm looking for a patch for cassette Scripsit 3.1 so I can run it on my Exatron Stringy Floppy. Discovery Bay Software's Patchword program works only with version 1.0.

> John Boren 2950 N. Sheffield Chicago, IL 60657

I'd like to know what to POKE (and where) to make cassette Scripsit initialize in upper-/lowercase mode.

Winfield Smith 5825 S. Blackstone Ave. Chicago, IL 60637

Can anyone tell me who makes 100-character plastic daisy print wheels that are compatible with the Radio Shack DWP-210 printer (catalog number 26-1257)?

Paul Ferris Route 1 Ranch Lake Pound, WI 54161

READER EXCHANGE

I'm looking for a copy of version 4.0 of The Postman Deluxe Mass Mailing System (Model I DD). I'm also interested in upgrading to the hard drive version of Postman.

Kevin Collins 16 B. D. Atwater Road Chadds Ford, PA 19317

Jerel Peterson's letter in the June 1984 RAM Files (p. 168) caught my attention. He had trouble sending a file from a Model 100 to a Model III. I've had problems sending a file from a Model II to a Model III. I'm using a null modem cable with Terminal on the Model II and Modem80 on the Model III. It works in the other direction. Why can't I send to the Model III? Is something wrong with the RS-232 on the Model III?

R. Lee Stockman 10748 100th St. Alto, MI 49302

Error Trap

I'd like to point out two errors in the published version of my terminal program ("Smart Talk," May 1984, p. 54).

The DEFM in line 3310 is missing three characters. The assembled opcode addressing, however, is correct. The corrected line is:

3310 DEFM' <SHIFT t> + LETTER = SENDS PRINTER CODE'

The second correction is in line 7380. The apostrophe at the end of the line is missing. Leave 21 spaces between the apostrophes.

7380 PMH DEFM '

Again, the assembled opcode addressing is correct.

David Fischer 141-20 72nd Ave. Flushing, NY 11367

The photo in my article on the 80186 microprocessor ("Moving Up To 16 Bits," June 1984, p. 44) shows the 80186 die (enlarged), not the Model 2000 communications board as indicated.

Roger Alford P.O. Box 2014 Ann Arbor, MI 48106

If you had trouble finding Karl Sarnow's "Molecular Matters" in order to make the corrections listed in the May 1984 Debug (p. 31), you aren't alone. We referred readers back to the February 1984 80 Micro, when in fact the article appears on p. 100 of the October 1983 issue.

Eds.

Load 80 users: I'd like to point out a mistake on the July cassette instruction sheet. The list of cassette programs includes four Model 4 programs that are not on the tape. They are JULYLS, D, E, and CONV. For a correct list, see the Load 80 directory in the July issue of 80 Micro.

I found that transferring the programs from cassette to Model 4 mode caused data errors. The Model 4 programs are on the Load 80 disk only. We're sorry for any problems or inconvenience the mixup might have caused.

Keith Johnson Load 80 Technical Editor

New User's Groups

Olympian Computer Club Hellenikon Air Base Athens, Greece c/o Paul Mullens Box 4277 APO NY 09223

Iowa City TRS-80 User's Group P.O. Box 1494 Iowa City, IA 52240 BBS: 319-338-2750 Contact: Keith Davis

Great River Microcomputer User's Group

1226 Daniel Court Quincy, IL 62301 Contact: L. Moeller

New Bulletin Board System

IFBBS Idaho Falls, ID 208-523-7400 Contact: Mark Pelot

DEBUG

Here's a final correction to my program Sunfinder ("Catching Rays," October 1983, p. 256 and Debug, March 1984, p. 40). The program calls for a positive value for west magnetic deviation, when in fact it's commonly assigned a negative value. Therefore, please change the prompt near the end of line 510 to read:

(XX.X DEGREES, - IF W)

Also, a peculiarity in the solution to the spherical triangle in my program Navigate ("North by Northwest," April 1984, p. 186) produces an inaccuracy in the bearing under certain conditions. You can correct this by revising the original line 310 as follows:

310 A = A*RD:IF A<0 AND C>0 AND C<= 3.14159 OR A>0 AND C<0 OR A>0 AND C>3.14159 THEN A = 180 + A ELSE IF A<0 AND C<0 OR A<0 AND C>3.14159 THEN A = 360 + A

Smith Harris Route 4 Box 59 Gray, GA 31032

I've discovered a bug in my Munchies program ("Sneak a PEEK, Invoke a POKE," March 1984, p. 152). The program works normally for a while and then freezes for no apparent reason. The problem lies in the loop in line 230; it's supposed to loop whether or not "MPS + MA>V1 AND MPS + MA<V2" is met, but it doesn't. You can fix this by adding "ELSE 40" to the end of the line. The new line should read:

230 IF MPS+MA>V1 AND MPS+MA<V2 THEN POKE MPS,Q:MPS=MPS+MA: Q=PEEK(MPS):POKEMPS,MC:GOTO40 ELSE 40

> Tad Kershner 10579 Rainbow Ridge Grass Valley, CA 95945



The PRODUCER

The Professional Program Writer.

Sensational Software Breakthrough

What has your computer done for you lately? You bought it to be a powerful and time saving tool. But if lack of good software keeps you frustrated and makes your computer an expensive and idle gadget, the PRODUCER is here to solve your problem.

THE PRODUCER IS A SOFTWARE PACKAGE THAT WRITES PROGRAMS FOR YOU.

Even though you have no knowledge of how to write programs, you now can create impressive, sophisticated and functional software to manage your data. You answer simple English questions, draw your screen on your monitor exactly like you want it, and the PRODUCER writes the entire BASIC program by itself.

The PRODUCER makes the micro computer a useful tool to the novice and saves many hours of programming time for the experienced computer professional. You may never need to buy another program to store and retrieve information, perform calculations and get displayed and printed reports

"The PRODUCER has proven to be the greatest. I used to spend 70% of my time writing programs to create, maintain, sort and list data. No more. Days and weeks of programming are now reduced to minutes and hours. The PRODUCER has increased the productivity of my custom software firm by 400%. This product is in a class reserved for the best.


A. Copelle, Northbrook, Illinois.

LEARNING TO USE THE PRODUCER

In each TRS-80 version, we have provided a systematic guided tour of the PRODUCER program generator process. For the Model I and III, an audio cassette tape tutorial is part of your package. A fellow PRODUCER owner talks to you as you proceed through each step of the process. The tapes not only teach you the process, they enable you to create a program of your own design while you learn.

We have provided over 200 pages of thorough documentation in the PRODUCER Reference Manual, but we encourage you not to read the manual until after you complete the tutorial. We've had many rave reviews from our users, like this one from S. R. Foster of Pensacola. Florida:

"The Tutorial was an excellent starter. It enabled me to get on with it without days and days of reading. Very helpful."



WHAT YOU GET WITH THE PRODUCER

You will be impressed with the fine quality of the PRODUCER package:

DISKETTE(s) containing the PRODUCER Program Development System.

REFERENCE MANUAL

of over 200 pages of extensive, easy to read, well organized material. Attractive hardback 3-ring binder. Color keyed index tabs separate the chapters. Complete alphabetical

QUICK REFERENCE CARD

operation

including 3 audio tapes and detailed follow-along outline

FREE SAMPLE PROGRAM

(Home Inventory Management, \$60 value) allowing you to use a finished program immediately.

ONE YEAR SUBSCRIPTION to the PRODUCER newsletter

TECHNICAL ASSISTANCE DICK REFERENCE CARD available by phone, only to help you streamline your registered owners.

Producer Software

Now available in a new & enhanced version including the amazing Free Form Report Generator.

The PRODUCER is the most powerful, complete, and easiest to use program generator on the market and is priced far below many products that have less than half our features. Your investment will be returned many times over in complete, stand alone, customized programs it can write for you. Call today to place your order. VISA, Master Card, accepted.

\$199.95

TRS-80 Versions Model I & III

Box 1245 Arlington, TX 76004

Texas 817-274-6998

800-433-5355

At JMG Software we feel that we have the best prices for Model I/III/4 Software... Now, we back that up with a new policy:

WE WILL BEAT ANY OTHER ADVERTISED PRICES FOR TRS-80 SOFTWARE!*



And not only that, but we still offer support that is unmatched in the TRS-80 software industry. We still guarantee satisfaction with the programs we sell, and our satisfaction rate is still over 99%. We also provide technical help whenever possible, and we even publish a newsletter to keep our customers up to date about our products. Simply put, JMG is THE source for TRS-80 software.

COMPARE THESE PRICES:

Program	(List)	JMG
LESCRIPT	(129.95)	\$ 99.50
TALLYMASTER	(79.95)	54.50
DOSPLUS 3.5	(99.95)	84.50
DOSPLUS IVa w/M-ZAL	(169.95)	129.50
SUPER UTILITY PLUS	(79.95)	59.50
TOOLBOX for LDOS	(69.95)	49.50
MODEL 4 TOOLBELT	(49.95)	38.50
MECHANIC SET	(39.95)	29.50
6.0 PLUS	(49.95)	38.50
LAZYFONT	(49.95)	35.50
LAZYMERGE	(44.95)	29.50
DOTWRITER W/LDS	(99.95)	74.50
ZORLOF II	(69.95)	49.50
LAZYWRITER	(175.00)	139.50
ELECTRIC WEBSTER	(149.95)	118.50
GRAMMER OPTION	(49.95)	38.50
LC / PRO-LC	(150.00)	129.50
EDAS / PRO-CREATE	(100.00)	84.50
DISASSEMBLER III	(40.00)	34.50

And there's MUCH MORE in our Catalog!

I CHECK OUT OUR GAMES:

LUS \$26.50	SUPREME RULER P
TFALL 39.50	INFOCOM'S PLANE
39.50	DEADLINE
39.50	WITNESS
34.50	ZORK II OR III .
29.50	
ATCHER 26.50	FOREST FIRE DISPA
14.50	NUCLIEX (Disk)
12.50	NUCLIEX (Cass)
(D) 9.50	BIG FIVE'S WEERD
(D) 9.50	GALAXY INVASION
(C) 7.50	
ATCHER 28	FLIGHT SIMULATOR FOREST FIRE DISPANUCLIEX (Disk)

WRITE FOR OUR FREE CATALOG!

*CONDITIONS OF OUR PRICE GUARANTEE:

We will beat any legitimate price advertised in this issue of this magazine for any software product that we carry, whether it is in this ad or not. Assuming there is a lower price advertised, our price will be \$1.00 less than that price, under the same conditions as the other ad (eg. same shipping and other charges, etc). To receive the lower price you must mention the page number of the other ad at the time of ordering.

OTHER GOODIES:

NANOS REFERENCE CARDS:	
Model I BASIC/Assembly \$	3.50
Model III BASIC/Assem	
Z-80 Reference Card	3.50
MICRO-LOGIC PLASTIC CARDS:	
Z-80 Reference Card	4.50
8080/8085 OR 8086/8088	4.50
MICROCHIP JIGSAW (500 pc)	7.50

WE STOCK SOFTWARE FROM:

MISOSYS - POWERSOFT - ANITEK - ALPHABIT COMMUNICATIONS - PROSOFT - MODULAR SOFTWARE - LINDBERGH SYSTEMS -HOWE SOFTWARE - THE ALTERNATE SOURCE - COSMOPOLITAN ELECTRONICS - SUBLOGIC COMMUNICATIONS - INFOCOM - LYNN COMPUTING - IJG - CORNUCOPIA - SIMUTEK - AND MORE!

TO ALL SOFTWARE AUTHORS:

JMG Software is actively looking for new programs to carry in our line. If you have written a quality utility, game, business program, or such, then we'd be interested in seeing it. Authors guidelines available on request.

TO ORDER:

When ordering please specify the Model of computer that you own. the exact program(s) wanted, and the mithod of payment. We accept Check, Money Order, VISA, MasterCard, COD, and Gold, For charge cards, please specify card number and expiry date. Please remember to enclose 2.50 for shipping costs.

OUR "ORDER LINE": (416) 389-6086

If we would have a "Toll Free" number, it would cost us \$2.00 for every call we received; therefore we have chosen another method. Since almost all long distance phone orders cost LESS than \$2.00, we will GIVE you the \$2.00, and you can keep the change! And if you order by mail, ask for our "Toll Free discount", and deduct \$2.00 from your order!

OUR GUARANTEE:

We sell only top-quality software. If, however, you are unsatisfied with a product you have purchased from JMG, you may return it (in good condition) within 10 days for a refund, less a \$2.50 handling charge for programs under \$50 (\$5.00 for programs over \$50). We also ask that you send us a letter stating the reason for your return.

SOFTWARE NTERNATIONAL

Shipping Charges are \$2.50 in North America, \$5.00 overseas. All prices in U.S. Funds.

Please allow 1 to 2 weeks for Personal Checks to clear. Add \$1.50 for COD Charges. Model III programs will also run on Mod 4 in III mode

P.O. BOX 598 FALLS STATION. NIAGARA FALLS, N.Y. U.S.A. 14303

OR

710 UPPER JAMES ST. HAMILTON, ONTARIO

- 126

CANADA L9C 2Z8 (416) 389-6086

Learning the Language: An Assembly Tutor

by Hardin Brothers

adio Shack's Assembly Language Tutor (ALT) is designed to help newcomers through the difficult first steps of Assembly-language programming. This two-part package-a 200-page instructional manual and a special editor/assembler/monitor for trying and modifying the suggested programs and exercises-while thorough and well-written, doesn't substitute for the real assembler you'll eventually need in order to program in Assembly language.

The ALT Manual: Step-by-Step Learning

The manual's author is William Barden Jr., who has justly earned a reputation as one of the best writers of introductory Z80 Assembly-language texts (TRS-80 Assembly Language Programming and More TRS-80 Assembly Language Programming, both published by Radio Shack). While covering much the same ground as these earlier books did, his ALT manual is organized more as a formal course than are the others.

In general, the ALT manual is clear enough so that, with conscientious study, most people using it should be able to learn the fundamentals of Z80 Assembly-language programming. Barden's writing style is easy to read, and he presents complex concepts, like Z80 addressing and using subroutine calls, clearly and simply.

He divides the manual into 27 lessons. The first three are purely introductory; they convey some general information about how Assembly language works as well as explaining how to use the ALT software and the Z80 registers and how to translate between

edited by Susan Gubernat



decimal, binary, and hexadecimal numbers.

The second section of the manual presents most of the Z80 instruction set. Lesson 4 covers the techniques of loading data into the Z80 registers; Lesson 5 explains how to store data in the computer's memory. Lessons 6 and 7 present the Z80's addition and subtraction instructions.

The next two lessons, numbers 8 and 9, explain the various types of jumps and loops. Lesson 9 also presents the first practical program in the manual, a short algorithm for calculating integer square roots. Lessons 10–12 present some miscellaneous instructions: logical operations, techniques for multiple-precision arithmetic, and block moves.

After completing the first 12 lessons, you should understand enough about Assembly language to begin writing some useful, albeit simple, programs. Lessons 13-16, therefore, are concerned with data tables stored in memory: setting up a table, finding information in one, sorting a table, and scanning through a table to find a

particular entry with the Z80's comparison instructions.

Lessons 17-22 return to explaining Z80 instructions: subroutine calls, stack manipulations, rotations and shifts, bit operations, binary coded decimal operations, and the handful of Z80 instructions that the ALT assembler doesn't support. In many of these lessons, ALT emphasizes arithmetic programs and multiplying and dividing larger and larger numbers.

The next three lessons, 23-25, explain how to use Assembly-language routines as part of Basic programs. Lesson 26 shows how to use two ROM sub-

routines and the final lesson, 27, provides some hints about writing and organizing longer programs. The manual concludes with several appendices that list the ALT software commands, number conversions, the complete Z80 instruction set, and ASCII codes.

The ALT Software

The ALT program was written expressly to present the information in the manual. It combines, in a single program, a very simple editor/assembler, a monitor/interpreter, and a memory trace utility. Also included on the disk is a copy of the programs included in each lesson. You can simply load the example programs instead of typing them in while you read through the manual, though you'll learn faster if you do the typing yourself.

The first page of the manual states that the minimum system requirement necessary to use ALT is a 16K RAM, one-drive Model I or III. This statement is, quite simply, false. The ALT assembler requires that you have at least 32K RAM, and some of the sample programs require 48K. Further,

REVIEWS

the Model I version of ALT is distributed with the assembler program on a system disk and the sample lessons on a separate data disk. You cannot use the disk versions of the sample lessons on a Model I computer unless you have two disk drives.

I have to rate the ALT software as merely fair. Squeezing three different functions onto a single screen at once (see Fig. 1) gives short shrift to all three. The memory trace function, near the bottom of the screen, is similar to a Debug display, but shows only 32 bytes at a time—often an insufficient number. The register display at the top of the screen has the advantage of showing the A register in both hexadecimal and binary representation, but fails to show the alternate, or prime, registers.

The greatest weakness of the display, however, is that it sets aside only five lines to display the Assembly-language program. Because each instruction performs a single, very small part of a program, most programmers need to see as much of the program as possible to understand what is happening. Often, the 16-line display of a Model I or III (or even the 24 lines of a Model 4) seems too small. Trying to understand a program five lines at a time is like studying a street map one block at a time: it may be possible, but it's terribly inconvenient.

To be fair, having the program, register values, and memory trace all available simultaneously can be beneficial when you run a program. If you

Assembly Language Tutor

Tandy/Radio Shack One Tandy Center Fort Worth, TX 76102 #26-2018 Models I and III, 32K RAM One disk drive

Printer Optional

Easy to use? ★★☆☆☆
Good docs? ★★★☆
Bug free? ★★★☆
Does the job? ★★★☆☆

set the monitor to a slow execution speed, you can see in detail how each instruction affects the registers and memory. But when you're writing a program, you'll probably want to see many more than the allotted five lines.

A related problem with the program display portion of the screen is that there is no room for line-by-line comments. Most Assembly-language programmers comment every line, or almost every line, of code that they write; without comments, later debugging can be almost impossible. The ability to comment code clearly and succinctly is one of the skills needed for Assembly-language programming, and one that's impossible to learn with the ALT software.

The ALT editor/assembler commands are a subset of those available with Radio Shack's Series 1 Editor/Assembler. The assembler can save source files to disk, but not the resulting object (CMD) files. You can use this assembler to create and test programs, but you won't be able to run those programs from DOS Ready.

The assembler lets you insert and delete lines, but not edit lines that already exist. To change a line of a program, you must first delete it and then insert the corrected version. You also cannot scroll an entire listing with a single command. Instead, the editor lets you scroll five lines at a time by pressing the P key repeatedly. However, since only five lines are displayed at any one time, it is unlikely that you'd ever need to scroll the entire program at once.

The monitor/interpreter is very protective of itself and system memo-

ry. When you run an assembled program, the interpreter actually reads each instruction and then simulates its effects. If the instruction would make the program overwrite the ALT software, change the screen display, or modify the program you've written, the interpreter stops operation with an error message. It also won't allow your program to access any ROM routine, though some of those routines are discussed in the manual.

The monitor lets you set up to four break points and set execution speed from several instructions per second to one instruction every three seconds. It also lets you single-step through a program by performing one command each time you press a key.

The memory trace function of ALT displays 32 bytes of memory in either hexadecimal or ASCII mode. You can scroll a block of memory by repeatedly entering <Z><+><RET> or <Z><-><RET>. You can also use the monitor to change the value in any Z80 register or register pair.

One major problem with the ALT software is that the file formats it creates are incompatible with all other editor/assemblers on the market, including Radio Shack's Series I. If you use ALT to learn Assembly language, you won't be able to transfer any programs you write with it to another assembler later on. Instead, you'll have to type in the programs again when you decide to get a real editor/assembler.

Final Evaluation

For less than the cost of this package, you can buy an assembler and

```
B C D E H L IX IY SP
FF FF FF FF FF FFFF FFFF FED8
PC AH AB S Z H P N C B4AE FF 111111111 1 1 1 1 1 1
                                         OPCODE OPERAND COMMENT
STATUS LOCN CONTENTS
                          LINE LABEL
                          00100
                                ; ADC FOR MULTIPLE-PRECISION 4-BYT
       B4AE
                                                  HL,0B03H
       B4AE 21 03 B0
                          00110 MPADDS
                                                  IX,0B07H
       B4B1 DD 21 07 B0
                          00120
       B4B5 Ø6 Ø4
                          00130
                                                  B, 4
       B4B7 B7
                          00140
                                          OR
LOCN 00 01 02 03 04 05 06 07 08 09 0A 0B 0C 0D 0E 0F
B4BØ BØ DD 21 Ø7 BØ Ø6 Ø4 B7 7E DD 8E ØØ 77 2B DD 2B
B4CØ 10 F6 ED 4B 06 B0 ED 6B 02 B0 B7 ED 4A ED 63 02
MODE=EDIT SPEED=9000 FREE MEMORY=18898 BP @ FFFF,FFFF,FFFF,FFFF
COMMAND=
```

Figure 1. A typical ALT screen display: The top two lines show the current condition of the Z80 registers. Lines 5-9 show five assembled instructions. Lines 12 and 13 display the current contents of memory locations 0B4B0 hex to 0B4CF hex. The last two lines show the current state of the interpreter.

"I am amazed at the broad spectrum of technical articles you publish, for both novice and advanced programmers..."



If you're still wondering which magazine you should buy for your TRS-80*, here's what **80 Micro** readers have to say about their #1 system-specific information source—

• "Not only is the magazine very professionally done, but I have found something in almost every issue that has been worth the price of the subscription..."

> Roger L. Holstege Millersville, MD

•"I was greatly impressed by your magazine. I got more useful information from that one issue of 80 than I have from countless other sources..."

John M. Crittenden Jackson, MS

•"I have found 80 Micro to be the most valuable magazine pertaining to home computers on the market..."

William C. Hardin, Jr. Charlotte, NC

80 Micro is the magazine for every TRS-80 user—from beginner to advanced. **80 Micro** is full of tutorials, free programs, hardware modifications, new product announcements, product reviews, debugging tips, and more.

And an 80 Micro subscription is risk-free. If you're not completely satisfied, you'll be reimbursed for all undelivered issues. See what 80 Micro can do for you. It's #1 for a lot of people. Fill out this order form and send it in now. Enclose your payment and get a 13th issue free!

*TRS-80 is a trademark of Radio Shack, a division of Tandy Corp.

Voc!

that with payment	of 80 MICRO for \$24.9 enclosed or credit card the making a total of 13	order I will	
☐ Check/MO ☐ VIS	SA 🗆 AE 🗆 MC 🗆 Bill m	e \$24.97 for 12 issues	
Card #	Exp	Exp. Date	
Signature			
Name		A	
Address			
City	State	Zip	
Canada & Mexico,	\$27.97. Foreign surface, \$4 US bank. Please allow 6-8	349F 14.97. 1 year only,	

REVIEWS

monitor package, along with a good introductory text. You wouldn't have the sample programs included on the ALT disks, but you'd have software that could fulfill your needs for several years. Radio Shack's Assembly Language Tutor would be worth the expense if you shared both package and cost among several people. But for an individual, it seems overpriced. Once you finish the 27 lessons, you'll still need to buy a real assembler. Why not do so from the start?

microMERLIN Transforms TRS-80s Into 16-Bit Systems

by R. Walter Steur

hen you use microMERLIN a well-designed and neatly constructed 16-bit system—as an intelligent peripheral to your Model I, III, or 4 and their compatibles, you can explore the beckoning world of 16-bit software at a reasonable cost and still maintain your TRS-80 base.

The Hardware

microMERLIN's 8088 chip runs at 5 MHz; the unit comes equipped with 128K RAM and a 4K ROM monitor expandable to 8K. One RS-232C input/output (I/O) port and a Centronics parallel printer port are standard. The unit fits nicely on top of Models III and 4 (see the Photo) or under the

Model I's expansion interface. (You can place it on top of your LNW Model I or II and under the monitor.) The Model 4, used for this review, makes the best use of microMER-LIN's capabilities.

Installation is simple: You plug microMERLIN's cable onto the Model I (or LNW I/II) expansion bus, or Model III/4 I/O bus, plug in the power cable, and it's ready to go—without trace-cutting, soldering, prying out chips, or plugging in modification boards. (The Model I requires a double-density disk controller adapter.) Your system can now operate in either 8- or 16-bit mode.

microMERLIN, supplied with your choice of either CP/M-86 or MS-DOS, uses the TRS-80 as its keyboard, monitor, and mass storage facility. microMERLIN supports the Model 4's 80-character by 24-line display and reverse video capabilities. In addition, if your Model 4 has 128K RAM, the current release of CP/M-86 for micro-MERLIN can use the upper 64K as a RAM disk. But microMERLIN doesn't support the Model 4's sound capability and function keys, nor does it support any 80-character by 24-line video boards for the TRS-80 Models I and III. Beyond the 64-character limit, characters are either truncated or wrapped around, depending on the environment, that is, the DOS and the applications program. Both DOSes let you connect an external terminal to microMERLIN's RS-232C port so you can have the larger display.

Under CP/M-86, microMERLIN configures the TRS-80 to emulate the Lear Seigler ADM-3A terminal codes, so you can use software such as Word-Star, Supercalc, dBase II, and others that permit configuration to a specific terminal. (On a Model I or III you may still have to patch the program for the 64-character by 16-line screen display.) Under MS-DOS, micro-MERLIN uses the ANSI standard for cursor control and simulates the IBM PC's 10 function keys. With either DOS you can input the full ASCII character set from the keyboard and display all ASCII characters available from the TRS-80 character-generator ROMs, as well as the standard TRS-80 graphics.

By the way, the factory setting for microMERLIN's UART (universal asynchronous receiver/transmitter) is for use with an external terminal. The manual shows how you can easily reconfigure it for a modem connection by changing a couple of jumpers on the main board.

DOS Implementations

CP/M-86 was the first DOS available, and therefore the first configured for microMERLIN. (Micro Products Engineering [MPE] provided CP/M-86 version 1.1, release 1.6, for this review; IBM ROM interrupt calls aren't simulated in this release.)

microMERLIN

Micro Projects Engineering Inc. 3951 Higuera St., Suite B Culver City, CA 90230 213-202-1865 TRS-80 Models I, III, 4, and 4P LNW Models I and II 48K RAM One double-density disk drive

(Two drives recommended) \$995

Easy to use? ★★★★
Good docs? ★★★☆
Bug free? ★★★☆
Does the job? ★★★★



Photo. microMERLIN sitting atop the Model 4. Along with the microMERLIN manual, MPE supplies documentation for either CP/M-86 or MS-DOS.

REVIEWS

The conventional Digital Research utilities are present, including ASM86 (the CP/M assembler), DDT86 (the debugger), ED (the text editor), and a special 64-character by 16-line display version of ASM86 for Models I and III. MPE developed a number of special utilities for this application. Beyond those summarized in Table 1, there are even utilities to reboot CP/M and boot the system back to your TRS-80 DOS!

CP/M-86, on a single bootable 5¼-inch disk, supports single-sided, double-density, 40-track, 5¼-inch drives only. As in CP/M-80, the system holds directory information in memory and doesn't automatically recognize disk changes. You must "log in" each new disk before it's read from or written to. CP/M is reasonably fast. For example, boot time is roughly three seconds; the system load is under two seconds—about the same as it is for TRSDOS 6.1 and DOS-PLUS IV.

In contrast, many of the utilities required with CP/M are built into MS-DOS, making for a larger system using more RAM. MPE provided MS-DOS 2.11, release 1.5, on a single-sided, 51/4-inch disk with a separate system booter disk, for this review. The system booter disk contains the Z80 I/O processor code needed to load the MS-DOS system programs on the second disk. (There is insufficient room to place the booter code on the tracks where the IBM PC expects to find the system programs. Displacing the system programs would thus compromise the compatibility of the media.)

The manual warns that the MS-DOS system booter disk is your only copy. Yet the standard back-up utility won't back it up. According to MPE, the code isn't copy-protected or proprietary, though its nonstandard format requires backing up with Super-Utility Plus or a commercial copy program. (Copycat worked successfully.)

MPE's implementation of MS-DOS 2.11 has added code to address the IBM ROM interrupt conventions, so any program using them as part of its input/output programming should run on the microMERLIN—so long as the TRS-80 configuration supports the hardware it addresses. This release of MS-DOS supports four single-sided, double-density, 40-track, 5%-inch

drives and simulates IBM PC function keys through a multiple-key technique. Like CP/M-86, MS-DOS 2.11 doesn't recognize disk changes automatically, so each time you change a disk you must log it in.

Most of the utilities the MS-DOS implementation supports are similar to their CP/M counterparts. MPE has changed the standard Format utility to call a special Z80 program, MPFOR-MAT.Z80, to format disks under Z80 control and then return control to the microMERLIN. You don't need separate utilities for changing the default printer and console, warm booting, or booting the host TRS-80 DOS since the code has been incorporated into the MS-DOS system programs. The distribution disk includes the usual MS-DOS utilities, such as a text editor and debugger; there is no assembler.

You'll notice how slow the MS-DOS input/output can be when you display or scroll text on the screen. The initial boot time is the same as that for the CP/M-86, but loading MS-DOS takes 10 seconds, as compared with under two seconds for the CP/M-86. (The input/output problem is apparently inherent in the design of the system itself, and, as a result, some programmers bypass MS-

Utility	Description
NEWDISK	Controls disk-formatting on the TRS-80
COPYDISK	Sector by sector back-up utility
MPSYSGEN	Copies CP/M system onto new disk
SETBAUD	Controls RS-232 baud
MEMDISK	Allows top 64K of 128K
	RAM Model 4 to be
	used as a pseudo disk
	drive
COMLDR.CMD	Reads a program from
	the CP/M disk, copies it
	to the TRS-80, and exe-
	cutes it on the Z80 CPU
	(used with programs like
	MEM-DISK.COM)
UPRINT	Sets microMERLIN par-
	allel printer port as the
	default
UCONS	Makes the external ter-
	minal the default console

Table 1. MPE's special utilities developed for the CP/M-86 implementation on microMERLIN.

DOS I/O to address the hardware directly.)

MS-DOS requires both the time and the date to initialize the system. The MPE implementation ties the system clock to the front panel lights so that the LED marked "Master" is turned off and then on at one-second intervals.

Documentation

The microMERLIN manual provides all the information you'll need to use the microMERLIN with the least amount of fuss. After an introduction covering the terminology and features of the system, a section decribes procedures for setting up microMERLIN, connecting peripherals, and booting and backing up master disks. A short section describing the interaction between the TRS-80 and microMERLIN precedes a software section devoted to the ROM operating system (ROS), system-specific utilities and commands for CP/M-86 and MS-DOS, and compatibility guidelines. A short chapter details future expansion possibilities.

The manual's last section is technical. In addition to hardware data, it includes such information as I/O protocols, accessing host devices, ROS function calls, and examples of their use, and even IBM ROM calls. An appendix lists software tested for compatibility. Despite a few typos, MPE has produced a readable and understandable manual that should satisfy the needs of both novice and advanced programmer.

Besides microMERLIN's own manual, the package includes the standard system documentation for either CP/M-86 or MS-DOS (see the Photo).

Customer Support

Support for the microMERLIN appears to be good. A newsletter sent to registered owners about every three months covers software bugs, tips on program use and compatibility, and DOS updates and upgrades. You get free updates if you return the original DOS disk to MPE. The company is forming microWIZARD, a user's group for microMERLIN users. My own experiences with phone requests for help were very satisfying: MPE provided information and explanations courteously, quickly, and clearly.

REVIEWS

Compatibility

While not touting microMERLIN as a PC clone, MPE is working hard to make the system as compatible as possible with the IBM PC. For evaluation purposes, MPE furnished this reviewer with demonstration disks of Digital's Personal Basic and Micro-Pro's WordStar 3.2, both for use with CP/M-86. I encountered no problems running either program; WordStar ran enjoyably fast.

For use with MS-DOS, MPE supplied Ashton-Tate's dBase II and Microsoft's Multiplan. While both ran on the microMERLIN, the slow MS-DOS input/output was apparent in the video displays of both programs.

Expansion

You can expand the microMER-LIN system through both hardware and software. microMERLIN incorporates an expansion bus (not to be confused with the TRS-80 I/O bus). There is ample room in the case for three full- or half-size expansion cards. The back panel of the case has blanked-off openings intended for the following connections: a DIN-type monitor connection, disk-drive cable connector, a second RS-232C connector, and one spare. In other words, MPE has made all the necessary preparations to let you expand micro-MERLIN to function as a free-standing computer!

Memory expansion cards are already available. Socketed to handle up to 256K, a memory card with 64K RAM in place is priced at \$275; each additional 64K of RAM (8 chips) is \$99. If you want to use microMER-LIN with another TRS-80 or LNW model later on, MPE offers a \$99 rehosting kit that includes the correct cable assembly and required software. microMERLIN's main board already has the circuitry and socket for the Intel 8087 math coprocessor chip-a significant advantage for scientific programming, well worth the \$325 for the 8087 chip and the assembler support software for either MS-DOS or CP/M-86.

MPE plans to make available a monochrome video (not a high-resolution) card functionally compatible with the IBM PC video card for under \$200. The new video card will let you run programs like Lotus 1-2-3 and WordStar 3.4.

Besides hardware expansion possibilities, both current and projected, MPE provides some interesting software expansion options. For one thing, you can buy a second DOS for \$249. Further, the microUTIL program (\$99 each version) transfers files between TRS-80 and MS-DOS or CP/M-86 formats. This approach is effective primarily for high-level language (for example, Basic) programs and text. In addition, MPE plans to make the following available: The microDISK utility will let the TRS-80, as master, use microMERLIN RAM as a MEMDISK. (The microPRINT program will be the print spooler version of microDISK.) MPE further plans hard disk support for microMERLIN.

Future Plans

At press time, MPE planned new releases of the two DOSes. These revised implementations will both incorporate support for four double-sided, 5½-inch disk drives, 8-inch disk drives, and a 64-character by 16-line scrolling capability. The CP/M-86 version is slated to include the simulated IBM ROM interrupt calls as does the current release of MS-DOS 2.11. It will also provide the time/date utility that is standard in Digital's distribution disk.

MPE plans even more extensive improvements of the MS-DOS version: MS-DOS calls will be bypassed to improve system speed; a MEMDISK utility will let you use the upper 64K of a 128K model as a solid-state disk drive. The new release will implement the special MS-DOS editing keys and will provide access to the TRS-80 RS-232C port from the microMERLIN. ■

The ALDS Package: Your Right of Assembly

by Gary A. Shade

waited three years for a top-notch Assembly-language development system to become available for the Model III. Now there's one that works on both the Models III and 4: Radio Shack's Assembly Language Development System (ALDS). If you've used Microsoft's M80, you'll appreciate many of ALDS' similar features. ALDS goes even further in many of the high-level extensions it permits.

The package provides advanced Assembly-language development features such as macro support, conditional assembly, and relocatable modules. ALDS comes complete with a full-screen text editor for creating source programs, an assembler that assembles the source program and produces either absolute or relocatable Z80 machine code, a linker to link relocatable modules into an absolute file, a communications program for file transfer, and a debug program.

The Editor

The ALDS text editor is easy to master. It lets you enter source code. move text, copy blocks of text, and edit existing text. You enter the editor by typing <ALEDIT filespec:d>, automatically invoking the editor and loading the file you specify into the text buffer. One note of caution: As the Model 4 powers up with lowercase enabled, you have to enter the filespec in uppercase. This is true whether you load a file from within the editor, or specify the file when you invoke the editor. The program doesn't convert the filespec to uppercase before attempting to load it from disk.

The commands cited in Table 2, along with many others, demonstrate the ALDS text editor's sophistication and superiority over line-oriented editors.

The Assembler

The ALDS assembler (ALASM) assembles source code that the editor

Continued on p. 164

ALDS—Assembly Language Development System

Tandy/Radio Shack One Tandy Center Fort Worth, TX 76102 Models III and 4, 48K RAM Two disk drives \$149

Easy to use? $\star\star\star\star\star$ Good docs? $\star\star\star\star\star$ Bug free? $\star\star\star\star$ Does the job? $\star\star\star\star\star$

ATTENTION

Foreign Computer Stores/ Magazine Dealers

You have a large technical audience that speaks English and is in need of the kind of microcomputer information that CW/Peterborough provides.

Provide your audience with the magazine they need and make money at the same time. For details on selling Microcomputing, 80 MICRO, inCider, HOT CoCo, RUN, jr contact:

SANDRA JOSEPH WORLD WIDE MEDIA 386 PARK AVE., SOUTH NEW YORK, NY 10016 PHONE (212) 686-1520 TELEX—620430

Back Issues



January 1980 to June 1980 \$	3.00
July 1980 to May 1983	3.50
June 1983 to present	4.50

Add \$1.00 per magazine for shipping. 10 or more magazines add \$7.50 per order for shipping.



Back Issue Order Dept. 80 Pine Street Peterborough, NH 03458

DISK TERM

DISK ORIENTED TERMINAL

FEATURES INCLUDE

- Unattended transmission of multiple files
- Transfer files without converting
- Automatically saves buffer when full
- Spooled serial input and printer output
- Data translation tables
- 8 position auto dial telephone directory
- 8 programable macro-keys
- Fully menu driven
- Screen formatting
- Execute DOS commands from program
- Compatible with most major modems
- Store all settings in data files for easy retrieval
- List ASCII files and buffer
- File conversion utility
- Operates on most major DOS's

MODEL	1				٠.							\$69.00
MODEL	II	ı	•		٠.							\$69.00
MODEL												
MANU	AL.	C	I	N	Ľ	Y						\$10.00
	2:100			70								

CHECKS, M.O., VISA & MASTERCARD ADD \$3.00 SHIPPING INDIANA RESIDENTS ADD 5% SALES TAX

INDIANA SOFTWARE DEVELOPMENT CO.

(Division of DonTho Computer Service Inc.)
723 FRANKLIN SQUARE
SUITE 502
MICHIGAN CITY, IN 46360

Phone: (219) 879-2941 ~425

The other source.

Great ideas you won't find at Radio Shack. Look for them at your bookstore or wherever Wiley Press Computer Books are sold.





COCO EXTRAVAGANZA Roger Valentine

Unlock your TRS-80® Color Computer's potential for work and play with this complete course in BASIC programming. Fifty exciting programs—games, graphics and business applications—take full advantage of your computer's color, sound, and graphics capabilities. \$12.95 Book/disk set \$37.90

COLOR COMPUTER®
APPLICATIONS and
MORE COLOR COMPUTER®
APPLICATIONS
John P. Grillo and
J.D. Robertson

Learn computer graphic techinques while you design brilliant letters, game symbols—even life forms... then explore advanced graphics and sound capabilities with More Color Computer Applications. Programs for both are available in the More Color Computer book/disk set.

COLOR COMPUTER \$10.95 MORE COLOR COMPUTER \$14.95 Book/Disk Set \$39.90

Other source books...

SUBROUTINE SANDWICHJohn P. Grillo and J.D. Robertson \$12.95

MORE SUBROUTINE SANDWICH

John P. Grillo and J.D. Robertson \$12.95

More than three million people have learned to program, use, and enjoy microcomputers with Wiley Press microcomputer paperbacks. For more information, write to Gwenyth Jones, Dept. 5-1214.

WILEY PRESS

a division of John Wiley & Sons, Inc. 605 Third Avenue, New York, NY. 10158 Prices subject to change and higher in Canada.

WILEY PRESS

109

5-1214

NEW PRODUCTS

ing your host connection. FullVu 100 supports ADRS .DO for auto dial and auto log-on, and offers direct or acoustic modem connection and the printer port.

The cyclic buffer ensures continuous data capture and can expand to use all available memory. FullVu 100 includes a cassette and manual for \$39.95.

Contact Thomas Software, 2632 Sumac Ridge, White Bear, MN 55110, 612-733-1404 for more information.

Reader Service - 561

A Modem That's Intelligent and Good-Looking

MultiTech's new Multi-Modem (\$549) is more than just another pretty face. This 1,200/300 bps intelligent modem stores six 31-



Multimodem's many features include time on CompuServe and NewsNet.

digit telephone numbers, detects dial and busy tones, and continuously redials busy numbers or dials alternate numbers.

Seven status LEDs give you constant information on modem operations and a test mode provides diagnostic information during setup and operation.

MultiModem is compatible with most communications software and includes complete documentation and on-line time for CompuServe and NewsNet.

Contact MultiTech Systems Inc. at 82 Second Ave. S.E., New Brighton, MN 55112, 612-631-3550.

Reader Service - 564

Tandy's New Precedent

Radio Shack is breaking new ground in its software line with The Precedent (\$795), a legal accounting system based on American Bar Association standards.

The system runs on the Models II and 12 (hard disk recommended) and features automatic accounts updating, integrated time and billing, and general ledger and cash disbursements accounting. It tracks billing hours for 50 clients.

The program manual includes a tutorial to get first-time users started. The Precedent comes with eight billing formats and prepares reports on unbilled inventory, attorney performance, monthly accounts receivable, trust deposits, client advances, and client matters.

For more information contact Tandy Corporation/Radio Shack at 1800

TRS-80 Model-16 PASCAL CBASIC C FORTRAN-77 CP/M-68K 68000 Assembly

Pick your language! Let TriSoft show you how CP/M-68K and any of these compilers can turn your Radio Shack Model-16 into the powerful workhorse you bought it to be.

TriSoft

4102 Avenue G Austin, TX 78751 (800) 531-5170 Texas (512) 453-2233 CP/M-68K including 68000 assembler, C-compiler Pickles & Trout CP/M-2.2m with \$190, with CP/M-68K

out CP/M-2.2m with \$190, with CP/M-6 CP/M-2.2mH \$235, with CP/M-68K

CP/M-2.2mH \$235, with CP/M-68K CBASIC, FORTRAN-77, PASCAL

\$495 \$299

\$395

\$535

\$580

CPIM-68K, CBASIC trademark of Digital Research. CBASIC, PASCAL, FORTRAN-77 require 256 kbytes. CPIM-68K requires CPIM-2.2

BASIC-68K





v 227

PRODUCTS FOR THE TRS-80® PRICES ND SERVICE O GOOD TO PASS LIP!

SOFTWARE

NEWDOS80/Vers. 2	\$124.95
COMREF for Newdos80	13.95
DOSPLUS 3.5	99.95
DOSPLUS IV	99.95
MICRO CLINIC Mod 1	24.50
MICRO CLINIC Mod 3	28.50
TRASHMAN	34.50
FASTER	24.95
RPM	22.50
MZAL	79.95
DSMBLR III	34.95
TOOLBELT Mod 4	39.50
SUPER UTILITY + 3.2	59.95
NEWBASIC 2.0	34.50
DOTWRITER 4.0 w/Letters	set 84.50
LAZYWRITER	129.95
ZORLOF II	54.50
MSCRIPT	68.95
LE SCRIPT	99.95
The Toolbox for LDOS	59.95
EDAS IV	84.95
LNDOUBLER 5/8	159.95
LNDOUBLER	
w/Dosplus 3.5	189.95
LNW SYSTEM	
EXPANSION II	349.95
POWERMAIL PLUS	129.95
OMNITERM	64.95
MICROTERM	59.95
CYBERCHESS	27.95
Tallymaster	59.95
SBSG Accounting Module	es
Model 1 or 3	175.00
Model 2	250.00
MAS Accounting System	299.95
EDIT-Basic Editor	34.95
Z Basic 2.2 Compiler	79.95
CopyArt II	78.95

VERBATIM DATALIFE DISKS

5"	SS/DD	\$23.75
5"	DS/DD	\$35.75

ENB is a true relational data base manager that can handle data interdependencies of any complexity. Instead of storing data as individual records, ENB uses a linking system to relate data to each other. If your needs are complex, ENB is for you. Data files can span disk drives, including hard disk. (Requires 48K, Allen Gelder Software.)

\$134.95

MAXI MANAGER II

MAXI MANAGER II offers significant improvements over the previous version. It is 20-30% faster and can be used on a hard disk drive. Depending upon your disk space, MAXI MAN-AGER II allows you to create up to 32,700 records with up to 50 fields each (800 character maximum per record). Print reports in any format you choose, even merges with popular word pro-cessors for "non-form" letters. (Requires 48K, Adventure International.)

\$149.95

Newscript 7.1 89.95 Newscript 7.1 plus Labels 104.95 Newscript DW Proportional 39.95 Newscript File Converter 19.95



Electric Webster + Corrections 109.95 38.95 Elec. Webster Grammar 38.95 Elec. Webster Hyphenation

> WRITE FOR OUR FREE CATALOG

MAXI CRAS

Computerize your finances! MAXI CRAS will write your checks, record income and expenses by category, and presents reports you need to analyze your financial activity. Income and expenses may be assigned to any one or more of up to 223 accounts.

\$74.95

TEAC DRIVES

FD55A 40 Track 155.95 FD55B 40 Track Double 189.95 FD55F 80 Track Double

The above Teac Drives are half height bare drives requiring only one-half the power of full size drives. All drives include a full six month warranty.

VOLKSMODEM

The affordable 300 baud modern that speaks everyone's language. Operates at full or half duplex, automatic selection of originate/answer modes. Requires 9 volt battery (not included). Volksmodem is a perfect choice for your first modern. (Anchor Automation, Inc.; Cable is \$11.95 extra.)

\$69.95

Radio Shack® Software 15% OFF

Order the latest software for your TRS-80 Model 4 or Tandy 2000

PROWRITER

Get the best price on an industry standard dot matrix printer. The PROWRITER gives you speed (120 CPS), 5 character sets, 8 character sizes, proportional spacing, and built-in graphics capability. Operates with friction feed or a built-in adjustable tractor. One year warranty. (C. Itoh 8510, 10" carriage.)

\$349.95

- · Free Shipping on Orders over \$100
- · Friendly, Honest, Reliable Service
- . Toll Free Order Line
- . Free Use of Credit Cards
- 24-Hour Shipping for Items in Stock
- . Large Selection-Call for Items Not Listed

We accept Visa, Master Card, check, cash, money orders, and COD. In the 48 continental States add \$2.50 for UPS standard shipping, we'll pay shipping if your order is over \$100. Alaska, Hawaii, Foreign, APO and FPO orders are charged actual shipping charges. COD orders are charged an extra \$2.00 and require cash or certified check on delivery. POs accepted upon approval

When ordering by mail, include your telephone number, credit card information, computer model, memory size, and number of drives. Colorado residents add appropriate sales tax. Prices are subject to change

COLORADO TECHNICAL (303) 861-9250

ORDER NOW 1-800-468-4474



applied microsystems, inc.

612 Washington, Denver, CO 80203

Super Sale on New Disk Drives



Introducing MEGADISK

5-20 Megabyte, ready to run on the TRS 80 Model I/III/IV/ 4P, Color Computer, IBM/PC, Apple, Franklin, MAX/80-LDOS. NEW DOS, & DOS PLUS.

DRIVE A HARD BARGAIN [™] Complete Systems Starting at \$999.95

Call Toll Free Ordering 1-800-343-8841



High Quality Lowest Price Drive 0, 1, 2, 3

for the

Color Computer **Starting at \$199.95**



Disk Drive Upgrade

for model III/IV easy to install system Starting at \$369.95 Call for new lower price

One Edgell Road, Framingham, MA 01701 (617) 872-9090 Hours: Mon. thru Fri. 9:30 am to 5:30 (E.S.T.) Sat. 10 am to 4:30 pm

DEALER INQUIRIES INVITED.

TERMS:

DISK DRIVES

M.C./Visa/Amex and personal checks accepted at no extra charge. C.O.D., please add \$3.00. Shipping: Please call for amount. Not responsible for typographical errors.

CANADA

MICRO R.G.S. INC. 751, CARRE VICTORIA, SUITE 403 MONTREAL, QUEBEC, CANADA, H2Y 2J3

Regular Tel. (514) 287-1563 Canadian Toll Free 800-361-5155

Service! Service!

All in stock products are shipped within 24 hours of order. Repair/Warranty service is performed within 24 hours of receipt unless otherwise noted. We accept C.O.D., foreign and APO orders. School and D&B corporate P.O.s accepted.

TRS/80 Registered Trademark Tandy Corp. IBM-PC Registered IBM Corp. Apple Registered Trademark Apple Computer Corp. Franklin Registered Trademark Franklin Corp. Max/80 Registered Trademark Lobo Int.

DISK DRIVES DISK DRIVES DISK DRIVES DISK DRIVES **DISK DRIVES** DISK DRIVES **DISK DRIVES**

DISK DRIVES DISK DRIVES

DISK DRIVES

DISK DRIVES DISK DRIVES

DISK DRIVES

DISK DRIVES

ŝ

DISK DRIVE CASES AND POWER SUPPLIES

Printer Buffers 8K to 512K starting at \$143.95

Holmes Model I/III speed-up Mod starting at \$90.00 Cables—Printer/Disk Drivestarting at \$16.00

Warranty on Disk Drives — 6 Months to 1 Year

One Edgell Road, Framingham, MA 01701 (617) 872-9090

Hours: Mon. thru Fri. 9:30 am to 5:30 (E.S.T.) Sat. 10 am to 4:30 pm

TERMS:

M.C./Visa/Amex and personal checks accepted at no extra charge. C.O.D., please add \$3.00. Shipping: Please call for amount. Not responsible for typographical errors.

CANADA

MICRO R.G.S. INC.

751, CARRE VICTORIA, SUITE 403 MONTREAL, QUEBEC, CANADA, H2Y 2J3

Regular Tel. (514) 287-1563

Canadian Toll Free 800-361-5155

Service! Service!


All in stock products are shipped within 24 hours of order. Repair/Warranty service is performed within 24 hours of receipt unless otherwise noted. We accept C.O.D., foreign and APO orders. School and D&B corporate P.O.s accepted.

TRS/80 Registered Trademark Tandy Corp. IBM-PC Registered IBM Corp. Apple Registered Trademark Apple Computer Corp. Franklin Registered Trademark Franklin Corp. Max/80 Registered Trademark Lobo Int.


DISK DRIVES DISK DRIVES DISK DRIVES DISK DRIVES **DISK DRIVES**


DISK DRIVES

ᅙ











DRIVE WAYS

by Vincent E. Meyer

A professional technician tells you how to cope with disk drive disaster.



Illustration by Don Martin

TRS-80 computer is a lot like a Volkswagen Beetle: It's easy to keep one running and, with a little tender loving care, it will last forever. Like your car, your TRS-80 needs preventive maintenance at regular intervals. When it breaks down, you have the same two options: a costly trip to the repair shop or your own labor.

As a professional technician, I have a lot of experience with maintenance and repairs. Most computer problems are the result of faulty disk drives. The following advice will help you keep your drives alive, even if you have a limited technical background.

The procedures in this article apply to disk drives by Tandon, who made the early Radio Shack drives, as well as to the stock drives that Tandy's Texas Peripherals makes for the newer machines (see the sidebar [p. 55] for addresses of all manufacturers mentioned in this article).

In any case, a disk drive is a disk drive. If you installed your own and they're manufactured by Shugart (early Model I), Micro Peripherals Inc. (MPI), Percom, TEAC, Siemans, or whatever, the adjustments you have to make are about the same. All drives have the same basic components, and they all fail for pretty much the same reasons.

I'll describe only preventive maintenance and repairs for the most common disk drive problems—dirty heads, incorrect motor speed, and improperly positioned head mechanisms (for head alignment). These cover about 90 percent of the difficulties you'll encounter. (I won't include certain seemingly simple adjustments that are tricky, nor will I discuss adjustments that you need to make only rarely.)

You can repair all these problems by making simple drive adjustments. I'll show you how to take your computer apart, make the necessary adjustments, and put your computer back together. I recommend that you clean your drives twice a year if you use your computer about four times a week (base your maintenance schedule on frequency of use), whether or not you encounter problems with them. You should also run the diagnostic tests as part of routine maintenance; it's better to locate a potential trouble spot early. Similarly, if you are having problems, you should thoroughly clean the drive heads before running diagnostics. Often, dirt is the source of your troubles.

Necessities

You need to use the correct tools to work on your TRS-80. Most of these are inexpensive and they're usually handy for more than computer repair (see the Table for a complete parts list).

One of the required tools is some type of diagnostic software. You need a way to test the basic functions of the disk drives so you can pinpoint trouble spots. Some available software products include J & M Systems' Disk Drive Analysis System, Floppy Doctor by Micro Data Supplies, and Prosoft's RPM. RPM diagnoses speed errors only, the most common drive problems. Tandy also has test programs that their technicians use in-house.

Many standard drive tests and adjustments require an oscilloscope and a special alignment disk, unless you have the J & M Systems diagnostics program. This system uses a new kind of computer-readable alignment disk that does all the oscilloscope tests without requiring an oscilloscope.

An alignment disk is unformatted. It has five tracks written in special locations, with special patterns, and by a special drive. Two concentric tracks cross in track 16; the alignment disk uses track 16 as the basis for judging your disk's alignment.

Dysan is a major source of alignment disks, although you can also buy them from Radio Shack's National Parts Division, and Tandon. I recommend that each computer user's group buy one alignment disk for its members. Each disk costs about \$40, and each member needs the disk only two nights a year.

Disk System Savvy

Although it's not necessary to understand how a disk system works in order to fix it, you should have a little background information. A disk system has two main components: the disk controller, which is the interface between the drives and the computer, and the disk drives themselves.

The disk controller is the system's brain. It turns the drives on and off, positions the head, selects which side of the disk to read, decodes the raw data read from the disks, and packages the data you want to write on the disk. Most of the time, the controller isn't responsible for disk input/output errors (I'll discuss some exceptions later).

The disk drives consist of a special speed-controlled motor to turn the disks

at a precise speed, a sensor for the index hole so the controller knows when the disk is at the beginning of a track, a sensor to determine when the head rests over track zero, a write-protect tab sensor, the read/write head, and the motor that positions the head on the correct track.

With this background, you're ready to take your computer apart. To make the process easier, I've included several photographs to show you where everything is.

Getting Inside

If you're going to work on your disk drives, you have to get at them. Bear in mind that if you open your computer's case before your warranty is up, you void that warranty.

First, unplug your machine. Model I, Color Computer, and other external drive owners must locate four screws, two on each side of the drive casing near the bottom. Remove the screws, put them somewhere safe, then remove the drive cover.

Models III and 4 users have to do more work to get at their drives. You'll have to remove the computer case top and cover, and the screws on the drives. First, shine your flashlight through the vent slots at the top of the case and look inside. The drives are on the right; a shield covers them in the newer computers. On the left side, about 4 inches in, is the neck of the picture tube: It's pretty close to the metal circuit board shield.

Alcohol

Alignment disk and software

Allen wrench set

Bath towel

Blank disks

Cotton swabs

Small flashlight

Flat-head screw driver, ¼-inch wide blade, at least 4 inches long

Small hand mirror

Oil (Chem-oil or Marvel oil; not WD-40)

Oscilloscope (optional with the J & M Systems diagnostic package)

Paper

Pencil

Table. Necessary tools for disk-drive maintenance.



Photo 1. Model III with its computer case removed and lying on its side.

This means that when you take the cover off, you have to pull it carefully straight up.

Now take it all apart. Don't be nervous—you can't hurt anything except the picture tube. If your machine has a black screw in its center back, remove it and turn the computer up on its back. You should see a total of 10 screws: three along the front, two about 6 inches back along each side, and five around the back. Take them all out and put them in a safe place. Gently put the machine back on its feet.

With a hand on each side of the machine, gently pull the computer case straight up. You might have to move it slightly forward or backward to clear the internal wires. Sometimes the case top gets hung up on the ribbon cable from the keyboard (the cable that plugs in on the side of the card cage and might be held in place by a metal clamp or bracket). If it does, reach under the right side near the back, feel around for it, and unhook it. Place the case top on its side next to the machine (see Photo 1); set it on a towel so it won't get scratched.

Take a few minutes to look around inside and get comfortable with the guts of the machine (see Photo 2 for an overhead view). If you've unplugged it, you can't hurt anything and nothing can hurt you.

The disk drives are located on the right. Each one has three loose wires for power, a ribbon cable for data and con-

trol signals, and (on some machines) a ground wire.

The power supply is on the side of the disk drive mounting brackets. Avoid touching it when the machine is on—it bites. Safety inside a computer doesn't require technical training, just common sense and a knowledge of where not to put your hands.

Some of the non-Radio Shack addon kits use screws or double-sided tape to mount the power supply on the bottom of the machine: These are called switching power supplies. Others have a linear power supply that uses power transformers. The transformers are on the side of the drives, hung off the back of the drives' mounting brackets, or under drive zero.

Your next step is to remove the disk drives (see Photo 3). If your computer has metal brackets with slots for the drive mounting screws, you might want to take a pencil and mark the screw locations on each bracket. Then, when you put the machine back together, the drives will line up with the holes on the front of the computer.

While holding the top disk drive up so it doesn't crash down on the bottom drive, remove the screws that hold in the top drive. You should see two on each side of the bracket. Unplug the ribbon cable by pulling off the connector. Then unplug the power connector by pulling straight down; you might have to wiggle the connector because it's usually tight. If your machine has one, pull off the

ground wire. Put the drive somewhere safe.

Now it's time to remove drive zero. If your machine has the heavy plastic Radio Shack mounting brackets, you might find a screw behind the power supply left of the drives. It's easy enough to find out: Remove the three exposed screws and see if the drive is loose. If it's still attached, you have to take out the hidden screw.

To get at this screw, you don't have to completely remove the power supply. If you take out the top right corner screw and the two bottom screws, the power supply will swing back far enough to let you remove the hidden screw.

This screw isn't absolutely necessary—even Radio Shack technicians leave it out so they don't have to get at it next time. Unless you're a purist, discard the screw. You'll find that the three screws remaining in the bottom drive and the screws in the top drive are more than enough to support drive zero.

Finally, remove the wires on this drive as you did on drive 1. Congratulations—you now have your TRS-80 completely apart. Set drive zero in another safe place where you won't confuse it with drive 1.

Now take a break. Walk away from the computer. The next few steps involve taking the drive apart for cleaning and it's easier to make stupid, costly mistakes if you're tired.




Photo 2. Overhead shot of a Model III's insides.




Photo 3. Removing a Tandon top disk drive. Hold the top disk drive up so it doesn't fall down on the bottom drive, and remove the screws that hold the top drive in place.




Photo 4. Tandon drive with top board hinged out of the way. (1) Main logic printed circuit (PC) board or top board. (2) Motor speed control PC board or servo board. (3) Head carriage assembly. (4) Drive motor. (5) Track-zero switch. (6) Head alignment screw (one of three). (7) Head alignment adjustment cam screw. (8) Index detector assembly. (9) Write-protect switch.




Photo 5. Rear view of a Tandon drive. (1) Main logic PC board. (2) Motor speed control PC board. (3) Motor speed adjustment. (4) Head alignment adjustment cam screw. (5) Track zero stop screw. (6) Head alignment screw. (7) Track zero switch adjustment screw.

Cleaning Up

Your first task is to clean the drive heads. The only way to do this properly is to get in there with something and clean them. Head-cleaning disks don't make it for a good cleaning.

Which reminds me, don't use a head-cleaning disk more than once a month or when you're having dirt-related read/write problems. Overusing the head-cleaning disks causes almost as many disk head failures as not cleaning a machine at all. Most drives that come through my shop with bad disk heads have owners who overuse cleaning disks. Rebuilding a drive with a defective head is expensive (about \$100 plus labor, shipping, and so on) and usually avoidable.

Look at drive zero. It consists of a chassis with the head, motors, guides, and so on, and a logic board on the top. Some drives, including Tandon's, also have a motor speed control board mounted on the back or underneath the chassis.

You're going to remove the top logic board so you can clean the head and oil the guide rails. If your drive has screws, remove them. If you have Radio Shack drives with little white plastic buttons instead of screws, gently push the center plug out of the button from the bottom with a screw driver or knife and remove the pin. Pull out the buttons and put all the pieces aside.

Before you can remove the board, you have to unplug the head connector—the wire plugged into the right side of the logic board toward the front of the drive. Double-sided drives have two connectors: Write down which is which so you remember where they go.

You don't need to remove all the wires plugged into the back of the board. Gently hinge the logic board back out of the way (see Photo 4). Take a few minutes to compare Photos 5 and 6 with the drive to figure out where everything is.

Now you can clean the heads. Disk drive heads should be clean enough to eat off of and then some. Saturate the cotton tip of a cleaning stick or cotton swab in alcohol. Open the drive door to keep the heads apart on double-headed drives and the pad off the head in single-headed drives.

Scrub the bottom head with the cleaning stick or swab (see Photo 7). Start at the center (the stripe in the middle is the actual read/write area) and work your way out. Some of the oxide that sticks to a head is stubborn, so don't be afraid to scrub hard. Nothing

TRS-80 MODEL 4 Word Processing Program



- ☐ 80x24 DISPLAY using TRSDOS 6 or any MODEL III DOS.
- ☐ Built-in FORM LETTER and MAIL-MERGE capabilities.
- ☐ Built-in HYPHENATION capabilities
- □ 55 separately programmable MACRO FUNCTION KEYS.
- ☐ Performs PROPORTIONAL-SPACE right-margin justification on over 80 different printers (all drivers included FREE).
- ☐ Integrates with ELECTRIC WEBSTER spelling checker.
- ☐ Keyboard entry and printing of 31 European Characters and special symbols.
- ☐ LeScript also available to run on TRS-80 MODEL I, MODEL III, LNW-80, LNW-TEAM (80x24), Holmes VID-80 (80x24), and Lobo MAX-80 (80x24).
- ☐ CP/M and TRS-80 MODEL II versions now available (only \$199.95).
- ☐ TANDY 2000 and IBM-PC versions available after October 1984 (\$199.95).





ANITEK SOFTWARE PRODUCTS BOX 361136 D MELBOURNE, FL 32936



FREE SHIPPING WITHIN THE U.S.; OUTSIDE THE U.S. ADD \$10.00 FOR SHIPPING. FLORIDA RESIDENTS ADD 5% SALES TAX. ALL ORDERS PREPAID BY CHECK. MONEY ORDER, CREDIT CARD OR C.O.D.



TRIAL-SIZE DISK OFFER

Fill out and return this coupon to receive a free trial-size copy of the LeScript word processing system - a \$25.00 value.

Name		
Address		
City	State 2	ip

Telephone

My system is:

□ Model I/III

D LNW-TEAM

- ☐ Model 4
- D Holmes VID-80
- D CP/M LNW-TEAM
- ☐ Model II D MAX-80 D CP/M Model 4
- D CP/M VID-80 D TANDY-2000
- CP/M MAX-80

D IBM PC

Send to: ANITEK . P.O. Box 361136 . Melbourne, FL 32936




Photo 6. Top view of a Tandon drive. (1, 2) Head preamplifier test points for alignment. (3) Ground test point. (4) Index detector test point. (5) Top board mounting screw. (6) Slide board back so notches line up with plastic clips to remove board. (7) DIP shunt for drive select.




Photo 7. Cleaning a Tandon drive head. Saturate the cotton tip of a cleaning stick or cotton swab in alcohol. Open the drive door to keep the heads apart on double-headed drives and the pad off the head in single-headed drives.

should touch the heads except the alcohol and cotton swab.

If you have double-headed drives, gently clean the top head using a fresh swab and alcohol. Leave the drive door open so the heads don't touch.

If you have single-headed drives, gently clean the felt pad with the swab; remember that not much holds it in place. Inspect the pad. If it looks badly worn, you should consider replacing it. If it has any residue on it, gently scrape it off with your fingernail. The drive will probably work until you get a new pad unless it's very badly worn or has a hard build-up that won't come off.

If you're thinking that you'd like to clean and check your drive heads twice a year, order a couple of spare pads and put them in next time. However, if this one trek through your TRS-80 is one too many, jot down that drive zero needs a pad and tell your service technician next time you take your machine to the shop.

If you have a new pad and want to install it now, peel off the old pad. Carefully peel the new pad off the paper it comes on and stick it into the old pad's indentation. Tandon sells the pad alone or the entire top arm assembly (the plastic arm that holds the pad).

You can replace the pad either way, but I don't recommend replacing the top arm assembly unless it's absolutely necessary. Getting the arm, spring, and hardware together without losing the little spring is tricky. Also, positioning the top arm requires a delicate touch, an oscilloscope, and a lot of patience.

Wet another swab with alcohol and wash both rails. The rails are actually what engineers call linear bearings: The head slides on them and they should have very little friction. Be sure to clean off the dirt, dust, fuzz, and nicotine. (By the way, cigarette smoking kills your disk drives. If you can't quit, don't smoke near the machine.)

Other Drive Maintenance

After you clean the rails, locate the clamp on the shaft between the stepper motor and the head. A loose clamp is the most common cause of TRS-80 head alignment problems. Find the proper size Allen wrench and make sure the clamp is reasonably tight.

Now get out the oil. Tandon doesn't recommend oiling the disk drives; unfortunately, using them dry seems to cause excessive noise and wear. On drives I've treated, the head carriages last longer with a little lubrication. (See Photos 8 and 9 for top and side views of the head carriage assembly. I removed

Mac Inker


Re-ink any fabric ribbon AUTOMATICALLY for less than 5¢. Extremely simple operation with built-in electric motor. We have a MAC INKER for any printer: cartridge/spool/harmonica/zip pack. Lubricant ink safe for dot matrix printheads. Multicolored inks, uninked cartridges available. Ask for brochure. Thousands of satisfied customers.



Mac Switch

Mac Switch lets you share your computer with any two peripherals (serial or parallel). Ideal for word processors—never type an address twice. Ask us for brochure with tips on how to share two peripherals (or two computers) with MAC SWITCH. Total satisfaction or full refund.






Order toll free 1-800-547-3303

C**=**mputer Friends

6415 SW Canyon Court Suite #10 Portland, Oregon 97221 (503) 297-2321

J 357



The HarDrive™ by QuCeS. More bytes for your buck. In a flash.

If you're looking for a way to get more performance out of your microcomputer, look no further than QuCe5.

With a QuCe5 HarDrive subsystem, you can make your micro behave almost like a mainframe. 10 to 114 megabytes of mass storage lets you handle data bases that would make the normal micro blow a fuse. And you can access, update and process data so incredibly fast, you won't believe your eyes. A QuCe5 HarDrive with an optional 5 megabyte backup cartridge, also means you won't have to rely on a very unreliable storage

medium for your crucial data—namely floppy disks—ever again.

Another QuCeS plus is compatibility. It interfaces with most popular microcomputers like

IBM, Radio Shack, Apple, DEC, Epson you name it. Installation couldn't be easier, our software is easy to use, and each HarDrive is backed by a 1-year warranty.



NOW AVAILABLE FOR THE RADIO SHACK 2000 •

For complete details, contact



Quality Computer Services

3 Quces Drive, Metuchen, N.J. 08840 (201) 548-2135




Photo 8. Top view of a Tandon head carriage. (1) Stepper motor. (2) Head positioner clamp screw. (3) Head rails. (4) Head pressure adjustment screw. (5) Track zero stop screw.




Photo 9. Side view of a Tandon head carriage. (1) Head pressure adjustment screw. (2) Head—clean here. (3) Head load pad—clean here. (4) Head rails—clean and oil here. (5) Stepper motor. (6) Track zero stop screw.

the carriage assembly from the drive for photographic purposes. Do not remove the carriage assembly from your drives.)

The oil you use should be thin, light, and oil-based (rather than silicone-based), and shouldn't thicken or dry excessively with age. I use Chemtronics' Chem-oil, which is available at most good electronics wholesalers who sell to TV repair shops. Also, your local TV or computer repairman can get some for you. Chem-oil comes in a spray can, but you might find it easier to use a liquid. Marvel's Mystery Oil works well, too.

The secret to oiling a disk drive is to get the oil only where you want it and to use just enough to coat the rails. You want to leave a thin film of oil on the moving parts, but not so much that it drips or sags.

The best way is to put a little oil on a cotton swab or cleaning stick and swab the left and right head carriage guide rails. If you're using Siemans drives, lightly oil the feed screw that positions the head carriage.

Together Again

Now you're ready to put drive zero back together. Put the logic board back onto the drive chassis. Line up the little notches on the sides of the board with the plastic holders, then slide the board forward so the screw holes line up.

If your drive had screws, replace them finger tight. If it had plastic buttons, reinsert the buttons and press the pins through the holes. Gently reconnect the head or heads. On doubleheaded drives, be careful that the proper plug is on the proper connector.

Now connect the power connector to drive zero. The notched connector plugs in only one way. Be firm, but don't force it.

Look at where the ribbon cable connects. If the board edge connector looks a bit tarnished, clean it with alcohol and a cotton swab. Reconnect the ribbon cable by pushing it back into place.

Put drive zero back into the brackets where drive 1 goes so you can easily get at it. If you have Radio Shack mounting brackets, the drive will rest on tabs on the brackets; screws aren't necessary. Everybody else should put the screws on each side with a couple of turns to hold the drive in place. You'll probably have to take it out again to make adjustments, so don't bother to tighten the screws too much.

This is the moment of truth: Plug in and turn on your computer. The light should come on and the drive should step back to track zero. Put your diagnostic disk in drive zero and boot it up. If the head steps back to track zero with a loud thunk, the track zero stop is set too far in. Find the right size screw driver or Allen wrench, back the screw off about half a turn, and try it again.

If the drive fails to boot, the head alignment is probably off. Connect drive 1 in place of drive zero if your system uses a keyed cable. A keyed cable has teeth missing in the connector so that only one drive is selected at a time. If your drives have them, switch the drive select DIP shunts to select drive 1 as drive zero. If this drive boots, clean and oil it as you did for the other drive and use it as drive zero. I'll help you align the other drive later and you can use it as drive 1.

Chances are that you didn't do anything bad to the drive. Sometimes the alignment shifts when you tighten the screws. Right now you want a drive that boots properly as drive zero so you can load the diagnostics.

Testing

For testing purposes, you have to plug in your computer. The first diagnostic test you should run is for drive speed. (Editor's note: See "Timing Your Drives," p. 72.) If you use commercial software, consult your diagnostic program's documentation for instructions. Insert a blank disk for the speed check to avoid a glitch on your master disk.

Your drives should rotate at 300 rpm, plus or minus 1 rpm. TRS-80 drives have a habit of drifting off speed over time. About 90 percent of TRS-80 disk drive problems involve speed or dirt.

If the diagnostic program indicates that your drive speed is correct, you're all set. If not, the speed adjustment for Tandon drives is the blue 24-turn potentiometer on the motor speed board.

If your computer uses Tandon drives and the plastic Radio Shack brackets, you'll find the speed board on a bracket underneath the drive and the adjustment is difficult. Hold the drive with one hand, remove the screws with the other, and gently remove the drive while it's running so you can get at the speed control. Adjust the potentiometer with a small screw driver or your fingernail until the program indicates that the speed is 300 rpm.

Fortunately, other types of disk drives make life easier. Texas Peripherals' (Radio Shack's own) drives have a different circuit board with the motor control on the top board. The speed potentiometer is on the left facing front. Micro Peripherals Inc. drives also have the control on the top board. It's usually located on the left side of the board, is blue or brown and about ½ inch square, and has a screw on one edge. Again, adjust for 300 rpm.

One way to check speed if you don't have a test program is to look at the strobe disk on the large pulley at the bottom of the drive. This disk has lines on it that are spaces, so as the flickering light of a bulb hits them, they appear to stand still. You might want to use a small mirror to see better. Don't waste time trying to check the speed on a strobe disk in daylight; natural light doesn't flicker like artificial light.

The disk's outside band is for American, 60 cycle-per-second (cps) power, and the inside band is for European, 50 cps power. When you've correctly adjusted the speed, the lines appear to stand still. If they seem to drift slowly one way or another, adjust the speed until they stand still. Test programs are easier to use.

Now for a really hard test. With your fingers, grab the large pulley on the underside of the drive and hold it. If the

UPGRADE

Your TRS-80® Model III or 4 with a disk drive system from Micro-Design.



UPGRADE w/one drive -\$399.00 w/two slimline drives – \$499.00 The UPGRADE includes: MDX-6 controller board for 51/4" or 8" drives, switching power supply, disk drive(s) of your choice, all necessary installation cables and hardware.

Standard UPGRADE comes with one 40 track, full size drive – Just \$399.00!

Purchase an additional disk drive when you order your UPGRADE from Micro-Design and get two slimline drives for only \$499.00! You pay just \$100.00 for the second drive!

Two slimline drives fit neatly into one slot of your computer, leaving your second slot open for another two slimlines, or a Micro-Design hard disk drive.

Also Available:

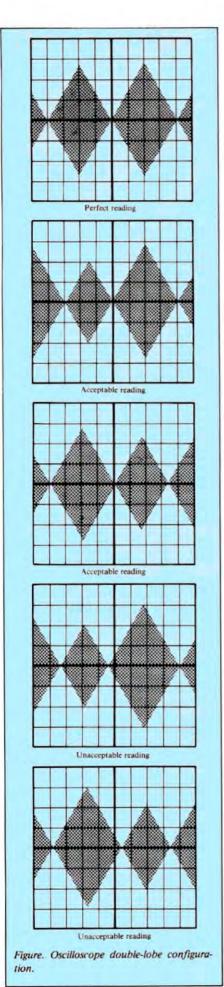
RS-232 Serial Port — MDX-10 — \$64.95 Phone Modem/Serial Port — MDX-5 — \$159.95 Memory Kits for the Model III and 4 For more information call us at **1-800-531-5002**. In Texas call 512-441-7890.

TRS® Tandy Corporation
For more Micro-Design products, See our ad on page 23



MICRO-DESIGN ~409 Making The Most Of Your Micro.

6301 B Manchaca Rd Austin, TX 78745



belt doesn't fall off and the motor still runs, the belt is worn out and you should replace it soon. It will act up when it starts to slip on its own. If the motor stalls, the belt is OK.

If you had to pull the drive out, put it back in again. If you're using J & M Systems' package, run the quick-test option to check the rest of the drive for alignment. Ignore the index test of the quick test (it has a bug). Don't let the hysteresis test bother you if it comes up bad; many drives can't pass this test (more on this later). Next, you're going to test head alignment.

Select the radial alignment test and look at the screen. As long as the sectors the drive reads are centered, the alignment is fine. Again, check your program's documentation for instructions. If the sectors aren't centered, you have to adjust the head alignment to center them.

Oscilloscope Directions

If you're using an oscilloscope and an analog alignment disk, connect the channel 1 input to the read preamplifier test point (see Photo 6). Most drives have two test points because the read preamplifier is balanced to cut down on common mode noise.

To find the two test points for your drive, look for them near the head connector and near each other. They look like they're connected to the same kind of components. If you still can't find them, consult the drive manufacturer or the technician where you bought the drives.

It helps to connect the oscilloscope external sync input to the index detector test point (see Photo 6), but it's not necessary. Set the oscilloscope's vertical amplifier for alternate current (ac) coupling and 50 millivolts/division, and the horizontal sweep to 50 milliseconds/division.

Insert the alignment disk in the drive, and use your test program to position the head over track 16. In some programs that use hexadecimal (hex) locators, like Floppy Doctor, this is track 10 hex. If you're using Floppy Doctor, answer all the questions, then select test T. Tell the program to seek track 10H.

Now look at the screen on the oscilloscope. You should see a double-lobe pattern that most disk drive repair manuals call a cat's eye pattern. Both lobes should be the same size, or within 10 percent of each other in height (see the Fig.).

If they are too large or small, adjust the vertical amplifier control on the oscilloscope a notch either way until the picture is easy to see. The vertical amplifier gain is like a volume control on a radio; it makes the signal to the oscilloscope stronger or weaker, so it appears larger or smaller.

If the pattern looks OK, this drive is all set and ready to put back in place. If the pattern doesn't look good, it's time for the second most common disk drive adjustment: head alignment.

Alignment Advice

Aligning heads on a disk drive is fairly easy. If the alignment is already close (if it isn't, the machine won't boot the test program), you can touch up the alignment yourself. If you feel that head alignment is beyond you, your local computer technician will do it for you. Remember: Radio Shack Service Centers will not work on a drive that doesn't have a computer or case around it.

To align the heads on a Tandon or Texas Peripherals disk drive, loosen the two screws underneath the drive and the one on the top at the back of the drive. Use a medium-size, flat-blade screw driver on the adjustment screw, and turn it a fraction of a turn while watching the screen or oscilloscope. This screw is actually a cam that moves the head carriage slightly as you turn it.

If the alignment gets worse, turn the screw the other way. This requires only a light touch; don't force it.

If you can't align the drive over the range of the adjustment carn, the job becomes more complicated. You have to loosen the stepper motor clamp and move the head positioner on the motor shaft. This is a job that requires a skilled technician. Tighten the screws back up a bit and call in the cavalry.

When you finally get the two lobes the same size (those of you with oscilloscopes) or all the smile faces centered on the scale (those of you with J & M Systems' program), tighten the screw on the back of the drive finger tight. If the alignment has shifted a little, gently apply the screw driver to the adjustment screw again. Tighten the hold-down screw a little more, and tighten the two screws underneath the drive finger tight.

If you're using the J & M Systems' test package, run the hysteresis test. This tells you how accurately your drive can repeatedly find the same spot on the disk (or how sloppy the head carriage positioning is), and also works in the oil. Usually Tandon and Texas Peripherals drives fail this test on the quick test, but pass after the oil works in. As long as the two rows of smile faces line up closely on the screen, the drive is OK.

If you have Shugart, TEC (Radio

Heart of TEXAS **COMPUTER SYSTEMS**

Toll Free 1-800-433--5184 Texas 1-817-274-5625

P.O.Box 1327, Arlington, Texas 76004

VISA, MC, Cashier's Check, Money Order.

No tax out of state. Texans add 5%.

TRS-80 COMPUTERS

Model IV \$1249

26-1069 includes two Single Sided/Double Density 160K drives, green screen monitor and RS warranty. 64K Upgrade Kit available for \$99

TCS Model IV

Maximum Upgrade

Includes two 360K Double Sided/Double Density drives, B/W monitor and 180 day TCS warranty. 64K Upgrade Kit available for \$99 extra.

TRS-80 DISK EXPANSION KITS

NEW, LOWEST EVER PRICES!

KIT	M-III	M-IV
1 Controller, Power Supply.		
Hardware, Instructions	\$199	\$279
2 Kit 1 plus one 40-track		
Tandon Disk Drive	\$354	\$434
3 Kit 1 plus two 40-track		
Tandon Disk Drives	\$499	\$589
3a Kit 3 w/2 80-track Drives		
(dual sided 40s)	\$569	\$649
Model IV needs 64K to operate. Kit	availat	ole.
Disk Controllers \$95, 2 or r	nore \$	90 ea.

\$209 PRINTERS

RITEMAN PRINTER by Inforunner

10 inch full feature dot matrix printer is so small you can carry it in your briefcase. Compatible with IBM, TRS-80. Apple. Commodore 64, Vic-20 and others

- 120 Characters per sec
- 10" Tractor/Friction
 User replaceable head
- · 9 Print Modes

List Price	\$399
Buy one, you pay	\$229
Buy two, you pay	
Buy five or more, you pay	

All printers are new, in box, under warranty. Distributors, dealers schools welcome. Quantities are limited, so hurry.

\$.99 FLOPPY DISKS

Buy Bulk and Save

100% Error Free Mini Floppy Diskettes. Certified SSSD but our quality tests show 80% can be used for SSDD and 65% for DSDD. These are excellent disks guaranteed to perform or free replacement. Our special quantity purchase means savings for you. Disks are 5.25 inch sift sector floppys with

nub migs.		
150 Disks (1	Box)	a. \$1.39
600 Disks (4	Boxes)	a. \$1.19
4800 Dieke	8 Cases)	00 \$ 00

CALL US NOW!

micronics.inc

Gemini 10X



List \$399, 2 or more, \$263 each.

This is the quality printer that has become the number one seller in the world with Commodore 120 cps, 80-132 column, 96 ASCII characters, dot matrix with true descenders, emphasized, double strike, bit image and block graphics, parallel interface standard and buffer expandable to 8K. A real winner to meet a broad range of your printing needs.

Star Gemini 15X \$418

List \$549, 2 or more, \$408 each.

Get all the Gemini features plus a 15 inch carriage to handle your report and spreadsheet needs.

\$638



List \$849, 2 or more at \$628 each.

Radix gives you a dazzling 200 cps for business applications and a beautiful letter quality mode at 50 cps atfl at the flip of a switch You also get parallel and serial interfaces as standard, a 16K buffer, auto single sheet feed a one inch paper tear off feature, bit image and block graphics, and dispersions on the same dispersions. graphics, and diversified character fonts

Star Radix 15 \$738

List \$949, 2 or more at \$728 each.

All the amazing Radix features plus a 15 inch carriage to

PRINTER SUPER SALE

If you see a better nationally advertised price. call us and we'll beat it.



Star Delta 10

List \$549. 2 or more at \$388 each.

The Delta is a cut above everything in its class, 160 cps, 80 132 column, both senai and parallel interfaces standard diverse character fonts and symbols, bit image and block graphics, standard 8K buffer vertical and horizontal tabs. connects directly to the new Apple IIc with no additional interface. Compare the Delta feature for feature and you'll find it's the best printer for the money

Star Delta 15 \$588

List \$749, 2 or more at \$578 each.

All the terrific Delta features plus a 15 inch carriage



PowerType Daisywheel

List \$499, 2 or more at \$388 each.

A true daisy wheel at this amazingly low price. You must see to believe, 18 cps, proportional spacing, print pitch of 10.12.15 cpi, parallel and serial interfaces standard, short compatible with virtually every personal and business

STAR Gemini 10 \$229 Gemini 15 \$339

almost exactly like the X models, with slightly differences and 2.3K buffer built in 100cps, tractor/friction, Only

Introducing

the TCS Model PC-2000

IBM Compatible Personal Computer Why buy an IBM-PC when you can get all the features and a much better keyboard

at 25% less than the IBM costs? The Model PC-2000 is an IBM look alike but with more functional design, larger standard memory, easier expandability, and lower cost. And it's fully IBM compatible.

Compare these outstanding features: 2 Double sided/Double density thin line disk drives as standard equipment.

for easier operation. . Full one year warranty on logic board.

2 Double stoed/Double density thin line disk drives as standard equipment. * 128K of RAM memory standard with option of onboard addition to 256K

Heavy duty 100 watt fan cooled power supply. * 2 RS-232 Serial ports and one Parallel printer port as standard equipment. * 5 IBM compatible expansion slots as standard equipment. * Fully compatible with IBM-PC peripherals and software. * Keyboard of 96 keys designed for touch typing ease. Including enlarged Enter key. LED lights on cap lock and a separate grouping of arrow the second of the serial research to the second of the serial research.

Your cost \$1995 Configured with 128K Ram, 2 320K drives, 2 Serial RS-232 and 1 Parallel port, RGB color and composit video output. Compare a similarly equipped IBM-PC at \$3338. Call for our free brochure.

CORVUS

HARD DISKS 25% Off List

5 to 180 megabyte hard disks for IBM-PC, Apple, TRS-80, Eagle, Heath, Zenith, DEC Rainbow, TI-PC, S-100, Atari-800 Commodore, Xerox. Superbrain, etc.

New Omninet Drive includes tiuser Disk Server at no additional cost, as well as single user software. 3tap boxes, manuals and transporter card. Prices begin at \$1575 for 5.5 megabytes. Up to 180 mgs. available. Compatible with IBM, Compaq, other PC's, Z-100, DEC, and TI-PC

We will beat any nationally advertised




Photo 10. Bottom view of a Micro Peripherals Inc. drive. (1) Head stepper motor mounting screws. (2) Notches for screw driver to align head. (3) Track zero detector adjustment. (4) Strobe disk. (5) Head rails.

Shack's Color Computer), Micro Peripherals Inc., or Siemans drives, you align the heads by turning the stepper motor that positions them (see Photo 10). Find the screws that hold the stepper motor in place and loosen them slightly. While watching the screen or oscilloscope, gently turn the stepper motor slightly. Some drives have a notch in the motor and in the drive body in which you can wedge a screw driver.

If the alignment gets worse, turn the stepper motor the other way. The object is to get the head in the right place so the two lobes on the oscilloscope are the same size (or the smiles are centered). When you've achieved that, tighten the screws and you're done.

Whichever drive you finish first that works is your drive zero. Put it in the drive zero slot and put back the screws that hold it in place.

If you have loose sheet metal shields on the sides of your drive mounting brackets (Radio Shack drives), be sure all the holes in the shield line up with the holes in the bracket before you tighten the screws; otherwise, you'll have to loosen them up later.

Repeat all of the above for the second drive.

The Finish

Now that you have both drives cleaned, lubed, aligned, and adjusted for speed, you need a test drive. Note that you shouldn't put the cover back on yet. You first want to make sure everything works properly.

Load your favorite DOS disk and format a blank disk in one of the drives. It should be a new disk or one in good condition.

The idea here is to see if the drives can read and write properly. Nothing will drive you crazy faster than trying to get the bugs out of a drive that has nothing wrong with it. You want any errors to be drive or controller problems, not disk errors.

If the drive won't format all the way through, try the other drive. If that drive won't format either, you might have a disk controller problem.

You want to read/write test the drives before you put the machine back together. If you have Floppy Doctor, use the worst-case pattern test. If you have the Radio Shack diagnostic, use the DSKDG3/CMD program. Whichever test you use, be sure that the disk in your computer is the blank disk you just formatted, not your diagnostic disk. I lose more diagnostic disks that way; it's an easy mistake to make.

Test both drives following the directions that come with your program. If you get a lot of errors on the higher numbered tracks, make a note of it and I'll get to that problem in a minute. If your drives get only a couple of errors each, they're probably OK.

Here's a trick that might cut down on the number of soft errors on a drive: Turn up the pressure with which the pad pushes against the head. To adjust this, you have to remove the drive again, hinge the board out of the way, and tighten the little screw above the spring about one turn (see Photo 9). Put everything back together and retest the drive. If this doesn't clear up most of the errors on the drive, it's time to call for help.

Again, if both drives have lots of errors, you might have a disk controller problem. The only easy way to test the disk controller is to swap in another one and see if the problem goes away. If you have your heart set on doing it yourself, borrow a disk controller from a friend or swap your controller into his machine. Your best bet is to take the computer into the shop. Why take unnecessary chances?

If everything works, you can put it all back together again. Put all the screws in the two drives except the hidden screw behind the power supply and tighten them reasonably tightly. Be sure that all the power, ground, and ribbon cable connectors are connected where they belong, and that all the wires are neat.

If you marked the brackets where the drives were, make sure they line up with your marks so they'll align with the openings in the front of the computer case. Tuck the keyboard connecting cable out of the way so the case doesn't hang up on it.

Pick up the case top and align it over the top of the computer chassis. Carefully lower it onto the chassis, making sure that the picture tube neck doesn't tangle in the wires or bump the printed circuit board shield. Also be careful to slide it over the disk drives and to avoid the keyboard cable. If the keyboard cable gets in the way, slide your hand under the case and unhook it. Set the case on top of the chassis, then make sure that no wires are pinched between the two. If they are, lift the top an inch and tuck them in.

Gently turn the case on its back and put the three short screws in the front, the two long ones in the side holes near the front, and the five other screws in the holes around the back. Flip your machine back down on its feet; if you had a black screw, put it in the hole in the back of the machine. Now you're finished.

Assistance

If you had problems or need more help, you can call me at Wildwood Data Systems during normal business hours.

Parts are a problem. You can order Radio Shack drive parts through their National Parts Division. Allow 6-8 weeks for delivery. Tandon parts take

just as long to get, and the minimum order is \$50.

If you don't need that many parts, you can order most Tandon and Radio Shack drive parts through your local dealer or from Wildwood Data Systems, Box 114, Plank Road, Berlin, NY 12022. ■

Vincent E. Meyer is a computer technician. You can reach him at his company, Wildwood Data Systems, Box 114, Plank Road, Berlin, NY 12022.

Disk Drive Manufacturers

Dysan Corp. 5201 Patrick Henry Drive Santa Clara, CA 95050

J & M Systems 137 Utah NE Albuquerque, NM 87108

Micro Data Supplies 22295 Euclid Ave. Euclid, OH 44117 Micro Peripherals Inc. 9754 Deering Ave. Chatsworth, CA 91311

Percom Data Corp. 11220 Pagemill Road Dallas, TX 75243

Prosoft Dept. C, Box 560 N. Hollywood, CA 91603 Radio Shack National Parts 900 E. Northside Drive Fort Worth, TX 76102

Shugart Assoc. 475 Oakmead Pkwy. Sunnyvale, CA 94086

Siemans Communications Systems Inc. Data Communications Division 186 Wood Ave. S. Isenlin, NJ 08830 Tandon 9333 Oso Ave. Chatsworth, CA 91311

TEAC Corp. of America 7733 Telegraph Road Montebello, CA 90640

Texas Peripherals 1010 E. 8th St. Odessa, TX 79761

SUPERSCRIPSIT PRINTER DRIVERS

Easily and automatically attach your printer to SuperSCRIPSIT with ALIPs software program. Over 100 different printer are not supported. No need to learn are not supported. No read to learn are not supported. Product Review Sheet describing leatures supported. Product Review Sheet describing leatures supported. 569 e. c. 599 each, depending on which printer

USE MEMORY AS DISK-MOD 4 (III) \$39

Speed up programs by using your extra memory as a drive. Use MEMDISK as your System Drive, or load files into memory for instant access. Easy to use with 1 simple command. Can also save to & load from floppy entire, Memdisk, Uses 80K of 128K memory (69K on 4P). (LDOS only.)

NEW FOR TANDY 2000!!

Improve performance and flexibility of your Tandy 2000 applications with these ALPS tools.

USE MEMORY AS SUPERFAST DISK \$49

RAMDISK for Model 2000 - Use some or all of extra memory. Easy to install and use. Superfast!

SORTED MULTI-COLUMN FAST DIR \$29

Easily find file names on screen directory listing.

DEFINE COMMAND AS 1 KEY \$29

Keyboard aid - less typing and faster data entry by defining any command string as 1 key. Press that key and command will be performed.

FIND A FILE & DIRECTORY TREE \$39

(1) Automatically searches through all directories for a file name & displays full path of all occurrences. (2) Displays all directories in easily readable form.

readable form.

BACKUP ONLY MODIFIED FILES \$49

Backup only modified files for high speed automatic Backup operation. Perfect for hard disks.


PROGRAMMER'S TOOLS \$49

(I) Count lines in files. (2) Dump files in Nex.

(1) Count lines in files. (2) Dump files in Hex. (3) Create or unlock hidden files. (4) Change ownership & attributes of files. Other tools.

ALPS 23 Angus Road Warren, New Jersey 07060 201 - 647-7230






It Reads, Writes and It Paints in 3-D, Keeps and Talks to

It's called "OPEN ACCESS," and it's the result of 60 man-years of effort to create a truly do-it-all, super-program—one that can perform virtually every task you're ever likely to encounter.

The beauty of it is, all that capability resides on a single program. You don't have to re-enter data. Or spend time trying to get unmatched programs to work together.

OPEN ACCESS takes its name from the source of its power—a relational data-base manager that gives you access to more data in more ways than any comparable software.

OPEN ACCESS includes an electronic spreadsheet, 3-D graphics, word processor, appointment scheduler and telecommunications module—all revolving around the powerful information manager.



1




INFORMATION MANAGEMENT—THE
MASTERMIND. This advanced data-base
manager stores and retrieves multiple files
quickly, easily and reliably. What's more, it
shares all information with the other programs,
so you never have to re-enter the same data

2



ELECTRONIC SPREADSHEET—NUMBER
CRUNCHING AND GOAL SEEKING. It helps
you produce forecasts, cost estimates and
"break-even" points- in seconds, instead of
hours or days. Best of all, it allows "goal
seeking." Ask, for example, "What sales must I
have the rest of the year to net \$1 million?,"
and OPEN ACCESS will figure it out!

3



3-D GRAPHICS—NOT JUST PRETTY PICTURES. These graphics distill raw data into trends that can be instantly visualized, helping you discern the important facts from a wealth of information.

does Arithmetic. Your Appointments the World.



Because they do not have a dedicated relational data-base manager that can quickly direct massive amounts of data, other programs simply can't do what OPEN ACCESS can. Some don't have a communications program, others no dedicated word processor. None have a time management program.

Time
Management Spreadsheet

Information
Management 3-D
Graphics

Communications Word
Processing

There's just one conclusion: At \$595, OPEN ACCESS can do more for you than any other comparable business program on the market. Bar none. But the only way for you to be convinced is for you to see OPEN ACCESS work its magic on your work load. So call your local software dealer today, or call us at SPI, at 619-450-1526.



SOFTWARE PRODUCTS INTERNATIONAL

10240 Sorrento Valley Road San Diego, CA 92121

-360

4



WORD PROCESSING—EDITOR EXTRAORDINAIRE! Superior word processors make it easy to correct typos, change words, shuffle paragraphs and format documents. This is one of that breed. Use it to write efficient memos, letters, proposals and reports.

5




TELECOMMUNICATIONS—YOUR LINK WITH THE WORLD. This program gives you access to virtually any other computer system in the world. Not only can you transmit and receive reports from your colleagues, you can also subscribe to special data banks that know everything from GM's stock price to the relative humidity in Genoa. Now that's power!

6



TIME MANAGEMENT—CONSERVING YOUR MOST PRECIOUS RESOURCE. This module helps you keep track of all your appointments, hour by hour, day in and day out. It alerts you to standing obligations, automatically coordinates meeting times with other busy professionals, and lists all your associates on a RolodexTM-like file.



Making Your Selection: Choosing the Right Editor Assembler

by Hardin Brothers

Confused by the variety of TRS-80-compatible editor/assemblers on the market? Hardin Brothers calls the roll and tells you what different editor/assemblers will and won't do for you.



've studied, compared, and tested nine of the most popular TRS-80-compatible editor/assembler packages on the market (see Table 1 [p. 60] for a complete list). I found a wealth of special features and a complete lack of agreement among program developers about what makes up an ideal package. In addition, some of the software includes auxiliary programs that enhance their abilities (see Table 2 [p. 62]). I wish the best features of all these packages could be combined into a single system.

My programming style and yours undoubtedly differ. What I want and what you want from an editor/assembler will vary. If you use one program constantly, you might be so used to working with it that you see no reason to change.

My purpose is not to praise or blame any software manufacturer or program user by saying that his system is bad; rather, I explain my evaluations of these systems so you'll know what is available and what isn't. See Tables 3 (p. 64) and 4 (p. 66) for a comparison and summaries of pseudo-ops.

Defining an Ideal

Before examining the individual packages, I'll define the features that my ideal editor/assembler would have.

First, the editor portion of the program should be full-screen-oriented instead of line-oriented. It should function like a word processor, letting you scroll forward or backward through the source code, changing anything, anywhere, at any time. Backward scroll that merely prints the lines in reverse order at the bottom of the screen is no substitute for a full-featured editor (I doubt anyone can make sense of source code in reverse order).

The editor should support global search with and without replacement, should suppress line numbers (who needs line numbers while writing source code?), and should show the difference between tabs and spaces when asked. If the source code

is larger than memory, the program should use virtual memory, and support scrolling either forward or backward from a disk file.

The assembler must support the full Z80 instruction set. It should allow labels and symbols with various nonal-phabetic characters (@, \$, #, and so on) and with lengths of more than eight characters.

It should support conditional assembly and macro instructions. It must be able to include other source code from disk into the program being assembled, and search a library of standard subroutines for those named in the program.

If the assembler supports the nondocumented Z80 instructions, so much the better; however, I seldom use such codes because there's no guarantee that they'll work on any given computer. Certainly, the assembler should be able to handle source codes larger than memory and to link various programs together. Also, it should be able to assemble either into memory or onto disk.

Finally, the assembler should handle a full range of arithmetic and logical operations, and understand decimal, hexadecimal (hex), and binary numbers.

Second to a disk system, a printer is the Assembly-language programmer's greatest ally. The ideal editor/assembler should print source code, assembled code, complete symbol tables, and complete cross-reference lists. It should Apparat's EDTASM
is essentially
the old Radio
Shack tape
package, upgraded
to work on
disk with a
few enhancements.

leave top and bottom margins on each page if desired, and indent so you can store code in a notebook. It should also be able to print headers on each page, along with the current date.

Besides the ability to combine files at assembly time, the program should have some facility for linking various preassembled modules together, resolving external symbols, and producing code that will run from any given location in memory. The linker that performs this function should also be able to search through a library of preassembled subroutines and pick out the correct ones to add to the program.

Once you assemble the code and load it into memory, you must debug it (again and again). To aid the debugging process, a full-functioned monitor program should be part of the total package. The monitor must support singlestepping through a program, display a disassembly of selected portions of memory, set multiple breakpoints, and let you make memory modifications either in ASCII or hex.

Finally, the program should be able to do all the above in such a way that the programmer can concentrate on programming instead of file handling. Every function of the package should be available without returning to the DOS level and without giving the system specific save and load commands.

Unless you override it, the system should be able to develop appropriate file names itself, using the same general name with different extensions for source code, assembled code, linked programs, subroutine libraries, cross-reference lists, and so on.

Though none of the editor/assemblers I've used meets all these criteria, some come much closer than others. Some include features I never thought about. All seem to work without bugs, though I couldn't use some long enough to guarantee that they are bug-free.

EDTASM—Apparat

This is the most primitive of the packages, and probably the most popular as well. Almost every other Model I/III editor/assembler supports EDTASM disk files normally or as an option.

The line-oriented editor uses commands similar to those in Basic.

Table 1. Model III/4 editor/assemblers. (All programs that run on the Model III also run on the Model 4 in Model III mode.)

EDTASM

(Included as part of NEWDOS80 2.0 for the Model I/III.)

Apparat Inc.

4401 S. Tamarac Parkway

Denver, CO 80237

Series I Editor/Assembler

(\$34.95; Model I and III versions included in one package.)

Tandy/Radio Shack One Tandy Center Fort Worth, TX 76102

Instant Assembler (INTASM) 2.1

(\$49.95; available for the Model I/III. Model 4 version available soon.) Mumford Micro Systems

P.O. Box 400 Summerland, CA 93067

Zen 4.3

(\$39.95; one package supports Model I/III/4.) The Alternate Source 704 N. Pennsylvania Lansing, MI 48906

Zeus

(\$79.95; runs on Models I and III.) Cosmopolitan Electronics Corp. 5700 Plymouth Road Ann Arbor, MI 48105

ALE 1.5

(\$49.95; runs on Models I and III.) The Alternate Source 704 N. Pennsylvania Lansing, MI 48906

M-ZAL release 3

(\$99.95; available for Models I, III, and 4. Model 4 version not reviewed.) Computer Applications Unlimited P.O. Box 214 Rye, NY 10580

EDAS IV and Pro-Create

(\$100; EDAS IV runs on Models I and III with LDOS. Pro-Create runs on Model 4 with TRSDOS 6.X.)

Misosys P.O. Box 4848 Alexandria, VA 22303

Assembly Language Development System (ALDS)

(\$149; Model III/TRSDOS 1.3 and Model 4/TRSDOS 6.X versions included in one package.)


Tandy/Radio Shack One Tandy Center Fort Worth, TX 76102

New Interactive Computing Environment

from XYZT Computer Dimensions, Inc.

Menus

Screens



The most friendly user interface utilizing a set of menus. Runs utilities, wordprocessors, games and applications directly from menus. Can be easily modified and customized.

Format utility Customer retrieval Name => Address => City => State => __ zip => ____ Phone => Ref => _____

Full screen input/output, editing, formatting and validation, PF keys, messages, full cursor control. Can be used directly from BASIC.


Visicalc interface

1	A	В	С	
1	Description	Date	Amount	
2 3	Supplies	08/15/83	\$27.86	
4 5	Parking	08/20/83	\$15.00	
	Shopping	08/20/83	\$73.20	
6 7 8		Total:	\$116.06	
9		1	1 1	

The information kept in the database can be processed by Visicalc.

- Special built-in interface allows data transfer from Database to Visicalc.

Database




Remarkably universal and efficient data processing system.

Unlimited number of files, true multikey access, no sorting required.

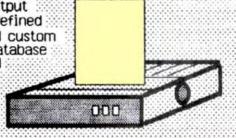
Ideal for personal use and business systems.

Communications



Forms & Reports

Information can be output in a variety of user defined formats. Standard and custom letters, merge with database invoices, inquiries and reports can easily be specified and printed



The Communication facility can be used for text and data transfer, auto dialing numbers from the data base, customized protocols, etc. (Communications available 1984; priced separately)

The System is compatible with TRS-80 mod I/III (min 2 drive 48k) LDOS, NEWDOS/80, DOSPLUS and MULTIDOS

48k) \$325.00

XYZT Computer Dimensions 2 Penn Plaza, Suite 1500 NY, NY 10121 (212) 781-7254 EDTASM edits and assembles only source code that fits into memory along with the symbol table. It doesn't support conditional assembly or macro instructions. This program is essentially the old Radio Shack tape EDTASM upgraded to work on disk with a few enhancements. You must have the tape EDTASM instruction manual in order to use the program, but that manual is no longer available.

The program is distributed as a "free" extra, along with a reasonable disassembler and an excellent Debug utility, with NEWDOS80. It's a good package for the beginner, but too limited for a more experienced user.

Series I Editor/Assembler— Tandy/Radio Shack

Tandy's package is about equal to Apparat's EDTASM with three enhancements: It reports the amount of memory remaining at any time instead of just at the end of each assembly, it inserts an unlimited number of lines between any two existing lines of source code, and it automatically adds the extensions /SRC and /CMD to source and object files.

The best part of this package (as well as the original tape EDTASM) is the section of documentation that describes the complete Z80 instruction set in the clearest, most useful form around (add page tabs to help find each group of instructions). Like EDTASM, this is a

The docs for Tandy's Series I describe the complete Z80 instruction set in the clearest, most useful form around.

usable editor/assembler for a novice, but would limit a serious programmer.

While most of the more complete programs can read an EDTASM source file, only a few can read a Series I file. If you start with this package, you might have a difficult time transferring your programs to a more complete package later.

Instant Assembler— Mumford Micro Systems

I have mixed feelings about the Instant Assembler. It's unique in the way it handles source code: Each line is partially preassembled as you enter it (either from the keyboard or from a disk file). Instant Assembler's approach, while necessitating a line-oriented editor, has several advantages.

First of all, the code takes up much less room in memory and on disk. Also, all typing and many coding errors are flagged during entry instead of during assembly; this usually limits assembly errors to undefined symbols and out-of-range branching. Finally, assembly is extremely fast—this program deserves its name.

The package also contains a useful debugger. You can assemble a program to memory, use the debugger to check the code, and return to the editor to make changes without exiting to the DOS level and without disk access. Also included is a linking program that can take several source code modules and assemble them together, resolve global symbols, and create a /CMD program from the combination.

However, Instant Assembler has several limitations that range from irritating to unacceptable. For example, the most common error message is "BAD" with no explanation. That was annoying while I was trying to learn how to use the program.

More importantly, Instant Assembler doesn't support many of my programming habits or techniques. The only arithmetic the assembler allows is adding or subtracting a decimal value between – 31 and + 287. You cannot, for example, use LD BC,END-START or LD HL, VIDEO + 4*64 + 12.

The assembler doesn't allow multiple ORGs in a program. The entire program must be contiguous in memory.

Table 2. Auxiliary programs available with editor/assemblers.

An editor/assembler, by itself, is not enough to create machine-language programs. At the least, you will also need a monitor program (Debug is one possibility, but there are others). A disassembler can also be helpful, for studying others' programs as well as debugging your own. Some editor/assemblers have auxiliary programs; others do not.

EDTASM

This assembler is only available on NEW-DOS80 2.0 disks. Other useful programs also supplied with the DOS are a disassembler, a file relocation program (LMOFFSET), and a file/memory zap utility (Superzap), as well as one of the best Debug utilities available.

Series I Editor/Assember

No additional programs are included.

Instant Assembler (INTASM)

INTASM comes with two versions of a useful monitor, Micromind. One version is integrated with the assembler; the other is a stand-alone program. Also included is a linking loader that can load independently assembled modules, resolve external symbols, and then dump the total program to disk or tape.

Zen

The disk version of Zen includes an installation program that modifies Zen for your DOS, a Basic program that subdivides large disassembler outputs into subunits small enough to fit into memory for reassembly, a Basic program that expands macro instructions, and an integrated monitor-debugger.

Zeus

Zeus is supplied with a DOS configuration program that also sets the default forms parameters used by the assembler for printer output and an integrated decimal and hex calculator.

ALE

ALE is supplied with several utilities that you can optionally integrate into the editor at any time: a utility for editing files larger than memory, another for printing such files, a utility that converts files to ALE format, a four-function calculator, two versions of a linker that link modules for assembly instead of preassembled modules, a utility to change keyboard defaults, and the source code (two sides of a separate disk) for a monitor/debugger/disassembler.

M-ZAI

Besides the separate editor, assembler, and linker programs, M-ZAL also includes a monitor/debugger, a disassembler, and a utility to convert source files between various disk formats. Also included are linkable object files containing hex and decimal conversion routines, a file of useful macro instructions, and a source file of useful ROM routine equates.

EDAS

The EDAS package includes two utilities: XREF/CMD, which provides a full cross-reference listing of symbol use, and TTD/CMD, a utility that converts tape EDTASM source files to EDAS disk format.

ALDS

ALDS includes separate editor, assembler, and linker programs, as well as a debugger (similar to but more powerful than Model 4 Debug) and a file transfer program that allows sending files (source, object, or data) between any two TRS-80s through the RS-232 port.

CONVERT MOD III BASIC

you own a TRS-80 Mod III and have resisted upgrading to the TRS-80 Mod 4, IBM PC, or Tandy 2000 because your software would not be compatible, good news has finally arrived. EMSI offers 3 powerful utilities for converting your Mod III BASIC programs to run on any of these new machines.

The programs are menu driven, very easy to use and automatically translate 95% or more of even your largest BASIC programs in just a few minutes. They insert all required spaces between keywords, recalculate PRINT@ addresses (or replace them with LOCATEs), adjust TAB addresses, correct exponentiation symbols, eliminate unnecessary spaces, remove down arrows, optionally remove REM's, and flag and list unresolved line numbers. User guides explain program operation in complete detail, offer alternatives for revising lines that need manual intervention and numerous hints for easier, more thorough conversions

CONV3TO4

Converts TRS-80 Mod III BASIC to \$ 49.95

undreds of satisfied users. Ask to see program view (three stars) at your local Radio Shack

CONVSTOPC

NEW! Converts TRS-80 Mod III BASIC \$139.95

CONV3TO2000 NEW! Converts TRS-80 Mod III BASIC \$139.95

- 85

*Includes convenient diskette formatter and file transfer program so that programs and files may be exchanged between machines without modem. Diskettes and guides are packaged in deluxe three ring binders. User Guides available separately for those who want complete details before ordering entire package (\$5.00 cash or MO only, credited to subsequent package order).

TO ORDER, CALL NOW - TOLL FREE (Except NJ) 800-922-0786

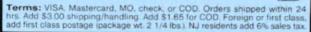
NJ residents, and local dealers: 201-879-5982

EDUCATIONAL MICRO SYSTEMS, Inc.



P.O. Box 471, Chester, New Jersey 07930

DEALER INQUIRIES INVITED



(LISP)

Artificial Intelligence Language **UO-LISP Programming Environment** The Powerful Implementation of LISP for MICRO COMPUTERS

Excellent for learning the Preferred Language of the Artificial Intelligence Community.



This POWERFUL subset of the CP/M based UO-LISP supports, the usual LISP Interpreter Functions, Data Types, LISP Structure Editor, Optimizing LISP Source Code Compiler & Assembler, Assembly & LISP Code Intermixing, Compiled Code Library Loader, Numerous Utility Packages, Comprehensive 150 Page Manual, the High Level Language RLISP, and much more

SPECIAL LIMITED OFFER

Turn your TRS-80 into a real LISP machine for only \$49.95

Not included in the above special limited offer is the powerful LISP TOOL META the translator writing system.

UO-LISP is available on TRS-80 Model I & III with 48K TRSDOS and dual drives, as well as most CP/M based machines

TO ORDER: Send request for UO-LISP Model I or Model III with check, money order, or credit card number. VISA and Mastercard. Please include expiration date and Card No.

Write for your FREE catalog of UO-LISP products


Northwest Computer Algorithms

P.O. Box 90995, Long Beach, CA 90809 (213) 426-1893

TRS-80°

ALWAYS AT SALE PRICES

WITH MANUFACTURERS WARRANTY (IN USA).



CALL TOLL FREE To get YOUR SALE PRICE-DIAL

1-800-433-SALE

(9am - 5pm C.S.T.)



WE SHIP


DFW COMPUTER CENTER 326 MAIN ST., GRAPEVINE TEXAS 76051 (817)481-7283







REGD: TANDY CORPORATION



Instant Assembler
has its quirks;
if you can
learn to work
around them,
the package is
powerful.

All Instant Assembler listings contain both source and object code unless you use the debugger to reset a value inside the program. With that value reset, you can only list the source code without object code.

You cannot use \$ or any other symbol to indicate the address of the present instruction. Also, the DEFM pseudo-op accepts only strings up to 43 characters in length. DEFS always fills a section of memory with 00H.

You can use labels only to refer to 16-bit values, and the EQU pseudo-op won't accept a label as part of its operand (or anything except a 16-bit value or absolute address).

For my personal work habits, Instant Assembler has too many quirks to be useful. If you can learn to work around its limitations, the package, including its preassembler and debugger, is powerful.

Zen—The Alternate Source

Laurie Shields wrote Zen 4.3 in England, and The Alternate Source is distributing it in the United States. Several years ago, I read that Zen was the best tape-based editor/assembler available for the Model I. The disk version I received works equally well with the Models I, III, and 4 (in Model III or 4 mode). The Model I/III version supports both disk and cassette operations.

Included in the Zen package, and in memory at the same time, are an assembler, simple editor, monitor program, and simple debugger. The assembler operates on source code stored in memory or on disk, and sends the object code to memory, disk, or tape. The assembler links source files, does conditional assembly, and stores files on disk in EDTASM format or without line numbers.

Zen has a unique way of handling macro expansion. First, you need to

Table 3. Pseudo-op comparisons.

X									••
	X	X		X					COMM
X	X	Х	X	X	X		X	Х	End
					X				EXEC
X					x				LITORG Load
-									
X	X								LORG MOD
X									NOEND
X									NOLOAD
X					-				OBJ
					Х				Offset
X	X	X	X	X	X		X	x	ORG
X	. 60								Patch
	X								Prefix
X									PSECT
X									RESLOC SETLOC
_									1400
X	v			v					ADISP ERR
X	X	X		X					Get
x	X	x	X	x	X		X	х	List Off
X	X	X	X	X	X		X	X	List On
X		X							Pause
X									Quit
X									RADIX
X									REF
	X								Search
X									Stop
х	X	X							Bytes
X		x				· ·	X	x	Date DEFB (single)
		^		_		Х		^	DEFB (single)
X	X		X	X	X				DEFB (multiple) DEFC
X			X						DEFE
_	v	v		v			x	x	DEFL
X	X	X	x	X	x	X	X	X	DEFM
X	3.5			1977		75	177	9.5	DEFR
X	x	x	х	x	X	x	X	x	DEFS
X									DEFT
		, X			X	X	X	X	DEFW (single)
X	x		X	X					DEFW (multiple)
X	X	X	X	X	X	X	X	X	EQU EXTERN

store macros on a file separate from the rest of the source code. After you write the source code, a Basic program processes both the source file and the macro file, then writes a new source file with expanded macros to disk. It's not elegant and it certainly isn't fast, but it does work.

Fill & NOFILL									X
Global							X		X
Time									X
Words							X		Х
+-	X	X	x	X	X	X	X	X	X
•/				X	X	X		X	X
070					х	Х		х	X
OR.				X	X	X		X	X
AND.	X	X		X	X	X	X	X	X
XOR.	*				X	X		X	X
NOT.								X	X
.SHL/R	X	X		X	X	X	X	X	X
EQ								X	X
NE								X	
ALDS math									X
Else				4	- 3	134	53	X	X
ENDIF				X	X	X	X	X	X
If				Х	X	X	X	X	X
IFDEF								X	X
IFEQ				X		X		X	+
IFGT								Х	
IFLT								X	
IFM									X
IFNDEF								X	X
IFNE								x	
IFNOT							X		X
IFNZ									X
IFP									X
IFREF								X	
IFZ									X
Macro				x			X	x	X
ENDM				X			X	X	X
EDAS's %, %&								Х	
Footer						x			
Page					X	X	X	X	X
Space							х	Х	
SUBTTL					x	X		x	X
Title					X	X	X	X	X
Version									Х
ALDS print comma	nds								X
Index commands									X
Link directives									X

Zen's editor is line-oriented and while it's more powerful than EDTASM's it's a little clumsy. However, the Zen package encourages use of Scripsit as a source code editor. Once you run Zen's installation program, you can write source code with Scripsit and run Zen, which picks up the source code you've left in memory. Zen is a good choice for someone who wants to move up from EDTASM or Series I without spending too much money.

All in all, this is an impressive package for \$39.95. Since a monitor and debugger accompany its editor and assembler, Zen is a good choice for someone who wants to move up from EDTASM or Series I without spending too much money.

Zeus—Cosmopolitan Electronics

Zeus does some things well and others poorly. The assembler portion of this package seems fast, but the lineoriented editor is somewhat clumsy to

Like the Instant Assembler, Zeus processes each line of source code through a syntax check routine before entering it in the source code table. If you've made a mistake, the program enters an edit mode and doesn't let you leave until you correct the line to Zeus's satisfaction (you can't abort this edit mode without fixing the line or pushing the reset button).

Zeus has a handy calculator mode that performs both arithmetic and logical functions, and always reports the result in both decimal and hex. Another useful feature is the assembler's ability to accept relatively complex expressions and almost any keyboard character as part of a label.

However, I dislike Zeus's manual. Some parts of it are thorough and complete; others seem much too abbreviated. For example, the manual explains which device control blocks (DCBs) the program uses for keyboard input and printer output and which ROM calls it uses during disk file transfers, but completely neglects to define the maximum length of a label, explain whether source code fields are fixed in length, and discuss whether the assembler supports the undocumented Z80 opcodes.

Continued on p. 68.

One measure of an editor/assembler's power is the diversity of pseudo-ops and other commands the assembler supports. Each command shown in Table 3 is briefly defined below. Occasionally, two assemblers use the same command or pseudo-op with a slight difference in spelling (e.g., ENDIF and ENIF). Such slight differences don't appear below.

The first set of commands affects the way the program is saved on disk and how it executes when run.

- *...* turns a block comment function on and off. Everything between the asterisks is considered a comment (avoids repetitious semicolons).
- COMM inserts a nonloading comment block at the beginning of a disk file (often used to add hidden copyright notices).
- End terminates assembly and can be used for all supporting assemblers except Zen to set execution address.
- EXEC sets the beginning execution address of a program in Zen (most others use an argument following the End pseudo-op).
- LITORG resets the location counter and stores all program literals at the current address.
- Load causes the object code to be assembled directly into memory (instead of to disk).
- LORG establishes a load origin (as opposed to an execution origin) for the object code.
- MOD specially modifies label names in source modules, and so creates pseudo-local labels in EDAS.
- NOEND used in place of a normal end causes a program (such as an overlay) to be assembled without an execution address.
- NOLOAD assembles the code in memory-image form (like a boot sector) instead of load-module form.
- OBJ specifies the name of the object file to use (instead of specifying it with the assembly command).
- Offset tells the assembler to add the operand value to all absolute calls and JPs (similar to, but more awkward than, LORG).
- ORG establishes the program's origin address (first byte in memory).
- Patch fills the remaining bytes on the last disk sector with 0FFHs to create a patch area.
- Prefix specifies an additional, third label in macro substitution strings, allowing the creation of several thousand local labels for macros.
- PSECT used by ALDS like ORG if followed by an address; if not followed by an address, PSECT defines the beginning of a

block of relocatable, linkable code. (ALDS uses ORG to reset the location counter inside a block of source code.)

- RESLOC resets the assembler's location counter following a SETLOC.
- SETLOC temporarily changes the assembler's location counter to the specified absolute address, so selected sections of code can be made to run at an address other than where they load.

The second set of pseudo-ops is included in the source code in order to issue direct commands to the assembler while it is in the process of assembling.

- ADISP causes the assembler to pause and display a message or prompt for an input (for example, the value for a label).
- ERR generates an assembly error to force assembly to halt (usually used in a conditional block).
- Get or Include forces the assembler to temporarily stop assembling the main code and include the source code from another file. When it finishes assembling the second file, it returns to the first.
- List Off suppresses output of the object listing (to screen and/or printer) while a section of code is being assembled.
- List On reverses the effect of List Off and re-enables output of the object code listing.
- Pause causes assembly to pause at current location until pressing the enter key resumes assembly or pressing the clear key returns control to the DOS.
- Quit causes control to stop and to return to DOS Ready. This is useful for stopping test assemblies part way through the second pass.
- RADIX changes the default number base (for example, from decimal to hex).
 Numbers with base suffixes are still evaluated normally.
- REF is like Include, but uses only the symbol definitions from another file, not the actual code (useful for EQU tables, and so on).
- Search causes the assembler to search a special library file to resolve undefined references in the code.
- Stop stops assembly listing and returns control to the DOS.

The third group of pseudo-ops forces the assembler to include specific values in either the object code or the symbol table during assembly.

- Bytes or DC sets a given number of bytes (usually less than 256) all equal to a given value.
- Date stores the current date (found from DOS) as an ASCII string in the program.

- DEFB or DB (single value) inserts a single byte with a specified value at the current location in the object code.
- DEFB or DB (multiple values) inserts a series of bytes of specified values at the current location in the object code. Zen, EDAS, and ALDS can also use this command to define ASCII strings. ALDS uses it to perform the same function as Bytes.
- DEFC or DC is similar to DEFM, except that bit 7 of the last character is set, providing an easy method for finding the end of a string.
- DEFE stores an ASCII string in encrypted form. ALDS's encryption technique is to store the string length in the first byte, then XOR each ASCII value with 55H.
- DEFL or DL temporarily assigns a value to a label. You can redefine the label with new DEFLs as often as you wish.
- DEFM, DM, or ASCII inserts an ASCII string at the current location in the object code.
- DEFR converts a decimal number into a Roman numeral, which is stored in ASCII form in the object code.
- DEFS, DS, or Block reserves a specific number of bytes of memory for later use by the program. Most assemblers simply advance the location counter the specified number of bytes; INTASM fills the space with 00H bytes.
- DEFT is similar to DEFM, but the string length is stored in the first byte, followed by the ASCII string.
- DEFW or DW (single value) inserts a 16-bit or 2-byte word into the object code at the present location.
- DEFW or DW (multiple values) inserts a series of 2-byte words into the object code at the present location.
- EQU sets a label equal to a specified value. Most assemblers allow either 8-bit or 16-bit values; INTASM only allows 16-bit values.
- EXT, EXTRN, or Extern defines a set of labels as external to the present source file, which means they will be defined in another source module.
- FILL and NOFILL turn a fill option on and off. When used with DEFS, the option can fill a reserved area with a given byte instead of just reserving space.
- Global or Entry defines a set of labels as global or public, which means that other source modules can use them. All other labels in the module are private (can only be used in their own module).
- Time stores the present system time in ASCII format in the object code at the present location.
- Words sets a given number of 2-byte words equal to a given 2-byte value.

The next set of assembler pseudo-ops is the math, logic, and relational operators. These are used in expressions that the assembler evaluates, either before entering the values in the object code or before branching into or past a conditional assembly block.

- ◆ + and are addition or subtraction of two values. INTASM's arithmetic is limited to the range of +287 to -31; all other assemblers can handle multiple label arithmetic and addition or subtraction of any value.
- * and / are multiplication and division of two values.
- % is modulo arithmetic. Returns remainder (but not quotient) of a division.
- !, ., or .OR. is logical, bit-by-bit or of two values.
- & or .AND. is logical, bit-by-bit and of two values.
- # or .XOR, is logical exclusive or of two values.
- .NOT. is logical 1's complement of a value.
- < performs a logical bit-by-bit shift of a value to the left or right a specified number of positions. ALDS uses .SHR. and .SHL.
- EQ returns TRUE (0FFFF hex) if its two terms are equal. Otherwise, it returns FALSE (0000 hex).
- NE returns TRUE if its two terms are unequal.
- ALDS has a large number of other math and relational operators not found in other editor/assemblers:

.HIGH, or .MSB, returns the high order byte of a value. .LOW. or .LSB. returns the low order byte of a value. BIT. returns a value with the specified bit set (1 shifted n bits to the ** or A exponentiation. .RR. and .RL. logical left and right rotate. ABS. absolute value. .GT. or > greater than (true or false). GE greater than or equal. .LT. or < less than.

.SGN. sign.

J.E.

.RES.

.UGT, unsigned greater than. .UGE. unsigned greater than

less than or equal.

result ignoring over-

or equal.
.ULT. unsigned less than.

.ULE. unsigned less than or

equal.

The next group of commands is for conditional assembly—part of the source code will be assembled only if a certain condition is true. Conditional assembly is particularly useful if you need to produce several different versions of the same program (for example, Model I and Model III versions).

- Else begins alternate code to be assembled when a conditional If statement is false.
- ENDIF marks the end of a conditional block of source code.
- If assembles source code between If and ENDIF only if the value of the operand is true (not zero).
- IFDEF assembles conditional block if a given label has been previously defined in the program.
- IFEQ assembles conditional block only if two values or labels are equal. EDAS can use this test (as well as IFGT, IFLT, IFNE) with strings inside a macro statement.
- IFGT assembles block if the first label is greater than the second.
- IFLT assembles if first expression is less than the second.
- IFM assembles if expression is negative (minus).
- IFNDEF assembles if a label has not been previously defined.
- IFNE assembles if two expressions are not equal.
- IFNOT or IFF assembles if an expression is false (the exact opposite of If).
- IFNZ assembles if an operand is not zero.
 - IFP assembles if an operand is positive.
- IFREF assembles if a label has been referenced, but not defined, earlier in the program.
- IFZ assembles if an operand is zero.
 Some pseudo-ops establish macro definitions within a source code.
- Macro establishes the beginning of a macro definition.
- ENDM marks the end of a macro definition.
- % returns the length of a macro and
 % concatenates macro labels in EDAS.

You can include the next set of pseudo-ops in source code to affect the printed listing of an assembly.

- Footer defines text to be placed at the bottom of each printed page.
- Page forces a form feed during printer output.
- Space prints a specified number of blank lines. Can also force a form feed if less than a specified number of lines remain on a page.
- SUBTTL defines a subtitle to be printed at the top of each page.
- Title defines a title to be printed at the top of each page.
- Version prints the current time at the top of each page.

 ALDS includes several unique printer pseudo-ops;

All prints all source lines.

MAC prints source lines generated by macros.

NOMAC does not print macro expan-

CON prints all conditional lines, whether they produce code or

NOCON only prints conditional lines if they produce code.

LST outputs the listing (to video, disk, or printer) regardless of what is on assembler command line

NOLST does not output listing, regardless of what is on the command line.

Short prints only the first 6 bytes of object code generated by each line (e.g., DEFM lines).

Long prints all object code generated, even if it requires several lines.

Some other assemblers can perform similar print functions if you give the appropriate command at assembly time. ALDS is the only one that lets you enter such commands in the source file.

Two types of pseudo-ops are unique to ALDS.

 ALDS uses index commands to automatically calculate offsets for IX or IY to specified data fields:

Index begins an index section of ENDI ends an index section. Using associates either IX or IY with an index section. Drop drops the association defined by Using. **APUSH** saves the current Using status on an assembler stack. APOP restores the Using status saved by APUSH.

 ALDS also has the ability to pass directives to the linker module directly from the program source code.

EXTERN brings in external symbols from another object module.

GLINK brings in global symbols.

Global creates a global symbol file.

Link links an external program section with the current module.

PSECT begins a program section and determines mode (either relocatable or absolute).

Public declares symbol definitions to be public.

M-ZAL can perform similar functions, but only if the commands are passed directly to the linker program. The assembler portion of Zeus seems fast, but the line-oriented editor is somewhat clumsy to use.

Continued from p. 65.

Zeus supports simple conditional assembly but not macros. Its \$79.95 price is a bit steep, especially compared to the prices of the more powerful editor/assemblers.

ALE—The Alternate Source

The editor portion of ALE is the best I found. It's a large subset of The Alternate Source's EDM word processor/file editor, and it's the first package I've mentioned that supports full-screen editing. It's complex, powerful, and somewhat difficult to learn to use, but you can do almost anything with it, including storing a complex series of commands that you can repeat with a single keystroke.

ALE also has the most powerful printer and file output options of all the packages I reviewed. It's the only assembler I examined that lets you write a source code file larger than the memory buffer: It uses a paging system similar to virtual memory, although it doesn't allow reverse scrolling from the output buffer.

ALE is also capable of merging two input files to produce a single output file. After working with ALE's editor for awhile, I became proficient at using its multitude of editing commands and options.

Unfortunately, the ALE assembler isn't as strong as the editor. It can assemble either from memory or from disk, or link together separately written source modules. It supports two conditional pseudo-ops (If and IFEQ), as well as a standard list of arithmetic and logical operators. Unfortunately, ALE doesn't support assembly macros.

ALE can configure itself to work with any popular Model I/III DOS, and can read and write source files compatible with EDTASM (Apparat's or Radio Shack's), M-ZAL, EDAS, EDIT-80, and its own condensed format.

The ALE package comes with the source code for a machine-language monitor, C-ALL, on a separate disk. C-ALL has no documentation, so you must figure out how to use it by examining the source code, which is very clearly written.

If you don't need the power of macros, ALE is a terrific value for \$49.95. However, plan to spend a few hours learning to use the editor.

M-ZAL—Computer Applications Unlimited

M-ZAL is a full-featured assembler that comes as several separate but interrelated modules. You write source code with the editor, and save the code to disk. Then you must return to DOS Ready to run the assembler, the linker program, or the file converter.

M-ZAL's editor is screen-oriented

ALE's editor is complex, powerful, and somewhat difficult to use, but you can do almost anything with it.

and similar to a word processor. It isn't as powerful as ALE's editor, but it allows the luxury of full-screen editing, and includes the ability to copy or move any block of lines to any position in the source file. It's a great improvement over the editors available with most assemblers.

M-ZAL's assembler is also very powerful; it supports both conditional statements and assembly macros. When you run the assembler, all input and output options appear in a full-page display. You can change them by moving the cursor to the appropriate spot and pressing the X key or the space bar (a lot easier than remembering several assembler command options).

The assembler creates relocatable modules that you can link together with the linker program into a single, coherent program. You can also use the linker to relocate previously written programs. The M-ZAL package includes a full-function monitor/de-

bugger and a disassembler, as well as a program that converts source files to several different assembler formats.

M-ZAL is an excellent package with only a few minor drawbacks (for example, it supports only four math operators). I haven't seen Model 4 M-ZAL, but I gather that it's also an excellent editor/assembler (it's available with DOSPLUS 4.0).

EDAS and Pro-Create— Misosys

EDAS and Pro-Create are essentially the same program. EDAS runs on the Model I/III under LDOS (or under DOSPLUS 3.5 with patches included with the DOS); Pro-Create runs on the Model 4 with TRSDOS 6.X. You can purchase EDAS and Pro-Create alone or with a version of the C language supplied by Misosys.

EDAS has earned a reputation as the most powerful assembler available for the TRS-80. It supports a multitude of pseudo-ops, conditional assembly, and macros in several forms. It can search a library of routines to resolve references in source files (you must have Misosys's PaDS utility to create the library files), assemble code from memory or disk, and output code and text in several different forms.

Although its assembler is more powerful in many ways, EDAS lacks M-ZAL's ability to link assembled modules. However, the editor and assembler are normally both resident in memory at the same time, so using EDAS for major projects is usually faster than using M-ZAL.

EDAS's editor is line-oriented. It compensates for this limitation by supporting block copy and move functions, as well as global search-and-replace. However, I know EDAS users who write source code with a word processor because of the editor's limitations.

M-ZAL is a full-featured assembler that comes as several separate but interrelated modules.

the proven statistical analysis package

TM

designed specifically for micros modeled after SPSS

StatPac is convenient Comprehensive Inexpensive Tested in the field for more than four years, StatPac has been updated. debugged and enhanced. So it's well established and easy to use. It even has built-in word processing for better file handling and editina

StatPac is the answer for social scientists, market analysts. medical researchers...anyone in the survey and research community. It can handle up to 5,000 cases and manipulate 255 variables on a standard IBM PC

Call 800-328-4907 or write for a free brochure.

*SPSS is a trademark of SPSS Inc

WALONICK ASSOCIATES

5624 Girand Avenue South Minneapolis, MN 55419 (612) 866 9022 1-800-328-4907

-34

ATTENTION TRS-80* OWNERS! DON'T SCRAP YOUR MODEL I. CONVERT IT INTO A MODEL III WORK-ALIKE

With

- Disk Controller
- 48K RAM RS-232** AND ALL OTHER **MODEL III FEATURES**



The Norcom TC-III is a replacement for the entire Model I electronics which perfectly fits into your original Model I enclosure

- Features

- · Uses Mod I keyboard, case, monitor & power
- Includes full 48K memory, disk controller, printer & external I/O ports same as Model III
- All Model III features plus reverse video & output to drive external speaker with no additional hardware Uses Model III Basic ROMS or other EPROMs
- Runs Model III software
- · No expansion interface needed it's all built-in
- RS-232 add-in accessory board available
 Deluxe Keyboard Available make your own

\$99.00 lit in case

RS-232 Interface Board

Assembled & Tested TC-III with Basic ROMS

39900

Illinois Residents add 7% Sales Tax TC-III Board -Add \$5.00 Shipping

with Numeric Pad

*RS-232 is optional *TRS-80 is a trademark of Tandy Corp.

NORTHERN INFORMATION

TECHNOLOGY CORP.

748 W. ALGONQUIN RD., ARLINGTON HTS. IL 60005 312-640-3220



MISOSYS

PRO-fessional Software Model



PRO-CESS: A maintenance tool for CMD files. Allows you to append 2 or more files, reorganize, and offset. Extract LIB members. \$40

and assembler PRO-CREATE: editor gives nested MACROs. includes, conditionals. powerful tool that is easy to use. \$100





MPRO-CURE: Transfer 6.x from selected CP/M Xerox, IBM. Supports Lobo, Osborn, etc. formats.

PRO-DUCE: Disassemble directly from disk files or memory. generates 100% Source output labels and handles data. \$40





PRO-GENY: A 4-function loaded with DOCONFIG; MEMDIR; PARMDIR; and SWAP. A must for JCL users. \$40

PRO-HELP: On-line reference card at your fingertips. Screens for and BASIC. Create your own custom HELP files,





C: This is our m PRO-LC: C-language compiler now compatible with DOS 6.x. Includes the PRO-CREATE macro-assembler package.

Provides total user control over DOS allocation of space. Includes MAPPER. CALC, and HANDY. \$40 ALLOC.





MPRO-PaDS: A utility to maintain partitioned data sets. Collect small programs into one \$40 and save disk space.

PRO-ZCAT: A menu-driven diskette Handles 255 program. catalog disks and up to 2226 files per catalog file. Fast! \$30





PRO-ZGRAPH: pixel-graphics screen editor used to create screen images for BASIC, ASM programs, or printing.

THE PROGRAMMER'S GUIDE TO TRSDOS VERSION 6, by Roy Soltoff is the definitive answer to interfacing the DOS. Six chapters and Appendix with three complete filters in ASM source. \$20

U.S Shipping: PRO:LC, \$5; PRO-CREATE, \$4; All others \$2. COD add \$1.50. VA add 4%. VISA/MC.

1180848.ING

P.O. Box 239

Sterling, Virginia 22170-0239 703-450-4181

Dealer Inquiries Invited

TRSDOS is a trademark of Tandy Corp.

-107



If we wanted to, we could sell our other products to the communists, but the Department of Defense won't let us sell them Pascal 80! NOW you can learn the language that is too powerful for the Red Army!

Pascal 80 is the easiest version of Pascal to learn. Hundreds of schools, including top universitites are now using Pascal 80 to teach Pascal

With the editor and compiler in memory, you can compile and run a short program in under 5 seconds. But you also get extensions to Pascal that give you screen control, random access files, calls to machine language and the ability to create turn-key packages. Pascal 80 is a nearly complete subset of standard Pascal, including structured types, records, pointer variables and files.

--TRS-80 Models I, III and 4--Pascal 80 - \$79 + \$2 shipping Graphics Extensions for Radio Shack hi-res board - \$39 Pascal 80 Trial Version - \$15

--for CP/M 80 2.2 or 3.0--Kaypro, LoboMax 80, Apple, Epson Osborne, and other computers. Call or write for other formats Pascal 80 CP/M - \$39 + \$2 shipping

Pascal 80 School Package (TRS-80 or CP/M versions) - \$279

NEW CLASSICS

SOFTWARE

VISA

239 Fox Hill Road Denville, NJ 07834 201-625-8838



Used to its
full capacity,
EDAS moves
Assembly language
from a low-level
to a
medium-level
language.

Used to its full capacity, EDAS moves Assembly language from a low-level to a medium-level language, complete with string operators (for comparing parameters passed to macros), 10 different conditional statements, and 14 math/logic operators.

EDAS's editor and inability to create relocatable modules might limit its usefulness for some, but otherwise it is one of the best editor/assemblers available.

Assembly Language Development System— Tandy/Radio Shack

Except for one major flaw, ALDS is the best editor/assember I've seen. It is distributed in two forms: one for the Model III/4 (the package I reviewed) and the other for the Models I, II, 12, and 16.

Like M-ZAL, ALDS is a modular package. It includes a powerful editor, a separate assembler, a linker, a monitor/debugger, and a communications package for transferring programs among all the TRS-80 Z80 computers.

ALDS's unusual editor is not quite screen- or line-oriented. You can scroll the text up or down, just as you would with a word processor, but when you come to a line that you want to edit you must enter a line-editing mode. However, the editor is both powerful and easy to use.

The ALDS assembler supports 50 pseudo-ops and directives; 30 math, logic, and relation operators; conditional assembly; and macros. It also supports 10 classes of extended mnemonics—commands like LD (IX+10), HL and MOVI 4000H,5000H,10H—that are actually self-contained macros. These extended mnemonics are a superb feature; they shorten my program development time considerably.

However, ALDS suffers from one major weakness. Every other assembler that supports macros can change part of each label in each macro every time you invoke it. For some reason, ALDS cannot; it's difficult, if not impossible, to use complex macros with ALDS, because any label inside a macro causes multiple definition errors during assembly. This flaw is enough to seriously limit ALDS's usefulness for major projects.

In all other respects, ALDS is excellent and it comes with one of Radio Shack's best manuals. If you can keep macros simple (without internal labels), this is by far the best package available.

A Final Recommendation

Which editor/assembler is best? It seems to me that ALE has the best editor, with ALDS and M-ZAL a close

The ALDS assembler supports 10 classes of extended mnemonics that are actually self-contained macros.

second and third. EDAS appears to have the strongest assembler (because of its extensive support of macro instructions), again with ALDS and M-ZAL close behind. However, EDAS can't link preassembled modules, while ALDS and M-ZAL can.

However, the assembler you choose depends on your programming style and needs. You can do a lot with EDTASM, even though it's the weakest of the bunch, if you don't need macro instructions or conditional assemblies.

My object in this article has been to provide you with the information to make an intelligent choice, not to dictate which package you should buy. Each editor/assembler has weaknesses and each has advantages. Only you can decide which package best suits your needs.

Contact Hardin Brothers at 280 N. Campus Ave., Upland, CA 91786.

SOFTWARE PRODUCT HOWE **GUIDE**

SYSTEM DIAGNOSTIC

Is your computer working correctly? Are you sure? Find out for certain with System Diagnostic, which has complete diagnostic tests for every component of your TRS-80° Model 1, 3 or 4.

- ROM: checksum tests.
- RAM: three tests including every location and data value.
- · Video Display: character generator, video RAM, video signal.
- . Keyboard: every key contact tested.
- · Line Printer: character tests with adjustable platen length.
- . Cassette Recorder: read, write, verify data.
- · Disk Drives: disk controller, drive select, track seek, read sectors. formatting, read/write/verify data with or without erasing, disk drive timer, disk head cleaner. Single or double density, 1-99 tracks.
- ·RS-232-C Interface: connector fault, data transmission, framing. data loop, baud rate generator.

Individual or continuous testing mode, reports optionally written to line printer. Separate versions for Models 1, 3, and 4. (Cassette and ROM tests not included in Model 4 version.)

System Diagnostic (specify Model)\$99.95

SMART TERMINAL

The intelligent communication program. Use your TRS-80 to communicate with other computers, bulletin boards, information services, time sharing, or for data transmission and reception.

- · Memory buffer holds data to be transmitted or received.
- · Automatic transmission from buffer
- · Automatic storage into buffer
- · Character translations
- · Data files compatible with word proprocessors and BASIC programs
- . True BREAK key
- · Create "personalized" back-up copies.
- Model 1/3/4 version supports both cassette and disk systems.
- · Model 4 (TRSDOS 6) and Model 2/12/16 (CP/M) versions available.

Model 1, 3 or 4 version \$74.95 Model 2/12/16 (CP/M) version . .\$79.95

HOME BUDGET and CHECKBOOK ANALYST

Combines the functions of a checkbook program with budget analysis, comparisons, monthly and year to date summaries, and projections.

Model 1/3/4 disk version \$59.95 Model 1/3/4 cassette version . . \$29.95 Mod. 2/12/16 or IBM/PC version \$69.95

MAILING LIST

Maintains mailing lists of up to 1328 names per disk file. Add, change, delete or find names. Sort according to data in any fiels. Labels printed in 1, 2, 3, or 4 columns with adjustable tabs.

Model 1, 3 or 4 version \$69.95 Mod. 2/12 or IBM/PC version . \$79.95

TYPITALL

The most powerful TRS-80 Word Processor

TYPITALL is a word processor which is upward compatible with SCRIPSIT" for the TRS-80" Model 1, 3 and 4. It includes many powerful features, too numerous to list here. Following are some of them:

- · Spelling checker with 29,500 word dictionary available.
- Verify 3.500 word document in less than two minutes.
- · Send any control or graphic/special character to the printer.
- · Print text on the screen before going to the printer.
- · Send the formatted text to disk file for later printing.
- · Merge data from a disk file during printing.
- · Print formatted text during editing (spooling).
- · Assign any sequence of keystrokes to a single control key.
- . Call up 16 HELP screens at any time.
- · Move cursor forwards or backwards by character, word, line, or page.
- · Reenter the program with all text intact if you accidentally exit without saving the text.
- True Model 4 (TRSDOS 6) and Model 1/3/4 versions.

"If you like SCRIPSIT", you'll probably love TYPITALL," 80 Micro.

TYPITALL demo version	. \$49.95
	\$129.95
TYPITALL with spelling checker	\$174.95



TRS-80" MODEL III ASSEMBLY LANGUAGE

A complete course in assembly language, written for the beginner. Contents include:

- The Z-80 instruction set
- TRS-80" Model III ROM and RAM
- · Using the Editor/Assembler
- · Reading, printing, and moving data
- · Arithmetic operations with integers
- · Floating-point and BCD numbers · Logical and bit operations
- · Cassette input and output
- · USR subroutines in BASIC
- RS-232-C data communications
- · Disk input and output

• The TRSDOS 1.3 disk operating system With the book you can also purchase

Monitor #5, a comprehensive machine language monitor and debugger program. (Monitor #5 also avail. for Models 1 & 4.)

Book only \$16.95 Monitor #5 only \$22.95 Book and Monitor #5 on disk...\$29.95

SMALL BUSINESS MANAGEMENT SYSTEM

An integrated package that allows you to use your computer to manage a small business.

- · Order Entry: enter orders, print invoices, and recall and change invoices from past orders. Use preprinted forms or plain paper.
- · Bookkeeping: complete general ledger by user-defined categories.
- · Accounts Receivable: interacts with order entry by invoice number.
- · Inventory: complete summary of products sold by part number and price invoiced
- · Installation package tailors the programs to your business.

Requires minimum 2 floppy disk drives or hard disk, 80-column printer. Available for TRS-80" Models 1/3/4. 2/12/16, IBM/PC. Kaypro II, and many other CP/M computers.

All versions \$250.00

SMALL BUSINESS ACCOUNTING

Based on Dome Bookkeeping Record #612, this program keeps track of income, expenses, and payroll for a small business (payroll not included in cassette version). Computes monthly, through last month, and year to date summaries, balance sheet, complete payroll records.

Model 1/3/4 disk version \$59.95 Model 1/3/4 cassette version . \$29.95 Mod. 2/12/16 or IBM/PC version \$69.95

For information call:

(914) 634-1821

Howe Software 14 Lexington Rd., New City, NY 10956

Developing software for TRS-80 computers since 1979.

-175

24-Hour TOLL-FREE Order Number: Outside California call: (800) 428-7825, ext. 169 Inside California call: (800) 428-7824, ext. 169

Add \$3.00 postage & handling. New York residents add sales tax Visa, Master Card, or COD orders only.

*TRS-80 is a trademark of Tandy Corp.

KEEPING TIME

One of the most common causes of disk I/O errors is improperly timed drives. Disk Timer measures your drive speed and displays it on an easy-to-read chart.

othing ties my stomach in knots faster than a CRC error when I'm loading a long file. If you frequently encounter disk input/output problems too, you probably have incorrectly timed drives. In addition to CRC errors, mistimed drives can give you improperly formatted disks, "Record not found during read" errors, and write-to-disk problems.

Because such errors result in major data losses, I wrote Drive Timer, a Model III/4 Assembly-language program that accurately times your drives. Drive Timer measures the rate at which your drives spin and displays that rate on the screen (see the Photo). You can then adjust your drives accordingly.

Program Listing 1 is the Model III version of Drive Timer, and Program Listing 2 is the Model 4 version. Although both versions are essentially the same, the Model 4 listing, which uses the 4's larger display, offers twice the accuracy of the Model III version.

Timing Your Drives

Ideally, a 51/4-inch disk drive should spin at 300 revolutions per minute (rpm), with an acceptable speed variation of 1.5 percent over extended periods. This puts the speed for proper operation at between 295.5 and 304.5 rpms.

To determine the spin rate of your drives, Drive Timer uses the floppy disk controller's (FDC) ability to detect a disk's index hole. (You can see the index hole by manually turning the disk in its

The Key Box

LOAD 80

Models I, III, and 4 32K RAM Assembly Language EDTASM EDAS (Model 4) mylar envelope until the hole appears in the envelope's small circle.)

When the index hole lines up with the disk jacket window, an optical sensor in the drive signals the FDC that the index hole is present.

Because a disk should spin at 300 rpm, the FDC should find the index hole 300 times per minute. However,

Drive Timer times only one revolution.

After you load Drive Timer, it waits for the presence of the index hole. Once the hole appears, the program begins counting, continually monitoring the index hole status.

When the index hole reappears, the counting process stops and the program compares the counter value to a table of

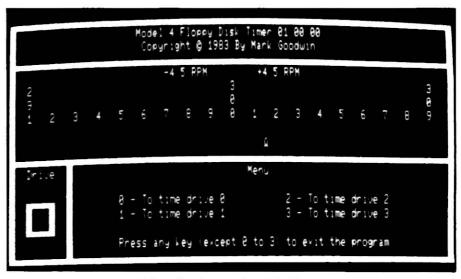


Photo. Sample screen from Drive Timer.

```
Program Listing 1. Drive Timer program for the Model III.
00100; Model III Floppy Disk Timer 01.00.00
00120; By Mark D. Goodwin
00130 ; Modifications by Frank De Simone
00140 CMD EQU 0F0H
00150 SEL
00160 RCLS
00170 RDSP
                   EQU
                              0033H
        RDSPLY
00190 REXIT
                   EQU
                              402DH
88218 RKEY
00220 RPAUSE
00230 COUNT
                   DEFL
00240 CURSOR
00250 VID
                              4020H
                   EQU
00310
00320
       ; Main Program
                            Loop
00340
                   CALL
                              RCLS
                                                    ;Clear the screen.;HL=Video memory pointer.;Display a character.
00350 MAIN
                              (HL),188
                   LD
                                                                                    Listing 1 continued
```

Listing I continued HL B,62 A,140 ;Bump the video memory pointer. LD ;B=Number of characters to be displayed. ;A=Character to be displayed. 08398 98499 99410 CALL DISGPH Display the line (HL),188 ;Display a character. ;Bump the video memory pointer. ;Display a character. INC 08438 LD (HL),191 88458 LD HL, VID+77 (CURSOR), HL ;HL=New cursor position. ;Update the cursor position. ;Update the cursor position. ;HL-Message pointer. ;Update the cursor position. ;Update the cursor position. ;HL-Message pointer. ;Display it. 88478 LD HL, MESSE RDSPLY 68498 HL, VID+143 LD LD 88588 (CURSOR) ,HL HL, MESS1 RDSPLY 00510 LD 08528 CALL 00530 00540 00550 LD HL, VID+193 ;HL=Video memory pointer. ;B=Number of characters to be displayed.
;A=Character to be displayed.
;Display the line.
;Display a character.
;Bump the video memory pointer.
;Update the cursor position. B.62 LD A,148 CALL 80560 DISGPH LD 80578 (HL),191 00580 HL 00590 LD (CURSOR) ,HL 80688 HL.MESS2 ;HL=Message pointer 00610 CALL RDSPLY HL, VID+641 ;HL=Video memory pointer. ;B=Number of characters to be displayed. 00620 LD 00638 00648 LD B,7 A,148 ;A=Character to be displayed.
;Display the line.
;Display a character.
;Bump the video memory pointer. 98659 98669 CALL LD (HL),188 88678 INC HL B.54 ;Banumber of characters to be displayed.;Display the line.;Display a character.;Bump the video memory pointer.;Aanumber of lines. 886 88 LD 88698 DISGPE 88788 LD (HL),191 INC HL LD 88728 ;Display a character. ;BC=Offset. ;Figure the new video memory pointer. MAING (HL) ,191 08748 08750 LD ADD BC,8 HL,BC (HL),191 BC,55 88768 LD Display a character. LD 88778 ;BC=Offset. 68788 88798 ; Figure the new video memory pointer. (HL) ,191 ;Display a character. ;Bump the video memory pointer. LD 86818 Decrement the counter. DEC 86 828 86 838 JR LD (HL) ,143 Display a character. Bump the video memory pointer. HL B,7 ;Bump the video memory pointer.
;B=Number of characters to be displayed.
;A=Character to be displayed.
;Display the line.
;Display a character.
;Bump the video memory pointer.
;B=Number of characters to be displayed.
;Display the line.
;Display a character. 00850 LD 99869 99879 CALL DISGPH LD (HL),143 66886 INC HL B,54 8888 CALL DISCPH 00910 (HL),143 HL,VID+706 (CURSOR),HL 00920 00930 ;Display a character I.D ;HL=New cursor position. ;Update the cursor. ;HL=Message pointer.;Display it. 86958 LD HL.MESS3 00970 MAIN1 ;Clear menu portion of the screen. ;HL=Message pointer. CALL CLRMEN LD CALL HL, MESS4 ;Display it. ;HL=Message pointer. 00990 DISMES HL, MESSS 01010 01020 CALL. DISMES ;Display it. ;HL=Message pointer. HL, MESS6 81938 CALL DISMES Display it. 81646 HL, MESS7 LD ; HL=Message pointer. 01050 CALL DISMES ;Display it. ; Get a character from the keyboard. ; Is it < a 0? ; Jump if it is. ; Is it > a 3? ; Jump if it is. ; Save the drive number. 01866 CALL RKEY 81878 8188 SUB 38H C,MAIN6 JR 01098 CP NC, MAIN6 01100 JR (DRIVE) ,A 01120 LD L,A ; L=Drive number. ;HL=Drive number. ;HL=Drive number * 2. ;HL=Drive number * 4. 91149 ADD HL, HL HL, HL ADD LD LD ;HL=Drive number * 8. ;C=LSB of drive number * 8. 01160 HL, HL 01170 01180 C,L ;BC=Drive number * 8. ;HL=Drive number * 16. ;HL=Drive number * 24. ;BC=Graphic numbers table pointer. HL, BC 01200 HL, BC BC, DRIVES ADD 81216 LD HL-Drive number table pointer. Display the message. Display the message. 81228 ADD HL.BC 01230 DISMES 81248 CALL DISMES CALL 81268 Clear menu portion of the screen.; A=Drive number. CALL CLRMEN A, (DRIVE) ;Select the drive and check status. ;Jump if drive is ready. ;Jump if no diskette. 81288 CALL SELECT NC, MAIN4 JR 81388 JR NZ, MAIN2 ;HL=Message pointer. 01310 HL.MESS8 91329 .TR MATNS ;Jump. ;HL=Message pointer. LD HL, MESS 9 01348 MAIN3 CALL DISMES Display the LD HL, VID+849 ;HL=New cursor position. ;Update the cursor. ;HL=Message pointer. (CURSOR) ,HL HL, MESS18 01360 LD 01370 LD 01386 CALL RDSPLY ;Display the message. ;Wait till a key is pressed. CALL RKEY 81499 JR MAINL ;Loop. 01418 MAIN4 HL. VID+785 ;HL=New cursor position. Listing I continued expected values. Using the table, Drive Timer converts the counter value to a real-time display of drive speed.

Assembling Drive Timer

Program Listing 1 contains Drive Timer for the Model III. You can assemble it with any editor/assembler. The Model 4 version in Program Listing 2 requires Misosys's EDAS 4.1 editor/assembler for assembly.

Start by typing in the right program for your machine. Be certain to enter the data values accurately—they're essential for proper program operation. After typing in the program, you can make copies of the source and object codes.

Drive Timer checks the index hole's status by setting the FDC to a Type I command status and reading the FDC's status register. A Type I command status occurs during movement of the disk drive read/write head. However, you can force a Type I command status by sending a Reset command to the FDC.

To do this, Drive Timer sends a value of 0D0 hexadecimal (hex) to port 0F0 hex. After the program sends the Reset command, the FDC reads the FDC status register at port 0F0 hex. Bit 1 of the status register indicates if the index hole is present (set) or not (reset).

Using Drive Timer

Both versions of Drive Timer operate in the same manner. Once you correctly load and execute the program, press the key (0-3) that corresponds to the drive number you want to test.

To exit the program and return to DOS, press any key except keys 0-3. Since Drive Timer uses the index hole to time your drives, you must put a disk in the drive before the timing test starts.

Testing a non-existent drive or a drive that doesn't contain a disk results in an error message. Press any key to return to the menu.

A Word on Adjustments

Adjusting disk drive speed requires opening the computer case, which voids your warranty. I strongly suggest that a qualified technician perform any adjustments.

For those who want to do their own repairs, see Vincent Meyer's article, "Drive Ways," on p. 42 of this issue. Alternatively, the Models III and 4 technical reference manuals provide complete instructions for adjusting drive speed.

You can reach Mark D. Goodwin at Star Route 79, Box 103, Orland, ME 04472.

```
Listing I continued
       61429
                      LD
                               (CURSOR) .HL
                                                :Update the cursor.
                      LD
                               HL, MESS10
                                               :HL=Message pointer.
       61439
                      CALL
                              RDSPLY
       61448
                                                Display it.
                              RKBD
                                                ;Scan the keyboard.
       01450 MAIN5
                      CALL
                                                Key pressed?
       01460
                      OR
                                                ;Jump if a key was pressed.
                      JR
                               NZ .MAIN1
                      CALL
                                                Get the new cursor offset.
       81489
                              GETSP
                              A, (CUROPP)
       01490
                      LD
                                                :A=Old cursor offset.
                                                Are the offsets the same?
                      CP
       01500
                              Z, MAIN5
                                                ;Loop if they are.
       81519
                      JR
       81528
                      PUSH
                                               :Save the new cursor offset.
                              BC
                                                BC=Old cursor offset.
       01530
                      LD
                              C,A
                              HL, VID+576
       81548
                      LD
                                                :HL=Video line pointer.
                                               :HL=Video memory location.
       91550
                      ADD
                              HL,BC
                                                ;Erase the indicator.
       01568
                      LD
                              (HL) ,32
                                                Restore the new cursor offset.
       91570
                      POP
                              BC
                                               : A=New cursor offset.
       @158Ø
                      LD
                              A,C
                              (CUROFF) ,A
       Ø1598
                      LD
                                               ; Save it.
       01688
                      LD
                              HL.VID+576
                                               :HL=Video line pointer.
       01618
                     ADD
                              HL,BC
                                               :HL=Video memory location.
                              (HL),255
                                                Display the indicator.
       81628
                      I.D
       81638
                      JR
                              MAIN5
                                               Loop.
                                               :Clear the screen.
       01649 MAIN6
                     CALL
                              RCLS.
                                               ; Return to DOS.
       01658
                              REXIT
       Ø1668 :
       01678 ; Display Graphic Line Routine
       01680 :
       01690 DISGPH LD
                                               Display a character.
                              (HL) ,A
                     INC
                                               ;Bump the video memory pointer.
       81788
                              HL
       01710
                     DJNZ
                              DISGPH
                                               :Loop till done.
                     RET
       01720
                                               :Return.
       81738 ;
       81748 ; Clear Menu Portion of the Screen Routine
       01750
       81768 CLRMEN LD
                              HL, VID+713
                                               ;HL=Video memory pointer.
                                               :D=Number of lines to clear.
       01778
                      LD
                              D.4
       01780 CLRME0
                     PUSH
                                               ; Save the video memory pointer.
                              HL
                                               :B=Number of characters to display.
       01798
                     LD
                              B,54
       01808
                     LD
                              A,32
                                               : A=Character to be displayed.
                     CALL
                              DISGPH
                                               Display the line.
       81818
       61828
                     POP
                                               Restore the video memory pointer.
                              HL
                              BC.64
       81838
                                               BC=Offset to the next line.
                      LD
                                               ; Update the video memory pointer.
       61840
                     ADD
                              HL, BC
       01850
                     DEC
                                               :All lines done?
       01868
                     JR
                              NZ.CLRMEØ
                                               Loop if not.
       01870
                     RET
                                               Return.
       Ø1 888
       01890
             ; Update Cursor and Display Message Routine
       01900
                                               : E=LSB of the new cursor position.
       01910 DISMES LD
                              E, (HL)
                     INC
                                               Bump the message pointer.
       81928
                              HL.
       Ø1938
                     LD
                              D, (HL)
                                                ;D=MSB of the new cursor position.
                     INC
                                               Bump the message pointer.
       B1948
                              HL
                              (CURSOR) ,DE
       61958
                                               : Update the cursor position.
                     LD
       01960
                     JP
                              RDSPLY
                                               :Display the message.
       01978
             ; Select Drive and Get Status Routine
       01980
       01990
       02000 SELECT
                     LD
                              C,A
B,B
                                               :C=Drive number.
       02810
                     LD
                                               B=Drive number.
                     LD
                              HL , DRVTAB
                                               HL=Drive select mask table pointer.
       82826
       02030
                     ADD
                              HL.BC
                                               : HL=Drive select mask pointer.
       02040
                     T.D
                              A, (HL)
                                               ; A=Drive select mask.
                              (DRVSEL) , A
                                               Save it.
                     LD
       02858
       02060 SELCTO
                              A, (CMD)
                                               : A=Disk status.
       82878
                     PUSH
                                               :Save the status.
                              A, (DRVSEL)
                                               : A=Drive select mask.
       82989
                     LD
                     OUT
       02090
                              (SEL) ,A
                                               :Select the drive.
       82100
                     POP
                                               :Get the status.
       82118
                                               :Were the drives already selected?
                     RLCA
                              NC . SELCTI
       82128
                                               :Jump if they were.
       92139
                     LD
                              BC . 8000H
                                               :BC=Delay counter.
       82140
                     CALL
                              RPAUSE
                                               ;Delay till drives get up to speed.
       02150
                              SELCTE
```

```
A, (DRVSEL)
02160 SELCT1 LD
                                         ; A=Drive select mask.
92179
               OUT
                        (SEL) ,A
                                         Reselect the drive.
92189
               LD.
                        A. ODOH
                                         A=PDC reset command.
               OUT
62196
                        (CMD),A
                                        Reset the FDC.
02200
               LD
                        B.10
                                         B=Delay counter.
                       SELCT2
                                        ;Delay till FDC is ready.
02210 SELCT2
               DJNZ
                       BC, 2400H
                                        BC=Loop counter.
02220
               T.D
02230 SELCT3
               CALL
                        SELCT5
                                        ; Index hole?
                        NZ, SELCT3
                                        ;Loop if it is.
92249
               TP
02250 SELCT4
              CALL
                                         :Index bole?
                       SELCT5
02268
               JR
                        Z.SELCT4
                                        :Loop if not.
               XOR
82278
                                        ; Plag drive ready.
                       A
82288
               RET
                                         Return.
82290 SELCT5
               PUSH
                                        Save the flags.
                       AF
92388
               DEC
                        BC
                                        Decrement the loop counter.
92318
               LD
                       A,B
                                        ; Is the
                                        ; loop complete?
;Jump if it isn't.
82328
               OR
                       C
82338
               JR
                       NZ.SELCT6
02349
               POP
                       AF
                                        Restore the flags.
02350
               POP
                                        :Clean up the stack.
02360
               SCF
                                        :Flag error.
6237€
               RET
                                        :Return.
02380 SELCT6
               POP
                       AF
                                        :Clean up the stack.
02390
                       A, (CMD)
                                        :A=FDC status.
               IN
02400
               BIT
                       1.A
                                        :Set Zero flag for index hole status.
82418
               RET
                                        .Return.
82428 ;
82438 : Time the Drive and Figure Cursor Position Routine
82448 ;
02450 GETSP
                                        ;Disable the interrupts.
                                        HL=Time counter.
82468
               LD
                       HL. Ø
                       A, (DRVSEL)
82478
               LD
                                        :A=Drive select mask.
62488
               OUT
                        (SEL) ,A
                                        Reselect the drive.
               LD
                                        ; A=FDC reset command.
82498
                       A, ØDØH
92599
               OUT
                       (CMD) , A
                                        Reset the FDC.
                                        ;B=Delay counter.
;Delay till FDC is ready.
02510
                       B,10
#252# GETSP#
               DJNZ
                       GETSPE
                       A, (CMD)
02530 GETSP1 IN
                                        A=FDC status.
                       1,A
82540
               BIT
                                        ;Index hole?
02550
               JP
                       NZ .GETSP1
                                        ;Loop if it is.
                                        A=FDC status.
02560 GETSP2 IN
                       A, (CMD)
02570
               BIT
                       1.A
                                        :Index hole?
                       Z.GETSP2
                                        :Loop if not.
02580
               JP
02590 GETSP3
              INC
                                        Bump the time counter.
                       HL
02600
               IN
                       A. (CMD)
                                        A=FDC status.
                                        Index hole?
82618
               BIT
                       1,A
                                        ;Loop if it is.
                       NZ.GETSP3
02620
               JP
02638 GETSP4
               INC
                       HL
                                        ;Bump the time counter.
                       A, (CMD)
                                        A=FDC status.
82648
               IN
82658
               BIT
                                        Index hole.
                       1.A
92669
               JP
                       Z,GETSP4
                                        ;Loop if not.
                                        : Enable the interrupts.
92679
               EI
                                        ; IX=Speed lookup table pointer.
                       IX, SPTAB
826 BB
               LD
                                        ,B=Number of speed values.
82690
               LD
                       B,37
02700 GETSP5
               LD
                       E, (IX)
                                        :E=LSB of the speed value.
                                        Bump the table pointer.
82718
               INC
                       IX
82728
               LD
                       D. (IX)
                                        ;D=MSB of the speed value.
82738
               INC
                       IX
                                        Bump the table pointer.
                                        Bump the table pointer.
               INC
                       IX
82746
82758
               LD
                                        ; A=MSB of the time counter.
                       A,H
               CP
                                        Compare it with the speed value.
82768
                       D
                                        Jump if the MSBs don't match.
               JR
82778
                       NZ . GETSP6
82788
               LD
                                        : A=LSB of the time counter.
                       A,L
               CP
                                        Compare it with the speed value.
82798
                                        Jump if it's the correct position.
82898 GETSP6
               JR
                        NC, GETSP7
                                        ;Loop till the end of the table.
02819
               DJNZ
                       GETSP5
02828 GETSP7
               LD
                       C, (IX-1)
                                        ;C=New video memory offset.
                                        ,BC=New video memory offset.
               LD
92839
                       B. Ø
82848
               RET
                                        ;Return.
02850 :
02868; Variables, Tables, and Messages
92879 ;
82888 DRIVE
              DEFB
```

02890 CUROFF DEFB

12

OMNITERM COMMUNICATIONS Award Winning Software!



Reader's Choice Awards 1st place for data communications 80 Micro Jan, 1984

Top Rated
Microcomputer Software Letter
March, 1983



"OMNITERM is a beautifully designed program..."

Software Review March, 1983

"It has become the standard for TRS-80 terminal software."

80 Micro June/July, 1982

"The documentation is excellent."

80 Microcomputing April, 1982

"OMNITERM [is] a contender for the title of best in its class."

Byte Feb. 1982

"I have to applaud the craftsmanship evident in the OMNITERM package."

Infoworld Oct, 1981

"OMNITERM has my vote as the top TRS-80 program available today."

Microcomputing June, 1981

OMNITERM, the professional communications package, has been winning top ratings from reviewers and users since 1981. We think we know why.

SMART TERMINAL EMULATION AND FILE TRANSFER

OMNITERM turns your personal computer into a terminal which can communicate with any other computer system, mainframe, minicomputer, or microcomputer. OMNITERM can put you in touch with your company's mainframe, for example, or your branch offices, clients, customers, and suppliers. You can send and receive files using the popular XMODEM protocol, run programs, use electronic mail systems, access remote data bases and information services. The applications are limitless.

COMPATIBILITY AND COMPLETENESS

OMNITERM is a full featured program which offers complete control of the RS-232 settings, user definable carriage return, line feed and echoing, translation tables for all 256 characters, character and line pauses as well as XON/XOFF. These and many other possible settings guarantee that OMNITERM will communicate with any remote system using any modern including smart modems for autodial and logon.

DESIGNED WITH USERS IN MIND

OMNITERM is run from a single main menu which keeps the user in control. You can run your printer, review the text which has scrolled off the screen, automatically dial and logon with a smart modem, and store all settings in a file for easy access. Whether you are a first time user of communications software or an expert, OMNITERM makes it easy to get the job done.

BUY WITH CONFIDENCE

OMNITERM comes with complete, professional documentation and free telephone support. There are sample settings files for several of the most popular information services and default settings to make it simple to get started. You can buy OMNITERM with confidence since it is proven software that has been winning praise from reviewers and users since 1981.

Omniterm ...


PROFESSIONAL COMMUNICATIONS SOFTWARE

Minimum Requirements:

TRS-80 Models I. III 32K memory \$95.00 TRS-80 Model 4 32K memory \$95.00 TRS-80 Models II, 12, 16 64K memory \$175.00

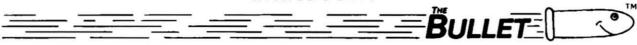
IBM PC/XT 128K memory \$245.00 See your dealer or call Lindbergh Systems.
49 Beechmont Street. Worcester. MA 01609. Telephone:
(617) 852-0233. Source: TCAB18. Delphi: LINDBERGH.
CompuServe: 70310.267.IBM PC and IBM XT are registered trademarks of IBM. TRS-80 is a trademark of Tandy Corporation.

MasterCard, VISA, and C.O.D.



isting ! continued			03141 03142 COUNT	DEFL	COUNT+1		
			03150	DEFW	11489		
02900 DRVSEL	DEFB	9	03151	DEFB	COUNT		
02910 DRVTAB	DEFB	61H	03152 COUNT	DEFL	COUNT+1		
02911	DEFB	82H	03160	DEFW	11470		
02912	DEFB	84H	03161	DEFB	COUNT		
02913	DEFB	88H	03162 COUNT	DEFL	COUNT+1		
02920 SPTAB	DEFW	11933	03170	DEFW	11451		
02921	DEFB	COUNT	03171	DEFB	COUNT		
02922 COUNT	DEFL	COUNT+1	#3172 COUNT	DEFL	COUNT+1		
02930	DEFW	11914	03180	DEFW	11431		
02931	DEFB	COUNT	03181	DEFB	COUNT		
	DEFL						
02932 COUNT		COUNT+1	#3182 COUNT	DEFL	COUNT+1		
02948	DEFW	11895	03190	DEFW	11412		
82941	DEFB	COUNT	03191	DEFB	COUNT		
#2942 COUNT	DEFL	COUNT+1	#3192 COUNT	DEFL	COUNT+1		
02950	DEFW	11875	03200	DEFW	11393		
02951	DEFB	COUNT	03201	DEFB	COUNT		
#2952 COUNT	DEFL	COUNT+1	03202 COUNT	DEFL	COUNT+1		
02960	DEFW	11856	03210	DEFW	11373		
02961	DEFB	COUNT	03211	DEFB	COUNT		
02962 COUNT	DEFL	COUNT+1	#3212 COUNT	DEFL	COUNT+1		
02970	DEFW	11837	03220	DEFW	11354		
02971	DEFB	COUNT	03221	DEFB	COUNT		
02972 COUNT	DEFL	COUNT+1	03222 COUNT	DEFL	COUNT+1		
02980	DEFW	11818	03230	DEPW	11335		
02981	DEFB	COUNT	03231	DEFB	COUNT		
02982 COUNT	DEPL	COUNT+1	83232 COUNT	DEFL	COUNT+1		
82998	DEFW	11798	83248	DEFW	11315		
				DEFB			
02991	DEFB	COUNT	03241		COUNT		
02992 COUNT	DEFL	COUNT+1	93242 COUNT	DEFL	COUNT+1		
03000	DEPW	11779	03250	DEFW	11296		
03001	DEPB	COUNT	03251	DEFB	COUNT		
83882 COUNT	DEFL	COUNT+1	#3252 COUNT	DEFL	COUNT+1		
03010	DEFW	11760	03260	DEFW	11277		
03011	DEFB	COUNT	03261	DEFB	COUNT		
83812 COUNT	DEFL	COUNT+1	03261 03262 COUNT	DEFL	COUNT+1		
03020	DEFW	11740	93279	DEFW	11258		
03021	DEFB	COUNT	03271	DEFB	COUNT		
83822 COUNT	DEFL	COUNT+1	#3272 COUNT	DEFL	COUNT+1		
03030	DEFW	11721	93289	DEFW	11238		
03031	DEFB	COUNT	83281	DEFB	COUNT		
83832 COUNT	DEFL	COUNT+1	93282 COUNT	DEFL	COUNT+1		
03046	DEFW	11702	83298 MESS8	DEFM		Disk Timer 81.88.88'	
03041	DEFB	COUNT	83291	DEFB	10	210. 11001 1111111	
93942 COUNT	DEFL	COUNT+1	63292	DEFB	8		
	DEFW	11682	03293	DEFB	191		
03050		COUNT					
03051	DEFB	COUNT+1	Ø3294	DEFB	191		
03052 COUNT	DEFL		#3295	DEFB	3		
03060	DEFW	11663	03300 MESS1	DEPM	'Copyright '		
03061	DEFB	COUNT	Ø33Ø1	DEFB	21		
03062 COUNT	DEFL	COUNT+1	03302	DEFB	239		
03070	DEFW	11644	03303	DEFB	21		
03071	DEFB	COUNT	03304	DEFM	' 1983 By Mark G	oodwin'	
03072 COUNT	DEFL	COUNT+1	03305	DEFB	10		
03080	DEFW	11624	03306	DEFB	8		
03081	DEPB	COUNT	83387	DEFB	191		
03082 COUNT	DEFL	COUNT+1	63368	DEFB	191		
03090	DEFW	11605	03309	DEFB	3		
03091	DEPB	COUNT	03310 MESS2	DEPB	191		
03092 COUNT	DEFL	COUNT+1		DEFM	177	:-4.5 RPM:+4.5 RPM:	
	DEFW	11586	Ø3315		10	1-412 MEN. 1413 MEN.	
03100		COUNT	83316	DEFB	10		
03101	DEFB		03317	DEFB	8		
03102 COUNT	DEFL	COUNT+1	03318	DEFB	191		
03110	DEFW	11567	#3319	DEFB	191	12.7	
03111	DEFB	COUNT	03320	DEFM	. 2	3	3
03112 COUNT	DEFL	COUNT+1	Ø3321	DEFB	10		
03120	DEFW	11547	03322	DEFB	8		
03121	DEFB	COUNT	03323	DEFB	191		
03122 COUNT	DEFL	COUNT+1	83324	DEFB	191		
03130	DEFW	11528	63338	DEFM	, ,		
03131	DEFB	COUNT	03331	DEFB	10	1.5	
03132 COUNT	DEFL	COUNT+1	03332	DEFB	8		
					191		
03140	DEFW	11509	63333	DEFB	191		

NEW FROM HOLMES ENGINEERING INTRODUCING



a portable micro drive™

A Small, Fast Storage Device

For your TRS-80™ Model 100, NEC 8201™, and Olivetti™ M-10 COMPACT

Faster and easier than bulky cassette tape storage.
Up to 50% faster than the PMD-100 (The Bullets older brother)

EASY

Ready to plug into the existing computer RS232 port.

Operates on menu driven commands from your computer

Fits easily into a briefcase with your lap computer.

Carries a self contained re-chargeable power supply for itself and the computer

ECONOMICAL

½ the cost of available floppy disk storage systems Extra wafer thin tapes store up to 64K per tape

\$369.95*

INCLUDES:

THE BULLET, Manual, Wafer Tape, Charger, Connecting Cables

SPECIFICATIONS:

BULLET: DEM: 5½x8x2½, WEIGHT: 4½lbs., 16K RAM buffer, driver program is ROM based, files transferred at 9600 BAUD, Connecting Port: RS 232 COILED CABLE: LENGTH: 6 ft. BATTERY: 12V-approx. 8 hrs. of power. CHARGER: 110V-50 60 HrZ-18V output will recharge power the PMD and computer.

If you are not completely satisfied with these Holmes products, you may return them for a full refund within 30 days from date of purchase.

THE VID-80™ PACKAGE

WAFER TAPES: 25xx1 9 16x3 16.

• Converts your TRS-80 Model III computer and display screen from:

64 CHARACTERS BY 16 LINES to 80 CHARACTERS BY 24 LINES

- Plugs inside your Model III no modifications are necessary.
- Automatically "patches" most DOS programs over, to run in the new 80x24 mode.

CP/M FEATURE

- This "computer language" option makes available thousands of popular programs.
- Uses a RAM disk to create instantaneous disk storage.

• Will read and write 17 different disk formats.

\$3**99**99

VID 80™ WITH EXTENDED MEMORY OPTION

- Extends your VID-80 and Model III another 64K for a total of 112 kilobytes (K) of storage.
- **\$499**99

Reverse Video Module

USE YOUR:



For orders call or write: Holmes Engineering, Inc.

5175 Greenpine Drive Murray, Utah 84123 (801) 261-5652

- *5% discount if you pay by cashier's check/M.O.
- Add 3% shipping in U.S., 15% outside U.S.
- Prices and specifications subject to change without notice.
- Some items may require 4-6 weeks for delivery.

PSST: WATCH FOR OUR CHIPMUNK™

WE CHARGE WHEN WE SHIP

```
Listing 1 continued
        Ø3334
                       DEFB
                               191
                                            1 2 3 4 5 6 7 8 9 0 1 2 3 4 5 6 7 8 9'
        03340
                       DEFM
                               10
        03341
                      DEFB
        03342
                       DEFB
                      DEFB
                               191
        83343
        03344
                      DEFB
                               191
                                             03350
                      DEFM
                               10
                      DEFB
        Ø3351
        03352
                      DEFB
        03353
                      DEFB
                               191
        03354
                      DEFB
                               191
                      DEFB
        03355
                               10
                      DEFR
        03356
        03357
                      DEFB
                               191
        @3358
                      DEFB
                               191
        03359
                      DEFB
                               03
        03360 MESS3
                      DEFM
                               'Drive'
                      DEFB
                               03
        83361
        03370 MESS4
                      DEFW
                               VID+737
        03380
                      DEFM
                                'Menu'
        03381
                      DEFR
                               03
                               VID+779
        03390 MESS5
                      DEFW
        03400
                      DEFM
                               '0 - To time drive 0.
                                                                2 - To time drive 2.'
                      DEFR
                               93
        03401
        03410 MESS6
                      DEFW
                               VID+843
                                                                3 - To time drive 3.'
        03420
                      DEFM
                               '1 - To time drive 1.
                               03
        03421
                      DEFB
        03430 MESS7
                      DEFW
                               VID+907
                               'Press any key (except 0 to 3) to exit the program.'
                      DEFM
        83448
        03441
                      DEFB
        03450 MESS8
                      DEFW
                               VID+789
        03460
                      DEFM
                               ' < Drive is not in the system>'
                               03
        03461
                      DEFB
                               VID+788
        03470 MESS9
                      DEFW
                      DEFM
                               '<Diskette is not in the drive>'
        03486
        03481
                      DEFB
                               03
        03490 MESS10
                      DEFM
                               'Press any key to return to the menu.'
                               03
        83491
                      DEFB
                               VID+778
        83588 DRIVES
                      DEFW
                      DEFB
                               176
        03510
                               140
        03511
                      DEFB
        @3512
                      DEFB
                               140
        03513
                      DEFB
                               140
        03514
                      DEFB
                               176
        Ø3515
                      DEFR
        03520
                      DEFW
                               VID+834
        03530
                      DEFB
                               191
        03531
                      DEFB
                               176
                               140
        03532
                      DEFB
        Ø3533
                      DEFB
                               131
        03534
                              191
                      DEFR
        03535
                      DEFR
        03540
                      DEFW
                               VID+898
        03550
                      DEFB
                              131
        @3551
                      DEFB
                               148
        03552
                      DEFB
                               140
        03553
                      DEFR
                              149
        03554
                      DEFB
                               131
        03555
                      DEFB
                               VID+770
        03560
                      DEFW
        03570
                      DEFB
                               32
        03571
                      DEFB
                              176
        03572
                      DEFB
                               188
        03573
                      DEFB
                               32
                               32
        03574
                      DEFB
        03575
                      DEFB
                               3
        03580
                      DEFW
                               VID+834
                      DEFR
        03590
                              131
        03591
                      DEFB
                               32
                              191
        03592
                      DEFB
        03593
                      DEFR
                               32
32
        03594
                      DEFB
        03595
                              3
```

```
DEFB
                                                                           140
03600
                        VID+898
                                                   Ø3673
               DEFW
                                                                           148
                                                   83674
                                                                  DEFB
03610
               DEFB
                        140
                                                   03675
                                                                  DEFB
                                                                           3
03611
               DEFB
                        140
                                                                           VID+778
                                                   03680
                                                                  DEFW
03612
               DEFB
                        143
                                                   03690
                                                                  DEFB
                                                                           176
03613
               DEFB
                        140
                                                                           140
                                                   03691
                                                                  DEFB
               DEFB
                        140
03614
                                                   03692
                                                                  DEFB
                                                                           140
03615
               DEFB
                                                                           140
                                                   03693
                                                                  DEFB
03620
               DEFW
                        VID+770
                                                   03694
                                                                  DEFB
                                                                           176
03630
               DEFB
                        176
03631
                        140
                                                   03695
                                                                  DEFB
               DEFB
                                                                           VID+834
03632
               DEFB
                        140
                                                   93799
                                                                  DEFW
                                                                  DEFB
                                                                           32
03633
                        149
                                                   63718
               DEFB
                                                                           140
03634
               DEFB
                        176
                                                   03711
                                                                  DEFB
                                                   83712
                                                                           148
                                                                  DEFB
03635
               DEFB
                        3
                                                                           148
                                                   03713
                                                                  DEFB
03640
                        VID+834
               DEFW
                                                                           179
03650
                                                   03714
                                                                  DEFB
               DEFB
                        32
03651
                                                   03715
                                                                  DEFB
               DEFB
                        176
                                                                           VID+898
                                                   03720
                                                                  DEFW
03652
               DEFB
                        188
                                                                           131
03653
               DEFB
                        140
                                                   03730
                                                                  DEFB
                                                   03731
                                                                  DEFB
                                                                           140
03654
                        131
               DEFB
                                                                           140
Ø3655
               DEFB
                                                   03732
                                                                  DEFR
                                                   03733
                                                                  DEFB
                                                                           140
03660
               DEFW
                        VID+898
                                                                           131
                                                   03734
                                                                  DEFB
03670
               DEFB
                        143
03671
                        148
                                                   03735
                                                                  DEFB
                                                                           3
               DEFB
                                                   03740
                                                                  END
                                                                           MAIN
03672
               DEFB
                        140
                                                                                      End
```

```
Program Listing 2. Drive Timer program for the Model 4.
00100 ;
00110 ; Model 4 Floppy Disk Timer 01.00.00
00120 ; Copyright (c) 1983 By Mark D. Goodwin
00130 ;
00140 CMD
                       ØF 4H
00150 SEL
               EOU
00160 @DSP
              EQU
00170 @DSPLY
              EQU
                       10
00180 @EXIT
                       22
              EOU
                       101
00190 @FLAGS
              EQU
00200 @KBD
              EQU
00210 @KEY
              EOU
                       16
00220 @PAUSE
              EQU
00230 GVDCTL
              EOU
                       15
00240 COUNT
              DEFL
                       #SVC
00250 SVC
               MACRO
00260
                       A. #SVC
              L.D
                       28H
00270
               RST
               ENDM
00280
00290 DATA
                       *DATA
              MACRO
00300
               DW
                       #DATA
00310
               DB
                       COUNT
                       COUNT+1
00320 COUNT
              DEFL
00330
               ENDM
00340
              ORG
                       3000H
00350 ;
80368 ; Main Program Loop
80370 ;
                                         :HL=Message Pointer.
00380 MAIN
               LD
                       HL . MESSO
00390
                       @DSPLY
                                         ;Display it.
               SVC
                       HL . GRAPHØ
                                         ;HL=Graphics table pointer.
00400
               LD
                                        ;Display it.
00410
               CALL
                       DISGPH
                                         ; C=Character to be displayed.
00420
               LD
                       C,191
                                         Display it.
               SVC
                       ODSP
00430
                                         ;HL=New screen position.
88448
               LD
                       HL,0116H
                                         ;Reposition the cursor.
00450
               CALL
                       POSCUR
                       HL, MESS1
                                         ;HL=Message pointer.
99469
               LD.
                                         Display it.
00470
               SVC
                       @DSPLY
00480
               LD
                       HL, 014FH
                                         ;HL=New screen position.
                                         :Reposition the cursor.
00490
               CALL
                       POSCUR
                                         ; C=Character to be displayed.
00500
               LD
                       C,191
                                         ;Display it.
00510
               SVC
                        ODSP
                                         ;Display it again.
               SVC
                       ODSP
00520
                                                                   Listing 2 continued
```

ANYONE CAN USE OUR SOFTWARE!





MAIL PAC II FEATURES:

High Capacity --

Stores from one to one million names in Zip Code, Numerical or Alphabetical order. The only limitation is your disk storage space.

Flexibility --

Prints your mailing list on 1, 2, 3, or 4-across labels (with up to 5 user-defined lines on each label) or as a compact, user-designed directory. The record length is completely user-defined, and each field within each of your records is completely variable (allowing storage of any number of characters for any particular address entry). Devote fields to telephone numbers, codes, or even special messages related to each particular name on file.

Powerful --

A built-in word processor allows you to create personalized form letters for each address on your list (or just a particular group of addresses).

Ease of Use ---

Create new mailing lists, review existing lists, handle changes of address, delete cancelled names, sort lists, and purge duplicate names from your files. Complete on-screen instructions tell you in plain english exactly how to accomplish all of these tasks.

MAIL PAC II.....\$99.95

Both Programs Require 48K And At Least One Disk Drive (2 Drives For Higher Storage Capacities). And All Hard Disk Systems Are Supported.

MAIL PAC II and CHECKING PLUS represent a new generation of computer software. Our software doesn't even need a manual! Anyone can quickly learn to use either package by following simple, explicit on-screen instructions. But, for those of you who insist -- we've included a complete user's manual as well.



CHECKING PLUS FEATURES:

Complete Check Register --

Checking Plus stores your entire check register in a disk file, and then uses the data to balance your account, track your expenses, and help you make budget projections. Review the entire checkbook, enter checks, deposits, fees and adjustments, mark outstanding checks when paid, and get an instant cash balance at any time. All data can be viewed onscreen or printed out in report form.

Tax Preparation --

Storage of monthly and yearly totals and other important information aids in income tax preparation, for your personal use or for your accountant.

Handles the Details --

Store names and addresses for frequently written checks, then print checks to fit standard window envelopes, eliminating the need for extra typing. You can even store any comment, explanation or other message (up to 255 characters) related to a particular check.

Automatic Monthly Bill Payments --

Enter amounts and names of payees for all of your fixed-cost monthly payments, and then sit back while the system automatically prints checks.

CHECKING PLUS \$99.95

FREE-TRS-80 Mod I,III & 4 programs supplied on DosPlus (minimum system). Complete DosPlus also available.

FOR YOUR TRS-80" • APPLE" • IBM PC" • NEC" • OSBORNE" • XEROX" • KAYPRO" • TELEVIDEO" • ZENITH" • SANYO"

DEC" • TI PROFESSIONAL COMPUTER" • SUPERBRAIN JR." • EPSON" • Any CP/M" Computer

CP/M-based Computers must be equipped with Microsoft BASIC (MBASIC or BASIC-80)

TRS-80 trademark Tandy Corp. - APPLE trademark Apple Corp. - IBM PC trademark IBM Corp. - AT ARI trademark Atan, Inc. - OSBORNE trademark Osborne Corp. - XEROX trademark Xerox Corp. AT ARI trademark Non-Linear Systems, Inc. - TELEVIDEO trademark Televideo Systems. Inc. - SANYO trademark Sanyo Corp. - NEC trademark NEC Corp. - LEC Trademark Digital Equipment Corp. ZENITH trademark Expension of Corp. - CPV/ht trademark Expension Corp. ZENITH trademark Televideo Systems, Inc. - SUPERBRAIN trademark Interfec Corp. - CPV/ht trademark Digital Research. - EPSON trademark Expension Corp.

OUR SOFTWARE CATALOG

H & E Computronics, Inc., has mailed more than 1 million software catalogs since 1978. Send \$2 for our new 64-page catalog today! (We also send you our catalog FREE with every order). DEALER INQUIRIES WELCOME

30-DAY MONEY BACK GUARANTEE

*** ALL PRICES & SPECIFICATIONS SUBJECT TO CHANGE ***
DELIVERY SUBJECT TO AVAILABILITY



50 N. PASCACK RD., SPRING VALLEY, N.Y. 10977

ADD \$3.00 FOR SHIPPING IN UPS AREAS ADD \$4.00 FOR C.O.D. OR NON-UPS AREAS ADD \$5.00 TO CANADA & MEXICO ADD PROPER POSTAGE OUTSIDE OF U.S. CANADA & MEXICO



24 ORDER

(914) 425-1535

ORDER LINE



DISPLAYS CORRECT SPELLINGS: If you don't know the correct spelling, EW will look it up for you, and display the dictionary.

Listing 2 continued

- VERIFIES CORRECTIONS: If you think you know the correct spelling of a word, EW will check it for you before making the corrections.
- HYPHENATES AUTOMATICALLY: (Optional). Inserts discretionary hyphens throughout text.
- GRAMMAR & STYLE CHECKER: (Optional). Identifies 22 types of common errors. Makes suggested corrections with the stroke of a key. Runs within EW.
- 50,000 WORD DICTIONARY: Uses only 21/2 bytes per word; add as many words as you wish.
- FAST CORRECTING: In as little as 30 seconds, Electric Webster can return you to your Word Processing program, with your text fully corrected and on your screen.
- INTEGRATES: into 12 different word processing programs: WordStar, Spell-binder, Palantir, NewScript, Lazy Writer, SuperScripsit, Scripsit, Electric Pencil, CopyArt, Superscript, Zorlof, and LeScript (specify). Begins proofing at the stroke of a key; returns you to word processing automatically.



The Cadillac"

of spelling checkers 80 Microcomputing, 9/82

VOTED #1: For the second straight year, Electric Webster was voted the #1 spelling checker in the 80 Micro Reader's Choice Awards. (1/83, 1/84)

"The most helpful program I've found is Electric Webster. After looking at nine proofreading programs, I've settled on Webster ... "Creative Computing, 11/83

This dictionary is not published by the original publishers of Webster's Dictionary or their successors.

ACCLAIMED:
"Electric Webster is the best. Just read any review in any magazine and I don't believe that you will find even one disagreement to that statement." CINTUG, Cincinnati's Users Group Mag., 4/83

"Now there's a program called Electric Webster that would let me write to Presidents and Kings and never feel embarrassed. Miss Mulberry would give Electric Webster an A+, and so will you." Computer User, 1/84

Performance "Excellent"; Documentation "Good"; Ease of Use "Excellent"; Error Handling "Excellent". Info World, 8/82

LOW PRICES:

TRS-80 Electric Webster

w/Correcting Feature	\$149.95
Hyphenation	\$ 49.95
Grammar & Style Checker	\$ 49.95
CP/M, PC/DOS or MODEL 2	000
Electric Webster	\$209.95
(with Correcting Feature)	
Hyphenation Option	Included*
Grammar & Style Option	Included*

*Limited Time Only



CORNUCOPIA SOFTWARE


\$ 89.95

(415) 524-8098 Post Office Box 6111 Albany, California 94706

Learn to Program Like a Professional!

THE COMPLETE BOOK OF RANDOM ACCESS & DATA FILE PROGRAMMING





Written for TRS-80™ I, II, & III - IBM™/PC - APPLE™ M/S - OSBORNE™ - HEATH™ - DEC™ - SUPERBRAIN™ - and all Computers using CP/M with Microsoft BASIC™

The last word on disk random access and file handling techniques, this series is intended for everyone — beginning programmers, businessmen and professionals will learn how to create custom programs to handle inventories, mailing lists, work scheduling, record keeping, and many other tasks, while more experienced programmers will learn advanced, professional programming techniques for faster, more efficient data storage and retrieval.

Although random access file handling is a matter of some complexity, the subject has been treated in a simple and down-to-earth fashion, so that anyone with some small familiarity with programming in Microsoft BASIC will be able to cope with the material. Each stage of learning uses a sample program as a starting point. The programs grow in capability and complexity as the books progress into all of the various aspects of file handling and record manipulation. An extensive effort has been made to keep the material coherent and every program line is explained in detail.

Volume I BASIC FILE HANDLING

- . The writing of a Menu to summarize program functions
- Screen format for data entry
- · The creation of a basic record
- The FIELD and LSET routines for buffer preparation
- Disk storage of random access records
- · Changing or editing stored records
- . The LPRINT capability from disk using three different formats
- Sorting the random file
- · Searching by name or key field
- · Search in "next" or "prior" fashion
- Purging deleted records
- Using disk file data for calculations
- · Future expansion of data fields
- Using flags to prevent program crashes
- Date setting, printer on-line and many other routines to make a program run like a commercially written program.

gram run like a commercially written program	
VOLUME I	. \$29.95
Option Vol. I Program Disk	
TRS-80 Model I/III	\$28.50
TDC 00 M-4-11	***

Volume II ADVANCED FILE HANDLING TECHNIQUES

- · Relational database programming
- . Comprehensive self-balancing accounting system with printouts
- Hashcoded data file manipulation (probably the fastest method of data retrieval). Hashing the input key and recovery method explained
- Span-blocking techniques allow creation of records longer than 256 bytes without wasted space
- . Blocking & Deblocking
- Shell-Metzner sort
- · In-place screen editing
- · Recovery of deleted record space
- Alpha-index record retrieval
- · Fast machine language/BASIC sort
- Linked list record structure and sort-merge, deleted record removal and file reorganization
- · Multi-key file reorganization and record searching

VOLUME II\$29.95
Optional Vol. II Program Disk
TRS-80 Model I/II/III\$49.95

COMPUTADNICS

50 N. PASCACK ROAD SPRING VALLEY, NEW YORK 10977

NEW TOLL-FREE A DEALER INQUIRIES WELCOME

ORDER LINE (800) 431-2818



30-DAY MONEY BACK GUARANTEE

*** ALL PRICES & SPECIFICATIONS SUBJECT TO CHANGE ***
DELIVERY SUBJECT TO AVAILABILITY

* ADD *

ADD \$4.00 FOR SHIPPING IN UPS AREAS ADD \$4.00 FOR C.O.D. OR NON-UPS AREAS ADD \$5.00 TO CANADA & MEXICO ADD PROPER POSTAGE OUTSIDE OF U.S. CANADA & MEXICO

status. cursor. display. Scan the keyboard.
Jump if a key was pressed.
Get the new cursor position.
A=Old cursor position.
Do they match? Loop if they do. Save the new cursor position. L=01d cursor position. old Display a message. Clear menu portion of the A-Drive number. to to the next mer counter. B=@VDCTL function code. diskette. HL=New screen position Select the drive and Jump if drive is read Jump if no diskette. pressed Reposition the cursor HL=Message pointer. Display it. pointer -New cursor position :=Indicator character New screen position. Reposition the cursor HL=Message pointer. HL=New screen position Reposition the curson HL=Message pointer. Reposition the curs HL-Message pointer. Display it. Loop till don Get the table Loop till tak Restore Restore Routine Routine POSCUR IL, MESSII #DSPLY HL, #ElAH POSCUR IL, MESS12 POSCUR 1L, MESS12 (CURSOR) MAINI Cursor PROPERTY OF THE PROPERTY OF TH 2 DISGPHO DISGPH1 DISGPH MAIN2 MAINS MAINA MAINS Listing 2 continue

EASY TO USE INTEGRATED SOFTWARE FROM PEL-TEK ■ ALL THREE MODULES, ONLY \$99.00

Word Processing from Pel-Tek

word machine 3.0

FOR TRS-80 48K Mod 1/11/4*

Easiest to use Word Processor anywhere

- On screen formatting what you type is what prints on the printer Works with all printers Graphics mode for TRS-80 block graphics (printer support needed)
- Embedded forms control to skip
- lines, eject paper, terminate printing ■ Embedded file retrieval during printout (called from text) allows chaining a document to any virtual length Pause feature - enter data into text line fields during printout, great for forms or form letters, especially when used with Multiple Copy feature Insert/delete characters, lines, files, anywhere in your text Text centering Embed ASCII codes in your text to control your printer Headers. Footers, page numbering "Warm start from DOS READY Line oriented Full screen text editing Supports unmodified Model I for lower case Integrates with Spell Check/Correct and DBLCOM communications packages FREE. INDOOR SOCCER and JUMPY arcade

VISA • MASTERCARD • CHECK Money Orders Accepted Add \$2.00 Postage and Handling Add \$3.00 for C.O.D. * Software operates on Mod 4 in Mod III mode * Spell check will not work with Super Scriptset

Proofreading From Pel-Tek

rpell check/ correct rystem

Integrates with the Word Machine 3.0
FOR TRS-80 48K Mod I/III/4*

Superb 30,000 Literal Word List

- Includes prefixes, suffixes, many proper names and geographic locations
- Integrates with the Word Machine 3.0 without duplicating files Can check
- ASCII files created by any Word Processor

 Streamlined menu driven operation
 makes it easier to use than any other Spelling
 Checker
 Allows expansion of a secondary
 User Dictionary with words from your text
 Or create/edit your own User Dictionary
- using any Word Processor Expand the main dictionary to up to 60,000 words automatically with words from the User Dictionary (Model III) Works with a single disk configuration Does spelling checking AND spelling corrections no extra charge for the corrections feature
- Less than 1/2 the price of any competing TRS-80 product, and performs better based on independent testing Integrates with the Word Machine 3.0 with uninterrupted operation

PEL-TEK
P.O. Box 1026
Southampton, PA 18966
Order Line: 1-800-523-2445, Ext. 19
In PA: 1-800-346-7511, Ext. 19

Communications from Saturday Software

dblcom

Integrates with the Word Machine 3.4

Unique Split Screen for Sending/Receiving

- Split screen feature avoids text "collisions" in Conference or "C.B." modes
- Prepare transmission text lines on bottom screen while normal transmissions are received on upper screen Large capture buffer for incoming/outgoing text
- Printer spooling of buffer to save connect time Dump buffer to printer, disk or communications line Send all 26 ASCII control codes Status line shows printer, buffer, and UART status Supports 110, 300, 1200 Baud Selectable UARTS
- Auto Dialing Optional line feed after carriage return Optional local echo for half-duplex Access to D.O.S. from within the program Integrates with the Word Machine 3.0 to create or edit buffer text using Word Processing facilities

STAND	WITH WORD MACHINE 3.0 INCLUDED
\$35.00	
50.00	\$65.00
50.00	65.00
	99.00
	\$35.00 50.00

games included!

• • EVERYTHING FOR YOUR TRS-80" • ATARI™ • APPLE™ • PET™ • CP/M™ • XEROX™ • IBM™ • OSBORNE™ • •

* TRS-80 is a trademark of the Radio Shack Division of Tandy Corp. * ATARI is a trademark of Atari Inc. * APPLE is a trademark of Apple Corp. * PET is a trademark of Commodore CP/M is a trademark of Digital Research - *XEROX is a trademark of Xerox Corp. - * IBM is a trademark of IBM Corp. - * OSBORNE is a trademark of Osborne Corp



ISINESS PAC 100

* All orders processed within 24-Hours ★ 30-Day money back guarantee

100 Ready-To-Run **Business Programs**

(ON CASSETTE OR DISKETTE).....Includes 128 Page Users Manual.... Inventory Control.....Payroll.....Bookkeeping System.....Stock Calculations..... Checkbook Maintenance.....Accounts Receivable.....Accounts Payable.....

BUSINESS 100 PROGRAM LIST

NAME

RULE 78 2 ANNUI

3 DATE 4 DAYYEAR

LEASEINT 6 BREAKEVN 7 DEPRSI

9 DEPRDB 10 DEPRODB TAXDEP

12 CHECK2 13 CHECKBK1 14 MORTGAGE/A

15 MULTMON 16 SAL VAGE RRVARIN 18 RRCONST

19 EFFECT 20 FVAL 21 PVAL

22 LOANPAY 23 REGWITH

SIMPDISK 25 DATEVAL 26 ANNUDER

27 MARKUP 28 SINKFUND 29 BONDVAL

30 DEPLETE 31 BLACKSH 32 STOCVALI

33 WARVAL BONDVAL2 35 EPSEST

36 BETAALPH 37 SHARPE 1 38 OPTWRITE 39 RTVAL

40 EXPVAL 41 BAYES 42 VAL PRINE 43 VALADINE

44 UTILITY 45 SIMPLEX 46 TRANS

48 QUEUE1 49 CVP 50 CONDPROF 51 OPTLOSS

52 FOUOQ 53 FQEOWSH 54 FOFOOPR 55 QUEUECB

56 NCFANAL 57 PROFIND 58 CAPI

DESCRIPTION

Interest Apportionment by Rule of the 78's Annuity computation program

Time between dates

Day of year a particular date falls on Interest rate on lease

Breakeven analysis Straightline depreciation Sum of the digits depreciation Declining balance depreciation Double declining balance depreciation

Cash flow vs. depreciation tables Prints NEBS checks along with daily register Checkbook maintenance program Mortgage amortization table

Computes time needed for money to double, triple, etc. Determines salvage value of an investment

Rate of return on investment with variable inflows Rate of return on investment with constant inflows Effective interest rate of a loan

Future value of an investment (compound interest) Present value of a future amount Amount of payment on a loan

Equal withdrawals from investment to leave 0 over Simple discount analysis

Equivalent & nonequivalent dated values for oblig. Present value of deferred annuities

% Markup analysis for items Sinking fund amortization program Value of a bond

Depletion analysis lack Scholes options analysis

Expected return on stock via discounts dividends Value of a warrant

Value of a bond Estimate of future earnings per share for company

Computes alpha and beta variables for stock Portfolio selection model i.e. what stocks to hold Option writing computations

Value of a right Expected value analysis Bayesian decisions Value of perfect information

Value of additional information Derives utility function

Linear programming solution by simplex method Transportation method for linear programming Economic order quantity inventory model Single server queueing (waiting line) model

Cost-volume-profit analysis Conditional profit tables Opportunity loss tables

Fixed quantity economic order quantity model As above but with shortages permitted As above but with quantity price breaks

Cost-benefit waiting line analysis Net cash-flow analysis for simple investment Profitability index of a project Cap. Asset Pr. Model analysis of project

59 WACC 60 COMPBAL DISCRAI 61 62 MERGANAL

63 FINRAT 64 NPV 65 PRINDLAS 66 PRINDPA

67 SEASIND **68 TIMETR** 69 TIMEMOV

70 FUPRINE 71 MAILPAC 72 LETWRT

74 LABEL 1 75 LABEL 2 76 BUSBUD 77 TIMECLCK 78 ACCTPAY

79 INVOICE 80 INVENT2 81 TELDIR **82 TIMUSAN** 83 ASSIGN

84 ACCTREC 85 TERMSPAY **86 PAYNET** 87 SELLPR 88 ARBCOMP 89 DEPRSF

90 UPSZONE 91 ENVELOPE 92 AUTOEXP 93 INSFILE

94 PAYROLL2 95 DILANAL

100 PORTVAL9

96 LOANAFFD 97 RENTPRCH 98 SALELEAS 99 RRCONVBD True rate on discounted loan Merger analysis computations Financial ratios for a firm

Weighted average cost of capital

Net present value of project Laspevres price index Paasche price index

Constructs seasonal quantity indices for company Time series analysis linear trend

True rate on loan with compensating ball required

Time series analysis moving average trend Future price estimation with inflation Mailing list system

Letter writing system-links with MAILPAC Sorts list of names Shipping label maker Name label maker

DOME business bookkeeping system

Computes weeks total hours from timeclock info In memory accounts payable system-storage permitted Generate invoice on screen and print on printer

In memory inventory control system Computerized telephone directory

Time use analysis Use of assignment algorithm for optimal job assign.

In memory accounts receivable system-storage ok Compares 3 methods of repayment of loans Computes gross pay required for given net Computes selling price for given after tax amount

Arbitrage computations Sinking fund depreciation Finds UPS zones from zip code Types envelope including return address

Automobile expense analysis Insurance policy file in memory payroll system

Dilution analysis Loan amount a borrower can afford Purchase price for rental property

Sale-leaseback analysis Investor's rate of return on convertable bond Stock market portfolio storage-valuation program

☐ TRS-80 Cassette Version

☐ TRS-80 (Mod-I or III), Pet, Apple or Atari Versions

☐ TRS-80 Mod-II, IBM, Osborne and CP/M Versions

ADD \$3.00 FOR SHIPPING IN UPS AREAS ADD \$4.00 FOR C.O.D. OR NON-UPS AREAS ADD \$5.00 TO CANADA AND MEXICO

ADD PROPER POSTAGE OUTSIDE OF U.S. CANADA AND MEXICO

50 N. PASCACK ROAD SPRING VALLEY, NEW YORK 10977

ASK FOR OUR 64-PAGE CATALOG DEALER INQUIRIES INVITED

\$99.95

NEW TOLL-FREE ORDER LINE \$99.95 (OUTSIDE OF N.Y. STATE) \$149.95

(800) 431-2818

HOUR 24 ORDER

(914) 425-1535

ALL PRICES & SPECIFICATIONS SUBJECT TO CHANGE DELIVERY SUBJECT TO AVAILABILITY

```
Listing 2 continued
                              @VDCTL
                                               :Reposition the cursor.
      01990
                                                                                                                                  A, ØDØH
                                                                                                           02730
                                                                                                                         LD
                                                                                                                                                   : A=FDC reset command.
      92999
                     RET
                                               :Return.
                                                                                                                                  (CMD),A
                                                                                                          02740
                                                                                                                         OUT
                                                                                                                                                   :Reset the FDC.
      02010 :
                                                                                                          02750
                                                                                                                                                    ;B=Delay counter.
                                                                                                                          LD
                                                                                                                                  B,10
      02020 : Clear Menu Portion of the Screen Routine
                                                                                                           02760 GETSP0
                                                                                                                         DJNZ
                                                                                                                                  GETSPO
                                                                                                                                                   ;Delay till FDC is ready.
      02030 ;
                                                                                                                                                   :A=FDC status.
                                                                                                          02770 GETSP1
                                                                                                                         IN
                                                                                                                                  A, (CMD)
      02040 CLRMEN
                                               ;DE=Starting screen location.
                    LD
                              DE. ØRØRH
                                                                                                          02780
                                                                                                                          BIT
                                                                                                                                  1,A
                                                                                                                                                   ; Index hole?
                                               :B=Number of lines to clear.
      02050
                     LD
                              B. 6
                                                                                                          02790
                                                                                                                                  NZ.GETSP1
                                                                                                                                                   ;Loop if it is.
                                                                                                                          JP
      02060 CLRMENO PUSH
                              BC
                                               :Save BC.
                                                                                                          02800 GETSP2
                                                                                                                                                   : A=FDC status.
                                                                                                                         IN
                                                                                                                                  A. (CMD)
      02070
                      PUSH
                              DE
                                               :Save DE.
                                                                                                          02810
                                                                                                                          BIT
                                                                                                                                                   :Index hole?
                                                                                                                                  1.A
      02080
                              DE, HL
                                               :HL=New screen location.
                      EX
                                                                                                                                  Z.GETSP2
                                                                                                                                                   ;Loop if not.
                                                                                                           02820
                                                                                                                          JP
      02090
                      CALL
                              POSCUR
                                               ;Set the new cursor location.
                                                                                                          02830 GETSP3
                                                                                                                         INC
                                                                                                                                                   :Bump the time counter.
                                                                                                                                  HT.
      02100
                              HL.MESS5
                                               ;HL=Message pointer.
                      LD
                                                                                                          02840
                                                                                                                          IN
                                                                                                                                  A, (CMD)
                                                                                                                                                   : A=FDC status.
                                               ;Display the message.
      02110
                     SVC
                              ADS PLY
                                                                                                          02850
                                                                                                                          BIT
                                                                                                                                                   :Index hole?
                                                                                                                                  1.A
                                                                                                                                  NZ,GETSP3
      02120
                      POP
                              DE
                                               :Restore DE.
                                                                                                                                                   ;Loop if it is.
                                                                                                          02860
                                                                                                                          TP
      02130
                      TNC
                                               :Bump the line number.
                              D
                                                                                                           02870 GETSP4
                                                                                                                          INC
                                                                                                                                  HI.
                                                                                                                                                   :Bump the time counter.
      02140
                      POP
                              BC
                                                :Restore BC.
                                                                                                          02880
                                                                                                                          IN
                                                                                                                                                   : A=FDC status.
                                                                                                                                  A. (CMD)
      02150
                              CLRMENO
                                               ;Loop till all lines done.
                     DJNZ
                                                                                                          02890
                                                                                                                          BIT
                                                                                                                                  1,A
                                                                                                                                                   ; Index hole.
      02160
                     RET
                                                :Return.
                                                                                                                                  Z.GETSP4
                                                                                                           02900
                                                                                                                                                   :Loop if not.
      02170 :
                                                                                                          02910
                                                                                                                         LD
                                                                                                                                  A, (IY+12)
                                                                                                                                                   : A=Port ØECH image.
      02180 ; Select Drive and Get Status Routine
                                                                                                          02920
                                                                                                                         OUT
                                                                                                                                  (OECH) .A
                                                                                                                                                   ;Set the clock for the old rate.
      02190 :
                                                                                                          02930
                                                                                                                          EI
                                                                                                                                                   :Enable the interrupts.
      02200 SELECT LD
                              C,A
                                               ;C=Drive number.
                                                                                                          02940
                                                                                                                          LD
                                                                                                                                  IX.SPTAB
                                                                                                                                                   ; IX=Speed lookup table pointer.
      02210
                                               :B=Drive number.
                      LD
                              B. 0
                                                                                                          02950
                                                                                                                          LD
                                                                                                                                  B,73
                                                                                                                                                   ; B=Number of speed values.
                              HL, DRVTAB
                                               ;HL=Drive select mask table pointer.
      02220
                                                                                                          02960 GETSP5
                                                                                                                         LD
                                                                                                                                  E. (IX)
                                                                                                                                                   :E=LSB of the speed value.
      02230
                      ADD
                              HL.BC
                                               :HL=Drive select mask pointer.
                                                                                                          02970
                                                                                                                          INC
                                                                                                                                                   ;Bump the table pointer.
                                                                                                                                  TX
      02240
                              A, (HL)
                     LD
                                               ·A=Drive select mask.
                                                                                                          02980
                                                                                                                         LD
                                                                                                                                  D, (IX)
                                                                                                                                                   ; D=MSB of the speed value.
      02250
                              (DRVSEL),A
                                               ;Save it.
                                                                                                          02990
                                                                                                                         INC
                                                                                                                                                   ;Bump the table pointer.
                                                                                                                                  IX
                                               :A=Disk status.
      02260 SELECTO IN
                              A, (CMD)
                                                                                                          03000
                                                                                                                          TNC
                                                                                                                                  TX
                                                                                                                                                   ;Bump the table pointer.
                                               :Save the status.
                      PUSH
      02270
                                                                                                          03010
                                                                                                                         LD
                                                                                                                                  A.H
                                                                                                                                                   : A=MSB of the time counter.
                              A, (DRVSEL)
      02280
                                               : A=Drive select mask.
                                                                                                          03020
                                                                                                                         CP
                                                                                                                                                   ;Compare it with the speed value.
                                                ;Select the drive.
      02290
                      OUT
                              (SEL) ,A
                                                                                                          03030
                                                                                                                         JR
                                                                                                                                  NZ . GETS P6
                                                                                                                                                   ; Jump if the MSBs don't match.
      02300
                                               :Get the status.
                      POP
                                                                                                          03040
                                                                                                                         I.D
                                                                                                                                                   : A=LSB of the time counter.
                                                                                                                                  A,L
                                               ;Were the drives already selected?
      02310
                      RLCA
                                                                                                          03050
                                                                                                                         CP
                                                                                                                                                   ;Compare it with the speed value.
      02320
                              NC.SELECT1
                                               :Jump if they were.
                                                                                                          03060 GETSP6
                      JR
                                                                                                                         JR.
                                                                                                                                  NC, GETSP7
                                                                                                                                                   ;Jump if it's the correct position.
                                               :BC=Delay counter.
      02330
                      I.D
                              BC,0
                                                                                                                          DJNZ
                                                                                                          03070
                                                                                                                                  GETS P5
                                                                                                                                                   ;Loop till the end of the table.
      02340
                      SVC
                              @PAUSE
                                               ;Delay till drives get up to speed.
                                                                                                          03080 GETSP7
                                                                                                                         LD
                                                                                                                                  L,(IX-1)
                                                                                                                                                   ; L=New cursor position.
      02350
                      JR
                              SELECTO
                                               Loop.
                                                                                                          03090
                                                                                                                         I.D
                                                                                                                                                   :H=Cursor line position.
                                                                                                                                  H,9
                              A, (DRVSEL)
      02360 SELECTI LD
                                               : A=Drive select mask.
                                                                                                          03100
                                                                                                                         RET
                                                                                                                                                   :Return.
      02370
                              (SEL) ,A
                                                ; Reselect the drive.
                                                                                                          03110 :
                              A, ODOH
      023.80
                      I.D
                                               :A=FDC reset command.
                                                                                                          03120 ; Variables, Tables, and Messages
                                               :Reset the FDC.
      02390
                     OUT
                              (CMD),A
                                                                                                          03130 ;
                                               ;B=Delay counter.
      02400
                              B,10
                                                                                                          03140 DRIVE
                                               ;Delay till FDC is ready.
      02410 SELECT2 DJNZ
                              SELECT2
                                                                                                          03150 DRVSEL
                                                                                                                         DB
      02420
                      LD
                              BC.4800H
                                               :BC=Loop counter.
                                                                                                          03160 CURSOR
                                                                                                                         DB
      02430 SELECT3 CALL
                                               ; Index hole?
                              SELECT5
                                                                                                          03170 DRVTAB
                                                                                                                         DB
                                                                                                                                  81H, 82H, 84H, 88H
                                               Loop if it is.
                              NZ, SELECT3
      02440
                                                                                                          03180 SPTAB
                                                                                                                         DATA
                                                                                                                                  11933
      02450 SELECT4 CALL
                              SELECT5
                                               ; Index hole?
                                                                                                          03190
                                                                                                                          DATA
                                                                                                                                  11924
                              2, SELECT4
                                               :Loop if not.
      02460
                                                                                                          03200
                                                                                                                         DATA
                                                                                                                                  11914
                                                ;Flag drive ready.
                      XOR
      02470
                              A
                                                                                                          03210
                                                                                                                         DATA
                                                                                                                                  11904
       02480
                      RET
                                                :Return.
                                                                                                          03220
                                                                                                                         DATA
                                                                                                                                  11895
      02490 SELECTS PUSH
                                               :Save the flags.
                              AF
                                                                                                          03230
                                                                                                                         DATA
                                                                                                                                  11885
                                                Decrement the loop counter.
                              BC
                      DEC
      02500
                                                                                                          03240
                                                                                                                         DATA
                                                                                                                                  11875
      02510
                      LD
                              A,B
                                                : Is the
                                                                                                          03250
                                                                                                                         DATA
                                                                                                                                  11866
      02520
                      OR
                                                ; loop complete?
                                                                                                          03260
                                                                                                                         DATA
                                                                                                                                  11856
                                                :Jump if it isn't.
                              NZ.SELECT6
      02530
                      .TR
                                                                                                          03270
                                                                                                                         DATA
                                                                                                                                  11847
      02540
                      POP
                                                :Restore the flags.
                                                                                                          03280
                                                                                                                         DATA
                                                                                                                                  11837
                                               ;Clean up the stack.
      02550
                      POP
                              BC
                                                                                                          03290
                                                                                                                         DATA
                                                                                                                                  11827
                                                :Flag error.
      02560
                      SCF
                                                                                                          03300
                                                                                                                         DATA
                                                                                                                                  11818
      02570
                                                ;Return.
                      RET
                                                                                                          03310
                                                                                                                         DATA
                                                                                                                                  11808
                                                :Clean up the stack.
      02580 SELECTS POP
                                                                                                          03320
                                                                                                                         DATA
                                                                                                                                  11798
                              A, (CMD)
                                                : A=FDC status.
      02590
                      IN
                                                                                                          03330
                                                                                                                         DATA
                                                                                                                                  11789
      02600
                      BIT
                              1.A
                                                ;Set Zero flag for index hole status.
                                                                                                          03340
                                                                                                                         DATA
                                                                                                                                  11779
      02610
                                                .Return.
                      RET
                                                                                                          03350
                                                                                                                         DATA
                                                                                                                                  11769
       02620 ;
                                                                                                          03360
                                                                                                                         DATA
                                                                                                                                  11760
       02630 ; Time the Drive and Figure Cursor Position Routine
                                                                                                          03370
                                                                                                                         DATA
                                                                                                                                  11750
      02640 :
                                                                                                          03380
                                                                                                                         DATA
                                                                                                                                  11740
       02650 GETSP
                     DI
                                                :Disable the interrupts.
                                                                                                                                  11731
                                                                                                          03390
                                                                                                                         DATA
                                                ;Get the system flags pointer.
      02660
                      SVC
                              @FLAGS
                                                                                                          03400
                                                                                                                         DATA
                                                                                                                                  11721
                                                : A=Port ØECH image.
      02670
                      LD
                              A, (IY+12)
                                                                                                          03410
                                                                                                                         DATA
                                                                                                                                  11711
                                                Reset bit for 2.02752 MHz clock.
       026 80
                      RES
                              6 , A
                                                                                                          03420
                                                                                                                         DATA
                                                                                                                                  11702
                      OUT
                               (DECH),A
                                                ;Set the clock for 2.02752 MHz.
      026 90
                                                                                                          03430
                                                                                                                         DATA
                                                                                                                                  11692
                                                :HL=Time counter.
      02700
                      LD
                              HL.0
                                                                                                          03440
                                                                                                                         DATA
                                                                                                                                  11682
                              A, (DRVSEL)
                                                ; A=Drive select mask.
       02710
                      LD
                                                                                                          03450
                                                                                                                         DATA
                                                                                                                                  11673
                      TUO
                                                :Reselect the drive.
       02720
                              (SEL),A
                                                                                                          03460
                                                                                                                         DATA
                                                                                                                                  11663
```

sting 2 continued					
03470	DATA	11653	03900	DATA	11238
03480	DATA	11644	03910 MESS		1CH,1FH,0FH,03
03490	DATA	11634	03920 MESS		'Model 4 Floppy Disk Timer 01.00.00',03
03500	DATA	11624	03930 MESS	2 DB	'Copyright ',21,239,21,' 1983 By Mark Goodwin',03
03510	DATA	11615	03940 MESS:	3 DB	191, : -4.5 RPM : +4.5 RPM
03520	DATA	11605	:',10,0	8,191,191	
03530	DATA	11595	03950	DB	' 2
03540	DATA	11586		3'	,10,08,191,191
03550	DATA	11576	03960	DB	• 9
03560	DATA	11567			,10,08,191,191
03570	DATA	11557	83 97 6	DB	1 1 2 3 4 5 6 7 8 9 0 1 2 3 4
03580	DATA	11547	5 6 7		,10,08,191,191
03590	DATA	11538	03 980	DB	1 1 1 1 1 1 1 1 1 1 1 1 1 1 1 1 1 1 1 1
03600	DATA	11528			,10,08,191,03
03610	DATA	11518	03990 MESS		'Drive',03
03620	DATA	11509	04000 MESS		68,32
03630	DATA	11499	04010 HESS	DB	43
03640	DATA	11489			'Menu', 03
03650	DATA	11480	04020 MESS		
03660		11470	04030 MESS		
	DATA		04040 MESS		'1 - To time drive 1. 3 - To time drive 3.',03
03670	DATA	11460	04050 MESS		'Press any key (except 0 to 3) to exit the program.',03
03680	DATA	11451	04060 MESS		' <drive in="" is="" not="" system="" the="">',03</drive>
03690	DATA	11441	04070 MESS		' <diskette drive="" in="" is="" not="" the="">',03</diskette>
03700	DATA	11431	04080 MESS		'Press any key to return to the menu.',03
03710	DATA	11422	04090 GRAP		3,1,188,78,140,1,188
03720	DATA	11412	04100 GRAP		3,1,191,78,140,1,191
03730	DATA	11402	04110 GRAP		3,1,191,78,32,1,191
03740	DATA	11393	04120 GRAP		5,1,191,9,140,1,188,68,140,1,191
03750	DATA	11383	04130 GRAP		5,1,191,9,32,1,191,68,32,1,191
03760	DATA	11373	04140 GRAP	H5 DB	5,1,143,9,140,1,143,68,140,1,143
03770	DATA	11364	04150 DRIV		188,140,140,140,188,03
03780	DATA	11354	04160	DB	191,32,32,32,191,03
03790	DATA	11344	84178	DB	143,140,140,140,143,03
03800	DATA	11335	04180	DB	32,140,188,32,32,03
03810	DATA	11325	04190	DB	32,32,191,32,32,03
03820	DATA	11315	04200	DB	140,140,143,140,140,03
03830	DATA	11396	84210	DB	140,140,140,140,188,03
03840	DATA	11296	04220	DB	176,140,140,140,143,03
03850	DATA	11287	04230	DB	143,140,140,140,140,03
03860	DATA	11277	04240	DB	140,140,140,140,188,03
03870	DATA	11267	04250	DB	32,140,140,140,191,03
03880	DATA	11258	04260	DB	140,140,140,140,143,03
03890	DATA	11248	04270	END	MAIN

End

TRS-80" "CAN YOU BUY DIR WILL YOU PAY TOO MUCH? MODEL 4 128K 2 DRIVES MODEL 12 768K 2 DRIVES Ask About Our MODEL 16B 768K 1 DRIVE "30 DAYS PLUS 15 MEG HARDDRIVE (BUILT-IN) Buy-Back-Policy' MODEL 4-P 128K 2 DRIVES PLUS DISCOUNT **FORT WO** MPUTERS WE ARE SERIOUS ABOUT SAVING YOU MONEY (Located 30 miles from Fort Worth) 377 Plaza • GRANBURY • NR FORT WORTH, TEXAS 76048 TOLL FREE NUMBER: 1-800-433-S-A-V-E Monday thru Friday - 9:00 a.m. to 5:00 p.m. Texas Time TM: TRADE MARK (Order Inquiries/Customer Service &) IN TEXAS: 817-573-4111 OF RADIO SHACK

TAKING STOCK

Tally the value of your stock portfolio and compare its current worth with your original investment.

eeping track of stock investments has never been easy; new purchases and sales complicate your record-keeping. Paper records with handwritten entries can lead to confusing valuations and messy paperwork. But you can efficiently maintain buying, selling, and current-price information for your investments, later recalling only what's applicable to the dates you specify, with Stockvalue.

Stockvalue is a 16K Model I/III portfolio management package that uses a system I developed during 25 years of tracking investments (see Program Listing 1). It lets you record investments, calculate portfolio values at any time, and compare current valuations to original investments.

Stockvalue also keeps track of profits and losses from closed transactions. Because the program is divided into sections, you can easily add format revisions or additional reports. After years of using dog-eared, marked-up records, I find Stockvalue a pleasure.

Program Overview

Like most financial analysis programs, Stockvalue has sections for data entry, data processing and calculations, and reports.

I designed Stockvalue's data entry to be as fast and efficient as possible. You can enter data directly into the program using data statements. This requires some programming knowledge, but it avoids data input and output problems, such as the loss of data on unintentional

The Key Box

....

Models I and III 16K RAM Cassette Basic 32K RAM Disk Basic Printer Optional program exits. Alternatively, if you'd rather input all data in response to screen prompts, I've included program modifications at the end of this article.

Tables 1 and 2 list Stockvalue's simple variables and arrays. Table 3 gives you a breakdown of functions for the program lines.

Using the Program

Load Stockvalue and choose Option 5 from the main menu for instructions on how to enter transaction data (see Figs. 1 and 2). Note that you enter dates as five or six digits with no interrupting punctuation marks. After you replace the sample data on lines 5000-5100 and 6000-6030, run Stockvalue and choose

Option 1, Current Valuation, from the main menu. Your data entry is correct if Stockvalue applies the right prices to the appropriate securities. You can easily identify and correct common errors, such as leaving a security price out of the data line or including a price for a date after you sold the security.

Line 5999, "DATA END", indicates that all security transactions are entered and that price data will follow. Enter price data on line 6000 in the same sequence you used for security data in the previous lines. First enter the purchase date, followed by the price of each security in the portfolio as of that date. Stockvalue applies prices only to active holdings. If you eliminate a se-

Variable	Description
Α	Counter
A\$	Dummy
В	No. of repeated securities
C	Counter
C2	CHR\$(34)
D	Dummy and counter
F	No. of closed transactions
FL\$	File name
I	No. of securities
11	No. of repeat purchases-total
II\$	INKEY\$
MO	No. of starting date
N	Counter
NA\$	Owner's name
P	LPrint identifier
P\$	On/off
R	No. of ending date
RI	Year sold
R2	Month sold
R3	Day sold
RO	No. of dates
X	Counter
Y	Counter
ZC	Cost of a security not yet sold
ZT	Total gain or loss on closed
	transactions

Table 1. Simple variables for Stockvalue.

Variable	Description
A\$(I)	Security name
D(I)	No. of shares of A\$(I)
DP(I)	Date purchased
DS(I)	Date sold
R1(I)	Month purchased
R2(I)	Day purchased
R3(I)	Year purchased
Z(R,I)	Security value/share on date R
Z%(I)	Gain or loss on closed transac- tion
ZC(I)	Cost for A\$(I)
ZS(I)	Sale price of A\$(I)
F(B)	Item no. of a security with re- peat purchases
C(B)	No. of times a security is repur- chased -1
DB(B,R)	Total no. of shares of a repeat purchase security
ZB(B,R)	Total cost for a repeat purchase security
DA(R)	Date of valuation
R4(R)	Month of valuation
R5(R)	Day of valuation
R6(R)	Year of valuation
ZT(R)	Total value of portfolio on a date
ZU(R,B)	Total value of a security with re- peat purchases on a date
Tabi	le 2. Arrays for Stockvalue.

ONLY NRI GIVES YOU TOTAL COMPUTER SYSTEM TRAININ



PRINTER • AND SOFTWARE...

It's all included with NRI at-home training in Microcomputers and Microprocessors. And only with NRI training.

If you really want to learn how to work on computers, you have to learn how to work on computer systems. Only NRI includes a complete system with your training...total training that gives you hands-on experience with computers, peripherals, and software.

Get Inside the Famous TRS-80 Model 4 Computer

You'll work with one of the most popular computers ever designed. Learn programming techniques for troubleshooting . . . go inside to expand its RAM from 16K to a powerful 64K... even install a double density floppy disc drive.

You'll become familiar with computer languages...run software that demonstrates computer operation...even become proficient at modifying programs to fit your business or family computing needs.

Add High Performance Peripheral Printer

Only NRI gives you total system training with the flexible Gemini 10X printer as part of your hands-on learning. Working with it, you'll get practical experience in adding peripherals, learn maintenance and servicing operations. And you'll use it for hard copies of important programs, business records, and word processing.

Understanding Built On Experience

You start with the basics, rapidly build

fundamentals of electronics with bite-size lessons to master advanced concepts like digital logic, microprocessors, and computer

You'll use the exclusive NRI Discovery Lab® to see what makes transistors tick, build and test working electronic circuits that duplicate key computer circuitry, construct digital logic circuits that demonstrate computer performance. And, you'll probe into the very heart of your computer using the Discovery Lab and professional digital multimeter included in your training program.

learn at your own pace, backed at all engineers. They're always ready to answer questions and help you over the rough spots to keep you moving toward your goal.

Free Catalog Tells Much More . . . Send Today

See all the interactive training equipment you get in this state-of-the-art course in today's technology. Look over the lesson outlines and descriptions of the exciting experiments you'll perform. And look at other high-tech career fields like Robotics, TV/Video/ Audio Servicing and Data Communications.

Mail the coupon today to see how NRI can give you the skills and confidence you need to start a good-paying career as a microcomputer technician.

Name (Please Print)		Age
CHECK ONE FREE CATALOG ONLY Computer Electronics with Microcomputers Data Communications Robotics & Industrial Controls Color TV, Audio, and Video System Servicing Electronics Design Technology Digital Electronics	Communications Electronics • Mobile • Aircraft • Marine CB & Cellular Radio Industrial Electronics Basic Electronics Small Engine Servicing	Appliance Servicing Automotive Servicing Air Conditioning, Heating, Refrigeration, & Solar Technolog Building Construction
McGraw-Hill Continuing Educatio 3939 Wisconsin Avenue, N.W., Washin We'll give you tomorrow.	m m m 1 m	All Career courses approved under GI bill. Check for details

curity from your portfolio before that date, don't enter a price; Stockvalue sorts data by dates to apply prices to active issues.

When you sell a security, enter an S after the purchase entry, followed by

Lines	Description
30-130	Initialize program, count num-
	bers of various data entries, di-
	mension arrays as needed and
	print a screen display of the pro-
	cess
150-280	Read data into memory, format
	it, and print a screen display of
	the process
300-330	Print menu
350-360	Printer on/off switch
400-540	Print detail of multiple purchases
550-640	Print table of closed transactions
650-700	Show valuation dates in memory
	and allow operator selection of
	these for printing
800-830	Save program on tape
840-860	Save program on disk
1000-1420	Perform calculations and print
	evaluation table
4800-4910	Data entry instructions
5000-7999	Data entry
8000-8020	Date handling
9000-9020	INKEY routing

	~ 450. ip 1101.
32-39	Print preselect menu
140, 305	Redirect program flow
1450-1480	Print keyboard input menu
1500	Initialization
1510-1570	Input purchase info from key-
	board
1600-1680	Input price info from keyboard
1700-1750	Input sale info from keyboard
1800-1880	Edit info previously input
2000-2040	Save data on tape
2050-2090	Input data from tape

Table 3. Program description.

Description

Table 4. Keyboard input subprogram description.

2240-2260 Array size control subroutines

2100-2160 Save data on disk

2170-2230 Input data from disk

MARY LYNCH PORTFOLIO VALUATION

- TURN PRINTER OFF/ON: STATUS (ON>
- CURRENT VALUATION
- 2) DETAIL OF MULTIPLE PURCHASES
 3) CLOSED TRANSACTIONS LIST
- CHANGE DATES
- 5) INSTRUCTIONS
- 6) SAVE PROGRAM TO TAPE 7) SAVE PROGRAM TO DISK SAVE PROGRAM TO TAPE

CHOICE

Lines

Figure 1. Stockval's main menu.

the date of the sale and the total sale price. Stockvalue makes the necessary calculations to report earnings or losses.

You should enter short sales as a negative number of shares (see Listing 1). You receive rather than spend money, so the cost is also a negative number. Enter an S to close the transaction.

Make sure that line 6999 is DATA 999, to indicate that you've entered all your data.

The final and most important part of Stockvalue is its report section. Option 0 toggles the printer off and on. This lets you print out the portfolio's status on any date for which you've entered data, and compares this value to the cost, or to other valuation dates. You can also call and print separate reports from the menu to give a table of gains and losses from closed securities. Figure 3 shows three reports Stockvalue prints using the sample data included in Listing 1 as of March 31, 1983.

Something About Features

Stockvalue automatically counts variables to dimension arrays, displays counts while loading data, and screens calculations to apply entries to the prop-

Changing the listings as you buy and sell securities is one of the most difficult tasks in any portfolio management system. Stockvalue uses extensive date screening routines to remove all securities not held during a requested comparison period while inserting them in any listing for a date when you held them.

Stockvalue adds shares and costs of repeat purchases when you print reports. You enter the current price only once; Stockvalue applies it to all appropriate repeat purchases. This is useful

for investment plans that rely on repurchasing the same stocks.

Keyboard Input Option

I've written a subprogram to Stockvalue that lets you enter all data directly from the keyboard in response to prompts (see Program Listing 2). It adds a preselect menu so that when you merge the new lines into the program you can input data either in data statements or in response to prompts.

You add only four new variables: A1 to identify which data input method you've selected, BI and BR, which control the array sizes, and FM\$, the file name for the data files. Table 4 outlines the subprogram.

The routines that accept purchase and price data are straightforward. Saving and reading data with tape and disk are direct but rather slow. To edit and record sales, you select the appropriate item number from mini-menus of securities and prices in memory. I've eliminated automatic array dimensioning; instead, you can increase array size each time you read data. The merged program requires close to 16K, so it's important for 16K users to control array size. Owners of 16K systems can delete the reminder instructions in lines 4800-4910 to pick up extra memory.

The modified program does not subtotal multiple purchase securities because of the amount of data manipulation and renumbering that would require. Otherwise, all reports are identical to those you get using read/data statements. Program Listings begin on p. 90

You can reach Robert C. Bazzell at 7127 Pebble Park, W. Bloomfield, MI

```
Data Entry Format
Data is entered in DATA lines beginning with line 5000 in the
  following format:
5000 DATA Your name in quotes"
5010 DATA Security name ,no. of shares, date purchased (mmddyy), to
5020 DATA"Security name", no. of shares, date purchased (mmddyy), to
tal cost
Continue in this format until all securities are entered
If a security is purchased more than once enter double quotes "" on the same line. Then the program will handle totalling the
various purchases of the same
                                  stock and future price data need
be entered only once for that 5999 DATA "END"
                                  stock.
6000 DATAdatel(mmddyy), price this date of security one, price of
two, price of three, etc until a price is entered for all securi-
ties.
6010 DATAdate2(mmddyy), price this date of security one, price of
two, price of three, etc until a price is entered for all securi-
ties.
Continue entering date and prices as desired. Prices on any date
should be entered only for securities held on that date
7999 DATA999
```

Figure 2. Data entry format. Use this format to enter data in DATA lines.

From Computer Plus to YOU...

PLUS after PLUS after PLUS





Color Computer II w/16K Ext. Basic \$165 w/64K Ext. Basic \$210









BIG SAVINGS ON A FULL COMPLEMENT OF RADIO SHACK COMPUTER PRODUCTS

COMPUTERS		PRINTERS		Model III/4 Drive 1	195
Model 4 Portable		Silver Reed EXP400 D.W.	309	Model III/4 Drive 2	259
64K 2 Drives	1149	Silver Reed EXP550 D.W.	515	Model III/4 Drive 3	229
Pocket Computer 2	165	DWP410	1159	Hard Disk M2000	1525
Pocket Computer 3	89	Gemini Powertype	345	ETC.	
Pocket Computer 4	59	CGP115	159	CCR-81 Recorder	52
Model 2000 2 Drive	2299	CGP220 Ink Jet	545	Cassette Tapes (10 Pk)	9.95
Model 2000 W/Hard Disk	3599	DMP110	305	16K Ram Chips	25
Model 12 64K 1 Drive	2360	DMP420	735	64K Ram Chips	62.95
Model 12 64K 2 Drive	2950	Toshiba 1340 (24 wire head)	779	Model 4 64K Upgrade Kit	79.95
Model 16B 1Dr 256K	3375	Gemini 10X	289	M100 Bar Code Reader	89
Model 16B 2Dr 256K	3965	Gemini 15X	409	64K Printer Buffer	199
MODEMS		Panasonic P1091	305	Printer Stand	25
Hayes Smartmodem II	225	Smith Corona Fastext	195	Printer Cables	
Hayes Smartmodem 1200	539	Prowriter 8510	345	Printer Ribbons	
Novation Smartcat 1200	410	Okidata	CALL	Printer Paper	
Novation J-Cat	115	Epson	CALL	Computer Books	
AC-3	125	DISK DRIVES		Radio Shack software 10%	off.
DC Modem I	89	Model III Drive 0	475	Send for complete listing of	
DC Modem II	160	Model 4 Drive 0	450	brand name software and he	ardware.

CALL TOLL FREE 1-800-343-8124

- LOWEST POSSIBLE PRICES
- BEST POSSIBLE WARRANTY
- KNOWLEDGEABLE SALES STAFF
- TIMELY DELIVERY
- SHOPPING CONVENIENCE







computer number

P.O. Box 1094 480 King Street Littleton, MA 01460

SINCE 1973

IN MASSACHUSETTS CALL (617) 486-3193

- 18

TIED UP BY COMPRESSION?



HIS PROGRAM IS A MUST FOR EVERYONE WHO USES "BASIC" ON A TRS-80. It reduces string compression delays by 95% or more. You suffer from these delays whenever you run a BASIC program Your computer locks up for seconds, or minutes, and you may even think it's "crashed.

TRASHMAN FIXES THE PROBLEM! As soon as you start to use it, those delays will almost disappear. The program is very easy to use, so you don't have to be a computer programmer to take advantage of it. It's written in machine language and uses only 578 bytes of memory for itself, plus 2 bytes for each "string" in your program. It works with other machine language programs and all the major operating systems

IT SHOULD HAVE BEEN BUILT INTO THE COMPUTER IN THE FIRST PLACE, but since it wasn't, look at this chart, and then order your copy today

#	SECONI	OS DELAY	PERCENT
STRINGS	NORMAL	TRASHMAN	IMPROVEMENT
10	.1	.1	0
250	11.8	0.7	94
500	45.8	1.6	96.5
1000	179.6	3.5	98
2000	713.2	7.8	98.9

in those programs that use hundreds of strings arrays, the time saved is outstanding." 80 MICRO, Jan. '83

Works great, had 45 sec. delays in printing, now almost no delays. D.T.

"We have installed TRASHMAN in one of our most major programs and it has reduced the run time by over one-third! A.W.L.

TRASHMAN is available on Disk for the TRS-80 Models I & III for just \$39.95

Williamen THASHMAN may be

ORDER NOW, TOLL-FREE (800) 824-7888, oper. 422

> (3) 6 (A)

Dept. G. Box 560, No. Hollywood, CA 91603 (818) 764-3131 Information and Same-Day Processing

TERMS VISA, MC, checks, COD, Please add \$2.00 shipping in U.S. or Canada, \$5.00 overseas, sales fax in Ca. Most orders filled within one day

3/31/83			12/3	1/80	12/3	1/81	12/3	1/82	3/3	1/83
Shares	DatePurch	Cost								Value
37 Fid Trend	Multiple	731	22.10	741	20.83	698	31.07	1129	34.89	1301
40 Simplicity	4/ 7/76	671	12.50	500	13.50	548	7.63	385	8.88	355
65 Greyhound		871	14.13	918	13.63	886	17.25	1121	24.25	1576
6 Goodyear	1/ 5/78		16.50		17.50		35.00	1750	0.00	1
112 OGEE	Multiple	1455	0.00	0	12.88	1288	19.38	2113	18.88	2114
54 Houston In	dMultiple	1988	0.00	9	19.00	950	20.00	1057	20.50	1113
50 IBM	11/22/81	3120	0.00	0	68.00	3000	95.00	4758	104.00	5201
@ G+W Marl5p	u18/12/82	Ø	0.00	8	0.00	Ø	0.25	-25	0.00	1
Ø G'year Apr		Ø	0.88	0	0.00	0	3.38	-338	0.00	1
100 Gulf+Weste		1646	0.00	8	0.00	0	16.75	1675	24.25	242
Total		9582		2984		8236		13538		14085

DETAIL OF MULTIPLE PURCHASES							
Shares	DatePurch		Trend Cost/sh	Cum/sh	Price-	3/31/83~Value	
22.000	6/ 1/75	374	17.00	17.88	34.89	76	
8.000	12/ 5/77	168	28.88	17.80	34.89	27	
3.524	1/16/89	92	26.11	18.67	34.89	123	
0.870	1/18/82	26	29.38	18.94	34.89	31	
1.953	2/16/82	51	25.99	19.32	34.89	6	
Ø.94B	1/24/83	28	30.01	19.59	34.89	33	
37.295		731	19.59		34.89	130	

			RANSACT			
Shares	Security	DatePurch	Cost	DateSold	SalePrice (Gain(-Loss)
50	Goodyear	1/ 5/78	877	1/ 8/83	1772	895
-100	G+W Marl5put	10/12/82	-79	3/15/83	0	79
-100	G'year Apr35	11/ 9/82	-190	2/15/83	0	189
	NAME OF THE OWNER OF					
					Tota	al 1163

Figure 3. Three reports using the sample data in Listing 1.

Program Listing 1. Stockvalue stock-tracking program.

- 26 'STOCKVALUE BY ROBERT C. BAZZELL. 7127 PEBBLE PARK WEST BLOOMFIELD, MI48033 30 CLS:CLEAR1500:DEFINTA-C,F-Y 40 READNAS: NAS=NAS+" PORTFOLIO VALUATION": PRINTTAB(6) NAS 50 FORI=0TO300:READA\$:IFA\$="S",I=I-1:F=F+1:READD,DELSEREADD,D,A: ,I1=I1+1: COUNT SALES AND REPEATS
- 60 IPA\$<>"END", NEXTI: PRINT" (END) NOT READ IN DATA STATEMENTS": ST OP
- 70 FORR=0TO30:READA:IFA=999THEN100: CHANGE 30 TO A GREATER NUMBE R FOR MORE VALUATION DATES
- 80 FORX=1TOI-I1:READD:IFD=999THENR=R+1:GOTO100ELSEIFD>10000THEN9 ØELSENEXTX
- 90 NEXTR:PRINT"999 NOT READ AT END OF PRICE ENTRIES. PROGRAM SE T FOR A MAXIMUM OF 30 VALUATIONS. CHANGE LINE 70 TO ALLOW MORE" PROGRAM SE · STOP
- 100 RESTORE: PRINTel48, "STOCKS:";: PRINTUSING" *** ; I-I1: PRINTe202, "REPEAT PURCHASES:";: PRINTUSING" *** ; I1: PRINTe263, "CLOSED TRANSA CTIONS: ";:PRINTUSING" ###";F:PRINT@330, "EVALUATION DATES: ";:PRINT USING" ###";R
- 110 PRINT@463, "TOTAL ITEMS:";:PRINTUSING" ###"; 4*1+R*(1-11) +2*F 120 DIMA\$(I+1),DP(I),D(I),DA(R),DS(I),Z(R,I),ZS(I),ZT(R),ZC(I),Z
- U(R,I),R1(I),R2(I),R3(I),R4(R),R5(R),R6(R),F(II)
 130 MO=1:P\$="OFF":RO=R:FL\$="STOCKVAL":M\$="Multiple":L\$=STRING\$(6
- 3,45):L1\$=STRING\$(79,45) 150 READAS: PRINT: PRINTTAB (14) "READING ITEM: 1": A=-3
- 160 FORN=1TOI: A=A+4: PRINT@603, A 170 READA\$(N): IFA\$(N) = "S", N=N-1: GOSUB 8000: GOTO200 ELSEREADD(N), DP
- (N), ZC(N): 'NAME, NO. SHARES, DATE PURCH, COST
 180 IFAS(N) = "THENIFAS(N-1) <> "", F(B) = N-1: B = B + 1: ELSEC(B-1) = C(B-1) +1: 'F(B) =LINES OF STOCKS WITH MULTIPLE PURCHASES & C(B) =TOTAL NO
- OF TIMES PUCHASED -2 190 R1(N)=DP(N)/10000:R2(N)=(DP(N)-R1(N)*10000)/100:R3(N)=DP(N)-
- R1(N) *10000-R2(N) *100:DP(N) =R3(N) *10000+R1(N) *100+R2(N) 200 NEXT
- 210 DIMDB(B,R),ZB(B,R),Z%(I) 220 READA\$:'READ OUT "END" FROM5999
- 230 FORX=1TO R:A=A+1:PRINT@603,A
- 240 READDA(X): 'X=DATES
- 250 R4(X)=DA(X)/18080:R5(X)=(DA(X)-R4(X)*16080)/180:R6(X)=DA(X)-R4(X)*10000-R5(X)*100:DA(X)=R6(X)*10000+R4(X)*100+R5(X)

260 FORY=ITOI: 'Y=ITEMS

Listing | continued

```
270 IFDA(X) < DP(Y) THENZ(X,Y) = 0:GOTO280ELSEIFDS(Y) = < DA(X) ANDDS(Y) <
>0THENZ(X,Y)=0:GOTO280ELSEIFA$(Y)=""THENZ(X,Y)=2(X,Y-1):GOTO280E
LSEA=A+1:PRINT@603,A: READZ(X,Y):'Z(X,Y)=OUOTE
280 NEXTY: NEXTX
300 CLS:PRINT:PRINT:PRINT, NAS
310 PRINT: PRINT, "0) TURN PRINTER OFF/ON: STATUS <"; P$; ">": PRINT,
"1) CURRENT VALUATION": PRINT, "2) DETAIL OF MULTIPLE PURCHASES":P
RINT, "3) CLOSED TRANSACTIONS LIST"
320 PRINT, "4) CHANGE DATES ::PRINT, "5) INSTRUCTIONS ":PRINT, "6) SA VE PROGRAM TO TAPE ":PRINT, "7) SAVE PROGRAM TO DISK "
330 PRINT: PRINT, ;: PRINT"CHOICE"; : GOSUB 9000: A=VAL(IIS): A=A+1: ONAG
OTO350,1000,400,550,650,4800,800,840,300
350 IFP$="OFF", P$="ON": P=1ELSEP$="OFF": P=0
360 GOTO300
400 CLS:PRINTL$:PRINT@79, "DETAIL OF MULTIPLE PURCHASES":PRINTLS:
IFP, LPRINTLS: LPRINTTAB(20) "DETAIL OF MULTIPLE PURCHASES": LPRINTL
410 FORX=0TOB-1:IFDP(F(X))>DA(R)THEN540ELSEPRINT,A$(F(X)):DB(X,0
) = \emptyset : ZB(X, \emptyset) = \emptyset : C = \emptyset
420 PRINT" Shares
                         DatePurch Cost Cost/sh Cum/sh Price-";:PRI
NTUSING"##/##";R4(R),R5(R),R6(R);:PRINT"-Value"
430 IFP,LPRINTTAB(23)A$(F(X)):LPRINT" Shares Da
                                                          DatePurch Cost C
ost/sh Cum/sh Price-";:LPRINTUSING"##/##";R4(R),R5(R),R6(R);
:LPRINT"-Value":LPRINTL$
440 FORN=F(X) TOF(X)+C(X)+1
450 IFDP(N) >DA(R) ORDA(MO) >DS(N) ANDDS(N) <>0THEN 480 ELSEC=C+1
460 DB(X,0) = DB(X,0) +D(N): ZB(X,0) = ZB(X,0) + ZC(N): PRINTUSING * # # # # . #
      **/**/** ***** ***.** ***.** ***.**
                                                             ######";D(N),R
1(N), R2(N), R3(N), ZC(N), ZC(N)/D(N), ZB(X,0)/DB(X,0), Z(R,N), D(N) *Z(
R,N): IFC=12,C=0:GOSUB9000
470 IFP, LPRINTUSING" ####. ###
                                      **/**/** ***** ***.** ***.** ***
              ######";D(N),R1(N),R2(N),R3(N),ZC(N),ZC(N)/D(N),ZB(X
,0)/DB(X,0),Z(R,N),D(N)*Z(R,N)
480 IFA$(N+1)="",NEXTN
490 PRINT" ----
500 IFP, LPRINT" -----
510 PRINTUSING"####.###
                                           .....
                                                   .....
                                                                     .....
         ######"; DB(X,0), ZB(X,0), ZB(X,0)/DB(X,0), Z(R,N-C(X)-1), DB(
(X,0)*Z(R,N-C(X)-1)
520 IFP, LPRINTUSING" ####. ###
                                                 ****
              ######"; DB(X,0), ZB(X,0), ZB(X,0)/DB(X,0), Z(R,N-C(X)-1
), DB(X, \emptyset) * Z(R, N-C(X)-1)
530 PRINTLS: IFP, LPRINTLS: LPRINT" "
540 GOSUB9000: NEXTX: GOTO300
550 L1$=STRING$(75,45):CLS:PRINTL$:PRINT, "CLOSED TRANSACTIONS":P
RINTLS: C=0
560 IFP, LPRINTL1$: LPRINTTAB(28) "CLOSED TRANSACTIONS": LPRINTL1$
570 PRINT"Shares Security
                                 DatePurch Cost DateSold SalePrice Ga
in(-Loss)"
580 IFP, LPRINT" Shares Security
old SalePrice Gain(-Loss)":LPRINTL1$
590 ZT=0:FORN=0TOI:IFDS(N)<>0,IFZC(N)<0,Z%(N)=-ZS(N)-ZC(N)ELSEZ%
old
(N) = ZS(N) - ZC(N)
600 IFDS(N) <>0, GOSUB8010: PRINTUSING "#### %
###### ##/## ##### ###### ######";D(N),A$(N),R1(N),R2(N),R3(N),
ZC(N),R2,R3,R1,ZS(N),Z%(N):C=C+1:IFP=0ANDC=12,C=0:GOSUB9000
610 IFPANDDS(N)<>0,LPRINTUSING" ##### % % ##/##/
** ****** **/**/**
                             *****
                                         ######";D(N),A$(N),R1(N),R2(N)
,R3(N),ZC(N),R2,R3,R1,ZS(N),Z%(N)
620 ZT=ZT+Z*(N):NEXT:PRINTTAB(56) "----":PRINTTAB(49) "Total"::PR
INTUSING" ######"; ZT:PRINTL$
630 IFP,LPRINTTAB(68)"----":LPRINTTAB(61)"Total";:LPRINTUSING"
######"; ZT: LPRINTL1$: LPRINT" "
640 GOSUB9000:GOTO300
650 CLS:PRINT"Price data is available for: ":FORX=lTOROSTEP2
660 PRINTX;:PRINTUSING"##/##/##";R4(X),R5(X),R6(X);:IFX+1=<RO,PR
INTTAB(32)X+1;:PRINTUSING"##/##";R4(X+1),R5(X+1),R6(X+1):NEXT
ELSEPRINT
670 PRINT"2 valuations fit on a 64 character line, 4 fit an 80 character line.":PRINT"Now set to begin with date";MO; and to en
d with date":R
680 INPUT"To begin with another date enter its number"; MO
690 INPUT"To end with another date enter its number";R
700 L1$=STRING$(31+12*(R-MO+1),45):GOTO300
800 CLS:PRINT@128,"
810 FLS="A":INPUT"FILENAME-ONE CHARACTER";FLS:CSAVEFLS
820 PRINT" SAVED-SAVE ANOTHER TIME(Y/N)? "...GORINGORA
              SAVED-SAVE ANOTHER TIME(Y/N)? ";:GOSUB9000:IFII$="Y"
.PRINT: GOTO 810
830 PRINT: PRINT"
                     DO YOU WANT TO STOP(Y/N)? ";:GOSUB9000:IFII$="
  .ENDELSEGOTO300
840 CLS:PRINT@128, "FILENAME (";FL$;")";:INPUTFL$:SAVEFL$
850 PRINT"PROGRAM SAVED";:PRINT" DO YOU WANT TO STOP(Y/N)? ";:G
OSUB9000: IFII$="Y"END
860 GOTO300
1000 IFPTHENLPRINTL1$:LPRINTTAB(7+(R-MO)*6);NA$
```

Listing 1 continued



ASTER speeds up most TRS-80 BASIC programs by 20-50%. It analyses programs while they run, then displays a simple change to sequence variables so the ROM will find them faster.

You can use FASTER to speed up programs you've bought as well as programs you've written.

If you . . . would like a significant increase in the run-time speed, then buy FASTER.

80 MICRO (April, 1982)

Models I & III, 16-48K Tape \$29.95

QUICK COMPRESS

This ultra-fast machine language program reduces the size and increases the speed of most BASIC programs. It removes blanks and remarks in less than 3 seconds.

Models I & III, Tape or Disk \$19.95 SPECIAL: FASTER & QUICK \$39.95



Find out if your drives need adjustment before you begin to lose files. SAVE on repair bills. This easy-to-use program measures the rotational speed and fluctuations of your disk drives, and warns you if they are running too fast, too slow, or unevenly.

80 MICRO (April, 1982) said: "If your drives have problems I recommend RPM before paying to get it repaired."

Customers agree: EXCELLENT - Has paid for itself already! Saved the cost of Radio Shack's doing the speed adjust!" (D.M.)

Models 1, 3 and 4 (in 3 mode). We suggest you order a copy before you need it.

> RPM \$24.95

ORDER NOW, TOLL-FREE

(800) 824-7888, oper. 422

(0) 6 Dept. G, Box 560, No. Hollywood, CA 91603

(818) 764-3131 Information and Same-Day Processing

TERMS VISA, MC checks COD Please add \$2.00 ship in U.S. or Canada \$5.00 overseas sales tax in

```
Listing 1 continued
    1010 C=0:CLS:PRINT, NAS:PRINT"CALCULATING";
    1020 FORN=0TOB-1:FORA=MOTOR:DB(N,A)=0:ZB(N,A)=0:FORY=0TOC(N)+1:I
    FDP(F(N) + Y) > DA(A) ORDS(F(N) + Y) < DA(A) ANDDS(F(N) + Y) <> 0 THEN 1030 ELSED
    B(N,A) = DB(N,A) + D(F(N)+Y) : ZB(N,A) = ZB(N,A) + ZC(F(N)+Y)
    1030 PRINT", "; : NEXTY : NEXTA : NEXTN
    1040 PRINT@64,"----";:PRINTUSING"##/## ";R4(R),R5(R),R6(R);
    :PRINT"----- ";:FORX=MOTOR:PRINTUSING" ##/##/##
    "; R4(X), R5(X), R6(X); : NEXT: PRINT
                                  DatePurch Cost ";:FORX=MOTOR:PRINT"
    1050 PRINT"Shares
     Price Value ";:NEXT
    1060 PRINT: A=0
    1070 IFP, LPRINTL1$: LPRINT"----";: LPRINTUSING" ##/## "; R4(R),
    R5(R), R6(R);:LPRINT"------";:FORX=MOTOR:LPRINTUSING"
    ##/##/## ";R4(X),R5(X),R6(X);:NEXT:LPRINT""
                                      DatePurch Cost ";:FORX=MOTOR:LP
    1080 IFP, LPRINT Shares
    RINT"Price Value ";:NEXT:LPRINT"::LPRINTL1$
    1090 ZT(0) =0:FORX=1TOI
    1100 IFF (A) = XANDDB (A,R) <> 0, PRINTUSING ** * * *
    ##### ";DB(A,R),A$(X),M$,ZB(A,R);:ZT(0)=ZT(0)+ZB(A,R):GOTO1170
    1110 IFDP(X) >DA(R) THEN1280
    1120 IFDS(X) = \langle DA(MO) ANDDS(X) \langle \rangle  THEN1280
    1130 IFDS(X) <DA(R) ANDDS(X) <>OTHEND=0:ZC=0ELSED=D(X):ZC=ZC(X)
    1140 ZT(0) = ZT(0) + ZC
    1150 IFA$(X) <> "", PRINTUSING" #### %
                                                   % ##/##/## ##### ";D,
    A$(X),R1(X),R2(X),R3(X),ZC;
    1160 IFPANDA$(X) <> "", LPRINTUSING" #### %
                                                        8##/##/## ####
    ";D,A$(X),R1(X),R2(X),R3(X),ZC;
    1170 IFF(A) =XANDP=1ANDDB(A,R) <>0, LPRINTUSING" #### %
         %##### ";DB(A,R),A$(X),M$,ZB(A,R);
           FORY=MOTO R
   1190
            IFX=1THENZT(Y)=0:'0 DATE TOTALS
            IFF (A) = X, ZU(Y, X) = DB(A, Y) * <math>Z(Y, X) ELSEIFDP(X) = \langle DA(Y) ANDDS(X) \rangle
    1200
    ) > DA(Y) ORDS(X) = \emptyset THEN ZU(Y,X) = D(X) *Z(Y,X) ELSEZU(Y,X) = \emptyset
            PRINTUSING" # # # # # # # # # : 2 (Y, X), ZU(Y, X);
    1210
   1220
             IFPANDA$(X) <> "", LPRINTUSING" # # # # # # # # "; Z(Y,X), ZU(Y,X
   1230
             ZT(Y) = ZT(Y) + ZU(Y,X)
   1240 NEXTY: IFA$(X) <> "", PRINT
   1250 IFF(A)=X,X=X+C(A)+1:A=A+1
   1260 IFP=0ANDC=13,C=0:GOSUB9000
    1270 IFPTHENLPRINT" "
   1280 C=C+1:NEXTX
    1290 IFPTHENLPRINTCHR$(10)
    1300 IFP, LPRINTTAB(24); " ---- ";
    1310 PRINTTAB(25) " ---- ";:FORX=MOTO R
    1320 PRINTUSING"&
    1330 IFP, LPRINTUSING"&
    1340 NEXT: PRINT
    1350 PRINT"Total ",
    1360 IFPTHENLPRINT"
    1370 IFPTHENLPRINT" Total","
    1380 IFP, LPRINTUSING ***** "; ZT(0); : FORX = MOTO R: LPRINTUSING"
       ****** ; ZT(X) ; : NEXTX
    1390 IPP, LPRINT" "
   1400 PRINTUSING" ###### "; ZT(0);: FORX=MOTO R: PRINTUSING"
                                                                       ..
    **** "; ZT(X);: NEXTX
    1410 IFP, LPRINTL1$: LPRINT" "
    1420 GOSUB9000:GOTO300
    4800 C$=CHR$(34):CLS:PRINT, "Data Entry Format"
    4810 PRINT*Data is entered in DATA lines beginning with line 500
                  following format:"
    4820 PRINT"5000 DATA"; C$; "Your name in quotes"; C$: PRINT"5010 DAT
    A":CS: "Security name":CS: ",no. of shares,date purchased(mmddyy),
```

```
total cost"
4830 PRINT"5020 DATA";C$; "Security name";C$; ",no. of shares,date
 purchased(mmddyy),total cost"
4840 PRINT"Continue in this format until all securities are ente
4850 PRINT"If a security is purchased more than once enter doub
le quotes ";C$;C$;" on the same line. Then the program will han
dle totalling the various purchases of the same stock and futur
e price data need be entered only once for that ";
4860 PRINT"stock.": PRINT"5999 DATA ";C$; "END";C$:GOSUB9000
4870 PRINT"6000 DATAdatel(mmddyy), price this date of security on
e, price of two, price of three, etc until a price is entered for a
ll securi- ties."
4880 PRINT"6010 DATAdate2(mmddyy), price this date of security on
e,price of two,price of three,etc until a price is entered for a
11 securi- ties."
4890 PRINT"Continue entering date and prices as desired. Prices
on any dateshould be entered only for securities held on that da
te"
4900 PRINT"7999 DATA999"
4910 GOSUB9000:GOTO300
5000 DATA"MARY LYNCH"
5010 DATA"Fid Trend", 22,60175,374,"",8,120577,160,"",3.524,11680
,92,"",.87,11882,25.56,"",1.953,21682,50.75,"",.948,12483,28.45
5020 DATA Simplicity",40,40776,671
5030 DATA Greyhound",65,10578,871
5040 DATA Goodyear ,50,10578,877, "S",10883,1772
5050 DATA OG&E", 100, 80681, 1266, "", 2.828, 43082, 44, "", 3.271, 73082,
46,"",2.941,102982,48,"",2.983,13183,51
5060 DATA"Houston Ind",50,111381,1002,"",1.341,91882,27,"",1.530
,121082,29,"",1.443,31083,30
5070 DATA"IBM",50,112281,3120
5080 DATA"G+W Marl5put",-180,101282,-79,"S",31583,8
5090 DATA"G'year Apr35",-180,110982,-190,"S",21583,.8625
5100 DATA"Gulf+Western", 100, 120982, 1646
5999 DATA"END"
6000 DATA123180,22.10,12.5,14.125,16.5
6010 DATA123181,20.83,13.5,13.625,17.5,12.875,19,60
6020 DATA123182,31.07,7.63,17.25,35,19.375,20,95,.25,3.375,16.75
6030 DATA33183,34.89,8.875,24.25,18.875,20.5,104,24.25
6999 DATA999
7900 END
8000 READDS(N), ZS(N)
8010 R1=DS(N)/10000:R2=(DS(N)-R1*10000)/100:R3=DS(N)-R1*10000-R2
*100: IFR1>12RETURNELSEDS(N)=R3*10000+R1*100+R2
8020 RETURN
9000 II$="":PRINTCHR$(14);:II$=INKEY$:PRINTCHR$(15);:IFII$=""THE
N9000
9010 IFIIS="y", IIS="Y"
9020 RETURN
```

Program Listing 2. Modifications to be merged with Stockvalue for data input from keyboard.

28 'STOCKVALUE BY ROBERT C. BAZZELL, 7127 PEBBLE PARK

MAY 21, 1983: MODIFIED TO USE SCREEN DATA INPUT APR 15, 1984
32 PRINT," STOCKVALUE": PRINT," PORTFOLIO VALUATION": PRI
NT: PRINT"DU YOU WISH TO ENTER ALL NEW DATA FROM THE KEYBOARD OR
PREVIOUSLY STORED DATA?": PRINT

WEST BLOOMFIELD, MI48033

35 PRINT, "1 READ/DATA STATEMENTS WITHIN PROGRAM": PRINT, "2 KEYBOA

Listing 2 continued

End

LTERM IV

Smart Terminal Program for the TRS-80 Model 4

A completely rewritten version of the popular LTERM program for the models I/III currently found on several Computer Bulletin Board Systems. Many advanced features including:

- · Menu driven for easy use
- Memory buffer for storing data
- · Uploading/Downloading in Asc
- · Direct file transfer from within the program
- Special configuration files
- · Display and type directly into the
- Compatible with both DOSPLUS and TRSDOS for the Model 4

Available for the low price of

Send check or money order to:

TERMSOFT c/o Lary Myers P.O. Box 94 Ballston Spa, NY 12020

J 392

- GENERAL PACKAGE | 125 programs in basic. it includes application programs for business. educational, financial, home and more. Cassette \$85 50
- GPII.-GENERAL PACKAGE II: 125 programs in basic.
 Different from those found in GPI. This is a great complement of GPI.
- BPI.- BUSINESS PACKAGE I: 103 General Business Programs in basic. Its a great package to help you make the business and financial decisions you need. This package is a compilation of the GPI and GPII Programs. For the people interested in General Business Programs only.
- Cassette \$70.65 HPI .- HOME PACKAGE I: 75 programs in basic. There is something to be used by every member of the house Cassette \$52.20

Cassettes: TRS-80 Mod. I. III, IV. 100, MC-10, C0C0, C-64, VIC-

Diskettes: TRS-80 MOD-I*, III*, IV*, COCO, C-64, VI-20, APPLE II. II+. IIc. IIe.


- MLI.- MAILING LIST I: Sort records by Name, City, State, Zip Code, Search records, print labels. For TRS-80 MOD I*, III*, IV*.
- PHI.- PHONE DIRECTORY I: Keep records of all your business and personal phones. For TRS-801*, III*, IV*,
- CPL- COIN COLLECTION I: Keep track of all your coin collection by country, date, mint, value, etc. For TRS-80 I. III. IA. Disk \$24.95

MOD. I (Formated VER. 2.700, 2.800), MOD. III (Formated VER. 1.3), MOD. IV (Formated VER. 6.0)

ALL PRICES INCLUDE POSTAGE AND HANDLING

Send Check or Money Order To: al Software 2000 Coro ¥ 222 Miami, FL. 33172

SOURCE CODE INCLUDED.





for a change!

Because the dBase* Source Code is included with all SBT Accounting Software, you can add a special part number system or change a report format at will-the possibilities are endless. You get control and flexibility that's crucial to a well run business. What's more, every SBT Accounting Program can change and grow with your needs. You can make the changes yourself, or SBT will do it for you quickly and inexpensively.

Completely Integrated

Start with the modules you need now, and add the others later. Best of all, SBT Software works on all computers that can run dBase.

Sales Order Processing	\$195
Billing/Inventory	\$195
Accounts Receivable	\$ 95
Purchase Order Processing	\$195
Accounts Payable	\$295
	\$395
	\$395
	\$195
Project/Job Accounting	\$345
	Billing/Inventory Accounts Receivable Purchase Order Processing Accounts Payable Payroll/Labor Accounting General Ledger/Finance Asset/Depreciation

Demonstration disks available. Call SBT at 408-980-8880 for more information.



1140 Mountain View-Alviso Rd. Sunnyvale, California 94089

Now Available for dBase III

*dBase II is a registered trademark of Ashton-Tate

Listing 2 continued

RD":PRINT,"3 TAPE":PRINT,"4 DISK":PRINT 38 PRINT, "CHOICE"; :GOSUB9000:A1=VAL(II\$):ONAlGOTO39,1500,2050,21 70,30 39 CLS 140 IFA1>1,DIMZ%(I):RETURN 305 IFA1>1THEN1450 1450 PRINT:PRINT, "0) TURN PRINTER OFF/ON: STATUS <";P\$;">":PRINT ,"1) CURRENT VALUATION":PRINT,"2) CLOSED TRANSACTIONS LIST" 1460 PRINT, "3) PRICE SECURITIES AS OF A DATE": PRINT, "4) CHANGE D ATES": PRINT, "5) ADD MORE SECURITIES": PRINT, "6) RECORD SECURITY S ALES" 1470 PRINT, "7) EDIT ENTRIES": PRINT, "8) SAVE DATA TO TAPE": PRINT, "9) SAVE DATA TO DISK" 1480 PRINT:PRINT, "CHOICE";:GOSUB9000:A=VAL(II\$):A=A+1:ONA GOTO35 0,1000,550,1600,650,1510,1700,1800,2000,2100 1500 CLS:PRINT:INPUT"OWNER OF PORTFOLIO"; NA\$:NA\$=NA\$+" PORTFOLIO EVALUATION": X=1:I=10:R=10:GOSUB120:I=1:R=0:RO=0:BI=10:BR=10 1510 IFA=6,CLS:IFBI=IGOTO2240ELSEPRINT"ADD NEW ENTRIES":X=I+1 1515 PRINT"NAME OF SECURITY NO."; X; "("; A\$(X); ")"; : INPUTA\$(X) 1520 PRINT"NUMBER OF SHARES(";D(X);")";:INPUTD(X) 1530 PRINT"DATE PURCHASED(MMDDYY)(";R1(X);R2(X);R3(X);")";:INPUT DP(X) 1540 IFDP(X) < 130000THENR1(X) = DP(X) / 10000:R2(X) = (DP(X) - R1(X) * 1000 0)/100:R3(X)=DP(X)-R1(X)*10000-R2(X)*100:DP(X)=R3(X)*10000+R1(X)*100+R2(X) 1550 PRINT"TOTAL COST("; ZC(X); ") ";: INPUTZC(X) 1560 IFX=BI, I=X:GOTO300 1570 IFA<>8, PRINT"ANOTHER SECURITY? (Y/N)";:GOSUB9000:IFII\$="Y"TH ENX=X+1:PRINT:PRINT:GOTO1515ELSEI=X:GOTO300ELSE1860 1600 CLS:IFBR=ROTHENGOTO2240ELSERO=RO+1:Y=RO 1610 INPUT"DATE OF VALUATION (MMDDYY) "; DA(Y): IFDA(Y) > 130000THEN1 630 1620 R4(Y) = DA(Y) / 10000 : R5(Y) = (DA(Y) - R4(Y) * 10000) / 100 : R6(Y) = DA(Y)-R4(Y) *10000-R5(Y) *100:DA(Y) =R6(Y) *10000+R4(Y) *100+R5(Y) 1630 IFDA(Y) = < DA(Y-1) THEN1680 1640 PRINT"ENTER VALUE PER SHARE THIS DATE FOR EACH SECURITY" 1650 FORX=1TOI: IFDP(X) >DA(Y) THEN1670 1660 IFDS(X)>DA(Y)ORDS(X)=0THENPRINTA\$(X);:PRINT"(";Z(Y,X);")";: INPUTZ(Y,X) 1670 NEXT: GOTO300 1680 PRINT"DATE MUST BE AFTER PREVIOUS LAST ENTRY("; R4(Y-1)"/"R5 (Y-1) "/"R6(Y-1):GOTO1610 1700 CLS:PRINT, "SECURITIES IN PORTFOLIO":PRINT:PRINT" 0 RETURN T O MENU";:PRINTTAB(21)"1 ";A\$(1);:PRINTTAB(42)"2 ";A\$(2):FORX=3TO ISTEP3: PRINTX; A\$(X);: IFX+1=<1, PRINTTAB(20)X+1; A\$(X+1); 1710 IFX+2=<I, PRINTTAB(41)X+2; A\$(X+2): NEXTELSENEXT 1720 PRINT: INPUT ENTER THE NUMBER TO THE LEFT OF THE SECURITY SO LD"; N 1730 IFN=0THEN300 1740 CLS:PRINT"DATE OF SALE OF "A\$(N)"("DS(N)")";:INPUT DS(N):GO 1750 PRINT"AMOUNT RECEIVED FROM SALE("ZS(N)")"::INPUTZS(N):A\$(N) =A\$(N):GOTO1700 1800 CLS:PRINT, "SECURITIES IN PORTFOLIO": PRINT: PRINT" 0 EDIT PRI CE INFO"::PRINTTAB(21)"1 ":A\$(1)::PRINTTAB(42)"2 ":A\$(2):FORX=3T OISTEP3: PRINTX; AS(X);: IFX+1=<I, PRINTTAB(20)X+1; AS(X+1); 1810 IFX+2=<I, PRINTTAB(41)X+2; A\$(X+2): NEXTELSENEXT

1820 PRINT: PRINTX "RETURN TO MENU" 1830 INPUT"TO EDIT A SECURITY ENTRY ENTER ITS ITEM NUMBER";X 1840 IFX=0,CLS:PRINT,"EVALUATION DATES":PRINTTAB(15)"0 RETURN TO MENU": FORX=1TORO: PRINTTAB(14) USING" ## ##/###; X,R4(X),R5(X) .R6(X): NEXTELSE1860 1850 INPUT TO EDIT PRICES FOR A DATE ENTER THE NUMBER TO ITS LEF T":Y:IFY=0GOTO300ELSEGOTO1880 1860 IFX<I+1,CLS:PRINT"SECURITY"," NO SHARES", "DATE PURCH", "COST ":PRINTA\$(X),D(X),R1(X);R2(X);R3(X),ZC(X)ELSEIFX>ITHEN3@0ELSE180 1870 PRINT"DO YOU WISH TO EDIT THIS ENTRY? (Y/N) :: GOSUB9000: IFII \$="Y"THENPRINT: GOTO1510ELSE1800 1880 CLS:PRINT"DATE ";R4(Y);R5(Y);R6(Y):PRINT"IS THIS THE DATE Y OU WISH TO EDIT? (Y/N) ;: GOSUB9000: IFII \$= "Y"THENPRINT: GOTO1640ELS 2000 CLS:PRINT"IS RECORDER READY WITH <PLAY> AND <RECORD> BUTTON (Y/N)?"::GOSUB9000:IFII\$<>"Y"THEN300ELSEPRINT#-1, S DEPRESSED NA\$,I,RO 2010 FORX=1TOI:PRINT#-1,A\$(X),D(X),DP(X),DS(X),R1(X),R2(X),R3(X) ZC(X),ZS(X)2020 FORY=1TORO:PRINT#-1,Z(Y,X):NEXTY:NEXTX 2030 FORY=1TORO: PRINT#-1, DA(Y), R4(Y), R5(Y), R6(Y): NEXT 2040 PRINT:PRINT"DATA SAVED. END SESSION?(Y/N)";:GOSUB9000:IFII S="Y", ENDELSEGOTO300 2050 CLS:PRINT"IS RECORDER READY WITH <PLAY> BUTTON DEPRESSED? (Y /N) "::GOSUB9000:IFII\$<>"Y"THEN30ELSEINPUT#-1,NA\$,I,R:PRINT:PRINT "THERE ARE"I"SECURITIES AND "R"EVALUATION DATES IN THIS FILE" 2060 PRINT"DO YOU WANT TO RESERVE MEMORY FOR MORE ENTRIES? (Y/N)" ::GOSUB9000:IFIIS="Y"THEN GOSUB2250:GOSUB120:I=I-A:R=R-C:RO=R 2070 FORX=1TOI:INPUT#-1,A\$(X),D(X),DP(X),DS(X),R1(X),R2(X),R3(X) ,ZC(X),ZS(X) 2080 FORY=1TORO:INPUT#-1,Z(Y,X):NEXTY:NEXTX 2090 FORY=1TORO: INPUT#-1, DA(Y), R4(Y), R5(Y), R6(Y): NEXT: GOTO300 2100 CLS: INPUT"NAME OF FILE TO BE SAVED"; FM\$ 2110 OPEN"O",1,FM\$ 2120 PRINT#1, NA\$; ", "; I; RO 2130 FORX=1TOI:PRINT#1,A\$(X);",";D(X);DP(X);DS(X);R1(X);R2(X);R3 (X); ZC(X); ZS(X) 2140 FORY=1TORO:PRINT#1,Z(Y,X):NEXTY:NEXTX 2150 FORY=1TORO:PRINT#1,DA(Y);R4(Y);R5(Y);R6(Y):NEXT:CLOSE 2160 PRINT:PRINT"DATA SAVED. END SESSION?(Y/N)";:GOSUB9000:IFII \$="Y", ENDELSEGOTO300 2170 CLS: INPUT"NAME OF FILE TO BE READ"; FM\$ 2180 OPEN"I",1,FM\$ 2190 INPUT#1,NA\$,I,R:PRINT"THERE ARE"I"SECURITIES AND"R"EVALUATI ON DATES IN THIS FILE": PRINT"DO YOU WANT TO RESERVE MEMORY FOR M ORE ENTRIES? (Y/N) ";:GOSUB9000:IFII\$="Y"THENGOSUB2250 2200 BI=I:BR=R:GOSUB120:I=I-A:R=R-C:RO=R 2210 FORX=1TOI:INPUT#1,A\$(X),D(X),DP(X),DS(X),R1(X),R2(X),R3(X), ZC(X),ZS(X) 2220 FORY=1TORO:INPUT#1,Z(Y,X):NEXT:NEXT 2230 FORY=ITORO: INPUT#1, DA(Y), R4(Y), R5(Y), R6(Y): NEXT: CLOSE: GOTO3 2240 PRINT"NO MEMORY IS RESERVED FOR THIS. SAVE DATA AND RELOAD IT. ": PRINT"YOU WILL THEN HAVE THE OPPORTUNITY TO RESERVE MORE M EMORY"::GOSUB9000:GOTO300 2250 PRINT: INPUT"HOW MANY NEW SECURITY ENTRIES"; A: I=I+A 2260 INPUT"HOW MANY NEW EVALUATION DATES"; C:R=R+C:RETURN

LIST/KEY THE PEOPLE PROGRAM

OF THE PEOPLE

List/Kev is a sophisticated list management program dedicated to organizing information about people. Name and address formats can be created with only a few keystrokes.

BY THE PEOPLE

List/Key was crafted by professionals to perform at top speed with maximum simplicity. A thousand entries can be sorted in less than 20 seconds by simply pointing the cursor at one of 24 optional fields.

List/Key can be easily modified for home, business and professional applications. Hundreds of help messages, menus and prompts guide the operator through each step.

List/Key can be reviewed at your leisure. We'll send a Demonstration Disk with sample files for only \$25.00.

THE PEOPLE PROGRAM

List/Key can store 5000 entries on your TRS-80 Model 3, 4 or 4P system, using up to 4 disk drives and any standard parallel printer.

The List/Key Master Install Disk comes with a 172-page Reference Manual, Quick Reference Card, and spare disk in a handsome storage box. It's all just \$250.

The People Program is for people like you!

The Soft Place P.O. Box 7370 Glendale, Calif. 91205 (818) 243-5111



V 22



PRINTER BUFFERS



as low as \$119.95



SAVE LOST COMPUTER TIME!

BUFF-IT PRINTER BUFFER

- 8K- \$119.95
- 16K- \$125.95
- 64K-\$173.95

FEATURES INCLUDE:

- Pause/Copy Switch Buffer Reset Switch
- Power Indicator Transfer Indicators Internal Power Supply
- Works With Any Centronics
- Parallel Computer & Printer Startup Diagnostics

- 90-Day Warranty Ready To Go "Just Plug If In And Buff It"
- WE BEAT ANY BUFFER PRICE
- CALL FOR QUANTITY PRICING
- OEM AND DISTRIBUTOR DISCOUNTS AVAILABLE

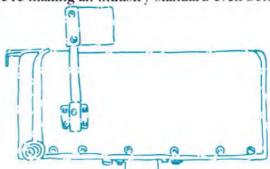
COMPUTROL ENGINEERING

P.O. Box 9068 Livonia, MI 48150 (313) 699-6464

Add 3% MasterCard and Visa or order UPS, C.O.D. Add \$4.00 ng & Handling Michigan resta add 4% sales tax.

PowerMAIL Plus presents the personalized form letter.

We're making an industry standard even better!



Now your TRS-80 Model I. III or 4 can combine a form letter from your word processor and names from your mailing list to create form letters with the personal touch. Using PowerMAIL Plus and the new low-cost TEXT-MERGE module. lust think what that can do for your mass mailings!

First place winner of the 80 Micro 1983 Reader's Choice Awards, PowerMAIL Plus is the newest generation of our popular mass mailing system. With improved key search, field lengths, disk I/O and print routines. It can even separate and refile flags.

Of course, it offers the fast PowerMAIL search mode that lets you add, delete and perform full line editing quickly. Plus a ten-level sorting routine. And two dozen user-defined flags that

enable you to print subsets and keep track of every mailing you produce

PowerMAIL Plus prints labels of any style. and four different listings, including a detailed printout called The Salesman's Notebook "

Versatile, easy-to-use, menu-driven, the system is available on 5" or 8' disks. It supports hard drives as well. And because it's disk-based, it will store unlimited names.

PowerMAIL Plus . more power and flexibility than ever before. And now. complete with TEXT-MERGE, it's only \$179.95!

To place your order, just write or call today.

PowerSoft Products 11500 Stemmons Freeway Suite 125 Dallas, Texas 75229 214/484-2976



For complete details, see 4-star review in May '84 issue,



PowerMAIL TEXTMERGE If purchased together \$150.00

Shipping/handling: \$3.00 (U.S. & Canada); \$10.00 (airmail for foreign countries)

Available for MODI/III, true MOD 4, MOD II/12. Please specify.

-306

UTILITY by Seth Monger

THE DIRECT APPROACH

Directly access your Model 4 screen and keyboard by using these time-saving program routines.

odel III owners have it easy: if they want to write something directly to the screen or read something directly off the screen, they can use PEEK and POKE commands to do so. No such commands exist for the Model 4 owner—until now. I've developed a program that lets you gain direct access to the screen and keyboard without using PRINT @ statements or TRSDOS 6.0 Restart routines.

Directly controlling screen and keyboard input and output saves time, and it's especially useful for game writers. Also, many machine-language programs depend on the screen as their primary output.

A Peek at the Model 4's Memory

The Model 4's memory system is divided into several 32K banks of RAM memory and one 3K bank of video and keyboard memory. A 64K Model 4 has two 32K banks. A 128K computer has four, and the second two 32K banks can trade positions with the first two banks, for a total of four different combinations.

The Model 4 screen and keyboard's 3K bank can operate independently of the other memory banks, during which time the 3K bank is inaccessible to direct memory access. Alternatively, the 3K bank can "shadow" or override memory at two locations: 3800 hexadecimal (hex) in Model III mode, or F400 hex in Model 4 mode. The memory originally at these locations becomes inaccessible until you switch back the screen and

The Key Box

LOAD 80

Model 4 (not 4P) 64K RAM Basic TRSDOS 6.0, 6.1.2 keyboard memory. The screen's source memory doesn't change, only the bank you access as main memory.

The first 1K of the video and keyboard bank is keyboard memory. The key formats are the same as the Model III's, except for some new keys and addresses. Figure 1 shows the keyboard layout in Model 4 and Model III modes. The remaining 2K of the 3K bank is the screen memory, which starts at F800 hex in Model 4 mode and 3C00 hex in Model III mode.

Controlling the Screen

You control the screen memory bank by sending control bytes out port 132 (84 hex). This works in Model III mode, because Model III Basic doesn't use port 132, and the screen isn't shadowed from main memory. In Model 4 mode, however, you can't PEEK and POKE to the screen without changing the configuration of port 132, because Basic keeps the 3K screen memory bank separate from main memory while it's not in use.

When you invoke an Out command from Basic that changes the screen configuration, you lose your screen format almost instantaneously because Basic continually writes its own configuration to this port. You can make Basic replace the port with your format, because Basic stores the value of port 132 at address 120 (78 hex). If you change the value at 120, Basic restores port 132 to your format just before returning to execute your program.

This method isn't without side effects, however. Basic gives you an "Internal Error" message when you try to run your program again. To correct this bug, POKE Basic's original value back into address 120 as soon as you complete your screen access.

Model 4 Basic usually keeps a value of 135 or 143 in address 120. Value 135 indicates a standard 80-column Model 4 mode. The value becomes 143 when you set the inverse video mode with a PRINT CHR\$(16) command. Be careful with the Print statement when you change to or from inverse mode by POKEing in address 120: Basic doesn't recognize a total inverse mode change, so you might get graphics characters instead of the inverse alphabet.

To reset bit zero of port 132 and put the screen and keyboard into normal memory, POKE 134 or 142 (for normal or inverse video, respectively) into address 120. Now PEEK and POKE work when you change screen memory.

You shouldn't use the disk drives while the screen is accessible because TRSDOS 6.0 stores certain drive-handling pointers in the memory that the screen uses.

M	fod III	Mod 4	Bit 7	6	5	4	3	2	1	0
3	3801	F401	G	F	E	D	C	В	Α	@
3	3802	F402	0	N	M	L	K	J	I	н
3	3804	F404	W	v	U	T	S	R	Q	P
3	3808	F408						Z	Y	X
- 2	3810	F410	7	6	5	4	3	2	1	0
2	3820	F420	?/	<,	= -	>.	+;	•:	9	8
3	3840	F440	space	-	-	Į.	†	break	clear	enter
1	3880	F480	0.5%	F3	F2	F1	caps	control	shift2	shift l

ode

FIRST AND STILL THE BEST	Montezuma Micro	Radio Shack
Transient Program Area (TPA) Bytes Free in MBASIC Bytes Free on Formatted Disk (Not including reserved tracks)	55K 30,776 166.5K	43K 18,488 154K
64K Memory Drive Double-Side Drive Support Format, Read/Write Other CP/M	YES YES	NO NO
Foramts Communication Program Included Time To Boot	YES YES 3.6 sec.	NO NO 9 sec.

Now, for the first time, unleash the powerful features resident in your Model 4 or 4P computer. Open up the vast store of CP/M software such as WordStar and dBASE II along with thousands of others. Our implementation of CP/M has earned higher review ratings than any other for the Model 4/4P. Check out the many features and you will see why

AVAILABLE NOW FOR IMMEDIATE SHIPMENT\$ 199

INTERCHANGE, a utility that allows copying, reading and writing 25 different manufacturers' soft sector disk formats such as DEC, Cromemco, IBM-PC(CP/M-86), Kaypro, Morrow, NEC, Osborne, TeleVideo, Zenith, Xerox plus many others

MEMLINK allows you to use the optional 64K RAM bank as a fast memory disk drive

CONFIG supports a wide range of options, all menu driven for ease of use. Selection of all 5.25" disk drive types; 35, 40, 77 and 80 tracks both single and double-sided. Full control of all RS-232C parameters. Easy assignment of IOBYTE. User definition of function keys. Printer linefeed filter. Auto execute command for turn-key applications

FORMAT utility additionally allows disk verification and has a fast, exact, copy routine for rapid backups.

MODEM7, is a powerful public domain communications program for file transfer and remote database access such as CompuSery and The Source.

Included are these CP/M utilities: ASM, DDT, DUMP, ED, LOAD, PIP, STAT, SUBMIT, SYSGEN and XSUB.

NO HARDWARE MODIFICATIONS. Just insert the disk and boot. Reverse video, 80 x 24 screen, direct cursor addressing and many other features plus popular ADM-3A terminal support.

Comes complete with over 600 pages of comprehensive user documentation.

This popular software is available for the Model 4/4P using our

WordStar Fast memory mapped version.	
Daisywheel II printer support	
MailMerge Multi-purpose file merging program	125
SpellStar 20,000 word proof-reader on a stick	125
StarIndex Creates indices and tables of content	
WordStar Professional All of the above for only	450
DataStar Data entry and retrieval is yours	175
ReportStar Report generator and file manipulator	
InfoStar Both the above, 2 programs	300
dBASE II w/Disk Tutorial(Kaypro format)	449
CBASIC Version 2.8	

128K MEMORY UPGRADE

Our upgrade kit includes 64K RAM, a genuine PAL chip and instructions for installation. This kit will upgrade your 64K Model 4 to 128K and allow the use of our MEMLINK program and the TRSDOS 6 x MEMDISK

A BARGAIN AT ONLY \$ 74 Model 4 \$ 64 Model 4P - No PAL -

SPECIAL OFFER

Good news for those of you who feel that you have been left "holding the bag" by Omikron or Radio Shack, Send us a certified copy of your cancelled check or charge ship and a note that you have never received delivery of your promised Model 4 CP/M from Omikron and we will give you a \$50 discount on your total purchase. Owners of Radio Shack CP/M Plus (26-2216) can also receive a \$50 discount by merely trading in your CP/M on ours Just send us the complete original package of documen tation and diskettes and deduct \$50 from your order

ORDER INFORMATION

Call now and your order will be shipped immediately from our Dallas warehouse. We accept American Express, MasterCard and Visa cards plus we will ship COD (cash or cashier's check only). Credit cards are not charged until your order is shipped Add \$4 for UPS surface shipping and handling on orders within the 48 States No State Sales Tax collected on software. No Refunds. Defective items are replaced upon return, postpaid

ORDER NOW . . . TOLL FREE

800-527-0347 800-442-1310

Specifications subject to change without notice

CP/M is a Trademark of Digital Research, Inc; Interchange and Memlink are Trademarks of the Montezuma Micro. TRS-80 is a Trademark of the Tandy Corporation. WordStar. MailMerge. SpellStar StarIndex, InfoStar, DataStar and ReportStar are Trademarks of MicroPro International Corporation, dBASE II is a Trademark of Ashton-Tate



Dallas, Texas 75232

WE KEEP YOU RUNNING

The program below demonstrates this method of using address 120:

10 CLS:CLEAR, -3073

- 20 POKE 120.134
- 30 FOR I = 1 TO 1000
- 40 POKE &HF800, RND(255)
- 50 NEXT
- 60 POKE 120,135

When you type in and run this listing, you should see a random display of single characters in the upper left corner.

Line 10 sets memory size to F3FF hex, primarily to make the program compatible with TRSDOS 6.1.2. If you don't set memory size with this version, Basic will hang. TRSDOS 6.0 is unaffected.

Line 20 of the program makes the screen accessible by POKEing a value into address 120, Basic's storage position for port 132. Lines 30 and 50 set up a loop that repeats 1,000 times. Line 40 places the random character at the first position of the screen (F800 hex), and line 60 resets address 120 when the loop is complete, so you don't get an error when you run the program.

Be warned that when you debug programs using this technique, after you hit the break key, address 120 might still contain the alternate value that could give you an "Internal Error" message. If you hit the break key, follow it up immediately with a POKE 120,135. Another solution is to have the program check for another key (such as control-X) that invokes a jump to a line containing the required POKE and an End statement.

Figure 2 shows a map of port 132's bits, according to the *Model 4 Technical Manual*. Here's a more detailed rundown:

Setting bit zero of port 132 separates the screen and keyboard bank from main memory.

Bit 1 controls whether the entire computer runs in Model 4 mode (set) or Model III mode (reset). This bit also determines the area of memory that the video bank shadows when you reset bit

Bit 7 Page

- 6 Fix upper memory
- 5 Memory bit 1
- 4 Memory bit 0
- 3 Invert video
- 2 80/64 columns
- 1 Select 1
- 0 Select 2

Figure 2. Memory map of Model 4's port

The program
points each field
into screen memory
so that printing
an element of M\$
returns a string
of characters from
the indicated field.

zero. Don't change this bit; the computer will freeze up.

Bit 2 controls screen size. Set this bit for the 80-column mode; reset it for 64 columns.

Bit 3 selects inverse video. Setting this bit gives you inverse video characters; resetting it gives you default graphics characters.

Bits 4, 5, and 6 control the placement of the two extra 32K memory banks in a 128K computer. These bits are usually reset and don't affect a 64K Model 4. You can exchange only one of the two extra memory banks with a main memory bank at a time.

Bit 4 determines which of the two extra 32K banks you want switched. Bit 5 tells the internal circuitry that you're switching a 32K bank, and bit 6 determines whether the bank selected will shadow the first or the second of the first two 32K banks. Bit 6 is reset for the top 32K (8000-FFFF hex), and set for the bottom 32K (0000-7FFF hex).

Bit 7 selects the 1K page on which screen memory starts. When you set this bit in Model III mode, the screen begins at the second 1,024 bytes in the 2K of screen memory, giving the Model III a second page of screen memory. When you reset this bit in Model 4 mode, the screen twists into a strange format: PRINT@1024 becomes the PRINT@0 position and vice versa.

Although you can use these functions on a Model 4 in Model III mode, programs using port 132 won't work on a regular Model III. One of the few advantages of using a Model 4 in Model III mode is that you can share the port with TRSDOS.

Screen Control for Machine Language

Machine-language programmers don't have to use address 120 to store port 132's value because the language gives them direct control over the machine. Configuring port 132 is no problem: Simply load the A register with the value you want and invoke an Out 132 command with A. However, TRSDOS 6.0 has many enabled interrupt vectors (especially relating to the cursor and keyboard) that will change port 132's format, making the screen inaccessible again.

You can use disable interrupts (DIs) to eliminate this problem as long as you don't use TRSDOS 6.0 routines. But, if your program relies on any of these routines, only invoke a disable interrupt before directly accessing the screen. You can enable the interrupts again with an enable interrupt opcode after you use the screen.

Because of the instability of the memory area for F400-FFFF hex, and because of TRSDOS pointers, don't use this region for storage of machine-language programs. Keep these routines below F400 hex and set memory size with a Clear statement.

The Formatted Input Routine

The Program Listing shows a subroutine (lines 10000–10200) for Model 4 Basic that uses the techniques I've discussed. This routine acts as a formatted Input statement that allows only a certain number of characters per field. Model 4 Basic is fast enough; you don't need machine language.


The heart of the routine is the array M\$, which is dimensioned into the number of fields you want. The program points each field into screen memory so that printing an element of M\$ returns a string of characters from the indicated field. This provides a useful way to manipulate the fields in Basic. Basic doesn't allow System and Open commands while the screen is accessible, but once you open a file you can use the Get, Put, Close, and Field commands with an accessible screen; however, I don't advise doing so.

This collection of fields is called a mask. It fits over the screen and provides invisible slots or fields to or from which you can write or read data. The mask doesn't interfere with anything on the screen.

A Basic program references each field by its assigned element number. Use the fields only while the screen is accessible; otherwise, you can lose Basic pointers or put the wrong data in the field. You must make changes in a field with PEEK, POKE, LSET, or RSET commands to ensure that the referenced field points at the screen. Changing pointed strings without these statements causes Basic to relocate them out of screen memory.

GREAT IDEAS IN A DISK





GREAT IDEAS IN A CASSETTE

NOW, you can load the major programs from 80 MICRO—automatically.

LOAD 80 is a collection of the major programs from each issue of 80 MICRO including: tutorials...utilities...games ...home-hobby applications...word processing programs... and more. Each program is on a formatted disk or cassette and ready to run...saving you hours of key-in time. And Model III users can now run LOAD 80 automatically—our new disk transfer system eliminates conversions.

For less than \$2.00 per program LOAD 80 gives you a library of over 100 quality programs in just 12 months-delivered to your home each month

Plus, a year's subscription to LOAD 80 saves you nearly 30% off the single disk or cassette price—that's enough for a year's subscription to 80 MICRO.

Your LOAD 80 comes complete with user support. Just call 1-603-924-9471 any business day and you'll receive prompt assistance from our LOAD 80 staff and the 80 MICRO Technical Editors.

To get your time-saving subscription or monthly issue of LOAD 80 call toll free 1-800-258-5473 (in New Hampshire dial 1-924-9471). Or fill out this coupon and send it in today.

YES!	Save	me	time.	Save	me	money	with	LOAD	80
Annual Control of the	And the last of the								

- ☐ YES! I like saving time and money. Send me a year of LOAD 80 on disk for \$199.97.
- YES! I need this time saver and want to save 30% off the single cassette price. Send me a year of LOAD 80 on cassette for \$99.97.
- ☐ YES! I want LOAD 80 to save me money. Send me this month's LOAD 80 disk for \$21.97 which includes postage and handling.
- Of course! I'd be a fool not to order. Send me this month's LOAD 80 on cassette for only \$11.47. That includes postage and handling.

Foreign airmail please add .45¢ per item or \$25.00 per subscription. U.S. funds drawn on U.S.

☐ Check/MO ☐ MC ☐ Visa ☐ AE

Signature Name

Address

State L8409

LOAD 80



80 Pine Street * Peterborough, NH 03458

Lines 10-104 of the Listing are an example program using the formatted Input routine. When you run the entire program, the screen displays eight field names; five underline marks follow the field named Account #. A fast-blinking cursor rests on the first character of the field. You can type in a value for the field, or push the up- or down-arrow key, control-X, or the enter key. The special keys stop the update on the current field and return from the subroutine with a value in F showing which key you pressed. If the cursor still sits on the first character, the field is left unchanged; otherwise, the new data remains.

Depending on which key you press, the program either ends or updates the next field. The up-arrow key returns the program to the previous field, and the enter or down-arrow key advances it to the next field. Using these keys, you can change all the fields. Control-X takes you out of the update mode. In real applications, the program would probably return to a menu after you pressed control-X, but in this example the program ends.

Line 10 of the program clears the screen and dimensions M\$ to eight

```
10 CLEAR, -3073:CLS:DIM M$(8)
20 FOR I=1 TO 8: READ X,Y,X$:PRINT@Y-LEN(X$),X$;:Y=Y+63488!
30 V=VARPTR(M$(I)):POKE V,X:POKE V+1,Y-INT(Y/256)*256:POKE V+2,
         INT(Y/256):NEXT
 40 PRINT@0, "THIS IS A SAMPLE MASK OF EIGHT FIELDS";
50 I=1
 60 GOSUB 10000
 70 I=I+F:IF I<1 OR I>8 THEN I=I-F
## 1-1-FF: IT 10 OK 120 THEN 1=1-F

### 150 THEN END ELSE 60

### 100 DATA 5,170, "Account*",20,250, "Name:",30,330, "Address:"

### 102 DATA 15,410, "City:",2,490, "State:",5,570, "Zip Code:"

### 104 DATA 64,730, "History:",64,810, "Comments:"

#### 10600 '**** Routine INPUT@

### 10600 The Proceedings of the Proceedings of the Proceedings of the Procedure of
 10002 'I...subscript for masking array M$
 10004 'flag showing movement status...F
 10006 'resulting data contained in...X$
 10010 POKE &H78,142:LN=LEN(M$(I)):PS=1:PRINT CHR$(15);:X$=M$(I)
 10015 AD=0:X=VARPTR(M$(I)):AD=PEEK(X+1)+PEEK(X+2)*256:LSET
                   M$(I) = STRING$(LN, 95)
 10100 X=PEEK(AD):POKE AD,X+128:POKE AD,X:I$=INKEY$:IF I$=""
 THEN 10100
10110 IF I$>=" " AND I$<="z" THEN POKE AD, ASC(I$):IF PS<LN THEN
                  PS=PS+1:AD=AD+1: GOTO 10100 ELSE 10100
 10115 IF IS=CHR$(8) THEN POKE AD,95:IF PS>1 THEN PS=PS-1:AD=AD-1:
                  POKE AD, 95: GOTO 10100 ELSE 10100
 10117 IF IS=CHR$(24) THEN F=0:GOTO 10150
10120 IF IS=CHR$(13) OR IS=CHR$(10) THEN F=1:GOTO 10150
 10125 IF I$=CHR$(11) THEN F=-1:GOTO 10150
 10130 GOTO 10100
 10150 IF PS=1 THEN LSET M$(I)=X$:GOTO 10200
 10155 IF PS=LN AND PEEK(AD)<>95 THEN 10200
10160 X$=M$(I):LSET M$(I)=LEFT$(X$,INSTR(X$,CHR$(95))-1)
 10200 X$=M$(I):POKE &H78,135:PRINT CHR$(14);:RETURN
```

Program Listing. Sample program using the formatted Input routine.

DISK-N-DATA EDUCATIONAL SOFTWARE AND DISKS

SYNCOMBULK DISKETTE LIFETIME WARRANTY

SYNCOM diskettes with a lifetime warranty High quality packed in polybages of 10 with TYVEC envelopes, Labels and Hubring, 100 % errorfree with a Lustrum Finish, a new process that enhances electrical performance, High PlayBack signal, low noise, syncom has a increasing media life, a Quality Disk

SSDD ea-°439 DSDD ea-51/4 Qty 20

MICROPHS A name in Educational Software dedicated to education Microphs Program designed for use on: Apple IIIIe, IBM PC, Radio Shack TRS-80, Commodore 64, PET/CBM, VIC 20

Physics ● Chemistry ● Calculus ● Probability ● Scholastic Aptitude Test Analogies, Mathematics, Vocabulary • Physical Science • Spelling • Jr. & Sr. High Mathematics • School Attendance System ● Exam Analysis ● Exam Generating System ● Library Management System ● Rolladex System Mail List / Telephone Directory ● Recreational Word Games EDUCATIONAL CATALOG \$1.00 Free with Order

Flexible Disk Tray

51/4 with Key Locking Lid 40 Disks capacity \$22.55 90 Disks capacity \$37.80 Almond Color base with clear top. Plastic Dividers which snap lock in Each file tray has a key locking lid.

Vinyl Storage Sleeves

for three ring notebook 51/4 2-Disks per page Catalog Cards included Minimum order 20 pages Ea. 59⁴ \$1.50 Shipping

DISKS-N-DATA 153 Kings Highway Brooklyn NY 11223 **Educational Software** and Disks

Shipping 5% Diskette Add \$3.00 per 100 or Fewer Diskettes C.O.D. orders, Add \$3.00. New York customer, Add 8% \selfmark Tax Payment Money orders, Bank Check Payment Money orders, Ba Per Check Nationwide 1 800 842 5400 In New York 1 212 837 7563

JUKI LETTER DUALTY MODEL 6100

Word Processing and

Graphic Functions Printing Speed of 18 cps 100 Character Daisywheel, 10/12/15 Pitch Compatible to IBM, Apple, Osborne, Kaypro, TRS-80 Model III and 4, etc. Proportional Spacing Mode Utilizes IBM Selectric Ribbons

CHRISIMAS SPECIALS

JUKI 6100 (P)

DISK-PPCK & 24, 5 1/4 DISKETIES DUST FREE \$40 STORAGE BOOK

LIST SEPT-DEC

PRINTERS JUKI PRINTER (P) JUKI PRINTER (S) 459 528 PLOTTERS MANNESHANN TALLY
HTC-P3P 3Pen 8Color,
8JN Plotter, Parallel
Interface
HTC-P3S 3Pen 8Color, 695 BIN Plotter, DISK-PACK HOLDS 24 5 1/4 DISKETTES BOOK 17

5 1/4 BULK DISKETTES HIN 25 81.28 BOX OF 18 min 3 boxes

DRIVES
BEAR 5 1/4 TANDON 48TRACK
DRIVES 5ms OR TEAC 1/2 HI
SINGLE HEAD DRIVE
THEGADISK TRS88 18H APPLE
5H8(FORMATED) 169 999 I BMB (FORMATED)

UNINTERRUPTIBLE POWER
SENTRY LINE U.P.S.
188 HATT 28 MIN POWER 249
288 HATT 38 MIN POWER 319
488 HATT 18 MIN POWER 379
PRICES ARE SUBJECT TO CHANGE

MAY. C

\$459

P.O. BOX 2024 FALL RIVER, MA 02722





617-675-3944 ORDER & INFO. 5PM TO 10PM 800-821-5226 EXT.405 ORDER DESK ONLY

Orders on Visarhaster Card (ADD 3%) Money order on certified chec PRICE does not include shipping charges, he ship UPS. Company & Person Check must clear, Returns call for RA & MA Resident ADD 5% SALES TAX

fields. Lines 20 and 30 form a Read loop that prints the field names and points each field in the mask to the screen.

The Read statement contains three variables. X is the length of the field referenced by I. Y is the PRINT@ position of the field, and X\$ is the name of the field. The program prints the field name before the first character of the field. The last part of line 20 converts Y, the PRINT@ position, to its equivalent screen memory address.

Line 30 takes the VARPTR of the field and assigns the current field length X. Then the program points the field to the position in Y. The Next statement completes the loop.

The VARPTR function returns the location in memory where Basic describes the variable within VARPTR's parentheses. This location on string variables (the only kind I'm concerned with here) is the length of the string. POKEing another value into this address changes the length of the variable. The next 2 bytes form the address of the starting byte of the variable's data. By POKEing new values into these bytes, line 30 moves the string variable's data location to the screen.

One word of warning: Basic might execute several statements of your program's code before responding to a screen mode change.

Line 50 determines that field 1 is the field the subroutine updates. Line 60 calls the routine, and line 70 processes the result.

The variable I, which points to the field the program updates, is added to the flag in line 70, providing an easy way to select the next field you want updated and a way to check for an out-ofbounds value. F is zero if you press control-X in the formatted input routine. If the up-arrow key ends the routine, F is -1. If the down-arrow or enter key ends the routine, F is 1. By adding F to I, you automatically point I to the next field to be updated. Conversely, if I goes out of bounds, subtracting F from I corrects the error. You can create a

wraparound effect with the right formula in this line.

If you need to validate a field, the formatted input routine returns the current value of the selected field in X\$. X\$ isn't pointed at the screen, so you don't have to worry about it. If you want to change the value of a field, you can print the new value to the correct position on the screen, or you can make the screen accessible, LSET or RSET the value into the field you want, and switch the screen back.

One final word of warning: Basic might execute several statements of your program's code before responding to a screen mode change. That could cause you to access the wrong memory bank, especially when you use LSET and RSET commands. You can force Basic to accept the new screen configuration by immediately following a POKE 120,x statement with an OUT 132,x—where x is the value of the port configuration. Lines 10010 and 10200 of the Listing demonstrate this proce-

You can write to Seth Monger at Route 4, Box 1075, Roseburg, OR 97470.

The Truth about those Low-Priced **Diskettes**



SYNCOM

You've seen them. Ads that scream "Diskettes! Only \$1.20 each!" But what else do they tell you? Not much. They usually neglect to tell you who makes them. And what about the quality? Or the guarantee. Or the fact that you can only buy them in quantities of 500 or more.

At Bill Cole Enterprises, we believe you can escape those high-priced \$3.99 apiece floppies without sacrificing quality. Our diskettes are made by Syncom*, a recognized competitor in the field. They are certified 100% error-free, come with a Lifetime Guarantee, a reinforced hub ring and a Write-Enable Notch. They come in a Tyvek* envelope to prevent against static charge and meet all industry standards (ISO, ECMA, ANSI, JIS). They are certified noise-free. They come shrink-wrapped, 10 to a polybag. Labels are included. The price? Just \$17.00 for a pkg. of 10. (SS, DD) Why so low? You pay only for the diskettes, not the fancy wrappings. Try them. We're sure you'll be satisfied.

			Price per Package	
No.	Item	1-10 Pkgs.	11-24 Pkgs.	25-40 Pkgs.
#626	51/4" SS, DD	\$17.00/pkg.	\$16.00/pkg.	\$15.00/pkg.
#627	51/4" DS, DD	22.00/pkg.	21.00/pkg.	20.00/pkg.
(EACH	PKG. CONTAINS	10 DISKETTES)	Call For Higher Q	uantity Pricing

TERMS & CONDITIONS

A minimum of 10.00 is required, not including shipping. Prices effective 5/1/84 and are subject to change without notice. Automatic credit is extended to Federal agencies, but to keep our prices competitive, we must request payment with order from all other individuals and institutions. No. C.O.D. orders accepted except for freight charge. No merchandise may be returned without prior written authorization from this office. Merchandise ordered in error or not wanted is subject to a 25% restocking charge Defective material replaced at no charge. All returns limited to a merhandise credit only. Mass. residents add 5% sales tax



EXECUTE: Bill Cole Enterprises, line.

P.O. BOX 60 • DEPT. 80/9 • WOLLASTON, MA 02170-0060 (617) 773-COLE • (617) 963-5510



We carry a COMPLETE line of computer supplies. Ask for our Free Catalog #C2

VISA

Parallel Printer Buffer: Set Your Computer Free

he fable of the tortoise and the hare parallels the relationship between most computers and printers. Computers are relatively fast, especially when compared with the printers to which they are connected. If, like me, you do a lot of writing, you can appreciate how slow printers can be. A slow printer also slows down the computer since you can't use the computer while it sends information to the printer. The computer only sends characters to the printer as the printer accepts them. Printing out a column text in my printer's correspondence-quality mode can easily take a half hour or more, a half hour when I'd like to be using my computer for other things.

Enter the buffer. A printer buffer receives characters from the computer and stores them in its memory; it then sends them to the printer as the printer can accept them. With a printer buffer, it takes only seconds for your computer to send out a large print file, letting you use your computer for other tasks while your information is printed. If you use your computer for printing information regularly, and if your computer time is valuable, a printer buffer can quickly and easily pay for itself.

While many printer buffers are on the market, it's considerably more economical to build your own. This month's column will delineate the construction, while next month I'll describe the operation of the printer buffer.

Printer buffers vary in type and character storage capacity. There are two primary types of printer buffers: serial and parallel. Serial printer buffers are for systems using an RS-232C port for computer-to-printer communications. Parallel printer buffers serve systems using a Centronics-type parallel interface for computer-to-printer communications. Nearly all parallel printers on the market, including those from Radio Shack, use the Centronics interface. Since the parallel




Photo. Completed printer buffer board.

interface is somewhat more common than the serial interface for external communications (and particularly since my own system uses a parallel interface), I've chosen to make a parallel printer buffer. Memory size varies considerably among printer buffers. Some start at 8K or 16K RAM, and some can handle 128K RAM or more. Since 64K dynamic RAMs have been dropping in price lately, I put 64K of RAM into my buffer: more RAM than my computer itself has.

This project, unlike previous projects, isn't specific to TRS-80s. Since the Centronics parallel interface is an industry standard, any system using this interface can use the printer buffer described here.

Parallel Interface Communications

Before I get into a further description of the printer buffer, I'll consider how a parallel printer interface works, and the timing behind it. Table 1 shows the pinout and signal names for a standard 36-pin interface connector. Lines 2-9 are the data lines, low-order to high-order, respectively. Line 1, the Data Strobe, indicates to the printer

when a new character is available on the data lines. Line 11, the Busy line, lets the printer indicate its ready status to the computer. If this line is high, the printer is busy and cannot accept any characters.

Line 10, Acknowledge, is a signal from the printer to the computer to acknowledge receipt of a character. Other signals indicate various printer status and fault conditions, acts as signals, grounds or power lines, or reset the printer. You won't always implement all of the signals.

To construct a project like this, you should understand the handshaking and timing between computer and printer. Handshaking refers to special control signals used to indicate when information is available and to signal receipt of information. In the parallel printer interface, the Data Strobe and Acknowledge signals are handshaking signals. As the timing diagram in Fig. 1 indicates the data is first put onto the data lines to the printer (lines 2-9). The computer then drops the Data Strobe line (line 1), and keeps it low for at least 500 nanoseconds (ns). The falling edge of Data Strobe makes the



NOW the One Person Who Cares Most About Your Computer Can Protect Its Data —

YOU!

Introducing... Memory Minder from J&M Systems
The most advanced disk drive testing program on the market.

Until recently, only trained technicians using special equipment could check your disk drives for potential or actual problems. But now, thanks to major breakthroughs by J&M Systems, Ltd. and Dysan Corporation, YOU can be your own computer's technician.

Memory Minder is the most comprehensive disk diagnostic program available for microcomputers. With Memory Minder, you can periodically test disk drives to monitor long-term drift of head alignment, index hole timing, spindle speed, directional seek, and many other parameters. Then, if your head is out of alignment, Memory Minder can accurately align it once again. Early detection and correction of these problems will help protect you against costly data loss and down time.

And with Memory Minder, you don't need a technical background to perform these tests. Simply follow the easy instructions in the manual or on the screen's menu. Now you can

use state-of-the-art software to care for your hardware.

Memory Minder is currently available for IBM, TRS-80, Kaypro and Sanyo systems. Only from J&M Systems. Prices start at \$79.



137 UTAH NE ALBUQUERQUE, N.M. 87108 505/265-1501



6 I would give Lazy Writer my highest recommendation. This is a word processor with sufficient flexibility for any task you care to throw its way, and with sufficient ease of use for virtually any environment. Lazy Writer is one of the good ones. 9 ON-LINE TODAY June, 1984

for Model I/III, Model 4, Max-80, VID-80

NEW proportional spacing and download characters for Epson FX-80 and LQ1500

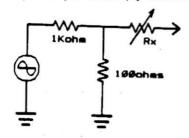
\$29 9

Lazyfont

If you can write an LPRINT statement, you can use the new BASIC version of LazyFont. Created as a driver for Lazy Writer, LazyFont can now be used by itself or combined with any BASIC program to print custom graphics. Create your own, use GEAP fonts, or use the eight FREE FONTS that come with LazyFont. Comes on mini MULTIDOS.

NEW ELECTRONIC FONT

An electronic symbol set and library of over 40 standard schematics print easily. Modify or make up your own.



BASIC version LazyFont \$49.95 electronic symbol set \$49.95

Send for FREE information

AlphaBit Communications, Inc. 13349 Michigan Ave. Dearborn, Michigan 48126 (313) 581-2896 476

MasterCard / Visa Accepted

PROJECT 80

printer's busy line go active (high) within 400 ns, and the rising edge of Data Strobe makes the printer's Acknowledge line go active (low) within 400 ns. The busy line stays active until the printer call accepts another character. The Acknowledge line stays active for an indefinite period of time, usually until the printer reads the character into its own processor.

You must design the hardware to meet these interface timing requirements. The printer buffer must provide the necessary hardware to act like the printer portion of the timing as well as the computer portion. Fortunately, there are devices available to make this a relatively simple task.

*Direction to or from printer

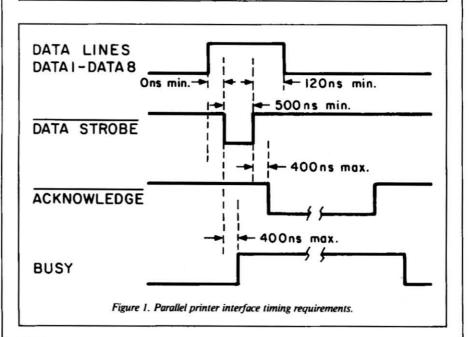
The 8255A Parallel Peripheral Interface

I used the Intel 8255A parallel peripheral interface (PPI) in two previous "Project 80" projects, but they involved using the PPI's Basic input/output (I/O) mode (Mode zero). The 8255A, with its 24 I/O lines, has three operating modes (zero, 1, and 2). This month's project uses the strobed I/O mode (Mode 1). This mode of operation provides handshaking lines similar to those involved with the parallel printer interface, thus making it an ideal chip for the job.

Figure 2 shows a block diagram of the 8255A, indicating how I used the

Pin Number	Signal Name	Direction*	Description
1	Data Strobe	To	Synchronizes data to the printer
2-9	DATA1-DATA8	To	Printer data bits
10	Acknowledge	From	High to low = completion of data input
11	Busy	From	High = data cannot be received, low = OK to receive data
12	Paper End	From	High = out of paper
13	Select	From	High = printer selected
14, 16, 33	GND		Signal ground
17	Chassis GND		Chassis ground
18	+ 5 V	From	Low current supply
19-30	GND		Signal returns for 1-11
31	Input Prime	To	Printer reset
32	Fault	From	Low = printer fault
15, 34, 35, 36	unused		

Table 1. Centronics connector pinout.





Prepares in seconds!

When we say Instant Assembler is fast we aren't kidding it will assemble 10K of object code in just 8 seconds! In addition, source code is stored in a compact format that allows you to write programs nearly three times as large as other assemblers in the same amount of memory (it will also load and save conventional format source files). It will detect syntax errors as source is entered and will not accept an illegal instruction! It will assemble to disk tape or directly to memory for immediate debugging with the built-in debugger. The debugger will step through your programs one instruction at a time, showing each disassembled instruction and its effect on the registers and memory. All of this adds up to the fastest development system you can buy. It also produces relocatable code modules that can be saved on disk or tape and linked together in memory for large or modular assemblies

Instant Assembler includes several programs. The assembler contains the editor and built-in debugger. A linking loader is included in several versions for different memory sizes. A stand-alone version of the debugger is also included which can be relocated in memory and has commands to single step, set breakpoints, display or alter registers or memory, find bytes or words, disassemble. and convert between hex and decimal numbers. Instant Assembler comes with a comprehensive 65 page instruction manual with many examples. An inexpensive demonstration version is also available with the manual for preview before purchase. The prog rams are available for the Model 1 and 3. Improved versions for the Model 4 and CP/M will be available soon

TAPE INTASM 2.1 DISK INTASM 21 DEMONSTRATION VERSION ON DISK \$5.00

INSIDE LEVEL II

This book is a comprehensive reference guide to the Model 1 and Model 3 ROMs which allows the machine language programmer to easily utilize the sophisticated routines they contain. Concisely explains set ups, calling sequences, and variable passage for number conversion arithmetic operations, and mathematical functions, as well as keyboard, tape, and video routines. In addition, the 18 chapters include a large body of other information useful to the programmer. 80 Micro said "The book has no flaws, it is a perfect gem." Byte Magazine said "I recommend this book to erious machine language programmers INSIDE LEVEL II

TELCOM

Mumford Micro offers two telecommunications programs TEL-COM I has most of the features needed to communicate with bulletin boards, time share systems, or for file transfers between two disk-based micros over moderns or direct wire. It is menu driven and extremely simple to use TELCOM II is an expanded version of this program for the most demanding telecommunica tions applications. The terminal mode has an expanded command set for loading, transmitting, and viewing the memory buffer. It has 10 different programmable messages that can each be sent with a single command and 5 different character translation tables. TEL COM II also supports the LYNC protocol which will automatically detect and correct errors in transmission. Files can be sent to or fetched from an unattended computer. The instruction manuals for both programs are available separately for \$5 to help you decide which program is best suited to your needs

TELCOM I (Model 1, 3, or 4)\$39.95

Write for our catalog of other programs including: CLONE to duplicate system tapes RESQ2 cassette zapper for damaged tapes M machine language Fast Fourier Transform. CASM48 cross assembler for the 8748 family TRS-80 to Compugraphics MCS typesetter interface.

ORDERING: Specify Model 1, 3, or 4. Include \$2.50 for postage and handling. California residents add 6% sales tax. Usa. Mastercard, and COD orders ate accepted

MUMFORD MICRO SYSTEMS

Box 400-L. Summerland, CA 93067 (805) 969-4557

Quality software since 1978

PROJECT 80

signals for this particular application. As shown, the eight Port A lines (PA0-PA7) receive the character data from the computer. The PC4 bit connects to the computer's Data Strobe output signal. The data bits on the Port A lines are latched into the 8255A when the PC4 bit goes low. The 8255A will then raise its PC5 line (IBF-input buffer full) within 300 ns of the falling edge of PC4. The PC5 line, then, generates the busy signal and sends it to the computer. Within 300 ns of the rising edge of the PC4 line, the PC3 line (INTR-interrupt request) goes high. You can invert this signal to generate a Z80 interrupt, as well as send the Acknowledge signal to the computer.

When the Z80 services its receive character interrupt, it will read the latched character in the 8255A Port A. Reading the value will make the PC3 line (INTR-acknowledge) and the PC5 line (IBF-busy) go inactive, getting the 8255A ready for another character. This completes the communications requirements for the computer-to-buffer interface.

The second section of the 8255A shown in Fig. 2 is used for buffer-toprinter communications. The Port B lines (PB0-PB7) transmit character data from the buffer to the printer. When the Z80 writes a value to Port B of the 8255A, it latches the value internally and also appears on the Port B output lines. The Data Write operation also makes the PC1 line (OBF/output buffer full) go active (low). This signal triggers a digital "oneshot" (74LS161) to generate a low pulse of approximately 1.6 microseconds (us). This pulse is sent to the printer as the Data Strobe signal.

If the printer is operating properly, it should respond with an active (low) Acknowledge signal, which is connected to the 8255A PC2 line (ACK/). When the 8255A sees the PC2 line go low, it makes the PC1 line (OBF/) inactive. On the rising edge of PC2, the 8255A sets PC0 (a second interrupt request), which you could use to interrupt the Z80, although I don't use it in this system. This completes the communications between the buffer and the printer.

Parallel Printer Buffer Functions

As shown in Fig. 3, the buffer has 64K dynamic RAM, up to 4K of ROM, two flip-flops, a Z80 micropro-



Soft sector 51/4" flexible diskettes

Double Sided Double Density

 Complete with hub reinforcing rings, Tyvek sleeves, color coded user labels, and write protect tabs.

Quality you expect at a price you don't.

Proven quality at a great price. BECK offers you a full satisfaction money-back guaran- you can't lose! If you like the quality of 3M, Dysan, Verbatim, et al, you'll like BECK.

- Satisfaction, Money-Back Guarantee
 100% Certified, 100% Error-Free
- Full 7-Year Warranty
- Tested and Retested 21 Times to 42 Rigid Specifications
- Meets or Exceeds ANSI Standards

For IBM, Apple, TRS, and 97% of popular computers

> Order Toll Free 1-800-232-5634. Available in 25-Pack only plus freight. Bulk product inquiries welcome.

COD's CASH ONLY Corp. Accts Welcome





Order Now Toll Free Door to Door in 48 hrs.

1148(0)(0)**-BECK**1M12G1

(In New Hampshire call 924-3821)

PROJECT 80

cessor, line buffers, and an 8255A PPI. A clock generator circuit generates the Z80 timing clock, and resets circuitry for power-up or pushbutton reset.

If you're familiar with the Z80, you'll notice something peculiar about the amount of memory on the board. Since the Z80 has only 16 address lines, it can address up to 64K (216) of memory, but the block diagram shows 68K (if you use a 4K ROM). When designing the board, I had a few memory options. I could have maintained my total memory, including RAM and ROM, at fewer than 64K, keeping things somewhat simpler, at least conceptually. Another option was to stay with my 64K RAM and 4K ROM, with 4K RAM inaccessible to the Z80. Thus, 4K ROM would be available, but only 60K RAM would be available.

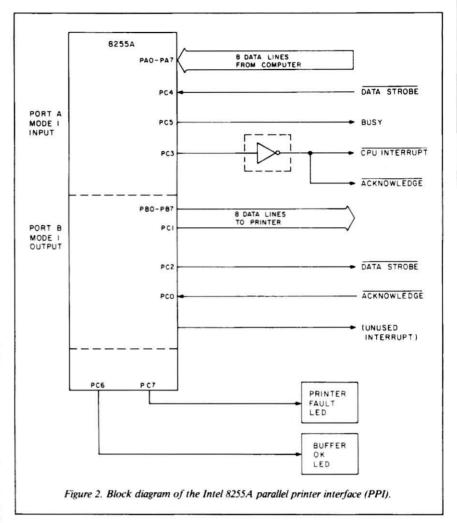
Although 60K RAM is still a considerable amount of storage memory, it seemed a waste not to use all of the board's available memory. I decided on a design that broke the Z80 address space into four 16K blocks. I set aside the bottom 16K (addresses 0000 hex-3FFF hex for ROM space. The Z80 boots from location 0000 hex, so the buffer control program must start there

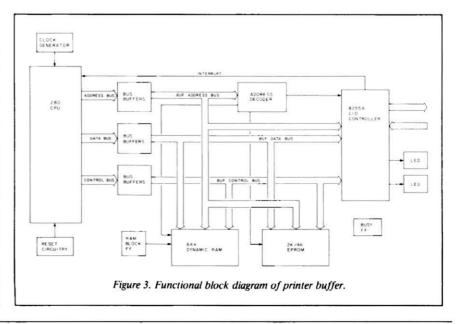
I use the three remaining 16K memory blocks for RAM, resulting in only 48K of RAM; the bottom 16K do not appear in the addressing space. To make the unused RAM available, I include a flip-flop (74LS74) for RAM "block select" (see Fig. 4) that lets the unused 16K block appear in the upper 16K byte (0C000 hex-0FFFF hex) address space, under software control, swapping out the 16K of RAM that normally reside there and giving the Z80 access to the full 64K RAM—

IC Number GND VCC Number of Pins UI 11 U2, U3, U4, 20 20 U7, U22 U6 26 40 118 12 24 24 U5, U10, 14 14 U23-U31 U9, U11. 16 16 U12, U13 U14-U21 16 16 Table 2. IC power pins.

though only 48K are directly available at any given moment. Since the 16K of address space set aside for ROM space is far more memory than a printer buffer needs, I include only one 24-pin ROM socket—for up to 4K of ROM. Since the printer buffer is a general-purpose computer programmed for a

Continued on p. 110





INTERACTIVE SOFTWARE

YES! Finally, truly interactive software. Lies dormar ded. Activated, not only from the Dos and Ready until needed. Activated, not only from the Dos and Ready prompts, but also from within most programs by entering control keys in response to input or inkey. On exit, returns to original spot in the calling program. All data stays intact. That's interactive!! EZ loading/automatic relocation/100% machine language/use only 3.1K memory each/includes complete manual. MOD 1/III/IV (MOD III mode). They run under Trsdos/Ldos/Newdos + /Newdos 80 & others. run under Trsdos/Ldos/newdos + / newdos oc oc outling Disk format:Trsdos1.3/2.3 Req: 2 drives or 1 drive and copy utility

INTERPRINTER

No longer will you find yourself in the all too common situa tion of having entered large amounts of data only to find that your printer is incorrectly set. Gives nearly complete control over your EPSON* printer: print modes, line feeds, variable line spacing, form feed, form length, and more. Interactive. Menu driven. Even allows printing of messages

INTERCALC

Ever been in the middle of a financial program only to find that your kids "ran off with" your calculator or that the batteries ran down? No problem if you have INTERCALC. the interacive calculator. Double precision. Multifunction .*.// continuously displayed Even remembers and displays last number entered

\$29.95 each or 2 for \$49.95

Order Now Price Increases \$5.00 10/30/84 State Model Add \$2.00 S&H each Make checks or money orders payable to:

VISA

COMIROL



DATA SYSTEMS P.O. Box 151 Asbury Park, N.J. 07712

N.J. Residents add 6% Sales Tax -404 *Epson is a trademark of Epson America

spoolutil

SPOOL MANAGEMENT LITTLITY FOR TRS KENT

Easy to use menu driven program which allows you to manipulate the reports waiting for printing in the spool queue.

with spoolutsi you can:

cancel printing change print sequence

Requires no knowledge of Kenis commands.

SAVE TIME . . . SAVE PAPER . . . SAVE MONEY

usermenu

USER FRIENDLY MENUS FOR THS-XENIX

friendly menus for each use

flun lenix commands and application programs by making menu selections.

Improve system security by limiting user access

Keeps logs (optionally) on all user activity.

o programming is required!

both for \$185 spoolutil \$99 USER BERTU \$99 OF

SDETWORE DNE 985 Torrey Hill Drive Columbus, Ohio 43228 (614) 279-8493 V150

MasterCard

- BO

LETTER - WRITER WORKS for YOU 383

DISK VERSION

ARE YOU BUYING THE "BEST" SOFTWARE?

it be used without training? it well rated by a test lab?
you return it for a refund? - Can you return it

can use your training, as noted in the Allenbach SOFTWARE REPORTS tests which rate the machine code L-W with "A"s for:

DOCUMENTATION. EASY USE

YOU can create form letters & labels even ADD / SUB bookkeeping columns.

L-W is REPLACING old CODE-MODE cotrolled word processors with a new NO-CODE typing and editing system.

YOU GET "EXTRA" FEATURES with a L-*Legal Paper Line Numbers *Display is same as Printout *All MODEL I users can see and print upper / lower case. DISK FEATURES: *Graphics* Mass Mailer *Insertion Phrases *Special Printing.

MODELS 1, 111/IV. We pay tax/USA postage

TAPE \$23.99 (Basic features, 16K min) DISK \$37.99 (More features, 32k min)

your L-W for (3) MONTHS. satisfied return it. We make refunds, less \$3.50 for our shipping costs.

ASTRO-STAR ENTERPRISES

5905 Stone Hill Dr.

CAPACITY

LARGE

ACITY

CAP

LARGE

Rocklin, CA 95677

E (916) 624-3709

LARGE CAPACITY **ACCOUNTING PROGRAMS**

Model 1, 3/4, LNW, LOBO

ACCTS RECEIVABLE \$149.95

5000+ CUSTOMERS - 15000+ TRANSACTIONS BALANCE FORWARD 99 TRANSACT CODES 30-60-90-120 AGED. STATEMENTS SHOW DATE/INV#/DESCRIP/AMT/WITH AGEING) SELECTIVE FINANCE CHARGES & RATES FAST ENTRY POSTING W/AUDIT REPORT SUB-ACCTS % OF CREDIT LIMIT, DATE OF LAST PAYMENT SALES ANALYSIS LABELS

GENERAL LEDGER \$149.95

400+ ACCTS - 5000+ TRANSACTIONS/MONTH

NO OTHER SYSTEM OFFERS.

- REPORT FLEXIBILITY/CAPACITY
- DEPARTMENT P& L(UP TO 9)
- USE 100+ SUB-TOTALS
- STATEMENT OF CHANGES (ASSETS)
- PERCENT P& L + ACCOUNT DETAIL

ACCTS PAYABLE \$49.95

BALANCE FORWARD, 99 TRANSACT, CODES 30-60-90-120 AGED CHECK WRITER DATE/INV#/DESCRIP/AMT(WITH AGEING) FAST ENTRY. POSTING W/AUDIT REPORT

BUY ALL 3 FOR \$250.00

OPTIONAL A/R INVOICING \$50.00 HARD DISK VERSION \$50.00 EACH

REWRITE Labels 9.95 per 100

reusable diskette labels Never Peel Off Another Disk Label SEE MARCH '84 NEW PRODUCTS SECTION IN 80-MICRO

H. D. P. -355

2366 Lincoln Oroville, CA 95965 916 - 533-5992

Demo Disk & Manual © \$20.00 ea. Program

Shipping & Handling VISA or M/C

A SASTEM LANGE CAPACITY SYSTEM



Unbeatable Prices!

- PURE RADIO SHACK EQUIPMENT
- RADIO SHACK WARRANTY ON ALL RADIO SHACK EQUIPMENT
- OUR MASSIVE TRS-80 INVENTORY **GUARANTEES YOU PROMPT SHIPMENT**
- WE SPECIALIZE IN MODEL 16 XENIX
- SELLING TRS-80 COMPUTERS SINCE 1978
- MAJOR CREDIT CARDS ACCEPTED
- NO SALES TAX COLLECTED ON OUT-OF-STATE SHIPMENTS (NJ RES. ADD 6%)

· MODEL 100 · MODEL 16 · UPGRADE EL 16 MODEL 12

PRINTER DRIVERS

Make Model III / Model 4 Superscriptsit compatible with your favorite printer Printer drives available for Epson, OKIData, Gemini, and most other popular printers

FPSON OKIDATA GEMINI

C. ITOH

AC

LARGE

ACITY

SYSTEM

5

WE WILL not BF

PRINTERS

UNDERSOLD!

HARD DRIVES

Radio Shack Percom and QCS hard drives for your Model III. 4. 12 or 16 CALL

MODEMS

HAYES 300 Baud \$299 \$219 HAYES 1200 Baud 469 699 SIGNALMAN MARK XII 399 249 PASSWORD US ROBOTICS

499 379 We also stock: *Apple * Fre nklin • IBM • Corona • Colum

EPSON PRINTER PACKAGE

INCLUDES: Epson FX-80 (160 C.P.S. with graphics)



Printer Stand Cs. of 1800 sheets of paper Extra printer ribbon Interface Cable

For Radio Shack TRS-80 \$698 \$499 For Radio Shack Color (Serial) \$789 \$579

ORDER TOLL FREE 800-526-5313

Inquiries/Customer Service & in N.J. 201-728-8080

Send For Free Catalog



Our Add NO. 1006-9 -133

(Located 30 miles from N.Y.C.) 15 Marshall Hill Rd., West Milford, NJ

COMPLETE HARD DRIVE \$1095.

COMPLETE PRIMARY DRIVES MODEL III IV AND IVP


TRS-80 Model III/IV 5 Meg Primary . . \$1095.00 TRS-80 Model III/IV 10 Meg Primary . \$1395.00 TRS-80 Model III/IV 15 Meg Primary . \$1695.00 TRS-80 Model III/IV 32 Meg Primary . \$2495.00

MODEL I & LNW

TRS-80 Model | 5 Meg Primary \$1145.00 TRS-80 Model | 10 Meg Primary \$1445.00 TRS-80 Model | 15 Meg Primary \$1745.00 TRS-80 Model | 32 Meg Primary \$2545.00

COMPLETE SYSTEM FEATURES


120 DAY WARRANTY
SWITCH SELECTABLE HOST
HD POWER SUPPLY
ERROR CHECKING AND CORRECTING
HD COOLING FAN
SIZE 8-1/4" X 6-1/2" X 13"
ALL DRIVES RATED AFTER FORMAT
COMPLETE READY TO PLUG IN (JUST ADD YOUR DOS)
SUPPORTS NEWDOS 80 V2.5, DOSPLUS 3.4F, 4.0A, 3.5E, IV
RIGID, LDOS, AND TRSDOS 6.0. DRIVERS ARE NOT
INCLUDED IN THE PRICE OF THE HARD DRIVE.



SECONDARY DRIVES

READY TO PLUG INTO YOUR PRIMARY DRIVE

5 Meg Secondary Drive \$695.00 10 Meg Secondary Drive ... \$995.00 15 Meg Secondary Drive .. \$1295.00 32 Meg Secondary Drive .. \$2095.00



USE UP TO 4 SYSTEMS!

ALLOWS UP TO 4 COMPUTERS TO ACCESS A HDS HARD DRIVE

Includes Master Control Unit and Cable / Host Adapters for externally connecting 2 Computers

\$995.00

MODEL 3/4 BOOT ROM \$39.95

ALLOWS YOU TO BOOT DIRECTLY FROM YOUR HARD DRIVE FOR DOSPLUS

Hard Drive Software

HARD DRIVE SPECIALIST

a division of

NEW LOW PRICES!

Model 3/4 Upgrade Kits

All Model 3/4 upgrade kits come with Tandon drives, switching power supply, all necessary cables and hardware, and manuals. All kits come with a 120 day warranty. Memory Kits and sound boards are not included and may be purchased separately.

The No Drive Upgrade Kit (everything but the drives \$215	.00
One TM100-1, single sided, 40 track drive kit \$379	.00
Two TM100-1, single sided, 40 track drive kit \$549	00.6
One TM100-2, double sided, 40 track drive kit \$459	00.6
Two TM100-2, double sided, 40 track drive kit \$699	00.6

Model I	11/4	RS232	Kit					\$69.95
(includes all int	ternal c	ables. Model 3	/4 Only)					

Model 1/3/4 Accessories

16K memory upgrade kit (200 ns, Model 1/3) \$14.95
64K memory upgrade kit (memory only, Model 4) \$62.95
64K memory upgrade kit (memory + PAL Chip \$79.95
Model 4 Sound Upgrade Kit \$19.95

Model 4 & 4P Systems

All Model 4 systems come complete with Tandon Disk Drives, RS232 Serial interface, 64K memory, manuals, sound, and 120 day warranty.

Model 4 (1) Single Sided 40 track, disk drive \$1	1425.00
Model 4 (2) Single Sided 40 track, disk drives \$1	1595.00
Model 4 (1) Double Sided 40 track, disk drive \$1	1555.00
Model 4 (2) Double Sided 40 track, disk drives \$1	1795.00
Model 4P (2) Single Sided 40 track disk drives \$1	1695.00
Model 4P (2) Double Sided 40 track disk drives \$1	1895.00
Additional 64K for Model 4	\$79.95
Additional 64K for Model 4P	\$62.95

Green	Phosphor	CRT	KIT				\$89.95
	slow or fast decay.						

Compukit Drive Controller board ... \$99.00

MODEL III TO MODEL 4 UPGRADE \$750.

Converts your Model III into a Model 4 (except for cabinet and disk drives). Includes new keyboard, 64K RAM, sound, and free installation (required). Ship us any working Model III, even if it's not all factory equipment, and get back a Model 4, in your case.

TANDON (FULL SIZE) Disk Drives

Tandon TM100-1 single sided, 40 track, bare \$169.95
Tandon TM100-2 double sided, 40 track, bare \$239.95
TANDON (Half-Height)
TM50-1 20 ms step rate, 40 track, single sided, bare \$149.95
TM-50-1 6 ms step rate, 40 track, single sided, bare \$169.95
TM50-2 6 ms step rate, 40 track, double sided, bare \$219.00
TM65-2 40 track, double sided, bare\$249.00
Single 5 1/4" power supply and case with extender \$59.95
Double 5 1/4" power supply and case with extender \$84.95
Double 5 1/4" Half Height case with extender \$69.95
2 Drive cable for 5 1/4" Drives (configured add 5.00) \$29.95
4 Drive cable for 5 1/4" Drives (configured add 8.00) \$39.95
6" extender cable for 5 1/4" Drives
SAVE \$10.00 PER CASE WITH THE PURCHASE OF A DISK DRIVE

Model 1/3/4 Software

Dosplus 3.5 (Model 1 SD/DD or Model 3/4)	\$99.00
Dosplus IV (Model 4 only)	\$99.00
Newdos 80 Version 2.0 (Model 1/3/4)	\$149.00
Mscript (Model 1/3/4)	\$79.00
Electric Webster (Model 1/3/4)	\$129.00
Microterm (Model 1/3/4, IBM PC)	\$75.00
Compukit Doctor (Model 1/3/4)	\$29.95
Super Utility 3.1a (Model 1/3/4)	\$75.00

Color Computer Accessories

DRIVE O COCO KIT WITH A TANDON DISK DRIVE	. \$349.00
Drive Controller Card and Case (limited availability)	
Wico Adapter for CoCo (Atari type joystick to CoCo)	\$17.95
HJL Keyboard (specify CoCo board rev.)	
Keytronic Keyboard	
Micronix Keyboard (specify CoCo board rev.)	\$79.95
64K RAM Kit (specify CoCo board rev.)	\$62.95
PBH Parallel Printer Adapter	

Printers & Accessories Dot-Matrix

C.Itoh Prowriter 8510, 120 cps, parallel
C.Itoh Prowriter 1550, 120 cps, parallel, 15"\$569.00
C.Itoh A-10 Letter Quality, 22 cps, parallel, 15" \$549.00
Model I, III, IV, IVP Printer Cable
Quadram Microfazer Printer Buffer, 8K. (upgradable) \$149.00
Quadram Microfazer Printer Buffer, 64K\$219.00
Quadram Microfazer Printer Buffer, 128K \$299.00

COMPUKIT CORPORATION

Dealer inquiries invited 16206D Hickory Knoll, Houston, Texas 77059 Order Line 1-800-231-6671 Local Sales and Service Line 1-713-480-6000

	D 11	D1 - B -	Part	Price
Quantity	Description	Distributo	r Number	(each)
1	Z80 microprocessor	JDR		\$3.95
4	Octal buffer (LS-TTL)	JDR	74LS244	1.29
1	Octal bidirectional buffer (LS-TTL)		74LS245	1.49
2	Hex inverter (LS-TTL)	JDR	74LS04	.24
1	Parallel peripheral interface		8255	4.49
1	EPROM $(2K \times 8)^*$	JDR	2716	3.95
1	EPROM (4K × 8)*	JDR	2732A-4	6.95
1	Hex tri-state buffer (LS-TTL)	JDR	74LS367	.45
2	DUAL D-type flip-flop (LS-TTL)	JDR	74LS74	.35
1	4-bit counter (LS-TTL)	JDR	74LS161	.65
2	Quad 2-to-1 mux (LS-TTL)	JDR	74LS157	.65
3	Quad 2-input OR gate (LS-TTL)	JDR	74LS32	.29
2	Quad 2-input AND gate (LS-TTL)	JDR	74LS04	.24
1	DUAL-AND-OR-INERT (LS-TTL)	JDR	74LS51	.25
8	64K dynamic RAM (64K×1)	JDR	4164-200	5.95
1	Delay line (Belfuse)	Force	0447-0050-02	15.00
1	2.5 MHz crystal	DK	X029	1.35
2	LED (red)	RS	276-041	.35
1	1N4148 G.P. signal diode	RS	276-1122	.10
1	N.O. reset button	RS	275-1571	.80
1	10KQ resistor	DK	-	.05
9	4.7KQ resistor	DK	_	.05
2	330♀ resistor	DK	· —	.05
3	1KQ resistor	DK	_	.05
17	0.1 μF/25V capacitor (ceramic)†	JDR	-	.12
1	100 μF/16V capacitor	JDR	·	.18
2	34-pos. header connector (w/w)	DK	R228-ND	3.32
2	34-pos. socket connector (IDC)	DK	R305-ND	2.24
1	36-pos. Centronics connector, male (IDC)	JDR	IDCEN36	8.95
1	36-pos Centronics connector, female (IDC)	JDR	IDCEN36/F	8.95
3 in.	34-cond. ribbon cable	JDR		_
4 ft.	34-cond. ribbon cable	JDR		_
1	22 μF/16V capacitor	JDR		.14
1	.1" perfboard (41/2"×6")	RS	276-1394	1.89

^{*}You can use either a 2716 or a 2732A EPROM.

Note: A burned 2716 EPROM (with the control program) is available from the author for \$12 plus \$1 shipping and handling. Michigan residents add 4 percent tax.

Write:

Washtenaw Digital Systems

P.O. Box 2014

Ann Arbor, MI 48106

Addresses:

JDR Microdevices, 1244 S. Bascom Ave., San Jose, CA 95128, 800-538-5000 or 408-995-5430 outside California; 800-662-6279 within California.

Radio Shack (RS), National Parts Division, 900 East Northside Drive, Forth Worth, TX 76102, 817-870-5662.

Digi-Key Corp. (DK), Highway 32 S., P.O. Box 677, Thief River Falls, MN 56701, 800-346-5144 or 218-681-6674.

Force Electronics, 343 S. Hindry Ave., Englewood, CA 90301, 1-800-421-5880. Orders will be shipped C.O.D. and tax added, where appropriate.

Table 3. Parts list and ordering information.

Continued from p. 106

specific application, you can easily add other ROM sockets for additional ROM storage for a different control application.

A second flip-flop shown in the block diagram is an on-demand, busy flip-flop. As I mentioned above, the 8255A normally generates the busy signal from the buffer to the computer. The on-demand, busy flip-flop provides for other times when the buffer won't accept characters, regardless of the ready state of the 8255A. It is set upon buffer reset, letting the buffer complete its initialization operations with the busy signal active, keeping the computer from sending characters. It can also be set at other times under software control, although this is not generally necessary.

I include an interrupt line from the 8255A to the Z80 (see Fig. 3). The buffer is designed to let the 8255A interrupt the Z80 on receiving a character so the Z80 operates without continually checking for a character input. The Z80 is asynchronously interrupted from its normal task whenever a character is received.

Finally, using two spare lines on the 8255A PPI, I designed two status LEDs on the buffer. The "Buffer OK" LED (PC6) is turned on after buffer initialization. The "Printer Fault" LED will be on or off as appropriate to indicate the fault status of the printer. If the printer is out of paper, deselected, or not ready for any other reason, this LED lights up.

Construction of the Printer Buffer

The schematic for the printer buffer (Figs. 5a-5e) shows a total of 31 integrated circuits (ICs), including the digital delay line (which isn't technically an IC) (see Table 2). While I indicate there's only one distributor for each item in the parts list (see Table 3), most items are available from other distributors, too.

Because of the size of the project, I suggest you either wire-wrap your board, as I did, or (if you really want to work) make up your own PC board from the schematic. You will need two 40-pin IC sockets, one 24-pin socket, five 20-pin sockets, 11 14-pin sockets, and 12 16-pin sockets. Figure 6 shows the board layout I used, which is reasonably optimized. The Photo shows the completed board, using this layout. Package the board in an appro-

[†]Except for C12, the 0.1 µF capacitors can be monolithic instead of ceramic.

MAGICHECK Is The Reason You Bought Your Computer!

At our low introductory price we've achieved widespread recognition and distribution. Buy now and beat our September 1, 1984 price increase.

MAGICHECK'S FEATURES INCLUDE:

- · Customer support telephone & bulletin board
- Handles 8 checking accounts
- · Profit & Loss statements
- Up to 199 user defined ledger categories
- · Pay-by-phone accounting
- · Check writing capabilities
- · Checks can be divided into different ledger accounts
- A listing of your personal tax deductable payments
- Extensive error correcting capabilities
- · Automatic calculation of first year depreciation
- · Automatic calculation of your investment credit
- · Divide deposits into different sources to aid planning

 Through 9/1/84 — 	
TRS-80 (1, 3, 4)	\$30.00
CP/M	\$40.00
- After 9/1/84 -	
TRS-80	\$49.95
CP/M	\$59.95
PCDOS/MSDOS (Avail. 9/15/84)	\$79.95

Add \$3.00 for shipping and handling. PA residents add \$1.98 for sales tax. Call today 1-800-MAGIC 99. In PA call 1-215-473-6599. Or send your check to: MagiComp, 2710 W. Country Club Road, Philadelphia, PA 19131. Please Specify: Mod 1, Mod 3/4 & preferred operating system, LDOS, DOSPLUS, CP/M (indicate desired format) or other. (180K Disk Storage Required) VISA & MASTERCARD accepted.

Free MagiCheck Bulletin Board: 215-473-2360 - 9 pm-1 pm EST. Leave Orders, Questions or Share Your Suggestions.

Quality Software and Superior Support Need Not Be Expensive. Their Absence May Be. -

A&J Micro Drive exclusive distributor for Exatron.



Authorized distributor for Holmes Engineering and IJG.

HOLMES PORTABLE MICRO DRIVE

EXATRON STRINGY FLOPPY



7200 Baud Transfer Rate

No Volume Controls or Rewind

No Expansion 1/F Required Automatic Verify with Save Uses only 4 Bytes User Memory

Key Debounce Routine in ESF

Model I ESF STARTER KIT \$169,50 Add \$6.50 Shipping, Includes: Drive 0, Manual, Operating System, Power Supply Cable, Data I/O Tape, 5 Microwafers

Model | ESF DRIVE 0 \$124.50 Add \$6.50 Shipping

Model I ESF DRIVE 1 thru 7 \$99.50 Add \$6.50 Shipping

Model I OWNER'S MANUAL \$4.95



\$339.50 MODEL 100 PMD-100

Add \$6.50 Shipping, Includes: PMD-100 Drive, 3 Wafers, AC Adaptor/Battery Charges Power Cable, Manual, PMD User Group Membership

MODEL 100 IM-100 8K RAM Modules \$69.50

PMD-100 Owners Manual

High Speed Data Transfer Battery Powered with Charger No Modification to Model 100 Saves Text Files and Programs Uses Built-in Telecom Mode

Wafers are the same as used in Model I ESF Also compatible with OLIVETTI MTU-231, Royal and ADLER Tape Drives, and Structure Design SD-2024 PAL Programmer, Stringy Floppy for TIMEX 1000 and 1500.

2 for 1	,		 . ,			ď					-1	6			è									\$25.00
3 for 1		2		6.1	a		6.	.,	,	À.														\$30.00
4 for 1	,		 .,	.,		,	v		,	,		ļ		į.			,	į.		. ,				\$35.00
																								\$40.00
Custom	ľ	ą			à	,					,		,	÷	÷	,		C	a	II	1	fc	r	prices





5 ft	t .		i				٠								,	i		.,								\$3.50	
10 ft	t .		,			,	,			ò		,	,	,		r	 d		.,		×		,	,	٠,	\$3.50	
20 ft	t			2		į								è	į											\$4.00	
35 ft	t				k						i	í				,						4.	Ġ		.,	\$4.00	
50 ff																									٠.	\$4.50	

MICRO WAFER

MODEL I ESF SOFTWARE

Patch R/S ED/ASSEM Version 1.1 and 1.2	\$11.95
IJG Electric Pencil 2.0	\$59.95
Advanced Programmers Guide	
File Management System I	\$19.95
Patchword (Patch Scripsit 1.0)	\$ 9.95
ESF Forth	\$45.00
Electric Spreadsheet 16K	\$44.95
ESF-80 Monitor	\$ 9.95
The Basic Toolkit	\$19.95
More Software Available	

PUBLICATIONS

THE OTHER MYSTERIES SERIES TSR-80 Disk \$20.25 Microsoft Basic Decoded The Custom TRS-80 \$26.95 Basic Faster & Better \$26.95 Machine Language Disk I/O \$26.95 TRSDOS 2.3 Decoded \$26.95 BASIC Disk I/O Faster & Better \$26.95 "How to do it On The TRS-80"* \$25.00 by William Barden, Jr. Application guide to the TRS-80® Models I, II, III, 100 and color computer

MORE FOR MODEL I

Holmes IM-2 48K in Keyboard Memory	\$119.50
Holmes SP-II Computer Speed-Up	\$ 89.50
Upper/Lower Case Kit	\$ 14.95
Installation available for above items	
The following are registered trademarks:	
TRS-80, MicroWafer, Stringy Floppy, Scripsit, PMI	3-100
Prices subject to change without notice.	

Address

City

A&J Micro Drive 1050 E. Duane Ave., Suite I

	Sunnyvale, CA 94086
	(408) 732-9292
ļ	Send \$4.95 for Owners Manual
ı	☐ Check or Money Order Engle

and more information

☐ C O D add \$1.65 U.P.S. shipping cost, add \$3.00, unless other specified ☐ CA residents add 6.5 % sales tax

☐ Charge to my ☐ VISA ☐ MASTERCARD Card # . Exp. date Name

- 236 ☐ Model I

→ 166

☐ Model 100

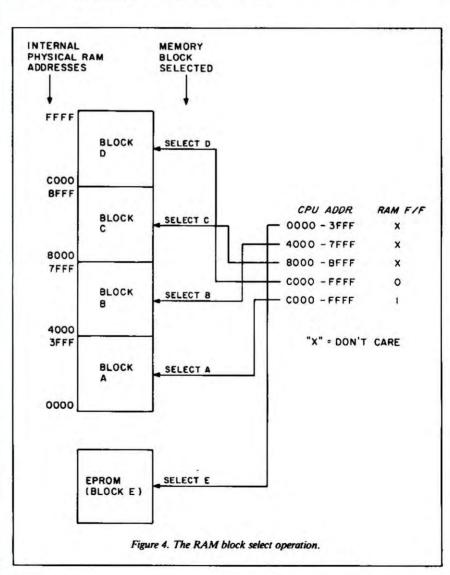




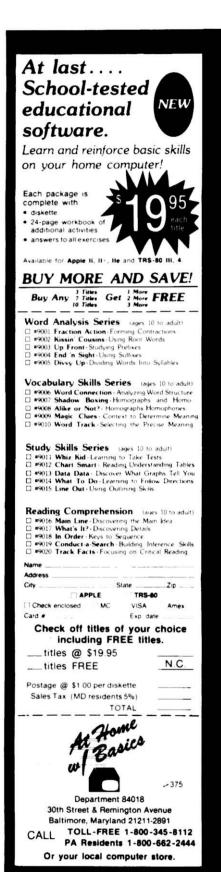
priate project box since the board layout shown, as well as the cable/connector arrangement I'll describe shortly, was designed to support this. Mount the two LEDs and the reset button on the front, with the input connector and power connector on the rear. Be sure the output cable (to the printer) exits from the rear of the box.

Two connector designations appear on the schematic: J1 and J2. You may have noticed that the connector pinout shown in the schematic differs from that shown in Table 1 for the 36-pin Centronics printer connector. The J1 and J2 connectors are, in fact, 34-pin header connectors. These connectors are easy to wire on a prototype board. Once you finish the wiring, make up cables for the computer interface and the printer interface.

The cable for the J1 connector, which goes to the computer, consists of about 2 inches of 34-conductor ribbon cable, with a 34-pin socket connector on one end and a 36-pin female Centronics printer connector on the other. The Centronics connector can mount on the rear of the project box, if you use one, since the printer cable from the computer plugs into this connector.







The cable for the J2 connector, which goes to the printer, consists of up to 6 feet of 34-conductor ribbon cable, with a 34-pin socket connector on one end and a 36-pin male Centronics connector on the other. The Centronics connector plugs into the printer, of course.

There are both male and female Centronics connectors available as IDC (insulation displacement connector) connectors. When you make up the cables, route the ribbon cable from pin 1 of the socket connector to pin 1 of the Centronics connector (for each cable). There will be two unused pins on the 36-pin Centronics connector. Proper alignment of the ribbon cable before crimping (using a connector crimper or vise) is essential for an operational cable. The socket connectors plug into their respective header connectors on the prototype board, with pin 1 of the socket connector connecting to pin 1 of the header connector. Figure 7 shows the proper construction of the cables.

Figure 5b of the schematic shows three lines going to connector J1: lines 23, 25, and 28. These lines are printer fault conditions lines which are buffered on the printer buffer board and can be routed to the computer (connector J1). Like me, most of you will not want to connect these lines through to the computer. Some computer systems use them to warn the operator of a printer deselect or paperout condition, but only use the busy line for the ok-to-send determination (what the printer buffer software does).

If this is the case with your computer, go ahead and connect the three lines to the J1 connector, as shown. If a printer fault condition appears, the computer will send characters to the buffer anyway—as long as the buffer gives the computer an inactive busy signal.

My Model I, like most computers, won't send any characters to the printer if any printer fault condition exists, regardless of the Busy bit status. So don't route the three signals through to the J1 connector and the computer will send characters to the printer buffer even if, for example, the printer runs out of paper. The buffer will still receive characters from the computer, though it won't send them to the printer until you remedy the fault con-

SOFTWARE PRICE WAR

\$24.95

SYSTEM

AVAILABLE:

- LYNN'S PAYROLL SYSTEM
- LYNN'S ACC. RECEIVABLE
- LYNN'S CHECK REGISTER
- LYNN'S TRSDOS UTILITY
- · LYNN'S E-Z MAIL

ALL SYSTEMS ARE MODEL III OR IV IN III MODE.

ALSO

• VERBATIM DISKETTES (MD 525-01 SS/DD) ONLY \$25 per plastic box of 10

JOE LYNN

J 112

COMPUTER SERVICES 23501 W. Gagne Lane Plainfield, IL 60544 815/436-4477

PLEASE SEND N	Æ:							
☐ LYNN'S PAY	ROLL SYSTE	M						
LYNN'S ACC	COUNT RECE	IVABLE						
LYNN'S CHI	☐ LYNN'S CHECK REGISTER SYSTEM							
LYNN'S TRE	LYNN'S TRSDOS UTILITY PROGRAMS							
☐ LYNN'S E-Z	MAIL SYSTE	М						
☐ VERBATIM	DISKETTES							
☐ I'M INTERES	STED - SEN	D ME MOR	E INFO.					
Please include \$	3.00 Shipping	g (plus \$1.6	5 if C.O.D.)					
Illinois residents	add 61/4% sal	es tax						
		~						
Tota	al amount end	closed						
Tota		******	17					
	□ VISA	□мс	☐ C.O.D					
☐ CHECK/MO	UISA	☐ MC EXP.	□ C.O.D					
CHECK/MO	UVISA	□ MC EXP	□ C.O.D					
CHECK/MO CARD #	□ VISA	□ MC EXP_	COD					
CHECK/MO CARD # SIGNATURE	□ VISA	□ MC EXP.	C.O.D					

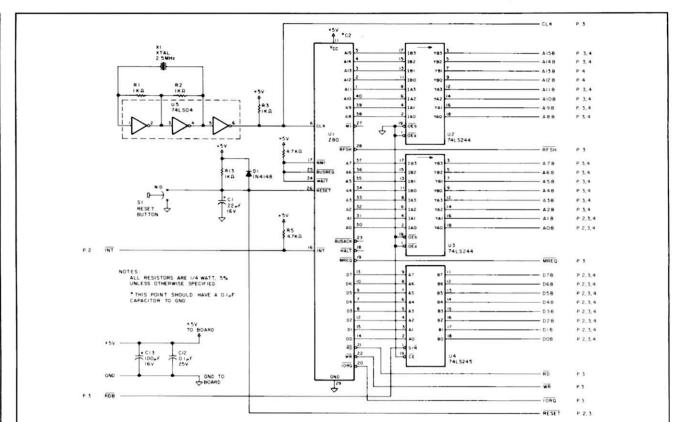
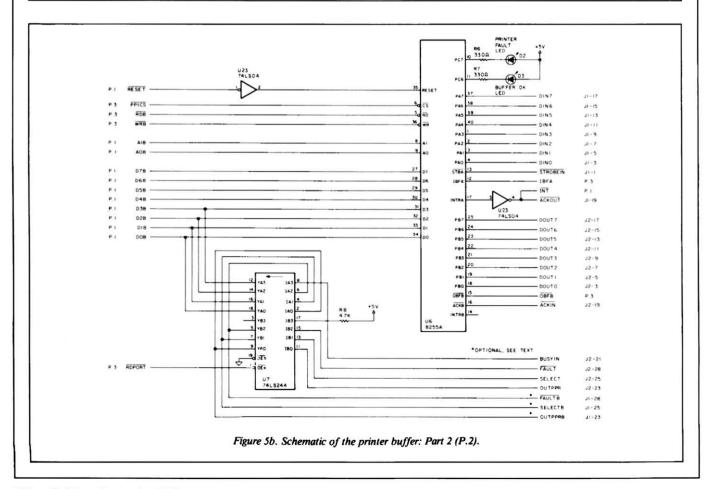


Figure 5a. Schematic of the printer buffer: Part 1 (P.1). Connections to be made from one section to another are indicated by corresponding references to P.1, P.2, P.3, P.4, and P.5 on individual lines.



TRS-80' SOFTWARE

Write for our incredible cata logue of over 100 pages, containing hundreds of programs for the Model I, III, and Color Computer. Catalogue is \$5.00



refundable on your first order. All software is uncondition guaranteed for life!! Canadian manufacturer and distributor for Molimers Ltd. of England.

DEALERS WELCOME



GAMES/DOS/UTILITIES/ **BUSINESS PROGRAMS**

LDOS	\$159 95	POWERMAIL PLUS	\$199 95
*MULTIDOS	\$129 95	AIRBUS	\$ 41.95
ACCEL 4	\$139 95	DATA WRITER	\$189 95
*FROGII	\$ 23 95	DRIVER COMPILER	\$ 43 95
JUMBO	\$ 40 95	'ENIGMA	\$ 36 95

FULLY SUPPORTED COMPUTER SOFTWARE

JSOF1

- 177

P.O. Box 1437, WINNIPEG, Manitoba R3C 2Z4 (204) 942-0963 CANADA

Direct from the maker:

(512) 238-4404

LINK THIS LABELING ENVELOPE TO ITS DISRETTE BY MATCHING THESE NUMBERS

LURFIR-CETTER TO RETINE 6/13

LLRFID-LTR TO DEALERS 7/85

PRICTL - SPECIAL PRINT CHARS

151ER - HIMPIRE 2.6.10

CAUTION: Write with hard flot or sraw

PUBLICITY

LINK LABEL Simply better labeling

INFORMATION FREE. TRIAL SAMPLES \$2.

HEXCO, INC. Box 199501 Hunt, Tx 78024

RFI3

NAISE- ISO WORLD

NA99 D- MISC DLRS

MATTE HISC RETAIL

NA 360 - OFF WORLD NEWS

NA 196 - FORM MAGAZINE

NA090 - PISTAL PHAILING

Doe NIMBTIV MINERAL DEFICIENCY CHART

Your computer will analyze your answers to 192 questions concerning your body and then print a chart showing probable deficiencies of 33 vitamins and minerals plus protein and fat. (Such questions as. Do your eyes hurt when you go out into the sun? Is your hair beginning to grey? Do you sleep well? etc etc)

Comes complete with 50 questionnaires. 50 blank Nutritional program forms. Instructions on completing the Nutritional forms from your computer generated chart, and an excellent instruction manual and a 5 1/4 inch disk. This program can put you into a business of your own selling nutritional programs

ALLIED SYSTEMS CO.

P.O. BOX 245 TRONA, CALIF. 93562

For Models I double density, III/4 48K C.O.D. and money orders are rush orders

619 372-5355 \$89.50

Please Specify Model

Transfer YOUR TRS-80 MODEL 100 Screen Graphics to YOUR PRINTER!

Graphics to Printer Dump Program

Bil for bit transfer of whatever is on the screen

fell for bit transfer of whatever is on the screen versions for a control of the screen versions for Radio Shack graphics printersial currently available. Pipon FX, RX or MX printers with Graf Trax Plus NEC-8221A printer using "a" sugns on a rotated All parallel printer using "a" sugns on a rotated serial printers without auto line feed berial printers without auto line feed but with optional hardware handshakeiready busy on pin 51.

Turn YOUR MODEL 100 into a BAUDOT terminal!

RTTY Program

Operate at all popular baud rates with 1 or 1 vistop bis.

All communications thru R5-232 port.

Can use Model 100 as receive-only terminal.

Optionally echo all received signals and keyboard strokes to parallel printer.

544.95 (requires user-supplied ESK modulator) demodulator.

Specify parkages when ordering our Craphics to Printer Dump Program nake view you specify which printer you use. Pay by \$154. MasterCard Check or Money Order. Ohio residents must add \$1 s ales tas.

Special offer it you order more than one pkg. deduct 10's from total order.

Swindell Judy Inc. Suite 349, 4316 Dressler Rd. N W Canton, OH 44718 216/456-5321

TRS 80 is a (egistered trademark of Tandy Corp. Epson and Graf Trax Plus are registered trademarks of Epson America Ior.

USS: **Universal Subroutine System**

MODELS 2, 12, 16

A system of over 200 BASIC subroutines for performing over 2000 different rou-Save up tines. to 80% of normal Sorts, programming time. Sorts, Menus, Graphs, Con-versions, Formatting, each with a single instruction with a single instruction line. No machine language needed. Produce fancy, professional displays. Embed in your regular BASIC programs. Over 200 pages of documentation. ONLY \$200. Send for complete brochure describing USS and a list-ing of over 200 different ing of over 20 USS subroutines.

> Ramona Enterprises, Inc. 1133 Taft Street Rockville, Md. 20850

FREE

business software directory


- · Radio Shack's Model 1, 2, 3 & 16
- CPM: Xerox, Alto...
- IBM PC & compatibles

Data base manager, integrated accounting package, inventory, word processing, and advanced mailing list.

- 149



Micro Architect Inc. 6 Great Pine Ave. Burlington, MA 01803 617-273-5658



EVALUATES FROM RACING FORM!

Jockey (Today) Jockey (Last) Length Time of Year

Post (Today) Post (Last)

And gives you GRAPHIC REPRESENTATION of finish

PROGRAM



A "Full" featured thoroughbred analysis designed for the profes \$159.95 complete

EGLD. Enhanced "Gold" EditionTM

"'Gold" Edition with complete Master BettorTM system integrated onto the same disk. This powerful program will transfer all horses and scores to the bet analysis with a "single keystroke

(Master BettorTM included) \$199.95 complete

GLTD. Limited "Gold"TM

Enables Professional Handicappers to assign specific values to the racing variables "they" feel are important.

PROFESSIONAL HANDICAPPING SYSTEMS

Consistency 15 Age 5 Class 15 Condition 10 Speed 10 Jockey 15 Trainer 5 Workouts 0 Time of Year 0 Earnings 5 Post 10 Consistency 5 is Everything DK (Y/N)

Create program weight based on a particular track and fine tune it for maximum win percentage. This program is designed for "ease of use". The user needs no programming experience. of use"

(contains integrated BetterTM; \$299.95 complete

GD. Gold Dog AnalysisTM



The only professional dog handicapper on the market, includes:

1) Speed

6) Condition

7) Running Style 2) Post Today 3) Kennel 8) Weight

 All new internal weighting
 NEW class indicator 5) Distance

If you are near a greyhound track, you can't afford not to use this program \$149.95 complete

(with integrated Master BettorTM) \$199.95

MHH. Master Harness HandicapperTM

Professional software designed to provide a thorough analysis of all trotter and pacer races in North America and Canada. Features Post Positions Track Conditions Time Last Quarter Days Since Last Trainer Track Rating

\$159.95 complete w/integrated Master BettorTM \$199.95

PPX. Professor Jones' Football Predictor, Prof. PixTM

Complete Football Analysis with Data-Base.

1) Overlays

4) "Over/Under" be 2) Point Spreads 5) Data Base Stats

"Super Plays 6) Holds "100" teams Highest percentage of winners 1983

1 \$39.95 com

\$99.95 with Data Base Management

SS MB. Master BettorTM

A compliment to ALL Master Handicapper programs, includes 1) Win/Place/Show 4) Trilecta 7) Money Managem Money Management 8) Odds Analysis 2) Quinella 5) Pik Six 3) Exacts 6) Daily Double 9) and Much More A perfect program designed to use results from all Master Programs to generate "best bet" \$59.95 complete

Model 100 Portable Systems

TP1-Thoroughbred/PaceTM (24K) \$99.95 complete DG1-Master Dog AnalysisTM (24K) \$99.95 complete

LNW Computers Call for Lowest Prices

Send check / money order / VISA / MasterCard (Include expiration date) to Prof. Jones



1114 N. 24th St.

TELEPHONE (208) 342-6939 Boise, ID 83702 VISA

TERMS: FREE SHIPPING ALL SOFTWARE. Add \$6.00 hardware / C.O.D. Add \$6.00 / Add 3 weeks personal checks / Add 4.5% ID residents weeks personal checks / Add 4.5% ID residents / Add \$6.00 outside U.S.A. / Prices subject to change

BROCHURE AVAILABLE

80 Micro, September 1984 . 115

Ramona

SKCOUNT WHERE QUALITY PROGRAMS MEET COMPETITIVE PRICES 2701-C W. 15th • SUITE 324 • PLANO. TX 75075 • (214) 680-8268

FREE SOFTWARE

Order over \$100 or more and select one of the following.

MasterDirectory, Green Window I, II, III, or IV. Plotting Graphs for Video Display, Plotting Graphs for Line Printers, or one of the Mostly Basic Series.

Order over \$200 and select one of the following, AGS Utilities, SuperKrys Keyboard Utility Voyage of the Valkyrie or

Clean State

All MOD III programs specified in this ad will run on the Model 4 (in the MOD III mode).

APPLICATIONS MASTERDIRECTORY MOD III............. 29.95 SUPERDIRECTORY MOD I/III 44.95 DATAGRAPH PIE CHART OPTION 34.95 EE LADDER NETWORK TAPE 29.95 THE BASIC CHECKBOOK I/III 64.95 MTERM I/III/4 64.99 POWERMAIL PLUS I/III/4 124.95 TEXT-MERGE FOR POWERMAIL + 49.95 DESCRIPTIVE STATISTICS CASS 20.99 ELECTRONICS | I/III CASS 20.99 ELECTRONICS II I/III CASS................. 20.99 ELECTRONICS III I/III CASS 20.99 ACTIVE FILTER DESIGN I/III CASS 20.99 MOSTLY BASIC SCIENTIFIC CASS 14.99 MOSTLY BASIC EDUCATIONAL CASS 14.99 MOSTLY BASIC HOUSEHOLD CASS..... 14.99 TALLYMASTER 69.95 THE TEST GENERATOR MOD III..... 34.95

	GRAPHICS	
	POWERDRAW I/III	
	DATAGRAPH I/III/SPECIFY PRINTER	74.99
	DATAGRAPH PIE CHART OPTION	
	GRAPHIT	39.95
	PLOTTING GRAPHS PRINTER CASS	
	PLOTTING GRAPHS VIDEO CASS	20.99
	AOS UTILS. SCREENPACKER PLUS	
	POWERDOT II I/III SPEC. PRINTER	
	DOTWRITER 4.0 I/III OR 4 (SPECIFY) 74.95/	
	DOTWRITER 4.0 I/III WITH LDS	94.95
L		27112

WODD DDOCECCODE

· W	ORD PROCESSORS
&	PRINTER DRIVERS
FC	OR SUPERSCRIPSIT
	SCRIPT 7.1 I/III
NEWS	SCRIPT 7.1 W/LABELS 114.95
	SCRIPT/SCRIPSIT CONVERSION 24.95
	LS OPTION FOR NEWSCRIPT 29.95
ELEC	TRIC PENCIL 2.0Z I/III 79.95
	RIPT I/III/4
	OFF II I/III
LESC	RIPT I/III/4109.95
CLEA	N SLATE I/III
	RORIVER-0 OKIDATA 92 29.95
POWE	RORIVER-E EPSON 29.95
	RDRIVER-P PROWRITER 29.95
	RDRIVER-S STARWRITER 29.95
	RDRIVER-FX AND RX EPSONS 29.95
	RDRIVER-A LEADING EDGE 1020 29.95
	N DRIVER COMPILER 29.95
	RSCRIPT FOR SCRIPSIT I/III 34.95

OPERATING SYSTEMS

CP/M 2.2 MONTEZUMA MOD 4 199.95	
DOSPLUS II II/12/16 (Z-80) 194.95	
DOSPLUS 4A WITH M-ZAL* 139.95	
DOSPLUS 3.5 I/III	
DOSPLUS 3.3 MOD S OR DD 39.95	
MULTIDOS 1.6 1/111*	
HARD DISK DRIVER FOR DOSPLUS (CALL)	
· MAY-RO VERSIONS AVAILABLE	

The TRS-80 GRAB BAG 68 Programs on 14 Different Cassettes MOD 1 or III All programs can be moved to Disk

TAI
4.9
4.95
4.95
4.9
4.9
4.9
4.9
4.9
4.9
4.9
4.9
4.9
4.9
2

BOOKS CHARTS & MISC

DOURS, CHARTS & MISC
MOD I, III & COLOR INTERFACING 14.95
INSIDER SUPER UTILITY 3.0/3.2 17.95
INSIDER SUPER UTILITY 2.2Z 17.95
SUPER UTILITY TECH MANUAL 3.X 13.95
TRS-80/Z-80 ASSEMBLY LIBRARY 31.95
TRS-80 DISK & OTHER MYSTERIES 19.95
THE CUSTOM TRS-80 & OTHER MYST 26.95
MICROSOFT BASIC DECODED 26.95
MACHINE LANGUAGE DISK I/O 26.95
BASIC DISK I/O & OTHER MYST 26.95
HOW TO DO IT ON THE TRS-80 26.95
TRSDOS 2.3 DECODED & OTHER MYST 26.95
BASIC FASTER & BETTER
BFB LIBRARY DISK 1/111 16.95
BFB DEMO DISK I/III 16.95
TRSDOS 6/LDOS PROGRAMMERS GUIDE 18.95
GREEN SCREENS I/II/III/4/4P 16.95
DISKETTES SSDD 10 IN PLASTIC BX 19.50
CLEAN SLATE THE BOOK 15.95
PROFILE 3+ COMMANDS WALL CHART* 4.00
VISICALC COMMANDS WALL CHART* 4.00
SUPERSCRIPSIT WALL CHART * 4.00
MODEL III BASIC WALL CHART 4.00
*CHARTS NOT SHIPPED AS SEPARATE ORDER

UTILITIES

THE TOOLBOX FOR LDOS	59.50
LC COMPILER/EDAS	139.99
ALCOR C LANGUAGE COMPILER	139.00
ALCOR EDITOR I/III	49.00
ALCOR ADVANCED DEVELOPMENT PKG	69.00
ALCOR C COMPLETE SYSTEM	250.00
ALCOR PASCAL CROSS REFERENCE,	29.00
ALCOR MULTI-PROCESSOR ASSEMBLR	69.00
AOS SUPERKEYS	35.00
6.0 PLUS	. 39.95
THE TOOLBELT MOD 4	49.95
IMPAKT FOR BASIC I/III	. 39.95
PRO-CESS MOD 4 APPEND CMD FILES	. 37.95
PRO-CREATE MOD 4 ED/ASSEMBLER	. 94.95
PRO-CURE MOD 4 TO CP/M TRANSFER	
PRO-DUCE MOD 4 DISASSEMBLER	. 37.95
PRO-PADS MOD 4 PART. DATA SETS	. 37.95
ENIGMA ENCRYPTION UTILITY	
BASIC-S COMPILER SYSTEM	. 39.95
M-ZAL RELEASE 3 MOD I/III	. 84.95
ZUES EDITOR/ASSEMBLER I/III/4	. 74.95
MASTER MECHANICS SET FOR LDOS	
E-BASIC (SPECIFY DOS)	
SYSTEM DIAGNOSTIC I/III/4	. 89.99
CONV3T04	. 44.95
TRANSFER I/III/4 TO/FROM MSDOS	
TRASHMAN	
FASTER	
RPM	
DSMBLR III I/III	
XCALIBUR XVCSORT	
XCALIBUR XU UTILS	. 45.00
PRO-ZCAT MOD 4 CATALOG UTIL	. 27.95

INSTRUCTIONAL VIDEO TAPES VHS/BETA

PROFILE III PLI	JS							'n		i	6			è				36.99
SUPERSCRIPSI	۲.				y	,		'n	,		,		,		*		ě	36.99
LAZY WRITER .																		36.99
NEWDOS-80						,										į.	,	36.93
SCRIPSIT			Ì.			ì	7		ŀ	į			į					36.99
TRSDOS 1.3 (M	00	1	III				ì	ĺ	į.	į		į	í				×	36.99
TRSDOS 6 (MO																		
TRSDOS 6 DISI																		
TRSDOS 1.3 DI	SK	V	Ó	11		01	0	1	II	1								36.99
MULTIDOS																		36.99
DOSPLUS							,			į								36.99
LDOS 5.(X)								Ġ	ì	è	٥	ì	,					36.99
VISICALC													ì		á	į		36.99
CP/M 2.2 MON	TE	zu	M	A	1	M	0	0	4	41								36.99
MULTIPLAN (M	00	4	1.		٩		Ī	Ţ		Č	١	٠	٠					36.99
PFS FILE (MOD	4							ì					Ü	į				36.99
MOD I LEVEL I	IB	A	11	C					ě			1						46.99
MODEL III BAS	SIC						,											46.99

NEW ITEM! TRS-80 Encyclopedia

Covers the models I, III and 4 extensively. A must have item for your TRS-80 library. Over 400 pages of valuable information. Appearing alphabetically in encyclopedia **ONLY 19.95** fashion.

ELECTRIC WEBSTER ONLY by Comuconia Software 119.95 149.95 SAVE 200 m WITH CORRECTING FEATURE Reviewed as the best proofreader and spelling checke on the market. Works with SCRIPSIT LAZY WRITER ELECTRIC PENCIL ZORLOF, NEWSCRIPT, COPYART and ACORN'S SUPERSCRIPSIT Separate version available for R/S SUPERSCRIPSIT Sold with correction OUR PRICE GRAMMAR & STYLE CHECKER* 39.95

Note hyphenation & grammar options are not available for all word processors Ask when ordering

ICS PROFESSIONAL by Freeman Software

INVOICING

ONLY 149.95

INVENTORY CONTROL SALES REGISTER

This complete retail inventory, invoicing and sales register system will maintain over 2,500 items on MOD III floppies with built in accounting for sales tax. sales type and 9 different sales people. Prints sales registers, invoices and many different inventory reports on 80 or 132 col Printer, Tracks backgrees and will also re-order on predetermined quantities Also maintains cost of entire inventory A GREAT

MOD I/III

SUPER UTILITY PLUS

25%

SALE ... 74.95

NEW SUPER UTILITY + VERSION 3.2 Includes Operators Manual and 2nd Backun Park BO The Book Inside SU+ 3.2 Included FREE

A 19.95 Value at no extra charge Experience a legend with the program voted as the outstanding utility of 1982 and 1983.

Protected Media MOD Lor MOD III

ULTRATERM

15% OFF

ULTRATERM NOW 49 95 Version 2 0 w/Auto Logon 67 95

AOS UTILITIES #1 Comes in a padded binder

Advanced Operating Systems

49.95

Retail 99.95

VARKEEP

variables to be passed to other basic program Can save variables to be passed for their basic programs, allows basic program chaining contains a basic loader program which detects itself to provide additional nory space occupies 720 bytes of user lan

Sernennecker Play

Afrows drawings to be created by moving a sursor around the screen provides a normal typewrite mode which produces upper and lower case letters produces ger letters, nine letters per line five lines per screen Mod or Mod III specify

INFOSCAN

NOW 44.95

Special 44.95

Introduces is an information staffly that is used to organize store and interes and type of social information can young? If combines the features of a word processor, dut base manager, and information retired and storey within it was compared information interest on the some using the word processing feature, example records on the some using the word processing feature, example the organized described by 1-17 describer two processing stores that you like £ £4th record described by 1-17 describer two processing stores that you process a scancer & a situation of the storest compared as in the storest compared to the storest compared to the storest compared as in the storest compared to the sto

MOD I/III MINIMUM 48K 1 Drive

by MicroSystems Software

ONLY 74.95

RUN YOUR OWN BULLETIN BOARD

trau computer becomes a new communications received. BITS 80 actives is present in exchange executed continuation as the response Access due to completely public messages or submitted users, or lented to critical moderate all the computer of the computer of the computer of the computer of the continuation of the continuation

THE NOME ACCOUNTANT

ONLY By Continental, Software 62.50

An Outstanding Financial Planner

■ Maintains up to 100 bodget categories. ● Keeps haps at up to live inhecitoops. ● Prints checks, discered. ● Prints a personal bearest categories unimary. ● Prints are uniform any bear upon a prints are uniform any bear uniform a figure of cameria. ● Prints are uniform to far programs. ● Maintains. It was uniform any bear uniform. ● Prints des in Prints are uniform. ● Maintains.

GENERAL LEDGER By FBN System

The Finest We've Found

Multiple Cash Accounts Departmentalize any account. You select which accounts print on income statement & balance sheet. Real time transaction posting, no more batch processing total audit trail. We have what we believe to be the finest general ledger for the Model III on the market. Call for more details or order now.

A Serious Business Program 299.95

PRINTER RIBBONS

First Quality Brand New-No Reloads

PRINTER	PRICE EA.	BOX OF 6
ANADEX 9500 SERIES/9620/9625 .	9.00	48.00
C. ITOH 8510 PROWRITER	7.00	36.00
C. ITOH A10/F10/DWP 210 (FILM)	5.00	26.00
DMP 2100/TOSHIBA 1350		44.00
DW II/DWP-410 (MULTI STRIKE FILE	M) 6.00	32.00
EPSON MX-80/FX/RX	6.00	32.00
EPSON MX-100	9.00	48.00
LP III/V	6.00	32.00
OKIDATA 80/82A/83A/92/93	4.00	20.00
OKIDATA 84		26.00

LCCOMPILERAND EDAS By Misosys

EDAS Retail \$100 SPECIAL BUY BOTH FOR \$139.99

SAVE OVER \$60

Now program in the "C" language compiler subset for LDOS. LC generates Z-80 EDAS IV source code as output. Compiled programs run on both MOD I and MOD III. Save \$60.00 with the best LDOS editor assembler package on the market. Over 200 pages of documentation. Requires 2 drives and 48K

FOR LOGS MOD LINI MOD 4 VERSION AVAILABLE

POWERMAIL PLUS AND TEXT-MERGE

149.95

Introductory Offer Save 25%

THE FINEST MAILING LIST JUST GOT BETTER.

Now merge data from PowerMail Plas to create customized form letters, special mailing items, special label or list formats and more Easy to use with your existing word

PURILSHED BY POWERSOFT

If sold separately PowerMail Plas . 124 95 Test-Merge MOD //III. 4 MAX-80 SPECIFY

GRAPHIC GAMES AND SIMULATIONS

VOYAGE OF THE VALKYRIE I/III...... 29.95 VOYAGE OF THE VALKRIE TAPE..... 19.95 MELTDOWN (NUCLEAR POWERPLANT)... 19.95

GAMEPAK-3 (FUNFACE, MATCH, ETC.) . . . 29.95

DISKETTES

10 single side double density with hub ring packaged in a handsome smoke plastic library case.

ONLY 19.50 Guaranteed.

NOTE: Diskettes do not qualify towards free programs.

THE TOOLBELT MOD 4

49.95

Powersoft does it again with a collection of 16 of the most popular LDOS TOOLBOX utilities re-published for TRSDOS 6.0 running on the MODEL 4. Now enhance your MOD 4 TRSDOS with this powerful set of utilities. Complete with detailed manual on how to use each utility program to do the many things the TOOLBOX for LDOS was famous for

Model 4

TRANSFER

CNLY 59.95

They said it couldn't be done, but it was. The gap has been closed between MSDOS based computers and the TANDY Model 1/10.4 with a remarkable new utility called TRANS-Model 1/10.4 with a remarkable new utility catled TRANS-FR instagrie being adde to mad copy from and even write to any MSOOS version 1 diskelte using a Utilist computer to way to care Transfere Mr No DRIVER, acts foul 6MM Compatible TRANSFER vnto a Model 1/10/4 vnteen an MSOOS disk, and you re ready to go! TRANSFER will even format an MSOOS disk sight upit follow from TRANSFER on line, you could move basic programs (soperal stiffly recluded will comen basic programs (soperal stiffly for the programs of the compressed form for operation under MICROSOFT basics) transfer data files and much more i**skCount** 214-680-8268

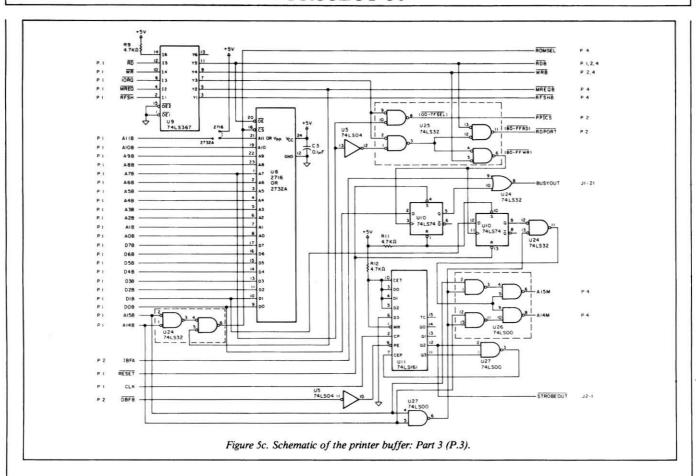
Send Cash, Check or Money Order. Please add \$3.00 for postage and handling, additional \$2.00 for C.O.D.s. Foreign orders welcome, please specify air or surface. All shipping charges assumed by purchaser. When ordering by mail, please specify computer model number.

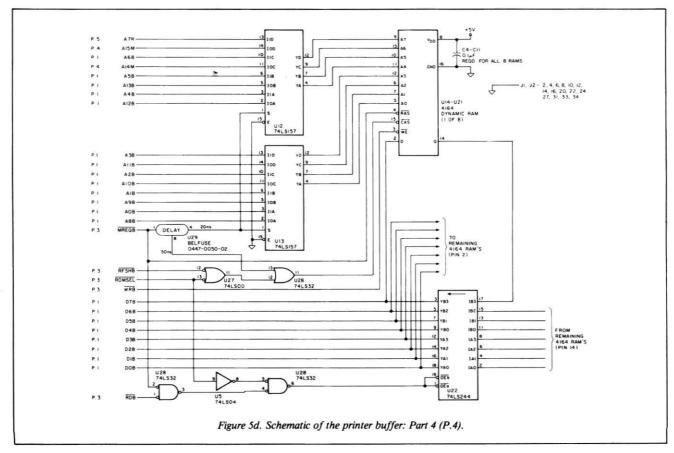
Phone Your Order In Today Or Mail To: DISKCOUNT DATA, 2701-C W. 15th St., Suite 324, Plano, TX 75075 Office Hours Mon-Fri 10A.M. to 9P.M. C.S.T.



and WSA' Cheerfully Accepted

-204





Continued from p. 113

dition. Instead of leaving the three J1 lines floating, however, you should tie them to the appropriate levels for proper computer operation. Tie the J1-23 line to ground, and tie the J1-25 and J1-28 lines together and to a 1K ohm resistor (ROPT in Fig. 6) which goes to the +5 volt (V) supply.

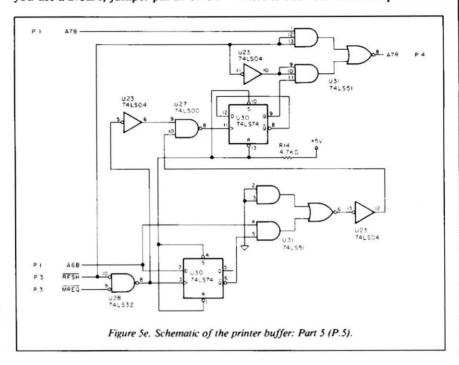
To make the printer buffer more flexible, I designed the 24-pin ROM socket to accept 2716-type (2K bytes) or 2732A-type (4K) EPROMs. Since the software required to operate a printer buffer is relatively simple, you need very little ROM: only 328 bytes for the printer buffer control program I'll describe in next month's columna small portion of a 2716 EPROM. But, as I mentioned earlier, the printer buffer board is really a generalpurpose computer, programmed for a specific application. If you want to add fancier features to your buffer (diagnostics, for example), or want to use the single-board computer for a different application, the 2732A ROM capability may be advantageous.

In any case, you must place a jump-

er on the board to specify the ROM type used. If you use a 2716, pin 21 of U8 is jumpered to the +5 V supply. If you use a 2732A, jumper pin 21 of U8

to the A11B address line.

The schematic (Fig. 5d) shows only one of the eight dynamic RAM chips. There is one 4164 RAM chip for each



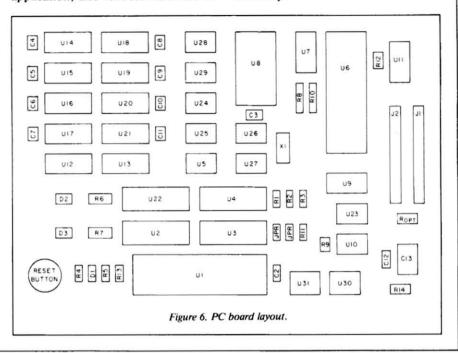


of the eight bits of the data bus. The pin 2 lines of the RAMs come off the output side of U22, while the pin 14 lines of the RAMs go to the input side of U22.

Make sure to include the eight 0.1 μF decoupling capacitors (C4-C11). Certain portions of the access cycles of dynamic RAMs require more current than others; the capacitors help meet the high-current needs when they arise. The board power input capacitor, C13, helps recharge the decoupling capacitors as they become discharged.

If you make a PC board, I suggest you get a copy of the data sheet for Intel's 2164A dynamic RAM delineating the suggested power/ground layout pattern that you should follow.

I chose a 2.5 MHz Z80 microprocessor to control the printer buffer, for several reasons. First and foremost is the fact that the Z80 allows easy refresh of the dynamic memory (see next month's column); this significantly reduces the hardware requirements that might otherwise have been necessary. Secondly, it is economical: you can get a Z80 microprocessor for under five dollars. It also has a nonmultiplexed data bus, which, for this application, also reduces hardware requirements. Finally, it is the processor used in many of the TRS-80s, making it easy for most Project 80 readers to find an assembler for this project, if necessary.



NEW PRINTERS ADDED! FIND YOURS BELOW. EXACT REPLACEMENTS RIBBON SALE Good This Month RADIO SHACK • CENTRONICS • COMMODORE • EPSON • ANADEX • BASE 2 • IBM • NEC • C. ITOH • DEC • OKIDATA • OTHERS

SILVER DOLLAR PRINTER **NEW CARTRIDGES** RIBBON INSERTS EZ-LOAD" RELOADS MAKE, MODEL NUMBER DROP IN, NO WINDING! EXACT REPLACEMENTS WIND to LOAD WHY DO WE SELL THESE? You SEND your used CARTRIDGES to us. We (from the various manufacturers. Subject (Contact us if your printer is Inches This is the type ribbon you get if you order from our felnot listed. We can probable made in our own shop put OUR NEW INSERTS to availability. *) RELOAD your old cartridges.) Cartridges not included get if you order w advertisers. We sell them for less since we make them DIABLO 610/620-XEROX MEMORYWRITER 610/620 \$15/2 \$42/6 \$ 72/12 tor less since we make to ourselves. Do you really the mess and inconvenie of unwinding and dump this type ribbon into a wa BASE 2 - DIP 81/82/84/85G \$168/12 \$15/3 \$54/12 \$288/72 \$6 ea 2 or more \$30/2 \$87/6 1/2×20 C ITOH Prowriter 1550/8510 - NEC 8023/8025 APPLE DMP - DEC LASO-RA \$15/3 \$54/12 \$288/72 \$7/1 \$6 ea 2 or more \$15/2 \$42/6 \$ 78/12 1/2+18 basket or out on a newspape Dasket or out on a newspaper and/or winding it into your cartridge? We don't know why these are being sold. Computers should simplify you life, not make it more computers and the computer of C ITOH Starwriter F10 CARBON FILM BLACK DIABLO HYTYPE II FABRIC BLACK \$246 \$42/12 \$234/72 \$5 ea 3-11 \$4 se 12 or more \$18/3 \$60/12 \$348/72 \$510/72 \$8/1 \$ 96/12 \$21/3 \$78/12 \$7 as 2 or more \$18/2 \$51/6 5/16×17 RADIO SHACK CARRON FILM - DWP-210 Black (1445) \$24/6 \$42/12 \$234/72 \$5 ea 3-11 \$4 ea 12 or more \$18/3 \$60/12 \$348/72 plex just to save a few pen DAISY WHEEL II-DWP-410 Black (1419) 1/4x145 \$24/6 \$42/12 \$234/72 \$5 ea 3-11 \$4 ea 12 or more \$18/3 \$348/72 Red, Green, Blue, Brown Colors (1419) \$30/6 \$54/12 \$288/72 \$21/3 \$72/12 \$420/72 \$6 en 3-11 1/4x130 \$5 ea 12 or more FABRIC (Long-Life) DWP-210 Black (1458) \$21/3 \$78/12 \$510/72 \$8/1 \$7 ea 2 or more \$18/2 \$51/6 \$ 96/12 CARTRIDGES But BEWARE DAISY WHEEL II Black (1449) \$21/3 \$78/12 \$510/72 \$8/1 \$18/2 \$51/6 \$ 96/12 \$7 ea 2 or more 1/4×25 LP I-II-IV 700 Zip Pack \$45/12 (1413)9/16+16 \$12/3 \$252/72 disappointment. One more caution: be sure to check the length of any ribbon BEFORE you but it. For instance, an MX-100 ribbon should be 30 CENTRONICS 730/737/739/779 DMP-200, 120 (1483) \$15/3 \$54/12 \$288/72 \$7/1 \$6 ea 2 or more \$27/2 \$81/6 \$162/12 (1482)DMP.500 \$15/3 \$54/12 \$288/72 \$7/1 \$24/2 \$72/6 \$144/12 1/2×20 \$6 ea 2 or more \$15/3 DMP-2100 - TOSHIBA P1340-P1350 (1442)\$54/12 \$288/72 \$15/2 \$ 78/12 \$7/1 \$6 ea 2 or more \$42/6 1/2+20 LP III-V (1414) \$54/12 \$288/72 \$ 78/12 \$12/3 \$44/12 \$252/72 1/2+15 \$15/3 \$7/1 \$6 ea 2 or more \$15/2 \$42/6 (1418)\$15/3 \$54/12 \$288/72 \$7/1 DMP-400/420, LP VI-VIII \$15/2 \$42/6 \$ 78/12 \$11/3 \$40/12 \$228/72 5/16x14 \$6 ea 2 or more DMP-100, LP VII-Commodore 1525, Gorilla Banana \$16/2 \$48/6 \$ 96/12 (1424) nker Loop 12 Yarde \$48/12 \$84/12 OKIDATA-PACEMARK 2350-2410 Black \$30/3 \$108/12 \$576/72 \$20/1 \$18 ea 2 or more \$32 Each 1/2×100 \$6 ea 2 or more \$14/2 \$36/6 EPSON MX/FX/RX 70/80 · IBM PC \$15/3 \$54/12 \$288/72 \$7/1 \$ 66/12 \$12/3 \$44/12 \$252/72 1/2×20 MX/FX/RX 100 - IBM PC \$18/3 \$66/12 \$360/72 \$8/1 \$7 ea 2 or more \$18/2 \$51/6 \$ 96/12 \$15/3 \$54/12 1/2×30 COMMODORE 8023P - CENTRONICS 152-2 \$15/3 \$54/12 \$288/72 \$8/1 1/2×12 \$7 ea 2 or more SEND CHECK, MONEY ORDER, OR C.O.D. TO **ANADEX 9000 Series** 1/2×30 \$18/3 \$66/12 \$360/72 \$8/1 \$7 ea 2 or more

WORRIED ABOUT ORDERING BY MAIL? Relax. We've been in business for many years and can please the smallest and largest ac-counts. You receive some of the finest ribbons available made of our own exclusive IMAGE PULS + in fabric and carbon film. Our rib-bons fit your printer exactly. COMPARE, but BEWARE! We order all our competitor's products and are amazed at what we get. We use the latest state-of-the-art production equipment and are blessed with a fine, dedicated staff. We guarantee everything we make, period. Our ribbons are made fresh daily and our goal is to ship your order within 24 hours. Write for our brochure and price list.

COST PLUS 10% RADIO SHACK COMPUTERS-SOFTWARE-SUPPLIES-ACCESSORIES Call Bob Case or write for our COST PLUS 10% FLYER!!!

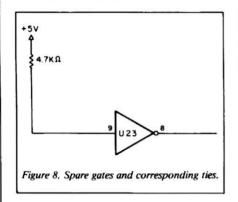
President

BCCOMPCO Visa 800 South 17 Box 246 SUMMERSVILLE, MO 65571 (417) 932-4196



PLEASE INCLUDE STREET ADDRESS for UPS DELIVERY FOREIGN ADD 15% U.S. FUNDS

The reason I used the 2.5 MHz Z80 instead of the faster 4.0 MHz Z80A is two-fold. First, the extra speed isn't necessary. The printer buffer receives characters as fast as nearly any system can send them, and far faster than any printer can print them. Any differences in speed between the Z80A and the slightly less expensive Z80 would be negligible for this application. The second reason is purely economical. Using the slower processor also lets you use slower, less expensive memories. Thus you can use 200 ns dynamic RAMs and 450 ns ROMs.



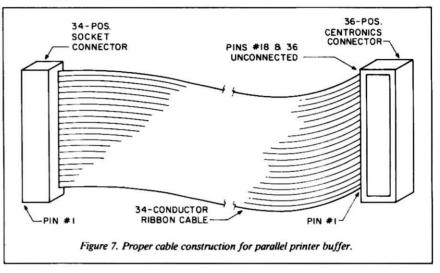
Besides everything shown in the parts list, you will also need a + 5 V @750 mA power supply.

Tie unused gates high or low, as appropriate. The spare gates and their appropriate ties are shown in Fig. 8.

A final note: To reduce noise, add 0.1µF decoupling capacitors to about one-third of the ICs (not including the RAM chips). Merely place these ce-

ramic capacitors across the power and ground pins of the ICs, dispersing them around the board as much as possible.

To correspond with Roger C. Alford, send a self-addressed, stamped envelope c/o Washtenaw Digital Systems, P.O. Box 2014, Ann Arbor, MI 48106.





Controlling the Flow: The BBS File Structure

In previous columns we've discussed communications theory and developed the Assembly-language communications module for the BBS Express. Eventually, you'll write the program that lets Basic interact with that Assembly code.

This month, though, we're going to set aside communications theory and begin building the bulletin board structure. To do this, you might need some background on file management in Basic.

Basic Data Files


In the BBS Express, a Basic program handles the greeting, file management, and the machine/user interface. Using the groundwork already laid, Basic hosts the bulletin board. We'll review how Basic treats data files.

You can store data in Basic as a sequential file or as a random-access file. You use both file types in your BBS, so if you're unsure about this aspect of Basic programming, this explanation should help you.

Sequential Files

A sequential file starts reading or writing from the beginning of a line and finishes reading or writing at the end of a line. To retrieve information from the middle of a sequential file, your program must read it from the beginning. To change the information, you read the whole file into memory, make the changes you want, and then write the file back to disk.

For our BBS, sequential files are too inconvenient for storing items that you want to change, such as a user log or list files. However, sequential files are excellent for storing information of uncertain length that doesn't change, like messages. That's just how we use them, as you'll see in the Program Listing.



Random Files

Random files consist of many records of equal size that you can select, bring into memory, and change without disturbing the rest of the file. They're handy for logs and lists, like headers on messages or data files, but they're impractical for storing text because their logical record length is always the same.

A text file, such as a message on the BBS Express, probably isn't an even multiple of the logical record length, so random files would waste disk space.

Another reason for not using random files for storing text is the Field statement. A single record in a random file can contain several pieces of information. The first 20 bytes in the record might contain a name, the next 25 an address, and so on.

Basic uses the Field statement to assign field names to the space in a record so that it can manipulate the information. For example, look at the BBS Express's Field statements in the Listing. Imagine how convoluted the

code would become if you stored the text in a random file.

LDOS vs. TRSDOS

This brings us to a difference between the two operating systems we've chosen to work with, LDOS and TRS-DOS. Using LDOS, you can open an existing sequential file for random access, pull something out of the middle of the file, change it, and then put it back.

TRSDOS, however, can't do this because of a problem with the logical record length. TRSDOS assumes that the logical record length of all files is 256 bytes long (255 on a Model I), unless you specify variable-length files by answering the Basic prompt, "How Many Files?" with a number and the

The Key Box



Model III 48K RAM Two Disk Drives

RUN BASIC PROGRAMS AT

SUPER SPEED

WITH ZBASIC 2.2.

THE WORLDS FASTEST TRS-80 BASIC COMPILER from SIMUTEK

BELIEVE IT OR NOT WE'VE ADDED MORE **NEW FEATURES to the ONLY INTERACTIVE BASIC COMPILER for the TRS-801**

- Speed increases of 10-100 times are typical after compilation.
- 2. Compiled code can be RELOCATED to run anywhere in memory. Code is even ROMable!
- 3. ZBASIC 2.2 NOW SUPPORTS BOTH RANDOM and SEQUENTIAL DISK I/O.
- 4 ZBASIC 2.2 is now a super tool for business programmers: RANDOM ACCESS FILES, and PRINT USING statements are supported as well as a HIGH PRECI-SION MATH package (with no rounding problems)
- 5 Special BUILT-IN MACHINE LANGUAGE COMMANDS to increase program operation by as much as 1000 times! Special commands are implemented for fast memory searching (CPDR, CPIR), block memory moves (LDIR, LDDR), inputting and printing HEX numbers, inserting MACHINE LANGUAGE into COMPILED CODE, disabling and enabling interrupts, inverting memory, 16 bit PEEKs and POKEs, and stack control, debug and much more
- 6. ZBASIC 2.2 compiles the ENTIRE PROGRAM into Z-80 machine language. (Not 8080 code or a combination of BASIC and machine language like some other compilers.) Clumsy LINKING LOADERS, and RUNTIME MODULES are not needed, ZBASIC 2.2 creates a ready to run MACHINE LANGUAGE program.
- NO ROYALTIES imposed on registered ZBASIC owners.
- Typical COMPILATION TIME is TWO SECONDS for a 4K program
- Use TRS-80 Basic to write ZBASIC programs!
- 10 Compile some existing programs with only minor changes. BASIC programming experience is required.
- 11. Fully compatible with both the Model I and the Model III Mod I compiled programs work on a MODEL III, and vice-versa, ZBASIC works with NEWDOS-80, NEWDOS + . DOSPLUS, LDOS, MULTIDOS, ULTRADOS. TRSDOS etc. (Not TRSDOS Mod I double density)
- 12. BUILT-IN and much improved MUSIC and SOUND EFFECTS commands.
- 13. Improved CHAINING for disk users.
- 14 TIMES now available on DISK version (Mod Lonly)
- 15 ZBASIC 2.2 now has an INPUT @ command (similar to PRINT @)
- The TAB function will now tab 255 columns on a printer. (BASIC cannot tab past column 64.)
- NEWDOS 80 2.0 USERS can use the CMD "dos command" function! [DOSPLUS may use name "dos command"]
- NEW and EASIER to use USR COMMANDS
- New math functions to calculate XOR and INTEGER REMAINDERS of a DIVISION
- 20. Logical STRING COMPARISONS are now supported.
- The disk commands INSTR, MID\$ ASSIGNMENT are now supported on both DISK AND TAPE ZBASIC
- 22 DEFSTR is now supported
- 23 Fight disk files may be opened simultaneously, random, sequential or mixed.
- 24 LINE INPUT#, is now supported
- 25 Invoke the compiler by simply hitting these two keys --
- 26. NEW 60+ PAGE MANUAL WITH DESCRIPTIONS AND EXAMPLE
- ZBASIC 2.2 Comes with CMDFILE CMD program from MISOSYS, to allow appending or merging compiled programs and machine language programs from tape or disk.

ZBASIC 2.2 DOES NOT SUPPORT THESE BASIC COMMANDS:

- 1 ATN, EXP, COS, SIN, LOG, TAN, and exponentiation (However, subroutines are included in the manual for these functions.)
- 2. ERROR, ON ERROR GOTO, ERL, ERR RESUME
- 3. No direct commands like AUTO, EDIT, LIST, LLIST ETC, although these commands may be used when writing programs
- 4. Others NOT supported: CDBL, CINT, CSNG, DEFFN, FIX, FRE
- 5. Normal CASSETTE I/O. (ZBASIC supports it's own SPECIAL CASSETTE I/O statements.)
- 6. SOME BASIC COMMANDS MAY DIFFER IN ZBASIC FOR instance, END jumps to DOS READY, STOP jumps to BASIC
- 7. MEMORY REQUIREMENTS: to approximate the largest BASIC program that can be compiled in your machine (at one time), enter BASIC and type: PRINT [MEM-6500]/2 Remember, you can merge compiled programs together to fill memory.

ZBASIC 2.2 SPEED COMPARISON DEMO

To help give you an idea how fast compiled programs are, we have included this demo program:

ZBASIC 2.2 DEMO PROGRAM

Time to compile and run complete program : 0 MIN. 2 SEC.

BASIC Execution speed MOD 1, LEVEL II

ZBASIC Execution speed MOD 1, LEVEL II

BASIC Program size (WITHOUT VARIABLES)

: 7 MIN. 34 SEC. :0 MIN. 18 SEC. : 895 BYTES

ZBASIC Program size (WITHOUT VARIABLES) : 2733 BYTES

[Remember that the ZBASIC program includes an 1879 byte subroutine package.) Program shown exactly as compiled and run in

RETURN

218 DN RND(9) GOSUB 186, 198, 200, 188, 198, 200, 186, 198, 200

NOTICE ZBASIC 20 OWNERS, you can upgrade your ZBASIC 20 for no charge. Just

send us your original diskette cassette and \$15,00 with your registered serial number and copy of your invoice. We will send your ZBASIC 2.2 and updates to your manual

VISA MASTERCARD AMERICAN EXPRESS COID ORDERS CALL

800 528-1149 order line

ZBASIC 2.2 DISK VERSION AND MANUAL	89.95
ZBASIC 2.2 TAPE VERSION AND MANUAL	79 95
ZBASIC 2 2 DISK & TAPE VERSION AND MANUAL	99 99
MANUAL ONLY (APPLIES TO PURCHASE)	25 00

SIMUTEK COMPUTER PRODUCTS INC.

TECHNICAL QUESTIONS PLEASE CALL [602] 323-9391 4897 E. SPEEDWAY, TUCSON, ARIZONA 85712

TRS-80 is tm of Radio Shack, a Tandy Corp.

BBS Express

letter V (for variable). If you fail to do so, Basic can't handle a logical record length of anything other than 256 bytes.

If you do specify variable-length records, TRSDOS 1.3 lets you specify the logical record length for the file when you create it. Thereafter, you have to specify the same logical record length to get at the file. If you specify a logical record length different from that used at the file's creation, TRS-DOS will give you strange results, ranging from refusing to retrieve anything from the file to generating an error.

LDOS is much more flexible. It assumes that you want to use variablelength records unless you go to the trouble to tell it otherwise. LDOS lets you open a file with a logical record length different from that set at creation, and still handles everything correctly.

Headers

Computer bulletin boards like the BBS Express are, among other things, message-switching programs. The BBS you're writing here stores and displays messages from one user to another. Each message on the message board needs a header to identify it. Each message also needs a place to store the text of the message.

Our headers contain four pieces of information for you, and an additional two pieces of invisible, secret information used by the system. You can change the invisible information, so you should make the file for headers, Messages/BBS, a random file. The key to that decision is that the information is changeable.

length, we assigned the information to a sequential file. The BBS represents each message on the board by a sequential file containing the text, and by a record in a header file, Messages/BBS.

The Table sets out the field names in the records of all of the BBS's files. The Listing shows the Open and Field statements for all files.

Messages/BBS's line 220 opens the file, and sets the logical record length to 97. Why 97? Because the information we keep in each record for each message on the board equals 97, so Messages/BBS's logical record length is 97.

The reference to SD\$ probably needs some explanation. The BBS is designed to work with a two-drive system, and you need to specify the drive where a given file can be found. Earlier in the program (in line 100 for those with a copy), SD\$, the system drive, is set to drive zero and DD\$, the data drive, to drive 1. Line 220 Opens Messages/BBS, on drive zero. If you want to use another drive, change the definition in line 100.

The first four fields in a record from Messages/BBS are self-explanatory. But what about the secret information, F2\$ and S2\$?

Invisible Files

F2\$ is the file name of the sequential file that contains the text of the message. F2\$ safely tucks this file's name away, never displaying it to the user.

The secret files protect you from telecommunications vandals, people who delight in leaving messages named "System" in the hope of zapping a board. Because the text of the messages re-However, only the BBS Express can mains unchanged and is of uncertain put a file name on the disk's directory. 190 OPEN"R",3,"SYSTEM/BBS"+SD\$ 200 FIELD 3,2 AS SL\$,2 AS SH\$,2 AS SN\$,2 AS SV\$,16 AS SP\$,1 AS SF\$,16 AS SA\$,2 AS SC\$,2 AS SM\$,2 AS NM\$,2 AS ND\$,2 AS DS\$:RETURN 210 FOR X=0T015:FIELD 3,X*16 AS DUMMY\$,16 AS F\$(X+1):NEXT:RETURN 220 OPEN"R",1,"MESSAGES/BBS"+SD\$,97 230 FIELD 1,20 AS T1\$,20 AS F1\$,32 AS S1\$,17 AS T2\$,7 AS F2\$,1 AS S2S: RETURN 240 OPEN"R", 2, "MEMBERS/BBS"+SD\$, 113 250 FIELD 2,20 AS N1\$,25 AS A1\$,25 AS C1\$,1 AS L1\$,2 AS V1\$,16 AS A2\$,2 AS M1\$,2 AS C2\$,16 AS P1\$,2 AS UH\$,1 AS LP\$,1 AS RP\$:RETURN 260 OPEN"R", 2, "XASPACE/BBS"+SD\$, 181 270 FIELD 2,20 AS N1\$,16 AS P1\$,128 AS D1\$,9 AS F2\$,2 AS XA\$,4 AS XL\$,1 AS LP\$,1 AS RP\$: RETURN 280 OPEN"R",3,"USER/BBS"+SD\$,62 290 FIELD 3,20 AS U1\$,17 AS U2\$,17 AS U3\$,8 AS U4\$: RETURN Program Listing. Program for storing information in sequential files.

ile: System/B	BS Lines 190-210
ield Variable	Contents
SL\$	Low message number
	on system
SH\$	High message number
CNIC	on system
SN\$	Number of message
SV\$	on system Default video width
SP\$	System password
SF\$	System line feeds
SA\$	Default access
SC\$	Number of callers to system
SM\$	Maximum number of
	messages on system
NM\$	Number of members
ND\$	Number of data files
DS\$	Data slot
F\$(Section names
NM\$	Index string
ile: Messages	/BBS Lines 220-230
ield Variable	Contents
T1S	To whom addressed
F1\$	From whom
S1\$	Message subject
T2\$	Date and time sent
F2\$	Invisible file name
S2\$	Bit-mapped
ile: XASPAC	CE/BBS Lines 260-270
Field Variable	Contents
Field Variable N1\$	Contents XA file's public name
N1\$ P1\$ D1\$	XA file's public name
N1\$ P1\$	XA file's public name XA file's password
N1\$ P1\$ D1\$ F2\$ XA\$	XA file's public name XA file's password Description of file XA file's secret name Number of times accessed
NIS PIS DIS F2S XAS XLS	XA file's public name XA file's password Description of file XA file's secret name Number of times accessed File's length in bytes
NIS PIS DIS F2S XAS XLS LPS	XA file's public name XA file's password Description of file XA file's secret name Number of times accessed File's length in bytes Left pointer
NIS PIS DIS F2S XAS XLS	XA file's public name XA file's password Description of file XA file's secret name Number of times accessed File's length in bytes
NIS PIS DIS F2S XAS XLS LPS RPS	XA file's public name XA file's password Description of file XA file's secret name Number of times accessed File's length in bytes Left pointer
NIS PIS DIS F2S XAS XLS LPS RPS	XA file's public name XA file's password Description of file XA file's secret name Number of times accessed File's length in bytes Left pointer Right pointer (BBS Lines 240-250)
N1S P1S D1S F2S XAS XLS LPS RPS	XA file's public name XA file's password Description of file XA file's secret name Number of times accessed File's length in bytes Left pointer Right pointer (BBS Lines 240-250)
N1S P1S D1S F2S XAS XLS LPS RPS File: Members	XA file's public name XA file's password Description of file XA file's secret name Number of times accessed File's length in bytes Left pointer Right pointer /BBS Lines 240-250 Contents
N1S P1S D1S F2S XAS XLS LPS RPS File: Members Field Variable N1S A1S C1S	XA file's public name XA file's password Description of file XA file's secret name Number of times accessed File's length in bytes Left pointer Right pointer /BBS Lines 240-250 Contents Member's name Street address City/State/Zip
N1S P1S D1S F2S XAS XLS LPS RPS File: Members Field Variable N1S A1S	XA file's public name XA file's password Description of file XA file's secret name Number of times accessed File's length in bytes Left pointer Right pointer //BBS Lines 240-250 Contents Member's name Street address City/State/Zip Line feed after carriage
N1S P1S D1S F2S XAS XLS LPS RPS File: Members Field Variable N1S A1S C1S L1S	XA file's public name XA file's password Description of file XA file's secret name Number of times accessed File's length in bytes Left pointer Right pointer //BBS Lines 240-250 Contents Member's name Street address City/State/Zip Line feed after carriage return
N1S P1S D1S F2S XAS XLS LPS RPS File: Members Field Variable N1S A1S C1S L1S	XA file's public name XA file's password Description of file XA file's secret name Number of times accessed File's length in bytes Left pointer Right pointer //BBS Lines 240-250 Contents Member's name Street address City/State/Zip Line feed after carriage return Video width
N1S P1S D1S F2S XAS XLS LPS RPS File: Members Field Variable N1S A1S C1S L1S V1S A2S	XA file's public name XA file's password Description of file XA file's secret name Number of times accessed File's length in bytes Left pointer Right pointer //BBS Lines 240-250 Contents Member's name Street address City/State/Zip Line feed after carriage return Video width User's authorized access
N1S P1S D1S F2S XAS XLS LPS RPS File: Members Field Variable N1S A1S C1S L1S V1S A2S M1S	XA file's public name XA file's password Description of file XA file's secret name Number of times accessed File's length in bytes Left pointer Right pointer // BBS Lines 240-250 Contents Member's name Street address City/State/Zip Line feed after carriage return Video width User's authorized access Number of messages left
N1S P1S D1S F2S XAS XLS LPS RPS File: Members Field Variable N1S A1S C1S L1S V1S A2S M1S C2S	XA file's public name XA file's password Description of file XA file's secret name Number of times accessed File's length in bytes Left pointer Right pointer // BBS Lines 240-250 Contents Member's name Street address City/State/Zip Line feed after carriage return Video width User's authorized access Number of messages left Number of calls
N1S P1S D1S F2S XAS XLS LPS RPS File: Members Field Variable N1S A1S C1S L1S V1S A2S M1S C2S P1S	XA file's public name XA file's password Description of file XA file's secret name Number of times accessed File's length in bytes Left pointer Right pointer // BBS Lines 240-250 Contents Member's name Street address City/State/Zip Line feed after carriage return Video width User's authorized access Number of messages left Number of calls User's password
N1S P1S D1S F2S XAS XLS LPS RPS File: Members Field Variable N1S A1S C1S L1S V1S A2S M1S C2S P1S UHS	XA file's public name XA file's password Description of file XA file's secret name Number of times accessed File's length in bytes Left pointer Right pointer // BBS Lines 240-250 Contents Member's name Street address City/State/Zip Line feed after carriage return Video width User's authorized access Number of messages left Number of calls User's password High number retrieved
N1S P1S D1S F2S XAS XLS LPS RPS File: Members Field Variable N1S A1S C1S L1S V1S A2S M1S C2S P1S	XA file's public name XA file's password Description of file XA file's secret name Number of times accessed File's length in bytes Left pointer Right pointer // BBS Lines 240-250 Contents Member's name Street address City/State/Zip Line feed after carriage return Video width User's authorized access Number of messages left Number of calls User's password
NIS PIS DIS F2S XAS XLS LPS RPS File: Members Field Variable NIS AIS CIS LIS VIS A2S MIS C2S PIS UHS LPS RPS	XA file's public name XA file's password Description of file XA file's secret name Number of times accessed File's length in bytes Left pointer Right pointer // BBS Lines 240-250 Contents Member's name Street address City/State/Zip Line feed after carriage return Video width User's authorized access Number of messages left Number of calls User's password High number retrieved Left pointer Right pointer
NIS PIS DIS F2S XAS XLS LPS RPS File: Members Field Variable NIS A1S C1S L1S VIS A2S MIS C2S PIS UHS LPS RPS File: User/BB	XA file's public name XA file's password Description of file XA file's secret name Number of times accessed File's length in bytes Left pointer Right pointer // BBS Lines 240-250 Contents Member's name Street address City/State/Zip Line feed after carriage return Video width User's authorized access Number of messages left Number of calls User's password High number retrieved Left pointer Right pointer S Lines 280-290
N1S P1S D1S F2S XAS XLS LPS RPS File: Members Field Variable N1S A1S C1S L1S V1S A2S M1S C2S P1S UHS LPS RPS File: User/BBS Field Variable	XA file's public name XA file's password Description of file XA file's secret name Number of times accessed File's length in bytes Left pointer Right pointer //BBS Lines 240-250 Contents Member's name Street address City/State/Zip Line feed after carriage return Video width User's authorized access Number of messages left Number of calls User's password High number retrieved Left pointer Right pointer S Lines 280-290 Contents
N1S P1S D1S F2S XAS XLS LPS RPS File: Members Field Variable N1S A1S C1S L1S V1S A2S M1S C2S P1S UHS LPS RPS File: User/BBS Filed Variable U1S	XA file's public name XA file's password Description of file XA file's secret name Number of times accessed File's length in bytes Left pointer Right pointer //BBS Lines 240-250 Contents Member's name Street address City/State/Zip Line feed after carriage return Video width User's authorized access Number of messages left Number of calls User's password High number retrieved Left pointer Right pointer S Lines 280-290 Contents User's name
N1S P1S D1S F2S XAS XLS LPS RPS File: Members Field Variable N1S A1S C1S L1S V1S A2S M1S C2S P1S UHS LPS RPS File: User/BBS Field Variable	XA file's public name XA file's password Description of file XA file's secret name Number of times accessed File's length in bytes Left pointer Right pointer //BBS Lines 240-250 Contents Member's name Street address City/State/Zip Line feed after carriage return Video width User's authorized access Number of messages left Number of calls User's password High number retrieved Left pointer Right pointer S Lines 280-290 Contents

U4\$

Elapsed time

Table. Field variables.

BBS Express

The vandals can leave messages named whatever they wish, but these names never get on the disk's directory.

What file name should the BBS Express use? We assigned each message a number. We construct a unique file name using the message number, which stores the text. For example, the text of message 2 will be stored in a sequential file named MSG0002/BBS, message 100 in MSG0100/BBS, and so on.

The final field is S2\$. This is bit-mapped, like the bit-mapped port we talked about at the start of this series (see "The BBS Express," May 1984, p. 42). Each bit in the byte is assigned a different meaning. Next month, we'll show you how to map information into S2\$ and then retrieve it.

In addition to the message board, the BBS Express offers a data base of permanent files of interest to its users. This area (often referred to as the XA space, perhaps in deference to CompuServe Information Service, which uses the same term for data base) requires the same kind of management

Vandals can leave messages named whatever they wish, but these names never get on the disk's directory.

as the message board. Lines 260 and 270 field the records in the header file, XASPACE/BBS.

There's some invisible information here as well. The real name of the sequential file containing the text is hidden in F2\$, and there are two mysterious pointers, labeled Left and Right. The pointers work with a binary tree which you'll construct in a future issue. You can see the same fields in the membership log, lines 240-250.

That leaves two files, User/BBS and System/BBS. User/BBS stores

the names and log-in and log-out times for your visitors. It's a random file. Periodically, you can kill this file when it gets too long.

System Defaults

The BBS Express's bulletin board lets you set certain system defaults, such as the line width, establishing a line feed after a carriage return, the names of the sections of the board (more on this in a later issue), and various other parameters that the BBS needs for a new user. This is stored in System/BBS, along with an in-memory string that Record 1 is fielded one way (line 200), Record 2 in another (line 210), and Record 3 still another (various program lines not listed here). You get a lot of information into just three System/BBS records.

Catch the BBS Express next month and we'll explain an advanced level of secret-keeping—bit mapping.

Contact J. Stewart Schneider and Charles E. Bowen at P.O. Box 404, Catlettsburg, KY 41129.

Alcor C Professional Quality at an affordable price

Alcor C is superbly documented and unmatched in ease of use. It is supplied with a RUNC utility that allows you to execute programs without the need of a time consuming link. It also comes with a linking loader that links together separately compiled functions and builds executable command files.

Alcor C is an efficient program development tool. The fast one pass compiler also contains the preprocessor, so no extra steps are necessary. It generates object code directly so there is no time consuming assembly required. Everything you need to develop C programs, including the source for the libraries is included with the C compiler.

Multi-Basic is a trademark of Alcor Systems TRS80 is a registered trademark of Tandy Corporation UNIX is a trademark of Bell Laboratories CP/M is a trademark of Digital Research MSDOS is a trademark of Microsoft Our Advanced Development Package is an optimization tool. It contains one utility that optimizes for space and another that optimizes for speed. The prime number benchmark (Byte magazine, Aug. '83) executes in 78 seconds on the TRS80 Model III, 39.5 seconds on the TRS80 Model 4 and 9 seconds on the Tandy 2000 after optimization.

Alcor C is compatible in more ways than one. It is UNIX compatible so you can run existing applications written in C. It is also TRS80® Pascal compatible so you can use your existing libraries of Pascal functions and procedures.

Alcor C is available for the TRS80 models I, III and 4; Tandy 2000, IBM PC, and CP/M. It is compatible with TRSDOS, LDOS, NEWDOS, DOSPLUS, MSDOS, PCDOS, CP/M and CP/M plus.

Alcor C	\$139
Other products	
Advanced Development	
Package	\$ 69
Blaise I Text Editor	
(Mod. 1 or 3)	\$ 49
Blaise II Text Editor	
(all others)	\$ 79
Multiprocessor Assembler	\$ 69
Alcor Multi-Basic	\$139
Alcor Pascal	
(for CP/M, MSDOS,	
PCDOS)	\$139
Complete Development	
System	\$250
includes compiler, text edit	or and

advanced development package

Add shipping \$6 USA, \$28 overseas



13534 Preston Road, Suite 365 Dallas, Texas 75240 214/494-1316

Knowing Your LEFT\$ From Your RIGHT\$

On my computer screen, a character named Louie picks up a stick of dynamite and starts flicking his Bic.

"I've got a gun," I type. "Drop the fire." The screen blanks. Then this message appears from Louie: "Don't shoot! I give up!"

Louie is a character in a computer adventure game I invented. He surrendered not because I was so well armed, but because I manipulated strings in my Basic program.

Using just a few Basic statements, you can give your computer the intelligence to recognize, change, and act on information you enter or store.

The Basic statements that give you these capabilities are ASC, CHR\$, FRE, INKEY\$, LEN, LEFT\$, RIGHT\$, MID\$, STR\$, VAL\$, and STRING\$ (Model 100 Basic has an additional command: INSTR). They're the subjects of this month's column; I'll explain each one in detail.


Before you're finished, you'll see some routines that demonstrate what these statements do. First, I'll define each statement with short examples. Turn on your computer; you'll be using it.

The ASC Statement

The ASC command returns the ASCII code for a specified character. The American Standard Code for Information Interchange (ASCII) consists of 255 numbers that correspond to specific characters and symbols. Every character on your keyboard has a numerical ASCII equivalent. I'll discuss only the ASCII numbers 32-127.

To produce the alphabet, type in PRINT ASC("A"). The computer prints a 65 on the screen. Now type in PRINT ASC("Z"). The computer prints a 90. These numbers represent the ASCII values for the uppercase alphabet.

The ASCII numbers for the lowercase alphabet are 97-122. It's easy to determine the ASCII value of any low-



ercase letter: add 32 to its uppercase value.

Use the ASC statement with any string variable. Type in A\$="A" and press the enter key. Then type in PRINT ASC(A\$). You should get a 65 in both cases.

Notice the statement's format in the above example: In ASC("A") the A is within quotes because it's a literal (i.e., the letter A only). In ASC(A\$), the A is not within quotes because A is a program variable.

Now type in A\$="ANDREW", press the enter key, and type in PRINT ASC(A\$). The number 65 appears because the ASC statement examines only the first character in the string.

Your computer manual's appendix includes a list of ASCII characters. It's probably referred to as the TRS-80 Code for Information Interchange (TRSCII).

The routine below prints the ASCII code for any key you press:

100 A\$ = INKEY\$ 110 IF A\$<>'''THEN PRINT ASC(A\$) 120 GOTO 100

The CHR\$ Statement

The CHR\$, or character string statement, is the opposite of the ASC statement: It converts the ASCII code in parentheses to the alphanumeric character it represents. For example, type in PRINT CHR\$(65) and hit the enter key. The computer will display an A.

CHR\$ converts all numbers in the ASCII character set (1-255). Numbers below 32 are printing control codes. Numbers above 122 produce graphics that you can't create with the keyboard.

In discussing string handling, I'll concentrate on ASCII numbers 65-90 (the uppercase alphabet), 97-122 (the lowercase alphabet), and 48-57 (numerals 0-9).

The Key Box

Models I and III Models 4 and 100 16K RAM Basic

Is BASIC holding you back? pC won't.

Allegro Software presents pC, a structured, high-level language and compiler designed to meet your TRS-80 programming needs. pC is simple, fast and efficient. And its 100+page manual includes an excellent tutorial introduction to structured programming

- · Fast one-step operation
- · pC programs run up to 50 times faster than comparable BASIC programs
- pC generates optimized Z80 native code no need to struggle with assembly
- · programs can be compiled separately create your own program libraries
- comes with a library of over 60 functions, supporting disk files, graphics memory management, strings, device-independent I/O and I/O redirection
- pC subroutines can be called from assembly language, and assembly-language subroutines can be called from pC
- . run time library requires less than 2K of memory
- · no royalties to pay on pC programs you sell
- comes with free machine-language arcade game with source code!

Requires TRS-80 Model I/III, 2 disk drives, 48K

And for after hours

Sam Steel and the Stone Girl

The Place: A city like any other - only more so

The Time: August 17, 1940

The Man: Sam Steele — a private dick who could use a little folding green, not to

mention some luck!

It all starts with a call from one of the city's most prominent and influential citizens Thereafter it's a race against time to solve the case. If you don't, someone is going to die

Sam Steele and the Stone Girl is a private eye adventure game

Sam Steele and the Stone Girl ... \$24.95

Allegro Software P.O. Box 6593, Station J Ottawa, Ontario, Canada K2A 3Y7

Above prices in Canadian funds. Add \$3.00 per order for shipping and handling. Ontario

residents add 7% sales tax No CODs, please

TRS-80 is a trademark of Tandy Corp.

HERE IT IS!

SUPERLOG 4

No Hassle Information Management on the Model 4 and 4P. for TRSDOS 6.1 \$119.95

SUPERLOG 3 for LDOS 5.1 Models I, III, 4 and 4P \$119.95

LOG for TRSDOS 1.3 Model III \$49.95 LOG for TRSDOS 2.3 Model 1 \$49.95

KSoft - 331 (601) 992-2239

318 Lakeside Drive Brandon, MS 39042 MasterCard or Visa accepted Add \$5.00 for shipping and handling

(TRSDOS is a trademark of Tandy Corporation) (LDOS is a trademark of Logical Systems, Inc.)

Introducing Super Utilit

The indispensible first-aid kit for TRS-80 users only from PowerSoft.

ven the healthiest computer needs occasional "doctoring". And that's precisely what Super Utility 4/4P is for. To help you handle routine check-ups, take care of minor emergencies and perform major surgery with relative ease. So effective it mends

everything but a broken heart.

The latest generation of PowerSoft's highly-rated program contains over 60 different utilities. So vou can examine file locations.

Reformat without crasing data. Test

or manipulate 4 memory. Save valuable data and disks. Revive dead files. And

much, much more. So easy you can perform near miracles in no time.

Version Four enhancements make Super Utility 4/4P easier, faster and more efficient than ever. It boots and loads 50% faster. Utilizes 64K for faster file copies and backups It's configurable with most Model I/III/4operating systems for fast, easy transfer of files. And introduces three function keys, including a user-definable key, for easy, single-stroke operations. So economical you

can't afford to be without it.

At only \$79.95, SU4/4P can be yours. And that includes both a master and backup disk, 148 page manual, binder and full support. The more you know about your TRS-80, the more you'll want SU4/4P. The less you know about your TRS-80, the more you'll need SU4/4P.

So place your order today by calling or writing:

PowerSoft Products

11500 Stemmons Freeway Suite 125 Dallas, Texas 75229 214/484-2976



VISA and MasterCard welcome. SU 4/4P \$79.95 SU + 3.2 Model I/III/(4) Please add \$3.00 S/H in USA & Canada; \$10.00 Foreign (airmail)

-306

HIGH TECHNOLOGY AT AFFORDABLE PRICES

Anadex Series		
C. Itoh Prowriter (8510)	Dot Matrix Printers	
C. Itoh Prowriter 2 (132 col) 589.88 EXP-550 Tractor. 129.88 C. Itoh Hot Dot (180 cps) 599.88 Silver Reed EXP-500 449.88 C. Itoh Hot Dot (132 col) 729.88 EXP-500 Tractor. 119.88 EXP-500 Tractor. 119	Anadex Series \$ CALL	Silver Reed EXP-770 979.88
C. Itoh Hot Dot (180 cps). 509.88 Silver Reed EXP-500 449.88 Exp-500 Tractor 119.88 Exp-500		Silver Reed EXP-550 559.88
C. Itoh Hof Dot-2 (132 col) Epson RX/FX/LO Series CALL IDS/DataProducts P-480 IDS/DataProducts P-480 INFORMATION SERIES CALL IDS/DataProducts P-480 INFORMATION SERIES INFORMATION SERIE	C. Itoh Prowriter 2 (132 col) 589.88	EXP-550 Tractor 129.88
Epson RX/FX/LO Series		
DS/DataProducts P-480, 439.88 Star Micronics PowerType CALL		EXP-500 Tractor
Star Micronics PowerType		
DMX-80 (Panasonic 1090) 259.88 Mannesmann Tilly 180-L 879.88 Mannesmann Tilly 5pirit-80 329.88 Chidata Microline 84 Step II 889.88 Chidata Microline 92 469.88 Chidata Microline 93 699.88 Chidata Microline 93 699.88 Chidata Microline 93 699.88 Chidata Microline 93 699.88 Chidata Microline 94 469.88 Chidata Microline 95 699.88 Chidata Microline 96 699.88 Chidata Microline 97 699.88 Chidata Microline 97 699.88 Chidata Microline 98 699.88 Chidata Microline 99 699.88 C		
Mannesmann Tilly 180-L 529.88 Mannesmann Tally Spirit-80 329.88 Smartmodem (1200bd) 559.88 Novation SmartCat 1200bd 169.88 Novation SmartCat 1200bd 169.88 Novation SmartCat 1200bd 169.88 103 (300bd) 169.88 121 (1200bd) 369.88 121 (1		Star Micronics PowerType CALL
Mannesmann Tally 180-L 879.88 Hayes Microcomputer Products		
Mannesmann Tally Spirit-80 329.88 Smartmodem (1200bd) 529.88 Okidata Microline 84 Step II 889.88 Novation SmartCat Okidata Microline 92 469.88 Novation SmartCat 169.88 Okidata Microline 92 469.88 103 (300bd) 169.88 Panasonic 1090 339.88 Star Micronics Gemini 15X 299.88 USR Password (1200bd) 369.88 Star Micronics Gemini 15X 429.88 Star Micronics Delta 10 369.88 Star Micronics Delta 10 369.88 Star Micronics Delta 10 369.88 Star Micronics Radix 10 CALL Star Micronics Radix 10 CALL Toshiba P-1351 1689.88 P-1351 Tractor 169.88 Citch A-10 Starwriter 549.88 Citch A-10 Starwriter 549.88 Citch F-10 Printmaster 1079.88 EMS Diskettes (SSSD) 10/bx 22.88 EMS Diskettes (SSDD) 10/bx 22.88 EMS Diskettes (SSDD) 10/bx 23.88 EMS Diskettes (SSDD) 10/bx 24.88 EMS Dis		
Okidata Microline 82A/83A		
Dicidata Microline 84 Step II 889.88		
Dikidata Microline 92		
Accessories		
Panasonic 1090 339.88 Star Micronics Gemini 10X 299.88 Star Micronics Gemini 10X 299.88 Star Micronics Gemini 15X 429.88 Star Micronics Delta 10 369.88 Star Micronics Delta 10 369.88 Star Micronics Radix 10 CALL Star Micronics Radix 10 CALL Toshiba P-1351 1689.88 P-1351 Tractor 169.88 P-1351 Tractor 169.88 C. Itoh A-10 Starwriter 549.88 C. Itoh A-10 Starwriter 549.88 EMS Diskettes (SSDD) 10/bx 22.88 EMS Diskettes (SSDD) 10/bx 24.88 C. Itoh F-10 Starwriter 1079.88 EMS Diskettes (SSDD) 10/bx 24.88 C. Itoh F-10 Tractor 189.88 EMS Diskettes (SSDD) 10/bx 24.88 C. Itoh F-10 Tractor 189.88 EMS Diskettes (SSDD) 10/bx 24.88 C. Itoh F-10 Tractor 189.88 EMS Diskettes (SSDD) 10/bx 24.88 C. Itoh F-10 Tractor 189.88 EMS Diskettes (SSDD) 10/bx 24.88 C. Itoh F-10 Tractor 189.88 EMS Diskettes (SSDD) 10/bx 24.88 C. Itoh F-10 Tractor 189.88 EMS Diskettes (SSDD) 10/bx 24.88 C. Itoh F-10 Tractor 189.88 EMS Diskettes (SSDD) 10/bx 24.88 C. Itoh F-10 Tractor 189.88 EMS Diskettes (SSDD) 10/bx 24.88 C. Itoh F-10 Tractor 189.88 EMS Diskettes (SSDD) 10/bx 24.88 C. Itoh F-10 Tractor 189.88 EMS Diskettes (SSDD) 10/bx 24.88 C. Itoh F-10 Tractor 189.88 EMS Diskettes (SSDD) 10/bx 24.88 EMS Diskettes (SSDD) 10/bx 24.88 C. Itoh F-10 Tractor 189.88 EMS Diskettes (SSDD) 10/bx 24.88 EMS Diskettes		
Star Micronics Gemini 10X 299.88 Star Micronics Gemini 15X 429.88 Star Micronics Gemini 15X 429.88 Star Micronics Delta 10 369.88 25-wire RS-232 Cable 39.88 Star Micronics Delta 15 559.88 Star Micronics Radix 10 CALL Star Micronics Radix 15 CALL Color TRS-80 Color Computer Printer Interface 89.88 P.1351 Tractor 169.88 M. Color TRS-80 Color Computer Printer Interface 89.88 C. Itch A-10 Tractor 149.88 EMS Diskettes (SSSD) 10/bx 22.88 EMS Diskettes (SSSD) 10/bx 22.88 EMS Diskettes (SSSD) 10/bx 24.88 EMS Disket		
Star Micronics Gemin 15X 429.88 Star Micronics Delta 1		
Star Micronics Delta 10 369.88 Star Micronics Delta 15 559.88 Star Micronics Radix 10 CALL Star Micronics Radix 15 CALL Toshiba P 1351 1698.88 Printer Cables Printer Cables Printer Cables Printer Cables Printer Interface Star Microlar		
Star Micronics Delta 15. 559.88 Star Micronics Radix 10 CALL		(pins 1-8 & 20)
Star Micronics Radix 10 CALL Toshiba P-1351 1689.88 Printer Cables Model III/4, Model III/4 S29.88 Printer Cables Model III/6, Model III/4, Mod		25-wire RS-232 Cable
Star Micronics Radix 15		
Toshiba P-1351		
Color TRS-80 Color Computer Printer Interface 89.88 Effect 199.88 Effect	Star Micronics Radix 15 CALL	
Color Colo		
Letter-Quality Printers C Itoh A-10 Starwriter. \$ 549.88 C Itoh A-10 Tractor 149.88 C Itoh A-10 Tractor 149.88 C Itoh F-10 Starwriter 1078.88 C Itoh F-10 Starwriter 1078.88 C Itoh F-10 Printmaster 1379.88 EMS Diskettes (SSSD) 10/bx. 26.88 C Itoh F-10 Tractor 189.88 EMS Diskettes (SSDD) 10/bx. 33.88 EMS Diskettes (SSDD) 10/bx. 33.88 EMS Diskettes (SSDD) 10/bx. 34.88 EMS Diskette Box. 24.88 EMS Diskettes (DSDD) 10/bx. 33.88 EMS Diskettes (DSDD) 10/bx. 33.88 EMS Diskettes (DSDD) 10/bx. 34.88 EMS Diskettes (DSDD) 10/bx	P-1351 Tractor 169.88	
C. Itoh A-10 Starwriter. \$ 549.88 EMS Diskettes (SSSD) 10/bx 22.88 C. Itoh F-10 Starwriter 1079.88 EMS Diskettes (SSDD) 10/bx 26.88 C. Itoh F-10 Starwriter 1379.88 EMS Diskettes (SSDD) 10/bx 33.88 EMS Diskettes (DSDD) 10/bx 33.88 E	Lotton Quality Drintons	
C. Itoh R-10 Starwriter. 1079.88 EMS Diskettes (SSDD) 10/bx. 26.88 C. Itoh F-10 Printmaster. 1379.88 EMS Diskettes (DSDD) 10/bx. 33.88 EMS Diskettes (DSDD) 10/bx. 34.88 EMS Dis	Letter-quality Printers	TEC External Drives 199.88
C. Itoh F-10 Starwriter	C Iton A-10 Starwriter \$ 549.88	
C. Itoh F-10 Printmaster. 1379.88 EMS Diskette Box. 24.88 EasiFeed Sheet Feeder. 598.88 Wisurge suppression, 5 cord). 59.88 Diablo 620/API. CALL Microfazer 8K P/P. 134.88 Diablo 630/API. CALL Microfazer 64K P/P. 194.88 Microfazer 64K P/P. 194.88 NEC 2010/2030. 899.88 Microfazer 128K P/P. 249.88 NEC 2010/2030. 1499.88 Microfazer 128K P/P. 579.88 NEC 2000/3500 Tractor. 239.88 Microfazer 512K P/P. 799.88 NEC 3530. 1429.88 80 Column Printer Stand. 39.88 COlumn Sprint 11/40. 1559.88 Trace Sound Trap (80 col). 129.88 Oume Sprint 11/55. 1769.88 Trace Sound Trap (132 col). 189.88 Sprint 11 Tractor Feed. 219.88 2-Way Printer Switch Box. 159.88 EasiFeed Sheet Feeder. 599.88 4-Way Printer Switch Box. 159.88 EasiFeed Sheet Feeder. 799.88 4-Way Printer Switch Box. 159.88 Print Medical Science		
C. Itoh F-10 Tractor. 189.88 Kensington MicroSaver (4 outlets 599.88 Diablo 620/API. CALL Microfazer 8K P/P. 134.88 Microfazer 8K P/P. 134.88 EasiFeed Sheet Feeder. 599.88 Microfazer 64K P/P. 194.88 NEC 2010/2030. 899.88 Microfazer 128K P/P. 249.88 NEC 2000/3500 Tractor. 239.88 Microfazer 526K P/P. 579.88 NEC 3530. 1429.88 NEC 3530. 1429.88 SOCIUMN Printer Stand. 39.88 Qume Sprint 11/40. 1558.88 Trace Sound Trap (132 col). 189.88 Outlet Sprint 11/40. 1558.88 Trace Sound Trap (132 col). 189.88 EasiFeed Sheet Feeder. 599.88 4-Way Printer Switch Box. 159.88 EasiFeed Sheet Feeder. 799.88 4-Way Printer Switch Box. 159.88 EasiFeed Sheet Feeder. 799.88 4-Way Printer Switch Box. 159.88 EasiFeed Sheet Feeder. 799.88 4-Way Printer Switch Box. 159.88 EasiFeed Sheet Feeder. 799.88 4-Way Printer Switch Box. 159.88 EasiFeed Sheet Feeder. 799.88 4-Way Printer Switch Box. 159.88 EasiFeed Sheet Feeder. 599.88 4-Way Printer Switch Box. 159.88 EasiFeed Sheet Feeder. 599.88 4-Way Printer Switch Box. 159.88 EasiFeed Sheet Feeder. 599.88 4-Way Printer Switch Box. 159.88 EasiFeed Sheet Feeder. 599.88 4-Way Printer Switch Box. 6ALL		
EasiFeed Sheet Feeder. 599.88 Wisurge suppression, 6' cord) 59.88 Diablo 620/API CALL Microfazer 8K P/P 134.88 Diablo 630/API CALL Microfazer 64K P/P 194.88 EasiFeed Sheet Feeder 599.88 Microfazer 128K P/P 249.88 NEC 2010/2030 899.88 Microfazer 256K P/P 579.88 NEC 2000/3500 Tractor 239.88 Microfazer 256K P/P 799.88 NEC 3530. 1429.88 80 Column Printer Stand 39.88 Oume Sprint 11/40 1559.88 Trace Sound Trap (80 col) 129.88 Oume Sprint 11/45 1769.88 Trace Sound Trap (132 col) 189.88 Sprint 11 Tractor Feed 219.88 2-Way Printer Switch Box 109.88 EasiFeed Sheet Feeder 599.88 4-Way Printer Switch Box 159.88 Column Printer Switch Box 159.88 Print the EasiFeed Sheet Feeder 599.88 4-Way Printer Switch Box 159.88 Column EasiFeed Sheet Feeder 599.88 Print the Printer Switch Box 159.88 Print the EasiFeed Sheet Feeder 599.88 Print the EasiFeeder 599.88 Print the EasiFeeder 599.88 Print the EasiFeeder 599.88 Print the EasiFeeder 599.89 Print the EasiFeeder	C. Itoh F-10 Printmaster 1379.88	
Diable 620/API CALL Microfazer 8K P/P 134.88 Diable 630/API CALL Microfazer 64K P/P 194.88 EasiFeed Sheet Feeder 599.88 Microfazer 128K P/P 249.88 NEC 2010/2030 899.88 Microfazer 128K P/P 579.88 NEC 3530 1429.88 Microfazer 512K P/P 799.88 NEC 3530 1429.88 80 Column Printer Stand 39.88 Oume Sprint 11/40 1559.88 132 Column Printer Stand 49.88 Oume Sprint 11/55 1769.88 Trace Sound Trap (30 col) 129.88 Sprint 11 Tractor Feed 219.88 2-Way Printer Switch Box 109.88 EasiFeed Sheet Feeder 599.88 4-Way Printer Switch Box 159.88 Coume Letter/Pro (20cps) 709.88 Printwheels & Ribbons CALL	G. Hon F-10 Tractor	
Diable 630/API CALL Microfazer 64K P/P 194.88 EasiFeed Sheet Feeder 599.88 Microfazer 128K P/P 249.88 NEC 2010/2030 899.88 Microfazer 256K P/P 579.88 NEC 2000/3500 Tractor 239.88 Microfazer 512K P/P 799.88 NEC 3530 1429.88 80 Column Printer Stand 39.88 LO Sheet Feed (NEC) 479.88 132 Column Printer Stand 49.88 Oume Sprint 11/40 1559.88 Trace Sound Trap (80 col) 129.88 Sprint 11 Tractor Feed 219.88 2-Way Printer Switch Box 109.88 EasiFeed Sheet Feeder 599.88 4-Way Printer Switch Box 159.88 Coume LetterPro (20cps) 799.88 Printwheels & Ribbons CALL		
EasiFeed Sheet Feeder. 599.88 Microfazer 128K P/P 249.88 NEC 2010/2030. 899.88 Microfazer 256K P/P 579.88 NEC 2000/3500 Tractor 239.88 Microfazer 512K P/P 799.88 NEC 3530. 1429.88 80 Column Printer Stand 39.88 LO Sheet Feed (NEC). 479.88 132 Column Printer Stand 49.88 Oume Sprint 11/40. 1559.88 Trace Sound Trap (80 col). 129.88 Oume Sprint 11/55 1769.88 Trace Sound Trap (132 col). 189.88 Sprint 11 Tractor Feed. 219.88 2-Way Printer Switch Box. 109.88 EasiFeed Sheet Feeder. 599.88 4-Way Printer Switch Box. 159.88 Oume Letter Pro (20cps). 799.88 Printwheels & Ribbons. CALL	Diable 620/API	Microfazer 8N P/P 134.88
NEC 2010/2030. 699.88 Microfazer 256K P/P. 579.88 NEC 2000/3500 Tractor 239.88 Microfazer 512K P/P. 799.88 NEC 3530. 1429.88 80 Column Printer Stand. 49.88 Cume Sprint 11/40. 1559.88 132 Column Printer Stand. 49.88 Cume Sprint 11/55. 1769.88 Trace Sound Trap (132 col). 189.88 Sprint 11 Tractor Feed. 219.88 2-Way Printer Switch Box. 109.88 EasiFeed Sheet Feeder. 599.88 4-Way Printer Switch Box. 159.88 Oume Letter Pro (20cps) 709.88 Printwheels & Ribbons. CALL		Microfazer 128V D/D
NEC 2000/3500 Tractor 239.88 Microfazer 512K P/P 799.88 NEC 3530. 1429.88 80 Column Printer Stand 39.88 LO Sheet Feed (NEC) 479.88 132 Column Printer Stand 49.88 Owne Sprint 11/40 1559.88 Trace Sound Trap (80 col) 129.88 Sprint 11/55 1769.88 Trace Sound Trap (132 col) 189.88 Sprint 11 Tractor Feed 219.88 2-Way Printer Switch Box 109.88 EasiFeed Sheet Feeder 599.88 4-Way Printer Switch Box 159.88 Oume Letter Pro (20cps) 709.88 Printwheels & Ribbons CALL		Microfavor 256V D/D 570 69
NEC 3530. 1429.88 80 Column Printer Stand 39.88 L Q Sheef Feed (NEC). 479.88 132 Column Printer Stand 49.88 Qume Sprint 11/40. 1559.88 Trace Sound Trap (132 col) 129.88 Sprint 11 Tractor Feed 219.88 Trace Sound Trap (132 col) 189.88 EasiFeed Sheef Feeder 599.88 2-Way Printer Switch Box 109.88 Coume Letter/Pro (20cps) 709.88 4-Way Printer Switch Box 159.88 Printwheels & Ribbons CALL		Microlater Etak DID 700 00
LO Sheet Feed (NEC). 479.88 132 Column Printer Stand. 49.88 Qume Sprint 11/40. 1559.88 Trace Sound Trap (80 col). 129.88 Sprint 11 Tractor Feed. 219.88 2-Way Printer Switch Box. 109.88 EasiFeed Sheet Feeder. 599.88 4-Way Printer Switch Box. 159.88 Qume Letter Pro (20cps) 709.88 Printwheels & Ribbons. CALL		90 Column Printer Stand 20 88
Oume Sprint 11/40. 1559.88 Trace Sound Trap (80 col) 129.88 Oume Sprint 11/55. 1769.88 Trace Sound Trap (132 col) 189.88 Sprint 11 Tractor Feed 219.88 2.Way Printer Switch Box 109.88 EasiFeed Sheet Feeder 599.88 4.Way Printer Switch Box 159.88 Oume Letter/Pro (20cps) 709.88 Printwheels & Ribbons CALL		
Oume Sprint 11/55. 1769.88 Trace Sound Trap (132 col) 189.88 Sprint 11 Tractor Feed 219.88 2-Way Printer Switch Box 109.88 EasiFeed Sheet Feeder 599.88 4-Way Printer Switch Box 159.88 Oume LetterPro (20cpa) 709.88 Printwheels & Ribbons CALL		Trace Sound Tran (80 col) 420 08
Sprint 11 Tractor Feed. 219.88 2-Way Printer Switch Box 109.88 EasiFeed Sheet Feeder 599.88 4-Way Printer Switch Box 159.88 Oume LetterPro (20cps) 709.88 Printwheels & Ribbons. CALL		
EasiFeed Sheet Feeder 599.88 4-Way Printer Switch Box 159.88 Qume LetterPro (20cps) 709.88 Printwheels & Ribbons CALL	Sprint 11 Tractor Feed 219.88	
Qume LetterPro (20cps) 709.88 Printwheets & Ribbons CALL		
	LetterPro Tractor Feed	80 Column Printer Paper
(2500 sheets/carton)	700.00	
(avan anavan an ma (1777) 100,000		30,00

We know computer mail-order... we wrote the book

The book is ready: our Spring 1984 Catalog, a comprehensive buyer's guide that makes shopping by mail easier than ever before. Now you can get straight answers and complete specifications from one source. And we explain the technical terms so that even beginners can understand what even beginners can understand what they're buying. No matter how you order—by phone or mail—you'il get the answers you need to select the right product every time. Find out what it's like to shop with the

company that wrote the book on computer mail order; send \$2 for our Spring 1984 Catalog today



TECHNICAL SALES DESK: (603) 881-9855 TOLL-FREE ORDER DESK: (800) 343-0726 Hours: 9:00 to 5:30 EST, Monday-Friday

- FREE shipping on all orders (UPS ground)
- Shipments fully insured at no extra charge MasterCard, VISA, American Express, Diners Club & Carte Blanche
- credit cards accepted
- No surcharges on credit card
 Cards are not charged until you order is shipped from our warehouse
 CODs accepted up to \$1000 (add \$10 for COD handling). Payable with
- certified check, money order or cash.
- Full warranties on all products
- 1-year extended warranties are available for many products (just ask)
 Sorry, no APO/FPO or foreign orders











THE BOTTOM LINE

MILFORD, NH 03055-0423 (603) 881-9855

MODEL III

MODEL 4



State of the art technology in board design, our direct replacement of Radio Shack's" internal RS-232 board, mounts, inside the Model III or 4 on the existing brackets. All cables, screws and complete mounting instructions are included. Non-technical people with high that installation is quick, straight toward and simple requiring less than 15 minutes to complete. replacement of Radio Shack's* or 4 on the existing brackets All is are included. Non-technical

Total compatability with Radio Shack" and all existing software is maintained. Software programmable baud rates from 50 to 19.200 baud are supported along with programmable word length, stop bits, and party May be utilized in either half of full duplex operation

Outstanding Value

Only Guaranteed One Full Year Dealer Inquiries invited

Please forward payment by a cashier's check or money order. Visa or Mastercharge also accepted.

Add \$3 00 shipping & handling (Foreign orders quoted on request)



800-231-3680

Pan American ELECTRONICS

800-531-7466

Radio Shack TRS-80's

People you Trust to give you the very best!





- Lowest Price
- Reliable Service
- Quality Products





22511 Katy Fwy., Katy (Houston) Texas 77450 (713) 392-0747 Telex 774132

250

BASIC TAKES

The following routine displays these characters:

CLS: FOR X = 65 TO 90: PRINT CHR\$(X);:NEXT CLS: FOR X = 97 TO 122: PRINT CHR\$(X);:NEXT FOR X = 48 TO 57: PRINT CHR\$(X);:NEXT

Don't be confused that numbers have different ASCII number values. Zero, for example, has an ASCII value of 48, but Basic treats the number zero as a character.

The FRE Statement

Your computer automatically reserves a certain number of bytes for strings when you turn it on. To see how many bytes your system reserves, turn off your computer, turn it on again, press the enter key once or twice, type in PRINT FRE("A"), and press the enter key.

The FRE statement also displays the amount of memory available for string storage. The computer can run out of string space; if a program uses too many bytes for storage it produces an out-of-string (OS) error. Avoid this by using the Clear command to free enough memory to hold all the string characters you're using.

It's important to start all Basic programs with a Clear statement. If the program has no strings, type in CLEAR 0 to save space. Enter the Clear command first, and Basic will only address it once. For example, the program line

110 CLEAR 500

reserves 500 bytes of computer memory for strings.

However, if you go from this program to one that contains strings but no Clear statement, you'll get an OS error when you try to run the program.

The INKEY\$ Statement

Type in and run this program line:

100 PRINT INKEY\$;: GOTO 100

Now type in anything you want. Whatever you type in appears on the screen. That isn't so interesting until you realize that it's happening while your one-line program runs. This technique demonstrates the difference

between the INKEY\$ and Input commands. You can use INKEY\$ while a program runs, but the Input command stops the program and waits for you to type in a response.

The INKEY\$ command returns a one-character string in a lightning-quick scan of the keyboard. If you don't press a key, the computer returns a null or zero-length string. Otherwise, the program displays whatever you type in.

Here's a short routine using IN-KEYS:

100 CLS 110 A\$ = INKEY\$ 120 IF A\$<> "" THEN PRINT @ 0,A\$ 130 GOTO 110 140 END

Run this program, and you'll notice that it differs from the previous one because the value of INKEY\$ passes to A\$ on each keyboard scan.

It's also possible to store a character string while you run the program using INKEY\$:

100 CLS 110 A\$ = A\$ + INKEY\$ 120 PRINT @ 0,A\$ 130 GOTO 110 140 END

The LEN Statement

The LEN, or length command, displays the number of characters in a specified string. For example, typing PRINT LEN("HARMONICA") returns a 9, since the string contains nine characters. When you type in A\$="HARMONICA", and PRINT LEN (A\$), Basic returns the same answer.

Notice the format: The string you're testing must be within parentheses. If it's a literal string, it must also be between quotes.

The LEFT\$, RIGHT\$, And MID\$ Statements

LEFT\$, RIGHT\$, and MID\$ are the most powerful string commands. Although they're simple by definition, their uses are complex.

Type in A\$ = "ROBERT" and then PRINT LEFT\$(A\$,3). The computer prints ROB, the first three characters in the string. The first value in parentheses is the variable you're testing, and the second value is the number of characters you want to print starting from the string's left.

You can also use this with string literals: PRINT LEFT\$("HARMONI-CA",6) returns the same answer.

The RIGHT\$ command, as you've probably guessed, is similar to the LEFT\$ command, but works from the right side of the string. Try typing in and running the following lines:

100 PRINT RIGHT\$("HANDSOME",4)
110 PRINT RIGHT\$("CARAVAN",3)

The computer responds by displaying the words SOME and VAN.

The program below uses LEFT\$ and RIGHT\$.

100 REM * FRANKLY, MY DEAR 110 CLS 120 A\$="I REALLY DON'T CARE" 130 PRINT "I SAY " A\$" BUT INSIDE " LEFT\$(A\$,9);RIGHT\$(A\$,4) 140 END

The MID\$ command lets you pull out characters from the middle of a string. Type in PRINT MID\$("POST-HUMOUSLY",5,6) and hit the enter key. Basic displays the word HUMOUS.

The first position in the parentheses again tells the program what string to examine. The next position tells Basic to go to the fifth position in the character string, and the last position tells Basic to display the next six characters.

Now type in PRINT MID\$("POST-HUMOULSY",6). Notice that there are only two positions in parentheses. In this form, the statement displays all characters from the sixth character to the end of the string.

The STR\$, VAL, and STRING\$ Statements

The STR\$ command converts a number into a character string. VAL returns the numeric value of a string. You can use them together to juggle values and strings.

Calculator, in Program Listing 5, shows a use for VAL. To clarify the use of the STR\$ and VAL statements, I'll discuss the available forms for each.

Type in PRINT VAL("1234") and press the enter key. To start, 1234 is a string, but its value (VAL) is a numeric value.

Now type in A\$ = "100", hit the enter key, type in B\$ = "50", and hit the enter key. If you type in PRINT

BASIC TAKES

A\$ + B\$, the computer simply shoves the strings together: 10050. This isn't a mathematically correct answer. But you can use strings in arithmetic equations. Type in A = VAL(A\$), hit the enter key, type in B = VAL(B\$), and hit the enter key again. Then type in PRINT A + B to get a mathematical answer derived for the original string values.

STR\$ works in reverse of VAL. Type in A=25, then type in A\$=STR\$(A) and press the enter key. A\$ is now a string of the characters 25.

You might confuse the STRING\$ statement with STR\$. STRING\$ returns a string made of a stated number of the same character.

Type in PRINT STRING\$(10,"*") and press the enter key. The result is a row of 10 asterisks.

You can print a string of a character that's not on the keyboard if it has an ASCII value. This is possible because the ASC number also works: PRINT STRING\$(10,42).

You can't mix characters in a STRING\$ command, but you can

print one or more groups of characters in a row, as in PRINT STRING\$ (10,42);STRING\$(10,43);STRING\$ (44).

You can also compress a STRING\$ value into a letter variable. Type in A\$ = STRING\$(32,"-"). If this is in a program, you can print a line of dashes anytime you include the line PRINT A\$.

If you experiment with the STRING\$ command using ASCII numbers, you may stumble onto the graphics characters I cover next month. Type in CLEAR 300 and press the enter key to be sure you have enough string space available. As a preview, type in PRINT STRING\$ (64,153) and press the enter key (Model 100 users, try PRINT STRING\$ (40,252) instead).

STRING\$ is good for borders, lines, and graphics charts. Dice Odds, in Program Listing 1, presents the odds for the outcomes of rolling two dice. It might teach you something about the game of craps.

```
100 REM * DICE ODDS * TRS-80 MODELS I, III AND 4
110 CLS
120 CLEAR 500
130 PRINT @ 0, "DICE ODDS -- BELL CURVE"
140 DIM A(13): RANDOM
150 B=RND(6)+RND(6)
160 A(B) = A(B) +1
170 C=2
170 C=2

180 FOR D=64 TO 704 STEP 64

185 IF C<10 THEN PRINT @ D+1,""; ELSE PRINT @ D,"";

190 PRINT C"-"STRING$(A(C),"*");
200 C=C+1
210 IF A(C)=59 THEN PRINT @ 896,"";: END
220 NEXT D
230 T=T+1
240 PRINT @ 32, "TRIAL: "T;
250 GOTO 150
260 END
                    Program Listing 1. Dice Odds.
```

```
100 REM * INSTRING ROUTINE * TRS-80 MODELS I, III AND 4
110 CLS
120 CLEAR 500
130 INPUT "TYPE A SENTENCE AND PRESS ENTER"; AS
140 INPUT "NOW TYPE ONE WORD TO TEST WHETHER IT EXISTS WITHIN TH
E SENTENCE YOU JUST TYPED"; B$
150 FOR A=1 TO LEN(A$) +1-LEN(B$)
160 IF MID$(A$,A,LEN(B$)) = B$ THEN 210
170 NEXT A
180 PRINT "THE WORD "B$" ISN'T FOUND IN THE FOLLOWING SENTENCE:"
190 PRINT AS
200 END
          "YES, THE WORD "B$" BEGINS AT CHARACTER"A
210 PRINT
220 PRINT "WITHIN THE FOLLOWING SENTENCE:"
230 PRINT AS
240 END
              Program Listing 2. INSTR demonstration program.
```

The INSTR Statement

INSTR is short for INSTRING. This is a statement in itself on the Model 100, but it isn't part of Model I, III, or 4 Basic. INSTR tests to determine whether a large string contains a smaller string. No matter which computer you have, consider what comes next. It will help you to understand what happens in INSTR in Program Listing 2. This is a short routine that works on the Models I, III, and 4.

If you have a Model 100, type in A=INSTR("MY NAME IS CLARA BELLEFLEUR", "CLARA"). Then type in PRINT A. The answer is 12 because A is given the value of the starting position of the characters sought—CLARA—within the larger string. If A is zero it means CLARA is not in the larger string.

Consider the form: A = INSTR ("HELLO", "HE"). First comes the numeric variable, then the statement INSTR, then the larger string and smaller string separated by a comma between parentheses.

My examples don't make much sense. It's perfectly obvious the characters CLARA exist within the first string. In practice, however, you'll perform INSTR tests on letter variables: Z=INSTR(A\$,B\$). The tests might concern variables that don't change as the program runs. With that we get back to Louie, with whom we started this column. With INSTR, your computer understands a larger vocabulary.


More serious uses of the INSTR function include a word-processing program that finds specified character groups within the text, or a program that automatically collects data and correlates it by comparing material stored within strings.


Quite often, you might want to test the yes or no answer in a program as a condition for doing something else. Assume that a no answer yields a zero and yes yields a number higher than zero. Here's an example given as a short listing. If in response to the prompt, you enter one of the numbers in the LUCKY\$ string, you win.

```
100 REM * LUCKY TICKET/ MODEL 100 ONLY*
110 CLS
120 LUCKY$ = "324 567 444 678"
130 LOSER$ = "SORRY. YOU DIDN'T WIN."
```













Introduction to TRS-80 Data Files

Learn by doing with this guide to writing a data base manager. This book, with its accompanying software, takes you through a simple mailing list program to teach you about sequential and then random access files. The construction of a DBM and the techniques for moving data to and from disks are discussed Book and TRS-80 disk, \$24.95 CC7398, 102 pp.

Low Cost Costing **Product Costing** with Your Microcomputer

Low Cost Costing can save small businesses thousands of dollars. Decision makers who need to find product costs quickly and accurately can get a handle on manufacturing costs. Step-by-step instructions explain how to find product costs using profit and loss statements and a TRS-80. All the programs are included on the disk that comes with the book. \$24.95, CC7403, 94 pp.

TRS-80 as a Controller

Learn to control outside devices with a TRS-80. This book is an introduction to interfacing. with simple, inexpensive projects. Applications include controlling lights and switches, building a small computer, and suggestions for more complex projects. The book applies to the Model III and, with minor conversions, to the Model I. \$12.95 BK7394 192 pp.

The Rest of 80

Get the 80 Micro articles so good we put them in a book. These 31 neverbefore-published tutorials and utilities were hand-picked for Model I and Model III users. You'll get graphics sorts, renumbering, Pascal tutorials, and more. Both BASIC and assembly-language programs are included. Complete listings are given, with photographs, schematics and examples. \$9.95 BK7392 232 pp.

TRS-80/Z80 Assembly Language Library

Learn to use assembly language on the Model I to its full capacity. Two TRSDOS-compatible disks are included, with programs worth many times the book's cost. You'll learn about TRS-80 hardware and software. general Z80 routines, and TRS-80 utility programs. Examples show you how to apply the information to your everyday programming Model III conversions are given. \$4.50 shipping and handling. \$34.95 BK7395 355 pp. Disks included



TEXTEDIT

a complete wordprocesing system in kit from.

> by Irwin Rappaport WAYNE GREEN PUBLICATION



Nanos System Reference Cards

No more flipping through the TRS-80 manuals to find information you need. Nanos System Reference cards are pocket-sized summaries for your quick, easy reference. Find such information as BASIC commands and instructions, ROM routines. reserved words, and I/O instructions. TRS-80 Model | BASIC & Assembler, FC1002, \$4.95, TRS-80 Model III BASIC & Assembler, FC1003, \$5.95, TRS-80 Model II BASIC & Assembler, FC1005, \$5.95, Z80 Microprocessor, FC1011, \$4.95



Programs for ELECTRONIC

CIRCUIT DESIGN Lethaner

Computer Carnival

For the Models I and III. These sixty programs for beginners will entertain and educate. Children will find mazes, word games, graphics, puzzies, and quizzes. Card games, logic tests, word and number quizzes, and letter guesses make Computer Carnival a learning experience. The Carnival Companion cassette of all sixty programs is also available. Computer Carnival and Carnival Companion \$24.95 CC7389 Computer Carnival \$16.95 BK7389 218 pp. Carnival Companion \$9.95

TEXTEDIT

Build your own word processor with the TEXTEDIT kit. This Disk BASIC system is built in modules, so you can modify them or use only the parts you need. Features include complete editing, search, replace, and count, and upper/lowercase typing on an unmodified Model I. Model III users need the TRSDOS CONVERT utility to use the disk. TEXTEDIT is compatible with any major DOS. It operates with one drive: two drives or copy utility needed to transfer programs to system disk Book and disk package \$24.97 CC7387

Speech Systems for Your Microcomputer

A solid introduction to voice technology. For industry, education, or home use, this book presents many examples of voice input/output using microcomputer systems. Includes buyer's guide, along with over 100 pages of manufacturer's data sheets. with companies addresses and phone numbers. A glossary defines speech technology terms. \$14.95. BK7406, 254 pp., NEW.

Programs for **Electronic Circuit** Design

Electronics engineers and hobbyists will welcome this guide to electronic circuit design with a microcomputer. Each chapter contains a program involving several different types of applications that use the same electronic components. The programs can be used individually or combined into one large program with a master menu, as explained in the book. Software included. \$14.95, CC7411, 128 pp.

-68

For credit card orders, call toll-free, 1-800-258-5473. Or send your order on a separate piece of paper to Wayne Green Books, Retail Sales, Peterborough, NH 03458. Be sure to include the book title, order number, and price. Postage and handling is \$1.50 for the first book, \$1.00 for each additional book. Foreign air mail is \$10.00 per book. Check, money order, or complete credit card information must accompany your order. Orders are payable in US dollars only. Please allow 4-5 weeks for delivery. If you have questions about your order, write to customer service at the above address

BASIC TAKES

140 WINNER\$ = "YOU WIN A TWO-WEEK VACATION IN WEST PETERBOROUGH."
150 INPUT "TYPE YOUR TICKET NUMBER AND PRESS ENTER"; TICKET\$
160 TICKET\$ = "" + TICKET\$ + ""
170 A = INSTR(LUCKY\$, TICKET\$)
180 IF A>0 THEN PRINT WINNER\$ ELSE PRINT LOSER\$
190 END

String Packing

Before we move to the listings, be aware that you can pack up to 255 characters in a one-letter variable. Some ways to do this include:

- Adding literals: A\$ = "GOOD-" + "BY" (a nonsensical method).
- Adding literals and/or variables: A\$ = Z\$ + M\$.
- Gathering values from keyboard input: Z\$ = Z\$ + INKEY\$.
- Using the LEFT\$, RIGHT\$, and MID\$ statements to isolate characters and place them in a new variable: A\$ = LEFT\$(B\$,3) + MID\$(Z\$,3,4) + RIGHT\$(L\$,5).

A string can hold 255 characters, and there are 255 ASCII code numbers. The first 31 don't show up on the string, but by using the following routine you can pack them into a single variable called G\$. The routine shows another way of packing a

You can't mix characters in a STRING\$ command.

string, by values found within a For...Next loop. In this case, the loop goes from 1 to 255, and the program adds each CHR\$ value and then prints the result.

```
100 CLS
110 CLEAR 1000
120 FOR X = 1 TO 255
130 G$ = G$ + CHR$(X)
140 NEXT X
150 PRINT G$
160 FND
```

Now consider the five short listings with this column. Each shows a different aspect of string manipulation.

Dice Odds, in Program Listing 1, demonstrates that rolling two six-sided dice on the average produces more 7's than any other total. This is because more combinations of seven are possible. The other totals are less likely as they range down to 2 and up to 12.

This program produces a kinetic graph of dice rolls, and the statistical

```
result produces a bell curve formed of
asterisks, one for each time the pro-
gram rolls a given total, the bell forms
horizontally to the right of the screen.
```

Line 150 contains the dice roll: two random 6's. Lines 180 and 220 loop, printing each total's result on the left of the screen.

Line 200 prints the possible dice total, C, and a STRING\$ series of asterisks equal to the number of times that particular total has been thrown.

When any total comes up 59 times, line 210 ends the program. For a slower, more accurate bell curve, make these line changes:

```
190 PRINT C"-"STRING$(A(C)/10, "*");
210 IF A(C) = 590 THEN PRINT @ 896,
""":FND
```

Line 160 starts another loop, from one to the length of the array word.

Line 170 is the secret of the routine. The program gives a growing value to which it adds the ASC value of each character in the array word. The MID\$ statement in this line recognized the character and the ASC statement converts it into a number.

If the data words of line 110 are typed correctly Z should total 2133. If it doesn't, the program suggests in line 190 that a data entry error has been made.

This method has its failings. For example, an unfortunate transposition of letters in any data word results in a total of 2133 for Z.

Apart from string considerations, the checksum method can be used when data numbers, rather than string characters, are in question. In such a case, Z is the value of each number added to it.

Alphabet Race, in Program Listing 4, tests how fast you can type in the alphabet. Try running it. The character @ repeats until you hit B. You must type in the letters of the alphabet in sequence and in capital letters. If you have an upper- and lowercase keyboard, lock it into uppercase for this program.

Line 130 sets B\$ to @ because that character has the ASCII value just before the letter A.

An INKEY\$ command in line 140 waits for you to tap a key to give A\$ a value.

Line 150 contains GOSUB to line 200 to test the key you tapped, and in line 160, B\$ is @ or the last correct key

```
100 REM * CHECKSUM DEMO * TRS-80 MODELS I, II AND 4
110 DATA THIS,IS,A,TEST,OF,A,STRING,CHECKSUM
120 CLS: CLEAR 200
130 DIM AS(8)
140 FOR B=1 TO 8
150 READ AS(B)
160 FOR X=1 TO LEN(AS(B))
170 Z=Z+ASC(MIDS(AS(B),X,1))
180 NEXT X,B
190 IF Z<>2133 THEN PRINT "CHECK LINE 110 FOR DATA ENTRY ERROR":
END
200 PRINT "LINE 110 DATA SEEMS TO BE CORRECT"
210 END
```

Program Listing 3. Checksum Demo.

```
100 REM * ALPHABET RACE * TRS-80 MODELS I, III, 4, 100
110 CLS
120 CLEAR 300
130 B$="0"
140 A$=INKEY$
150 IF A$</>
150 IF A$
160 PRINT B$;
170 IF B$
170 IF B$
170 IF B$
170 IF A=26 AND B$="Z" THEN 220
190 GOTO 140
200 IF ASC(A$)=ASC(B$)+1 THEN B$=A$: A=A+1
210 RETURN
220 PRINT
230 PRINT "SCORE:"1000-N
240 END
```

Program Listing 4. Alphabet Race.

TRS-80 COMPUTERS

MODEL IV MODEL 2000 \$2200.00 64K \$1149.00 3360.00 2 DISKS RS 232 **COLOR COMPUTER** MODEL IV P

64K

1091.00

MODEL 12 2999.00

ONE DISK 2339.00

DISK DRIVES

15 MEG HD \$2099.00 5 MEG HD 1699.00 COLOR DISK 0 309.00 229.00 COLOR DISK 1

PRINTERS

ALL OKIDATA CALL **GEMINI 10X** 270.00 **GEMINI 15X** 380.00

\$ 299.00 **DMP-110** DMP-120 \$ 379.00 **DMP-200** DMP-400 499.00 999.00 **DMP-500** 1064.00 DMP-2100 1598.00 **DMP-420** 680.00 **DWP-210** 600.00 **DWP-410** 785.00 **CGP-220** 599.00

Langley St. Clair Green and Amber Screen \$89.00

BODEX CORP. 224 E. MAIN ST. MARLBORO, MASS, 01752 Phone (617) 485-5115 or 481-1029

TRS-80 Trademark of Tandy Corp.

- 381

182.00

TRS-80 to 16K, 32K, or 48K

*Model 1 = From 4K-16K Requires (1) One Kit From 4K-48K Requires (3) Three Kits Model 3 = Color From 4K-16K Requires (1) Kit

uipped with Expansion Board up to 48K Two Kits Required One Kit Required for each 16K of Expansion —

TRS-16K3 *200ns for Color & Model III. . . . \$12.95 TRS-16K4 *250ns for Model I. \$10.95

TRS-80 Color 32K or 64K Conversion Kit

Easy to install kits come complete with 8 ea. 4164-2 (200ns) 64K dynamic RAMs and conversion documentation. Converts TRS-80 color computers with D, E, ET, F and NC circuit boards to 32K. Also converts TRS-80 color computer II to 64K. Flex DOS or OS-9 required to utilize full 64K RAM on all computers.

DUSTRIES Protect Yourself ... **DATASHIELD®** Surge Protector

Eliminates voltage spikes and EMI-RFI noise before it can damage your equipment or cause data loss. Six month warranty.

Model 100.....\$69.95

DATA SHIELD® Back-Up Power Source also available Protect your TRS-80 Model computers.

PC200 (200 Watt Rating). \$349.95 XT300 (300 Watt Rating). \$489.95

\$10.00 Minimum Order - U.S. Funds Onl

\$1.00 Postage for your 1984 JAMECO CATALOG







1355 SHOREWAY ROAD, BELMONT, CA 94002 Phone Orders Welcome (415) 592-8097 Telex: 176043

TRS-80°


WILL YOU PAY TOO MUCH?

CAN YOU BUY DIRECT

Ask About Our "30 DAYS Buy-Back-Policy

WARRANTY:

the RADIO SHACK warranty accompanies all R. S. merchandise sold by us.



MODEL 2000, 768K 2 DR. (10 MEG. HARD DRIVE - BUILT IN).



(R) TRADE MARK OF RADIO SHACK

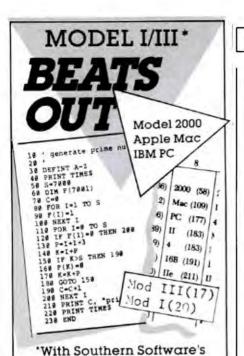
SAVE SALES TAX* PLUS DISCOUNT

TEXAS RESIDENTS ADD ONLY 4%

(Located 30 miles from Fort Worth) 377 Plaza · GRANBURY · NR FORT WORTH, TEXAS 76048

TOLL FREE: 1-800-433-S-A-V-E

Monday thru Friday — 9:00 a.m. to 5:00 p.m. Texas Time Order Inquiries/Customer Service &) IN TEXAS:817-573-411



ACCEL3/4 Basic Compiler

For instance, we compiled this benchmark Basic program from a May 1984 80-Micro article (pp. 96-100). We didn't change a line. Compilation took less than 1 second withonly 18% code expansion. And what performance results! The program ran 3 TIMES FASTER than the Model 2000, and 20 TIMES FASTER than the original Mod I/III uncompiled version.

ACCEL3/4 is the **PRACTICAL** way to get better performing Basic programs.

- Easy to use, on-line with Basic, quick compilation.
- Ultra-acceptant, accepts the whole Basic language (and many nonstandard Basic extensions).
- Huge speedups, programs 2-200 times faster.
- Low code growth, programs only 10-50% larger than original (plus 1.5K runtime module). Can compile 25k + Basic programs.
- No royalties on compiled code.

ACCEL3/4: Mod I/III all dos

\$99°5 + \$2 s/h

EDIT

Full screen editor for basic and SBE programs. Links with Basic for an on-line expert word-processor, FAR better programming productivity.

*40

"3% the cost of a Model 2000! (415) 681-9371

Allen Gelder Software

Box 11721 San Francisco, CA 94101

BASIC TAKES

tapped in the alphabetical sequence.

If B\$ doesn't equal @ then the timer starts in line 170 and the program adds 1 point.

If A equals 26 and B\$ equals Z, then you've typed the last letter, so the program goes from line 180 to 220 for scoring.

If the ASCII value of the letter you typed equals the ASCII number of the next letter in the alphabet, B\$ becomes that next letter in line 200.

Line 230 keeps your score as 1000 minus N, the timer.

Calculator, in Program Listing 5, does chain calculations. It performs continuing computations using addition, multiplication, subtraction, and division.

When you run the program, the screen shows only this:

Total: 0 Number:

Type in numbers and they appear at the right of the word NUMBER:. When the number reads as you want it, press any of the four keys with the * + - / signs on them. You don't need to press shift. As you press an operator key, the program performs that function on the number and the running total and the new total printed to the right of the word TOTAL:.

To start, type in 20 and press the +

key without using shift. The total becomes 20. Now type in 40 and press the + key. The total is 60. Now type in 30 and press the / key. The program divides 60 by 30 for a result of 2.

If you make an entry mistake, press C to clear the NUMBER: value. Press X to clear both the Number and the Total.

Now run the program and see how it works. Then take a look at the listing.

Line 130 creates an eraser that consists of a string of 30 blanks, that gets rid of useless screen material.

Line 140 builds a value into A\$ by using INKEY\$ input.

Line 160 makes INKEY\$ (which is also the rightward character of A\$) worth B\$, which is examined by the program to see if you want to add, subtract, divide, multiply, or clear values.

Line 170 transforms the left part of A\$ (minus the operation command) into a numeric variable of A, for mathematical manipulation in lines 190-200. In this program, if you attempt to divide by zero, the program lets you off with a warning instead of an error message.

Coming attractions—next month I'll look at the 255 ASCII values.

Contact Richard Ramella at 1493 Mountain View Ave., Chico, CA 95926.

```
100 REM * CALCULATOR * TRS-80 MODELS I, III, 4, 10 105 REM * SEE MODEL 100 CHANGES IN LINES 1060-1110
110 CLS
120 CLEAR 500
130 S$=STRING$(30,32)
140 AS=AS+INKEYS
140 AS=AS+INKEY$
150 BS=RIGHTS(AS,1)
155 IF BS="C" THEN AS="": CLS: C=0: GOTO 140
160 IF BS="X" THEN AS="": CLS: GOTO 140
170 IF BS=":" OR BS=";" OR BS="-" OR BS="/" THEN A=VAL(LEFTS(AS, LEN(AS)-1)): AS="": GOTO 190
175 PRINT 0 65, "TOTAL: "C;SS;
177 PRINT 0 128, "NUMBER: "AS;
180 GOTO 140
190 IF B$=":" THEN C=C*A
200 IF B$="-" THEN C=C-A
210 IF B$=";" THEN C=C+A
215 IF A=0 AND B$="/" THEN GOSUB 1000: GOTO 230
220 IF B$="/" THEN C=C/A
230 PRINT @ 136,5$
240 GOTO 140
1000 PRINT @ 896,"DI
1010 FOR T=1 TO 1000
                       896, "DIVISION BY ZERO IMPOSSIBLE"
1020 NEXT T
1030 PRINT @ 896,S$;
1040 RETURN
1050 END
1060 REM * FOR MODEL 100 MAKE FOLLOWING CHANGES:
1070 REM * 175 PRINT @ 41, "TOTAL: "C;S;
1080 REM * 177 PRINT @ 80, "NUMBER: "AS;
1090 REM * 230 PRINT @ 48,55;
1100 REM * 1000 PRINT @ 240, "DIVISION BY ZERO IMPOSSIBLE";
                   1030 PRINT @ 240,55;
1110 REM
1120 END
                                     Program Listing 5. Calculator.
```

discount diskettes

COMMODORE 64 VIC 20 APPLE II, III, Ile TRS 80 ATARI T199/4 IBM 5150 HP85 + Highest Quality + Major Suppliers + + Satisfaction Guaranteed +

	5.25" Soft Sector (RH)						
	SS-DD	SS-DD Floppy	DS-DD Flippy				
GENERIC 10 DISKS	15.50	18.50	25.50				
GENERIC 100 DISKS	135.00	160.00	225.00				

FLOPPY - Great value, use both sides FLIPPY - For SS-drives, guaranteed Sales Tax: 4% (VA only) AMEX VISA MASTER CARD

Call toll free; National 800-426-4363 Virginia 800-552-6762

GENERIC Inc. 15 Mile Course Williamsburg, VA 23185

WEST 1 (800) 654.4058 OF EAST

We Pay for the Shipping & COD

Discounts Starting at 3 Box Quantities							
Dysan • 54 • s-side 23 % • d-den. • s-side 32 % • d-den. s-side 46 % • 8 • s-side 29 % • s-side 35 % • d-den. s-side 35 %	maxell 3½ CALL • 5¼* s-side 1995 d-den. 2595 d-den. 2595 quad 2895 quad 3695 quad 3695	Verbatim •5¼ Datalife s-side 1895 d-den. 1895					
5 ¹ 4 or 3 ¹ 216 ⁷⁵ We Stock"B	8:21 ⁵⁰ sulk-Packed"	Head Cleaners Kits520 Refills955 Analizers 2500					
	54 - 5-side d-den. s-side quad d-side d-den. 35 % s-side d-den. 35 % s	Dysan 54 -54 -5-31 -54 -5-31 -54 -54 -54 -54 -54 -54 -54 -54 -54 -54					

Dealer Inquiries Welcomed

1(800) 654-4058



10/Box

UP's Delivery Only, Add 300 on orders under 3500 or 20 disk

CONVERT YOUR TRS-80 MODEL I, III, OR 4 INTO A



Now you can develop Z-80 based. stand-alone devices such as games, robots, instruments and peripheral controllers, by using your TRS-80 as a development system. The DEVELOP-MATE plugs into the expansion connector of your TRS-80 and adds PROM PROGRAMMING and IN-**CIRCUIT-EMULATION** capabilities to your system (with or without expansion interface)

Complete instructions and sample schematics are included to help you design your own simple stand-alone microcomputer systems. THESE SYSTEMS CAN BE AS SIMPLE AS FOUR ICs: one TTL circuit for clock and reset, a Z-80, an EPROM, and one peripheral interface chip.

When the In-Circuit-Emulation cable is plugged into the Z-80 socket of your stand-alone system, the system becomes a part of your TRS-80: You can use the full power of your editor/assembler's debug and trace program to check out both the hardware and the software. Simple test loops can be used to check out the hardware, then the system program can be run to debug the logic of your stand-alone device.

Since the program is kept in TRS-80 RAM, changes can be made quickly and easily. When your stand-alone device works as desired, you use the Developmate's PROM PROGRAMMER to copy the program into a PROM. With this PROM, and a Z-80 in place of the emulation cable, your stand-alone device will work by itself.

The DEVELOPMATE is extremely compact: Both the PROM programmer and the In-Circuit-Emulator are in one small plastic box only 3.2" x 5.4". A line-plug mounted power supply is included. The PROM programmer has a "personality module" which defines the voltages and connections of the PROM so that future devices can be accommodated However, the system comes with a "universal" personality module which handles 2758, 2508 (8K). 2716, 2516 (16K), 2532 (32K), as well as the new electrically alterable 2816 and 48016 (16K EEPROMs)

The COMPLETE DEVELOPMATE 81, for Model I, with software, power supply, emulation cable, TRS-80 cable, and "universal" personality module \$329

DEVELOPMATE 83, Model III/4 version, same as above . . . \$329 PM2 PERSONALITY MODULE for 2732A EPROM\$15 PM3 PERSONALITY MODULE for 2764 EPROM

ORION Instruments

172 Otis Avenue, Dept. M. Woodside, CA 94062 (415) 851-1172

Master Charge and Visa phone orders accepted California residents please add 6 % sales tax

DISPLAYED VIDEO IS DRIVING DOWN PRICES ON DISKS! Bulling



FREE SHIPPING!



TEC'S NEW HALF-HIGH 40 TRACK DISK DRIVE W/CASE

& POWER SUPPLY AT AN INCREDIBLE LOW PRICE! ON TEACS

φ107.00:::	• 7
TANDON 40 TRACK TM-100-1 W/CASE & POWER SUPPLY.	\$199.00
"YOU CAN BUY THE REST BUT WHY NOT	BUY ONE OF THE BEST!"
TEAC's NEW SLIMLINE 40 TRACK W/CASE & POWER SUPPLY	
TEAC NEW SLIMLINE DOUBLE SIDED 40 TRACK W/CASE & PC	WER SUPPLY\$250.00
TEAC NEW SLIMLINE DOUBLE SIDED 80 TRACK W/CASE & PC	OWER SUPPLY\$299.00
DUAL VERTICAL CASE & POWER SUPPLY TO ACCOM	MODATE TWO SLIMLINE DRIVES.
\$10.00 ADDITIONAL WITH SINGLE DR	IVE PURCHASE
TWO DRIVE 51/4" CABLE (FOR MOST COMPUTERS)\$2	3.99 WITH GOLD PLATED CONNECTORS
MODEL 1 DOUBLE DENSITY BOARD	\$89.00
SANYO COMPUTE	RS
MBC550-128K, 16BIT, ONE 16OK DRIVE\$869.00 MBC555 -	
MBC550-128K, 16BIT, TWO 320K DRIVES\$1449.00 MBC555 - 550 SYSTEMS - INCLUDE: MSDOS, WORDSTAR, CALCSTAR, & 555 SYSTEMS - INCLUDE: MSDOS, WORDSTAR, CALCSTAR, EA INFOSTAR SOFTWARE PACK	EASY WRITER SOFTWARE PACKAGES SYWRITER, SPELLSTAR, MAILMERGE, &

COMREX AMBER MONITOR 9"..... HAYES SMART MODEM 300 BAUD.....\$220.00 1200 BAUD.....\$515.00

ONE YEAR WARRANTY ON TEAC DRIVES/180 DAYS ON TEC & TANDON

PRINTER PRICES

WE'RE NOT GOING TO MAKE YOU CALL FOR PRICES - HERE THEY ARE IN BLACK AND WHITE!!!

EPSON	SANYO			
RX80 W/GRAPHTRAX PLUS \$295.00	PR5000 DAISYWHEEL 15 CPS\$405.00			
RX80 FT W/GRAPHTRAX PLUS\$425.00	PR5500 DAISYWHEEL 20 CPS\$605.00			
RX100 W/GRAPHTRAX PLUS \$585.00	GEMINI 10X\$295.00			
FX80 W/GRAPHTRAX PLUS\$559.00	GEMINI 15X\$449.00			
FX100 W/GRAPHTRAX PLUS \$729.00	CITOH PROWRITER 8510\$369.00			
LQ1500 200 CPS COMING SOON	DWP 210			
1 YEAR WARRANTY ON EPSON PRINTERS	DAISYWHEEL II			
PRINTER CARLE 10' LONG W/GOLD PLAT	FD CONNECTORS STARTING AT\$25 99			

IMMEDIATE DELIVERY Visit our two WE CARRY TRS80 & SANYO COMPUTERS retail locations at: 180 Days Parts and Labor Warranty 886 Ecorse Road DEALER INQUIRIES INVITED

Ypsilanti, MI 48197 (313) 426-5086/(313) 482-4424

or

111 Marshall Street Litchfield, MI 49252

TO ORDER: Call (313) 426-5086 or (313) 482-4424 or (517) 542-3280

ISPLAYED

(517) 542-3939 (517) 542-3947 OR WRITE: DISPLAYED VIDEO 111 MARSHALL ST., LITCHFIELD, MI 49252

(517) 542-3280 (517) 542-3939 (517) 542-3947

AUTHORIZED SANYO DISTRIBUTOR

'TRS-80 is a trademark of the Tandy Corporation

Free Shipping in the U.S.

48 Contiguous States

Prices & Specifications subject to change without notice

DISPLAYED VIDEO IS DRIVING DOWN PRICES ON DISKS!



NO YOU'RE NOT SEEING THINGS. THAT'S FOUR INTERNAL DRIVES IN A MODEL 4!!! THE STORAGE CAPACITY YOU'VE ALWAYS WANTED, AT INCREDIBLY LOW PRICES!!!

\$1799.00/128K \$1879.00 QUALITY BACKED BY DV'S YOU CAN'T LOSE WARRANTY!



MODEL 4 PURE 26-1069 64K, RS232, 2/40 TRACK DRIVES \$1420.00 90 DAY WARRANTY

DISPLAYED VIDEO HAS DONE IT AGAIN!

DISPLAYED VIDEO is offering TRS-80 MODEL 4 disk drive systems for INCREDIBLY low prices, quality backed up by DV's six month you can't lose warranty.

DV's MODEL 4 with 64K, four internal 40 track double density disk drives, sound board with TRSDOS 6.0

PLUG IT IN AND GO ... \$1749.00/128K ... \$1829.00

DV's MODEL 4 with 64K four internal 40/40 track double density, double sided disk drives, sound board with TRSDOS 6.0

PLUG IT IN AND GO ... \$1999.00/128K ... \$2079.00

DV's MODEL 4 with 64K four internal 80/80 track double density, double sided disk drives, sound board with TRSDOS 6.0

PLUG IT IN AND GO . . . \$2199.00/128K . . . \$2279.00

DV's MODEL 4 with 64K two internal 40/40 track double density, double sided disk drives, sound board with TRSDOS 6.0

PLUG IT IN AND GO ... \$1599.00/128K ... \$1679.00

DV's MODEL 4 with 64K two internal 80/80 track double density, double sided disk drives, sound board with TRSDOS 6.0

PLUG IT IN AND GO . . . \$1699.00/128K . . . \$1779.00

Displayed Video systems have a six month you can't lose warranty

MODEL III/4 Internal Two Drive Kit: Includes controller board, dual drive mounting bracket, dual power supply, all hardware

SANYO 550...... \$869.00 SANYO 550-2..... \$1099.00 SANYO 555...... \$1199.00 SANYO 555-2..... \$1549.00

DV'S MODEL I DOUBLE DENSITY BOARDS...\$89.00 MODEL 100 8K \$539.00 24K \$739.00

WE CARRY TRS80 & SANYO COMPUTERS

Visit our retail location at:

111 Marshall Street Litchfield, MI 49252

(313) 426-5086

(313) 482-4424

(517) 542-3280

(517) 542-3939 (517) 542 - 3947

AUTHORIZED SANYO DISTRIBUTOR



IMMEDIATE DELIVERY

Authorized Dealership at:

111 Marshall Street, Litchfield, Michigan 49252

To Order: Call (313) 426-5086; (313) 482-4424; (517) 542-3280 (517) 542-3939; (517) 542-3947

OR WRITE:

Displayed Video, 111 Marshall St., Litchfield, MI 49252

IBM is a trademark of International Business Machines

*TRS 80 is a trademark of the Tandy Corporation Prices subject to change without notice

Deeper into Data Types: Arrays, Records, and More

So far, you've been using predefined data types in your Pascal programs. This month, I'll show you how to create and use your own data types for simple, straightforward program development. The variety of data types permitted in Pascal is one of its most important advantages over Basic.

User-Defined Data Types

Any data type not predefined in Pascal is a user-defined data type. (Remember, integer, Boolean, character, and real data types are predefined.) Arrays, records, and subrange or enumerated data types are user-defined.

Admittedly, Basic can simulate any data type used in Pascal. But Pascal lets you think another step away from how the computer thinks.

In Basic, to code a variable describing a color, you have to use numeric values (e.g., red = 1, orange = 2, blue = 3, black = 4) or string variables and comparisons ("RED", "ORANGE", "BLUE", "BLACK"). The former method makes the program hard to write and read. The latter method uses more space for the variables, and string compression can increase a program's execution time.

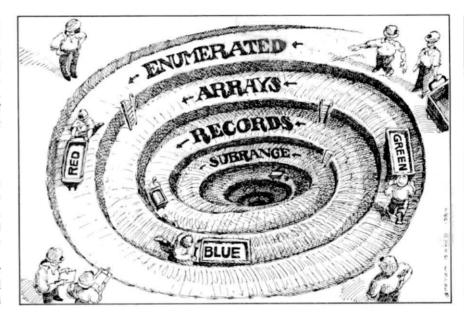
In Pascal, you simply define a type called color and declare variables of that type:

type
 color = (red, orange, blue, black);
var
 ScreenColor, flowerColor, carHue: color;

To use the variables, you can indicate the allowed values directly:

screenColor := orange;
if screenColor = blue then...
else if screenColor = orange then...

Pascal makes the program easier to write (you don't have to remember what color the number 3 represents) and easier to read.



Arrays

Pascal's arrays resemble Basic's arrays. They can have one dimension or several. But while Basic lets you dimension an array with a variable during program execution, a Pascal program must know the size of the array before it can compile. So, you must determine the size of the array at compile time, not at run time.

To declare an array variable, you must use the VAR statement. For example:

var
a: array [1..10.] of real;
b: array [-1..1.] of char;
c: array [5..50.] of integer;

Array "a" has 10 elements; each is a real number. An index of 1-10 references each of these elements uniquely. Array "b" is a character array (char) with three elements. The allowed indices are -1, 0, and 1. If b = xyz, then b[-1] = x, b[0] = y, and b[1] = z. Array c has 45 integer values, referenced by indices 5-50.

Notice that you use square brackets instead of parentheses. If you don't have a convenient way to produce

them (Newscript's editor and Alcor's Blaise Text Editor have brackets), use periods instead of the brackets. So, b(.1.) is the same as b[1].

You can also define an array type in a TYPE statement:

type
 vector = array [1..10] of integer;
var
 a: vector;
b: array [1..10] of integer;

Data types defined in the TYPE section of a Pascal program use the equal sign (=) to indicate equivalence to the described type, as shown above. This differs from the colon (:) used in the VAR section to declare variables.

Note also that you indicate the range of permitted subscripts by the lower subscript followed by two periods and the upper subscript. For instance, a..b limits the range of subscripts to a, b, and all the integer values between them.

In the example above, vector is a user-defined data type; in this case it's an array of 10 integer values. However, b isn't a vector type, even though the variable declarations for a and b



You've Got TOTAL ACCESS

(specializing in TRS80 *)

TO YOUR COMPUTER HARDWARE & SOFTWARE NEEDS. CALL ROSE TODAY!

These drives are complete with power supply, enclosure and external drive connector. For TRS-80 Model I, III, 4, IBM PC and others. All drives are Double Density. All drives step at 6ms or less. SS is single side, DS is double side. Specify Beige or Silver color cover. Add \$5 per drive shipping unless otherwise specified.

COMPLETE FULL SIZE 5.25" DISK DRIVES

DRIVES
40tk Single Side Tandon TM100-1 \$ 199
40tk Single Side "Flippy" MPI 51 (limited
supply) 24
40tk Dual Side Tandon TM100-2 27
40tk Dual Side MPI 52 (limited supply) 28
80tk Dual Side Tandon TM101-4 35
80tk Dual Side MPI 92 (limited supply)
COMPLETE HALF-HIGH 5.25" DISI DRIVES
1ea 40tk SS TEAC FD-55A in dual case \$ 19
2ea 40tk SS TEAC FD-55A in dual case 38
1ea 40tk DS TEAC FD-55B in dual case 27
2ea 40tk DS TEAC FD-55B in dual case 49
1ea 80tk DS TEAC FD-55F in dual case 35
2ea 80tk DS TEAC FD-55F in dual case 59
COMPLETE 8" DISK DRIVES Add \$10 shipping
2ea SS Tandon TM848-1E's in dual case 69
2ea. DS Tandon TM848-2E's in dual case 849
BARE 5.25" & 8" DISK DRIVES Add \$4 shipping
40tk SS, Full Size, Tandon TM100-1 \$ 16
40tk SS, Full Size, "Flippy", MPI 51 219
40tk DS, Full Size, Tandon TM100-2 22
40tk DS, Full Size, MPI 52 (limited supply)25
80tk DS, Full Size, Tandon TM101-4 32
80tk DS, Full Size, MPI 92 (limited supply) 34
40tk SS, Half-High, TEAC FD55-A
40tk DS, Half-High, TEAC FD55-B 21
80tk DS, Half-High, TEAC FD55-F
8" SS, Thinline, Tandon TM848-1E
8" DS, Thinline, Tandon TM848-2E
TRS-80 MODEL III/4 DISK DRIVE KITS A

S8 shipping per kit

an amplant ber an

						oller, power ardware plus
step-b	y-step	instruct	ions			\$ 199
Same	as	above	but	with	1-40tk	single-side

with 2-40tk single-side

need

169

but

drives		******	539
		DOUBLE	DENSITY
CONTROL	LERS A	id \$3 shipping	
Aerocom	DDC		\$ 99
Aerocom	DDC"	with LDOS	149
Aerocom	DOC"	with NEWDOS 8	0-2.0 199

OTHER DRIVE GOODIES Add \$2 shooms

LNDoubler 5"/8" if you

구가 강화한 수 있다. 하나는 그리얼하나 하라면 하는데 그는 사람들이 사람들이 가장 하는데 하는데 하나 하나 하는데 하나 나를 하는데	M
TRSDOS 1.3 Disk & Manual for Model III	\$ 20
TRSDOS 2.3 Disk & Manual for Model I	20
TRSDOS 6.x Disk & Manual for Model 4	29
LDOS for the Model I or III	69
NEWDOS 80 v2.0 for the Model I or III	139
2-drive cable for Model I/III/4	24
2-drive cable for IBM PC	30
4-drive cable for Model I	
Extender cable	13
5.25" drive power supply & enclosure,	-
silver	59

8" drive power supply, fan & enclosure, beige 159

CP/M FOR YOUR TRS-80 MODEL 4/4P

I have tested both the Montezuma Micro and the Radio Shack versions of CP/M for the Model 4 and I have found the Montezuma Micro version vastly superior. Compare the following specifications and see for yourself.

	montozenia mioro	Hadio Gridek
Transient Program Area (TPA)	56K	43K
Bytes Free Space in MBASIC	30,776	18,488
Free Space on Formatted Disk (Not Including Reserved Tracks)	166.5K	154K
User Access to Additional 64K RAM	YES	NO
Time to Load WordStar	4 sec.	9 sec.
	YEA!!!	BOO!!!

The above information really does not do justice to just how well the Montezuma Micro version of CP/M performs in comparison to the Radio Shack version. The utilities such as Interchange are worth the price alone. You can read and write most popular disk formats. Call me and see if your favorites are included. ADM-3A terminal emulation means most popular software will install with no hassle. I have them in stock, ready to ship at only Please add \$4 for shipping \$199

LNW COMPUTERS

PRINTERS & ACCESSORIES

ANADEX D	P-9620B, 24	10cps		\$ 1175
ANADEX	DP-9625B.	240cps.	Near	Letter
Quality				1275
ANADEX D	P-6500, 500	Ocps, NLQ &	Fast	2375
ANADEX D	P-9725, 240	Ocps plus COL	OR	1395
PROWRITE	R 120cps, 1	O" Wide Frict	ion/Trac	or . 349
PROWRITE	R 2.	120cps.	15"	Wide
Friction/Tra	ctor			595
STARWRIT	ER F10-40cr	s Daisy Whe	el	995
LPRINTMA:	STER F10-55	cps Fast Dais	y Wheel	1350
Rutishauser	Bidirectional	Tractor		199
Rutishauser	Sheet Feed	er, A Best On	e	795
A Good, C	heap Sheet I	Feeder for the	F10's	475

SPECIAL SOFTWARE DEALS Add 54 shipping

WordStar 3.3 (Specify Mon:ezuma or RS furmat)	\$ 250
MailMerg SpellStar Starindex	220
WordStar Professional (Above 4 Progams)	450
DataStar Data Entry & Retrieval	175
ReportStar Report Generator	150
InfoStar Advanced DBMS (Above 2 Programs)	300
dBASE II Complete With Disk Tutorial	385
Super Utility Plus 3.2 by Kim Watt	59
CP/M for Model 4 by Monte Zuma	199
Pickles & Trout CP/M 2.2m for the Model II, Model 12	?
and Model 16. Floppy Disk Version	179
Same thing but the Radio Shack Hard Disk	219
131	

Add \$5 handling charge to orders under \$50

ORDER NOW! 800-527-3582 Orders Only Please

Montezuma Micro Radio Shack

Call in your order or write to us at the address below. Texas residents call us at 214-337-4346 and deduct \$2.00 from your order. If you need technical information or service please call the Texas number as the Toll Free lines are for orders only. Prices are subject to change without notice and are mail order only. I accept AMERICAN EXPRESS, MASTERCARD and VISA. You can send a check or a money order. I also accept COD orders but they require cash or a cashier's check upon delivery. If shipping charges are not shown please call for the correct amount. Add \$5.00 handling charge if your order is less than \$50.00. Shipping charges quoted in this ad are for the lower 48 states only. Orders to Canadian address add \$20.00 Documentation Fee if order is \$500.00 or more. Texans add State Sales tax. No tax collected on shipments outside of Texas. SOFTWARE IS SOLD ON A REPLACEMENT BASIS ONLY - NO REFUNDS. If it is defective call us for instructions. Be sure you know what you are buying. Please order from me now--- need the money and I will not jack you around. All merchandise carries the original manufacturers' warranty and all repairs or adjustments will be made by the manufacturer or his designated representative

NEXT DAY SHIPMENT of Goods in Stock.

TOTAL ACCESS P.O. Box 790276 Dallas, Texas 75379 214-337-4346

Copyright 1984 by Total Access TRS-80 is a Trademark of the Tandy Corporation. CP/M is a Trademark of Digital Research

-81

PASCALCULATIONS

are equivalent. Because their names aren't identical, they aren't identical types. This is important when passing parameters to procedures and functions, as you'll see further on.

Program Listing 1 illustrates the use of arrays; the program lets you enter a group of reals and then computes the average value.

One of the nice things about Pascal's complex types is that if two variables are of the same type, you can assign one the value of the other. If arrays a and b are vector types, you need only a single assignment statement to move all the elements of array b into array a:

a:=b;

You don't have to loop, assigning each element of a to its corresponding element in b, as you would in Basic.

This only works if a and b are identical types. If a is vector-type (as defined above), and b is LongVector-type, defined to be the same as vector, then a and b are different types.

You can declare other types of arrays. Standard Pascal uses character arrays instead of string arrays. Alcor's string type is better in many ways, but having character arrays is useful, too. You can even declare arrays of arrays. You can think of a two-dimensional array, for example, as an array of which each element is an array.

You can declare two-dimensional arrays in two ways, as shown below:

type
vector: array [1..20] of real;
matrixA: array [1..10] of vector;
matrixB: array [1..10,1..20] of real;
matrixC: array [1..10] of array [1..20]

```
program sampleArray
type
vector = array [1.100] of integer;
var
numbers: vector;
max: integer;
average, sum: real;
begin
write('How many numbers will you enter? '):
readIn(max);
sum:= 0;
for i:= 1 to max do
begin
write('Enter value **',i:1,' ');
readIn(numbers[i]);
num:=sum + numbers[i];
end;
|compute average|
average:=sum/max;
writein('The average is ',average:10:5);
end.
```

Program Listing 1. Using arrays to compute the average value of a group of reals. Types matrixA, matrixB, and matrixC are equivalent; they use the same amount of space, and if they contain the same order of real numbers, the same indices will refer to the same values.

Records

Records are similar to arrays, except that the elements don't have to be of the same type. You must declare the record type you use in the Type section.

In Program Listing 2, cRec is a user-defined data type. It has elements called fields that are of different types. Customer is a variable declared to be of type cRec. You refer to fields of customer by putting a period between the name of the variable and the field. For example, customer id refers to the id field (type integer) of the variable "customer."

If you want it understood that you're referring to a particular variable, you can use the With statement. Program Listing 3 shows another way to write the program in Listing 2. In Listing 3, the statement id: = 1 means customer.id: = 1; the With statement indicates that "customer" is understood.

Record types help you simplify program development. You can adapt the program in Listing 3 to accommodate many customers by declaring an array of customer variables called cList (Program Listing 4). In this case, cList is an array of 100 elements, each a cRec type. Each record is an element of the list, so you must refer to it with an index. Follow the index with the field to which it refers. CList [1].name refers to the "name" field (a string type) of the first record in the cList array.

Note that you can manipulate complex data items easily in Pascal. If you want to set the second record equal to

Program Listing 2. Declaring the record type.

the first, simply use the statement cList[2]: = cList[1];—each field in cList[2] has the same value as its corresponding field in cList[1]. In Basic, you'd have to loop through different arrays.

Record types put data fields together in logical groups even if their fields have different types. Suppose you want to write a program to store students' answers to true/false tests and you want each record to include student name, ID number, grade on the test, and the answers. It's easy in Pascal:

```
sRec = record
id: integer;
name: string;
grade: char;
answers: array [1..100] of
boolean;
end;
var
```


students: array [1..50] of sRec;

You have declared the type sRec, which contains the fields ID (integer type), name (string), grade (char type, such as A or F), and the answers (a Boolean array). Because "answers" is an array of 100 elements, you can store a true/false test with 100 questions. The variable "students" is an array of 50 of these

Program Listing 3. Using the With statement when declaring record types.

```
program sample;
type
    cRec = recoid
    id:    integer;
    name:    string;
    address:    string;
    amountDue:    real;
    end;
var
    cList: array [1.180] of cRec;
begin
    cList[1].id:= 1;
    cList[1].amme:= bldstr('Jane Doe');
    cList[1].amountDue:= 14.37;
    cList[2]:=cList[1];
end.
```

Program Listing 4. Using the record type to list customer variables.



THE FIRST DISK OF CROSSWORDS

Solve crossword puzzles without a pencil or an eraser! Disk contains 30 original crosswords of varying levels of difficulty. Great fun for crossword puzzle fans and a vocabulary builder for kids. TRS-80 III or IV

Send \$9.95 to

JUST SOFTWARE

128 JOANN DR. MOSES LAKE, WA 98837



You Could Buy Elsewhere. But Why?

SSD SS/DD	DS/DD
.90 17.95	22.95
.95 19.95	25.95
5.90 17.95	22.95
5.95 18.95	23.95
	5/SD SS/DD 5.90 17.95 7.95 19.95 5.90 17.95 5.95 18.95

Let's face it. There are a lot of disks you could buy. So while you're looking, ask yourself four questions... Do they require a minimum order? At Softronics, there is no minimum order. Do they have a lifetime warranty? Most don't. Ours do. Are sleeves, hub rings and labels included? Some do, some don't. Softronics does. Is shipping free with orders over \$1007 At Softronics, it is.

So as you can see, there is a difference. We believe Elephant and Alpine diskettes are top quality with unsurpassed technology built in. And at these prices, with a lifetime warranty, why buy anywhere else?

> Softronics Computer Systems 2300 E. 14th St. Suite 201 Tulsa, OK, 74104 (918) 749-6211


Add \$3.00 shipping on orders below \$100. "We will ship C.O.D. "Money Orders. Bank Wires. Certified and Personal Checks accepted. "Okla. add 6% sales tax. "Sales are final. "30 day written P.O.'s welcomed from govt dept., schools and Fortune 1000 firms. "All disks are in stock. Same day shipping. "Call for quantity discounts. "All prices per box of 10 disks.

NOW You can have a UNIQUE

& Powerful

NETWORKING built into Radio

Shack Models 111 & 4.



HIGH SPEED SERIAL BUS (TWISTED PAIR)

After comprehensive field testing in medical & legal offices, PSM, Inc. is releasing the technology necessary to expand the capabilities of your Model III/4 to MULTI-USER, MULTI-PROCESSING, SHARED DATA APPLICATIONS using Winchester 5.25" hard disks. Each workstation is a complete, independent computer which is tied to the hard disk through a high-speed serial bus. Workstations DO NOT NEED ANY DISK DRIVES; they will boot up properly through the serial bus from the hard disk. It will be running under LDOS as if the hard disk was its drive: 0 !

- · Protects existing software investment
- · Data file sharing
- . Compatible with LDOS 5.1.4

- Shared hard disk [5 to 20 megabytes]
- · File/record lockout capability
- . Used in active medical offices since 2/83.

PSM-W5:	Model 4 w/64k RAM, 40trk DS Floppy, built-in 5 Mbyte hard disk, master network	
	controller, LDOS 5.1.4, Technical Manual	\$4,975.00
PSM T/0:	Model 4 w/64k RAM, boot PROM, satellite network controller, Tech Manual	\$1,875.00
PSM-U5:	PSM upgrade of your Model III/4 w/64k RAM to PSM-W5: incld's 5Mb hard disk, hard	1 1 1 1 1 1 1 1 1 1 1 1 1 1 1 1 1 1 1 1
	disk controller, master network controller, LDOS 5.1.4, power supplies, Tech Manual	\$2,625.00
PSM-U0:	PSM upgrade of your Model III/4 w/64k RAM to PSM T/0: incld's boot PROM, satellite	
	network controller. Tech Manual	\$665.00
PSM-NM:	Technical Manual: Incid's complete description of PSM networking, and application	4-1-0-0
	implementation. Tech Manual purchase will be credited toward later hardware purchase.	\$20.00

programming and systems nanagementing All shipping and handling charges are the customers' responsibility. Technical consultation services available. Modification of Model III/4 to implement networking will void the Tandy warranty.

3866 INDIAN RIPPLE RD., DAYTON, OH 45440 [513] 426-8644

Radio Shack is a trademark of the TANDY CORP

LDOS is a trademark of LOGICAL SYSTEMS, INC.

PASCALCULATIONS

records, so you can store the test answers of 50 students.

In standard Pascal, you can declare variables as a packed array of ..., or a packed record. In many Pascal uses, this greatly reduces storage requirements at the expense of increasing access time to those data items. In Alcor Pascal, the key word Packed has no effect; packed and unpacked variables are the same. That's one way Alcor Pascal differs from UCSD Pascal.

Subrange and Enumerated Data Types

Subrange data types let you limit the range of permitted values. For example, you can indicate that the type unsignedByte can contain only values 0-255, and the type signedByte can contain values - 128 to 127:

```
type
  unsignedByte = 0..255;
  signedByte = -128..127;
var
  a: unsignedByte;
  b: signedByte;
```

Variable a can have values between 0 and 255, inclusive, while b can contain values from - 128 to 127. Unsigned-Byte and signedByte are called subrange types because they are a subrange of a larger type. Remember, the two periods between the lower and upper boundaries on the subrange mean "and all values in between."

You can use subrange types with other types. For example:

```
type
lowerCase = 'a'...'z';
upperCase = 'A'...'z';
allLetters = 'A'...'z';
var
a: lowerCase;
b: upperCase;
c: allLetters;
```

Program Listing 5. Building a date type from enumerated types.

In standard Pascal,
you can declare variables
as a packed array
or a packed record.
In Alcor Pascal,
the key word Packed
has no effect.

These variables are all subranges of a character data type. They work just like a character-type variable, but they have a smaller range of permitted values; variable a can only have the values a-z.

You can use subranges with any ordinal type, that is, any type in which there is an implicit order. The integers, for example, are ordered by value: 1, 2, 3, and so on. The characters are ordered similarly: A is less than Z, a is greater than Z, z is greater than a.

Another ordinal data type is the enumerated type, for which you list all possible values. For example, you can declare a type called month, with permitted values of January-December:

```
type
month = (January, February, March,
April, May, June, July, August,
September, October, November,
December);
summer = June..August;
var
currentMonth: month;
birthMonth: summer;
begin
currentMonth: = November;
birthMonth: = June
end.
```

```
program sample;
{ date declared as before }
var
    currentDate: date;
    monthNumber: 0..11;
    monthNow: month;
begin
    write('Enter month number (0..11): ');
    readIn(monthNumber);
    monthNow := January;
    {loop until ORD(monthNow) equals
        month number }
    while ORD(monthNow) <>monthNumber do
        monthNow := succ(monthNow);
    { monthNow is the correct month
        after this loop }
    currentDate.month:= monthNow
end;
```

Program Listing 6. Using the ORD function to enter a month from the keyboard.

The currentMonth is a month-type variable. You can build an entire date type from enumerated types (Program Listing 5).

Applications

Using enumerated and subrange types can be tricky. If you have a date-type variable, as declared in Listing 5, you can't enter it with a Read or READLN statement. Read only works with simple, predeclared variable types. If you want to enter the month June from the keyboard, and currentDate is declared to be date-type, you can't just type in:

readln(currentDate.month);

because currentDate.month is not a simple data type. There are two approaches you can use. Each requires you to enter a month number; e.g., 5 for June.

The first method is to use the ORD function to go through the months (starting with January) until you get to the proper month (Program Listing 6). The ORD(monthNow) statement returns the ordinal value of the variable monthNow. This value is 0 for January, 1 for February, and 11 for December. The succ(monthNow) function returns the next item in the ordinal type for monthNow. If monthNow is January, then succ(monthNow) returns February.

The While loop continues until the ordinal value of monthNow equals the integer value of monthNumber. When it does, monthNow is set to the correct month. CurrentDate.month is then set equal to this month. If you enter a value of 5 for monthNumber, the While statement loops until ORD(month

Program Listing 7. Using variant records to enter a month from the keyboard.

PASCALCULATIONS

By giving
the same field
two names,
you can bypass
some of Pascal's
strong type checking.

Value) equals 5; that is, until month Value equals June.

The other method uses variant records. Some purists would insist that this method goes against the spirit of structured programming, but I think it's the best way to get the job done. So far, all the records I've dealt with have had fixed fields. However, records can have fields of different types.

Program Listing 7 is an alternative to Listing 6. Month is now a variant record. It can hold different value types; either a type monthType or an integer subrange. You can assign currentMonth.number a value and currentMonth.name is automatically set to the proper month.

This isn't the primary use for variant records, but it does work. That's because Pascal stores the enumerated values internally as numbers from 1 up to 11 (for 12 months). The compiler is strongly typed, so you can't just set currentMonth: = 5; Pascal checks types for assignment statements. But by using variant records, you can set currentMonth.number: = 5, meaning that currentMonth.name is now June.

It's important to note that the variant fields of month (i.e., name and number) refer to the same field; they are simply different names for it. By giving the same field two names (and types), you can bypass some of Pascal's strong type checking. In general, this is a good idea only when you know that the two variants for the field occupy the same amount of space. In this case, you used a subrange of the same size as the user-defined field, so you know they occupy the same space.

Write to Bruce Powel Douglass c/o 80 Micro, 80 Pine St., Peterborough, NH 03458.

Buy the Best CP/M for Tandy computers.

Pickles & Trout CP/M is the product of over four years of experience with Radio Shack computers — and their users.

Thousands of people use it with pleasure. So can you.

IT'S FLEXIBLE

With P&T CP/M 2, you can take advantage of every feature of your Mod II/12/16. Choose from among the 2000 or more CP/M-80 programs now on the market. Use either Radio Shack or Corvus hard disk systems. And use Radio Shack or non-Radio Shack printers, plotters, modems, terminals and other peripherals.

IT'S WELL-SUPPORTED

The fully-indexed P&T manual is understandable and comprehensive. And our experienced support staff is always available to help you.

- 290

IT'S COMPACT AND POWERFUL

P&T CP/M 2 packs a lot of power into as little as 8.5 Kbytes of RAM. Its many unique features include a master diskette that automatically copies itself, an easily-used system MENU, 20 special utilities, programmable keys, a full-screen editor, a screen print function, and many extra programming tools.

IT'S A BARGAIN

The floppy disk version of P&T CP/M 2 is only \$200. Hard disk versions are \$250. And no hardware modifications are required.

Order today or use the attached coupon to find out more about the best CP/M for your Mod II/12/16.

Name				
Address		***		
City		State	Zip	
Phone				
(======	or send	us your business ca	ard.	
Pas.	Pickles & Tr	rout®		
		06, Goleta, Californ	nia 93116	
TROUT.	(805) 685-46	41		'80

TRS-80® Radio Shack/Tandy Corporation; CP/M® Digital Research: Pickles & Trout® Pickles & Trout © 1984 Pickles & Trout

Pack Your Editor/Assembler With Some Powerful Extras

If you've been using one of the "bare bones" editor/assemblers, such as Apparat's EDTASM or Radio Shack's Series 1, you've been missing out on half the fun and power of programming in Assembly language.

While these relatively simple packages will assemble the complete Z80 instruction set, they're missing two significant classes of Assembly-language instructions: conditionals and macros. Conditional commands are useful when you're writing several versions of a single program at once. They direct program flow by incorporating subroutines that are executed only if certain conditions you've specified are met. For example, with one source program, you could write versions of a machine-language utility for tape-based and disk-based Models I, III, and 4.

Conditionals also let you create complex macro instructions; you can use them to force the assembler to decide which set of instructions should be included in a program.

Most programmers use macro commands more often than conditionals. A macro is a tool for adding several lines of source code to a program with a single command. If you use one of the most powerful editor/assemblers, such as EDAS, M-ZAL, or ALDS, you're probably already familiar with them. If you don't, you may not even be familiar with the term.

From a programmer's point of view, an assembler with macro capabilities lets you define new opcodes. (For a review of all TRS-80-compatible editor/assemblers, see "Making Your Selection," p. 58 of this issue.)

For example, suppose you're writing a program that moves a lot of information around in memory. You might find several places in your program where you have to load one val-



ue into DE, another into HL, a third into BC, and then execute an LDIR command. You may also find that you usually have to save the values in the BC, DE, and HL registers on the stack before the block move and then recover those values afterward.

If you consider writing a subroutine to move the block, you'll realize that you could only replace one instruction, LDIR, with a subroutine—you would still have to save and then load the registers before the subroutine call. There is, however, a simpler way. If your assembler has macro capabilities, you need only define a Move macro once, then call it whenever you need to move a block.

To use a macro, you need to include lines of code similar to those in Fig. 1 (each assembler has slightly different syntax). These lines should appear near the beginning of your program. Then, if your program later requires a block move of 256 bytes from 7000@@ hexadecimal (hex) to 3C00 hex, you need simply include the fol-

lowing single source line in the program:

MOVE 3C00H,7000H,100H

The assembler translates that single line into 10 lines, writing code based on the macro template that you already defined, and substituting the values 3C00 hex, 7000 hex, and 100 hex for the parameter names in the macro definition. If you use an assembler that supports both macros and conditionals, you could write the macro in such a way that the assembler

```
MOVE MACRO #DEST, #SOURCE, #COUNT
PUSH BC
PUSH HL
LD HL, #SOURCE
LD DE, #DEST
LD BC, #COUNT
LDIR
POP HL
POP BC
ENDM

Figure 1. Sample lines of code.
```

THE NEXT STEP

would decide if the source and destination blocks would overlap, would choose whether to use an LDIR or LDDR block move, and would calculate the correct values to use in each case.

Macros are useful not only because they help you avoid writing repetitious code over and over, but also because they let you move your Assembly-language code up a notch toward a higher-level language. Once you've defined a library of macro definitions (and debugged those definitions), you've essentially defined a new set of higher-level opcodes that you can use in all your programs.

In many ways, you can think of higher-level languages, especially compiled languages, as a complex set of macros defined in a lower-level language. Though much different in internal structure, an assembler with macro capabilities is somewhat akin to languages like Forth, Lisp, and Logo, because it lets you write new commands in the same language.

Macros on a Budget

If you're using a simple assembler, you may think that macros are fine, but you're not about to spend \$100 or more for a new, fancy assembler just to avoid writing 10 lines of source code now and then. With Program Listing 1, you won't have to.

Listing 1 was inspired by Zen, an assembler that doesn't directly support macros but that includes a Basic program that adds macros from a special library file to standard source code. Normally, you write machine-language routines to add power to Basic programs; there is more than a bit of irony in using a Basic program to help write those machine-language routines in the first place.

Though Zen provided the inspiration for Listing 1, this Basic program is entirely original and, at this stage, more primitive than the macro capabilities of EDAS, ALDS, and M-ZAL. Listing 1 should have enough internal documentation for you to understand how it works, though the string handling gets fairly complex at times. Listing 1 insists on some strict syntax in the macro definitions and calls that let the Basic program run much more quickly than it would otherwise:

You must store the macro defini-

tions in a separate source code file; the first line of that file must contain a remark.

- In both the macro definition file and regular source code file, you must separate all fields by a tab (CHR\$(9)), which is normally generated by pressing the right-arrow key when you're using an editor/assembler.
- The first line of the macro definition must contain the macro name in the label field, the pseudo-op MAC-RO in the opcode field, and a list of up to nine parameters in the operand field.
- Write each parameter as a pound sign (#) followed by a P and then a sin-

gle digit (e.g., #P3). Separate parameters by commas but no spaces.

- End each macro definition with the pseudo-op ENDM in the operand field
- Labels and symbols that are local to the macro should contain a double question mark, ??, which a unique two-digit number will replace during expansion; this avoids "multiply defined symbol" errors in the final source code.
- Invoke a macro in the source code file by putting an exclamation mark and the macro name in the opcode field, followed, in the operand field,

```
Example of a macro definition in the format required by
Program Listing 1:
99919
        ;Macro ADTBL adds a constant value to all
99929
        ;elements of a table.
        ; #P1 = address of table, #P2 = table length
00030
       ; #P3 = value to be added
00040
00050
00060
       ADTBL
00070
                PUSH
00080
                PUSH
                         BC
                                        ;Save registers
00090
                PUSH
                         HI.
                         HL, #P1
BC, #P2
00100
                                        :HL==>table
                LD
                                        ;BC = table length
00110
                LD
                         A, (HL)
A, #P3
00120
       ADT??
                LD
                                        ;Get one element
00130
                ADD
                                        ; Add constant
00140
                LD
                          (HL),A
                                        :Put back in table
                INC
00150
                                        ;HL==> next element
00160
                DEC
                         BC
                                        ;Decrement counter
00170
                LD
                         A,B
                                        ;Get MSB of counter
00180
                OR
                                        ;Merge with LSB
00190
                JR
                         NZ, ADT??
                                        ;Loop back until done
00200
                POP
                         HL
00210
                POP
                         BC
                                        :Restore registers
00220
                POP
                         AF
00230
                ENDM
                                        :End of macro definition
```

You could invoke this macro in your source code by a line like $% \left\{ 1\right\} =\left\{ 1\right\} =\left\{$

01310 !ADTBL 8000H,400H,20H

which would cause every element of a 1K table to be increased by 20 hex (32 decimal). The resulting source code after macro expansion would look similar to this:

```
00151
                PUSH
00152
                         BC
                PUSH
                                       :Save registers
                PUSH
                         HI.
00154
                         HL,8000H
                LD
                                       ;HL==>table
00155
                         BC,400H
                                       ;BC = table length
                LD
                         A, (HL)
00156 ADT03
                LD
                                       ;Get one element
00157
                ADD
                         A,20H
                                       ; Add constant
00158
                LD
                         (HL),A
                                        ; Put back in table
                INC
00159
                         HL.
                                       ;HL==> next element
00160
                DEC
                         BC
                                       :Decrement counter
                         A,B
                LD
00161
                                       :Get MSB of counter
                                       ;Merge with LSB
                OR
00163
                JR
                         NZ, ADTØ3
                                       ;Loop back until done
00164
                POP
                         HL
00165
                POP
                         BC
                                       ;Restore registers
00166
                POP
```

Notice that values have replaced the *P parameters and that the label ADT?? has been replaced by ADT03 both times it was used. The 03 indicates that this is the third expanded macro in the source code.

Figure 2. Example of how Program Listing 1 works.

THE NEXT STEP

Program Listing 1. Macro expander. 1 'MACRO Pre-Processor -Takes a normal EDTASM Source File with MACRO calls and a MACRO Library File (in source-code format) 3 ' Creates a new source code file with all macros expanded. Inspired by the ZEN editor/assembler, but all code 5 is original. 6 Written by Hardin Brothers 8 ' 10 'Variable definitions: MN\$ Name of Macro Library File IS\$ Name of original source file OS\$ Name of new output source file with expanded macros M\$(100) .. Names of macro definitions (maximum of 100) 12 ' MP(100) .. Position of macro definitions in MN\$ file P\$(9) Parameters from source file 13 ' Highest parameter number in macro file 14 ' LA Number of macros expanded LAS LA in string form for '??' substitution in local labels LC Line number counter for output file LC\$ Line number in string form (length = 5) with high bits set 15 ' M\$ Macro name MI\$ Input line from macro (MN\$) file 16 ' 17 ' SI\$ Input line from source (IS\$) SO\$ Output line to expanded (OS\$) file S\$ Temporary SI\$ form during processing TB\$ Holds TAB value (CHR\$(9)) 18 ' 19 ' Z,ZZ Loop counters Z\$ Temporary string for output file header 20 ' File format (EDTASM source files) Each line of source code contains 21 ' 1. 5-digit line number (including leading 0s) with high bit of each digit set 2. A single space (20H) 3. An optional label field 4. An op-code field 22 ' An optional operand field An optional remark field All fields are separated by tab characters (09H) The file contains a 7-byte header before 23 1 the first line number consisting of a ØD3H byte and the first six characters (without extension) of the source file name, left justified. 24 ' The end of the file is marked by a single byte of lAH. 25 ' 26 ' SERIES 1 (Radio Shack's Editor-Assembler) files are identical except that the file starts with the first line number. The ØD3H and 6-byte header are absent. 27 ' To modify this program to work with the SERIES 1 Editor-Assembler, delete lines 3030 to 3100. 28 ' 50 ' Initialize variables and arrays 51 CLEAR 5000 53 DIM MN\$, IS\$, OS\$, P, LA, LA\$, LC, LC\$, M\$, MI\$, SI\$, SO\$, S\$ 54 DIM Z, ZZ, Z\$ 55 TB\$ = CHR\$(9)'TB\$ is tab character 56 DIM M\$(100), MP(100) 57 99 1 Program outline 100 GOSUB 1000 'Get file names 110 GOSUB 2000 'Read macros 120 GOSUB 3000 'Read source and process macros 130 140 CLOSE: END 'End of program 999 ' Get file names for all three files 1000 CLS:PRINT"Macro Instruction Pre-processor" Listing 1 continued

by the strings that replace the #P parameters in the macro definition.

 Macro definitions can't invoke other macros; that is, nested macros are not allowed.

As written, Listing 1 works with EDTASM and assemblers such as ALE that support EDTASM-format source codes. If you want to use Listing 1 with the Radio Shack Series 1 Editor/Assembler, modify it as shown in Listing 1.

You won't be able to use Listing I directly with Instant Assembler or Zeus. Both check each line of source code as you type it in (or load it from disk) for syntax errors, and therefore don't let you write either the source file or macro library file. However, you can write both files with a word processor such as LeScript (which can save the code in EDTASM format), run Listing 1 to expand the macros, and then assemble the resulting code with either assembler.

To help you start building a macro library, Program Listing 2 contains several general-purpose macros that you might find useful. One way to add to your macro library is to look through your own programs to find sections of code that you often use. Translating those sections into macros usually isn't difficult, but finding macro names and parameter orders that make sense to you can often be a challenge.

If you can't quickly recall the name and syntax of the macros in your library, they aren't as useful to you as they should be. I keep a reference list of the macros and their parameters next to my computer; it speeds up my programming and encourages me to use the macros more often.

Once you get used to using macros in your own programming, you'll probably wonder how you ever managed to write anything without them.

Readers who subscribe to Compu-Serve can ask questions or take part in discussions on topics covered by "The Next Step." Go PCS-117 to the Software and Authors' Special-Interest Group (SASIG) and leave your questions addressed to Hardin Brothers on section zero of the message board. Feel free to join in discussions started by others.

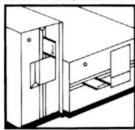




DISK TABS increase the life of your floppy disks by providing a safe area to write and handle



You can sort them by color and easily read the disk name you have chosen



DISK-TABS reduce loss of important data by enabling you to see which disk is indrive while system is running.

→ 403 1:DW CO 38211 Logan Drive Fremont California 94536 (415): 792 1531 SO PACK S COLORS S1 99
SHIPPING S1 50
DEALERS INVITED

ELECTRONIC COMPONENTS



MANUFACTURERS OF QUALITY ELECTRONIC COMPONENTS

- . BATTERY CLIPS & HOLDERS
- CABLE SETS CONNECTORS CAPACITORS • DISPLAYS • LED: • FUSES • JACKS & PLUGS
- KNOBS LAMPS POTENTIOMETERS
- . RF COILS . RELAYS . RESISTORS
- SWITCHES SEMICONDUCTORS SPEAKERS
 TEST EQUIPMENT TRANSFORMERS TOOLS
 - WIRE & CABLE
- OVER 15,000 DIFFERENT ITEMS IN STOCK!
 - Sales and Order Desk
 Open from 6:00a m (PST)
- TERMS: C.O.D., Visa.
 MasterCharge
 (Open Accounts Available)
- Phone and Mail
 Orders Welcome
- Cotalogs Mailed
 Outside USA
 Send \$2.00

MOUSER ELECTRONICS

11433 WOODSIDE AVE SANTEE CA 92071 PHONE (619) 449-2222 TWX 910 - 331-1175

NEW PRICES ... LOWER THAN EVER!

LNW'S TEAM COMPUTER \$1095

COMPUTERS

LNW 80 MOD 2 96K/CPM \$1095
PMC 80 16K TRS80 CLONE 450
SYSCOM/BELTRON 84K APPLE 475
SANYO MBC 550 160K DR 835
SANYO MBC 555 2 160K DRVS. 1090
SANYO MBC 555 2 320K DRVS. 1310
IMB 64K, 2 DRV, COLOR BD 2475

EXPANSIONS

 LNW SYSTEM EXPANSION
 \$329

 HOMES IM2 32K FOR TRS 80 MODI
 129

 MDX-6 MOD 3 & 4 UPGRADE
 230

 HOLMES VID 80+CPM 2.2
 350

 DOUBLE DENSITY ADAPTER
 99

 LN DOUBLER 5/8 & DOS+ 3.5
 199

 HOLMES DOUBLER 5/8
 125

PRINTERS

GORILLA BANANNA \$189 PROWRITER PAR 339 PROWRITER SER 499 PROWRITER 15" PAR 570 PROWRITER 15" SER 670 F-10 40 CPS PAR/SER 999 F-10 55 CPS PAR/SER 1299 F-10 TRACTOR FEED 195 EPSON RX 80 EPSON RX 80 FT 399 EPSON FX 80 499 EPSON FX 100 699 OKIDATA 82A 330 OKIDATA 834 539 OKIDATA SAP 895

OKIDATA 92P
OKIDATA 93P
699

STAR GEMINI 10X
STAR GEMINI 15X
415
STAR DELTA 10
STAR DELTA 15

SILVER REED 500 17 CPS D.WH.
SILVER REED 550 20 CPS D.WH.
510

TOSHIBA 1350 LETTER QUALITY JUKI 6100

SIEMENS PT88 INK JET

CRT MONITORS	
AMDEK 300 GREEN	\$139
AMDEK 300 AMBER	159
AMDEK COLOR II RGB	429
AMDEK COLOR I RGB	289
TAXAN KG12N GREEN	129
TAXAN KG12NUY AMBER	139
TAXAN RGB VISION I	289
TAXAN RGB VISION III	470
TAXAN APPLE CARD	99
GORILLA GREEN/AMBER	95

MODEMS

 SIGNALMAN MARK VII 300 BD
 99

 SIGNALMAN MARK XII 1200 BD
 279

 NOVATION J-CAT 300 BD
 104

 NOVATION SMART CAT 1200 BD
 415

 HAYES SMART MODEM 300 BD
 205

 HAYES SMART MODEM 1200 BD
 465

COMMUNICATIONS SPECIAL

MTERM: SMART TERMINAL PROGRAM
AND VOLKSMODEM 300 BD MODEM \$99

DISK DRIVES

TANDON 100-1 40 TRK S/S	\$189
TANDON 100-1 BARE	149
TANDON 100-2 40 TRK D/S	255
TANDON 100-2 BARE	210
TANDON 100-4 80 TRK D/S	350
TANDON 100-4 BARE	299
TEAC FD55A 40TRK S/S	220
TEAC FD55A BARE	185
TEAC FD55B 40 TRK D/S	245
TEAC FD55B BARE	195
TEAC FD55F 80 TRK D/S	295
TEAC FD55F BARE	250

SPECIAL

TEAC 54A SAME SPECS AS FD55A \$150

TRS 80 SOFTWARE

LAZYWRITER MODIL \$149 ELECTRIC WEBSTER MOD I & 3 119 DOS+ 3.5 MOD 1 & 3 99 MULTIDOS 1.6 79 SUPER UTILITY 3.0 65 OMNITERM 1.6 78 OMNITERM 1.6 MOD IV 78 NEWSCRIPT 7.6 114 TALLYMASTER 69

ACCOUNTING SPECIAL

GENERAL LEDGER, ACCOUNTS REC., ACCOUNTS PAYABLE, CHECK REGISTER INTEGRATED SYSTEM ONLY \$299

24 HOUR TOLL FREE ORDERS VISA/MASTER CHARGE ONLY: (800) 633-2252 EXT 720

ALL QUESTIONS: (313) 538-1112

MICHIGAN RESIDENTS ADD 4% SALES TAX-SHIPPING. CALL FOR CHARGES. PRICES ARE DISCOUNTED FOR CASH AND MONEY ORDER (NON CERTIFIED CHECKS ALL 2 WEEKS TO CLEAR) MASTER CARD AND VISA ADD 3% NO C.O.D. NO NET TERMS.

VESPACOMPUTER OUTLET

699

1495

539

Listing 1 continued

```
3140
                                                                                            SIS = MID*(SIS,7)
                                                                                                                               'strip leading line
Listing 1 continued
                                                                                                                                number and space
    1010 PRINT: PRINT: PRINT
                                                                                     3150
                                                                                            IF INSTR(SI$,"!") <> 0 AND
    INSTR(SI$,"!") - INSTR(SI$,TB$) = 1
    1020 LINEINPUT "File name of Macro Library
                                                          => ":MNS
    1030 LINEINPUT "File name of original source code => ":IS$
                                                                                             THEN GOSUB 5000: GOTO 3200
                                                                                                                               'look for macro call
    1040 LINEINPUT "File name of expanded source code => ";OS$
                                                                                                                                and expand if found
                                                                                     3160
                                                                                            LC = LC + 1 : GOSUB 4000
                                                                                                                               'update line # and make
    1060 PRINT "Macro Library File
                                            => ";MN$
                                                                                                                                into a string
                                            => "; IS$
    1070 PRINT "Original Source Code
                                                                                            SO$ = LC$ + " " + SI$
                                                                                     3170
                                                                                                                               'build output string
                                            => ";05$
    1080 PRINT "Expanded Source Code
                                                                                     3180
                                                                                            PRINT SOS
    1090 PRINT: INPUT "Okay"; Z$
                                                                                     3190
                                                                                            PRINT#2, SO$
                                                                                                                               'string to output file
    1100 IF RIGHT$(2$,1)<>"Y" AND RIGHT$(2$,1)<>"y" THEN GOTO 1000
                                                                                     3200 GOTO 3120
                                                                                                                               'loop for next line
    1110 RETURN
                                                                                     3210 '
    1120 '
                                                                                     3999 '
   1999 '
                                                                                             Change line count (LC) into 5 char. string (LC$)
            Read macro file, collect macro names in M$() and
                                                                                     4000 \text{ LC} = MID$(STR$(LC),2)
            save the position of each in MP()
                                                                                     4010 IF LEN(LC$) =5 THEN GOTO 4040
                                                                                                                               'must be 5 char. long
    2000 OPEN "I",1,MNS
                                                                                     4020 LC$ = "0"+LC$: GOTO 4010
    2010 MC = 0: MP = 1
                                              'Initialize macro
                                                                                     4030 '
                                              counter and line
                                                                                             Set high bit of each character
                                              pointer
    2020 CLS: PRINT MACRO definitions found:
                                                                                     4040 \text{ FOR Z} = 1 \text{ TO 5}
            : PRINT
                                                                                     4050 MID$(LC$,z) = CHR$(ASC(MID$(LC$,z,1)) OR &HB0)
    2030 LINEINPUT#1, MI$
                                              'read line from
                                                                                     4060 NEXT Z
                                              macro file
                                                                                     4070 RETURN
                                                                                                                               'line # string created
    2040
            IF INSTR(MI$, "MACRO") = 0
                                                                                     4080 '
                (INSTR(MI$, "MACRO") - INSTR(MI$, TB$)) <>1
                                                                                     4999 '
             THEN GOTO 2090
                                              'Go if not beginning of
                                                                                             Process and expand a macro definition
                                              Macro definition
                                                                                     5000 \text{ S$} = \text{MID$}(\text{SI$,INSTR}(\text{SI$,"!"})+1)
            MC = MC + 1
                                              'Inc. Macro counter
                                                                                                                               'Strip source line to
    2050
    2060
            M$(MC) = MID$(MI$,7,INSTR(MI$,CHR$(9))-7)
                                                                                                                                macro name
                                                                                     5010 \text{ IF INSTR}(S\$, TB\$) = 0 \text{ THEN M$} = S\$
                                              'Macro name in M$()
                                                                                             ELSE M$ = LEFT$(S$, INSTR(S$, TB$)-1)
    2070
            PRINT M$(MC)
                                                                                                                                macro name to MS
    2080
            MP(MC) = MP
                                              'Copy line # into MP()
                                                                                                                               'find name in list
                                              'Update pointer
                                                                                     5020 FOR Z = 1 TO MC
   2090
            MP = MP + 1
                                                                                     5030 IF M$ = M$(Z) THEN GOTO 5070
    2100
            IF EOF(1) THEN CLOSE: RETURN
                                                                                     5040 NEXT 2
                                              'Repeat until done
    2110 GOTO 2030
                                                                                     5050 PRINT" Macro ";M$;" not found."
   2120 '
   2995 '
                                                                                                                               'stop if macro not
                                                                                          :STOP
            Main Processing Routine
                                                                                                                               found in list
   3000 OPEN "I",1,IS$
                                                                                     5060 '
   3010 OPEN "O",2,0S$
                                                                                     5070 OPEN "I",3,MN$
                                                                                                                               'Open macro file
                                                                                                                              'Read to macro defn.
   3020 LC = 1
                                             'initialize line count
                                                                                     5080 \text{ FOR } ZZ = 1 \text{ TO MP(2)}
   3030 '
                                                                                     5090
                                                                                          LINEINPUT#3, MI$
            Process 1st source line (may not contain a macro call)
                                                                                     5100 NEXT 22
                                                                                     5110 '
                                                                                     5120 IF INSTR(MI$,M$) <>7
   3040 LINEINPUT#1, SIS
                                              'get lc in string form
                                                                                             THEN PRINT "Macro file read error -- ";M$
   3050 GOSUB 4000
                                                                                             :STOP
                                                                                                                               'Stop if read error
   3060 \text{ Z} = STRING\$(6,"")
                                              space for file name
                                                                                     5130 '
                                              header
                                                                                             Find # of parameters expected by macro
   3070 \text{ LSET } 2\$ = \text{LEFT\$}(OS\$, INSTR(OS\$, "/")-1)
                                              '6 characters of name
                                                                                     5140 IF LEN(MI$) = LEN(M$) +7 THEN GOTO 5260 'no macros
                                              into Z$
                                                                                     5150 IF INSTR(MI$,";") <>0
                                              build output line
   3080 \text{ SOS} = 2S + LCS + MIDS(SIS,13)
                                                                                             THEN MI$ = LEFT$(MI$, INSTR(MI$, ";")-2)
   3090 PRINT SOS
                                             'put ØD3H byte, header,
                                                                                                                               'strip comment and its
   3100 PRINT#2, CHR$(&HD3) + SO$
                                              and line in output file
                                                                                                                               leading tab
   3110 '
                                                                                    5160 IF RIGHT$(MI$,1) = CHR$(9)
                                                                                             THEN MIS = LEFTS(MIS, LEN(MIS) -1)
            Now loop to process all the rest
                                                                                                                              'strip trailing tab
                                                                                                                              'get highest parameter #
                                                                                     5170 P = VAL(RIGHT\$(MI\$,1))
   3120 LINEINPUT#1, SI$
                                                                                                                              'go if no parameters
   3130 IF SIS = CHRS(&HlA) THEN
                                                                                     5180 IF P = 0 THEN GOTO 5260
                                                                                     5190 '
              PRINT#2, SI$;: RETURN
                                             'lAH marks end of file
```

TRSDOS ← CP/M

REFORMATTER®

Model II Users!

Convert files between TRSDOS and CP/MI

- REFORMATTER runs under TRSDOS
- Operates on single drive system
- Converts in both directions
- CP/M operating system not needed
- ALL TRSDOS record lengths sup-
- Initializes blank CP/M diskette
- Displays or dumps CP/M files
- Manipulates CP/M directory under TRSDOS
- \$249.00 from stock.

CP/M-IBM, TRSDOS-DEC, and CP/M-DEC versions of REFORMATER also available at \$350.00 from MicroTech Exports, Inc., 467 Hamilton Ave., Palo Alto, CA 94301

☐ Tel: 415/324-9114 ☐ TWX: 910-370-7457 MUH-ALTOS





INNOVATION THROUGH **EXPERIENCE**

Rems offers a broad range of software attractively priced from \$75. to \$295. including:

- Real Estate Investor II
- Real Estate Appraiser 1004

for TANDY 2000, TRS 80 model 4

Rems programs and services are backed by our 30 Day Money Back Guarantee. Free sample diskette available:

Rems Software

Real Estate Microcomputer Systems, Inc. Dept. 80M 526 NW Second Street Corvallis, OR 97330 (503) 757-8887

GIVING YOU CONFIDENCE TO MEET TOMORROWS CHALLENGES

INTRODUCING CASINO 21

A serious game of Blackiack for the TRS-80

- · Closer to casino play than any other computerized game of Blackjack
- · Rules as played in Atlantic City and Las Vegas
- Up to seven players—you play any or all hands
- Splitting pairs, doubling, insurance
- Over 125,000 deals from eight decks

TRS-80 Models I, III, IV Requires 32K, 1 Disk Drive

\$15.95 • Checks only

No Charge or COD

(N.Y. residents add \$1.00 for sales tax)



Dixon Road #12, Carmel, NY 10512 (914) 225-0992

PIKIDM 84



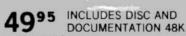
A Complete Pro Football **Prediction Program For The** 1984 NFL SEASON

Accurate vs 'Spread' In 1983 Last 14 Weeks Accurate vs 'Spread' In 1983 Last 14 Weeks
More Features — More Information In 1984 To . . .

BEAT THE SPREAD



- Predicted Scores Each Week
- Season Schedule By Week/Team
- Records & Results 1983-1984 Scores By Week Scores By Team **Division Standings** Stats - Accumulated & Average
- Auto Opponent Input
- Auto Data Update
- · Printed Copy All Screens
- Easy Update—Playoffs/1985 Dealer Inquiries Invited



- Apple II & IIe, III
- IBM, PC, XT
- TRS-80, MOD I/III/IV II*-12*-16* *Add \$15.00 to Purchase Price

STATS NEEDED TO RUN PROGRAM AVAILABLE IN LOCAL NEWSPAPERS

MARATHON WILL FURNISH STATS ALL 20 WEEKS — SEASON PRICE . . . 3500 WE WILL UPDATE PROGRAM IF **BOUGHT AFTER SEASON STARTS N/C**



Orders Call Collect 24 Hrs.



C.O.D.

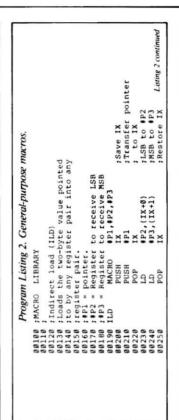
MARATHON SOFTWARE DEPT. M

P. O. BOX 1349 **JACKSONVILLE, TEXAS 75766** (214) 586-8212



THE NEXT STEP

	Read parameters from S\$
5200	IF
5210	IF INSTR(S\$,TB\$) <>0 THEN S\$ = LEFT\$(S\$,INSTR(S\$,TB\$)-1)
5220	POR Z = 1 TO TO TO TO TO THEN PS(Z), ",") <> 0 THEN PS(Z), ",") <> 0 THEN PS(Z) = LEFTS(S, INSTR(S, ",") -1)
	ELSE P\$(Z) = S\$: S\$="" Read source parameters into P\$()
5240	NEXT Z
	Read the macro definition and place in output file
5260	LA = LA + 1: LA = MID$(STR$(LA), 2)$
5270	IF LEN(LA\$) <2 THEN LA\$ = "0" + LA\$
5280	LINE INDUT#3, MI\$ 'Read next line IF INSTR(MIS."ENDM")<>0
	THEN CLOSE 3 : RETURN 'Check for e
5300	
310	IF INSTR(MIS,"??") <>0 THEN MID\$(MIS,INSTR(MIS,"??")) = LA\$ 'Ma
5320	IF
5330	M\$ = LEFT\$(MI\$, INSTR(MI\$,"#")-1) +P\$(VAL(MID\$(MI\$, INSTR(MI\$,"#")+1, 'P1,
5340	
5350	MI\$ = M\$ Copy output
5360	GOTO 5320
370	Pre
5380	LC = LC + 1; GOSUI
5390	MIS = LCS + " + MIS
5400	PRINT#2, MIS
5410	PRINT MIS 'And display
0740	2010



UCING N $\mathbf{R} \mathbf{O} \mathbf{D}$

The EMPRESS

The most advanced Database Management System available today for Motorola 68000 Based Machines. Currently available for the TRS 80 Model 16 running TRS/DOS-16 or XENIX.

FEATURES...

An Interactive Report Writer Second to None . Capable of Managing an Unlimited Number of Records • Written in 68000 Assembly Language . Range, Choose, and Member Integrity Checks . Sophisticated Relation Editor with Ditto and Zoom Facilities • Virtual Fields Computed on Reference • Numeric Fields of 2, 4, or 8 Bytes with 18 digit precision . High level English Language Query System

IDEAL FOR...

Production/Sales/Management Forecasting and Planning

EMPRESS TECHNOLOGY 510 KING ST • LITTLETON, MASS 01460 • 617-486-9601

▶ 397



THE NEXT STEP

	continued						
88268		ENDM			00750	POP AF	
00270					00760	ENDM	
00280	; FILL -	- fill a	my block of m	emory (including	00770 ;		
) with any va	lue.	00780 ; PSHAL	Saves all non-pri	me registers on stack
			ot block		00790 ;	no parameters	ACTIVITY OF THE TRANSPORT OF THE STREET OF T
		length o			00800 PSHAL	MACRO	
		fill byt			00810	PUSH AF	
	FILL	MACRO	#P1, #P2, #P3		99829	PUSH BC	
80340		PUSH	AF		00830	PUSH DE	
0350		PUSH	BC	;Save registers	00840	PUSH HL	
10360		PUSH	HL	57700 MM 1 Page 170 577	00850	PUSH IX	
98378		LD	HL, #P1	;HL==>beg. of block	99869	PUSH IY	
88888		LD	BC, #P2	;BC = byte count	00870	ENDM	
96 2 96	FILL??	LD	(HL), #P3	;Set one address	00880;		
98498		INC	HL	;Bump pointer	88890 ; POPAL	Pops all non-prim	e registers from stack
99410		DEC	BC	;Decrement counter	00900;	no paramters	
8428		LD	A,B	;Get MSB of count	68918 POPAL	MACRO	
00430		OR	C	;Merge LSB	88928	POP IY	
98448		JR	NZ,FILL??	;Loop until done	00930	POP IX	
88458		POP	HL		00940	POP HL	
88468		POP	BC	;Restore registers	00950	POP DE	
8478		POP	AF		00960	POP BC	
9489		ENDM			00970	POP AF	
80490	;				00980	ENDM	
89500	SWAP -	- exchan	ges the value	s of any two register pairs	88998 ;		
88518	: #P1 &	#P2 are	the names of	the pairs	81888 :CP16	Compares two 16-b	it register pairs, *Pl &
	SWAP	MACRO	#P1,#P2	}	81818 ;	Changes AF regist	er Dair.
98538		PUSH	•P1	;Place both on stack	81828 :	Status flags after c	
88548		PUSH	6P2	711acc oven on season	01030 ;	*P1 = *P2 Z	ompare.
98558		POP	•Pl	:Pop off stack in	81848 ;	*P1 <> *P2 NZ	
					01040 /		
		POP	● D 2	· reverse order	91959 .	*D1 / *D2 C	
8568		POP	•P2	; reverse order	01050 ;	#P1 < #P2 C	
0560 0570		POP	•P2	; reverse order	01060 ;	<pre>#P1 < #P2 C #P1 > #P2 NC</pre>	
00560 00570 00580		ENDM			01060 ; 01070 ;	#P1 > #P2 NC	
0560 0570 0580 0590	;AD816	ENDM Adds	an 8-bit value	e to a 16-bit register pair	01060 ; 01070 ; 01080 CP16	#P1 > #P2 NC MACRO #P1, #P2	. Sauce continues
18568 18578 18588 18598 18688	;AD816; Pl is	ENDM Adds the 16-	an 8-bit value	e to a 16-bit register pair pair	01060 ; 01070 ; 01080 CP16 01090	#P1 > #P2 NC MACRO #P1,#P2 PUSH DE	;Save registers
88568 88578 88588 88598 88688	; AD816 ; #P1 is ; #P2 is	ENDM Adds the 16- the 8-b	an 8-bit value bit register poit value or re	e to a 16-bit register pair pair	81860 ; 81878 ; 81888 CP16 81898 81188	#P1 > #P2 NC MACRO #P1,#P2 PUSH DE PUSH HL	Interference (Internal
88568 88578 86588 86598 86688 86618	;AD816; Pl is	ENDM Adds the 16- the 8-b MACRO	an 8-bit value bit register poit value or re \$P1,\$P2	e to a 16-bit register pair pair egister	81860 ; 81878 ; 81888 CP16 81898 81188 81118	#P1 > #P2 NC MACRO #P1,#P2 PUSH DE PUSH HL PUSH #P1	;Store #Pl
88568 88578 88588 88598 88688 88628 88628	; AD816 ; #P1 is ; #P2 is	ENDM Adds the 16- the 8-b MACRO PUSH	an 8-bit value bit register poit value or re \$P1,\$P2 AF	e to a 16-bit register pair pair	81060; 81070; 91080 CP16 01090 01160 01110	#PI > #P2 NC MACRO	;Store #P1 ;Transfer #P2
88568 88578 86588 86598 86688 86618 86628 86638	; AD816 ; #P1 is ; #P2 is	ENDM Adds the 16- the 8-b MACRO PUSH PUSH	an 8-bit value bit register poit value or re \$P1,\$P2 AF HL	e to a 16-bit register pair pair egister ;Save registers	81060; 81070; 91080 CP16 01090 81100 81110 81120 91130	#PI > #P2 NC MACRO #P1,*P2 PUSH DE PUSH HL PUSH #P1 PUSH #P2 POP DE	;Store *P1 ;Transfer *P2 ; to DE
88568 88578 88588 88598 88688 88618 88628 88638 88658	; AD816 ; #P1 is ; #P2 is	ENDM Adds the 16- the 8-b MACRO PUSH PUSH PUSH	an 8-bit valubit register poit value or respectively and selection of the	e to a 16-bit register pair pair egister ;Save registers ;Transfer 16-bit value	01060; 01070; 01080 CP16 01090 01100 011120 01130 01140	#PI > #P2 NC MACRO	;Store *P1 ;Transfer *P2 ; to DE ;*P1 TO HL
88568 88578 88588 88598 88688 88618 88628 88638 88658	; AD816 ; #P1 is ; #P2 is	ENDM Adds the 16- the 8-b MACRO PUSH PUSH PUSH PUSH POP	an 8-bit value bit register pit value or re \$P1,8P2 AF HL \$P1 HL	e to a 16-bit register pair pair egister ;Save registers ;Transfer 16-bit value ; to HL	91969; 91079; 91089 CP16 91089 CP16 91109 91119 91129 91139 91148	#PI > #P2 NC MACRO	;Store #Pl ;Transfer #P2 ; to DE ;#Pl TO HL ;MSB to A
99569 99579 99599 99699 99629 99639 99659	; AD816 ; #P1 is ; #P2 is	ENDM Adds the 16- the 8-b MACRO PUSH PUSH PUSH POP LD	an 8-bit value bit register poit value or re \$P1,\$P2 AF HL \$P1 HL A,L	e to a 16-bit register pair pair egister ;Save registers ;Transfer 16-bit value ; to HL ;Get LSB of reg. pair	81868; 81078; 91088 CP16 81089 CP16 911189 911129 91129 91138 91148 91158	#PI > #P2 NC MACRO	;Store &Pl ;Transfer &P2 ; to DE ;&Pl TO HL ;MSB to A ;H - D
99569 99579 99599 99699 99619 99639 99659 99659	; AD816 ; #P1 is ; #P2 is	ENDM Adds the 16- the 8-b MACRO PUSH PUSH PUSH PUSH POD LD ADD	an 8-bit value bit register point value or resplayer fell, epg AF HL 4Pl HL A,L A,\$P2	e to a 16-bit register pair pair egister ;Save registers ;Transfer 16-bit value ; to HL ;Get LSB of reg. pair ;Add 8-bit value or reg.	01060; 01070; 91080 CP16 01099 01109 01110 01120 01130 01140 01150 91160	#PI > #P2 NC MACRO #P1, #P2 PUSH	;Store *Pl ;Transfer *P2 ; to DE ;*Pl TO HL ;MSB to A ;H - D ;Go if unequal
98568 98578 98588 98598 98688 98628 98638 98658 98658 98658	; AD816 ; #P1 is ; #P2 is	ENDM Adds the 16- the 8-b MACRO PUSH PUSH PUSH POP LD ADD LD	an 8-bit value bit register; bit value e professor #P1,#P2 AF #B1 #B1 #B1 A,L A,BP2 L,A	e to a 16-bit register pair pair egister ;Save registers ;Transfer 16-bit value ; to HL ;Get LSB of reg. pair ;Add 8-bit value or reg. ;Save back in HL	81868; 81878; 81888 CP16 81898 CP16 91149 811128 811128 81128 81148 81159 81168	#P1 > #P2 NC MACRO	;Store *Pl ;Transfer *P2 ; to DE ;*Pl TO HL ;MSB to A ;H - D ;Go if unequal ;LSB to A
98568 98578 98588 98598 98688 98628 98638 98658 98658 98678 98688	; AD816 ; #P1 is ; #P2 is	ENDM Adds the 16- the 8-t MACRO PUSH PUSH PUSH POP LD ADD LD JR	an 8-bit value bit register poit value or re \$P1,8P2 AF HL 4P1 HL A,L A,8P2 L,A	e to a 16-bit register pair pair egister ;Save registers ;Transfer 16-bit value ; to HL ;Get LSB of reg. pair ;Add 8-bit value or reg. ;Save back in HL ;Skip if no carry	81868; 81078; 91088 CP16 81098 CP16 81189 81118 81128 81148 81158 81168 91178 81188	#PI > #P2 NC MACRO #P1, #P2 PUSH DE PUSH HL PUSH #P1 PUSH #P2 POP DE POP HL LD A, H SUB D JR NZ, CP16?? LD A, L SUB E	;Store *Pl ;Transfer *P2 ; to DE ;*Pl TO HL ;MSB to A ;H - D ;Go if unequal ;LSB to A ;L - E
98568 98578 98588 98598 98688 98628 98638 98658 98658 98658 98658 98698 98798	;AD816 ;#P1 is ;#P2 is AD816	ENDM Adds the 16- the 8-b MACRO PUSH PUSH PUSH POP LD ADD LD LD INC	an 8-bit value bit register point value or respi, 4P2 AF HL 4P1 HL A, L A, 4P2 L,A NC,AD?? HL	e to a 16-bit register pair pair egister ;Save registers ;Transfer 16-bit value ; to HL ;Get LSB of reg. pair ;Add 8-bit value or reg. ;Save back in HL ;Skip if no carry ;Else move carry to H	01060; 01070; 01080 CP16 01090 01100 01110 01120 01130 01140 01150 01160 01170 01180 01190 01200 CP16??	#PI > #P2 NC MACRO	;Store *Pl ;Transfer *P2 ; to DE ;*Pl TO HL ;MSB to A ;H - D ;Go if unequal ;LSB to A
38568 38578 38598 386598 386618 386628 386628 386638 386668 386678 386688 38678 38788 38788	;AD816 ;#P1 is ;#P2 is AD816	ENDM Adds the 16- the 8-the	an 8-bit value bit register; bit value or re \$P1,\$P2 AF HL \$P1 HL A,L A,\$P2 L,A NC,AD?? HL	e to a 16-bit register pair pair egister ;Save registers ;Transfer 16-bit value ; to HL ;Get LSB of reg. pair ;Add 8-bit value or reg. ;Save back in HL ;Skip if no carry ;Else move carry to H ;Transfer 16-bit value	81868; 81078; 91088 CP16 81089 CP16 91148 91138 91138 91148 91148 91168 91178 91188 91199 91208 CP16??	#P1 > #P2 NC MACRO	;Store *Pl ;Transfer *P2 ; to DE ;*Pl TO HL ;MSB to A ;H - D ;Go if unequal ;LSB to A ;L - E
00560 00570 00580 00590 00600	;AD816 ;#P1 is ;#P2 is AD816	ENDM Adds the 16- the 8-b MACRO PUSH PUSH PUSH POP LD ADD LD LD INC	an 8-bit value bit register point value or respi, 4P2 AF HL 4P1 HL A, L A, 4P2 L,A NC,AD?? HL	e to a 16-bit register pair pair egister ;Save registers ;Transfer 16-bit value ; to HL ;Get LSB of reg. pair ;Add 8-bit value or reg. ;Save back in HL ;Skip if no carry ;Else move carry to H	01060; 01070; 01080 CP16 01090 01100 01110 01120 01130 01140 01150 01160 01170 01180 01190 01200 CP16??	#PI > #P2 NC MACRO	;Store *Pl ;Transfer *P2 ; to DE ;*Pl TO HL ;MSB to A ;H - D ;Go if unequal ;LSB to A ;L - E



Sales Company

704 W. Michigan Ave.; P.O. Box 8098 Pensacola, FL 32505 Florida 904/438-6507

TRS-80*

100% Radio Shack Equipment

TABCO PARALLEL Printer Switch connect 2 printers to one computer!

PSM-C/2P-Manual printer switch. Prolongs the life of your printer/interface connectors. Saves time & money! Use your existing printer cable to connect TAB SWITCH to your computer. Comes complete with two 3.5' cables to connect your printers. Straight-forward design makes it easy to set-up & use. Fully guaranteed.

ORDER TODAY Only \$69.95

Other models available

\$2.50 Shipping/Handling Florida residents add 5% sales tax

SAVE A BUNDLE

EPSON, OKIDATA. CITOH, **TABCO Printer Switches**

CALL 1-800-874-1551

*TRS 80 is a trademark of Tandy Corp.


Minding Your Business: Software for the 2000

I'd like to address a problem I mentioned in last month's column first. Just before I got my Model 2000, I bought a new printer (no, it wasn't a Radio Shack printer—that's the essence of the problem). Any time that I list or print a file, my printer works in the extreme-paper-save mode: it puts everything on one line. Imagine the Model 2000 directory listed in one small black splotch.

If you have experience with CP/M, you know that you have to physically terminate all text lines with a carriage return (0D hexadecimal [hex]) and a line feed (0A hex) character. MS-DOS uses an identical technique for terminating text lines. Much to my chagrin, I couldn't make the printer work with the sense switches in the proper positions. I spent lots of time and a long trip across town to determine that the printer worked fine. Could the problem be within the Model 2000?

Then I suddenly realized what was wrong. Radio Shack configures all its printers to generate an automatic line feed whenever they detect a carriage return. When Radio Shack tailored the MS-DOS Basic input/output system (BIOS) for the Model 2000, they must have made it compatible with their printers. The Tandy BIOS won't transmit the line feed code any time it detects CR/LF codes in sequence.

I soon tired of leaving the printer case unscrewed to change the sense switches every time I wanted to shift from my word processor to dBase II. Several phone calls to Tandy produced a partial solution to this problem. The fix requires setting a flag byte in low memory to reflect whether you're using a Radio Shack or non-Radio Shack printer (see Table 1 for the necessary Debug command sequence). Unfortunately, the solution doesn't change the BIOS permanently. I'll let you know as soon as I discover a way to do this. In the meantime, any suggestions would be appreciated.



Current Software—WordStar

First on the list of currently available software is the ever-present WordStar (Micropro International Corp., available through Radio Shack on the Express Order System described below), the first word processor I've used on the Model 2000. This isn't the first time that 80 Micro has discussed WordStar (see), so let me dispense with commentary and proceed to how it performs on the Model 2000.

This WordStar implementation (version 3.31) is specifically designed for the 2000 and, basically it's ready to run when you open the package. All you do is install the printer and change any of the WordStar default features (such as disk directories, help level, and so on) to initialize as you wish. You can't make any terminal changes, however. This is already preinstalled for the Model 2000—a real plus since this version of WordStar directly accesses the screen memory and thus runs much faster than the generic installation.

One of the most outstanding features of this package is the full support for Radio Shack's entire printer line. No other word processor outside of the Radio Shack product line provides this support. WordStar even offers color printing support for the Color Graphics Printer (CGP-220).

Although WordStar has been around for ages, it's an extremely capable package that provides many fea-

Command	Comments
DEBUG	Invoke the MS-DOS dynamic
	debugging environment to al-
	low patching the BIOS.
E40:DA	Display the byte located at
	segment 0040, address 00DA
	(absolute address 004DA
	hex).
00	If it is OFF hex, then line
	feed filtering is enabled and
	you must change the byte to
	00 hex to disable line feeds.
Q	The patch is installed and en-
	tering Q tells Debug to exit
	and return to MS-DOS.

Table 1. Patch to disable line feed filtering. You must terminate all entries in the command column by pressing the enter key.




ELECTRONICS

MODEL 4

MODEL 16

MODEL 12







MOD 2000 W/MONO MONITOR 2299.00
16K MODEL 4
64K MODEL 4 2 DR RS 232 949.00
64K MODEL 4 PORTABLE 949.00
80K MODEL 12 1 DR
80K MODEL 12 2 DR
256K MODEL 16 1 DR 3099.00
256K MODEL 16 2 DR
256K MODEL 16 1 DR W/HD 5049.00
8K MODEL 100 PORTABLE 469.00
24K MODEL 100 PORTABLE 579.00
15 MEG HD MOD 12/162369.00
5 MEG HD MODEL III/4 1549.00
1 DR. EXP. MOD 12/161019.00

MOD 2000 W/COLOR MONITOR 2669.00
DMP 120 PRINTER
DMP 200 PRINTER 479.00
DMP 420 PRINTER 699.00
DMP 500 PRINTER
DMP 2100 PRINTER
DWP II DAISY WHEEL1069.00
DWP 210 DAISY WHEEL559.00
DWP 410 DAISY WHEEL749.00
DWP 210 TRACTOR FEED
DWP 410 TRACTOR FEED 129.00
DWP II TRACTOR FEED 199.00
PARALLEL PRINTER SWITCH96.00
64K PRINTER CONTROLLER199.00

100% RS COMPONENTS NO FOREIGN DRIVES OR MEMORY FULL WARRANTY
ALL RS SOFTWARE 20% OFF CATALOG PRICE
CASHIERS CHECK OR MONEY ORDER MUST ACCOMPANY ALL ORDERS

(817) 825-4027

NOCONA ELECTRONICS • BOX 593 • NOCONA, TX 76255

232

The Great Purge

by Frank Winter

Just when my disk files were getting out of hand, I became intrigued MS-DOS routines. I decided to write an Assembly-language routine that would simplify removing unwanted files.

The design structure would follow the concepts used in the NEW-DOS80 2.0 Purge command. This command reads and displays one file name at a time, asks whether you want to delete the file, performs the operations if you so select, and continues on to the remaining files on the disk.

screen, reading a file name from the disk directory, and deleting a file. I defined the DOS calls as macros so I could use them in other Assemblylanguage programs (see the Fig.).

The macro "read_kbd_and with the apparent simplicity of using echo" reads a character from the keyboard and types it onto the screen. The "display" macro types a character to the screen. The "search_ first" macro reads the first directory entry, and "search_next" reads all other directory entries. The "delete" macro erases a file.

You can use Microsoft's assembler and linker to assemble and link the Program Listing (Purge) and the macros into an Execute file. Next time you want to delete a large number of files, simply type PURGE at I needed DOS routines for reading the DOS command level and erase from the keyboard, writing to the each one with a single keystroke.

```
Program Listing. Purge.
                                                       page 60,132
                                                       Name PURGE
Title Purge utility, prompts with filenames
                                           include 2000mac.asm
; Assorted MACROS
                                                       display macro string
mov dx,offset string
mov ah,9
int 21H
                                                       read_kbd_and_echo macro
                                                                  mov ah,1
int 21H
                                                       set_dta macro buffer
mov dx,offset buffer
mov ah,1AH
int 21H
                                                       search_first macro for mov dx,offset fcb mov ah,11H int 21H
                                                       search_next macro fcb
mov dx,offset fcb
mov ah,12H
int 21H
                                                       delete macro f
mov dx,offset fcb
mov ah,13H
int 21H
                                                       display_char macro
mov dl,character
mov ah,2
int 21H
                                                                                          character
0000
                                                        segment para public 'CODE'
                                                                 cs:cseg,ds:data,ss:stack
                                                       assume
                                                                                          PENTRY POINT FROM DOS
                                                                  ds
ax,ax
                                                       push
                                                                                         ;set up for return to DOS
;set up data register
                                                                  ax,data
                                                       mov ds,ax
display sl
       8E D8
                                                                  si
mov dx,offset sl
                                          pl:
       BA BRA4 R
                                                                                                           Listing continued
```

tures unavailable in other word processors. And WordStar is one of the only word processors currently available for both the 8- and 16-bit computers over a wide spectrum of hardware implementations. This feature alone provides unheralded compatibility and ease of adaptation.

Multiplan

After spending last month on a data base manager (dBase II) and the first part of this column on a word processor (WordStar), I'll round out your software library with an excellent spreadsheet. Multiplan (Microsoft Inc.) is a second generation spreadsheet that features creation of multiple windows, linked spreadsheets, data sorting, and an easy English command structure. Multiplan also contains a powerful Help facility (for a full review of Multiplan, see).

Multiplan requires 128K of memory and permits worksheets to expand to use any extra memory installed in your 2000. Your current worksheet remains in memory at all times and you can link any worksheet to another for external data.

Multiplan provides a worksheet of rows and columns up to 63 columns wide and 255 rows long. Cells (the intersection of a row and a column) can contain numeric values, alphanumeric strings, or formulas. You can format each cell in a number of ways to match your needs.

If you're a VisiCalc user, you can interface all your VisiCalc spreadsheets with Multiplan. When you use the Transfer Options command, Multiplan can load VisiCalc files directly. After reading the file, Multiplan converts the VisiCalc command statements into equivalent Multiplan statements. You can set the transfer option back to normal and save the resulting spreadsheet in Multiplan format. Multiplan automatically compensates for operator precedence, names of functions and order of arguments, and conversion of all cell references to relative references.

You can use all your VisiCalc spreadsheets from another computer with Multiplan on the Model 2000, too. All you need is a communications program for both computers, and a null modem and cabling to connect the RS-232 interfaces. For example, the serial interface cable (Radio Shack

2000 PLUS

```
Listing continued
         B4 89
CD 21
                                                                                       mov ah,9
int 21H
                                                                       read_kbd_and_echo
mov ah,1
int 21H
cmp al,"a"
                                                                                                                     iget drive
        B4 81
CD 21
3C 61
7C 82
2C 28
2C 48
3C 81
74 8D
3C 82
74 89
                                                                                      p2
a1,20H
                                                                                                                    ;It's OK, input was upper case
;else convert to upper case
;Drive "A" = 1, "B" = 2 etc.
;now check if request is valid
                                                       p2:
                                                                                       al,49H
al,01H
                                                                      cmp
je
cmp
je
display
991C
                                                                                     sla (1 is ok! ... but no others mov dx, offset sla mov ah,9 int 21H pl
001E
0020
0022
          BA 88C4 R
B4 89
CD 21
7A DC
A2 8888 R
B8 3F
BE 8888 R
                                                                                      pl
fcb_area,al
al,"?"
                                                                                                                     ;drive # is first in FCB
;wildcard file name
Ø02D
0030
                                                                       mov
                                                                                       si, offset fcb_area
           46
B9 000B
88 04
46
                                                                                                                     ;point to start of file name;
;ll characters for file name;
;store "?"
;bump index pointer
0035
                                                                       inc
0036
0039
003B
                                                       p3:
                                                                      Joung index pointer
loop p3 ;do it ll times
set_dta dta_area ;set up Disk Transfer Address
mov dx,offset dta_area
mov ah,lAH
int 21H
003C E2 FB
         BA 8824 R
B4 1A
CD 21
                                                                       search_first fcb_area
                                                                                                                    ;Get first DIR entry and put to
                                                                                     mov dx,offset fcb_area
mov ah,llH
int 21H
al,88H
cont
          BA 6000 R
B4 11
CD 21
3C 66
74 69
                                                                       cmp al,80H rcheck if a file was found
je cont rgo if found
display s2 relse display message
mov dx,offset s2
mov ah.9
          BA 88E5 R
B4 89
8858
0053
                                                                                      mov ah, 9
int 21H
           CD 21
7A 31
0055
0057
                                                                                                                     ;and exit
                                                                        ip
                                                                                    0059 E8 008B R
                                                                       call show fname
                                                                                                                     ;Display file name and get
          BA 0824 R
B4 13
CD 21
3C 08
74 09
8968
8963
8965
                                                                                     el,00H rwss it erased ?
next rgo if it was erased sa relse display error message mov dx,offset sa now ah,9
int 21H home
                                                                        CEP
                                                                       je next
display s3
          BA 00F7 R
B4 09
CD 21
7A 16
3C 51
74 0B
006E
8874
8874
8876
                                                                       jp
cmp
                                                                                                                      ;and exit on this "system" error;quit program ?
                                                                                       nome
al, "Q"
                                                                                                                      ;yes
;get next file name
                                                                        ge done ;yes
search_mext fcb_area ;get n
mov dx,offset fcb_area
mov ah,12H
int 21H
          BA 8888 R
B4 12
CD 21
007B
                                                                       cmp
je
                                                                                                                     :More if 8
                                                                                      mov dx,offset s4 mov ab. 8
                                                                       display s4
          BA 010A R
B4 09
CD 21
CB
8888
8888
8888
                                                                                       mov ah,9
int 21H
                                                                                                                      190 home to mama
                                                        purg
                                                        show_fname proc
display crlf
                                                                                                                                     jask user
                                                                                                                      new line
          BA 0158 R
B4 09
CD 21
BE 0024 R
46
B9 000B
8A 04
                                                                                       mov dx,offset crlf
mov ah,9
int 21H
si,offset dta_area
                                                                                                                      ea ;set up to display file name;
point to first file name character;
ll characters to display
                                                       disply: mov
displ: mov
                                                                      mov al,[si]
display_char al
mov dl,al
mov ah,2
int 21H
                                                                                                                      ;get character
;display it
          8A D8
B4 82
CD 21
46
E2 P5
009B
889D
889F
88A1
88A2
                                                                        inc si
loop displ
display 85
mov dx,offset 85
                                                                                                                     ;bump for next;do it 11 times;what to do ?
          BA 8126 R
B4 89
CD 21
                                                                        mov ah,9
int 21H
read_kbd_and_echo
                                                                                                                      ; get response (Y,N,Q)
           B4 01
CD 21
3C 61
7C 02
2C 20
3C 59
                                                                                      a_and_echo
mov ah,1
int 21H
al,"a"
uppercase
al,28H
BBAF
                                                                                                                      ;lower case ?
OGB1
                                                                        jl
                                                        sub
uppercase:
                                                                                                    al, "Y" ; This is valid
                                                                                       cmp
          74 11
3C 4E
74 8D
3C 51
74 89
                                                                       je
cmp
je
cmp
                                                                                       ok
al, "N"
 00B9
                                                                                                                    ;Also valid
                                                                                      mov dx.offset s6
mov ah.9
int 218
disn'.
                                                                       je
display s6
00C1
00C6
00C6
00C8
00CA
00CB
         BA 6138 R
B4 69
CD 21
7A CC
C3
                                                                                       endp
                                                        data segment para
fcb_area db
                                                                                                      public 'DATA'
36 dup(?)
                 24 [
                                                                                                                                                              Listing continued
```

#26-1408) and null modem (#26-1496) let you connect your Model III/4 to your 2000.

Next, load your communications software on both computers and set the RS-232 interface's protocol to the same values on both computers (baud rate, stop bits, word length, and parity). Follow the instructions for your software and get the Model 2000 in the File Receive mode (download). Then set up the Model III/4 in the File Send mode (upload) and begin transmitting.

Sounds simple, doesn't it? You might have to experiment with the software somewhat, but I find that I can generally transfer text and source files between computers at up to 9,600 baud (Videotex's current limit).

Data Ace

Data Ace

The last software package for this month's column is Data Ace, a powerful, state-of-the-art relational data base manager (Computer Software Design Inc., available from Radio Shack on the Express Order System). Data Ace is available for most of the Radio Shack product line.


```
Computer Software Design Inc.
1911 Wright Circle
Anaheim, CA 92806
Radio Shack Express Order Software
90-0101
$645
Microsoft's Multiplan
Tandy/Radio Shack
One Tandy Center
Fort Worth, TX 76102
26-5311
$249
Videotex Plus
Tandy/Radio Shack
One Tandy Center
Fort Worth, TX 76102
26-5260
$49.95
WordStar 3.31
```

WordStar 3.31
MicroPro International Corp.
33 San Pablo Ave.
San Rafael, CA 94903
Radio Shack Express Order Software
90-0105
\$495

Table 2. Model 2000 product index.

2000 PLUS

Listing				??						
					1					
0024		88	I				dta_area	1	db	128 dup(?)
				??						
					1					
88A4			74				sl		db	"Enter drive (letter only) ===> \$"
			69							
			65 6F							
			3D							
	20		30	3D	30	32				
88C4			4F	68	60	79	sla		db	cr, lf, "Only drives A or B are legal", cr, lf, ed
			72							
	73	20	41	20	6F	72				
			20							
			65	67	61	6C				
00E5		ØA				2.2	s2		đb	cr, lf, "No file found", cr, lf, eom
BAES			4E 65				52		ub.	Cr, 11, No life found , Cr, 11, eom
			64							
00F7			49				s3		db	cr, lf, "Internal error", cr, lf, eom
			61							
			6F							
	24						35		907	
010A			50				54		db	cr, lf, "Purge function complete", cr, lf, eom
			66							
	74		6F							
	65		ØA.		63	14				
0 126	20		44		60	65	s 5		db	Delete (Y,N,Q) \$"
			20				// a /e/			
	4E		51							
8138	ØD	BA	49	6E	76	61	s6		db	cr, lf, "Invalid response, try again", cr, lf, eor
			64							
	73		6F							
			74							
		24	61	69	OE	eD.				
0158		ØA.	24				crlf		db	cr,lf,eom
015B	•5	DA					data	ends	- L	oritrieom
							;			*·
							;			
9999							stack	segment	para	stack 'STACK'
8999		88	1						db	128 dup(?)
				77	1					
00.00					å					
88 88							stack	ends		
								end	purg	E



Don't be. We provide After-Market Service, upgrades, repairs and restorations for TRS-80 Models I, III, IV and 100, whether modified or not. We'll also fix or upgrade your non-Radio Shack peripherals.

And we repair at the component level - we don't board swap. This means big savings to you.

Got a problem? Call us.
WILDWOOD
DATA SYSTEMS
Box 114 Plank Rd.
Berlin, NY 12022

(518) 658-2444

Tournament


<u>FASY TO CONTROL</u>

Move pieces with arrow keys or joystick.

Activete an option with a single key depression

VERSATILE PLATING MODES

10 skill levels, Adaptable Tournament Level,
Rapid Transit, Postal, Mate-Finder.
Set opening to open, close, half-open, modern.
Set mid-game style to aggressive or passive.



OVER 40 EXECUTION OPTIONS
Suep Sides, Take Back Moves to eny depth,
Set Up Position, Suggest Move,
Chenge Tournement Clocks, Move-Cursor Speed
Game Review, Player vs Pleyer, Main Veriation,
Algebraic and Descriptive Notation,
Seve/Load Games on Disk, Print Board/History,...

Program diskette end menuel only \$60.00.
Requires 48K Model L/III or 64K Model 44P disk.
Please specify your TRS-80 model when ordering
Send check or money order to:



Try these other full-featured strategy games Tournament Reversi ... \$40.00 Move-Parfect 3-D Tic-Tac-Toe ... \$35.00 Discounts evallable for multiple purchases. Because it's a second-generation development, Data Ace doesn't suffer from many of dBase II's limitations. For example, Data Ace lets you use up to 12 relations (data bases) at once and has little delay when opening and closing files. dBase II is limited to a primary and one secondary data base and you can experience a significant delay when opening and closing files, particularly if the program writes updated information to the disk. dBase II is limited to 65K records while Data Ace has no limit on the number of records a relation can contain.

Data Ace consists of several parts. First, the data interrogation language (DIL) gives you full use of the data base and is the first active level you encounter. With DIL, you can easily add, delete, change, or list data contained in the data base.

Data Ace's data manipulation language (DML) contains an interpreter and a compiler. DML is block structured and provides facilities for manipulating up to 12 files concurrently. DML is also Data Ace's interface with the outside world.

The data definition language (DDL) establishes the fields, relations, and views stored in the data dictionary. DDL is the heart of the data base management system—this is where you initially set up the structure of the data base and subsequently edit it as needed.

Computer Software Design provides benchmark comparison timing for an application run on three different 16-bit computers, including the Model 2000. This comparison also includes timing for an equivalent task written in dBase II and run on the 2000 (see Table 3). I haven't personally verified these timing comparisons.

Data Ace is a fast, powerful data base management system. However, it has a few significant drawbacks. Personally, I don't like being forced to use only uppercase characters to communicate with Data Ace.

Second, the DML is a structured programming language derived from Forth. Data Ace fully explains the DML and you don't need any prior knowledge of Forth to use the program. However, since the DML has its basis in Forth, it forces the user to program in a similar manner. The most significant aspect of this design is that you must encode all expressions in reverse Polish notation. For example,

SESSA COUSTIES?

CALL TOLL FREE 1-800-248-3823

TRS-80 COMPUTERS

100% PURE RADIO SHACK

TANDY 2000



REVOLUTIONARY TANDY TRS-80 MODEL 2000

The Ultra-High Performance MS-DOS Personal Computer That's Twice the Speed of the IBM PC

\$222500

_	RICE	1.7462	OUR RICE
26-5103 Tandy 2000 Two Disk	750.00	\$2	225.00
26-5104 Tandy 2000 10 Meg HD \$4	250.00	\$3	3475.00
26-5111 Monochrome Monitor\$	249.00	\$	175.00
26-5112 Color Monitor	799.00	\$	599.00
26-5140 Hi Res Graphic Monochrome \$		\$	375.00
26-5141 Hi Res Color Graphics Chip \$		\$	169.00
26-5142 TV/Joystick Option \$	249.95	\$	205.00
26-5160 Internal 128K Kit	299.00	\$	250.00
26-5311 Microsoft Multiplan \$	195.00	\$	160.00
26-5352 dBase II (Data Base)	595.00	\$	499.00

MODEL 4 COMPUTERS

BUSINESS COMPUTERS

LIST PRICE	OUR PRICE	LIST PRICE	OUR
26-1067 Model 4 16K Computer	\$ 745.00	26-4004 Model 12 80K 1 Drive Computer \$2799.00	\$2400.00
26-1068 Model 4 64K 1 Drive Computer \$1299.00	\$1100.00	26-4005 Model 12 80K 2 Drive Computer \$3499.00	\$2900.00
26-1069 Model 4 64K 2 Drive Computer \$1599.00	\$1335.00	26-6004 Model 16B 256K 1 Drive Computer \$3999.00	\$3300.00
26-1080 Model 4P Portable	\$1275.00	26-6005 Model 16B 256K 2 Drive Computer \$4699.00	\$3900.00
26-1122 64 K Memory Expansion	\$ 70.00	26-6006 Model 16B 256K 15 Meg HD	\$5500.00
26-1127 0 Drive Model 4 Computer \$ 499.95	\$ 425.00	26-6010 Model 12 To Model 16 Upgrade \$ 899.00	\$ 750.00
26-1084 Model 4P Modern Board \$ 149.95	\$ 127.00	26-4155 15 Meg Hard Drive Primary \$2495.00	\$2100.00
26-1595 Scripsit Model 4	\$ 169.00	26-4156 15 Meg Hard Drive Secondary \$1995.00	\$1675.00
26-2216 CP/M Plus Model 4	\$ 127.00	26-4157 Cable Board Kit For Hard Drive \$ 495.00	\$ 410.00

MODEL 100 COMPUTERS

COLOR COMPUTERS

P	.IST RICE	-	UR		ST	1000	UR
26-3801 8K Model 100 Computer	599.00	\$	499.00	26-3127 64K Color II Computer	259.95	\$	220.00
26-3802 24K Model 100 Computer \$	799.00	\$	675.00	26-3027 Color II Extended Basic \$ 1	199.99	\$	169.00
26-3804 AC Adaptor	5.95	\$	5.00	26-3023 1, 2, 3, Color Drives	279.95	\$	230.00
26-3805 Accoustic Coupler \$	39.95	\$	34.00	26-3029 O Drive Color Computer II \$ 3	349.95	\$	299.00
26-3816 8K Memory Expansion \$	119.95	\$	95.00	26-3030 OS-9 With Editor Assembler \$	69.95	\$	59.50
26-1409 Printer Cable	14.95	\$	12.70	26-3036 Basic 09\$	95.00	\$	85.00
26-1410 Modem Cable	19.95	\$	17.00	VIP Writer		\$	59.00
26-3809 Briefcase	49.95	\$	42.50	VIP Speller		\$	49.00
26-1183 Bar Code Reader \$	99.95	\$	85.00	Telewriter Disk		\$	59.00
26-3806 Disk Video Interface \$	799.00	\$	660.00	Botek Interface		\$	57.00

RADIO SHACK PRINTERS

OTHER MAJOR BRANDS

LIST PRICE 26-1250 DWP 410 Daisy Wheel Printer \$1295.00	OUR PRICE \$1060.00	COMPUTERS PRICE PRINTERS PRICE Sanyo \$ Call Epson
		그 그리네네요. 이 그리고 하는 아이를 하는데 하는데 하는데 그리다.
26-1252 DMP 500 Dot Matrix Printer	\$1075.00	Columbia \$ Call C. Itoh \$ Call
26-1254 DMP 200 Dot Matrix Printer \$ 699.00	\$ 520.00	Epson \$ Call Okidata . \$ Call
26-1255 DMP 120 Dot Matrix Printer \$ 499.00	\$ 400.00	Franklin \$ Call Star (Gemini) \$ Call
26-1256 DMP 2100 Dot Matrix Printer \$1995.00	\$1575.00	
26-1257 DWP 210 Daisy Wheel Printer \$ 799.00	\$ 630.00	Software \$ Call Hayes Modems \$ Call
26-1158 DW II Daisy Wheel Printer \$1295.00	\$1085.00	We also some a complete line of complete control of the control of
26-1267 DMP 420 Dot Matrix Printer \$ 999.00	\$ 740.00	We also carry a complete line of computer accessories.
26-1271 DMP 110 Dot Matrix Printer \$ 399.00	\$ 310.00	(Please call for current prices.)

Advertised prices are cash prices. Installation and shipping prices not included in advertised prices. For shipping, add 2% (minimum shipping charge \$3.00). C.O.D. orders up to \$1,000

(\$4.00 charge per carton • call for further C.O.D. information). Mastercharge, Visa, American Express: add 3%. All prices and offers may be changed or withdrawn without notice.

SESSA COMPRIESS

DEPT. NO. A-1 137 NORTH MAIN ST. PERRY, MI 48872

FOR ORDERS CALL 1-800-248-3823 We have been in the computer business for over 5 years. Our goal is to satisfy you, the customer. Please write or call (517) 625-4161 for free price list.

FOR INFORMATION CALL (517) 625-4161

2000 PLUS

you have to encode a simple expression like the Basic statement (((A+B)/C)-((D+E)/F))/G as follows in DML: A B + C / D E + F / - G /. From the above example, you can see that reverse Polish notation looks like Greek to most users.

Last, all numeric fields in Data Ace fields are double-precision integers. You're responsible for properly scaling the data through multiplication and division to ensure that the software handles fractional data correctly. In addition to reverse Polish notation, this is extremely confusing.

You must really see this package to make a decision concerning its usefulness. I like Data Ace—it's a strong contender in the data base management field. I wouldn't recommend it as an entry-level system unless you have requirements outside the limits of dBase II.

Express Order System

Since I've used this term twice, I owe you an explanation of the system. As you probably know, Radio Shack

is marketing prominent third-party software for their computer line. Now you can order other packages through the Express Order System (EOS).

EOS software is stocked at the Tandy Electronic Warehouse under product number series 90-XXXX. Radio Shack stores will take orders for this merchandise as for any other store product. The customer must give his

Computer System Execution Time

IBM PC/XT 27 seconds

Victor 9000 (with hard disk)

Model 2000 (with floppy disks)

Execution Time
23 seconds
23 seconds
20 seconds


The equivalent program written in dBase II executed in one minute and 55 seconds.

Table 3. Data Ace timing comparisons for the bill of materials reporting program. The marketing support division of Computer Software Design provided the times listed below as a measure of Data Ace's performance. I have not verified them. name and the full purchase price to the ordering store prior to their placing the order in Fort Worth.

This software is not supported by Radio Shack's Computer Customer Service as are the other software products (product numbers in the series 26-XXXX) sold for the Model 2000. You will receive the phone number for the original vendor and must contact that company if you need product service or information. Radio Shack local store personnel will not contact Fort Worth with questions on this software.

Normal shipment for EOS software is 24 hours. The Store Operating System processes orders for software and transmits them to Fort Worth on a daily basis. EOS products are shipped via UPS ground service and can take two to four days for delivery.

Contact John B. Harrell III c/o this column, 80 Micro, 80 Pine St., Peterborough, NH 03458 or via Compu-Serve at 73016,1326.



lacros:				
Name	Length			
DELETE	0002			
DISPLAY	0002			
DISPLAY_CHAR	2262			
READ_KBD_AND_ECHO	0001			
SEARCH_FIRST	0002			
SEARCH_NEXT	0002			
SET_DTA	0002			
Segments and groups:				
N a m e	Size	align	combine	class
SEG	ØØCB	PARA	PUBLIC	'CODE'
ATA	Ø15B	PARA	PUBLIC	'DATA'
STACK	0680	PARA	STACK	'STACK'
Symbols:				
N a m e	Type	Value	Attr	
CONT	L NEAR	0059	CSEG	
R	Number	000D		
CRLF	L BYTE	0158	DATA	
DISP1	L NEAR	0099	CSEG	
DISPLY	L NEAR	0096	CSEG	
OONE	L NEAR	0083	CSEG	T000C
OTA_AREA	L BYTE	0024	DATA	Length =0080
EOM	Number L BYTE	0024	DATA	Length =0024
FCB_AREA	L NEAR	002D	CSEG	Dendru -par4
	L NEAR	002D	CSEG	
HOME	Number	000A	Cond	
NEXT	L NEAR	0074	CSEG	
OK	L NEAR	ØØCA	CSEG	
Pl	L NEAR	0009	CSEG	
22	L NEAR	001A	CSEG	
P3	L NEAR	0039	CSEG	
PURG	F PROC	0000	CSEG	Length =008B
51	L BYTE	00A4	DATA	10000000000000000000000000000000000000
S1A	L BYTE	ØØC4	DATA	
52	L BYTE	ØØE5	DATA	
83	L BYTE	00F7	DATA	
54	L BYTE	010A	DATA	
55	I. BYTE	0126	DATA	
S6	L BYTE	0138	DATA	
SHOW_FNAME	N PROC	008B 00B5	CSEG	Length =0040
Warning Severe	L PEAK	2003	Cond	
warning severe Errors Errors				
a a				
W				

★ ★ NEWDOS/80TM Users ★ ★ Four NEW Utilities for NEWDOS/80 Versions 2.0 and 2.5

DIRSORT - Alphabetize a disk's directory ON THE DISK! Make searching through a large "DIR" listing a breeze!

UNKILL - Restore a KILLed file, automatically! A long awaited and much needed utility. A lifesaver!

DFLIST — Display a listing of a disk's KILLed files. These are the candidates for the UNKILL utility.

RAMSPOOL - Put printing in the background. Use the computer's memory as a printer buffer. A real timesaver!

> Each of the utilities is fully Model I/III and Hard Disk compatible.

> > All for only

(please add \$2 per order for shipping and handling) California residents add 6% sales tax

To order, send check, money order, or charge card information (MasterCard or Visa) to:

SOFTWARE SUCCESS

P.O. Box 1048 . Windsor, CA 95492

These utilities are written and produced by NEWSOFT Products and Software Success with the knowledge and cooperation of Apparat, Inc., the exclusive copyright holder of NEWDOS/80 Versions 2.0 and 2.5. Support and update services are solely the responsibility of NEWSOFT Products.



INK MASTER \$159.00

E-ZEE INKER §39.50

Re-ink most fabric ribbons with only one machine

- Versatile
- No Fuss No Mess
- Simple to Use
- Adjustable

Stop throwing away used fabric ribbons. Re-ink them yourself with the E-ZEE INKER or INK MASTER. Re-ink almost any cartridge type fabric ribbon in only a few minutes. And you can do most reel to reel ribbons with an optional attachment. All without fuss! Without mess!

The manual E-Zee Inker is only \$39.50. For higher ribbon volumes and more versatility, choose the electric Ink Master at \$159.00. Ink cost is ony a few cents per ribbon.




INDUSTRIES, LTD

ORDER TOLL-FREE: 800-553-2404

In Iowa: 319/987-2976 Visa/MC accepted

∠ 256



INTEGRATED SOFTWARE FOR MODEL III & IV

See Our Review in August's 80 Micro

ADVANCED SCREEN EDITING

- · FAST HOR/VERT SCREEN EDITING
- INSTANT HELP SCREENS
 - . EDITS ANY FILE USER DEFINED PERSONALITY
 - MACROS FOR COMPLEX TASKS
- SCREEN SNAPSHOTS (GRAPHS)
- · COLUMN EDITING **FEATURES**
- · RANGES, VETOS & STRINGS
- · BLOCK MOVE -LOAD, SAVE

ON SCREEN WORD PROCESSING

- TEXT JUSTIFICATION (LCR)
- · PARAGRAPHS INDENTS -MARGINS
 - . MODEL III GRAPHICS
 - ODD/EVEN TOP
 - & BOTTOM TITLES · WORD WRAP - AUTO TARS

ADDITIONAL FEATURES

FREEBEE PROGRAMS

(Source Files Included)

PROPORTIONAL SPACING

· PAGE NUMBERING (ANYWHERE)

CUSTOMIZES TO YOUR PRINTER

PARTIAL DOCUMENT PRINTING

- . DRAW: HOR/VERT SCROLLING SCREEN **GRAPHICS EDITOR**
- . CONNECT: SUPPORT HAYES SMARTMODEM **FEATURES**
- . HELP: FRAME ORIENTED RELATIONAL QUERY DATA BASE
- . LPRINT: SCREEN IMAGES ON EPSON, PROWRITER, AND OKIDATA (92)



DOS SHELL

- EXEC DOS COMMANDS & RETURN
- . EXEC BASIC & /CMD PROGRAMS
- · USE MACROS IN PROGRAMS
- . SUPPORTS MOST MODEL III DOS

TELECOMMUNICATIONS

- UP TO 1200 BAUD
- HORIZONTAL SCROLLING SCREEN
- MACROS HANDSHAKE WITH HOST
- EXTREMELY FAST SCREEN DISPLAY

EXCELLENT DOCUMENTATION

- OVER 200 PAGES
- PROGRAMMED TUTORIAL
- CLEARLY WRITTEN
- . EASY TO USE

SUPER POWER

PERFORMANCE FOR MODEL (III) OR MODEL IV IN III MODE

ORDER FROM

COMPUTENTS INC.


980 JOHN ADAMS PARKWAY IDAHO FALLS, ID 83401 PHONE 208-529-2492 (9-5 Mtn)

REQUIRES 48K - 2 DISK DRIVES



IDAHO RESIDENTS ADD SALES TAX MASTER CHARGE OR VISA WELCOME \$300 SHIPPING & HANDLING CHARGE

Aerocomp's **Proven Best-By Test!** The



Double Density Controller

* Technical Superiority

At last! A double density controller for Model I with HIGHER PROBABILITY OF DATA RECOVERY THAN WITH ANY OTHER DOUBLE DENSITY CONTROLLER ON THE MARKET TODAY! The "DDC" from Aerocomp. No need to worry about the problems that keep cropping up on existing products. AEROCOMP'S new analog design phase lock loop data separator has a wider capture window than the digital types currently on the market. This allows high resolution data centering. The finest resolution available with digital circuitry is 125 ns (nano seconds). The "DDC" analog circuit allows infinately variable tuning. Attack and settling times are optimum for 5-1/4 inch diskettes.

The units presently on the market use a write precompensation circuit that is very "sloppy". Board to board tolerance is extremely wide - in the order of \pm 100 ns. The "DDC" is accurate to within \pm 20 ns. The bottom line is state of the art reliability!

* Test Proven

Tests were conducted on AEROCOMP'S "DDC", Percom's "Doubler A"* and "Doubler II" and LNW's "LNDoubler" using a Radio Shack TRS80*** Model I, Level 2, 48 K with TRS80 Expansion Interface and a Percom TFD100* disk drive (Siemens Model 82). Diskette was Memorex 3401. The test diskette chosen was a well used piece of media to determine performance under adverse conditions. The various double density adapters were installed sequentially in the expansion interface

The test consisted of formatting 40 tracks on the diskette and writing a 6DB6 data pattern on all tracks. The 6DB6 pattern was chosen because it is recommended as a "worst case" test by manufacturers of drives and diskettes. An attempt was then made to read each sector on the disk once - no retrys. Operating system was Newdos/80, Version 1.0, with Double Zap, Version 2.0. Unreadable sectors were totalled and recorded. The test was run ten times with each double density controller and the data averaged. Test results are shown in the table.

* Features

TRS80 Model I owners who are ready for reliable double density operation will get (1) 80% more storage per diskette, (2) single and double density data separation with far fewer disk I/O errors, (3) single density com-patibility and (4) simple plug-in installation. Compatible with all existing double density software.

SUMMER SPECIAL \$99.00

for the Best DD Controller on the market.

"DDC" and LDOS

"DDC" and Newdos 80

\$169.95

\$179.95

* TEST RESULTS *

MFR & PRODUCT	SECTORS LOCKED OUT (AVG)
AEROCOMP "DDC"	0
PERCOM "DOUBLER II"	18
PERCOM "DOUBLER A"	250
LNW "LNDOUBLER"	202

Note: test results available upon written request. All tests conducted prior to 8-25-81

Aerocomp's 14 day money back guarantee applies to hardware only. Specials will be prorated. Shipping \$2.00 in Cont. U.S. See opposite page for details. Add \$4.00 shipping & handling for DDC & DOS.

Data Separators

The advances that make the "DDC" great are incorporated in the new AEROCOMP Single Density Data Separator ("SDS") and Double Density Data Separator ("DDS").

★ Has your original manufacturer left you holding the bag?

If you already own a Percom "Doubler A", "Doubler II" or LNW "LNDoubler" or Superbrain, the AEROCOMP "DDS" will make it right.

	SECTORS LOCKED OUT		
MFR. & PRODUCT	WITHOUT "DDS"	WITH "DDS"	
PERCOM "DOUBLER II"	18	1	
PERCOM "DOUBLER A"	250	0	
LNW "LNDOUBLER"	202	0	

"DDS" \$49.95

★ "DDS" with disk controller

chip included \$79.95 ★ Disk controller chip.... \$34.95

(Shipping \$2.00 Cont. US - see opposite page for details)

Note: Same test procedures as "DDC".

- * Trademark of Percom Data Co.

 ** Trademark of LNW

 *** Trademark of Tandy Corporation

Plugs directly into your existing **Double Density Controller.**

Do you need a Single Density Data Separator?

The internal data separator in the WD1771 chip (R/S Expansion Interface) is NOT recommended by WD for reliable data transfer. Do you have any of these problems: Lost data, tracks locked out, CRC errors, disk retry? YOU NEED DIE!

* "SDS".....\$29.95 (For Mod. I; shipping \$2.00)

See opposite page+++++



Aerocomp leads the way to the BEST value in disk drives and related peripheral products on the market today. Sound engineering, high performance, quality construction, no-risk free trial, outstanding warranty service and a reputation for doing the right thing make your decision to buy Aerocomp the correct one. Please look over our offerings and make your selection. When you have made your choice call one of our toll-free numbers and place your order. If you need assistance in making your selection, please call our information number. It's listed in the box below along with the technical assistance number for those of you who want to get to the nitty-gritty. Thanks, we all appreciate your business and will do our very best to support you.

PACESETTERS

MODEL III & 4 DISK CONTROLLER and **DRIVE KITS**

Convert your cassette Model III or 4 to disk operation with one of our complete kits. You receive our own advanced disk controller board with gold plated edge contacts capable of 4-drive operation; our own power supply; mounting towers complete with RFI shield plus all the cables and hardware necessary. Detailed instructions are included. Complete kits come with 40 track single-side Tandon drives (TM100-1) or just order the components you need from the list below.

FULL CONTROLLER KIT (less drives)	\$ 199
ONE DRIVE SYSTEM	359
TWO DRIVE SYSTEM	539
Shipping & handling \$8.00 per system	
DISK CONTROLLER ONLY	119
No mounting kit, power supply or drives. \$2.0	OSAH
MOUNTING KIT & DOWER SURDI Y	90

No controller or drives \$4.00 S & H

OUR FAMOUS MODEL I STARTER PACKAGE

If you have a Model I and an Expansion Interface this is what you need to get started with disks. Included is one 40 track single-side disk drive complete with matching silver case and power supply, a 2-drive cable, a TRSDOS 2.3 disk operating system and TRSDOS manual plus all insurance and delivery charges to your door (lower 48 states).

Yours for only \$239

We also have the LNW Model I Expansion Interface available. This unit comes with 32K RAM (the maximum), a built-in RS-232C and a one year factory warranty. We have discounted the price of this nationally known unit to only

\$339 delivered

You can add our renown "DDC" double density controller to either the Radio Shack or the LNW E/I for 80% more storage capacity on your drive. Go ahead, you deserve increased density. See the opposite page for details.

Includes disk drive nower supply extender cable and

COMPLETE DRIVES

LDOS (specify Mod I or III) NEWDOS 80 v2.0 (specify Mod I or III)

10 diskettes in library box 5.25" drive power supply & enclosure

5.25" 4-drive cable

8" drive power supply, enclosure & fan

5.25" Extender cable with gold contacts.

includes disk drive, power supply, ext		
enclosure. Please specify silver or beige		
Shipping and handling \$5.00 per drive. O		
includes parts, labor and return postage (se		
*40tk Single Side full size (Tandon)		\$ 199
"40tk SS full size "Flippy" (MPI)		
("Flippy's" have additional index and write		
that allow you to write to both sides of the		
turning the disk over in the drive. No extra h		
*40tk Double Side full size (Tandon)		
*80tk DS full size (Tandon)		379
1-40tk SS half high in dual case (TEAC)		199
*2-40tk SS half high in dual case (TEAC)		
"1-40tk DS half high in dual case (TEAC)		
*2-40tk DS half high in dual case (TEAC)		
1-80tk DS half high in dual case (TEAC)		359
*2-80tk DS half high in dual case (TEAC)		599
*2-8" SS TM848-1E drives in dual case		.699
*2-8" DS TM848-2E drives in dual case	(Titlettà (Sillia)	849
BARE DRIVES S&H\$4.00 per driv	e	
*40tk SS full size, Tandon TM100-1		169
*40tk SS full size "Flippy", MPI 51		219
*40tk DS full size, Tandon TM100-2		229
*40tk DS full size, MPI 52	the street and a second	255
*40tk SS half high, TEAC FD55-A		159
*40tk DS half high TEAC FD55-B		
*80tk SS full size, MPI 91		289
*80tk DS full size, Tandon TM101-4		329
*80tk DS full size, MPI 92		
*80tk DS half high, TEAC FD55-F		259
*8" SS half high, Tandon TM848-1E		
*8" DS half high, Tandon TM848-2E		
MISCELLANEOUS GOODIES	SOSAH	
Model 1 TRSDOS 2.3 disk & manual		
Model III TRSDOS 1 3 disk & manual		

as low as

PERSONAL CHECKS WELCOME

We'll be happy to accept your personal check with any mail order without any shipping delay

FREE TRIAL OFFER

Use your Aerocomp hardware product for up to 14 days. If you are not satisfied for ANY REASON (except misuse or improper handling), return it in the original shipping container for a full purchase price refund. Sorry, this offer does not apply to software. Defective software will be replaced only.

Any hardware/software specials will be prorated and the software will be charged at the regular unbundled price, we have confidence in our products and we know you will be

WARRANTY

We offer a one year warranty on parts and labor against defects in materials and workmanship. In the event service becomes necessary for any reason you will find our service department fast, friendly and cooperative. Our goal is 48 hour turnaround on all repairs!

100% BURN-IN and TEST

All our products are burned-in and fully tested prior to shipment. We want you to receive an item ready-to-go. AEROCOMP means reliability!

ORDER NOW!

Call one of our toll-free numbers and place your order. Have your Mastercharge or Visa number ready. We will not charge your card until the day we ship your order. You may order by mail using your credit card, check or money order. Personal and company checks are welcome and cause no shipping delay as long as they are bank printed and the signature exactly agrees with the name printed on the check. We will ship surface COD with no deposit but all COD's require cash or a cashier's check on delivery. Texas residents add 6% State Sales Tax for hardware only. No tax collected on out of shipments. Canadians add \$20 to your orders if over \$500 for customs documentation

ORDERS ONLY CALL TOLL-FREE

800-824-7888 Operator 24 USA 800-852-7777 Operator 24 Calif. 800-824-7919 Operator 24 AK & HI

> TOLL-FREE LINES ACCEPT ORDERS ONLY!

For inquiries or information call 214-339-8324

For technical assistance call 214-337-4346

ころしてしい

Redbird Airport, Bldg. 8 P.O. Box 24829 Dallas, TX 75224

BO LIST OF ADVERTISERS

nder Service Number	Page	Reader Service Number	Page	Reader Service Number	P
A & J Micro Drives	111	291 Heritage Software	187	124 Perry Computers	
A & J Micro Drives		407 Hexco		176 Personal Computer Products	
		571 Hexco		290 Pickles & Trout	
Addmaster Corp					
Aerocomp Inc		66 Hi Desert Software		558 Portable Computer Support Group	
Alcor Systems		153 Holmes Engineering Inc		306 Powersoft	
Allegro Software	127	175 Howe Software	71	76 The Producer	
Allen Gelder Software	134	321 Humphrey Instruments Inc	189	449 Prof Jones/Frogg House	.
Allied Systems Company		572 Indiana Software Development C		248 Programmer and Associates Inc	
Alpha Bit Comm., Inc.		425 Indiana Software Group		42 Programming & Systems Mngmt	
		560 Intec		569 Protectall Corp.	
Alpha Technology		554 Institute for Scientific Analysis .		30 Prosoft	
Alps		563 Intelligent Quest Software		91 Prosoft	
The Alternate Source	188	222 International Software 2000		1 Prosoft	
Analytical Process/Alpine	191	101 J & M Systems	103	2 Prosoft	
Anitek Software Products	47	126 JMG Software International		51 Prosoft	
Applied Microsystems Inc		534 Jameco Electronics	133	272 Quality Computer Services	
Astro-Star Enterprises		371 James Russell Software		557 Quality Educational Designs	
At Home with Basics		109 John Wiley & Sons		194 Quant Systems	
At Home with Basics		229 JRM Publications		394 Ramona Enterprises	
Ballantine Books		177 JSoft/J&J Electronics		234 Rapidynamic Software Inc	
B.T. Enterprises		389 Just Software		253 Rapidynamic Software Inc	
BCCOMPCO	120	420 Justin Inc	183	364 REMS Software	
Beck Mfg		553 Kerson Huang		246 Renrad Systems	
Bill Cole Enterprises Inc		331 KSoft		265 Ridge-Tech	
Bodex Corporation		462 Langley-St. Clair, Inc.		518 Rizzo Data Systems	
Borg Industries		403 LDW Inc		452 Robert E. Litke	
Bottom Line		135 Lindbergh Systems Inc		343 Rogo Computer Products	
Challenge Marketing	180	31 LNW Research Corp	CIV	368 Safeware	
Chattanooga Systems Associates	187	251 Logical Systems Inc	13	421 SBT Corporation	
C. Itoh Electronics Inc		261 Logical Systems Inc	178	12 Simutek	
Coleman Computer Service		112 Lynn Computing		22 The Soft Place	
Compukit ,,		527 Magi-Comp		396 Softronics Computer Systems	
Compulogic		218 Magnetics		116 Softronics Computer Systems	
Compusoft		241 Marathon Software		80 Software One	
Computents	151	423 Market Masters		360 Software Products International .	
Computer Accessories Corp	186	250 Marymac/Pan American Elec		 Software Support	
Computer Discount of America	107	146 May Computing	100	570 Soltys Associates	
Computer Friends	49	132 Micro 80 Inc	76	506 Star Micronics Inc	
Computer Plus		149 Micro Architect Inc	115	39 Starbuck Data Co	
Computrol		Micro Data Supplies		71 Sublogic Communications Corp	
Comtrol Data Systems		409 Micro Design		285 Sun Research Inc.	
Cornucopia		463 Micro Design		456 Sunlock Systems	
Crest Software		96 Micro Management Systems		408 Swindell Judy Inc	
Cushman Publishers	185	526 Micro Software Systems	20	266 T/Maker	
D & A Research	187	434 Micro-Ed	185	189 Tab Sales	
Design Software		464 Micro-Labs Inc	182	347 Talley Communications	
DFW Computer Center		380 Micro Tech Export		75 Tandy/Radio Shack	
		137 Miller Microcomputer Services			
Digital Images				559 Tandy/Radio Shack	
Disk & Data		317 Mimar Inc		392 Termsoft	
Diskcount Data		574 Mimar Inc		59 Texas Computer Systems	
Diskette Connection		107 Misosys		561 Thomas Software	
Displayed Video	136, 137	411 Montezuma Micro	97	81 Total Access	
E J B Electronic Systems		416 Montezuma Micro		67 TPS	
EAP Company		415 Mouser Electronics		412 Trilobyte	
Educational Micro Systems		564 MultiTech Systems, Inc.		227 Trisoft	
BO MICRO				* Vespa Computer Outlets	
	400	* Mumford Micro Systems		10 VR Data Corporation	
Foreign Dealers		255 New Classics Software			
Load 80		413 New Directions		34 Walonick Associates	
Subscriptions		55 Newsoft/Software Success		Wayne Green Books	
Subscription Problems	187	232 Nocona Electronics	153	68 Low Cost Costing	
Young Programmers	163	54 Nodvill Software		68 Programs for Electronic Circuits	3
Empress Technology		541 Northern Technology Corp		68 Rest of 80	
Fort Worth Computers		95 Northwest Computer Algorithms		68 Speech Systems	
Francorp		• NRI Schools		68 Wayne Green Books	
Gamco Industries		36 Omnisoft Research		93 Wildwood Data Systems	
General Interface Corp		195 Omnitek Computers Internationa		37 Wiley Inc	
Generic Inc	135	151 Orion Instruments	135	226 William A. Fink	
Good Software Corp		207 Pacific Exchanges		575 Wilson Jones	
Good Software Corp		20 Pasadena Technology Press		418 Wind River Software Service	
H & E Computronics		324 Pel/Tek		555 Xerox Corp	
H.D.P.		562 Percon		158 XYZT Computer Dimensions Inc.	
	107	and Percon	182	1:30 ATZ I COMPUTER DIMENSIONS INC	

For further information from our advertisers, please use the Reader Service card.

Advertising Sales (603) 924-7138

or (800) 441-4403

*This advertiser prefers to be contacted directly.

West Coast Sales (415) 328-3470

The only way to WIN is to ENTER:

80 Micro's Young Programmers' Contest 1984–1985

Grand Prize \$300 and publication

- 3 1st prizes—\$200 each and publication
- 3 2nd prizes—\$100 each and possible publication
- 3 3rd prizes—\$50 each and possible publication Honorable Mentions—Free subscription to 80 Micro and possible publication

(These prizes are in addition to our regular article price.)

If you're an aspiring programmer, 18 years or younger, enter 80 Micro's 3rd Annual Young Programmers' Contest. Your entry must be for the TRS-80 Models III, 4, or 4P only. Programs will be judged on originality, documentation (more on this below), and program elegance. The age categories are 11 and under, 12 through 14, and 15 through 18. All entries will be judged by the 80 Micro staff.

Rules

- 1. Final entries must be received by October 1, 1984.
- 2. All entries must be submitted in a 10×13 " envelope and must include: typewritten, double-spaced documentation; a printed copy of the program listing; a magnetic disk or cassette containing the program listing, the documentation, and any figures or tables; and a completed entry blank.
- 3. Documentation should consist of an explanation of the program, its purpose, how to use it, and the necessary software and hardware needed to use it, including disk operating system (DOS) and memory requirements. (If your entry requires unusual hardware configurations, query us before submitting.) Good documentation also points out the interesting algorithms and program techniques used without giving a line-by-line account.
- 4. Entries must be original and unpublished.
- 5. All winning entries become the property of 80 Micro.
- Your age as of October 1, 1984 will determine the category in which you will be judged. You must not have turned 19 by that date.
- 7. You may submit as many entries as you like; however, each one must be submitted separately and must include all of the information and materials described above.

The 80 Micro	
Young Programmers' Conte	st

Name____

Age _____ Date of Birth____

City

State____Zip___

Phone

Machine (circle one)

- Model III
- Model 4
- Model 4 P

Include this form with your entry and return to:

Young Programmers' Contest

80micro

80 Pine Street Peterborough, NH 03458 Continued from p. 38

has created and produces either relocatable or absolute files. (A major deficiency in both Misosys' EDAS editor/assembler and Radio Shack's EDTASM is their inability to produce relocatable files.)

Advanced programmers will recognize the value of an assembler like ALDS that supports macros (see Table 3 for a summary of this and of other assembler features). You'll find macros useful if you need the same source lines several times in your program. Once defined, macros let you refer to the section of code by the label that defines it. You no longer need to insert each instruction within the macro: The assembler automatically inserts the instruction sequence when it recognizes the macro label in the opcode field of your source program. Another useful feature of macros is that you can pass up to 10 dummy parameters to the macro.

The assembler lets you control which portions of the program you print during the assembly listing. ALDS also allows many useful instructions that manipulate the location counter such as ORG, LITORG, RESLOC, SETLOC, and PSECT.

The ALDS assembler can do conditional assemblies that let you assemble portions of a source file or code seg-

Directive	Function
EXTERN	Signifies that label is defined in another module
PUBLIC	Allows another module to reference label by declaring it EXTERN
PSECT	Marks files as relocatable
DEFB	Defines byte
DEFE	Defines encrypted string
DEFL	Defines label
DEFM	Defines memory
DEFR	Defines Roman numeral string
DEFS	Defines storage
DEFT	Defines string with first byte = length of string
DEFW	Defines word
APUSH	Saves current print status
APOP	Restores print status
MACRO	Begins a section of code that performs a specific function
ENDM	Terminates macro section

Table 2. Directives available with ALDS's assembler.

ments if a predefined condition is true. When writing a program for both Models III and 4, for example, you may want to assemble a segment of code only for the Model 4. You can include a conditional statement just before the code segment you want to assemble if the condition is true.

Undocumented Z80 Instructions

Have you ever tried to load the lower byte of the IX or IY register with a byte value (LD IX,A or LD IY,A)? These are undocumented Z80 instructions. Since the IX and IY index registers are 16 bits wide (a word) you cannot, in theory, load an 8-bit (1-byte) value directly into the low-order or high-order 8 bits. ALDS supports many of these undocumented opcodes as well as many extended Z80 instructions that are internally defined macros.

An example of an extended instruction is the TZ operand which tests a register pair for zero and sets the Z flag accordingly. TZ BC is expanded to:

If both the B and C registers contain zero, the Z flag is set. If either register contains a non-zero value, the program resets the Z flag. This instruction also allows you to test the use of the IX and IY registers in a similar fashion. Note that Zilog doesn't support or document such use of the index registers. Although the instructions should assemble properly, they may not work on all processors, so be sure to test them in the target environment.

The macro library extending the Z80's instruction set is a handy feature. Some of the extensions appear like those found on the 8088/86 Intel processors. For example, the command CMPD Op1, Op2,(Length) compares the string pointed to by Op1 to the string beginning at Op2. "Length" specifies the length of the strings. The program decrements the pointers Op1 and Op2 after each Compare instruction and sets the Z flag to reflect the result of the comparison. CMPI performs a similar comparison while incrementing the pointers.

The Linker

The Linker converts a relocatable file into an absolute file. Think of it as

a chain that is incomplete until all its individual links are connected. Similarly, when many modules or relocatable files are linked, they create a complete program.

The Linker directives PSECT, Public, EXTERN, Global, GLINK, and Link instruct the Linker to connect external modules and symbols. Table 4 lists options available through the Linker. The ALDS linker represents a great improvement over EDTASM. According to the documentation, "The Linker links up to 200 external program sections (PSECTs). The Linker Symbol table holds at least 2,000 external symbols....The maximum absolute object file which the Linker creates can be as large as TRSDOS will load."

The Debugger

ALBUG, the ALDS debugger, has all the features of Model III/4 standard Debug as well as added features such as setting permanent breakpoints with pass counts and temporary breakpoints. You can also execute one or more instructions at a time, specify

Command	Description
(Arrow Keys)	Controls cursor
C/string 1/	Changes string 1 to
string 2/n	string 2 for a speci-
	fied number of
	times
D	Deletes a line or
	block of lines
E	Edits the current
	line pointed at by
	cursor
F/string/n	Finds a string
K	Kills text in buffer
н	Prints all or part
	of text in buffer
I	Inserts a line
J	Displays text size
	and amount of free
	memory in buffer
L filespec (\$C)	Loads a file into
	buffer; chains file
	to end of text al-
	ready in buffer
w	(optional) Writes text buffer
***	to disk
м	Moves block of
IVI	text from one part
	of file to another
	of the to another

Table 3. Command features available with ALDS's editor.





And Listen.

Your computer can do both. Speech Systems for Your Microcomputer is an introduction to voice input/output that shows you how.

What Voice I/O Is

Speech Systems for Your Microcomputer has information on all the latest voice technology, for business, home, educational, or industrial use. You'll find out what speech systems are all about-getting your computer to produce synthesized speech and to recognize human speech. You'll learn how you can use voice I/O, in teaching programs, helping the handicapped use computers, talking home appliances, factory and test equipment, and more.

To order

Speech Systems for Your Microcomputer is available for \$14.95. You can call toll-free for credit card orders, 1-800-258-5473. Or you can mail your order with check, money order, or complete credit card information to: Wayne Green Books, Retail Sales, Peterborough, NH 03458. Include \$1.50 for the first book, \$1.00 for each additional book for postage and handling. Orders are payable in U.S. dollars only. Allow four to six weeks for delivery. WGBooks are available at your local bookstore. Dealer inquiries invited.

The Latest Speech Products

A complete buyer's guide shows you what's available, from twelvedollar products to systems that cost thousands. You can use it to determine which products are best suited to your needs and budget. Current prices and addresses are given, so you can shop around without wasting time or money. Speech Systems for Your Microcomputer also contains over 100 pages of reprinted manufacturers' data sheets.

Speech Systems for Your Microcomputer Gary A. Shade BK7406 ISBN 0-88006-073-5 81/2 by 11 softcover, spiral bound

254 pp.

How To Do It

Speech Systems for Your Micro-

computer shows you voice systems in action. For speech synthesis and recognition, you'll follow the construction of projects, using



some of the products described in the book.

YeS, Send mecopies of Speech Systems for Your Microcomputer (BK7406) at \$14.95 each, plus \$1.50 for the first book, \$1.00 for each additional book for shipping and handling. ☐ payment enclosed ☐ MasterCard ☐ Visa ☐ Am. Ex.			
Card#	Expiration date		
Name	Signature		
Address			
City Wayne Gre	State Zip en Books, Peterborough, NH 03458		

349B8S

REVIEWS

a memory address as an offset (used when debugging relocatable code), and change the contents of a disk file using the disk zap mode.

When displaying memory, the program shows all registers along with any breakpoints set. One of the most useful features of the display is that the disassembly of the object code that the program counter points to (the PC register) appears on the screen.

The File Transfer Utility


ALTRAN, the file transfer utility. lets you transfer programs you develop with ALDS to any Z80-based TRS-80 (Models I, II, III, 4, 12, and 16). You don't need a modem to transfer the programs since the communications package works with or without one. You need the Model II ALTRAN package to transfer programs from the Model III or 4 to a Model I, II, 12, or 16. The documentation details the hardware and general setup of each machine you need to make the transfer. You can transfer source files, object files, and data files with ALTRAN. This utility lets you develop software on the Model III or 4 computer for any of the other Tandy Z80 machines and transfer the finished product to the target machine with little difficulty.

Problems

Several bugs in the Linker appeared when I linked 32 modules and some 14,000 bytes of object code. If there are too many undefined external labels (approximately 15), the program

Directive	Function
Мар	Produces each PSECT name, start address, the program's start, end, and transfer ad- dresses
XREF	Cross-references alphabetically each symbol declared Public or External, the absolute address of the label, and all addresses referencing the label
SYM	Prints alphabetical listing of each Public or External symbol
Disk	Saves listings produced by SYM, XREF, or Map to disk
PRT	Directs output to printer

Table 4. Options available through ALDS's



hangs, bombs, reboots, or fills the screen with garbage. While none of my source programs or relocatable files on disk were harmed, it was a nuisance until I found where all the unresolved labels originated, declare them as public, and reassemble the modules.

Another problem surfaced when I used the assembler with the W switch, the Wait-on-Error option. Only odd-numbered errors stopped the assembly. Should your source program contain an error, the first error encountered stops the assembly for your inspection. The next error doesn't stop the assembly, though the error is marked on the listing.

Other than these two significant flaws in the development system, I encountered no other problems. The system handled all small program linkage without hanging up or bombing. ("ve used this system to link a 14,000-byte program containing nearly 900 labels.)

Documentation

The 376-page ALDS manual is excellent. Generous examples throughout the text detail sample uses of each directive and of the extended instructions in the package. The standard Z80 instruction set in chapter 9, the same as that found in EDTASM or Radio Shack's Series I Editor/Assembler, is similarly excellent. The documentation is not a tutorial, though; while it clearly presents how to use each portion of the ALDS package, it assumes that you're already familiar with Assembly language.

Conclusion

If you're a casual or a novice Assembly-language programmer, ALDS isn't for you; I recommend you buy EDTASM and some good books on Z80 programming instead. But if you're serious about programming and want a development package that represents the state of the art, ALDS isn't only a must: At \$149, it's a bargain.

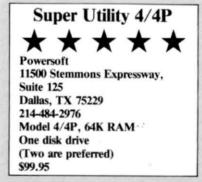
Disk-Zapping On the Model 4/4P

by Terry Kepner

Levery Model 4/4P owner should own a copy of Super Utility 4/4P, a streamlined version of Powersoft's disk-zap utility adapted to the unique all-RAM environment of the Model 4/4P. Super Utility will pay for itself as soon as you recover one important file.

Super Utility Plus users will find Super Utility 4/4P to be almost identical in capabilities, though some of the procedures in the 4/4P version are different. (For a comprehensive review of Super Utility Plus 3.1a, see 80 Micro, October 1983, p. 110.) You still have the Zap, Purge, Format, Back-up, Repair, Memory, File, and Configuration utilities. In addition, Super Utility 4/4P offers other functions (see Table 5).

The only significant differences between Super Utility Plus and Super Utility 4/4P are increased buffer space (by about 16K), faster operation



linker.

Your double-density diskettes spin at 300 RPM and hold 4608 bytes per track. That's equivalent to 23,040 bytes per second. So why does backing up take so long?

The problem is slow softwere.
The solution is ...



RAPIDOS is a new disk operating system that can read or write an entire disk track in a single revolution of the drive. With RAPIDOS, the Rapid Disk Duplication Program can copy and verify e full 40-track double-density diskette and perform a ...

26-SECOND BACKUP

Format, copy, and verify in just 42 seconds.

Great for backing up a stack of diskettes. After you finish one backup, start the next with one key depression.

The Rapid Disk Duplication Program comes with e manual containing operating instructions, explanations of error messages, and a description of the operating system.

Program is evallable in three TRS-80 versions: Model I version backs up TRSD03 2.3 disks. Model III version backs up TRSD05 1.3 disks. Model 44P version backs up TRSD05 6.X disks.

Program diskette and manual for one version: \$30.00.

Order additional versions for \$15.00 each. Send check or money order to:



14358 Dyer Street, Sylmar, California, 91342

eo and medice are registered tredemarks of landy corp ≥ 253

WRITE TEACH

MAINTAIN LEARN

Bibliographies in

American Psychological Association or Modern Language Association or American Medical Association form with

BIB/RITE

For TRS-80™ Models I, III, 4, II, 12, 16 MS-DOS™ FOR IBM P.C.™ and Compatible Computers Apple II™ and Compatible. 40 or 80 Column

CP/M™ with MBasic™ for: IBM P.C.™ with CP/M-86™ Kaypro II™ and other models Osborne™ SD or DD Xerox™ 820 Superbrain Jr.™ Some Morrow Micro-Decision™ formats. Others on special order.

For details see 80 Micro, November 1983-June 1984 or write.

PHONE: 605-624-2948

One computer, individual user \$45.95 + \$2.50 postage and handling. One computer, multiple users \$150 + \$2.50 postage and handling. Up to 10 user's guides for multiple users, three sent if not specified. User's Guide only (24 pp. 8½" × 11") \$3.50 + \$1 postage and handling. Applies to purchase.



On approval to institutions.

Dealer inquiries invited.



Robert E. Litke, Ph.D. 432 Cottage Avenue -452 Vermillion, South Dakota 57609



For example:

SANYO MBC SERIES

We have the LOWEST prices. Call us before you buy. STAR MICRONICS
GEMINI 10X
\$245

COMPUTERS

PRINTERS

EQUIPMENT

SANYO

EPSON OKIDATA

(Hayes'

Stor

C. Itoh

Novation ...

Radio Shaek

desisywriter

JUKI

AMDEK

DATA PROBUCTS. INC.

MANNESMANN TALLY Diablo

PTAXAN

Franklin Computer

Transtar

TOSHIE!



VISA and MasterCard accepted; also Wire Transfer of funds directly from your bank to ours.

management systems.inc.

Name brands at wholesale prices 2803 Thomasville Road East Cairo, Georgia 31728 For info, call 912-377-7120 Ask for a tree copy of our latest catalog

-96

REVIEWS

(thanks to the 4/4P's 4 MHz system clock), removal of the cassette input/output capability, a simplified system configuration screen, support of the TRSDOS 6.X disk format in addition to all the other TRS-80 formats, and removal of the Jumpto-Memory and Memory-to-Track routines (increasing the buffer space, although you can still perform memory-to-disk and disk-to-memory transfers).

But if, like me, you were hoping that Super Utility could help you fix your blown CP/M disks, you'll be disappointed: Unlike the Model 4/4P itself, Super Utility 4/4P does not support CP/M. Lack of standardization in the 51/4-inch CP/M disk formats makes it impractical to support them and all the TRS-80 formats. The 512-byte sectors that some CP/M computer manufacturers use would require redesigning many of the Super Utility 4/4P displays.

Another surprise was that Super Utility 4/4P's screen display is like that of a Model I/III's-64 characters

wide by 16 lines long. Of course, the advantage to keeping the display the same size as that on the Model I/III is that Powersoft could use much of Super Utility Plus's code, making only minor revisions in the documentation, and thus releasing the 4/4P version so quickly.

Command	Function
Fl	Returns you to the main menu
F2	Toggles the sound function to beep whenever a prompt appears
F3	Takes you to the configura- tion screen
Clear-A	Toggles the small graphics characters in and out of motion
Clear-V	Displays the program's version number
Clear-S	Displays the program's serial number
Clear-W	Displays the program's author credits

Table 5. Additional commands available with Super Utility 4/4P.

Tune In, Log On With Videotex Plus

by M.J. Batham

f Videotex Plus were the only Model 4 communications software on the market, I'd certainly buy it. But even though its price is reasonable, I can't recommend the package to the first-time user who would have to learn hexadecimal codes in order to operate it.


Videotex Plus uses the Model 4's full 80-column by 24-line screen display. It comes with one free hour of non-prime-time use, an ID number, and passwords for the Dow Jones News/Retrieval Service and for CompuServe. The package also includes instruction manuals for the communications program, for CompuServe, and for Dow Jones.

In addition to the software, you need a modem for telecommunications. Videotex Plus supports an autoanswer/auto-dial modem; 110, 150,

Gold Plug 80

Eliminate disk reboots and data loss due to oxidized contacts at the card edge connectors. GOLD PLUG 80 solders to the board edge connector. Use your existing cables. (if gold plated)

GOLD PLUG 80 Mod | Mod ||



GOLD PLUG 80 Mod I (6) Keyboard/EI (mod I) Individual connectors

GOLD PLUG 80 Mod III (6) Internal 2 Drive Cable Mod III Expansion port

+ trademark Tandy Corp.

Available at your favorite dealer or order direct from E.A.P. CO. Dealer Inquiries Invited

USA shipping \$1.45 Foreign \$7

TEXAS 5% TAX

VISA


\$44.95 15.95 \$7.95 48.95 29.95

9.95

TRS-80 + MOD I, III, COCO. TIMEX 1000, OSBORNE, TI99/4a others

COCO MODULE INSTALLATION AVAILABLE

COCO Disk Module



Ground tab extensions

COCO Disk Module (2) Ground tab extensions Disk Drives (all R.S.) Gold Disk Cable 2 Drive Four Drive Cable

\$16.95 INCL \$7.95 29.95

39.95

Model I. III/4

PERCOM HARD DISK

5 Mb Hard Disk \$ 995.00 10 Mb Hard Disk\$1450.00 SYNCOM DISKETTES

\$17.95/10

(SINGLE SIDED DOUBLE DENSITY)

GOLD PLUG 80-E.A.P. COMPANY P.O. Box 14 Keller, TX 76248 (817) 498-4242





WE HAVE THE ANSWER! MODEL 16 TRS-80 ACCOUNTING

ALSO AVAILABLE AS SINGLE USER FOR THE MODEL II & 12

NEED SOMETHING SPECIAL?



CALL US! BUSINESS ANSWERS FOR SERIOUS BUSINESS

- THE PROGRAMMER & ASSI · ACCOUNTS RECEIVABLE
- · GENERAL LEDGER
- · INVENTORY/INVOICING
- · ACCOUNTS PAYABLE
- · PAYROLL
- · JOB COSTING



MANUFACTURING INVENTORY \$995

\$595 EACH IMODIFICATIONS ARE AVAILABLE

THE PROGRAMMER & ASSOCIATES, INC. 10802 FOREST LANE SUITE 110 DALLAS, TEXAS 75243 1-214-341-9874



OMNITEK COMPUTERS INTERNATIONAL, INC. 1300 MAIN STREET TEWKSBURY, MASS 01876

4

Okidata Microline 82 A	319.00
Okidata Microline 83A	539.00
Okidata Microline 92 (160 C.P.S.) corresponds mode	419.00
Okidata Microline 93	689.00
New BX-80 Printer	239.00
13" Green Monitor	89.00
B.M.C. 13" Color Monitor	229.00
Epson FX80	449.00
RX80	269.00
RX 100	525.00
RX80 F.T	315.00
uki 6 100 Parallel Dalsy Wheel	459.00
Star Powertype Dalsy Wheel (18CPS)	399.00
Columbia (IBM compatible)	CAL
Call for Actrix Portable, Epson, QX10	
40 track economy drive Power Supply with case	169.00
Tandon drives with Power Supply and case	
40 track-singlehead	229.00
dual head	279.00
80 track singlehead	299.00
dual head	389.00
5.25" Power Supply and case	45.00
*BASF 40 track D.D. 5 ¼ " new disk drive, as is,	
no return	89.00
8" Power Supply and case	75.00 or 10 for 600.00
Call for popular D.W. Printer Prices	
Full Commodore Line	CAL
Epson FX 100 Printer	

TRS 80 is a reg. trademark of Tandy Corp. Prices are for mall order only TERMS Check, money order. Mastercard and Visa accepted. F.O.B. Tewksbury freight ex tra. Minimum \$5.00 5 & H. Mass residents add 5% sales tax. Write for FREE CATALOX

MODEL 4



128K 2drives • VR-RS232 • Sound Generator • TRS-DOS 6.0

\$1649.00

16K - 64K Ram Upgrade 64K - 128K w/Pal (RAMPAK II)

PAL

\$69.00

84.00 34.95

DISK III KIT

(MODEL III & 4)

includes power supply, controller, mounting hardware and applicable cables

.

22222222

.

222

4

DISK III KIT w/o Drives DISK III KIT 1 Drive DISK III KIT 2 Drive

\$218.95 394.95 595.00

VR RS-232

Direct Replacement for the RS 26-1148

\$77.95

Published prices reflect cash discount. All prices are subject to change without risonce. TRS-80 and TRSDOS are trademarks of Tanidy Corp.

SERVICE

TRS-80 Model I TRS-80 Model III TRS-80 Model 4 IBM PC, XT APPLE II, IIe, III Also, many printers

We repair and maintain floppy disk drives: Tandon— MPI-CDC— Shugart. 90 Day Warranty on all repairs

Call us for printers, diskettes, modems, paper and ribbons. Also, call today for our price list.

Hours 8:30am - 5:00pm EST

Sales Representatives are available at

800-345-8102 or in PA

215-461-5300

777 HENDERSON BLVD. • FOLCROFT, PA • 19032

-10

REVIEWS

300, 600, 1200, 2400, 4800, and 9600 baud speeds; and both full- and half-duplex communications. I tested the program using the Modem I (which is limited to 300 baud speed and has no auto-dial/auto-answer capability), and the Rixon 212A modem (which offers 300/1200 speed and auto-dial/answer features). The software worked well with both.

Special Features

An essential feature in a communications package is flexibility in setting communications parameters. Three hundred and 1200 baud speeds are the most common, as are 8-bit word length, no parity, and 1 stop bit, or, for CompuServe, 7-bit length, even parity, and 1 stop bit. The program defaults to the 8-bit length, no parity, 1 stop bit setting used by most bulletin boards, MCI mail, and Dow Jones. You can select any of the 12 UART (Universal Asynchronous Receiver Transmitter) configurations for telecommunications.

Videotex Plus supports dialing from the keyboard and auto-dial and auto log-on settings—features important to Modem II or Hayes/Rixon modem owners.

You can prerecord strings of information—a password, user ID, or other information needed to access another computer or an information service. You can define up to 10 keys with clear-F. After creating each key string, you can save the key function to disk and create different file names for other sets of 10 keys. Or you may pre-





Tandy/Radio Shack One Tandy Center Fort Worth, TX 76102 Model 4, 64K RAM \$49.95 disk

Easy to use? ★☆☆☆
Good docs? ★☆☆☆☆
Bug free? ★★☆☆☆

Does the job? ★★★☆☆

fer to have the same 10 keys appear each time you load the program by calling the file name vidtex.

While running Videotex Plus, you can turn the printer on by pressing either the clear or control key and then the R key, or off using the same sequence with the T key.

You can upload and download files created off-line while on-line with the host computer, saving dollars of connection time fees. The Videotex Plus program also supports XMODEM protocol—a technique for verifying file transmissions from one computer to another.

The most significant difference between Videotex and Videotex Plus is the latter's capture buffer feature. Using the Meta keys (from the Greek, meaning "to change"), you can manipulate the RAM buffer in various ways (see Table 6).

The manual warns that a full, edited buffer may be too large to reload into Videotex, and suggests that you use clear-S only with a word processing program that can capture a long file. It suggests using clear-A (abort) when prompted for a file name to cancel the save operation, though this defeats the purpose of the capture buffer itself.

The program has some nice features with the auto log-on techniques. You can create as many log-on files as you have room for on the disk, or specify which disk contains the log-on file, if you have a two-drive computer.

Separate communication settings can be set up for each file. You can set pauses in dialing or delays in the auto log-on commands. If it doesn't establish the connection with the host computer right away, the program keeps trying the phone number until the host answers.

You can change full- to half-duplex operation easily, and the program supports the XON/XOFF functions (nonvisible characters that one computer sends to another to tell it to resume or stop transmitting, respectively).

VIDTEX S is another feature in the software package that allows you to load a program, select a menu choice, log on to a store-and-forward information service, and receive and save up to 48 pages of text.

The VIDEDT portion of the program is menu-driven and sets up autodial and auto log-on files, prints them out, and saves them to disk.

Documentation

Videotex Plus's documentation isn't designed for the first-time user. If I had just purchased a Model 4, unpacked it from the box, and attempted to use Videotex, I would have become frustrated very quickly.

The 43-page manual has plenty of blank spaces. Rather than referring me back to the complicated Model 4 owner's manual, the author should have included a paragraph explaining how to format and back up the program disk.

The VIDEDT portion of the program (to create auto log-on and autodial files) requires some technical expertise: You must set up the files in hexadecimal code!

To make matters worse, there were bugs in the manual especially confusing for a new user. The first line of a sample log-on file on page 10, for example, reads "|WC||P2|"—meaning "Wait for carrier tone detect and pause two seconds." But the step-bystep instructions show "<control>

Command Function

- Clear-O Opens buffer to capture data (instead of displaying, then losing information)
- Clear-S Saves edited version of buffer information to disk
- Clear-U Saves file to disk exactly as received (useful for graphics pages)
- Clear-C Closes buffer
- Clear-Z Clears buffer (after you save file to disk)
- Clear-D Displays buffer contents (control-S stops, control-Q continues, and clear-A aborts display)
- Clear-G Saves copy of screen in memory without opening up buffer
- Clear-L Loads a saved file from disk (error message displayed for a file too large)
- Clear-V Transmits file just loaded to the host computer (saves connect time since you create file at any time, and send it quickly while being charged for connection
- Clear-Y Lets you upload buffer contents one line at a time
- Clear-P Prints RAM buffer contents (after either clear-R or control-R has turned printer on)

Table 6. Videotex Plus's Meta keys manipulate the RAM buffer.

BUSINESS CHECK LEDGER + ADVANCED BOOKKEEPING SYSTEM

\$99.50

Checks ledger, expense accounts ledger, deposit accounts ledger, deposit ledger, accounts payable ledger, payee ledger, bank file, add—edit—display—print for each file.

Handles three banks with three series of checks numbers per bank. Can split checks into nine different expense accounts. List checks by check number, payee, or expense. Reconciles bank balance by clearing checks, and deposits. Requires two disk drives, printer and 48K RAM. Integrates with RS disk payroll 26-1556. Model I, III, 4 or MAX80. Manual contains step-by-step procedures for all features and entries.

Data Stored in Business Check Ledger +

- BANK FILE < Max 3 banks>
- CHECK FILE <Max 9—three banks and three series each bank>
- DEPOSIT ACCOUNT FILE <Max 100>
- EXPENSE ACCOUNT FILE <Max 100>
- PAYEE FILE <Max 998>
- DEPOSIT FILE <No Max>
- ACCOUNT PAYABLE FILE

FOR DETAILS WRITE

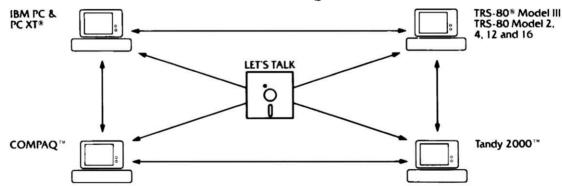
J 371

JAMES RUSSELL

110 Beechmont Dr., Carmel, IN 46032, (317) 846-8553



Communications Gap? LET'S TALK™!



LET'S TALK CLOSES THE COMMUNICATIONS GAP BETWEEN TODAY'S POPULAR PERSONAL COMPUTERS.

LET'S TALK is a complete package for fully supported communications between any of these computers. In any direction. Without additional expense.

LET'S TALK is a simple, straightforward program that transfers ASCII data files, including BASIC and VisiCalc®, from one computer to

another. Precisely. Easily. Without professional, expensive data processing expertise.

LET'S TALK allows two computers to communicate directly with each other in a "conversational mode" when not actually transferring data. And, LET'S TALK can send or retrieve files of any size from unattended

computers, at three different speeds.
GROWTH AND EXPANSION REQUIRE
OPEN COMMUNICATION. LET'S TALK.



Making dollars and sense out of information.

TRS-80 is a registered trademark of Tandy Corporation. Tandy 2000 is a trademark of Tandy Corporation. Visi Calc is a registered trademark of VisiCorp. 18M PC and PC XT are registered trademarks of 18M Corporation. COMPAQ is a trademark of Compaq Computer Corporation.

a division of the goodman group, inc. 12900 Preston Rd., Dallas, Texas 75230 (214) 239-6085 LET'S TALK includes all diskettes for each of the above computers. Suggested retail price of \$149.00 + \$5.00 shipping.

- 496

Great Products!! Great Prices!!

Softronics Monthly Special

	RETAIL	
R/S Mod 4 64K, 2 Drives		
& RS232	\$1599	
Epson RX-80	\$ 399	
Paper & Diskettes	\$ 79	
Hayes Smartmodem 300	\$ 289	
Modem & Printer Cables	\$ 89	
SoftPac Software	\$ 149	
Total Retall	\$2604	
SCS Special	\$1759	

When buying a Model 4 from anywhere else, ask them if it's 100% Radio Shack from the factory. A lot are not! Softronics sells ONLY 100% TRUE Radio Shack with our full 90 day warranty. All other equipment is shipped with the full manufacturer's warranty. We will sell nothing else!

THE PARTY IS NOT THE PARTY OF THE PARTY.	
Mod 4 64K, 2 Drives, RS232	\$1129
Mod 4 128K, 2 Drives, RS232	\$1179
Mod 4P 64K & 2 Drives	\$1069
Mod 4P 128K & 2 Drives	\$1099
Hayes Smartmodem 300	\$ 203
Hayes Smartmodem 1200	\$ 479
Novation J-Cat	\$ 100
Okidata ML-80	\$ 169
Okidata ML-82A	\$ 309
Okidata ML-83A	\$ 539
Okidata ML-92(P)	5 419
Okidata ML-92(S)	\$ 509
Okidata ML-93(P)	5 679
Okidata ML-93(S)	\$ 769
Epson RX-80	\$ 289
Epson RX-80FT	\$ 329
Epson FX-80	\$ 469
Epson RX-100	\$ 519
Epson FX-100	\$ 679
Epson LQ-1500	\$1195
Gemini 10X	5 279
Delta 10	5 429

Excluding the special, each computer purchase includes \$150 worth of free software. You pick the software!! Call for details.

SOFTPAC... Our proven integrated software system for R/S computers. Featuring word processor, spreadsheet, database, communications and graphics. The only fully integrated package available at this price with **FREE** updates! Now only **\$149.00!**

Softronics Computer Systems 2300 E. 14th St., Suite 201 Tulsa, OK. 74104 918-749-6211

We accept Money Orders. Bank Wires, Certified and Personal Checks. "Personal Check orders will be processed AFTER bank clearance." Add 3% for shipping. "Oklahomans add 6% sales tax. "Prices and availability subject to change "All sales are final." 30 day written P.O.'s are welcomed from govt. agencies, schools and Fortune 1000 firms.

This of Tandy Corp.

This of Tandy Corp.

REVIEWS

<|> WN<|> <control><|>WC<|>' —meaning "Don't wait for the carrier tone." The sample on this page appears in both upper- and lowercase type. When I typed in the hexadecimal codes in lowercase, I kept getting error messages until I realized that hex codes require uppercase.

Pages 14-21 illustrate three methods of using an auto log-on file for communications. Method A, the most difficult and confusing, appears first, with B and C, the easier methods, shown after I wasted time learning method A. Why doesn't the most efficient method appear first?

There are good illustrations and instructions using the Meta keys and the control keys needed to edit files. But the patch addresses for Meta-Q are most confusing and no examples were given.

The manual needs a short glossary to define esoteric terminology, as well as an index.

Drawbacks

Other communications packages such as Microterm (Micro Systems Software) set up files using "1200" for speed or "8" for word length or "E" for parity. I find this much easier to use than the Videotex system of [77] for 1200 baud, or [E4] for 8-bit length and even parity.

Another problem with the definition of the Meta keys is that clear-P or control-P turns the printer on. In CompuServe, I frequently use the control-P to politely break a scrolling message and return to the main menu. A control-C is a rude way of stopping the program, and sometimes takes me out of the special interest group and back to CompuServe's main menu.

You also can't go into DOS from Videotex Plus and then return. If, for instance, you want to upload a file while on-line, but have forgotten the file name's exact spelling, you have to log off, exit the program, get the directory, reload the program, and redial the host computer.

You also can't use the Model 4's built-in clock to generate a message later on. CompuServe is busiest between 7 p.m. and 10 p.m. weeknights. But with Videotex Plus you can't upload or download E-mail at 3 a.m. as you can with other communications software.

Three other minor features this program lacks are: a translation table (to send ASCII codes your Model 4 may not have), generation of a true Break signal (as opposed to a control-C), and the ability to add a line feed or a carriage return in case the host computer doesn't send one.

Amazing Adventures East of Java

by Thomas L. Quindry

Spider-like Drut monsters have stolen the city's fuel supply. As Hunting Harry, you get eight chances to explore the Drut's volcano and retrieve the stolen fuel cells. Harry must evade the monsters and other obstacles before he can return the cells to the basements of the city's buildings and win the game.

This is the scenario for Volcano Hunter, an ingenious machine-language, arcade-style adventure game. While Volcano Hunter doesn't require fast reflexes, it's notable for the 200 graphics screens that comprise the giant maze through which you travel. You control the game with the arrow keys and space bar or a joystick. The time bombs you drop by pressing the space bar blow up Druts but can kill Harry too, if you don't drop the bombs strategically.


Volcano Hunter



Lap Video Entertainment P.O. Box 1736 Mississippi State University Mississippi State, MS 39762 Models I and III 16K RAM cassette, \$19.95 32K RAM disk, \$22.95

Good graphics? ★★☆☆
Good docs? ★☆☆☆☆
Fast? ★★★☆☆
Challenging? ★★★★★

REVIEWS



Overcoming Obstacles

As you guide Harry through the maze, you encounter new obstacles with each new screen. You don't see adjoining screens until Harry enters them, so remembering obstacles becomes a key skill to successful play.

Conveyor belts, water, and the volcano itself are all obstacles for Hunting Harry. The conveyor belts move him from one part of the maze to another, but they become an obstacle when they take Harry in the wrong direction.

Other obstacles that Harry must avoid are the drop-offs. Sometimes the drop-offs are on the next screen which is unseen. Harry must jump just before entering that screen in order to be safe.

The Druts have filled some of the maze with water. Harry's air supply, the level of which is displayed at the top of the screen, lets him travel through water, but when his air runs out you lose one of your men. Similarly, another gauge on screen measures body heat: If Harry remains near the vein of hot lava that flows through the active volcano, his body heat rises to a fatal level.

The Druts themselves are the most serious obstacles. They kill Harry on contact and appear just about anywhere. Some areas in the maze are safe from Druts: They can't get inside the buildings though they might appear on top of or beside them. Druts can't enter designated peace zones nor can you drop bombs there. But the Druts can appear in groups and surround

you. Sometimes they don't attack right away, waiting until you make a mistake and walk into them. If you're patient, they can go to sleep and you can walk right past them.

How to Score Points

You garner the most points by bringing back the fuel cells—worth 2,000 points each—to the city's basements. Transporting fuel cells successfully is the only way to get a high score. Getting fuel without returning it to the basement nets you only 50 points. You can collect all the fuel you want before returning to the basement, so you only have to make one return trip. Knowing your skill limitations is important since many of the same obstacles are present on the return trip.

Getting the gold that the Druts mine in the volcano gives you 200 points. A beamer (you'll know it when you see it) gives you 100-200 points. For every screen explored you get 20 points. Killing a Drut monster gives you from five to 45 points. A direct hit with your bombs scores more points than an indirect hit.

Documentation, Sound, and High Scores

The instructions provided with the game are minimal. For one thing, the documentation doesn't explain the pause feature. After much trial and error, I discovered that pressing the P key pauses the action, while pressing the C key continues the game.

The sound effects available through the cassette port are nice but not necessary for play.

My final criticism of Volcano Hunter is that you can't save high scores, something you routinely expect in a game of this quality.

Model 4/4P Basic For Neophytes

by Terry Kepner

a Model 4/4P owner, you've discovered that the Basic manual that came with your machine is intended only as a reference tool. If you already know how to program in Basic, that's not a problem. But if the Model 4/4P is your first computer and you know nothing about Basic programming, then you need David A.

The Expert

Chess Knowledge System by William Fink

Sfinks 4.0 Chess

The highest rated chess program available for any microcomputer Rated 1793/5* by the United States Chess Federation

Features: various levels of play. 32 book openings. problem set-up, move suggestions and take back, game save, optional printer, audio alert and more.

Please specify Model I, III, or 4. 48K disk Only \$49.95

Opening Book U1

Upgrade Sfinks 4.0 to play with the book opening knowledge of a master (Sfinks 4.0 Chess is required).

Features: 1152 opening variations up to 19 moves deep for Model III or 4. 640 variations, up to 17 moves deep for Model I, plus other enhancements to Sfinks 4.0

Please specify Model I, III, or 4. 48K disk Only \$24.95

Sfinks Chess Tutor

Learn to play chess' Programmed instructions teach the movement of the chess pieces, their relative power, the object of the game and more includes a chess playing program with 3 levels of play.

Please specify Model I, III or 4 32K disk Only \$24.95

To order, please see your dealer or send check plus \$2.00 shipping to:

WILLIAM FINK Suite 24-B, 1105 N. Main St. Gainesville, FL 32601 or call (904) 377-4847






-226

Florida residents add 5% sales tax.
*On Model 3 w/speedup by Holmes Eng.

Lien's Learning TRS-80 Model 4/4P Basic.

Lien's prose is marked by the same style that won him awards for his manual *Learning Level I BASIC*: plain English explanations, humorous



Overall, the book is well written and thoroughly researched, though it does have a few problems.

asides, important notes and suggestions set off from the rest of the text in graphic sidebars, cartoons to break the monotony, and simple examples to illustrate the point under discussion.

Course of a Course

Lien assumes you have a full-featured Model 4, with dual disk drives and 64K of memory, and that you have absolutely no idea of what you're doing. He starts off with the computer plugged in and sitting on your desk. From that point on, he tells you everything you need to do, including formatting and making a back-up of your system disk, and how to get into Basic.

Once you're in Basic, Lien takes

you through the Basic command hierarchy, starting with the Print command (putting information on the video display) and ending with the machine-language interfacing commands (USR, VARPTR, INP, OUT, and SWAP) 375 pages later. (He doesn't cover disk input/output commands, however, reserving the topic of disk data storage and its techniques for a future book.)

After these Basic commands come four chapters on flowcharting, debugging, chasing bugs, and identifying programming errors. Next are chapters on the answers to program exercises, special user programs, and the appendices (an ASCII chart, reserved word list, error messages, system commands, and a hexadecimal-to-decimal conversion chart).

Lien divides his tutorial into eight main sections: getting started; elementary Basic; strings; variable precision and math; display formatting; arrays; miscellaneous information on graphics, PEEKs and POKEs; and program control. Each chapter introduces several new commands, gives several exercises to practice them, and summarizes the commands and concepts covered. Lien provides an answer key, along with explanations, at the end of the book.


Overall, the book is well written and thoroughly researched, though it does have a few problems. Lien fails to explain some details. For example, he mentions that bulk-erasing disks "wakes up" the iron oxide granules, without explaining what they are or what they do.

Some references to the programming exercises don't match up with the actual programs listed in the answer section. For example, he says line 20 in exercise 7-1 has an exclamation point at the end of the line when there isn't one in the entire exercise program. Perhaps the most serious error is Lien's suggestion that it's all right to break out of a For...Next loop without properly terminating it. It isn't: Doing so leaves garbage on the Basic stack pointer, which will crash a program with a "Next without For Error" and confuse the novice programmer.

Fortunately, these errors are few and far between. As a Basic self-teaching manual, David Lien's book is the best.

BRICKWARE

If you invest in brick and mortar, then you should invest in our brickware, Investor III™. Designed by real estate professionals to work on the IBM PC or TRS-80, Investor III™ is a comprehensive software package that aids in investment analysis of property, whether commercial or residential, small or large. It shows both the tax and cash aspects of an investment opportunity and is flexible enough to allow you to vary a number of key assumptions (such as cash flow, phased investments, multiple mortgages, and tax parameters) and see the results in an instant. So if you are serious about brick and mortar, look at our brickware. It will help you lay a solid foundation for your investment strategy. Contact your local dealer.





A Division of The Goodman Group, Inc.
12900 Preston Road
Dallas, Texas 75230
(214) 239-6085
\$249.00 Suggested Retail
Making dollars and sense
out of information.

Before this happens, call SAFEWARE

800/848-3469

(In Obio, call 614/262-0559)

Protects your computer against theft, fire, power surges and other accidental losses. Insures your entire system for as little as \$35 a year - depending on the value of your hardware, software, and media. Full replacement after a low \$50 deductible

We're SAFEWARE,™ the first name in computer insurance. Tens of thousands of satisfied customers. Call toll-free for rates or immediate coverage

SAFEWARE, The Insurance Agency Inc. P.O. Box 02211 2929 N. High Street

Columbus, Ohio 43202



-368

HOT SUMMER SPECIALS

VIDEO MOD external monitor adaptor for LARGE SCREEN VIEW-

ING FULL 64 CHARAC-TER DISPLAY on your remote monitor.

Model I \$ 79.95 Model III / IV \$169.95 Model 100 call Upgrade Kits for the III/IV controller, power supply and



HARD DISK DRIVES for your TRS80

10 Megabyte fixed disk complete with interface	\$1432.00
5 Megabyte removable complete and ready to go	\$1699.00

PRINTERS GALORE

EPSON RX80 \$295.00	RX80 F/T\$350.00
EPSON FX80 \$475.00	FX 100 136 col\$659.00
PROWRITER 8510 \$369.00	MICROPRISM 480 \$495.00
NEC PC-8023A \$385.00	SPIRIT 80 \$330.00
PANASONIC 1090 \$299.00	OKIDATA ML92 \$445.00
GEMINI 10X \$285.00	GEMINI 15X \$408.00

LETTER QUALITY PRINTERS

ABATI LQ-20P	\$389.00	DYNAX DX-15	\$440.00
BROTHER HR-25	\$750.00	BROTHER HR-1	\$600.00

MONITORS

BMC 12 inch GREEN . \$ 89.00 NEC 12 inch GREEN . \$106.00 DYNAX 20 Mhz 80colx25 line GRN or AMBER YOUR CHOICE . \$139.00

EJB ELECTRONIC SYSTEMS

2902 Eggert Road . Tonawanda, New York 14150 (716) 837-9411

Please add 3% for shipping and handling. NY State residents please add 7% sales tax. FREE catalog with all orders.

World's Finest Computer Books

By David A. Lien

LEARNING TRS-80 MODEL 4/4P BASIC

A complete tutorial course in BASIC. Learn programming from the authority on the BASIC computer language, David A. Lien. You'll have your hands on the keys from the very beginning and find your confidence and skills growing with each chapter.





THE TRS-80 MODEL 100 PORTABLE COMPUTER

Everything you need to know to master the Model 100. Instructions for all of the built in software as well as Lien's comprehensive course in BASIC programming tailored for the Model 100. Whatever your use of the computer may be, this book provides the guidance you need. \$19.95



LEARNING TRS-80 MODEL III BASIC

(includes the Model I)


experience with our proven


Puzzled over efficient programming methods for your Model III? Learn by

BASIC tutorial written

specifically for your computer. Develop the skills to write your own custom

software and enjoy \$19.95





THE BASIC HANDBOOK. 2nd Edition

The most complete BASIC reference ever! 500 BASIC words alphabetically listed with test programs, sample runs, and variations in usage Perfect reference for all programmers and especially valuable to those translating programs written for one computer to run on another \$19.95

To Order: Call TOLL FREE 800 854-6505 (in Calif. 619 588-0996) Or send your order to CompuSoft Publishing, 535 Broadway Dept. 200984, El Cajon, CA 92021

Please add \$2.00 for P&H (\$3.00 for foreign orders) to the cost of the book(s). Include your name, address, title and number of book(s) ordered, check, MasterCard or Visa number with expiration date. Books will be shipped via parcel post book rate unless otherwise reque

30 DAY MONEY BACK GUARANTEE

PUBLISHING . The Symbol of Excellence

TRS-80 is a registered trademark of Radio Shack, a Division of Tandy Corporation

Accounting For Your Business

PC Comptroller is the Institute for Scientific Analysis Inc.'s fully integrated, menu-driven business accounting system for the Models I and III. The package handles all business accounting functions, including general ledger, accounts payable, accounts receivable, and payroll, and updates all files automatically.

The program costs \$695, comes with three manuals and three disks, and runs in 48K of memory. For more information contact the Institute for Scientific Analysis at 36 E. Baltimore Pike, Media, PA 19063, 215-566-0801 (800-441-7680 for orders).

Reader Service - 554


Learning About the Bulls and the Bears

Your kids know their ABCs and they've learned math; now you can teach them how to put their skills to practical use. Computer Stocks and Bonds teaches children ages 12 and up investment strategy while they play the stock market.

The game requires that players master the concepts of modern capital investments to become successful in securities, and provides insights into the forces that affect the economy.

Players develop an understanding of bull and bear markets, the importance of performance histories in planning an investment strategy, and influences on the stock market.

Computer Stocks and Bonds is available on disk



The C.Itoh 1570 Color Dot Matrix Printer converts daisy-wheel software and prints in seven colors.

(\$25) or cassette (\$20) for the Models I, III, and 4 with 32K RAM. For more information contact Intelligent Quest Software, 4517 Harford Road, Baltimore, MD 21214, 301-254-5300.

Reader Service - 563

A Dot-Matrix Printer Shows Its Colors

C.Itoh's newest printers give you printouts in color or in black and white. The Model 1570 multi-mode, color dot-matrix printer prints seven colors and converts daisy-wheel software to dot-matrix code.

It features a 24-wire print head, 24K memory buffer, and prints at 130 cps in letter-quality mode and 180 cps in draft mode. It also has a built-in graphics mode, accepts friction or tractor feed, and loads from the top, rear, or bottom.

The A-10 daisy-wheel printer runs at 30 cps and uses 100-character plastic print wheels that maintain print quality over wheel life. It accepts friction or bidirectional paper feed.

RS-232C or parallel port interfaces are available for both models. The Model 1570 is \$2,000 and the A-10 is \$795 from C.Itoh Electronics Inc., 5301 Beethoven St., Los Angeles, CA 90066, 213-306-6700.

Reader Service - 573

Computer-Aided Ancestry

Trying to draw your family tree becomes a paper nightmare as you go back through the generations. The task is ideally suited for your 48K Model III or 4, however, with the help of Mimar Inc.'s Genealogy Program (\$49.95).

The program files 350 records by name. Information on each relative includes name, date and place of birth, place of death, spouse's name, date and place of marriage, names of mother and father, names of children, and 90 spaces for additional information.

You can generate printouts of your family tree, paternal line, maternal line, and a descendant line to prove direct lineage. The program includes a 20-page manual.

For more information contact Mimar Inc. at 116 Baywood Drive, Biloxi, MS 39532, 601-388-8033.

Reader Service - 574

Disk Terminal Program

The Disk Term menudriven disk terminal program automatically transmits large numbers of files over telephone lines. In addition, Disk Term's Auto File feature automatically engages the transmit mode.

Disk Term contains a print buffer, and automatically sets the RS-232 parameters (except for baud rate) to meet its needs. Other features include auto redial, automatic phone disconnect, automatic data transfer from buffer to disk, and eight user-defined macro keys.

Disk Term runs under TRSDOS, LDOS, and DOSPLUS on the Models I, III, and 4 and supports the Hayes Smart Modem, Radio Shack auto-dialer modems, and all manual modems.

Contact Indiana Software Development Co. (723 Franklin Square, Suite 502, Michigan City, IN 46360, 219-870-2941) for more information.

Reader Service - 572

Reading Levels

What reads well to an adult can be frustratingly difficult for students learning to read. Readability Analysis helps teachers de-



TEZ

-416

P.O. Box 2169 Camp Verde (Lizard Flats) Arizona 86322

WE KEEP YOU RUNNING

COMPUTERS

Model -	with 2 drives & RS-232 64K Complete	1299
26-1067	16K Model 4 Pure Radio Shack	799
26-1069	2dr Model 4 64K RS232 Pure Radio Shack	1359
26-1080	64K Model 4 Portable, 2dr & RS232	1259
26-3011	MC-10 Micro Color Computer	49
26-3026	16K Color Computer 2	139
26-3027	16K Extended BASIC Color Computer 2	169
26-3127	64K Extended BASIC Color Computer 2	219
26-3590	Pocket Computer 3	84
26-3601	Pocket Computer 2	169
26-3650	Pocket Computer 4	59
26-3801	Model 100 8K Portable Computer	499
26 3802	Model 100 24K Portable Computer	679
26-4004	Model 12 2-Drive	2379
26-4005	Model 12 2 Drive	2951
26-5103	Model 2000 2-drive 128K	2333
26-5104	Model 2000 W/Hard Disk	3599
26-6004	Model 16B. 1-Drive	3351
26-6005	Model 16B 2-Drive	3925
26-6006	Model 16B with built-in 12Mb Hard Disk	5352

NEW LNW "TEAM" COMPUTER This new computer from LNW has 160K RAM. SMhz Z80 and is IBM PC Compatible. Complete with two halfingh drivers and video monitor. See the LNW as in this sisse full detail.

MODEMS

26-1084	Model 4P Modern Board	128
26-1173	DC Modem II	169
26 1174	Acoustic Coupler Modern	127
26 1175	DC Modem 1B	85
76-1176	Acoustic Coupler Modern DC Modern 1B DC -2212 High Speed Modern	339
	Mark I Modern: 300 Baud with cable	89
Anchor 30	00/1200 Baud Modern with cable & PS	279
Hayes!	Smartmodem 300 Baud	233
Hayes	Smartmodem 1200 Baud	525
	DEDIDUEDALO	

	PERIPHERALS	
LNW Mor	del 1 Expansion Interface. 32K & RS-232	329
12" Gr	een Non-Glare Video Monitor	88
12" An	nber Non-Glare Video Monitor	94
Video	able for Model 1 keyboard-to-monitor	
26-0511	Genuine RS Pantyhose Anti-Giare Device	14
26-1085	NEW! Model 4P Carrying Case	21
26-1130	Model 1/3/4 5MB Hard Disk Primary	1019
26-1131	Model 1/3/4 5MB Hard Disk Secondary	1529
26-1132	Model 1 Hard Disk Adapter	34
26-1183	Model 100 Bar Code Reader	85
26 1197	NEW! Mouse for Model 2000	85
26-1208	CCR-81 Cassette Tape Recorder	51
26-1326	Anti-Giare Panel Model 2/12/16	34
26 1342	Clear Keycover for Model 3/4	11
26 1410	Model 100 Modern Cable	9.7
26 1429	Automatic Power Strip/Surge Protector	59
26 1451	Non-Automatic Power Strip/Fifter	47
26 1457	Anti-Glare Panel Model 1/3/4	34
26-2226	Color Computer Deluxe RS-232 Kit	69
26-3007	Color Computer Carrying Case	1.7
26-3008	Color Computer Joysticks, Per Pair	21
26-3012	Color Computer Deluxe Joystick/each	34
26-3022	Color Computer 1 Disk Drive 0 Kit	339
26-3023	Color Computer 1/2 Disk Drive 1:2 or 3	237
	is above except our brand. Save \$\$\$\$	199
26-3024	Color Computer Multi-Pak Interface	153
26-3025	Color Computer Mouse	4.3
26-3029	Disk Drive 0 for the Color Computer 2	339
26-3503	PC 1 Cassette interface	9
26-3508	PC 1 Carrying Case	13
26-3608	PC 2 Carrying Case	25
26-3612	PC 2 RS-232C Interface	169
26-3615	PC 2 4K RAM Module	56
26-3616	PC 2 8K RAM Module	118
26-3651	PC 4 Classette interface	30
26-3653 26-3654	PC 4 1K Ram Module	16
26-3804	PC 4 Carrying Case Model 100 AC Adapter	- 05
26-3804	Model 100 Acoustic Coupler	
26-3806	NEW! Model 100 Disk Drive Thing	34
26-3807	NEW! 2nd Disk Drive	679 204
26-3809	Model 100 Carrying Case	
26-4154		2120
26-4155	Model 2/12/16 Ext 15Mb Primary Hard Disk	2120
26-4156	Model 2/12/16 Ext 15Mb Secondary Drive	1695
	0-3017 to add 26-4156 to Mod 12/16B w/interru	
26-4157	Model 2/12/16 Installation Kir for 26-4155	420
26-4161		495
26-5111	Model 2000 VM-1 Monochrome Monitor	212
26-5112		679

PR	INTERS & ACCESSOR	IES
26-1158	Darsywheel II	1165
26-1190	Plotter	424
26-1192	GCP-115 Color Graphics Printer	169
26-1193	Flatbed Plotter/Printer	845
26-1250	DWP-410 Darsywheel Printer	799
26-1252	DMP-500 220cps Printer	1099
26-1254	DMP-200 120cps Printer	594
26-1255	DMP-120 120cps Dual Mode Printer	424
26-1256	DMP-2100 160cps Dual Mode Printer	1695
26-1257	DWP-210 Daisywheel Printer	679
26-1261	TP-10 Thermal Matrix Printer	85
26-1266	CR-510 Computer Card Reader	1440
26-1267	DMP-420 140cps Triple Mode Printer	849
26-1268	CGP-220 Color Ink Jet Printer	594
26-1269	PTC-64 64K Printer Controller (Buffer)	212
26-1271	DMP-110 50cps Triple Mode Printer	339
26-1272	LMP-2150 High Speed Dot Matrix Printer	3299
26-1440	Single Bin Sheet Feeder for DWP-2100	845
26-1441	Bi-Directional Tractor for DWP-2100	144
26-1443	Bi-Directional Tractor for DWP-210	127
26 1447	Bi-Directional Tractor for Daisywheel II	208
26-1448	Single Bin Sheet Feeder for Darsywheel II	672
26-1455	Acoustic Cover	339
26-1459	Bi-Directional Tractor for DWP-410	204
26-1401	Model 1/3/4/4P Printer Cable	29
26-1408	RS-232C Cable	16
26-1409	Model 100 Printer Cable	13
26-4401	Model 2/12/16/2000 Printer Cable	29
26-1490	10 RS-232C Cable	25
26-1491	25 RS-232C Cable	33
26-1492	50 RS-232C Cable	46
26-1493	100 RS-232C Cable	76
26-1495	RS-232C Cable Extender	25
26-1496	RS-232C Null Modern Adapter	25
26-1498	SW-302 Parallel Printer Switch	102
26-1499	SW-303 RS-232C Selector Switch	128
26-3505	PC 1 Printer	108
26-3591	PC 3 Printer	102
26-3605	PC 2 Printer	187
26-3652	PC 4 Printer	68
	С.ІТОН	
8510AP	Prownter 120cps Enction/Tractor Parallel	349
8510BPI	Same as above but IBM PC Compatible	410
8510SP	Hot Dot. 180cps. Real Fast	495
8510SCP	Color High Speed printer	549

8600BP N	lear Letter Quality, 180cps, 2-color	750
1550P Pro	owriter 2: 120cps, for Wide Paper Parallel	549
1550SP H	for Dor. 180cps. Real Fast & Wide	675
F10-40 St	tarwriter, 40cps Darsywheel	999
F10-55 Pr	nntmaster 55cps Daisywheel FAST	1299
F10 B-Dr	rectional Tractor, with Plastic Cover.	210
F10 Electr	nc Single Bin Sheet Feeder Inst. Required	775
F10 Mech	nanical Single Bin Sheet Feeder	499
GX 100 Gc	onta Banana 50cps	199
	ANADEX	
DP 9620B	240cps Printer	1099
DP-9625B	240cps Triple Mode Printer	1199
DP-9725B	240cps Color Printer	1299
DP-6500	500cps Super Trick Includes Tractor	2299

MONTEZUMA'S REVENGE

This month we have cut the price of the LNW 80 Model II compute to the bore. This machine comes with 160k RAM, an RS-232 parallel printer port, cassiette port, expansion port, game I/O port (Apple compatible), 5/8 disk controller (single and/or double sidel) and the CP/M 2 operating system 104 user programmable keys. RGB and NTSC color plus him-resolution (480 x 192) monochrome outputs in 80 x 24.80 x 16 and 64 x 16 screen formats Runs most CP/M. DOSPUS LDOS. MULTIDOS. NEWDOS 80, and TRSDOS Model 1) programs plus Model 3 LDOS programs. Full one year factory parts and labor warranty.

letail Price \$1,395 YOUR COST ONLY ...

SOFTWARE

Note: Not all multiple-computer software packages contain disks for both models. Optional disks are available at slight extra charge. Be sure to ask for details.

	M 2.2 by Montezuma Micro For The Model 4	
by actual	test. Get the good one	199
26-0310	TRSDOS 2 3 For The Model 1	12
26-0312	TRSDOS 1 3 For The Model 3	12
26-0313	TRSDOS 6 x For The Model 4	12
26-0316	TRSDOS 6 x Disk Doc Ref Card	26
26-0413	NEW! Disk Drive Analyzer. Why pay more?	26
26-1507	Model 1/3 Stockpak	42
26-1510	Model 1/3 Trendex	51
26-1511	NEW! Model 3 Home Accountant	85
26-1512	Model 4 Target PlannerCalc	85
26-1513	NEW! Model 4 Spectaculator	42
26-1514	NEW! Model 3 Portfolio Manager	169
26-1515	pfs file for Model 3	106
26-1516	pfs report for Model 3	85
26-1517	pfs report for Model 4	85
26-1518	pfs file for Model 4	107
26-1520	Model 4 VisiCalc	212
26 1521	Model 3 VisiCalc Business Forecast	85
26-1527	NEW! Model 3/4 Formation	169
26-1530	Model 4 Multiplan	169
26-1539	NEW! Model 3/4 W-2 Writer	42
26-1540	Model 3/4 General Ledger	169
26-1541	Model 3/4 Accounts Receivable	169
26-1542	Model 3/4 Accounts Payable	169
26-1543	Model 3/4 Payroll	169
26-1544	NEW! Model 3/4 Invoice Writer	42
26-1553	Model 1/3 Inventory Control I	85
26-1554	Model 1/3 Accounts Payable	128
26-1556	Model 1/3 Disk Payroll	75
26-1557	Concrete Take-Off	49
26-1558	Model 1/3 Business Making List	85
26-1559	Model 1/3 Manufacturing Inventory Control	169
26-1560	Fixed Assets	68
26-1562	Model 1/3 Profile	36
26-1563		85
26, 1564	Model 1/2 Majoram	1.4

26-2718 26-2721 26-2722 26-3030 26-3038 26-3038 26-3821

2716 PILOT III

2716 PILOT III

2717 Cloor Computer LOGO Das
2717 Cloor Computer LOGO ROM Pacx
3030 DS-9 For The Cloor Computer
3030 MS-9 Computer LOGO ROM Pacx
3030 MS-9 Computer LOGO ROM Pacx
3030 MS-9 Computer Computer
3030 MS-9 Computer Computer
3031 MS-9 Computer Computer
3031 MS-9 Computer Computer
3031 MS-9 Computer
3031 MS-9 Computer Computer
3032 MS-9 Computer
3032 MS-9 Computer
3033 MS-9 Computer
3034 MS-9 Computer
3034 MS-9 Computer
3035 Payrori
303 Payrori
303 Payrori
303 Payrori
303 Payrori
304 Payrori
304 Payrori
305 Payrori
307 MS-9 Computer
307 MS-9 Computer
308 Payrori
308 Payrori
309 Payrori
309 Payrori
300 Payrori
300 Payrori
300 Payrori
300 Payrori
300 Payrori
301 Payrori
301 Payrori
302 Payrori
303 Payrori
303 Payrori
304 Payrori
304 Payrori
305 Payrori
306 Payrori
307 Payrori
307 Payrori
308 Payrori
308 Payrori
308 Payrori
308 Payrori
308 Payrori
308 Payrori
309 Payrori
3 26.4506.20 (2.64.00) (2.64

Assembly Language Development System EDAS 1
ReformaTTer
BisSYNC 3780
Term Administration

26.5210 26.5212 26.5213 26.5213 26.5214 26.5215 26.5216 26.5252 26.5255 26.5255 26.5255 26.5255 26.5255 26.5255 26.5255 26.5255 26.5255 26.5255 26.5255 26.5302 26.5302 26.5303 26.530

18-4716 BSYNC 3780

18-4718 Term Administration

78-4717 Wideoless For The Model 2/12/15

78-4718 Term Model 2/12/15

78-4718 MS MSCOM BASIC Compare

78-4718 Term MSCOM BASIC Compare

78-4719 William MSCOM BASIC Compare

78-5719 William MSCOM BASIC Compare

78-5711 William MSCOM BASIC Compare

78-5711 William MSCOM BASIC Compare

78-5711 William William BASIC Compare

78-5711 William BASIC Compare

78-5712 William BASIC Compare

78-5712 William BASIC Compare

78-5712 William B

26-6100 26-8101 26-6105 26-6105 26-6201 26-6203 26-6207 26-6207 26-6309 26-6309 26-6401 26-6415 26-6415 26-6452 26-6455 26-6457 26-6457

CP/M OPERATING SYSTEMS

CP/M 2.2 for the Model 4. The VERY BEST ONE P & T CP/M 2.2m Floppy Disk version. Model 2/12/16 P & T CP/M 2.2m R/S Hard Disk version. M2/12/16 199 180 225

BOOKS and MANIJALS

		BOOKS and MANUALS	•
26	5-2102	Model 1 Level II Manual	
	5-2110	Model 4 Technical Manual	
26	5-2111	Model 3 DOS Manual	
	5-2112	Model 3 BASIC Instruction Manual	
26	5-2114	Sourcebook, New Edition	
	5-2115	Newsletter Book 1980	
	5-2117	Model 4 DOS Manual	
	5-2240	Newsletter Book 1981	
	5-2241	Newsletter Book 1982	
	5-3191	Color Computer Manual	
	5-3192	Extended Color Computer Manual	
	5-3193	Color Computer 1 Technical Manual	
	5-3810	Model 100 Technical Manual	
	6-4920	Model 2 Operators Manual	
	5-4921	Model 2 Technical Reference Manual	
	5-4922	Model 12 Operating Manual	
	5-5403	Model 2000 Programmer's manual	
	6-5404		
	5-6040		
	6-6041	Model 168 Operating Manual	
6	2-2084	TRS-80 Pocket BASIC Handbook	
		Disk & Other Mysteries	
		oft BASIC Decoded	
		Faster & Better	
		Faster & Better Demonstration Disk	
		Faster & Better Library Disk	
		Disk I/O Faster & Better	
		Disk I/O Demonstration Disk	
		stom TRS-80	
		OS 2 3 Decoded	
		e Language Disk I/O	
		off On The TAS-80	
	1H5-8	0 Beginners Guide	
		UPGRADES	
	16K RA	M. 200 nsec. 1 Full Year Guarantee	
		AM 200 nsec. 1 Full Year Guarantee	
		4 128K RAM Upgrade Kit with Genuine PAL	
		Model 4 Hi-Resolution Graphics Board	2
24	6.1127	Model 4 Drive 0 Kit	5

26-1126 Model 4 Pri-Hesbustion chargings stolar 26-1127 Model 4 Drive 0 Kit Same as above except our brand Save \$\$\$\$ 25-1143 Model 1 Double Density Board Famous AEROCOMP DOC Double Density Controller 26-1145 Model 19/322 Model 3/4 RS22 25-1162 Model 3 Drive 0 Kit 26-1162 Model 3 Drive 0 Kit 26-1162 Model 3 Drive 0 Kit 26-1162 Model 3 Drive 0 Kit

BUY FROM US RIGHT NOW!

BUY FROM US RIGHT NOW!

Please and if the free port foot:

Our large enventory can not be itseld completely. Please call if you onto see what you want! Onlances are we have it Because of the time lag in magazine advertising, prices are subject to change wethout notice and are man often only. We are not responsible for hypogriphical entors. Your company and/or personal checks are vectore and with not delay your order. We use freeCheck. Please wethout delay. The check mast be drawn on a USA or Canadian hank and payable in US Dollars. It must be a bark pointed check, and contain your street address and telephone number. The signature must EARCTLY match the name printed on the check. Thats all there is to it in addition, we accept American Express. Mastercard. Visa. Cashine is Closck, Wer Transfer and we also dispoint Some spicial items require disposits. ALL COO's require cash or cashines check on delivery. Company and/or personal checks can NOT be accepted in payment of COO singments. Credit cards are not charged until we strip your order. Shaping charges are not included. Please and 5s harding to all orders solding less than \$50.0 Act \$20.1 handing charge to be droved over the control of state shapments or any software if you order \$50.0 hand \$1.0 handing charge to be droved over the state of the business time are NO HEFUNDS. On SOFTWARE IREPLACEMENTS WILL BE PROVIDED FOR DEFECTIVE SOFTWARE IREM, Sprovided we are notified writin the display on have a particular problem please call is to help are instructions.

WARRANTY

All items carry the original manufactur happy to mail you a copy upon request



Makes checks as welcome as cash.
Company and personal checks welcome.

CALL TOLL FREE FROM ANYWHERE IN THE USA

800-527-0347 800-442-1310







NEW PRODUCTS

termine the reading level of potential class texts.

To use the program, you type in a passage from a proposed book. Readability Analysis counts syllables, words, sentence length, and word difficulty, then displays this information along with a reading level for the

You can choose from the Spache Primary Reading Formula, the Dale-Chall Readability Formula, and the Fry Readability Scale. The program lets you edit text and insert proper nouns and technical terms that students might know through class study.

Readability Analysis is available on disk for 48K Models III and 4 for \$29.95. For more information contact Gamco Industries Inc., Box 1911, Big Spring, TX



The Diablo 36 daisy-wheel printer from Xerox.

79721, 800-351-1404 (in Texas, call 915-267-6327 collect).

Reader Service - 568

The New Diablos

Xerox Corp.'s line of Diablo printers cover the

spectrum of printer needs from daisy-wheel to dotmatrix to color ink jet printers.

The Diablo 36 (\$1,595) is a bidirectional daisy-wheel printer that prints at 35 cps. A mechanical or electronic sheet feeder is optional.

The Diablo P101 (\$499) uses a dot-matrix font that produces type similar to that of daisy-wheel printers and runs at 80 cps. Its bidirectional, logic-seeking features let you mix text and graphics on the same line or page.

With the C150 Ink Jet Printer (\$1,250), you don't need a color monitor to generate more than 150 colors for text and graphics. It uses a water-based ink that dries in under one second and prints text and graphics at 20 cps.

A medium-duty, bidirectional dot-matrix printer, the P12COI (\$699) produces draft-quality copy at 150 cps and correspondencequality documents at 60 cps. It also features line, mosaic, and bit-mapped graphics.

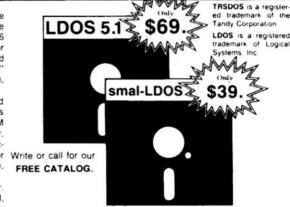
CAL SYSTEMS CATA

- 1. TBA is a text pre-processor that translates structured BASIC "source" into interpreter executable programs. Supports long variable names and named references/procedures, along with conditional translation 579
- 2." BSORT/MOD324 is an advanced machine language sort for M4 BASIC. Multiple key/tag arrays, 1 or 2 dimension, string or numeric arrays. MOD324 does most of the restructuring to allow M3 BASIC programs to be run under M4 BASIC
- 3. DiskDISK allows the partitioning of large volume drives into smaller logical volumes which "look" just like additional floppy drives. This should be considered a must for hard disk or other 'large'' drive users.
- 4. 'FED II is an all-purpose File/Disk editor for LDOS or TRSDOS 6. Bytes may be modified in either ASCII or HEX. Location may be done via search string, load address or record number. Shows disassembly of /CMD files.\$49.
- 5. 'File Manager will handle all those COPY, MOVE, PURGE or BACKUP jobs with ease. Faster and more versatile than BACKUP or PURGE, FM can also produce a "script" for later execution through JCL

Versions available for LDOS 5.1 and TRSDOS 6 (Specify when ordering).

" Available for TRSDOS 6 only

- 6. The LSI HELP System is a complete series of packages to provide on-line help information to LDOS/TRSDOS 6 users. Packages are available for DOS/BASIC help, Technical help, and the development of additional "HELP" information files. Prices start at \$29.
- 7." LS-HOST/TERM is a complete Mod 4 communications system. Includes ADDS25 terminal emulator, XMODEM file transfer utility for error-free transfer, HOST program with password protection and much, much more. Ideal for Write or call for our use with XENIX
- 8. LED is the LSI full-screen text EDitor Uses all LDOS special features (KSM, filters/drivers, ...). Excellent for editing KSM and JCL source files. T6 version includes "block write to disk" and "insert file at cursor' \$49.
- 9." LS-QFB/Comp consists of two utilities. QFB performs a 'fast' mirrorimage backup of a disk, formatting the destination disk in the process. Comp will compare any two disks or files, with differences to display or printer. \$49.
- 10." The LS-Utility Disk is a collection of the most popular LSI filters and utilities re-written for use under TRSDOS 6 on the Mod 4. Includes KSMPLUS, MAX-LATE, CALC, READ4O and much, much more \$49



Now pay only \$69 for the power of the LDOS operating system, or just \$39 for the smal-LDOS subset. Specify Model 1 or 3 when ordering.

TOLL FREE ORDERLINE (800) 248-3535

Shipping and Handling NOT INCLUDED

OGICAL NC.

SYSTEMS 8970 North 55th Street P.O. Box 23956 Milwaukee, WI 53223

Prices and specifications subject to change without notice

More 80

The Rest of 80



from the editors of Wayne Green Books

80 Micro readers always want more. There is something for all TRS-80 users in this collection of 31 neverbefore-published utilities and tutorials. Both Model I and Model III subjects are covered. Topics include graphics.

passwords, Scripsit and EDTASM modifications. and a Pascal tutorial. Complete program listings are given, along with numerous examples, figures, and tables.

\$9.97 BK7392 ISBN 0-88006-062-X softcover with spiral binding 7 by 9

1983 232 pp.

TO ORDER

Call toll-free 1-800-258-5473 for credit card orders. Or mail your order with check or money order or complete credit card information to: Wayne Green Books, Retail Sales, Peterborough, NH 03458. Please include \$1.50 for the first book, \$1.00 for each additional book for shipping and handling. Orders payable in US dollars only. Allow 4-6 weeks for delivery. Dealer inquiries invited. Wayne Green Books are also available in bookstores.

1-800-258-5473

PRINTER SALE

ML 80 Features

- 80 cps unidirectional printing
- 80 columns standard. 137 condensed
- TRS-80 character set
- · Craphics 64 block shapes
- · Long-life. 7- pin print head. warranted for one full year
- · Friction & pin paper feeds
- · Parallel Centronics interface





SUNLOCK SYSTEMS 4217 Carolina Ave. Richmond, Va. 23222

ADDITIONAL PRINTER SPECIALS

Epson 10kidata Brother 15 \$479 | CItoh 8510 \$359 RX80 \$299 ML82 \$349 Brother 25 739 CItoh F10 1099 80FT 369 ML83 569 Gemini 10X 279 Sv.Reed 500 429 975 Man/Tal 80 319 Diablo 620 949 RX100 529 ML84 FX80 479 ML92 429 Qume 1140 1349 NEC 2000 849 FX100 649 ML93 699 SCM TP-2+ 449 NEC 3510 1499

TO ORDER CALL TOLL FREE 800-368-9191

In Virginia call 804-321-9191

We accept MasterCard, Visa and CODs

Now have STATE-of-the-ART COMMUNICATIONS with

D-CON

an internal 300 Baud Digitally Synthesized MODEM for TRS-80 Models III & 4.

This RS232C/Modern board contains the equivalent of 2 RS232C's, a 300 Baud Modern and a Telephone Dialer, and will mount directly into the same space as the Radio Shack RS232C board.

D-CON FEATURES

- Includes M-Term Communications Software
- Includes Dialer, an Electronic Rolodex Program.
- Includes detachable cable for modular phone jacks.
- Auto-answer
- Auto-Dial Touch tone (DTMF) & Rotary (Pulse)
- Fully FCC type accepted and Certified

D-CON MODEM — \$179.95

AUXILIARY RS232C FEATURES

- Drivers for Auxiliary R\$232C
- Plug replacement for RS232C Board
- Runs at up to 38,000 baud.
- Async, Bisync, or Synchronous mode.

Auxiliary RS232C - \$49.95

Full I year Warranty • Computer tested and burned in • Full documentation and Technical Notes • Will communicate with NEWS-NET, Compuserve, Dow-Jones, The Source and many other on-line information services.

> FREE NEWS-NET Subscription Value \$50.00 Value \$79.00 FREE M-TERM™ Software Value \$49.00 FREE Dialer™ — Software

General Interface Corporation

777 Henderson Blvd. • Folcroft, PA • 19032 (215) 461-5380 or Outside PA (800-345-8102) -395



NEW PRODUCTS

Contact Xerox Corp. at Xerox Square 006, Rochester, NY 14644, 716-423-5078 for more information.

Reader Service - 555

Do-It-Yourself Gaming

You're an adventure gamer and you're always ready for the next challenge. The ultimate challenge, however, is not to play someone else's adventure game, but to make up your own.

Creating Adventure Games on Your Computer by Tim Hartnell (\$9.95) tells you everything you need to write your own Basic adventure game. The book describes programming for four games ranging from simple to complex.

He also discusses how to construct worlds and maps, creating computerized laby-



The Intec 300 modem comes ready to run. The Intec 300 modem comes ready to run.

rinths, magic spells, and daring heroes, tracking player movements, and designing battles with monsters

For more information contact Ballantine Books, 201 E. 50th St., New York, NY 10022, 212-572-2392.

Reader Service - 565

More Modem For the Money

The Intec 300 300-baud auto-dial/auto-answer modem (\$189) is a ready-to-run package for your Model III or 4.

It includes software, interface cabling, and documentation, features a 255number auto-dialing directory, auto log-on support, modem/telephone hang up, and data capture direct to disk or memory buffer.

It also allows on-line display of the capture buffer, lets you add or delete line feeds, and has an unattended answer mode.

For more information, contact Intec Corp., P.O. Box 5164, W. Bloomfield, MI 48033, 313-851-5491.

Reader Service - 560

Get It Straight From Day One

Designed for the first-time computer user or business executive with data management needs, the Day One relational data base management system for the Model 2000 (\$695) lets you sort, manipulate,

T80-FS1 Flight Simulator



See your dealer!

Available for Model I or Model III. \$25.00 on cassette or \$33.50 on disk (with enhancements) All versions require 16K.

If you order direct, please specify whether you have Model I or Model II (the media *are* different) and whether you want disk or cassette. Include \$1.50 and indicate UPS or first class mail. Illinois residents add 5% sales tax. Visa and Mastercard accepted.

If you don't yet own a disk, don't fret. You can upgrade anytime. Cassette users may send back their cassette (but *not* the manual) along with \$10 (first class shipping included) and receive the disk version.

Sublogic

Communications Corp. 713 Edgebrook Drive Champaign, IL 61820 (217) 359-8482 71 Telex: 206995

The Super User Friendly Disk Utility back-track For TRS-80* Models I, III and 4111 ■ Duplicate Most Protected Disks ■ Edit (Zap) Sectors ■ Powerful Disk Formater menu driven with help command for the novice short cuts for the experienced user self booting, does not require DOS simultaneous Hex and ASCII display reads SD, DD or Mixed Density with auto density detect reads single or double sided, 5 1/4" or 8" disks YOU CAN NOW Read, edit, write and step through sectors and tracks(including information between sectors) Duplicate most CP/M** disks for other P.C.'s Duplicate standard format, special format & data disks Identify protection secrets and create your own schemes Read track address; see actual track and sector numbers Repair CRC errors Exchange data address marks Format 128, 256, 512 or 1024 byte sectors Interface with Monitor/Disassembler Analyze unknown DOS systems Write special tracks; make protected disks Print video display through R5232 or parallel port AND MORE \$33,50 INTRODUCTORY OFFER for unprotected disk and 31-page manual (615)482-2007 Tennessee residents include 4.5% sales tax RIDGE-TEC, INC. For personal checks allow 2 weeks 740 Robertsville Road Specify TRS-80* model I, III, or 4 III Oak Ridge, TN 37830 *TRS-80 trademark Tandy Corp. **CP/M trademark Digital Research Corp.

REPAIR CRASHED COBOL DATA FILES

Rebuild the primary key index of your crashed RS Cobol data files with FILE RECOVERY UTILITY by BTB, INC. Includes information to assist you in repairing the alternate keys. RECOVERY runs on Models 2, 12, & 16 under TRSDOS 2.0a, 2.0b, 4.1, and 4.2. RECOVERY is \$100.

RSCOBOL UTILITIES

Subroutines CALLable from inside RS COBOL programs which you have written, under TRSDOS 2.0a, 2.0b, and II to:

- · Make fast copies of ISAM files
- · Rename or delete files
- Dump screen contents onto printer
- · Set FORMS command without prompts
- · Select serial or parallel printer
- Scroll protect a region of the CRT
- · Use the hold key to pause scrolling
- 40 + pages manual, menu driven demos
- And much more! UTILITIES is \$149.

Check or 5704 Spring Valley #1056
Money Order Home Phone 214/934-8935

UNINTERRUPTIBLE POWER SYSTEMS BY SUN RESEARCH

For complete protection from **Blackout, Brownout, Surge** and **Spike** specify a **MAYDAY** Uninterruptible Power System by **SUN RESEARCH**.

Eliminate costly downtime and lost data caused by those momentary power losses. Protect your software and hardware from damage caused by sudden drops in line voltage. Isolate your computer system completely from the AC wall circuit with a MAYDAY continuous (On-Line) Uninterruptible Power System. Give all your components clean 60Hz sine wave power for efficient operation at a price you can afford.

MAYDAY™ UNINTERRUPTIBLE POWER SYSTEMS BY SUN RESEARCH

Available in 150, 300, 600, 1000 and 1500 VA Capacities.

Call 1-603-859-7110



MAYDAY™ Division >285 SUN RESEARCH, INC. Old Bay Road Box 210 New Durham, N.H. 03855



NEW PRODUCTS

and retrieve data from multiple files.

A built-in applications generator lets you design your own data base to meet your needs. Day One is menu driven and includes a report generator, help screens, and 13 utilities for rebuilding and restructuring files.

Two optional vertical software packages, Mailing List Management (\$149) and Inventory Management (\$395) are available. The Inventory Management program includes fields for part numbers, descriptions, quantities on hand, quantities on order, and reorder quantities.

Other Day One features include a multi-tiered security system that protects data, and a toll-free support line.



E-Z-Reader reads three bar code types.

For more information, contact Challenge Marketing, Goshen Professional Center, Suite 214, Falcon Bldg., 1,240 West Chester Pike, West Chester, PA 19390, 215-436-0465.

Reader Service - 566

Speed Reading

The E-Z-Reader high-accuracy bar code reader from Percon (2190 W. 11th St., Eugene, OR 97402, 503-344-1189) reads low-density bar codes from dot-matrix printers or the finely printed high-density bar

codes common on grocery products. E-Z-Reader reads Codabar, Code 3 of 9, and Interleaved 2 of 5 and connects to any Radio Shack computer.

E-Z-Reader (\$495) includes an operation and installation manual. The manual is also available separately for \$20.

Reader Service - 562

Getting the Full Picture

FullVu 100 saves 50 or more screen displays in your 24K or 32K RAM Model 100 during on-line connections with CompuServe, MCI Mail, and other information services.

This machine-language program lets you use the arrow keys to redisplay previous screens while maintain-

Graphics Solutions

High-Resolution Software and Hardware

Radio Shack Model 4/4P/III hi-res board owners: GBASIC 3.0. This enhanced version of Graphics Basic provides an equivalent for all of the Radio Shack commands as well as adding a number of important new ones. The hi-res screen can be printed on any of 20 popular printers or saved or loaded to disk without leaving Basic. The software works with TRSDOS, LDOS, NEWDOS80, and DOSPLUS and uses 1400 butes less memory. The disk comes with over 40 graphics related programs and a detailed manual which includes entry addresses for interfacing to assembly language. GBASIC 3.0 is required in order to run any of the following programs. \$49.95.

The following eight programs run on a Model 4/4P/III equipped with a Micro-Labs or Radio Shack graphics board:

DRAW - A sophisticated full screen graphics drawing and editing program. \$39.95.

BIZGRAPH - Create business graphs from hand-entered or Visicalc data. \$98.00.

LET'S WRITE MUSIC - An editor which lets you display and print music. \$49.95.

3D-PLOT - View three-dimensional data from any perspective or angle. \$39.95.

MATHPLOT - Plot equations of the form Y=F(X) with auto scaling. \$39.95.

SURFACE PLOT - Plot three-dimensional equations of the form Z=F(X,Y). \$39.95

BIORHYTHM & USA - Chart your biorhythm or learn the states and capitols. \$24.00

GRAFYX SOLUTION. Plug-in, clip-on board enhances any Model 4/III to provide $640 \times 240 / 512 \times 192$ dot graphics. Comes with over 40 programs/files including Graphics Basic 3.0 which adds over 20 new commands. \$199.95.

80-GRAFIX. Plug-in, clip-on board upgrades any Model III/I to provide 128 user-definable characters. Comes with over 20 programs/files. \$99.95.

JOY-MOUSE. Allows a Radio Shack Color Computer joystick and mouse to be connected to any Model 4/4P/III. Hardware provides X, Y position values from 0 to 255. A built-in speaker produces sound from the cassette port. \$99.95.



G.I.N.A. Software program for the Model 4/4P/III/I which uses the standard block graphics screen to display a window to a larger 65536 × 65536 dot tablet. The arrow keys are used to draw two or three-dimensional figures. The display can be scaled, shifted, or rotated in any dimension. The final picture is printed in hi-res on Radio Shack, Epson, NEC 8023, or Prowriter printers. \$98.00.

Please specify your exact system configuration when ordering or requesting information. Payment may be by check, COD, or Visa/MC. Domestic shipping is free on pre-paid or COD orders. (Texas residents add 5% sales tax.)

MICRO-LABS, INC. 214-235-0915 902 Pinecrest, Richardson, Texas 75080

*** MODEL 4 OWNERS ***

Tired of Waiting on Your Machine IT CAN RUN FASTER!

INTRODUCING THE SUPER4

A Speed-Up For The TRS-80 Model 4

NO TRACE CUTTING NO SOLDERING NO WIRES TO CONNECT

Works in Model 3 or Model 4 Modes
Increases Processor Speed 1.6 to 2.5 Times
Allows Double Density on 8 Inch Drives
Works with TRSDOS, DOSPLUS, LDOS, or CP/M
A Lot of Increased Computer Power for Only

\$79.95 WITH 6 Mhz Z80B

Call or Write Today

Alpha Technology, Inc. Digital Products Division 280 Roosevelt Ave. Satellite Beach, FL 32937-3029 (305) 773-1136

Dealer inquiries invited MasterCard, VISA, and COD's accepted Other hardware & software products available.

We also provide custom software & hardware systems at very competitive prices.

-99

MAILPRO MAIL LIST/LABELS

Multiple Disk/List Access
ZIP/ALPHA Sort

U.S. 5 + 9 Digit—Canada Zips

- Sort Any Field
- Batch Addition
- Repeat Key for Fast Input
- Global Search/Replace
- Two Remark Code Fields
- Fast B-Tree File Structure
- 22 Page Manual
- 1400+Records/Disk 40 TRK D.D.
- Req. 48k
 2 + Drives
- Any Printer for Labels
- 132 Col. Printer for lists

Specify MOD I

MOD I w/CMD "O"

MOD III

\$39.95 (prepaid U.S. Funds)

Sorry, No C.O.D.'s

Va. Residents add 4% Sales Tax

Cushman Publishers

7720 Brandeis Way Springfield, VA. 22153 (703) 243-4960

> Supplied on S.D. Disk Full Refund on unopened Disk

Returns Limited to Replacement of Damaged Goods

HA HA HA.

TANDY 2000

REASONABLY PRICED SCIENTIFIC SOFTWARE FOR THE TANDY 2000 AND OTHER MS-DOS MICROS

STATISTICS - Menu driven package, easy to use and versatile. Double precision calculations throughout. Routines provided for basic quantities, confidence intervals, correlation, covariance, one and two variable hypothesis and confidence, chi square goodness of fit. Great for laboratory or general use. \$59.95 postpaid.

UTILITIES - Control screen functions and RS-232 from Microsoft FORTRAN. Make assembler programming easy with library of macros handling I/O, video, communications, etc. Both sets included for \$29.95 postpaid.

We do custom scientific programming at reasonable rates for MS-DOS, VAX/VMS, DECsystem-10/20. Write for details or call us at 914-735-8875 (8-5 EST) or Compuserve EMAIL, 72756,477.

WIND RIVER SOFTWARE SERVICES 268 North Middletown Road Pearl River, New York 10965 NYS residents please add sales tax.

..

-418

OUR CHARTS EXPLAIN IN PLAIN ENGLISH WHAT THEIR MANUALS ARE TRYING TO SAY!

GL insert pgs Mod 3 Disk Manual, How to run it right! Inc. chart shows Cycle, P&L, Bal, Sheet, Terms \$16.00

WALL CHARTS showing all commands used & explanations for the following programs: (All are 19x25, 2-colors, easy to read — \$ 50 00 each) SuperSCRIPSIT €, MOD 3, Profile III+ €, VisiCalc €, General Ledger Mod 3, Basic Mod 3, Basic Mod 4, MOD 4 BY JACK — Newest book showing all Mod 4 DOS and BASIC operations with many clear examples. Replaces

• - Copyrights of Tandy or VisiCorp

wide range of topics for non-hackers . .

Send cash, check, money order to: CREST SOFTWARE ~ 223

...\$24.00/vr

2132 Crestview, Suite #12 • Durango, CO 81301 (303) 247-9518

Visa, MC accepted, include card # and expiration date (Add \$2.00 Shipping — We use UPS) Learning can be fun. But at MicroEd, we think that educational software should be more than just another arcade game. If you want to learn more, mail this coupon for your FREE MicroEd software catalog. Or call us at 1-800-MicroEd.

MicroEd software is compatible with your:

-TRS-80 Color Computer -TRS-80 Model III

Name ____

School .

Address ___

City _____ State ___ Zip __

Telephone (___

- 434

MicroEd


MicroEd Incorporated P.O. Box 444005 Eden Prairie, MN 55344



If it's worth remembering, it's worth 3M diskettes.

3M diskettes are designed and manufactured to give you years of reliable, error-free performance. So put your data where it will stay put: buy 3M diskettes. Available in all standard 8" and 514" diskette formats

(500452) SS/DD 51/4"	\$23.50/10
(500455) DS/DD 51/4"	29.50/10
(500457) DS/DD 51/4" 80 Track	
(500461) SS/SD 8"	25.50/10
(500462) SS/DD 8"	31.75/10
(500465) DS/DD 8"	



CENTECH COLORED DISKETTE SAMPLER

IN HARD PLASTIC CASE

Five Pack Choice of Colors

COMPUTER CARE KIT

Quick, easy-to-use Care Kit provides long-term protection for your computer investment. Includes diskette head cleaner, diskette drive cleaning solution, anti-static spray screen and terminal cleaner, plus special non-scratch cleaning cloths and swabs

REG. 29.95 \$

#500435



DISA-PERF PAPER

REGULAR \$45

Box of 2550, 91/2 × 11 Sheets, #20 Paper



EPSON RIBBON CARTRIDGES

75 MX 80 \$ \cdot 95 MX 100

Black Only

Available in Black (500050), Red (500060),

Blue (500070), Green (500080) and Brown (500090)




B. T. Enterprises Dept.1-1 10 Carlough Road Bohemia, N.Y. 11716-2996 (516) 567-8155 (voice) (516) 588-5836 (modem) 4993713/Bi-Tech (Telex) Orders Only 800-645-1165 70007,1767 (MicroNET)

rices subject to change N Y S. Residents add tax Add \$4.00 shipping & handling American Express. Carte Blanch Diners Club MasterCard & Visa B T Enterprises is a division Bi-Tech Enterprises Inc.

J 300

NEW PRODUCTS



The Power Director line conditioners are a power control center for your computer system.

One Tandy Center, Fort Worth, TX 76102, 817-390-3300

Reader Service - 559

nects RS-232 ports and the Q15 connects Centronics parallel ports. Both units are \$189.

Reader Service - 567

When Power Is Not Enough

Getting power to your computer is only half the battle: Clean signals and organized peripheral power lines and connections make the difference between smooth computing and computerized chaos.

To get your system going, the Power Director line conditioning and power control centers from Computer Accessories Corp. (7696 Formula Place, San Diego, CA 92121, 619-695-3773) monitor and control power, allow for outlet expansion, and protect your system from spikes and overloads in one neat pack-

The Model P22 (\$99) has four outlets and fits in easily with your disk drives or modem. The Model P2 (\$129) fits under a CRT or monitor and has five outlets. The Model P12 (\$199) contains six outlets plus a digital clock and disk storage area.

The Data Directors switch one port to three peripherals or one peripheral to three ports. The O13 con-

Double-Duty Disk System

You've got a Model 100 with limited storage space and a desktop computer with disk drives. Instead of buying a separate disk system for your Model 100, you can use the drives in your desktop computer.

Portable Computer Support Group's (PCSG) menudriven Disk + program (\$69.95) lets you turn your desktop computer into an instant disk system. Disk + works with a Model 100 and a Model II, III, 4, or 2000 and lets you transfer files by pressing a function key.

Files transfer directly at 19,200 baud or through a modem at 300 baud. Disk + features a file transfer utility that converts text files from your desktop computer to the Model 100 or from the Model 100 to your desktop machine.

Disk + is available on disk or cassette and includes a manual. The disk version uses 4.5K of memory and requires an additional 4.5K of RAM for operation. A connecting cable is \$40, or

MODULAR I/O PORT KITS

PARALLEL 8 BIT INPUT & OUTPUT . MODEL I

MODULAR DESIGN FOR ADDITION OF MULTIPLE PORTS LATCHED OUTPUT - STATUS MONITORED BY LED'S SWITCH SELECTABLE 110 ADDRESS SOFTWARE DIAGNOSTICS

I/O PORT KIT INCLUDES

4.5" × 6" Printed circuit board; All components. Cable (connects to bus expansion port): Diagnostic software listing (Basic); and Manual (Requires 5V 100ma supply)

J107K Complete I/O Port Kit	\$35
J107A Assembled and Tested Board	\$55
J107B Bare Board with Manual	\$20
J107M Manual only	\$ 8
J105K Buffer Board Kit	\$25

(1 J105K FREE FOR EVERY 4 J107K'S ORDERED)

D & A Research

400 Wilson Avenue Satellite Beach, Florida 32937

305-777-1728

-239



Dot Matrix Printer Interfaces with TRS-80

Featuring a TRS-80 compatible parallel interface. Addmaster Corporation has produced a new dot matrix printer, Model 170. The Interface includes a Centronics-type handshake and DB-25 interface connector, Baudot, and day-and time clock. The Model 170 provides 18 or 21 characters per line, 6 lines per inch print density, on standard 21/2" adding machine tape. Designed to use with personal computers, Model 170 will produce hard and carbonless copies of programs, data or results Write Addmaster Corporation, 416 Junipero Serra Dr., San Gabriel, CA 91776 or call 213/285-1121.

ROBOTICS

INTERFACE YOUR HOME COMPUTER WITH THE RADIO SHACK ARMATRON ROBOT.

\$12.95 SPECIAL OFFER INCLUDES:

- * Complete Schematics For Interface Card And Armatron Motor Wiring Revamp
- * Detailed Photos Of Interface Card And **Placement Of Armatron Motors**
- *Basic Program Program Allows Com-puter To Repeat The Previous Operator Movement Or Operate Manually From The Keyboard. Optional Voice-Syn. Routine Lets Computer Speak To The Operator The Direction Of Travel.



ARMATRON—TM TANDY CORP

MODEL 100 & NEC 8201 AUTOPEN PROCESSOR \$29.50 plus \$2.00 M&H 1 powerful word processor in only 2 5K. 5 or text. Featuring: Menu control with defaults. Standard pix, e-lite, and micro-formats. Automatic paging and numbering. Outomatic paging and numbering to the continuous forms or single sheets. Litude cones with personalized input.

- Use of continuous forms or single sheets Multiple copes with personalized input Basic word processing without special commands. Expanded power using easy to remember commands to Reset to pand bottom margins Reset side margins and line length

- Indent text.
 Delayed or hanging indents

- Center headings
 Print page headings
 Input text from keyboard
 Turn right justification on and off

- Turn right justification on and off
 Set line spacing
 Skip multiple lines
 Rodefune page numbering
 Rodefune page numbering
 That a new page
 Print double width headings
 Insert non-printing comments
 Insert non-printing comments
 Stamp pages with file, date, and time
 Send priter control codes
 Chain files together
 Director display for file selection
 Buffered typewriter operation without files
 Output to tape, phone, files, or RS0252 part
 Limited support of underlining and features requiring
 imbedded control characters
 Customate to utilize printer features
 Print long documents from RAM and/or tape
 Counts characters in a document.

CHATTANOOGA SYSTEMS ASSOCIATES

POST OFFICE BUX 22261 CHATTANOOGA IN 37422 PHONE (615) 892 2339

---- ISAM -----

Insert, Update, Delete Records on an indexed file thru BASIC. Includes create, backup, and restore

-----F S I-----

Accepts input as a full screen. Use screen utility to design screen produces BASIC statements to call

FSI......\$30 **BOTH AVAILABLE FOR \$50**

Specify Model I, or Model III. Send check or money order to:

HERITAGE SOFTWARE

34 Spring St. Stoneham, Mass. 02180 Tel 617-438-4999

Which microcomputer word

FOR TRS-80 MODELS 1, 3 & 4

IBM PC, XT, AND COMPAQ

WHICH ONE?

processor lets you create and edit without retyping, but won't slow down your creative process? Knows when to capitalize the first letter while replacing one phrase with another? Can outdent as well as indent? Will do typesetting at your command. even with proportional characters, right justification and tabbed columns? Lets you use the same (extra-capacity) data disks on IBM PC and TRS-80? And eases your learning with common-sense keystrokes, Help menus, good examples and a professionally authored manual?

Hint: it can integrate to communicate from home to office. and will interface with a database for form letters, data tables, and more!

It's the professional's word processor for your IBM PC, Compaq, or TRS-80 Model 1, 3

FORTHWRITE

With an unusually powerful set of tools and an unusually easy way of helping you to use them.

All necessary software (FORTHWRITE and the MMSFORTH System), under Personal License for \$425 (IBM PC). Or with FORTHCOM telecommunications module and the DATAHANDLER-PLUS files management system, for \$550 complete. Corporate Site (multiple users) License is available.

May we tell you more?

MILLER MICROCOMPUTER SERVICES 61 Lake Shore Road, Natick, MA 01760 (617) 653-6136

-137

Subscription Problem?

80 Micro does not keep subscription records on the premises, therefore calling us only adds time and doesn't solve the problem.

Please send a description of the problem and your most recent address label to:

> **80**micro ® Subscription Dept. PO Box 981 Farmingdale, NY 11737

Thank you and enjoy your subscription

BASIC FOR MODELS I AND III JUST GOT RETTER

INTRODUCING BASRUM. THE ONLY LINKING LOADER & LIBRARY MANAGER FOR BASIC.

BASRUM is designed to manage the subroutines you write and use in your Basic programs. Like an efficient filing system, BASRUM saves you time, energy, and space. Best of all, it makes your program writing FASTER and EASIER.

HOW DOES IT WORK?

BASRUM lets you store your subroutines in "library" files, separate from the programs that use them. ANY Basic program can then use any routine in any file. You can even load up to 256 routines to a special, protected memory area and use them AFTER you load other Basic programs! Naturally, you can replace or delete any routine from memory at any time.

SUPER BENEFITS!

NOW you can write a subroutine ONCE, store it on disk ONCE ... but use it in ANY program at ANY time, AUTOMATICALLY! Load them once, use them all day. You can CHAIN from program to program, keeping the existing subroutines, variables, and file buffers. Your Basic programs, being shorter, will LOAD FASTER. NEED MORE MEMORY? You can break long programs into shorter modules and "overlay" the modules. BASRUM gives you complete control of WHAT is loaded, WHEN it is loaded, and WHERE it is loaded.

THE NITTY GRITTY.

BASRUM was designed specifically for the models I and III for use with any DOS that is compatible with TRSDOS[©]. It's overlay structure requires only the top 1600 bytes of memory. There is NO LIMIT on the number of working copies.

SIMPLE ENOUGH FOR THE BEGINNER, VERSATILE ENOUGH FOR THE PRO: IF YOU WRITE PROGRAMS IN BASIC YOU NEED BASRUM.

TO ORDER:

Money order, check, VISA, MASTERCARD: \$149.50 Specify memory size: 16K 32K 48K

Select disk format:

Model I: 35 track, single density Model III: 40 track, double density

Guaranteed to perform as described or your money back. Orders are shipped via air, most within 24 hours. A complete manual is

included. Information only? Send self-addressed, stamped envelope.



by Wiley, Inc.

841 Bishop St., Ste. B-2 Honolulu, HI 96813 (808) 531-4314

TRSDOS is a registered trademark of the Tandy Corp. BASRUM is a trademark of Wiley, Inc.

you can use an RS-232 cable with a null modem.

For more information, contact PCSG at 11035 Harry Hines Blvd. #207, Dallas, TX 75229, 214-351-0564.

Reader Service - 558

The Computer Answer Man

You just spent \$500 on a new applications program and you can't get it to run. The documentation is unclear, and phone calls for support go unanswered or result in answers that are more confusing. Sound familiar?

When you can't get answers anywhere, Soltys Associates cuts through the confusion by providing the Mayday hotline service for MS-DOS, CP/M, and applications software programs.

Mayday gets stalled software programs going again when you can't, and it's open 18 hours a day, six days a week.

The \$199.95 subscription price includes a "plain English" technical support primer, a trouble-shooting guide, and 120 minutes of access time for solving software problems.

Most solutions take 3-5 minutes. Mayday researches questions that their experts cannot answer on the spot and transmits the information back to the subscriber at no additional charge.

For more information, contact Soltys Associates, 1741 N. Ivar Ave., Suite 106, Los Angeles, CA 90028, 213-465-5605.

Reader Service - 570

Mainly Mathematics

For many children, learning math can be a chore. Arith-Magic (\$35) makes learning math fun by letting



When you're stumped, call Mayday to rescue your stalled proerams.

children from grades 4 and up explore mathematical questions in three math games.

Children develop and learn the concepts of areas and perimeters as they play the games. One program, Squarea, shows patterns in perfect squares; Rectangle lays the groundwork for factoring; Perarea covers area and perimeter and demonstrates how to compare sets of numbers.

The programs raise important questions about measurement, and require familiarity with addition and multiplication.

Arith-Magic runs on the Models III and 4 with 32K of memory. Contact Quality Educational Designs, P.O. Box 12486, Portland, OR 97212, 503-287-8137 for more information.

Reader Service - 557

Alternate Basic

For the Basic programmer who wants to learn structured programming, the Alternate Basic translator from The Alternate Source (704 N. Pennsylvania, Lansing, MI 48906, 517-482-8270) adds programming constructs, label variables, and other enhancements to Microsoft Basic.







V 207

ANALOG VOLTAGE INPUT FOR YOUR

TRS-80* Model 100

Useful for measurement and control in laboratory, factory, or classroom.

12 bit integrating A/D converter plus 8 digital input bits, 8 latched digital output bits, and 4 addressable output strobes.

Price: \$580.00 including software

HUMPHREY INSTRUMENTS, INC. 35 Cold Soil Road Lawrenceville, New Jersey 08648 (609) 896-1612

... 321

For additional information see New Product section p. 220. 321



In Illinois Call (312) 882-8315

DEALERS! SCHOOLS! USER GROUPS!
Call for our volume discount prices!

DIGITAL IMAGES

1185 Tower, Schaumburg IL 60195





Lost in a sea of software?

Get your bearings with DISK INDEX from Mumford Micro! DISK INDEX will assemble an alphabetized index of every program in your collection. Simply put each disk in the computer one after another, and DISK INDEX will quickly read the program names and free space left. It will recognize any DOS and disk density, and catalog disks for the Model 1, 3, and 4 (Model 1 owners must have double density to catalog Model 3 or 4 disks). DISK INDEX will alphabetize 2000 programs in less than a minute and will find any program out of 2000 in less than 3 seconds. Disks or programs may be added or deleted manually, and the whole index or any selected part may be displayed on the screen or printed on paper in several different formats. Display modes include programs grouped by disk name, by program name, disks in order of decreasing free space, and by program showing the number of backup copies of each one. The index itself may be stored on disk for future access and update. A 48K machine will hold up to 255 disks or over 2000 programs in each file, and you can create as many files as you need DISK INDEX comes on an unprotected disk and runs under any operating system except CP/M. A comprehensive 28 page instruction manual is included, and for cautious folks an inexpensive demonstration version is available with the manual for preview before purchase. Versions are available for Model 1, 3, or 4. DISK INDEX\$39.95

DEMONSTRATION VERSION \$5.00

DEMON DEBUGGER

DEMON (for DEbugger and MONitor) is a sophisticated tool with which you can explore and debug machine language programs. In the STEP mode, it will step through machine language programs one instruction at a time, showing you the address, hexadecimal value, Zilog mnemonic, register contents, and step count for each instruction. The 19 different STEP mode commands include step. step to a branch, run in step mode at a variable rate, run for a specified number of steps, change flags or registers, execute a CALL or RST, set breakpoints in RAM or ROM, and break when a number in a defined range appears in any double register. The 26 commands in the MONITOR mode include hex arithmetic, hex to decimal conversion, block move, fill memory, find bytes, jump to address, disassemble to screen, printer, disk, or tape, load memory from disk or tape, write memory to disk or tape, full screen memory edit in hex or ASCII, and relocate other programs or itself. Screen displays may be routed to your line printer for hard copy. DEMON includes a comprehensive 40 page manual with many examples. Versions are available for Models 1, 3, and 4, tape or disk, and a demonstration version is available with the manual for preview before purchase

DEMON \$39.95 DEMONSTRATION VERSION \$5.00

MODEL I SPEED UP

The SK-2 is a hardware modification for the Model 1 that allows CPU speeds to be increased by 50% or 100%. Speeds may be changed with a toggle switch (not included) or on software command. It can also be configured to return to normal speed any time a disk is active. It mounts inside the keyboard unit with only 4 necessary connections and is easily removed if the computer ever needs service. The SK-2 has been field proven by 3 years of use, and comes fully assembled with socketed IC's.

SK-2 \$29.95


Write for our catalog of other programs including: CLONE to duplicate system tapes. RESQ2 cassette zapper for damaged tapes FFTASM machine language Fast Fourier Transform.
CASM48 cross assembler for the 8748 family.

TRS-80 to Compugraphics MCS typesetter interface.

ORDERING: Specify Model 1. 3. or 4. Include \$2.50 for postage and handling. California residents add 6% sales tax. Visa. Mastercard. and COD orders

MUMFORD MICRO SYSTEMS Box 400-E. Summerland. CA 93067 (805) 969-4557

Quality software since 1978




CONTROL YOUR COSTS AND MAXIMIZE YOUR PROFIT

To make a profit, you have to know what your costs are. Low Cost Costing is a bookand-software combination that will help you determine production costs for your small business, using your Apple, IBM PC, or TRS-80.

If you are responsible for production, you can increase your profits once you know what you're spending. Low Cost Costing shows you how to analyze your costs using your profit-andloss statements and your microcomputer. Once you've found them, you can:

- Cut your costs.
- Adjust prices.
- Set marketing and manufacturing strategies.
- Determine why some products sell and others don't.



It's the time- and money-saving combination your small business needs—Low Cost Costing and your micro.

Low Cost Costing

Thomas S. Fiske

approx. 112 pp.

\$24.97

TRS-80 Model I, III CC7403 (package)

ISBN 0-88006-072-7

IBM PC

CC7402 (package)

CC7399 (package)

ISBN 0-88006-071-9


Apple II, II Plus, IIe

ISBN 0-88006-067-0

To order, call toll-free 1-800-258-5473 for credit card orders. Or mail your order with check or money order or complete credit card information to: Wayne Green Books, Retail Sales, Peterborough, NH 03458. Please include shipping and handling of \$1.50 for the first system, \$1.00 for each additional system. Orders payable in US dollars only. Please allow 4-6 weeks for delivery.

ping and han	ant Low Cost Costing. \$ ling (\$1.50 for the first . Please indicate total	system, \$1.00) for each add
_Apple (Co	7399)IBM PC (CC	7402) _TR	S-80 (CC7403)
□ paymer	enclosed Master	Card 🗆 Visa	a 🗆 Am. Ex.
Card #	MC ba	ank#	
Expiration da	Signature _		
Name			5
Address			
			Zip
	ne Green Books, Peterb		P

NEW PRODUCTS



Link Labels make identifying disk contents easy.

The program runs on all TRSDOS operating systems, requires no line numbers, and adds commands such as Do/While, Do/Until, Select/Case, and If/End/If constructs to Basic.

Alternate Basic can translate itself, and includes a library of routines that you can access with the Copy command (additional libraries are available).

The package includes an on-line help file, sample programs, five support utilities, Alternate Basic source code, and a manual for \$69.95.

Reader Service - 556

Disk Listing

Small disk labels are fine when a disk contains one or two programs, but they're inadequate when you have a dozen or more files on one disk.

Link Labels are colorcoded disk labels and storage envelopes that hold up to 26 file names per disk. Numbered, two-part disk labels visually link the disk and envelope.

Each envelope contains spaces on front and back to list the contents of the disk, and has a hanger to display the label near its corresponding disk drive. The stickers have spaces for disk name and application.

Link Labels are available in five colors, and you can order special numbering or custom printing on the stickers. They cost 36 cents each and come in quantities of 12. Quantity discounts are available.

For more information contact Hexco Inc., P.O. Box 199002, Hunt, TX 78024, 512-238-4404.

Reader Service - 571

Prophet from Your TRS-80

Followers of the *I Ching* believe that the forces of Yin and Yang drive the world. A new software translation of this 3,000-year-old concept, called Oracle, lets you consult the *I Ching* through your Model III.

Instead of throwing sticks or coins to confer with the *I* Ching, Oracle lets you seek guidance with the touch of your keyboard. A randomnumber generator creates the chance element; by de-

At last you can own THE PROGRAMMER'S SECRET WEAPON

LEE'S GUIDE TO PUBLISHED MICROCOMPUTER PROGRAMS. 1st Ed." By Henry Lee, Ph.D

An exhaustive index to over 8000 BASIC programs and 300 Assembly programs from 160 books and 500 magazines 1979-1983, 2 Vols. All program descriptions listed by source, and cross-indexed 1 to 3 times by subject. Hundreds of programs on finances, education, math, engineering, games and graphics. Plus where to obtain over 1600 agricultural, business, educational, and home programs free or almost-free.

an indispensable work for all serious computer users, programmers and teachers.



PASADENA TECHNOLOGY PRESS Dept. FM 1444 Santa Anita Ave P. O. Box 3836 South El Monte, Calif. 91733

Price: \$27 plus \$2.00 handling and postage California residents please add \$1.96 sales tax



I/III/IV and Epson MX Printer

3 print styles with multiple strike option/Right justification/Simple editing features/Prints up to 36 consecutive numbered pages of music

> For Complete information, write JRM Publications P.O. Box 10065 Greensboro, NC 27404

-229

INVESTMENT SOFTWARE

PORTFOLIO MANAGEMENT SYSTEM lew Version!

This easy to use program will handle up to 1000 transactions (500 active and 500 sales) for each of the following: Stocks, Options. Mutual Funds, bonds, and Accounts Includes Opening and closing prices and dates, commissions, dividends, and interest. Handles both written and purchased options General account format can be used for money market funds, certificates of deposit, etc. Portfolio reports by security type, active or sales, or entire portfolio \$39.95

Investment Club Management System Send for information \$69.95

Both programs are 100% machine language and require a 48K MOD I/III/IV (MOD IV runs in MOD III mode), 2 drives, and an 80 column

RENRAD SYSTEMS 246 3205 MESA DR. OCEANSIDE. CA 92054 (619) 721-6783

Cash, check or money order. Add \$2.50 for postage and handling COD add \$3.00 extra CA residents add 6% tax

Maxell Floppy Disks

The Mini-Disks with maximum quality.



accepted. Call FREE (800) 235-4137



- 207

TRIVIO

THE ULTIMATE CHALLENGE

A Factual Game of Obscure Knowledge

A Graphic Board Game For TRS-80 Model III. 4° 2 Disk, 32K

\$25.00

(Shipping and Handling Included)

Send Check or Money Order To: Hi-Desert Software

P.O. Box 2036 29 Palms, CA 92277

*Please allow 2.3 weeks for delivery

- 66



- YOU CAN TAKE IT WITH YOU! TAKE YOUR 8 BIT PROGRAMS & DATA WITH YOU TO THE 16 BIT WORLD. OUR FILE TRANSFER PROGRAM PLUS CONVERSION UTILITIES LET YOU DO IT. DON'T WASTE YOUR TIME RETYPING IN SPREADSHEET DATA, WORD PROCESSING FILES, ETC. WE SUPPORT TRS1, II, III COMPATIBLES AND CLONES! XT, JR/ CP/M MACHINES / TANDY 2000 / IBM PC, SERIES / ø 16, 100 / APPLE II

DIGITAL RESEARCH, INC.

400 COLEMAN AVE., SUITE C-18, SANTA CLARA, CA 95050 (408) 988-0164 CP/M ARE RESPECTIVELY REGISTERED TRADEMARKS OF INTERNATIONAL BUSINESS MACHINES CORP., TANDY CORPORTION, APPLE COMPUTER INC., 176 APPLE TRS-80 & TANDY. BM

✓ See List of Advertisers on Page 162

12,

YES

APPLE CP/M

CIRCUIT DESIGN MADE EASY

Use your microcomputer and *Programs for Electronic Circuit Design* to help you select the correct value for each component in an electronic circuit. The programs are adaptable to most microcomputer systems and are also available on disk for the Apple, IBM PC and TRS-80. The thirteen programs can be used individually, or they can be combined, using a master menu, as explained in the book.

Topics covered include:

- · resistor, capacitor and inductor circuits
- circuits that have combinations of resistors, capacitors and inductors
- series and parallel circuits
- voltage dividers
- impedance and frequency
- phase angles
- operational amplifiers
- · transistor circuits

Programs for Electronic Circuit Design

David Leithauser

\$14.95 ISBN 0-88006-068-9

softcover 7 by 9 approx. 100 pp. 1984 BK7400

Book and Disk Packages \$24.97 Apple II, II + , IIe CC740011, ISBN 0-88006-079-4 IBM PC CC740012, ISBN 0-88006-080-8

TRS-80 Model I/III CC740013, ISBN 0-88006-081-6

To order, call toll-free 1-800-258-5473 for credit card orders. Or mail your order with check or money order or complete credit card information to: Wayne Green Books, Retail Sales, Peterborough, NH 03458, Please include \$1.50 for the first item and \$1.00 for each additional item for shipping and bandling. Wayne Green Books are also available in book stores. Orders are payable in U.S. dollars only. Please allow 4–6 weeks for delivery. Dealer in-

Send me co (BK7400) at \$14.95 ea II, II Plus, He (CC7	ich. Send me (40011);	pack packages	ages for the Apple for the IBM PC
(CC740012); (CC740013) at \$24.97 first item; \$1.00 for ea	each. Shipping a	nd handlir	Model I/Model III ng is \$1.50 for the
Card #	Expiration	date	
□ payment enclosed	☐MasterCard	□Visa	□Am. Ex.
Signature			
Name			
Address			
City			
			349R8P

NEW PRODUCTS



The Wilson Jones desk top printer stand lets you load checks and other forms into bottom-feed printers.

ciding when to press the activating key, you add the personal factor.

Oracle is available on Model III disk for \$69.95 (add 5% sales tax in MA). A companion book is also available. Contact Kerson Huang, P.O. Box 1083, Marblehead, MA 01945, 617-631-5985 for more information.

Reader Service - 553

Printer Helper

Running a bottom-feed printer on your desk top is not always the best arrangement. Paper often catches, jams, or feeds itself back into the printer, and running labels or checks is awkward at best.

To keep your printer feeder organized, Wilson Jones offers a desk top printer stand. Available in 14-inch (\$35) and 21-inch (\$45) models, the stand elevates the printer for easy feeding of checks, invoices, and other continuous forms.

The stand is constructed of steel, with a choice of an oak- or walnut-finish top. Nonskid pads prevent slippage or marking on the desk surface.

For more information contact Wilson Jones at 6150 Touhy Ave., Chicago, IL 60648, 312-774-7700.

Reader Service - 575

Learning At Home

At Home with Basics (30th St. and Remington Ave., Baltimore, MD 21211, 301-235-4009) has 25 educational programs to help children develop basic reading and language skills. Program subjects include word analysis, vocabulary skills, reading comprehension, and study skills.

The programs, for the Models I, III, and 4, include a disk and 20-page workbook for children ages 10 and up. The program modules are available separately for \$19.95 each.

Reader Service - 552

SEND AND RECEIVE

MORSE CODE

TRIPLE SPLIT SCREEN SPEED: 1-200 WPM

This 4.5k assembly language program runs on your TRS-80 Model I, III, or 4. The decoded Morse Code is displayed on the screen and may be printed. The keyboard buffer is active while either sending or receiving. The output is either tone or keyed. I/O is via the cassette interface. The program runs from tape or disk (TRSDOS 2.3 or 1.3). Use it "on-the-air" or for code practice.

satisfaction guaranteed or your money back

Cassette with booklet only \$19.95 postpaid.

ROGO Computer Products 4752 DeBeers Drive J 343 El Paso, Texas 79924

DISCOUNTS

TRS-80® COMPUTERS

with **Radio Shack Guarantee**

Call or Write For Free Catalog and Price List

*Trademark of Tandy Corporation



HARMON Hdw. & Supply

307 N. Main Denver City, Tx 79323 806-592-2472

NEW Genealogy

(For 48K Model III/4 Two Disk Sustems)

HOLDS 350 RECORDS

* Casu to Use * Help Menus * Screen Oriented

Records filed on Disk bu Name Keu

(other products use record numbers)

Comprehensive Documentation

five Reports: Full Alpha Printout. family Tree, Paternal Line, Maternal \$4095 line, Descendent line

Send Cash, Check, or Money Order to MIMAR, INC.

116 Baywood Drive: Biloxi, MS 39532 free Shipping for U. S. Orders Mississippi Residents add 6% Sales Tax

WE'RE SERIOUS ABOUT FUN!

Software for Radio Shack's TRS-80 **MODELS II/12/16**

- GAMES ADVENTURE
- BUSINESS LANGUAGE
 - EDUCATION

CALL OR WRITE FOR FREE **BROCHURE AND MORE INFORMATION**

Rizzo Data **O Systems Corp.**

577 Burlington Rd., P.O. Box 458 Bridgeton, NJ 08302-0356

609/451-7979

A/D to RS-232 CONVERTOR KIT

- FOR ANY COMPUTER WITH AN RS-232 PORT
- 0-5 VOLT INPUT
- **8 CHANNEL INPUT**
- 8 BIT RESOLUTION
- 300-9600 BAUD
- SIMPLE OPERATION
- PS, PC BD, PARTS & MANUAL

\$59.95 & \$4.00 SHIPPING

TPS SYSTEMS

14820 Elmore Road Anchorage, Alaska 99516 (907) 345-6730

DATA ACQUISITION and control for ANY computer



The Model 8232 communicates via RS-232, and has 8 analog inputs (0-5 VDC; 8 bits), 8 digital inputs and outputs, and a 2000 point buffer. Suitable for field data logging or lab use, the 8232 costs only \$540. Direct bus-connect unit for TRS-80/III & 4 is \$295. Detailed manual, \$6. Phone our applications engineer or write:



PO Box 24, Newton, MA 02162 (617) 237-7695

TRS 80 Computers

NEW Computers, Accessories & Software

Manufacture Warranty

26-5103 Model 2000	\$2200	26-5111	Monitor	\$180
26-1069 Model 4	\$1200	26-1158	Printer	\$1250
26-4005 Model 12	\$2800	26-1256	Printer	\$1600
26-3802 Mod. 100-24K	\$650	26-3801	Mod. 100 8K	\$500

PLEASE CALL FOR PRICES ON OTHER COMPUTER PRODUCTS Visa — MasterCard — American Express Cashier's Check — Money Order — C.O.D. with 25% Advance

TALLEY COMMUNICATIONS CO.

P.O. Box 193 • 121 N. State St.

Decatur, Texas 76234 • 817-627-5585 • 817-627-1017

Call for other computer and accessory prices!

References Available **Fast Delivery**

w 347

Don't Let Your Computer Burn You Up

Perhaps it was faulty wiring, or maybe a voltage spike, but an electrical fire has started in your computer. If you don't stop it quickly, it's liable to take the whole office with it.

Knowing how stubborn an electrical fire is, you are prepared. You pull out your Compu-Fire fire extinguisher and avert a potentially tragic situation.

Compu-Fire is a 2½-lb., 10-inch-tall, rechargeable extinguisher that uses Halon 1211, an extinguishing agent that smothers electrical fires without leaving a residue to harm electronic components.

Pictorial instructions on the cylinder make use easy. Compu-Fire is U.L. rated and comes with a five-year warranty, wall mounting bracket, and owner's manual. It's \$50 from Protectall Corp., 5422 Page Drive, Dept. 39, Pittsburgh, PA 15236, 412-882-0114.

Reader Service - 569.

New Products listings are based on information supplied in manufacturers' press releases. 80 Micro has not tested or reviewed these products and cannot guarantee any claims.



Compu-Fire puts out fires without leaving a residue.



See What You Can Do With DOTWRITER 4.0



DotWRITER lets you create spectacular, eye-catching letterheads, catalogs, invitations, or even books. It is just what you need to turn your dot-matrix printer into a versatile typesetting machine.

And it's available for the Model 4 (yes, in native mode) as well as for the Models I and III.

What Is DOTWRITER?

DOTWRITER uses the "bit-image graphics" of your printer to produce the kinds of stunning results shown inside the box. It is a full-function text printing program, so you can inter-mix different character sets, do centering, paragraphs, pagination, magnification, draw horizontal and vertical lines, reversals (white on black), and even print right-justified proportional text.

DOTWRITER includes the printing program, complete documentation, and four-teen useful sets of typefaces (60 to 90 characters in each set). We will also give you the 105-page Letterset Reference Catalog free with your order.

To use DOTWRITER, just write your text with any popular TRS-80 Word Processor, add the necessary formatting commands, and DOTWRITER will do the rest.

20 more disks are available separately. Each has 3-12 complete typetaces (60 to 95 characters in each set). These disks cost less than \$25 each, and may be purchased at any time. If you want to create your own logos, modify our typefaces, or even design entirely new typefaces, then you will also want to order the "Letterset Design System" (LDS). We offer LDS at half-price when you order it along with DOTWRITER.

Versions are available for Epson MX-80 with Graftrax MX-100 with Graftrax-Plus RX-80, FX-80, C 1TOH 8510/1550. Microline 84/92/93. Radio Shack's DMP series 200 – 520 and Gemini 10X-15X. Please specify printer and computer!

Our print samples were done on an Epson, sizes vary on other printers

Two disk drives and at least 48K of memory are required LDS is not available in native Model 4.

Send for free print samples! We ve only shown you a tew of the 150 DOTWRITER fonts. If you want the best in graphics printing, we suggest you order DOTWRITER today, toll-tree.

DOTWRITER (Models I, III) \$79.95
DOTWRITER (Model 4) 99.95
Letterset Design System 39.95
Special: DOTWRITER and LDS 99.95
Additional Letterset disks
(4-12 per disk) 17.95 and 24.95
Letterset Reference Catalog 10.00

ORDER NOW, TOLL-FREE (800) 824-7888, oper. 422

Dept. C. Box 560. No. Hollywood. CA 91603

(818) 764-3131 Information and Same-Day Processing
TERMS VISA. MC. checks. COD Please aidd 53/00
shipping in US or Canada. Sales lax in DA
Most orders tilled within one day.

BLOCKS

Binigubes TRAX


LIQUID ERYSTRL

CHAONEO

ANTIQUE

Introducing the Most Powerful Business Software Ever!

TRS-80° (Model I, II, III, or 16) • APPLE™ • IBM™ • OSBORNE™ • CP/M™ • KAYPRO™



ERSABUSINESS" Series

Each VERSABUSINESS module can be purchased and used independently. or can be linked in any combination to form a complete, coordinated business system.

VERSARECEIVABLES"

VERSARCEIVABLES' is a complete menu-driven accounts receivable, invoicing, and monthly statement-generating system. It keeps track of all information related to who owes you or your company money, and can provide automatic billing for past due accounts. VersaRecEIVABLES' prints all necessary statements, invoices, and summary reports and can be linked with VERSALEDGER II's and VERSALENDERORY.

VERSAPAYABLES™

VERSAPAYABLES" is designed to keep track of current and aged payables, keeping you in touch with all information regarding how much money your company owes, and to whom. VERSAPAYABLES" maintains a complete record on each vendor, prints checks, check registers, vouchers, transaction reports, aged payables reports, vendor reports, and more. With VERSAPAYABLES", you can even let your computer automatically select which vouchers are to be paid.

VERSAPAYROLL"

VERSAPAYROLL* is a powerful and sophisticated, but easy to use payroll system that keeps track of all government-required payroll information. Complete employee records are maintained, and all necessary payroll calculations are performed automatically, with totals displayed on screen for operator approval. A payroll can be run totally, automatically, or the operator can intervene to prevent a check from being printed, or to alter information on it. If desired, totals may be posted to the VERSALEDGER IF* system.

VERSAINVENTORY"

VERSANVENTORY* is a complete inventory control system that gives you instant access to data on any item. VERSANVENTORY* keeps track of all information related to what items are in stock, out of stock, on backorder, etc., stores sales and pricing data, alerts you when an item falls below a preset recorder point, and allows you to enter and print invoices directly or to link with the VERSARCETVABLES* system. VERSANVENTORY* prints. all needed inventory listings, reports of items below reorder point, inventory value re ports, period and year to date sales reports, price lists, inventory checklists, etc.

50 N. PASCACK ROAD, SPRING VALLEY, N.Y. 10977

VERSALEDGER IF

VersaLedger II™ is a complete accounting system that grows as your business grows. VERSALEDGER II' can be used as a simple personal checkbook register, expanded to a small business bookkeeping system or developed into a large

- Strain of a small business ookkeeping system of developed into a corporate general ledger system without any additional software.
 VERSALEDGER II'' gives you almost unlimited storage capacity (300 to 10,000 entries per month, depending on the system), stores all check and general ledger information forever,

 - prints tractor-feed checks,
 - handles multiple checkbooks and general ledgers,
 - prints 17 customized accounting reports including check registers, balance sheets, income statements, transaction reports, account

VERSALEDGER II comes with a professionally-written 160 page manual designed for first-time users. The VERSALEDGER II manual will help you become quickly familiar with VERSALEDGER II complete sample data files supplied on diskette and more than 50 pages of sample printouts.

SATISFACTION GUARANTEED!

Every VERSABUSINESS" module is guaranteed to outperform all other competitive systems, and at a fraction of their cost. If you are not satisfied with any VERSABUSINESS" module, you may return it within 30 days for a refund. Annuals for any VERSABUSINESS" module may be purchased for \$25 each, credited toward a later purchase of that module.

All CP/M based Computers must be equipped with Microsoft BASIC (MBASIC or BASIC-80).

To Order:

Write or call Toll-free (800) 431-2818 (N.Y.S. residents call 914-425-1535)

- add \$5 to CANADA or MEXICO * add proper postage elsewhere
- add \$3 for shipping in UPS areas * add \$4 for C.O.D. or non-UPS areas

DEALER INQUIRIES WELCOME All prices and specifications subject to change / Delivery subject to availability.

TRS-80 trademark Tandy Corp. - APPLE trademark Apple Corp. - IBM PC trademark IBM Corp. - OSBORNE trademark Osborne Corp. - XEROX trademark Xerox Corp. - KAYPRO trademark Non-Linear Systems, Inc. - TELEVIDEO trademark Televideo Systems, Inc. - SANYO trademark Sariyo Corp. - NEC trademark NEC Corp. - DEC trademark Digital Equipment Corp. - ZENITH trademark Zenith Corp. TI PROFESSIONAL COMPUTER trademark Texas Instruments, Inc. - SUPERBRAIN trademark Interfec Corp. - CP/M trademark Digital Research - EPSTON trademark Epson Corp.

THE LNW TEAM COMPUTER

- * 160K RAM Standard
- * 5.3 MHz CPU Speed
- * TRS-80 1, 3, and 4 Compatible
- * High Resolution B/W Graphics
- * High Resolution Color
- * 80X24 Display Hardware
- * Dosplus 4 & CP/M 2.2 Included
- * RS232, Printer & Cassette I/O
- * Supports 5 and 8 Inch Drives
- * Optional 8088 CPU with MS-DOS
- * 1 Year Parts / Labor Warranty

THE BEST TEAM MONEY CAN BUY.

When you consider performance, price and compatibility nobody beats the Team computer from LNW. You get more memory and





over 50% higher performance than a TRS-80® Model 4. And, comparably equipped, LNW's Team costs hundreds of dollars less.

Everyone can play on the same Team.

Model 4 DOSPLUS

CP/M 2.2

MS-DOS*

Model 3 LDOS

Model 1 all DOS's

With the incredibly versatile Team computer, you can upgrade to super performance while maintaining com-

patibility with Models 1, 3 and 4, and CP/M® software. In addition, with Team's optional 8088 coprocessor and monochrome adapter, you get much greater

compatibility with the IBM® PC than the Tandy 2000 offers.

At a remarkably low price.

If you're not convinced yet that Team is the computer to buy, then just look at the numbers. The suggested retail price for the key-

board/CPU, dual disk drive, 12" monitor, CP/M® 2.2 and DOSPLUS 4 is only \$1,995. Or \$1,395 if you already own drives and a monitor. Which is why, quite frankly, we don't think anybody can beat LNW's Team.

For more information, call or write:

LNW COMPUTIERS

2620 Walnut, Tustin, CA 92680 Telephone: 714/544-5744

*MS-DOS optional with 8088 co-processor.