Hindawi Evidence-Based Complementary and Alternative Medicine Volume 2023, Article ID 9861684, 1 page https://doi.org/10.1155/2023/9861684



Retraction

Retracted: Which Plants for What Ailments: A Quantitative Analysis of Medicinal Ethnobotany of Ile-Ife, Osun State, Southwestern Nigeria

Evidence-Based Complementary and Alternative Medicine

Received 12 December 2023; Accepted 12 December 2023; Published 13 December 2023

Copyright © 2023 Evidence-Based Complementary and Alternative Medicine. This is an open access article distributed under the Creative Commons Attribution License, which permits unrestricted use, distribution, and reproduction in any medium, provided the original work is properly cited.

This article has been retracted by Hindawi, as publisher, following an investigation undertaken by the publisher [1]. This investigation has uncovered evidence of systematic manipulation of the publication and peer-review process. We cannot, therefore, vouch for the reliability or integrity of this article.

Please note that this notice is intended solely to alert readers that the peer-review process of this article has been compromised.

Wiley and Hindawi regret that the usual quality checks did not identify these issues before publication and have since put additional measures in place to safeguard research integrity.

We wish to credit our Research Integrity and Research Publishing teams and anonymous and named external researchers and research integrity experts for contributing to this investigation.

The corresponding author, as the representative of all authors, has been given the opportunity to register their agreement or disagreement to this retraction. We have kept a record of any response received.

References

[1] Y. O. Mukaila, O. T. Oladipo, I. Ogunlowo, A. A. Ajao, and S. Sabiu, "Which Plants for What Ailments: A Quantitative Analysis of Medicinal Ethnobotany of Ile-Ife, Osun State, Southwestern Nigeria," Evidence-Based Complementary and Alternative Medicine, vol. 2021, Article ID 5711547, 21 pages, 2021. Hindawi Evidence-Based Complementary and Alternative Medicine Volume 2021, Article ID 5711547, 21 pages https://doi.org/10.1155/2021/5711547



Research Article

Which Plants for What Ailments: A Quantitative Analysis of Medicinal Ethnobotany of Ile-Ife, Osun State, Southwestern Nigeria

Yusuf Ola Mukaila, Olaniran Temitope Oladipo, Ifeoluwa Ogunlowo, Abdulwakeel Ayokun-nun Ajao, and Saheed Sabiu,

Correspondence should be addressed to Saheed Sabiu; sabius@dut.ac.za

Received 28 June 2021; Revised 16 July 2021; Accepted 23 July 2021; Published 3 August 2021

Academic Editor: Songwen Tan

Copyright © 2021 Yusuf Ola Mukaila et al. This is an open access article distributed under the Creative Commons Attribution License, which permits unrestricted use, distribution, and reproduction in any medium, provided the original work is properly cited.

Studies on medicinal ethnobotany in rural areas and communities are important for documentation and generation of indigenous knowledge on the medicinal use of plants, as well as identification of new botanicals of pharmacological significance. This paper presents, for the first time, the quantitative ethnobotanical uses of medicinal plants in Ile-Ife, Osun State, Nigeria. The ethnobotanical survey was carried out by conducting semistructured interviews with 70 informants/collaborators. Data were analyzed using various quantitative indices, namely, Ethnobotanical Knowledge Index (EKI), Species Popularity Index (SPI), Relative Frequency of Citation (RFC), Cultural Importance Index (CII), Informant Consensus Factor (F_{IC}), Fidelity Level (FL), and Species Therapeutic Index (STI). A total of 87 plant species belonging to 43 families were documented along with their medicinal uses. Euphorbiaceae is the most implicated family (9%) of the plants documented, and herbs (36%) were the prevalent life form while leaf (46%) was the most used plant part. Fevers are the most common diseases treated with the medicinal plants with 1012 use-reports, followed by skin diseases with 314 use-reports while the most common mode of preparation is decoction (37%). *Telfaria occidentalis* has the highest SPI and RFC (0.99, 0.99) while *Khaya grandifoliola* has the highest CII of 1.91. The community has EKI of 0.57 indicating a good knowledge of medicinal plants around them. Species such as *Citrus aurantifolia*, *Khaya grandifoliola*, and *Ocimum gratissimum* have high quantitative indices suggesting that they are effective in the treatment of various diseases in the community and therefore should be considered for pharmacological studies to validate their folkloric usages.

1. Introduction

A large percentage of the population of developing countries depends partially or completely on herbal or traditional medicine to treat an array of ailments [1–3]. In Nigeria, this is attributed to inadequate and unevenly distributed government health care services and the fact that a substantial number of the population (48%) live below the international poverty level [4, 5]. The gradual disappearance of the

traditional knowledge about plants due to oral transmission has been reported [6] while many medicinal plant species are reportedly at the risk of extinction due to indiscriminate exploitation of these valuable resources and the rapid expansion of human settlements [7]. All these culminated into the declaration of preservation and documentation of indigenous use of the plant as one of the seven cogent priorities for strategic action in plant science at the 19th International Botanical Conference in Shenzhen, China [8].

¹Department of Botany, Obafemi Awolowo University, Ile-Ife 220005, Osun State, Nigeria

²Department of Pharmacognosy, Faculty of Pharmacy, Obafemi Awolowo University, Ile-Ife 220005, Osun State, Nigeria

³Department of Botany and Plant Biotechnology, University of Johannesburg, P.O. Box 524, Auckland Park 2006, Johannesburg, South Africa

⁴Department of Biotechnology and Food Science, Durban University of Technology, P.O. Box 1334, Durban 4000, South Africa

Until recently, little or no attention was paid to the field of ethnobotany in Nigeria; therefore, research in the ethnobotany field is relatively few in the country [9]. This is also partly associated with little or no funding for ethnobotanical research as well as a lack of expertise in the field [9]. Ile-Ife is a town in Nigeria believed to be the ancestral home of the Yoruba people and the first settlement in the southwestern part of Nigeria founded around 500BC. Premise to the rich cultural heritage of Ile-Ife town, it is expected that there will be valuable medicinal ethnobotanical knowledge in the community. Interestingly, the dependence of people of Ile-Ife on herbal and traditional medicines has been emphasized [10]. To our surprise, there is no study on medicinal ethnobotany of Ile-Ife up to date. Therefore, this study aims to (1) determine how and what plant species are used in the community to treat different ailments; (2) quantify the medicinal ethnobotanical knowledge in Ile-Ife with the view to provide baseline data for standard comparison on the future ethnobotanical study in other parts of the country; (3) use different statistical models to determine the most important plant species for particular aliment, the fidelity level, and agreement on the medicinal use of plant species for ailments in the community.

2. Materials and Methods

2.1. Study Area. Ile-Ife, Osun State, Nigeria, lies within the tropical savannah climate zone of West Africa with an annual average temperature of 26.2°C, the average rainfall is between 1000 and 1250 mm, the mean relative humidity is 75–100%, and the main source of water is the Opa River. It has an undulating terrain, under which lies extensive metamorphic rock, and the soils are made up of sandy soils on the lower slopes and clay soils on the upper [11]. The original climax vegetation of Ile-Ife was said to be a lowland rainforest with a dry deciduous forest subtype [12, 13], though it was later reported that some of these have been destroyed by land overuse, overgrazing, as well as large buildings, owing to modernization leaving scattered fallow land and remnants of secondary lowland forest (Figure 1) [15].

2.2. Data Collection and Informants/Collaborators. The informants/collaborators were informed of the scope of the work prior to the start of the study, and they all gave permission that the information (medicinal knowledge) could be published, but some of the informants did not consent to having their personal information published. Ile-Ife is home to the Obafemi Awolowo University, and studies have been conducted around the town over the years; therefore, the informants are somewhat familiar with the idea of interviews for research purpose. The study was formally approved by the Obafemi Awolowo University Postgraduate Committee, and all ethical principles of data collections concerning the traditional resource rights as stated in the latest edition (2008) of the International Society of Ethnobiology (2006) were followed [16]. For the purpose of gathering medicinal ethnobotanical knowledge, 70 informants/collaborators were

interviewed comprising 31 women and 39 men all of whom were above the age of 30 years. Twenty-seven (27) of them were herbalists and nineteen (19) were herb-sellers while others were individuals who regularly and commonly use herbal medicines. Other detailed sociocultural data of the informants/collaborators were also collected (Supplementary Table 1).

2.3. Survey Methodology. A multistage sampling procedure was adopted for the fieldwork. At the initial stage, Ile-Ife was purposively selected for the study because of the lack of medicinal ethnobotanical data and then a simple random sampling technique was used to select ten areas within Ile-Ife. Lastly, the snowball sampling technique was used to select key informants/collaborators including herbalists, herb-sellers, farmers, and other regular people in the community. Semistructured interviews were then conducted with the selected informants [17]. The survey was conducted between March and November 2019.

In the exploratory phase, we visited the community and asked 200 random people who they would recommend if one wanted to know about the medicinal use of plants or have ailments requiring the use of herbal medicines. This enables us to identify and familiarize with people with rich medicinal ethnobotanical knowledge in the community. After this, several field trips were undertaken to the community for the purpose of the interview, and 70 informants/collaborators in total were interviewed. The interviews were conducted in Yoruba (the local language) so that the informants can properly and adequately express themselves, even though some of them can roughly express themselves in English language. Plants mentioned were recorded with their vernacular names, and ailments treated were also recorded. Other information recorded included the source of the plant (cultivated or wild), mode of preparation of the plant materials, and plant parts used. Informants were also questioned on how they are passing down their knowledge of medicinal plants. With the help of the informants/collaborators, all plants mentioned were collected, photographs detailing the life form of each plant were taken and plant specimens were collected for identification, and voucher specimens were deposited at the Obafemi Awolowo University (IFE) herbarium. Plant names were listed in accordance with the International Code of Nomenclature for algae, fungi, and plants (ICN) and validated using the Plant List database (http://www.theplantlist.org) and IPNI (https://www.ipni.org).

2.4. Quantitative Analyses

2.4.1. Ethnobotanical Knowledge Index and Species Popularity Index. The Ethnobotanical Knowledge Index is used in determining the approximate amount of medicinal plant knowledge left in a community while the Species Popularity Index tells us the most widely used species in the community [17]. For the purpose of comparing the level of extant knowledge in the community to other communities and to determine the rate at which the knowledge is disappearing,

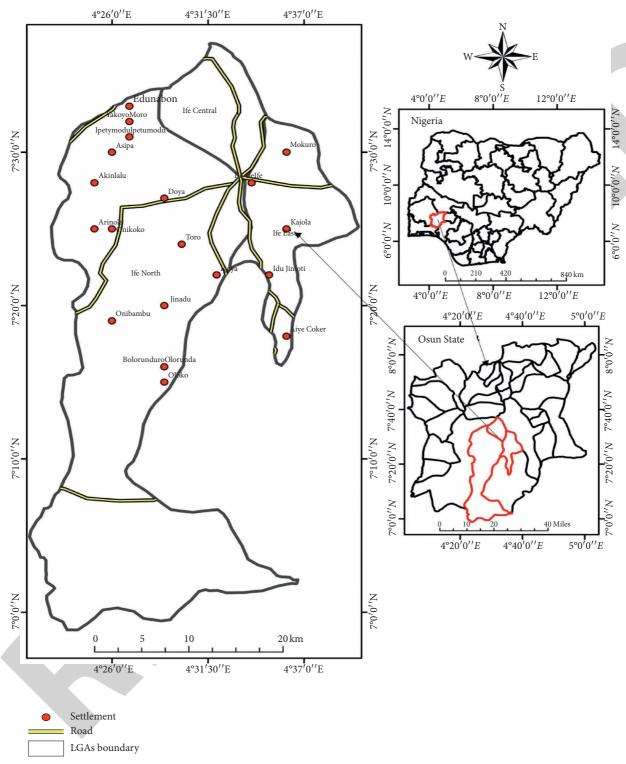


FIGURE 1: Map of Ile-Ife showing the major areas [14].

the matrix method developed by DeBeer and Van Wyk [17] was used to quantify the ethnobotanical knowledge. All photographs taken on the field trips were compiled in a flip-file and used for this purpose. In addition to this, the matrix was also used to calculate the level to which the people recognize medicinal plants and their uses which was expressed as the Species Popularity Index (SPI). 50 of the 70

informants/collaborators chosen based on their willingness and interest in the study were selected for this purpose. The flip-file was shown to each informants and their responses were quantified as follows: the informant recognizes the plant but does not know its name nor use(s) = 1; the informant/collaborator recognizes the plant and has one or more names for it but does not know its use(s) = 3(1 + 2 = 3);

the informant/collaborator recognizes the plant and knows one or more names and one or more use(s) = 6(1 + 2 + 3 = 6); in some rare cases, the informant/collaborator knows the species and its use(s) but cannot recall a name = 4(1 + 0 + 3 = 4). The individual Ethnobotanical Knowledge Index (EKI) values were calculated by adding the total scores for each informant/collaborator and dividing that value by the maximum possible score. The SPI values are calculated in a similar manner by simply adding the total score for each species and dividing that value by the maximum possible score (50×6).

2.4.2. Relative Frequency of Citation (RFC). This gives an idea of the most used plant species in the community and calculated by the following [18]:

$$RFC = \frac{\text{frequency of citation}}{\text{total number of informants (70)}}.$$
 (1)

2.4.3. Cultural Importance Index (CII). This is a measure of the importance of a particular plant species to the community. It is derived by dividing the number of separate uses recorded for a plant species by the total number of informants/collaborators [19]:

$$CII = \frac{\text{number of use report}}{\text{total number of informants (70)}}.$$
 (2)

2.4.4. Informant Consensus Factor (F_{IC}). This is used for the ailment categories; it is a measure of the agreement among informants/collaborators that the plants species can treat a disease category [20]:

$$F_{\rm IC} = \frac{N_{\rm ur} - N_{\rm t}}{N_{\rm ur} - 1},\tag{3}$$

where $N_{\rm ur}$ = number of use-reports for a particular disease category and $N_{\rm t}$ = total number of plants mentioned by all informants/collaborators for the disease category.

2.4.5. Fidelity Level (FL). This is the percentage of informants/collaborators claiming the use of certain plants for the same major purpose [21] calculated as follows:

$$FL(\%) = \frac{N_p}{N_a} \times 100, \tag{4}$$

where $N_{\rm p}$ is the number of informants/collaborators that claim a use for a plant species to treat a particular disease, and $N_{\rm a}$ is the number of informants/collaborators that use the plant species as a medicine to treat any given disease.

2.4.6. Species Therapeutic Index (STI). This is an index used to evaluate the importance of a particular plant species in treating a particular ailment category. It is calculated as the ratio of the number of use-reports of a species for an ailment

category to the total number of use-reports for that ailment [6]:

$$STI = \frac{\text{number of use record of a species for an ailment category}}{\text{total number of use record for that ailment category}}.$$
(5)

3. Results and Discussion

3.1. The Inventory. During the interview, a preliminary checklist of 78 plant species was recorded, but while on the field trips for collection and identification, informants/ collaborators would often see a plant and give its name and medicinal uses; therefore, 9 plants were added at the end of the field trips, making a total of 87. Table 1 presents the scientific names of the 87 plants with their author citation, and plant names have been crosschecked for spelling errors using the Plant List database (http://www.theplantlist.org) and IPNI (https://www.ipni.org). This number is relatively high when compared with previous studies from Ilesa, a neighboring community where 44 medicinal plant species were recorded [22]. The medicinal plants species documented during the interview and collection phase have a total of 3495 use-reports (Table 2), and pictorial representation of some of the plants as deposited at IFE herbarium is herewith provided (Figure 2). Also, a total of 16 vernacular names are reported, for the first time, in this study and are denoted with bold text in Table 1.

3.2. Taxonomic Diversity of the Recorded Medicinal Plants. The 87 plant species documented spread across 43 families. The most implicated family is Euphorbiaceae (8 species), followed by Fabaceae, and Malvaceae (6 species), Asteraceae, and Cucurbitaceae (5 species), and Poaceae (4 species) (Figure 3). Species in the family Euphorbiaceae are known to have metabolites of utmost pharmacological significance such as alkaloids, terpenoids, phenolics, diterpenoids, flavonoids, tannins, cycloartenol, lectin, and taraxerol [23, 24]. Families Asteraceae and Fabaceae have also been reported as the most implicated medicinal plant families in some other ethnobotanical studies [25-28]. Over 50% (49) of these plant species are sourced only in the wild. These plant species are the sources of medicine to the community, and their conservation is therefore of utmost importance; most of our informants/collaborators are aware of this, but only a few agreed that the plants are being overexploited. They attribute the scarcity of any plant species to seasonal changes and claim it will naturally regenerate in some other seasons while others attribute it to urbanization.

Based on the life forms of the medicinal plant species, herbs were the commonest (31) closely followed by trees (29), while shrubs (17), and climbers (10) were also represented. This is consistent with previous studies [26, 29, 30] where herbs were reported as the most prevalent life form of the medicinal plants used in different communities. The abundance of the herbaceous life forms as herbal medicine around the world has been related to wide distribution [26] and the ease of collection [30]. Trees were also said to be

Table 1: Inventory of medicinal plants in Ile-Ife.

		,	1				
Plant name	Family	Common name	Yoruba name	Voucher number	Life form	FC	RFC
Amaranthus spinosus L.	Amaranthaceae	Spiny amaranth	Tete elegun	IFE17849	Herb	6	0.09
Crinum jagus (Thompson) Dandy	Amaryllidaceae	Christopher's lilly	Ogede odo, Isu merii	IFE17895	Herb	33	0.47
Anacardium occidentale L.	Anarcadiaceae	Cashew	Kashu	IFE17908	Tree	10	0.12
Mangifera indica L.	Anarcadiaceae	Mango	Mongoro	IFE17874	Tree	63	0.90
Spondias mombin L.	Anarcadiaceae	Hog plum	Iyeye	IFE17879	Tree	13	0.33
<i>Xylopia aethiopica</i> (Dunal) A. Rich	Annonaceae	Guinea pepper	Eeru alamo, Eeru awonka	IFE17825	Tree	55	0.79
Alstonia boonei De Wild.	Apocynaceae	Stool wood	Ahun	IFE17914	Tree	48	0.69
Calotropis procera R.B.	Apocynaceae	Giant milkweed	Bomubomu	IFE17912	Shrub	53	0.76
Rauvolfia vomitoria Afzel.	Apocynaceae	Devil's pepper	Asofeyeje, Oloora	IFE17897	Shrub	51	0.71
Anchomanes difformis (Blume) Eng.	Araceae	Forest anchomanes	Isu ogirisako	IFE17899	Herb	7	0.10
Caladium bicolor Vent.	Araceae	Angel wings	Eje jesu, Lefun-losun	IFE17832	Herb	11	0.16
Elaeis guineenses Jacq.	Arecaceae	Oil palm	Ope-eyin	IFE17913	Tree	13	0.19
Ageratum conyzoides (L.) L.	Asteraceae	Billy goat weed	Imi-esu, Apasa, Rerin-komi,	IFE17827	Herb	49	0.70
,	Astoração	Black Jack	Oorugun, Jeminiho	IFE17916	Herb	12	0.17
Bidens pilosa L. Chromolaena odorata (L.) R.M.	Asteraceae	DIACK JACK	Molaganran, tamolaganran			12	0.17
King & H. Rob.	Asteraceae	Siam weed	Akintola	IFE17882	Herb	57	0.81
Melanthera scandens (Schumach. & Thonn.) Roberty	Asteraceae	Black anther	Ako yunrun	IFE17845	Herb	16	0.23
Vernonia amygdalina Delile	Asteraceae	Bitter leaf	Ewuro	IFE17880	Herb	64	0.91
Kigelia africana (Lam.) Benth.	Bignoniaceae	Sausage tree	Pandoro	IFE17864	Tree	35	0.50
Newbouldia laevis Seem.	Bignoniaceae	Boundary tree	Akoko	IFE17907	Shrub	40	0.57
Bixa orellana L.	Bixaceae	Lipstick plant	Laali	IFE17883	Shrub	33	0.47
Heliotropium indicum L. Ananas comosus (L.) Merr.	Boraginaceae Bromeliaceae	Indian heliotrope	Ogbe-ori-akuko Ope oyinbo	IFE17835 IFE17894	Herb Herb	18 33	0.26 0.47
Carica papaya L.	Caricaceae	Pineapple Pawpaw	Ibepe	IFE17894 IFE17858	Tree	55 61	0.47
Garcinia kola Heckel	Clusiaceae	Bitter kola	Orogbo	IFE17916	Tree	54	0.77
Cnestis ferruginea Vahl ex DC	Connaraceae	Witch's bread	Akara ije	IFE17829	Tree	4	0.06
kalanchoe pinnata (Lam.) Pers.	Crassulaceae	Cathedral bell	Abamoda	IFE17909	Herb	2	0.03
Adenopus breviflorus Benth	Cucurbitaceae	Spirit's melon	Taagiri	IFE17893	Climber	14	0.20
Citrullus colocynthis (L.) Schrad.	Cucurbitaceae	Bitter apple	Egusi baara	IFE17918	Climber	38	0.54
Luffa cylinderica (L.) M. Roem	Cucurbitaceae	Sponge gourd	Kankan ayaba	IFE17898	Climber	29	0.41
Momordica charantia L.	Cucurbitaceae	Bitter melon	Ejinrin, Igbole aja	IFE17834	Climber	48	0.69
Telfaria occidentalis Hook. F.	Cucurbitaceae	Fluted pumpkin	Ugu, Apiroko	IFE17902	Climber	69	0.99
Euphorbia lateriflora Schum. & Thonn.	Euphorbiaceae	Spurge	Enu opiri	IFE17896	Herb	14	0.20
Alchornea cordifolia Mull Arg.	Euphorbiaceae	Christmas bush	Isin	IFE17846	Shrub	3	0.04
Bridelia ferruginea Benth	Euphorbiaceae	Bridelia	Ira	IFE17828	Tree	14	0.20
Euphorbia hirta L. Jatropha curcas L.	Euphorbiaceae Euphorbiaceae	Asthma plant Barbados nut	Kannajogbe Botuje, Lapalapa funfun,	IFE17870 IFE17900	Herb Shrub	3 35	0.04
Jatropha gossypiifolia L.	Euphorbiaceae	Bellyache bush	Iyalode Botuje, Lapalapa pupa, Iyalode	IFE17890	Shrub	39	0.56
Jatropha multifida L.	Euphorbiaceae	Coral bush	Ogege	IFE17891	Shrub	9	0.30
Phyllanthus amarus Schum. & Thonn.	Euphorbiaceae	Gale of the wind	Eyin-olobe	IFE17822	Herb	35	0.35
Abrus precatorius L.	Fabaceae	Rosary pea	Omisinmisin, Oju-ologbo	IFE17887	Climber	23	0.33
Mucuna pruriens (L.) DC.	Fabaceae	Velvet bean	Yerepe	IFE17873	Climber	46	0.66
Senna alata (L.) Roxb.	Fabaceae	Candle plant	Asunran, Ajaawa	IFE17836	Shrub	44	0.62
Senna hirsuta (L.) Irwin & Barneby	Fabaceae	Woolly senna	Rere	IFE17889	Herb	17	0.24
Senna siamea Lam.	Fabaceae	Kassod tree	Kasia	IFE17911	Tree	29	0.41
Tetrapleura tetraptera Schum&Thon (Taub.)	Fabaceae	Aidan	Aridan	IFE17841	Tree	26	0.37
Anthocleista djalonensis A. Chev.	Gentianaceae	Cabbage tree	Sapo-sapo	IFE17885	Tree	43	0.61

Table 1: Continued.

Plant name	Family	Common name	Yoruba name	Voucher number	Life form	FC	RFC
Irvingia gabonensis (Aubry-	Irvingaceae	Wild mango	Ooro	IFE17888	Tree	18	0.26
Lecomte ex O'Rorke) Baill.	_	Clove basil	Efemin als Espansks	IEE17040	Manh	62	0.00
Ocimum gratissimum L. Persea americana Mill.	Lamiaceae Lauraceae	Pear	Efinrin nla, Foromoba Pia nla	IFE17840 IFE17877	Herb Tree	62 34	0.89
Allium sativum L.	Liliaceae	Garlic		IFE17877 IFE17919	Herb	55	0.49
Corchorus olitorus L.	Malvaceae	Jute	Ayuu Ewadu Ewa Ooyo	IFE17919 IFE17905	Herb	34	0.79
Gossypium hirsutum L.	Malvaceae	Cotton plant	Ewedu, Ewe Ooyo Owu	IFE17903 IFE17844	Shrub	55	0.49
Hibiscus spp.	Malvaceae	Cotton plant	Afaimonikonimora, Sikinimini	IFE17920	Herb	5	0.79
Sida acuta Burm. F.	Malvaceae	Wireweed	Osepotu	IFE17920 IFE17868	Herb	5	0.07
Sida veronicifolia Lam.	Malvaceae	Heart leaf	Eesi ile	IFE17908	Herb	5	0.07
Theobroma cacao L.	Malvaceae	Cocoa	Koko	IFE17921 IFE17826	Shrub	25	0.07
Azadirachta indica A. Juss.	Meliaceae	Neem tree		IFE17820 IFE17839	Tree	49	0.70
Entandrophragma angolense	Menaceae	Neem tree	Dogoyaro	IFE1/039	Tree	49	0.70
D.C.	Meliaceae	Tiama mahogany	Ijebo	IFE17859	Tree	13	0.19
Khaya grandifoliola C. DC.	Meliaceae	Mahogany	Oganwo	IFE17922	Tree	54	0.77
Sphenocentrum jollyanum Pierr.	Menispermaceae	Red medicine	Akerejupon	IFE17867	Shrub	41	0.59
Triclisia subcordata Oliv.	Menispermaceae	Red rope	Kanranjongbon	IFE17830	Climber	5	0.07
Ficus exasperata Vahl	Moraceae	Sandpaper tree	Eepin, Ipin	IFE17837	Tree	39	0.55
Artocarpus altilis (Parkinson)							
Fosberg	Moraceae	Breadfruit	Gbere, Berefurutu	IFE17915	Tree	8	0.11
Moraceae; Ficus sur Forrsk.	Moraceae	Cape fig	Opoto	IFE17831	Tree	1	0.01
Moringa oleifera Lam.	Moringaceae	Moringa	Ewe igbale, Muringa	IFE17910	Tree	25	0.36
Musa paradisiaca L.	Musaceae	Banana	Ogede agbagba	IFE17892	Herb	29	0.41
Pycnanthus angolensis (Welw.) Warb.	Myristicaceae	African nutmeg	Akomu	IFE17906	Tree	26	0.37
Argemone mexicana L.	Papaveraceae	Mexican pricky weed	Egele	IFE17923	Herb	9	0.09
Parquetina nigrescens (Afzel.) Bullock	Periplocaceae	African parquentina	Ogbo	IFE17824	Climber	29	0.41
Peperomia pellucida (L.)	Piperaceae	Rat ear	Rinrin, Irinrin	IFE17865	Herb	26	0.37
Plumbago zeylannica L.	Plumbaginaceae	Ceylon leadwort	Inabiri	IFE17843	Herb	9	0.13
Bambusa vulgaris Schrad. ex	Poaceae	Bamboo	Oparun	IFE17869	Shrub	48	0.69
J.C. Wendl. Cymbopogon citratus (DC.)			•				
Stapf.	Poaceae	Lemon grass	Kooko oba, Ewe tii	IFE17847	Herb	30	0.43
Saccharum officinarum L.	Poaceae	Sugarcane	Ireke	IFE17884	Herb	8	0.11
Zea mays L.	Poaceae	Maize	Agbado	IFE17848	Herb	11	0.16
Securidaca longipedunculata	Polygalaceae	Violet tree	Ipeta	IFE17857	Tree	12	0.17
Fresen.			•				
Morinda lucida Benth.	Rubiaceae	Brimstone tree	Oruwo	IFE17860	Tree	42	0.60
Nauclea latifolia Sm.	Rubiaceae	African peach	Egbesi	IFE17875	Tree	31	0.44
Plukenetia conophora Mull Arg.	Rubiaceae	Walnut	Awusa	IFE17875	Climber	24	0.16
Citrus aurantifolia (Christm.) Swingle	Rutaceae	Lime orange	Orombo, Osan wewe	IFE17823	Shrub	66	0.94
Citrus sinensis L.	Rutaceae	Orange	Osan mimu	IFE17904	Shrub	57	0.81
Lecaniodiscus cupanioides		5 - 318-	Aka, Akika				
Planch.	Sapindaceae		•	IFE17842	Tree	8	0.11
Hannoa undulata Guill & Perr	Simaroubaceae	Hotoro	Orijin	IFE17871	Tree	28	0.40
Solanum dasyphyllum Schum & Thonn.	Solanaceae	Thorny eggplant	Mafowokan omo mi, igbagun , bobo awodi	IFE17886	Shrub	19	0.27
Solanum verbascifolium L.	Solanaceae	Potato tree	Yewuru	IFE17881	Shrub	17	0.24
Laportea aestuans (L.) Chew	Urticaceae	West Indian woodnettle	OlojongboduLapotia	IFE17866	Herb	21	0.30
Aframomum melegueta K. Schum.	Zingiberaceae	Grains of paradise	Ataare	IFE17862	Herb	21	0.30

Newly recorded vernacular names are written in bold texts. FC: frequency of citation; RFC: relative frequency of citation.

TABLE 2: Medicinal plants in Ile-Ife and their uses.

Plant name	Source	Part(s) used	Medicinal use(s) and mode of preparation with their individual use- reports	Nur	CII
Amaranthus spinosus	Wild	Leaf	Leaf paste is mixed with local soap and used to bath children having teething problem (6)	6	0.09
Crinum jagus	Cultivated Wild	Bulb	 The bulb is heated and squeezed to produce juice and honey is added and used for convulsion (23) Decoction of the bulb and <i>Xylopia aethiopica</i> is used for convulsion (18) The bulb is infused in water with alum to treat asthma (5) 	46	0.66
Anacardium occidentale	Cultivated Wild	Seed	Decoction of the seed is used to treat high blood pressure (10)	10	0.12
Mangifera indica L.	Cultivated Wild	Leaf, stem bark	Decoction of leaf and stem bark in fermented maize water is used for malaria (63) 1. Dried fruits are powdered with <i>Xylopia aethiopica</i> and mixed	63	0.90
Spondias mombin L.	Wild	Fruit, stem bark	with palm kernel oil to treat dandruff (13) 2. Decoction of the stem bark with potash is used to treat fibroid (20)	33	0.47
Xylopia aethiopica	Wild	Fruit	 Decoction of fruit is taken for gonorrhea (41) Powdered fruit is mixed with sulphur and added to cream to treat skin diseases (22) 	63	0.90
Alstonia boonei	Wild	Stem bark	 Decoction of the bark is drunk for malaria (40) Bark is infused in palm wine and drunk to treat malaria (22) The stem bark is infused in local gin and rubbed on the body to treat measles (31) 	93	1.33
Calotropis procera	Cultivated	Leaf, latex	 The latex is applied topically for boil (46) Leaf is macerated in water and drunk to treat measles (19) The latex is applied to aching tooth (37) 	102	1.46
Rauvolfia vomitoria	Wild	Leaf, stem bark, root	 Stem bark is infused in alcohol to treat pile and backache (31) Decoction of the leaf and root is used to treat yellow fever (16) Powdered dry root is swallowed with water to treat insomnia (22) 	69	0.99
Anchomanes difformis		Tuber	The tuber is cut, infused in water, and taken to treat stroke (7)	7	0.10
Caladium bicolor	Cultivated Wild	Leaf	Maceration of leaf in fermented maize water is used to treat stomach ulcer (11)	11	0.16
Elaeis guineense	Cultivated Wild	Root	Decoction of the root with potash is used to treat hernia (13)	13	0.19
Ageratum conyzoides	Wild	Leaf	 Leaf juice is applied to minor wound to stop bleeding (43) Whole plant decoction is used to bath baby to prevent measles (17) Maceration of the leaves with the fruit juice of <i>Citrus aurantifolia</i> 	69	0.99
			is used to treat female infertility (9)		
Bidens pilosa	Wild	Leaf	Decoction of leaf is taken for rheumatism (12)	12	0.17
Chromolaena odorata	Wild	Leaf	 Leaf maceration is used for diarrhea (22) Leaf maceration is used for malaria (56) 	78	1.11
Melanthera scandens	Wild	Leaf	Leaf maceration is used for diarrhea (16) 1. Leaf is macerated in water to treat diabetes (43)	16	0.23
Vernonia amygdalina	Cultivated	Leaf	2.Leaf juice is mixed with palm oil and drunk to treat measles (52)3. The leaf is squeezed and stuffed in the nostrils to control epistaxis (21)	116	1.66
Kigelia africana		Fruit, root	 Decoction of the fruits is used for convulsion (25) Infuse in water and salt for dizziness (31) Dried root is grinded and mixed with palm oil to treat dizziness (23) 	88	1.26
Newbouldia laevis	Wild	Leaf	4. Infusion of the root in palm wine is used to treat yellow fever (9) 1. Decoction of stem bark is used for hypertension (35) 2. Decoction of leaves and fruits of <i>Citrus aurantifolia</i> is used to treat yellow fever (15)	50	0.71
Bixa orellana	Wild	Leaf	 Leaf juice is used for eczema (23) Decoction of the leaf, <i>Citrus aurantifolia</i>, and fermented maize water is used to treat malaria (12) 	35	0.50
Heliotropium indicum	Wild	Leaf	Decoction of the leaf is taken to treat skin diseases (18)	18	0.26

Table 2: Continued.

Plant name	Source	Part(s) used	Medicinal use(s) and mode of preparation with their individual usereports	Nur	CII
Ananas comosus		Fruit	1. Decoction of fruit is taken for gonorrhea (29) 2. Decoction of unripe fruit is used to ease difficult labor (11) 1. Cold water infusion of the fruits is used for malaria (26) 2. Description of unripe fruit is used to ease difficult labor (20)	40	0.57
Carica papaya	Cultivated Wild	Leaf, fruit, root	 Decoction of unripe fruit is used to ease difficult labor (39) Decoction of the root and root of <i>Parkia biglobosa</i> (Jacq.) R.Br. Ex G.Don. is used to treat malaria (19) Loof is proceeded with 7UD driple to treat trabeid (21) 	89	1.27
Garcinia kola	Cultivated		4. Leaf is macerated with 7UP drink to treat typhoid (31) 1. Fruits are chewed for cough (51) 2. Powerting of the great and the whole is said for each (24)	75	1.07
Cnestis ferruginea	Wild Wild	bark Fruit	2. Decoction of the root and stem bark is used for cough (24) Fruits are chewed and then applied to snakebite wounds (4)	4	0.06
kalanchoe pinnata	Cultivated Wild	Leaf	Decoction of leaf with salt water is used to treat cough (2)	2	0.03
Adenopus breviflorus	Wild	Fruit	Decoction of fruit and leaves of <i>Newbouldia laevis</i> is used to treat measles (14) 1. Leaves are macerated in local gin and drunk for gonorrhea (16)	14	0.20
Citrullus colocynthis		Leaf, pod, fruit	 Pod is cut into pieces and infused in local gin with <i>Allium sativum</i> to treat pile (25) Decoction of the fruit, fruits of <i>Ananas comosus</i>, <i>Citrus aurantifolia</i>, <i>Xylopia aethiopica</i>, and potash is taken to treat gonorrhea (9) 	50	0.71
Luffa cylinderica	Wild	Fruit	Fresh fruits are heated then squeezed to produce juice which is topically applied to stretch marks (29) 1. Leaf is macerated in water to treat pile and also used as	29	0.41
Momordica charantia	Wild	Leaf	aphrodisiac (35) 2. Macerate with water and salt for syphilis (17)	87	1.24
Telfaria occidentalis	Cultivated	Leaf	3. Macerate in water and salt and drink to treat stomach ache (35) Maceration of leaf is mixed with malt drinks to improve blood level (69)	69	0.99
Euphorbia lateriflora	Cultivated Wild	Leaf, latex	 Latex is applied to whitlow (11) Leaf is macerated and used to bath to treat skin diseases (9) 	20	0.29
Alchornea cordifolia	Wild	Fruit	Fruits are chewed to treat cough (3)	3	0.04
Bridelia ferruginea	Wild	Stem bark	The dried bark is grinded and mixed with the fruit juice of <i>Citrus aurantifolia</i> to treat typhoid (14)	14	0.20
Euphorbia hirta	Wild	Whole plant	Whole plant juice is applied to fresh wound especially cuts (3) 1. Macerate in salt water and drink for dysentery (9)	3	0.04
Jatropha curcas	Cultivated	Leaf	2. Leaf is macerated and mixed with local chalk and taken orally to prevent miscarriage (30)	39	0.56
Jatropha gossypiifolia	Cultivated	Leaf	 Leaf is macerated in water to treat gonorrhea (19) Leaves are macerated in water and drunk to prevent difficult labor (23) 	42	0.60
Jatropha multifida	Cultivated Wild	Leaf stalk	Leaf stalk is used to wash tongue for coated tongue (9)	9	0.13
Phyllanthus amarus	Wild	Whole plant	1. Decoction of whole plant is used for fever (19) 2. The whole plant is cut into pieces and infused in the fruit juice of <i>Citrus aurantifolia</i> and used as aphrodisiac and to treat backache (29)	48	0.68
Abrus precatorius	Wild	Leaf	The leaves are chewed to treat cough (23)	23	0.33
Mucuna pruriens	Wild	Leaf	 Leaf maceration is taken as blood supplement (44) Leaf maceration is used to treat measles (31) Young leaves are macerated in voter mixed with self-end used 	75	1.07
Senna alata	Cultivated Wild	Leaf, inflorescence	 Young leaves are macerated in water, mixed with salt, and used for skin diseases (38) Leaves are powdered, mixed with sulphur, alum, and any cream, and used for skin diseases (33) Leaves are macerated in water, and potash is added and drunk for pile (13) Inflorescence is dried and powdered with potash to treat female 	109	1.56
Senna hirsuta	Wild	Leaf	infertility (25) Leaf is pounded and added to the fruit juice of <i>Citrus aurantifolia</i> to treat typhoid (17)	17	0.24

Table 2: Continued.

Plant name	Source	Part(s) used	Medicinal use(s) and mode of preparation with their individual usereports	Nur	CII
Senna siamea	Cultivated Wild	Leaf, stem bark	Decoction of leaf and bark is used for malaria (29)	29	0.41
Tetrapleura tetraptera	Cultivated Wild	Leaf, seed	 Leaf is macerated and alum is added to treat cough (23) Dried seeds are powdered and mixed with cold pap to treat stroke (7) 	30	0.43
Anthocleista djalonensis	Wild	Stem bark, root	 Decoction of the stem bark is used to treat malaria (39) Decoction of the root and leaves of <i>Phyllanthus amarus</i> is used to treat pile (31) 	70	1.00
Irvingia gabonensis	Cultivated Wild	Leaf	Macerate with leaf of <i>Hibiscus</i> spp. to treat gonorrhea (18)	18	0.26
Ocimum gratissimum	Cultivated	Leaf	 Leaf juice is applied to fresh wound (43) Leaves are macerated in water and drunk to treat malaria (60) 	103	1.47
Persea americana	Cultivated Wild	Leaf	 Decoction of the leaf is taken to treat stroke (29) Decoction of the leaf is used to treat high blood pressure (31) Infusion of the bulb in alcohol is used to treat pile (32) 	60	0.86
Allium sativum	Cultivated Wild	Bulb	2. The bulbs are eaten to treat stomach ulcer (53) 3. Infusion of the bulbs in fruit juice of <i>Citrus aurantifolia</i> is used to treat hypertension (22)	107	1.53
Corchorus olitorius	Cultivated	Leaf	 Leaves are cooked without salt to treat measles (24) Leaves are macerated in cold water and drunk during difficult labor (18) 	42	0.60
Gossypium hirsutum	Cultivated Wild	Leaf	 Decoction of leaf is used for malaria (51) Decoction of the leaf and leaf of <i>Citrus aurantifolia</i> is used as blood tonic (31) 	82	1.17
Hibiscus spp.	Wild	Leaf	Macerate the leaf together with leaves of <i>Ageratum conyzoides</i> and <i>Irvingia gabonensis</i> and taken to treat gonorrhea (5)	5	0.07
Sida acuta	Wild	Leaf	Leaves are macerated in local gin and drunk to treat syphilis (5)	5	0.07
Sida veronicifolia	Wild	Leaf	Leaf is macerated in water to treat pile (5)	5	0.07
Theobroma cacao	Cultivated Wild	Leaf	Decoction of the leaf and seeds of <i>Sorghum bicolor</i> (L.) Moench is used as blood tonic (25)	25	0.36
Azadirachta indica	Cultivated Wild	Leaf	Decoction of the leaf and leaf of <i>Cymbopogon citratus</i> is taken to treat malaria (49)	49	0.70
Entandrophragma angolense	Wild	Stem bark	Decoction of the bark is used to treat malaria (13)	13	0.19
Khaya grandifoliola	Wild	Leaf, stem bark	 Decoction of leaf and stem bark is used for rheumatism (17) Decoction of stem bark is used to treat yellow fever (47) Decoction of the bark is used to treat malaria (49) Infusion of the bark in water is taken to treat skin diseases (21) 	134	1.91
Sphenocentrum jollyanum	Wild	Root, stem bark	1. Dried root is powdered and mixed with pap to treat typhoid (38) 2. Stem bark is dried and powdered and taken with pap to treat stomach ache (29)	67	0.96
Triclisia subcordata	Wild	Root	Powdered dry root is mixed with black soap and used to wash the breast in cases of breast cancer (5) 1. Decoction of leaf is used for high blood pressure (31) 2. Leaves are macerated and potash is added and taken for syphilis	5	0.07
Ficus exasperata	Wild	Leaf, latex	(3) 3. Leaves are macerated with the leaves of <i>Vernonia amygdalina</i> and used as aphrodisiac (23) 4. The latex is mixed with palm oil and sugar to treat cough (11)	68	0.81
Artocarpus altilis	Cultivated Wild	Root, stem bark	Decoction of root and stem bark is used for dizziness (8)	8	0.11
Ficus sur	Wild	Leaf	Leaf is macerated in water and drunk to cleanse blood (1)	1	0.01
Moringa oleifera	Cultivated Wild	Root, stem bark	 Decoction of the root, fruits of <i>Citrus aurantifolia</i>, and potash is used to treat syphilis (19) Dry stem bark is powdered with local chalk, mixed with local gin, and used as first aid of any ailment (9) 	28	0.40

Table 2: Continued.

			Medicinal use(s) and mode of preparation with their individual use-		
Plant name	Source	Part(s) used	reports	Nur	CII
Musa paradisiaca	Cultivated Wild	Fruit, stem	 Unripe fruit is cooked and eaten for diabetes (19) Decoction of the stem and leaves of <i>Ficus exasperata</i> is used to treat hypertension (11) Unripe dry fruit is powdered and mixed with cold pap and taken to treat male impotence (6) 	36	0.51
Pycnanthus angolensis	Wild	Leaf, stem bark	hypertension (21)	35	0.50
Argemone mexicana	Cultivated Wild	Leaf	 Leaves are macerated in water used to bath and drunk for measles Decoction of leaf in fermented maize water is used to treat yellow fever (10) 	9	0.09
Parquetina nigrescens Peperomia pellucida	Wild Wild	Leaf Leaf	Maceration of leaf is mixed with milk to improve blood level (29) Leaf juice is applied to boil (26)	29 26	0.41 0.37
Plumbago zeylanica	Wild	Root	Root is powdered with <i>Mondia whitei</i> (Hook. F.) Skeels and mixed with food used as aphrodisiac (9)	9	0.13
Bambusa vulgaris	Wild	Leaf	 Decoction of leaf is used for hypertension (29) Decoction of the leaf and fruits of <i>Citrus aurantifolia</i> is used to treat malaria (41) 	70	0.10
Cymbopogon citratus	Cultivated	Leaf	Decoction of the leaf and fruits and leaves of <i>Citrus aurantifolia</i> is used to treat malaria and yellow fever (30)	30	0.43
Saccharum officinarum Zea mays	Cultivated Cultivated	Leaf, stem Inflorescence	Decoction of the leaf and stem is used to treat malaria (18) Decoction of the inflorescence is used for measles (11)	8 11	0.11 0.16
Securidaca longipedunculata	Wild	Root	Dried root is powdered with seeds of <i>Aframomum melegueta</i> K. Schum. and swallowed for diabetes (12)	12	0.17
Morinda lucida	Cultivated Wild	Leaf, stem bark	 Leaf is macerated in water to treat diabetes (19) Decoction of leaf and stem bark is used for malaria (40) 	59	0.84
Nauclea latifolia tree	Wild	Leaf, stem bark, root	 Decoction of bark is drunk to treat malaria (26) Decoction of the leaf, root, and stem bark is used to treat insanity 	44	0.63
Plukenetia conophora	Wild	Fruit	3. Decoction of the leaf is used to treat pile (13) Decoction of the fruits and cook fruits are used to treat snakebites (24)	24	0.16
Citrus aurantifolia	Cultivated Wild	Fruit	 Decoction of fruit is taken for gonorrhea (7) Fruits are infused in water to treat malaria (55) Juice from the fruit is used to treat indigestion, stomach ache, and vomiting (58) 	120	1.71
Citrus sinensis	Cultivated Wild	Leaf, stem bark	Decoction of the leaves and stem bark is used to treat malaria (57)	57	0.81
Lecaniodiscus cupanioides	Wild	Root	Decoction of root is taken for menstrual pains (8)	8	0.11
Hannoa undulata	Cultivated Wild	Leaf	Leaf juice is rubbed on affected area to treat skin disease (28)	28	0.40
Solanum dasyphyllum	Cultivated Wild	Leaf	Leaf is powdered with seeds of <i>Xylopia aethiopica</i> , mixed with local soap, and used to bath for measles (19)	19	0.27
Solanum verbascifolium	Wild	Leaf	Maceration of leaf in fruit juice of <i>Citrus aurantifolia</i> is used to treat female infertility (17)	17	0.24
Laportea aestuans	Wild	Leaf	Leaf is powdered and mixed with shea butter, rubbed on affected area to treat skin diseases (21)	21	0.59
Aframomum melegueta	Cultivated Wild	Seeds	Powdered seeds are mixed with palm oil to treat stomach ache (21)	21	0.30

Numbers in parentheses represent individual number of use-reports for each use. Nur: total number of use-reports for each plant species; CII: Cultural Importance Index.



Figure 2: Continued.



FIGURE 2: Continued.




FIGURE 2: Some of the recorded medicinal plants: (a) Rauvolfia vomitoria, (b) Senna alata, (c) Crinum jagus, (d) Kigelia africana, (e) Peperomia pellucida, (f) Solanum verbascifolium, (g) Cnestis ferruginea, (h) Ageratum conyzoides, and (i) Jatropha multifida. Photos by Yusuf Ola Mukaila.

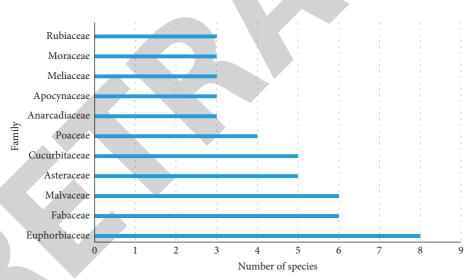


FIGURE 3: Plant families with the highest number of medicinal plants.

common because of their availability all-round the year [31] and the fact that it has several parts that may be considered for use as medicine.

3.3. Plant Parts Used. The parts of the plants used for these medicinal prescriptions include leaf, root, stem bark, seeds, fruits, inflorescence, latex, leaf stalk, pod, tuber, bulb, and sometimes the whole plant. The leaves of 55 of the recorded plant species were recommended for various herbal preparations thus making it the most used part (Figure 4). The prevalence of leaf as the most used plant part was recorded in some other literature studies [6, 32, 33], and this has been

attributed to ease of access to the leaf than other parts [34] and not necessarily the superior effectiveness of the leaves [35]. The use of leaf has also been reported to favour conservation as regeneration of leaf is easier than most of the other parts [26]. Other parts that have relatively high mention were the stem bark mentioned 19 times followed by root and fruit cited 14 times each.

3.4. Mode of Preparation. There were 150 responses in total for the mode of preparations, 56 of which recommended a decoction of the plant materials making decoction the most preferred mode of preparation, followed by maceration (37)

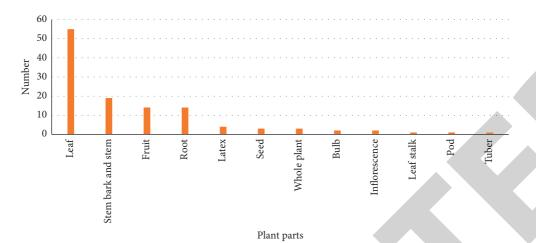


FIGURE 4: Plant part used for the herbal preparation.

times) and powdering (17 times). Other modes of preparation include leaf paste, juicing, cooking, infusion, pounding, direct application (mostly for plant latex), and chewing (Figure 5). The frequency of decoction as the most used mode of preparation has been reported in many literature studies [26, 28, 36]. The informants/collaborators preferred this method because it is thought to be able to extract the content of the herb better and faster though this may not be scientifically true as infusion was reported to preserve volatile and medicinal substances which may get lost during boiling [28]. Noticeably, methods such as chewing, juicing, and direct application are mostly used for ailments such as snake bites and cuts which could be related to the urgency of such ailments. There are instances where the plants are used in combination with other plants (polyherbal recipe) like in the treatment of hypertension with the decoction of the stem of Musa paradisiaca and leaves of Ficus exasperata while in some cases they are combined with nonplant materials such as salt, honey, sulphur, chalk, or potash. However, the informants/collaborators did not give information on whether polyherbal formulas are more effective than those with individual plants. However, it has been reported that synergism of phytochemicals in polyherbal formulas elicits a significant phytotherapeutic efficacy when compared with those with individual plants [37, 38].

3.5. Ailments Treated with Medicinal Plants in Ile-Ife. Medical conditions treated with the mentioned medicinal plants are listed in Table 3. This list is based on the perception of similar ailments in the community because virtually the same group of plants is used for ailments that are thought to be similar. Table 3 shows that treatment of illnesses with medicinal plants is not restricted to minor ailments though some very serious medical conditions are referred to hospitals even by the traditional healers. It is also a common practice to discontinue hospital treatment after a while and complete the treatment with herbal medicines mostly due to financial issues. It is noteworthy that the perception of disease by some of the informants/

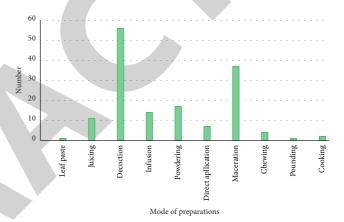


Figure 5: Mode of preparation of the herbal remedies.

collaborators is different from the medical perception and this sometimes guides their choice of plant. For example, an informant/collaborator explained that to prescribe medicinal plants for diabetes, the plant must have bitter taste since diabetes is believed to be caused by excess sugar and it can be countered by any bitter-tasting medicinal plant.

The most common ailment in Ile-Ife is fever with 1012 use-reports, followed by skin diseases with 314 use-reports. This is corroborated by the fact that 39% of Nigerian deaths are linked to fever of all kinds [39]. It is important to note that some of the remedies prescribed have some silent spiritual undertone, and a typical example is in the treatment of gonorrhea with the decoction of the fruits of *Citrullus colocynthis*, *Ananas comosus*, *Citrus aurantifolia*, *Xylopia aethiopica*, and potash. Informants/collaborators maintained that these materials must be arranged in the pot, respectively, starting with *Citrullus colocynthis* and that water from the pot must not pour out of it while cooking else the preparation loses its potency. This is not uncommon as it has been reported that the herbal healing system contains inherent spiritual belief called shamanism [40].

3.6. Relative Frequency of Citation (RFC). In this study, the RFC value was as low as 0.01 (Ficus sur) and as high as 0.99

Table 3: Summary of ailments treated with medicinal plants in Ile-Ife based on the number of use-reports for each medical condition.

Medical conditions	Main plants used (use record, STI, FL)	Total number of plants used	Total use records	F_{IC}
	Khaya grandifoliola (98, 0.10, 153.1)			
	Carica papaya (88, 0.09, 144.3)			
Fevers (malaria, typhoid, and yellow fevers)	Mangifera indica (63, 0.06, 100.0)	25	1012	0.98
	Alstonia boonei (62, 0.06, 129.2)			
	Ocimum gratissimum (60, 0.06, 96.8)			
	Senna alata (71, 0.23, 161.3) Calotropis procera (46, 0.15, 86.8)			
Skin diseases and boils	Luffa cylindrica (29, 0.09, 100)	12	314	0.96
OKIII discuses and bons	Hannoa undulata (28, 0.09, 100)	12	311	0.50
	Peperomia pellucida (26, 0.08, 100.0)			
	Phyllanthus amarus (49, 0.16, 89.1)			
	Momordica charantia (35, 0.12, 56.5)			
Pile, hemorrhoid, backache, and aphrodisiacs	Allium sativum (32, 0.11, 58.2)	12	301	0.96
The, hemorrhold, backache, and apmodistacs	Anthocleista djalonensis (31, 0.10,	12	301	0.50
	64.6)			
	Rauvolfia vomitoria (31, 0.10, 60.8)			
	Vernonia amygdalina (52, 0.23, 74.3)			
N. 1	Alstonia boonei (31, 0.14, 64.6)			0.01
Measles	Mucuna pruriens (31, 0.14, 60.8)	10	224	0.96
	Corchorus olitorius (24, 0.10, 70.6)			
	Solanum dasyphyllum (19, 0.08, 100)			
	Citrus aurantifolia (58, 0.28, 97.1)			
Stomach ache, stomach ulcer, indigestion, and	Allium sativum (53, 0.26, 96.4) Momordica charantia (35, 0.17, 56.5)			
vomiting	Sphenocentrum jollyanum (29, 0.14,	6	207	0.98
vointing	63.0)			
	Aframomum melegueta (21, 0.10, 100)			
	Telfaria occidentalis (69, 0.35, 100.0)			
	Mucuna pruriens (44, 0.22, 86.3)			
Blood tonics	Gossypium hirsutum (31, 0.16, 52.5)	6	199	0.97
	Parquetina nigrescens (29, 0.15, 100.0)			
	Theobroma cacao (25, 0.13, 100.0)			
	<i>Xylopia aethiopica</i> (41, 0.22, 74.5)			
	Ananas comosus (29, 0.15, 87.9)			
Sexually transmitted diseases	Citrullus colocynthis (25, 0.13, 66.8)	11	188	0.95
	Moringa oleifera (19, 0.10, 76.0)			
	Jatropha gossypiifolia (19, 0.10, 48.7)			
	Garcinia kola (75, 0.50, 138.9)			
Court	Abrus precatorius (23, 0.15, 100)	7	151	0.06
Cough	Tetrapleura tetraptera (23, 0.15, 88.5) Pycnanthus angolensis (14, 0.09, 53.8)	7	151	0.96
	Ficus exasperata (11, 0.07, 19.0)			
	Persea americana (60, 0.40, 176.5)			
	Newbouldia laevis (35, 0.23, 87.5)			
High blood pressure and stroke	Ficus exasperata (31, 0.21, 53.4)	6	150	0.97
8	Anacardium occidentale (10, 0.07,			
	100.0)			
	Vernonia amygdalina (43, 0.46, 61.4)			
Diabetes	Musa paradisiaca (19, 0.20, 65.5)	4	93	0.97
	Morinda lucida (19, 0.20, 45.2)			
	Carica papaya (39, 0.43, 63.9)			
Difficult labor	Jatropha gossypiifolia (23, 0.25, 59.0)	4	91	0.97
	Corchorus olitorius (18, 0.20, 52.9)			
Wounds	Ageratum conyzoides (43, 0.48, 87.8)	3	89	0.98
	Ocimum gratissimum (43, 0.48, 69.4)			
Famala infantility	Jatropha curcas (30, 0.37, 85.7)	4	01	0.00
Female infertility	Senna alata (25, 0.31, 37.9)	4	81	0.96
	Solanum verbascifolium (17, 0.21,100)			

Table 3: Continued.

Medical conditions	Main plants used (use record, STI, FL)	Total number of plants used	Total use records	F_{IC}
Convulsion	Crinum jagus (41, 0.62, 124.2) Kigelia africana (25, 0.38, 71.4)	2	66	0.99
Dizziness	Kigelia africana (54, 0.87, 154.3)			
Artocarpus altilis (8, 0.13, 100.0)	2	62	0.98	
Diarrhea and dysentery	Chromolaena odorata (22, 0.47, 38.6) Melanthera scandens (16, 0.34, 100)	3	47	0.96
*	Pycnanthus angolensis (21, 0.59,		40	0.00
Insomnia	80.8)	2	43	0.98
Toothache and infant teething problems	Rauvolfia vomitoria (22, 0.51, 43.1), Calotropis procera (37, 0.86, 69.8) Amaranthus spinosus (6, 0.14, 100.0)	2	43	0.98
Rheumatism	Khaya grandifoliola (17, 0.59, 26.6) Bidens pilosa (12, 0.41, 100.0)	2	29	0.96
Snakebite	Plukenetia conophora (24, 0.86, 100.0)	2	28	0.96
	Cnestis ferruginea (4, 0.14, 100.0),			
Epistasis	Vernonia amygdalina (21, 1.00, 100.0)	1	21	1.00
Fibroid	Spondias mombin (20, 1.00, 100.0)	1	20	1.00
Dandruff	Spondias mombin (13, 1.00, 100.0)	1	13	1.00
Hernia	Elaeis guineense (13, 1.00, 100.0)	1	13	1.00
Whitlow	Euphorbia lateriflora (11, 1.00, 100.0)	1	11	1.00
Coated tongue	Jatropha multifida (9, 1.00, 100.0)	1	9	1.00
Menstrual problem	Lecaniodiscus cupanioides (8, 1.00, 100.0)	1	8	1.00
Male infertility	Musa paradisiaca (6, 1.00, 100.0)	1	6	1.00
Asthma	Crinum jagus (5, 1.00, 15.2)	1	5	1.00
Breast cancer	Triclisia subcordata (5, 1.00, 100.0)	1	5	1.00
Insanity	Nauclea latifolia (5, 1.00, 100.0)	1	5	1.00

The most used species in the treatment of ailment's category is written in bold text.

(*Telfaria occidentalis*). This value may have been affected by the fact that some plants are very popular because they serve other important roles apart from medicinal. For example, the highest RFC value was recorded for *Telfaria occidentalis* used in only one disease category with several other substitutes, perhaps this high RFC is due to the fact that this plant is a widely eaten vegetable in the study area.

3.7. Cultural Importance Index (CII). Khaya grandifoliola has the highest CII of 1.91 followed by Citrus aurantifolia (1.71), Vernonia amygdalina (1.66), and Senna alata (1.56) while Ficus sur (0.01) had the lowest score. High CII values are a potential indicator of overexploitation [26], therefore, conservation steps should be taken on these plants, and it is also an indication that the plants have higher chances of being biologically active [20] and therefore should be considered for phytochemical and pharmacological screening.

3.8. Informant Consensus Factor ($F_{\rm IC}$). Informant Consensus Factor ($F_{\rm IC}$) is a quantitative analysis calculated to give an idea of the agreement among informants/collaborators that a plant or group of plants species can cure a particular disease category. Here, the $F_{\rm IC}$ seems to be very high for all cited ailments (all $F_{\rm IC}$ values lie between 0.9 and 1), while

this literarily means that there is a high probability that the cited plants can cure the respective diseases and it could also mean that the information has been derived and passed from a single source which leads to uniformity in the information provided. $F_{\rm IC}$ is also affected by large sample size; for example, there is a high probability of getting repeated information when the sample size is more than 50, and repeated information drives $F_{\rm IC}$ values close to 1. In the study by Nortje and Van Wyk [6], only 16 informants were considered, and some F_{IC} value was as low as 0, for a case where only one informant gave a remedy for a particular disease, notwithstanding, the value of 0 could quickly change to 1 if two informants gave the same plant as a remedy to the same disease, making F_{IC} values relatively unreliable in some cases. In fact, Nortje and Van Wyk [6] posited that in ranking diseases based on several quantitative analyses, F_{IC} values have a lower correlation in comparison to other quantitative analyses used.

3.9. Species Therapeutic Index (STI). Based on the number of use-reports, the most used species in the treatment of each ailment's category is written in bold text in Table 3. Species Therapeutic Index values usually range from 0 to 1. In this study, low STI value was observed for species in several ailments' category due to a lack of specificity of plant species

used to cure such ailments. For example, Khaya grandifoliola had the highest STI of 0.10 among several plants used for fever and it has been reported that majority of all the recorded ethnobotanical uses of K. grandifoliola have been for fever-related ailments while there is scientific evidence supporting its ethnobotanical use for this purpose [41]. Phyllanthus amarus had an STI of 0.16 being the highest among plants used for pile, hemorrhoids, backache, and aphrodisiac, and the extensive use of this plant in this category has been reported to be supported by scientific evidence [42]. Nevertheless, there are species with high STI (greater than 0.5); for example, Persea americana had an STI of 0.52 in treating high blood pressure while Garcinia kola with an STI of 0.60 is used to treat cough. Species such as Elaeis guineense, Euphorbia lateriflora, Lecaniodiscus cupanioides, Nauclea orientalis, Spondias mombin, and Triclisia subcordata have maximum STI of 1.00 being the only species recommended for the treatment of hernia, whitlow, menstrual problems, psychosis, fibroid, and breast cancer, respectively.

3.10. Fidelity Level (FL). While the STI compares the relative importance of a plant species in treating a particular ailment, the FL identifies the most preferred medicinal use of a species in comparison to its other uses. FL values traditionally can be up to 100% when there are low citations for a species or when the species is used in treating only one ailment. In this study, FL values are above 100% in few cases because the number of use-reports for the ailments surpassed the number of informants/collaborators since a plant can be used in different ways to treat an ailment. For example, Senna alata is used in two different ways to treat skin diseases and therefore has an FL value of 161%. Also, more than one species in an ailment category can have an FL value of 100% or above; likewise, a species with very low STI owing to few citations can have an FL value of 100% if it is used to treat only one ailment. In many cases, a corresponding high FL value with STI values was observed. For example, Khaya grandifoliola used for fever (153.1%, 0.10), Senna alata used for skin diseases (161.4%, 0.23), Telfaria occidentalis used as blood tonic (100%, 0.35), Persea americana used for high blood pressure (176.5%, 0.40), Garcinia kola used for cough (138.9%, 0.50), Carica papaya used for difficult labor (63.9%, 0.43), Crinum jagus used for convulsion (124.2%, 0.62), and Kigelia africana used for dizziness (154.3%, 0.87) all have the highest STI and FL values in their corresponding ailment categories.

3.11. Quantification of the Knowledge of Medicinal Plants in Ile-Ife. This was carried out using the matrix method proposed by DeBeer and VanWyk [17] to calculate the level of medicinal plant knowledge in the community (EKI) and estimate the popularity of each medicinal plant in the community (SPI). This method provides data that will serve as a means of comparison with other communities or with subsequent studies carried out in the same community years to come. In the case of subsequent studies in the same community, it will reveal if there is a loss in medicinal plant

knowledge (if the EKI becomes lower than previously recorded) and the rate at which this knowledge is lost can then be evaluated. It can also accurately measure the medicinal knowledge of informants/collaborators by helping them remember information that they would ordinarily have forgotten (showing them pictures of the plant). A matrix method is an important tool because it considers all levels of knowledge, i.e., recognition, naming, and medicinal use of plants [17]. Because we were not given permission to publish personal information of informants, letter codes have been used to represent each informant starting from AA to AY and BA to BY. The EKI for each informant has been calculated taking into consideration the three levels of knowledge (Table 4). The results give values ranging from 0.42 to 0.87 for all the informants. The overall average EKI for all informants is 0.57 which is higher in comparison to DeBeer and VanWyk (0.50) [17], Mhlongo and VanWyk (0.25) [27], and Nortje and VanWyk (0.52) [6]. This value is impacted by the fact that many food plants are used in medicines and therefore almost everyone recognizes and can give a name to them. Most of the herbalists and herb-sellers have a higher EKI than other regular people meaning that a substantial amount of the knowledge reside with these group of people. When asked how they are passing on the knowledge, most of them said they have no apprentice with a few having a maximum of two. Therefore, urgent documentation measures should be taken in other rural communities before this knowledge disappears. The SPI values usually range from 0 to 1. Just like the EKI values, the SPI values are impacted by the abundance of common weed and regular food plants in the inventory of medicinal plants. For example, Telfaria occidentalis has the highest SPI despite having only 69 usereports and a CII of 0.99, while Khaya grandifoliola with a CII of 1.91 and 134 use-reports did not feature in the top ten plants with the highest SPI. SPI for medicinal use of plant is therefore unreliable. It would be a more accurate measurement of the popularity of a species when considering the overall ethnobotany of a community. Another setback in this method is the possibility of misidentification; for example, in the course of this study, some informants/collaborators identified Citrullus colocynthis as Citrullus lanatus (Thunb.) Matsum. & Nakai due to the very close similarity in their fruits and leaves.

The following 20 plant species arranged according to their importance based on the quantitative analysis can be considered as the most important medicinal plant species in Ile-Ife: Citrus aurantifolia (RFC: 0.94, CII: 1.71, SPI: 0.97), Vernonia amygdalina (RFC: 0.91, CII: 1.66, SPI: 0.94), Khaya grandifoliola (RFC: 0.77, CII: 1.91, SPI: 0.79), Allium sativum (RFC: 0.79, CII: 1.53, SPI: 0.87), Ocimum gratissimum (RFC: 0.89, CII: 1.47, SPI: 0.82), Calotropis procera (RFC: 0.76, CII: 1.46, SPI: 0.77), Telfaria occidentalis (RFC: 0.99, CII: 0.99, SPI: 0.99), Carica papaya (RFC: 0.87, CII: 1.27, SPI: 0.71), Senna alata (RFC: 0.62, CII: 1.56, SPI: 0.63), Gossypium hirsutum (RFC: 0.79, CII: 1.17, SPI: 0.80), Mangifera indica (RFC: 0.90, CII: 0.90, SPI: 0.90), Alstonia boonei (RFC: 0.69, CII: 1.33, SPI: 0.66), Garcinia kola (RFC: 0.77, CII: 1.07, SPI: 0.81), Momordica charantia (RFC: 0.69, CII: 1.24, SPI: 0.71),

TABLE 4: Matrix of 87 medicinal plants and the result of 50 informants' knowledge about the medicinal plants.

8 8 8 8 8 8 8 8 8 8 8 8 8 8 8 8 8 8 8 8	
	ì
	1
oneennoneenneeneennnoennneeneeneeneeneen	š
٠	

n n n o n n n n n n n o o n n n n n n n	
n o n o o o o o o n n o n o o o o n o n	1
	i
	Total Control
	, ,
	3
~ ~ ~ ~ ~ ~ ~ ~ ~ ~ ~ ~ ~ ~ ~ ~ ~ ~ ~	
• • • • • • • • • • • • • • • • • • •	1
• • • • • • • • • • • • • • • • • • •	*Option
	2
n n n u = n n n n n n n n n n n n n n n	
T	
• • • • • • • • • • • • • • • • • • •	1
n « « « n n n n n « « n n n n » « o n « n « n n n n » « n n n » « n « n » n n » « » «	į.
• • • • • • • • • • • • • • • • • • •	Value
n n o o o n o o o n o o o o o o o o o	0.57
0 n n u = n u n n o n n = n o u n n = u n n n u = n n u u n n n u u n n n u u n u u u = = n n u u = n u u u n u u n n n u u n n n u u u n u u n n n u u u n u u u n u u u n u u u n u u u u u u u u u u u u u u u u u u u u	
	4
	1
	ď.
n n n e = n = n e n n o e n o e n e = n e n n e e n e e n e e n e e n e e n e e n e n e n n e n n e n n e n n e e n n e e n e e n e e n e e n e e e e e e e e e e e e e e e e e e e e	200
n a n a a a n a a - a a - a a a a a a a	100
• • • • • • • • • • • • • • • • • • •	
0 0 0 0 0 0 0 0 0 0 0 0 0 0 0 0 0 0 0	1
	1
	1
	2
	5
·	
·	į
n a n e e e e e e n e m e n e n e n e n n n n	1 2000
• • • • • • • • • • • • • • • • • • •	1014
- * * * 0 + 4 4 + 4 + 4 + 4 + 4 + 4 + 4 + 4 +	
- • • • • • • • • • • • • • • • • • • •	
6	
•	
·	į
	100
, , , , , , , , , , , , , , , , , , ,	200
- 	
· · · · · · · · · · · · · · · · · · ·	
	1
on on on one of the control of the c	Ampth (iii) was not use the us
restrictions of a constraint of the constraint o	Average EKI (m)
Achievement good and controlled to the controlled good and controlled good good and controlled good good good good good good good go	rerage E

3(1+2=3); if the informant recognizes the plant, knows one or more names and one or more use(s) = 6(1+2+3=6); on few occasions, the informant knows the plant and its use(s) but cannot give a name or forgot the name = 4(1+0+3=4); in some cases, the informant cannot recognize the plant or give a name to it and also has no medicinal use for it = 0.

Citrus sinensis (RFC: 0.81, CII: 0.81, SPI: 0.94), Chromolaena odorata (RFC: 0.81, CII: 1.11, SPI: 0.59), Bambusa vulgaris (RFC: 0.69, CII: 1.00, SPI: 0.77), Rauvolfia vomitoria (RFC: 0.73, CII: 0.99, SPI: 0.74), Kigelia africana (RFC: 0.50, CII: 1.26, SPI: 0.55), and Azadirachta indica (RFC: 0.70, CII: 0.70, SPI: 0.87).

4. Conclusion

Ethnobotanical knowledge is reported to be disappearing at alarming rates [43]. The present study revealed this to be true as many of the indigenes showed very little ethnobotanical knowledge during the exploratory phase. Notwithstanding, we were directed to people perceived by the indigenes to be more knowledgeable and most of them were elderly people, and some of whom confirmed the poor attitude of the indigenes towards traditional healing. This was attributed to the constant campaign by the government for people to visit hospitals and not traditional healers. They also added that people now only visit traditional healing homes if the ailment is thought to be spiritual. It has always been thought that the major reason for the loss of valuable ethnobotanical knowledge is because they are passed down orally and lost along the line [9, 43]; however, a few of our informants/ collaborators brought out books containing medicinal uses of plants during interviews. They attributed the loss of medicinal ethnobotany of Ile-Ife to radical religious ideology and nonchalant attitude of the present generation. In view of this, the need to systematically record our indigenous knowledge of plants cannot be overemphasized. Despite the traditional and cultural status of Ile-Ife among the Yorubas, the ethnobotany of Ile-Ife has until now remained unrecorded and this study has shown that there are at least 87 medicinal plants used in Ile-Ife. There are also some nonplant materials used in combination therapy which include honey, chalk, salt, potash, sulphur, and alum. It is worthy of note that the perception of ailments is different from the medical perception, and it is encouraged that this should be studied further. Using several quantitative analyses, 20 medicinal plants have been identified to be the most important in the ethnomedicine of Ile-Ife, and this will correlate with possible overexploitation of these species and therefore conservation steps must be taken. The matrix method has been used to quantify the ethnobotanical knowledge of the community, being the first time, this is used in the country, and it will serve as a standard of comparison when subsequent studies are carried out in other parts of the country. During the course of this study, there were occasional mentions of other ethnobotanical uses of the plant including ritual uses and crafts. While studies on other ethnobotanical uses of plants in Ile-Ife, Nigeria, are imperative, global comprehensive records of botanicals, to preserve both the indigenous knowledge and have holistic details of their ethnobotanical uses, is recommended.

Data Availability

The data used to support the findings of this study are included within the article.

Conflicts of Interest

The authors declare no conflicts of interest.

Authors' Contributions

This manuscript is part of YOM MSc research work. AAA, OTO, and SS supervised and conceptualized the study. YOM and IO conducted the fieldwork, collected the data, and carried out the herbarium work. YOM and AAA wrote the manuscript. All the authors read, commented, and approved the final submission.

Acknowledgments

The authors appreciate the local informants/collaborators for sharing their knowledge of medicinal plants and authorizing the publication of the same, and without them, this study would have been impossible. The authors would also like to thank Mr. Ademoriyo of the Obafemi Awolowo University Herbarium for assistance in the identification of the medicinal plants. Mr. A.A. Ajao also appreciates the ongoing support of the University of Johannesburg and Prof. Annah Moteetee of the Department of Botany and Plant Biotechnology, University of Johannesburg, South Africa. The assistance of the Directorate of Research and Postgraduate Support, Durban University of Technology, and National Research Foundation (NRF-research development grant for rated researchers, grant no. 120433), South Africa, to Dr. S. Sabiu is duly and thankfully acknowledged.

Supplementary Materials

Data relating to sociocultural variables (gender, age, educational background, occupation, and religion) of the informants are presented in the supplementary file (Supplementary Table 1). (Supplementary Materials)

References

- [1] World Health Organization, WHO traditional medicine strategy, World Health Organization, Geneva, Switzerland, 2002
- [2] M. S. Matsheta and F. M. Mulaudzi, The Perception of Traditional Healers of Cervical Cancer Care at GaMothapo Village in Limpopo Province, Inndlinga, UPSpace Institutional Repository, Pretoria, South Africa, 2008, http://hdl.handle.net/ 2263/41606.
- [3] A. Majid, H. Ahmad, Z. Saqib et al., "Exploring threatened traditional knowledge; ethnomedicinal studies of rare endemic flora from Lesser Himalayan region of Pakistan," *Revista Brasileira de Farmacognosia*, vol. 29, no. 6, pp. 785–792, 2019.
- [4] S. S. Kankara, M. H. Ibrahim, M. Mustafa, and R. Go, "Ethnobotanical survey of medicinal plants used for traditional maternal healthcare in Katsina state, Nigeria," *South African Journal of Botany*, vol. 97, pp. 165–175, 2015.
- [5] World Poverty Clock, https://worldpoverty.io/headline 2020. (accessed March 6, 2020).
- [6] J. M. Nortje and B.-E. Van Wyk, "Medicinal plants of the kamiesberg, namaqualand, South Africa," *Journal of Ethno*pharmacology, vol. 171, pp. 205–222, 2015.

- [7] N. Y. M. Naguib, "Organic vs chemical fertilization of medicinal plants: A concise review," *Advances in Environmental Biology*, vol. 5, no. 2, pp. 394–400, 2011.
- [8] P. R. Crane, S. Ge, D. Y. Hong et al., "The Shenzhen declaration on plant sciences," in *Proceedings of the XIX International Botanical Conference*, Shenzhen, China, September 2019, http://www.ibc2017.cn/Declaration/2017.
- [9] S. M. Erinoso and D. O. Aworinde, "Current outlook and future promise of ethnobotany in Nigeria: A review and personal observation," *African Journal of Plant Science*, vol. 12, no. 4, pp. 73–80, 2018.
- [10] E. O. Omisore, I. J. Ikpo, and G. E. Oseghale, "Maintenance survey of cultural properties in Ile-Ife, Nigeria," *Journal of Building Appraisal*, vol. 4, no. 4, pp. 255–268, 2009.
- [11] O. A. Ajala and A. M. Olayiwola, "An assessment of the growth of Ile-Ife, Osun State Nigeria, using multi-temporal imageries," *Journal of Geography & Geology*, vol. 5, no. 2, p. 43, 2013.
- [12] R. W. J. Keay, An Outline of the Nigerian Vegetation, Government Printer, Lagos, Nigeria, 3rd edition, 1959.
- [13] C. F. A. Onochie, "The Nigerian rainforest ecosystem: An overview," in *Proceedings of the Mab and Biosphere Workshop* on the Nigerian Rainforest Ecosystem, pp. 1–37, University of Ibadan, Estes Park, CO, USA, January 1979.
- [14] I. S. Kolawole, T. A. Alaga, S. A. Ogunyemi, O. S. Popoola, and M. O. Oloko-Oba, "Street mapping of ife metropolis, Osun state, Nigeria," *Journal of Geographic Information System*, vol. 08, no. 03, pp. 387–395, 2016.
- [15] M. A. Olatunde, I. O. Raimi, and A. I. Odiwe, "Impact of change in land use on soil CO₂ production in secondary lowland rainforest and *Tectona grandis* (L.) plantation in Ile-Ife, southwestern, Nigeria," *Ife Journal of Science*, vol. 15, no. 2, pp. 283–293, 2013.
- [16] International Society of Ethnobiology, International Society of Ethnobiology Code of Ethics, International Society of Ethnobiology, Bogor, Indonesia, 2006, http://ethnobiology.net/ code-of-ethics/2006.
- [17] J. J. De Beer and B.-E. Van Wyk, "An ethnobotanical survey of the agter-hantam, northern cape province, South Africa," South African Journal of Botany, vol. 77, no. 3, pp. 741–754, 2011.
- [18] J. Tardío and M. Pardo-de-Santayana, "Cultural importance indices: A comparative analysis based on the useful wild plants of southern cantabria (northern Spain)1," *Economic Botany*, vol. 62, no. 1, pp. 24–39, 2008.
- [19] V. Reyes-García, T. Huanca, V. Vadez, W. Leonard, and D. Wilkie, "Cultural, practical, and economic value of wild plants: A quantitative study in the Bolivian Amazon," *Economic Botany*, vol. 60, no. 1, pp. 62–74, 2006.
- [20] R. T. Trotter and M. H. Logan, "Informant consensus: a new approach for identifying potentially effective medicinal plants,," in *Plants in Indigenous Medicine and Diet: Bio-Be*havioral Approaches, pp. 91–112, Redgrave Publishing Company, New York, NY, USA, 1986.
- [21] J. Friedman, Z. Yaniv, A. Dafni, and D. Palewitch, "A preliminary classification of the healing potential of medicinal plants, based on a rational analysis of an ethno pharmacological field survey among Bedouins in the Negev Desert, Israel," *Journal of Ethnopharmacology*, vol. 16, no. 2–3, pp. 275–287, 1986.
- [22] J. Kayode, L. Aleshinloye, and O. E. Ige, "Ethnomedicinal use of plant species in Ijesa-land of Osun state, Nigeria," *Ethnobotany Leaflets*, vol. 12, pp. 164–170, 2008.
- [23] J. T. Mwine and P. Van Damme, "Why do Euphorbiaceae tick as medicinal plants? A review of Euphorbiaceae family and its

- medicinal features," *Journal of Medicinal Plants Research*, vol. 5, pp. 652-662, 2011.
- [24] P. Y. Mali and S. S. Panchal, "Euphorbia neriifolia L.: Review on botany, ethnomedicinal uses, phytochemistry and biological activities," Asian Pacific Journal of Tropical Medicine, vol. 10, no. 5, pp. 430–438, 2017.
- [25] D. S. M. Graciela, H. D. S. Rosa, A. D. J. Geraldo, and G. N. Germano, "Plants used by the rural community of Bananal, Mato Grosso, Brazil: aspects of popular knowledge," PLoS One, vol. 14, no. 1, Article ID e0210488, 2018.
- [26] A. Farooq, M. S. Amjad, K. Ahmad, M. Altaf, M. Abbasi, and M. A. Arshad, "Ethnomedicinal knowledge of the rural communities of Dhirkot, Azad Jammu and Kashmir, Pakistan," *Journal of Ethnobiology and Ethnomedicine*, vol. 15, no. 1, p. 45, 2019.
- [27] L. S. Mhlongo and B.-E. Van Wyk, "Zulu medicinal ethnobotany: New records from the Amandawe area of KwaZulu-Natal, South Africa," South African Journal of Botany, vol. 122, pp. 266–290, 2019.
- [28] A. A. Ajao, N. P. Sibiya, and A. N. Moteetee, "Sexual prowess from nature: A systematic review of medicinal plants used as aphrodisiacs and sexual dysfunction in sub-Saharan Africa," *South African Journal of Botany*, vol. 122, pp. 342–359, 2019.
- [29] K. S. Ahmad and S. Habib, "Indigenous knowledge of some medicinal plants of himalaya region, Dawarian village, neelum valley, azad Jammu and Kashmir, Pakistan," *Universal Journal of Plant Science*, vol. 2, no. 2, pp. 40–47, 2014.
- [30] H. Ahmad, S. M. Khan, S. Ghafoor, and N. Ali, "Ethnobotanical study of upper siran," *Journal of Herbs, Spices & Medicinal Plants*, vol. 15, pp. 86–97, 2009.
- [31] A. Tariq, S. Sadia, K. Pan et al., "A systematic review on ethnomedicines of anti-cancer plants," *Phytotherapy Research*, vol. 31, no. 2, pp. 202–264, 2017.
- [32] A. Moteetee, R. O. Moffett, and L. Seleteng-Kose, "A review of the ethnobotany of the basotho of Lesotho and the free state province of South Africa (south Sotho)," *South African Journal of Botany*, vol. 122, pp. 21–56, 2019.
- [33] M. A. Harami, O. J. Abayeh, M. O. Agho et al., "An ethnobotanical survey of Bauchi State herbal plants and their antimicrobial activity," *Journal of Ethnopharmacology*, vol. 99, pp. 1–4, 2005.
- [34] N. Sutjaritjai, P. Wangpakapattanawong, H. Inta, and I. Angkhana, "Traditional uses of leguminosae among the Karen in Thailand," *Plants*, vol. 8, no. 12, p. 600, 2019.
- [35] C. E. Aruwa, Y. O. Mukaila, A. A.-n. Ajao, and S. Sabiu, "An appraisal of antidotes' effectiveness: Evidence of the use of phyto-antidotes and biotechnological advancements," *Molecules*, vol. 25, no. 7, p. 1516, 2020.
- [36] J. R. S. Tabuti, C. B. Kukunda, and P. J. Waako, "Medicinal plants used by traditional medicine practitioners in the treatment of tuberculosis and related ailments in Uganda," *Journal of Eth*nopharmacology, vol. 127, no. 1, pp. 130–136, 2010.
- [37] S. Parasuraman, G. Thing, and S. Dhanaraj, "Polyherbal formulation: Concept of ayurveda," *Pharmacognosy Reviews*, vol. 8, no. 16, pp. 73–80, 2014.
- [38] M. S. Aslam, M. S. Ahmad, A. S. Mamat, Z. Muhammad, and F. Salam, "An update review on polyherbal formulation: A global perspective," *Systematic Review in Pharmacy*, vol. 7, no. 1, pp. 35–41, 2015.
- [39] F. Muhammad, J. H. Abdulkareem, and A. A. Chowdhury, "Major public health problems in Nigeria: A review," *South East Asia Journal of Public Health*, vol. 7, no. 1, pp. 6–11, 2017.
- [40] C. M. Cotton, Ethnobotany: Principles and Applications, British Library Catalouging in Publication Data, New York, NY, USA, 1996.

- [41] Y. O. Mukaila, A. A. Ajao, and A. N. Moteetee, "Khaya grandifoliola C. DC. (Meliaceae: sapindales): ethnobotany, phytochemistry, pharmacological properties, and toxicology," Journal of Ethnopharmacology, vol. 278, 2021.
- [42] C. C. Ogbuanu, S. N. Amujiogu, and E. Agboeze, "Recent advances to account for the efficacy of phytochemicals in hemorrhoid (pile) management," *Chemistry, Biology and Physical Sciences Academic Journal*, vol. 1, no. 3, pp. 1–8, 2019.
- [43] M. A. Butt, M. Ahmad, A. Fatima et al., "Ethnomedicinal uses of plants for the treatment of snake and scorpion bite in Northern Pakistan," *Journal of Ethnopharmacology*, vol. 168, pp. 164–181, 2015.

