
## Palaeodiversity of Agaricales: Evidence from Mushrooms and Mycophagous Beetles in Amber

We have been known exclusively from amber. Among them, two forms are from the Mesozoic, including the earliest mushrooms, *Palaeoagaracites antiquus* from 99-million-year-old Burmese amber, and the slightly younger *Archaeomarasmius leggetti* from New Jersey amber (about 90 million years old). The remaining three species are known from early Miocene Dominican amber, some 20-million-year-old. Evidence indicating the origin and early diversification of Agaricomycetes is very limited.

This landscape, however, was revised by a recent discovery by a team at the Nanjing Institute of Geology and Palaeontology, Chinese Academy of Sciences (NIGPAS). In their paper published in *Nature Communications* on 16<sup>th</sup> March, 2017, a group of researchers led by Prof. HUANG Diving reported a diversity of gilled mushrooms and mycophagous rove beetles from Burmese amber, revealing the latter belonged to Oxyporinae, modern members of which exhibit an obligate association with soft-textured mushrooms.

All the mushrooms they studied are very wellpreserved and can be grouped in four forms. A stalk and a complete intact cap containing distinct gills are




Diverse mushrooms in 99-million-year-old Burmese amber (Image by Cai *et al.*)



Ecological reconstructions of Cretaceous mushrooms and mycophagous beetles. (Image by Cai et al.)

visible in most of these amber mushrooms. The new discovery suggests a long-term evolutionary stasis of body form for at least 99 million years and highlights the palaeodiversity of mushrooms, pushing back the presence of agarics by at least 25 million years.



Diverse mycophagous oxyporine rove beetles (Image by Cai et al.)

More interestingly, the mouthparts of these early oxyporine rove beetles, including enlarged mandibles and greatly enlarged apical labial palpomeres with dense specialized sensory organs, match those of modern taxa and indicate a mushroom feeding habit of these beetles. The diverse and morphologically specialized oxyporine beetles had also appeared by the Early Cretaceous, some 125 million years ago. The finding displays an ancient ecological community assembling diverse mushrooms and beetles and established on specialized trophic interaction by this early date.

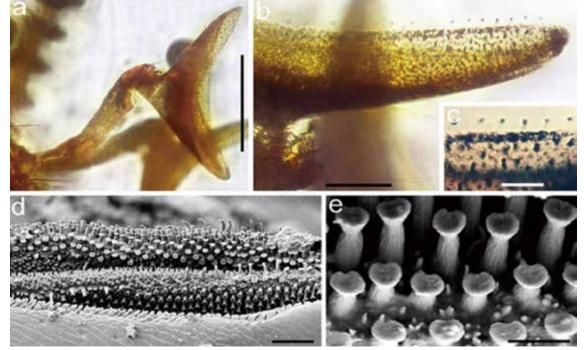
This study was jointly supported by the Chinese Academy of Sciences, the National Natural Science Foundation, the Natural Sciences Foundation of Jiangsu Province, and the Ministry of Science and Technology of China.

## Reference:

Chenyang Cai, R. A. B. Leschen, D. S. Hibbett, Fangyuan Xia, Huang Diying, 2017: Mycophagous rove beetles highlight diverse mushrooms in the Cretaceous. *Nature Communications* doi: 10.1038/ncomms14894

## Contact:

HUANG Diying dyhuang@nigpas.ac.cn Nanjing Institute of Geology and Palaeontology, Chinese Academy of Sciences



Details of mouthparts of extinct and extant mycophagous oxyporine rove beetles (Image by Cai et al.)