

# Intuitive, Efficient, and Convenient to the Core

Enhanced operability, fast 51/41-ppm output, breathtaking image quality, and convenient mobile access make the MX-5141N/4141N an ultra-productive document hub. For quick and easy document handling, the MX-5141N/4141N's 10.1-inch colour LCD touchscreen offers real-time image previews and intuitive editing via simple finger gestures. The MX-5141N/4141N also boasts a high-speed Duplex Single Pass Feeder and supports performance-boosting options for document finishing, Web browsing, and Sharp OSA (Open Systems Architecture). Other advantages include eco-friendly performance and multi-layered security functions—such as built-in data encryption and erasure by overwriting—that bring total peace of mind.



# **Breathtaking Image Quality**

Sharp's second-generation Mycrostoner-HG (High Grade) and an improved imaging system combine to allow the full spectrum of colour reproduction in crisp, sharp detail. The MX-5141N/4141N delivers fast, high-resolution copying and printing to render text documents, photographs, illustrations, maps, and graphs—including fine lines and small print—with breathtaking precision and clarity. And because the MX-5141N/4141N is so easy to operate, superb-quality images are always just a touch away.



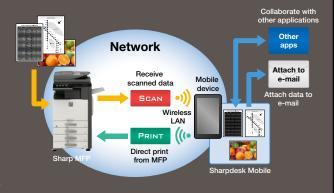
# **Enhanced Intuitive Operation**

Simple hand gestures and a 10.1-inch colour LCD touchscreen let even first-time users navigate the MX-5141N/4141N with ease. Thanks to multi-touch operation, two-finger pinch and spread gestures facilitate Web browsing and make it easy to shrink and enlarge images in Advanced Preview. Equally easy one-touch commands, such as flick, drag, and tap, provide quick onscreen access to MFP functions and ultra-smooth intuitive operation.



# Sharpdesk Mobile

As document demands increasingly move from out behind the desk to wherever business takes you, Sharpdesk Mobile\*—an easy-access mobile print/scan application that connects Sharp MFPs to popular mobile devices via a wireless LAN connection—can help you keep pace. Documents scanned on a Sharp MFP can be sent to a mobile device to preview and save. And documents saved on a mobile device can be printed out on the MFP, sent as e-mail attachments, or used in other applications. By combining the efficiency of Sharp MFPs and the convenience of mobile devices, Sharpdesk Mobile is adapting document usage to today's changing work styles.



\* Availability varies by country/region. For details, see the Sharpdesk Mobile support Web site: http://sharp-world.com/products/copier/docu\_solutions/mobile/sharpdesk\_mobile/



# **COPYING & NETWORK PRINTING**

# PRODUCTIVE

## Super-Efficient Colour and B/W Output 🗐 🕒





The MX-5141N/4141N delivers a fast output of 51/41 cpm/ppm\* in B/W and in full colour. And the first copy comes out in just

4.1/4.7 seconds in B/W and 5.7/6.7 seconds in full colour to save valuable time when performing multiple short-run jobs. \* A4 (8  $^{1}/_{2}$ " x 11"), long-edge feeding





MX-5141N MX-4141N

## Speedy Document Feeding



The MX-5141N/4141N comes standard with a highly efficient 150-sheet DSPF (duplex single pass feeder), which scans both pages of two-sided documents up to A3 (11 " x 17") in size in one pass. Doing away with the reversing circuit minimises paper misfeeds and vastly improves reliability. With a scanning speed of up to **85 opm**\* (one-sided) or **170 opm**\* (two-sided), the MX-5141N/4141N finishes even large projects quickly.

\* Originals per minute; when feeding A4 (8  $^{1}/_{2}$ " x 11") sheets

# **Built-In Stackless Duplex Module**





The MX-5141N/4141N can make two-sided copies and printouts using its built-in stackless duplex module, effectively reducing paper costs as well as saving filing space.

### Automated Finishing





The MX-5141N/4141N offers plenty of finishing options to suit a variety of workplaces and applications. For basic sorting/stapling of documents of up to 50 sheets, two types of handy finishers are available: the **space-efficient Finisher** can be added on without taking up much room, while the large-capacity Finisher has output trays that can hold up to 4,000 sheets. Saddle Stitch **Finishers** also come in two types: one has an output tray capacity of 1,000 sheets, while the other boasts a capacity of 4,000 sheets and can handle A3W (12" x 18") paper. In addition to basic sorting/stapling, both types of Saddle Stitch Finishers can fold/staple documents of up to 15 sheets to make completed booklets. Punch Modules, which punch holes in documents for easy filing, are available for each finisher.








Space-efficient Finisher

1.000-sheet Saddle

4.000-sheet Saddle Stitch Finisher

# Extra Paper Capacity





another paper tray filled with the same size paper, allowing you to do extra-large volume jobs without worry.

### A Range of Copy/Print Applications

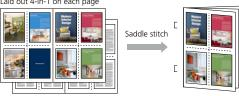
#### Multi Shot and Booklet Making





Thanks to Multi Shot, two to eight pages of a multi-page document can be copied and up to 16 pages can be printed onto a single sheet, reducing paper use. And with the optional Saddle Stitch Finisher, multiple sheets can be automatically centre-stapled together to make booklets.

Laid out 4-in-1 on each page



#### **Custom Images**



Customised images prepared by the user, such as a company logo stamp or a "TOP SECRET" watermark, can be used on copies.





Full-colour stamp Greyscale watermark

#### **Book Divide**





When copying or scanning a booklet or book, the Book Divide function separates the right and left (or the top and bottom) of a two-page spread and outputs each page in the original page order.

#### Image Positioning



With this function, a scanned image, such as a photo or an illustration, can be copied onto another document in a position specified by the user. The output can be confirmed beforehand using the Advanced Preview function on the LCD.



## Long-Paper (Banner) Printing\*



The optional Long Paper Feeding **Tray** accommodates extra-long paper up to 1,200 mm—expanding the range of print products to include panoramic pictures, large display-window ads, banner signs, and more.



\* Contact a Sharp customer representative for details on using this function.

(Image)

#### Supports Most Office Environments



The MX-5141N/4141N works with the latest and most commonly used versions of Windows®, Windows Server®, and Mac operating systems and network protocols—including IPv6—even in mixed OS environments. You get fast, powerful network printing via the 1000Base-T Gigabit Ethernet standard.





# SUPERB IMAGE QUALITY

# Improved Imaging System





Sharp thoroughly revamped its imaging process for the MX-5141N/4141N; now a high-performance processor, a new developer, and the second-generation Mycrostoner-HG (High Grade) combine to provide breathtaking image quality. The new toner expands the colour reproducibility range for a more natural rendering of clear blue skies, emerald green oceans, and other colour images. And the smaller particle size of the toner and the developer allows for reduced graininess and clear reproduction of fine lines, fine text, and halftone colours.

### **High-Resolution Output**





The MX-5141N/4141N delivers 600-dpi copying and razor-sharp 1,200-dpi printing—without sacrificing output speed. Digital smoothing technology enhances the print and copy resolution to the equivalent of **9,600 x 600 dpi** for incredibly smooth reproduction of fine lines. Fine-grained photographs, detailed illustrations and graphs, and small text come out crisp and clear.

# Easy, High-Quality Copying





Built to deliver automated, high-quality copying, the MX-5141N/ 4141N can reproduce maps with crisp, clear text and can remove unnecessary background colour from newspaper and magazine copies. Here's how it works: Auto Colour Mode analyses the contents of each page to distinguish between different components, such as photos and text, and then selects the appropriate copy mode for that page. Auto Colour Selection automatically determines whether a page is colour or B/W and then copies that page accordingly. And Auto Exposure automatically removes unnecessary background colour for clearer output.

# Adobe® PostScript® 3<sup>TM</sup>



The MX-5141N/4141N supports genuine Adobe PostScript 3 for better graphics handling.

# VERSATILE OPERATION

#### Direct Printing\*1



The MX-5141N/4141N can print PDF, TIFF, JPEG, XPS\*2, and other files without using the printer driver. And there's a USB port beneath its control panel, which comes in handy when printing data directly from USB memory devices—an indispensable function for users who are in a hurry or who want quick machine access without a PC.

- \*1: Direct printing may not support all PDF, TIFF, JPEG, and XPS formats.
- \*2: Direct XPS printing requires optional MX-PUX1



# Simultaneous Job Processing





The MX-5141N/4141N makes it easy to simultaneously carry out multiple jobs. Scanned documents can be copied and e-mailed at the same time. And documents can be simultaneously printed and faxed for ultra-convenient multitasking.



# Other Key Features

#### Heavy-Paper Handling



The MX-5141N/4141N can handle heavy paper up to 300 g/m², further expanding the range of printing applications.

#### Repeat Layout



Upgraded from the conventional Photo Repeat function, this function can repeat an entire page layout as a single image onto a single sheet.

### Auto Zoom for Irregular-Size Originals



With Auto Zoom, after the user specifies the required finished size of a copy, the MX-5141N/4141N will automatically calculate the appropriate ratio by which to reduce or enlarge an irregular-size original.

#### Layout Print



This function repeats an entire page layout as a single image. The user can specify whether or not to repeat the first page (cover page) of the document.

- Tab Copy / Tab Print can copy or print directly onto tabs on document separators and insert them into assigned positions.
- Multi-Page Enlargement divides an image onto separate sheets for copying/printing posters.
- Carbon Copy Print mode automatically outputs multiple printouts of the same data on plain and/or coloured paper; convenient for invoices and purchase orders.
- Form Overlay can store office document formatting such as letterheads and overlay contents in colour, eliminating the need for pre-printed paper.
- Barcode font compatibility (requires optional MX-PF10)
- Card Shot enables easy copying of both sides of a card (credit cards, ID cards, etc.) onto a single page.
- Colour Stamp labels your copies with page numbers, the date or text such as "Urgent" in up to four different colours.
- Book Copy is convenient for compiling copies of a book or bound originals into pamphlet format.



# **IMAGE SENDING**





## Fax:

# A3 Colour Network Scanning



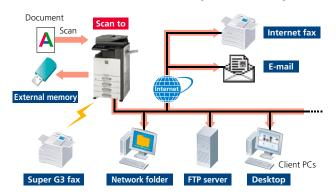
The MX-5141N/4141N works as a full-colour network scanner and supports as standard TIFF, PDF, PDF/A, encrypted PDF, compact PDF, JPEG, and XPS file formats. Scanned documents can be converted into **compact PDF** files to enable fast, high-volume transmission and save storage space. Enhanced scan performance improves the legibility of extremely fine text and allows vivid colour reproduction in scanned documents. Auto Colour Selection chooses the right mode for scanning originals containing both colour and B/W pages (see page 4). And five levels of sharpness and contrast control enable finely tuned adjustments for optimal image quality.

#### Multiple Distribution of Scanned Files 🗏 🔒





With just a few taps on the LCD touchscreen, you can choose different ways to distribute your scanned documents. Scan to E-mail sends documents as an e-mail attachment. Scan to FTP **Server** scans documents directly to an FTP server for storage. **Scan** to **Desktop** sends scanned documents directly to your PC desktop. Scan to Network Folder (SMB) sends files to a shared folder on a networked Windows-based PC. Scan to External Memory Device scans documents directly to USB memory devices. And Scan to Fax enables conventional faxing or Internet faxing.



#### **Home Directory**



The Home Directory function with user authentication allows users to designate a network folder as their own default scan destination, enabling easy data transfer. In addition to simplifying the scanning process, this handy function lets users scan and send large files that exceed the capacity of mail servers. It's so simple: after a user has logged on via user authentication and gone to the Image Send screen, the Home Directory function automatically selects the scan-destination folder.

#### One Scan/Multi Format





This function allows you to specify image resolution or colour for each mode of broadcasting employed. For example, when sending the same image data to both a fax and an e-mail destination, you can send a B/W version via fax and a full-colour version via e-mail.



# LDAP Support





Built-in LDAP (lightweight directory access protocol) support eliminates the need to enter or register full addresses. When you enter the first few letters of the recipient's name, the MX-5141N/ 4141N displays a list of possible matches from your company's LDAP server. Selected addresses can be stored to the MX-5141N/ 4141N's address book.

### **Drop Out Colour**



This function removes chromatic colour from a scanned image, reducing the data size for compact storage and enhancing the legibility of B/W text to improve the text recognition rate before OCR.

#### **Black Letter Emphasis**



When text-heavy documents are scanned, this function improves the legibility of B/W text while keeping the file size down. Text is scanned at high resolution while the rest of the document, including photos and illustrations, is scanned at a lower resolution.

#### Improved Address Book





With the MX-5141N/4141N's improved address book format, up to seven destinations, including e-mail addresses, fax numbers, and FTP addresses, can be displayed under each registered entry. For enhanced security, when registering an entry, you can select whether the information will be open to all MFP users or limited to only designated users or groups. And since only the viewable addresses for each logged-in user are displayed, the list of addresses is narrowed down, making address searches easier. Note: Contact a Sharp customer representative for details on activating this

#### PC-Fax/PC-Internet Fax



Directly send a document created on your PC to a recipient's fax machine via a phone line or the Internet without printing to paper. Save time and paper costs while retaining original document quality. Note: PC-Internet Fax requires optional MX-FWX1; PC-Fax requires MX-FX11.

#### Internet Fax



Economically send and receive faxes to and from other T-37compliant Internet fax machines via the Internet. Thanks to **Direct SMTP** support, outgoing Internet faxes do not go through your mail server, making transmission faster and cheaper. Note: Requires optional MX-FWX1.

#### Paperless Faxing with Inbound Routing



Paperless faxing with inbound routing lets you check incoming faxes via e-mail before printing them out. It can also forward incoming faxes to destinations—another fax/Internet fax machine, an FTP server, a network folder (SMB), or a PC desktop—specified for each sender. When fax data is transferred by file, the Inbound Routing function automatically attaches the fax sender's name (as registered in the MFP's address book) to the file, so recipients will know who sent the fax.

Note: PC-Internet Fax requires optional MX-FWX1; PC-Fax requires MX-FX11.

#### Fax Data Storage on MFP Hard Disk



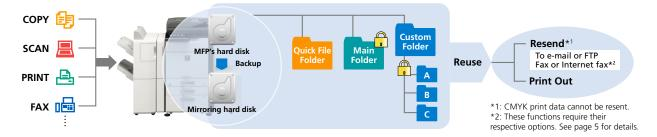
The MX-5141N/4141N automatically stores data from incoming and Internet faxes on its hard disk for easy confirmation and printing from a PC.

Note: PC-Internet Fax requires optional MX-FWX1; PC-Fax requires MX-FX11.

# **DOCUMENT MANAGEMENT**

# Document Management on the Hard Disk

You can save processed job data in designated folders on the MFP's hard disk, making it easy to instantly recall saved documents or jobs for printing and sending at a later time. This contributes greatly to efficient sharing and distribution of information in your business operations.



# **Quick Filing**

Up to **10,000 pages** or 1,000 files\*3 that have been copied, printed, scanned, or faxed can be stored by job on the hard disk in a Quick File Folder. You can easily reuse saved data without having to reload or rescan the original.

# **Advanced Filing Function**

Up to **20,000 pages** or 3,000 files\*<sup>3</sup> that have been copied, printed, scanned, or faxed\*<sup>4</sup> can be stored by job on the hard disk in up to 1,000 folders with customised names and locations. Enhanced security features require users to enter a 5- to 8-digit password to access secure folders, protecting your sensitive data. Storage options include Main Folder for workgroup sharing and Custom Folder for enhanced-security archiving.

- \*3: Storage capacity will vary depending on the type of document and the scan settings.
- \*4: For fax and Internet fax jobs, only transmitted data (not received faxes) can be saved in the Document Filing function.

## Easy Access to Stored Files

Documents stored on the hard disk can be quickly and easily searched and accessed from the control panel's LCD via thumbnail displays and file previews or through a Web browser.



| The contract | The

Thumbnail displays

Web access screen

#### File Combining

For more effective data utilisation, two files saved on the MFP's hard disk can be easily combined into one file.



#### PDFs for PC Browsing

Processed job data can be saved as PDF files for browsing and downloading on a PC.

# Easy Sharing of Application Files

To facilitate file sharing across the office network, the MX-5141N/4141N provides 120GB of hard disk storage space for folders. Each folder can hold up to 500 files created with applications such as Word and Excel® and saved in their original format

Note: It is advisable to back up data saved to the MFP's hard disk through use of the optional Mirroring Kit.



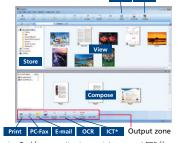
#### Mirroring Kit

To protect the enhanced data handling capability of the MFP's hard disk, which provides improved Document Filing functions and easy sharing of application files, the optional Mirroring Kit offers hard disk backup and peace of mind.

# Sharpdesk for Total Document Management

Sharpdesk is an original Sharp application that provides integrated desktop management of documents in over **200 file formats**, including scanned paper-based documents and those created with popular applications such as Word. With Sharpdesk, documents

can be organised, edited, searched, and distributed with simple drag-and-drop operation. Features include **thumbnail** viewing, **annotation** tools for paper-free proofreading, optical character recognition, the ability to combine different types of files into a single document, and more.



\* Image Compression Tool for converting images into compact PDF files

#### Sharp OSA Network Scanner Tool

This client-based scan-to-desktop option is the ideal document management system for small workgroups or offices that don't have servers. Sharp OSA Network Scanner Tool provides centralised scan/print user profiles to give everyone in the office easy one-touch scanning to their PC from any networked MFP—without complicated settings. Scanned documents can be quickly and easily printed, filed, previewed, shared, and stored to save time and improve document workflow. And Sharp OSA Network Scanner Tool automatically names PDF files based on scanned-document titles and can convert scanned

documents into text with the OCR engine to create searchable PDF

Note: Requires optional MX-AMX2.





# **MULTI-LAYERED SECURITY**

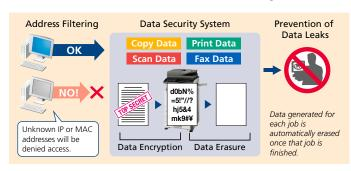
Designed to protect your business assets and bring you peace of mind, Sharp's industry-leading security solutions employ multiple levels of security functions—both standard equipped and optional—covering a broad range of network and data security needs. The MX-5141N/4141N safeguards sensitive data with powerful, enhanced security functions that eliminate the worry of unauthorised use and guarantee greater protection for your confidential information.

## **Data Encryption and Overwriting**

Digital copier/printers and MFPs retain large amounts of data generated from copy/print/scan/fax jobs in internal storage. To safeguard confidential data from unauthorised access, standard-equipped security features on the MX-5141N/4141N

automatically **encrypt** job data prior to saving it to internal storage. Once a job is finished, that encrypted data is **erased** via up to seven automatic overwrites. **Protection** of administrator/file/ folder passwords brings further peace of mind.

Note: Contact a Sharp customer representative for details on activating these security functions.



Attempted access from an unknown IP or MAC address will be denied, preventing unauthorised use. The MX-5141N/4141N also supports the IEEE 802.1X standard for port-based network access control, which blocks all access from unauthorised devices.

#### **User Authentication**

The MX-5141N/4141N prevents unauthorised use by requiring **passwords** for machine access. This safeguarded solution can register up to 1,000 users in **three access levels** as Administrator, User, or Guest and can designate to which function user authentication applies. The MX-5141N/4141N can, for example, be set to allow B/W copying by all users while restricting colour copying to designated users. And the MX-5141N/4141N works with an **external Active Directory server** to extend user authentication to multiple MFPs and a greater number of users.

#### **Encrypted PDF with Password Protection**

To prevent unauthorised viewing of confidential data, the MX-5141N/4141N enables scanned PDF data to be password protected and encrypted for transmission over the network. After transmission, viewers can gain access to the encrypted PDF only after re-entering the password.

#### SSL and IPsec Data Encryption

To ensure an extremely high level of network security, the MX-5141N/4141N employs **SSL** (secure sockets layer) and **IPsec** (IP security) data encryption technologies. SSL encryption prevents data leakage through the network when printing via IPP, browsing secure Web pages (HTTPS), or communicating via e-mail (SMTP and POP3) or FTP (FTPS). IPsec, an obligatory part of the IPv6 Internet protocol, encrypts and authenticates traffic between specified parties.

### Scan to Me Function

Scan to Me lets a logged-in authorised user send scanned data to his/her own e-mail address simply by pressing the start button. This eliminates the need to manually enter or select the address, thereby preventing documents from being sent to the wrong address.

# **Tracking Information Print**

Secure Network Access

The IP/MAC address filtering function provides highly secure

Only PCs that have either their IP address or MAC (media access

operation by restricting access to the MFPs on your office network.

This function prints the MFP user's name, the date, the MFP's serial number, job ID, and other specifics on printouts, making it possible to track documents and prevent data theft.



# Hidden Pattern Copy/Print

With this function, a watermark, such as "Confidential" or "Not for Copy," can be embedded onto a document. If that document is copied, the watermark will appear, alerting the user not to distribute it.

#### **Document Control Function (option)**

Document Control prevents unauthorised copying, scanning, faxing, and filing of confidential documents by embedding copy prevention data onto a document. When that data is detected, any unauthorised attempts to copy will be cancelled or will result in only blank-page output.

Note: Requires optional Data Security Kit. May not work for certain types of documents or paper.



#### **Data Initialisation**

The MX-5141N/4141N's initialisation function allows confidential information to be erased. Initialising an MFP when it's time to replace it prevents important resources, such as customer information and intellectual property, from leaking out and provides considerable peace of mind.



# **DEVICE MANAGEMENT**

### Web-Based System Settings

Administrators can manage every important setting—including user access and security as well as other controls and configurations—through a standard Web browser right from their desktops.

#### Remote Diagnosis

The MX-5141N/4141N can be monitored remotely through a Web browser, letting administrators handle tasks before they become problems. And when action or maintenance is required, the **E-Mail Status and Alert** function notifies administrators via timely e-mail alerts.

### **Network Utility Software**

**Sharp Remote Device Manager\*** (SRDM) gives administrators centralised control of their networked MFPs through a standard Web browser, making device cloning and other operations easier and more accessible.

\* Contact a Sharp customer representative for availability and other details.

#### **Remote Operation**

The Remote Operation function lets you display the MFP's main control panel on your PC screen, allowing you to operate every major function directly from your desktop.\* This function also enables the administrator to guide an MFP user through necessary procedures and allows remote MFP operation from a wheelchair.

\* Requires VNC application.



# EASE OF USE

#### 10.1-Inch Colour LCD Touchscreen

MFP operation has never been so intuitive, so easy. The MX-5141N/4141N's control panel features a wide, clear, WSVGA-resolution LCD touchscreen. Simple gestures—flick, drag, tap, and more—performed on the screen bring easy control of every document, function, and setting. And dual-touch pinch and spread gestures enable smooth Web browsing and effortless shrinking/enlarging of Advanced Preview images. For strain-free viewing, the MX-5141N/4141N's user interface employs a bold scalable font in sizes that vary in line with the content on display.

#### Mode Tabs

Mode tabs at the top of the screen make it easy to change job modes (copy, fax, document filing, Sharp OSA, etc.).



#### Customisable Screen

The Home screen can be customised for individual users by programming their most frequently used functions and settings,

creating **shortcut keys** for quick and easy access, and using logos, icons, background images, and other items prepared by the user. The **Enlarge Display** mode brings added readability.



#### Advanced Preview

The Advanced Preview function saves you time and effort by displaying scanned images on the LCD for confirmation and editing. Page layout and document finishes such as stapling can be checked before the documents are printed out. Previewed pages can be easily rotated, put in a different order, and deleted via tap-and-drag editing right on the LCD. You can even erase specific parts of a previewed page and insert blank pages.

#### **Action Panel**

The Action Panel appears on the right side of the touchscreen to guide you through operational procedures. The MFP intuits what actions to take next and the Action Panel displays shortcut keys and messages pertaining to those actions.



(Screen in Enlarge Display mode)



#### Other User-Friendly Features

### Universal Design

- The control panel can be **tilted** to five different angles\* for easy viewing, even from a wheelchair.
- \* Number of tiltable angles depends on type of optional finisher installed.
- Easy-grip handles allow the paper drawers to be grasped from the top as well as the bottom for easy opening and closing.

#### Retractable Keyboard (option)

A full-size retractable QWERTY keyboard slides out from beneath the control panel to make text input fast and easy.



# **ENVIRONMENT-FRIENDLY**

# Outstanding Energy Efficiency

To reduce power consumption, Sharp has applied its advanced technologies across all areas of this MFP, including the hardware, software, electrical system, and supplies. As a result, the MX-5141N/4141N boasts one of the lowest power consumption rates in its class.

• Sharp's belt fusing system shortens the MX-5141N/ 4141N's warm-up time to 30/28 seconds, contributing to reduced overall energy consumption.



Sharp's belt fusing system

- Based on prior usage patterns, the MX-5141N/4141N automatically determines the optimal length of time to let elapse before going into auto power shut-off mode, helping reduce overall power consumption. Shortly before auto power shut-off mode begins, a message appears\* on the LCD indicating that the MFP will soon shut down and giving users the option to continue operation.
- \* Contact a Sharp customer representative to activate this pop-up message function.
- Power ON/OFF Schedule function automatically turns the MX-5141N/4141N on or off according to time schedules set by the administrator.



• Before a print\*1/copy command is executed from the control panel, the **Eco Recommendation\***<sup>2</sup> function offers suggestions on environmentally friendly settings, helping



users achieve even greater eco-friendly operation.

- \*1: For printing Document Filing data and direct printing (FTP/SMB/USB). \*2: Contact a Sharp customer representative for details on activating this function.
- Eco Scan function saves energy by keeping the fusing system shut down during jobs that don't require the use of the fusing system, such as Image Sending and Document Filing.
- Second-generation Mycrostoner-HG has a **lower melting point** than conventional toner, allowing fusing to be carried out with less energy. It also offers a significantly lower consumption rate than conventional toner.
- For further energy savings, energy-efficient **LED lamps** are employed in the scan unit in place of conventional xenon lamps. A new ASIC (application-specific integrated circuit) also helps the MX-5141N/ 4141N deliver excellent performance and energy efficiency.





# **EXPANDABILITY**

### Sharp OSA\* (Open Systems Architecture)

Innovative Sharp OSA technology allows you to interact with critical business and network applications right from the LCD control panel, offering a new realm of control and convenience. And since Sharp OSA utilises industry-standard network protocols, the MX-5141N/ 4141N can easily integrate with document management systems, enterprise resource planning software, workflow applications, and more. The latest version of Sharp OSA can reach beyond the **firewall**, enabling extensive system construction and services over the Internet. Sharp OSA brings benefits such as reducing the costs associated with system implementation and management, as well as enabling data sharing across company branch offices or subsidiaries—effectively enhancing total business efficiency.

\* Requires optional MX-AMX2 and/or MX-AMX3.



#### **Direct Internet Access**

The optional Web Browsing Expansion Kit gives you direct access to the Internet for easy browsing of Web sites on the colour touchscreen. With such quick access to information, brochures

and user manuals in PDF format as well as maps and coupons can be printed out on the spot.



#### Sharpdesk Mobile\*

Sharpdesk Mobile is a mobile print/scan application that combines the convenience of mobile devices and the efficiency of Sharp MFPs to make conducting business on the go easier than ever. Documents scanned on a Sharp MFP can be sent to a mobile device to preview and save. Documents saved on a mobile device can be printed out on the MFP, sent as e-mail attachments, or used in other applications.


\* Availability varies by country/region. For details, see the Sharpdesk Mobile support Web site

http://sharp-world.com/products/copier/docu\_solutions/mobile/sharpdesk\_mobile/



# **OPTIONS**

# System Configuration



Certain options may not be available in some areas.

# **Specifications for Options**

#### MX-FNX9 Finisher

Paper size	Non offset	A3W to A5R (12" x 18" to 5 1/2" x 8 1/2"R)
	Offset/staple	A3 to B5 (11" x 17" to 8 1/2" x 11"R)
Max. paper capacity		500 sheets (A4 or smaller),
		250 sheets (B4 or larger)
Max. stapling capacity	/	50 sheets (A4 or smaller), 30 sheets (B4 or larger)
Staple position		3 locations (front, rear or both)

#### **MX-FN10 Saddle Stitch Finisher**

Paper size	Non offset	A3W to A5R (12" x 18" to 5 1/2" x 8 1/2"R)
	Offset/staple	A3 to B5R (11" x 17" to 8 1/2" x 11"R)
	Saddle stitch	A3, B4, A4R (11" x 17" to 8 1/2" x 11"R)
Max. paper capacity	Offset tray	1,000 sheets (A4 or smaller, except A5R),
		500 sheets (A5R, B4 or larger)
	Saddle stitch tray	10 sets of 11-15 sheets, 15 sets of 6-10 sheets,
		20 sets of 1–5 sheets
Max. stapling capacity		50 sheets (A4 or smaller), 25 sheets (B4 or larger)
Staple position		3 locations (front, rear or both)
	Max. paper capacity  Max. stapling capacity	Offset/staple Saddle stitch Offset tray  Saddle stitch tray  Max. stapling capacity

#### MX-FN11 Finisher

Paper size	Non offset	A3W to A5R (12" x 18" to 5 1/2" x 8 1/2"R)
	Offset/staple	A3 to B5 (11" x 17" to 8 1/2" x 11"R)
Max. paper capacity	Upper tray	1,550 sheets (A4, 8 <sup>1</sup> / <sub>2</sub> " x 11")
	Lower tray	2,450 sheets (A4, 8 <sup>1</sup> / <sub>2</sub> " x 11")
Max. stapling capacity		50 sheets (A4 or smaller),
		30 sheets (A4R, B4 or larger)
Staple position		3 locations (front, rear or both)

#### MX-FN18 Saddle Stitch Finisher

WIX-I IV TO Saudie 3	ditti i iiiisiiei	
Paper size	Non offset	A3W to A5R (12" x 18" to 5 1/2" x 8 1/2"R)
	Offset/staple	A3 to B5 (11" x 17" to 8 1/2" x 11"R)
	Saddle stitch	A3W to A4R (12 " x 18 " to 8 1/2 " x 11 "R)
Max. paper capacity	Upper tray	1,550 sheets (A4, 8 <sup>1</sup> / <sub>2</sub> " x 11")
	Lower tray	2,450 sheets (A4, 8 <sup>1</sup> / <sub>2</sub> " x 11")
	Saddle stitch tray	10 sets of 11-15 sheets, 15 sets of 6-10 sheets,
		25 sets of 1–5 sheets
Max. stapling capacity		50 sheets (A4 or smaller),
		30 sheets (A4R, B4 or larger)
Staple position		3 locations (front, rear or both)

#### Punch Modules

	Model name	For the MX-FNX9	MX-PNX1A	MX-PNX1B	MX-PNX1C	MX-PNX1D
		For the MX-FN10	MX-PNX5A	MX-PNX5B	MX-PNX5C	MX-PNX5D
		For the MX-FN11/FN18	MX-PNX6A	MX-PNX6B	MX-PNX6C	MX-PNX6D
	Number of holes		2	3	4	4 (wide)
	Paper weight			55 to 25	6 g/m <sup>2</sup> *	

 $<sup>^{\</sup>star}$  Guaranteed punchable weight is 55 to 128 g/m².

#### MX-DE22 Stand with 500-Sheet Paper Drawer

Paper size A3 to A	45R (11" x 17" to 5 <sup>1</sup> /2" x 8 <sup>1</sup> /2"R)
Paper capacity 500 she	eets

#### MX-DE23 Stand with 2 x 500-Sheet Paper Drawer

Paper size (upper and lower tray)	A3 to A5R (11" x 17" to 5 1/2" x 8 1/2"R)
Paper capacity (upper and lower tray)	500 sheets each

# MX-DE21 Stand with 2,000-Sheet Paper Drawer

Paper size	A4 (8 <sup>1</sup> / <sub>2</sub> " x 11 ")
Paper capacity	2,000 sheets

# MX-LT10 Long Paper Feeding Tray

Paper size	Max. 1,200 mm long
Paper capacity	1 sheet

#### MX-LC11 Large Capacity Tray

Paper size	A4, B5 (8 <sup>1</sup> / <sub>2</sub> " x 11 ")
Paper capacity	3,500 sheets

#### **MX-FX11** Fax Expansion Kit

Compression method	MH/MR/MMR/JBIG
Communication protocol	Super G3/G3
Modem speed	33,600 bps to 2,400 bps

Note: All specifications relating to paper capacity refer to 80 g/m<sup>2</sup> paper.

#### SPECIFICATIONS (tentative)

#### General

Type

**Engine speed** Max. 51/41 cpm/ppm (A4, 8 1/2" x 11", long-edge feeding)

(colour & B/W) Paper size Max. A3 wide (12" x 18"), min. A5R (5 1/2" x 8 1/2"R)

Paper capacity Standard: 1,100 sheets

(two 500-sheet trays and 100-sheet multi-bypass tray) (80 g/m<sup>2</sup>)

Maximum: 6,600 sheets

Tray: 60 g/m<sup>2</sup> to 220 g/m<sup>2</sup> (16 lbs bond to 80 lbs cover) Paper weight

Multi-bypass tray: 55 g/m² to 300 q/m²

(13 lbs bond to 110 lbs cover)

Warm-up time\*1 MX-4141N: 28 sec. MX-5141N: 30 sec. Memory Copy/print (shared): 4GB 320GB HDD\*2

**Power requirements** Rated local AC voltage ±10%, 50/60 Hz 1.84 kW (220 to 240V), 1.92 kW (100 to 127V) Power consumption (max.)

648 x 764 x 960 mm (25 33/64" x 30 3/32" x 37 51/64") Dimensions (W x D x H)

Weight (approx.) 126 kg (278 lbs)

#### Copier

Original paper size Max. A3 (11" x 17")

[MX-5141N] Full colour: 5.7 sec. First copy time\*3 B/W: 4.1 sec. [MX-4141N] Full colour: 6.7 sec. B/W: 4.7 sec.

Continuous copy Max. 999 copies

Resolution Scan (colour): 600 x 600 dpi

Scan (B/W): 600 x 600 dpi, 600 x 400 dpi

Print: 600 x 600 dpi; 9,600 (equivalent) x 600 dpi (depending on

print mode)

Gradation Equivalent to 256 levels

25 to 400% (25 to 200% using DSPF) in 1% increments Zoom range Preset copy ratios Metric: 10 ratios (5R/5E), inch: 8 ratios (4R/4E)

#### Network Scanner

Scan method Push scan (via control panel),

pull scan (TWAIN-compliant application) Resolution Push scan: 100, 150, 200, 300, 400, 600 dpi

Pull scan: 75, 100, 150, 200, 300, 400, 600 dpi 50 to 9,600 dpi via user setting\*4

TIFF, PDF, PDF/A, encrypted PDF, compact PDF\*5, JPEG\*5, XPS\*6 File formats

Scanner utility Sharpdesk

Scan to e-mail/desktop/FTP server/network folder (SMB)/ Scan destinations

USB memory

#### Document Filing

**Document filing** Main and custom folders: 20,000 pages or 3,000 files Quick file folder: 10,000 pages or 1,000 files capacity\*7

Stored jobs\*8 Copy, print, scan, fax transmission

Storage folders Quick file folder, main folder, custom folder (max. 1,000 folders)

Confidential storage Password protection

#### Network Printer

Resolution 1,200 x 1,200 dpi; 600 x 600 dpi; 9,600 (equivalent) x 600 dpi

USB 2.0, 10Base-T/100Base-TX/1000Base-T Interface

Windows Server® 2003, Windows Server® 2008, Windows Server® Supported OS 2012, Windows® XP, Windows Vista®, Windows® 7, Windows® 8,

Mac OS X10.4, X10.5, X10.6, X10.7, X10.8

**Network protocols** TCP/IP (IPv4, IPv6), IPX/SPX (NetWare), EtherTalk (AppleTalk) LPR, Raw TCP (port 9100), POP3 (e-mail printing), HTTP, Printing protocols

Novell Printserver application with NDS and Bindery, FTP for downloading print files, EtherTalk printing, IPP Standard: PCL 6 emulation, Adobe® PostScript® 3™

Option: XPS

**Available fonts** 80 fonts for PCL, 136 fonts for Adobe® PostScript® 3™

#### B/W Facsimile (optional MX-FX11 required)

MH/MR/MMR/JBIG Compression method Communication Super G3/G3

protocol

PDL (emulation)

. Transmission time Less than 3 seconds\*9

33,600 bps to 2,400 bps with automatic fallback Modem speed

From Standard (203.2 x 97.8 dpi) to Ultra Fine (406.4 x 391 dpi) Transmission resolution

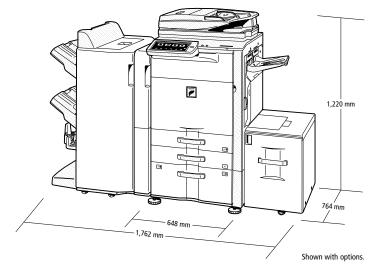
Recording width A3 to A5 (11" x 17" to 5  $^{1}/_{2}$ " x 8  $^{1}/_{2}$ ")

Memory 1GB (built-in)

Grey scale levels Equivalent to 256 levels

Design and specifications are subject to change without prior notice.
 Windows, Windows Server, Windows Vista, and Excel are registered trademarks of Microsoft Corporation in the United States and/or other countries. Adobe and PostScript 3 are either registered trademarks or trademarks of Adobe Systems Incorporated in the US and/or other countries. All other brand names and product names may be trademarks or registered trademarks of their respective owners.
 The ENERGY STAR logo is a certification mark and may only be used to certify products that have been determined to meet the ENERGY STAR programme requirements. ENERGY STAR is a US registered mark. The ENERGY STAR guidelines apply to products only in the US, the EU, Japan, Canada, Australia, New Zealand, and Taiwan.

- \*1: At rated voltage, 23°C (73.4°F). May vary depending on operating conditions and environment.
   \*2: HDD capacity depends on procurement and sourcing status.
   \*3: Long-edge feeding of A4 (8 ½" x 11") sheets from 1st paper tray, using document glass, without Auto Colour Selection and Auto Colour mode, MFP in fully ready condition. May vary depending on operating conditions and environment
- Resolutions higher than 600 dpi are interpolated.
- To view XPS files on PCs not running Windows Vista, you must have the XPS Viewer application installed.
- Storage capacity will vary depending on the type of document and the scan settings
- Some features require option(s).
- Based on Sharp's standard chart with approx. 700 characters (A4 or 8 ½ x 11 long-edge feeding) at standard resolution in Super G3 mode, 33,600 bps, JBIG compression



Distributed by:

