



Deliverable Name: Training course materials Action A.2

Due date 31/12/2019

LIFE: LIFE18/CCA/ES/001109

Beneficiary responsible for the deliverable: AVA ASAJA





Life Vida for citrus





Table of Contents

Training course materials


1.	Introduction to Huanglongbing (HLB)	3
2.	Protocols of mapping insect vectors	12
3.	Installation of insect hotels and nest boxes	46
4.	Alternative host plants	57
5.	Protocol to determine and improve soil health in citrus cultivation	81
6.	Alternative Natural Vector Control Solution	.102
7.	Information about HLB kit development	172





1. Introduction to Huanglongbing (HLB)

Introduction to Huanglongbing (HLB) or citrus greening



Index

- 1 1. Introduction
- 1.2.- Citrus African Psila, Trioza erytreae
- 1.3.- Citrus greening or HLB
- 1.4.- HLB control techniques
- 1.5.- Bibliography





1.1- Introduction

Citrus greening, also known as Huanglongbing (HLB) or yellow dragon disease, poses a major threat to citrus farming worldwide. This disease, described as the most devastating of citrus fruits, reduces the yield and quality of the fruit, causing the death of the tree in a period of 3-5 years.

HLB disease is caused by bacteria (Candidatus Liberibacter spp.) That live and multiply in the tree's phloem. These bacteria are transmitted to other healthy trees by two psyllids, Diaphorina citri and Trioza erytreae, as well as by grafting with infected plant material.

Until relatively recently, only two citrus zones in the world have been free of HLB and its vectors (Diaphorina citri and Trioza erytreae): Australia and the Mediterranean Basin (Bové and Durán-Vila, 2016). However, the situation in Europe is currently seriously threatened after the recent detection of Trioza erytreae in the Iberian Peninsula (Spain and Portugal; Pérez-Otero et al., 2015)

There is currently no cure for HLB disease, the best control strategy being the prevention of the disease, establishing measures that shield the sector from the entry of plants and plant materials from areas affected by both HLB disease or its vector. In this sense, the information and awareness of the different agents of the sector, as well as of the general public, is of vital importance in the early detection of the pest-vector and / or of the disease and its effective eradication in the case of that reached the citrus regions of the Mediterranean. Thus, disease prevention requires an integrated approach: the unique use of certified clean plant material; regular monitoring of trees for the detection and control of the disease vector or symptoms; as well as the notification to the competent authority of each country or region of the suspicion of HLB or presence of any of its vectors.

On the other hand, HLB control and management techniques carried out in countries where the disease is present, consisting of the massive application of insecticidal treatments (20 or more per year), are incompatible with the production systems, the demands of the European distribution and regulation, the latter very restrictive in the use of active and demanding materials in the maximum residue limits. Thus, in Europe, there is currently no authorized product for psila control, so it is necessary to develop sustainable control strategies, based on the rational management of insecticides, as well as biological and technological control: cultivation techniques and plant material tolerant / resistant to HLB.

In this sense, according to different authors, an effective and sustainable long-term HLB management program requires the use of tolerant or resistant plant material (Albrecht and Bown, 2012; Grosser and Gmiter, 2014). As with the variety, a different level of susceptibility to HLB has been found among employers (Folimonova et al., 2009; Albrecht and Bown, 2011; Grosser and Gmiter, 2014).





1.2.- African citrus psila, Trioza erytreae

1.2.1.- Taxonomy

The African citrus psila, Trioza erytreae, is a hemiptera insect of the Triozidae family.

1.2.2.- Geographical distribution and ecological requirements

Originally from sub-Saharan Africa, it has spread to the Arabian Peninsula and the archipelagos that surround the African continent: Reunion, Mauritius, Madeira and the Canary Islands. Its presence in the Iberian Peninsula was confirmed in August 2014 (Pérez-Otero et al., 2015).

The African citrus psila finds the optimal conditions for its development in humid and temperate climates. The combination of high temperatures and low humidity is very detrimental to the development of their populations, causing high levels of mortality in eggs and immature stages.

1.2.3.- Hosts

Like other psilas, it has a relatively restricted host range, including only species of the Rutaceae family. Among these, in addition to the members of the Citrus genus, Clausenaanisata, Vepris undulata and Zanthoxylum (= Fagara) capense are cited.

Within citrus fruits, the Citrus lemon species is one of their favorites. In fact, the first detections of this psila usually take place on lemon.

1.2.4.- Description of the pest

- Adults (Image 1). Body length of approximately 4 mm, light green initial color that at maturity turns a dark hue. Transparent wings, without spots, with a very marked venation. Head and black antennae, except the first segment that is whitish in appearance. When they feed they adopt a very characteristic position, raising the body an angle of 35 ° with respect to the food substrate.
- Nymphs (Image 2). Nymphs of yellowish color, flattened or oval shape and surrounded by a band of waxy filaments. When feeding on the leaves, they inject toxic substances that induce the formation of concave bulges (nests) on the underside of the leaf, inside which they are placed individually. These nests on the underside correspond to bulges or bumps in the bundle of the leaves.

When populations are high, the leaf and the bud can have a totally deformed appearance.

• Eggs (Image 3). The eggs are yellowish and elongated, which are fixed vertically to the leaf through a small peduncle present at one of its ends.







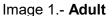




Image 2.- Nymph



Imagen 3.- **Eggs**

1.2.5.- Damage to citrus cultivation

The adults of Trioza erytreae, although they can feed on mature leaves, tend to place themselves on developing shoots to feed on a sap of high nitrogen content and thus satisfy their reproductive needs. Thus, their reproduction cycles are closely linked to the budding periods of their host plants.

As already mentioned, the nymphs cause the appearance of gills in the form of depressions or `nests' on the underside of the leaf (A) that corresponds to the presence of very characteristic protrusions in the beam (B), sign very visible and unambiguous of the presence of this vector (Image 4), although of little economic impact.



Image 4.- Leaf Symptomatology. A: Nests on the underside and B: Beam bumps

The main damage caused by the African psila is related to the transmission of Ca. Liberibacter africanus, the bacterium associated with the African HLB, a disease that reduces the yield and quality of the fruit, causing the death of the tree in a period of 3-5 years.

3.- Citrus greening or HLB

1.3.1.- Citrus greening disease or HLB

It is a pathology of great economic impact in most of the citrus areas in which it is established (Image 5). It is estimated that around 100 million trees worldwide are affected by Huanglongbing (HLB).





In Florida, it has caused the loss of more than 4.5 billion dollars and more than 8,000 jobs related to the citrus sector between 2005 and 2011.



Image 5.- Citrus plantation affected by HLB

The organisms associated with the disease are gram-negative bacteria (α -Proteobacteria) that live in intimate association with the phloem cells of their host plants, capable of surviving and reproducing inside a vector of the Psylloidea superfamily.

Within these bacteria, Candidatus Liberibacter spp., Several forms or species have been described with differences in their geographical distribution, ecological adaptation and pathogenic capacity.

Specifically, 3 species associated with citrus have been described:

- a) Ca. Liberibacter africanus (Laf): present in Africa and the Arabian Peninsula. Considered sensitive to high temperatures (temperature range suitable for the expression of symptoms of African HLB: 25-30 °C). In regions of warm weather, its incidence is restricted to regions of a certain altitude.
- b) Ca. Liberibacter asiaticus (Las): widely distributed throughout the Asian continent and since the last decade present in the main citrus areas of the American continent: Brazil (2004), Florida (2005), Central America and the Caribbean (2008), Mexico (2009), Argentina (2012), Texas (2012) and California (2012).

Considered as tolerant of high temperatures (temperature range suitable for the expression of Asian HLB symptoms: 25-40 ° C).

The pathology associated with the Asian HLB is currently the most serious and economically important in the cultivation of citrus fruits worldwide.

c) Ca. Liberibacter americanus (Lam): First cited in Brazil in 2004 and in the state of Texas (USA) in 2013. Like Laf, it is considered sensitive to high temperatures.





The only citrus zones still free of the disease are Australia, New Zealand, the Middle East and the Mediterranean Basin.

1.3.2.- Symptoms

HLB causes serious growth alterations and significant quality and production losses in the affected trees. If control measures are not taken, infected trees can become dead within 3-5 years.

In general, young trees are the most affected showing a faster development of symptoms.

In the initial stages of the disease, symptomatic trees are characterized by presenting one or several yellow buds that show on the green tree canopy. Over time, these buds evolved giving rise to yellow or pale green branches. In more advanced stages of the disease, various yellow branches began to occupy the entire tree canopy and express other symptoms also associated with the disease:

- Defoliation: poor foliage, leading to "open" growth
- Regressive Death of Branches
- Symptoms in leaves and fruits

One of the most characteristic symptoms of HLB is known as "blotchy mottle" or asymmetric mottling of the leaves (Image 6). Unlike other foliar chlorosis, in the characteristic asymmetric mottling of HLB the different shades (yellow, light green, dark green) of the affected leaves are mixed together, with no clear boundaries between them. In addition, they appear asymmetrically distributed on both sides of the central nerve of the leaf.



Image 6.- Symptoms of HLB in citrus leaves





It is during autumn and winter when the expression of this foliar symptom is more pronounced. In the initial phase of HLB disease, asymmetric mottling is usually the only observable foliar symptom, and there are symptoms of zinc deficiencies already in the most advanced stages of the disease.

During the spring and summer months, with a more limited expression of mottled symptoms, the existence of these deficiency symptoms may be the only indication of the presence of the disease in infected trees.

Unlike the lack of nutritional-type zinc, which generally shows a pattern of regular distribution within the plantation, the lack of zinc caused by the HLB usually appears sectorally distributed within the plantation, being found only in some trees.

Another characteristic feature at the foliar level of the disease is that the leaves with asymmetric mottling usually have an erect growth, forming a closed angle with respect to the bud.

Symptoms in adult trees do not appear until 2 to 4 years after infection, making it difficult to diagnose early and monitor and control the disease.

The fruits of citrus trees affected by the HLB present a series of anomalies that greatly reduce their economic and commercial value. These symptoms in fruits are:

- Deformed and small fruits (Image 7)
- Bitter taste
- Color inversion in the external ripening of the fruit, the change in color begins with the
 peduncular area of the fruit, keeping the green color the area of the bark closest to the
 stylistic zone.
- Abnormal coloration in the vascular bundles of the peduncular end. The removal of the
 peduncle in the green fruits of the affected trees reveals a bright orange color on the fruit,
 which in the case of healthy fruits would be pale green.
- Aborted black-brown colored seeds (Image 7)
- Strong falls of fruits on trees affected by HLB








Image 7.- Symptoms of HLB in fruits: deformed fruits and aborted seeds

1.3.3.- Host plants

HLB host plants include several wild and cultivated rutaceae:

- a) Citrus genus: all cultivated species and varieties are considered as susceptible to HLB, since the bacteria can persist and multiply in them, although the existence of different tolerance levels has been detected:
- Very sensitive: sweet orange, mandarin, grapefruit and tangelo,
- Sensitive: lemon, sweet lime, citron, kumquat and rough lemon,
- A little sensitive: Mexican lime and grapefruit,
- Relatively tolerant: Poncirus trifoliata

b) Ornamental rutaceae: jasmine orange (Murraya paniculata), Cape chestnut (Calodendrum capense), Clausena lansium, Severinia buxifolia.

Experimentally, by means of cuscuta, the disease has been transmitted to hosts of different plant families to the rutinaceae: the vinca of Madagascar (Catharanthus roseus) (Apocynaceae), tobacco (Nicotiana tabacum) and tomato (Lycopersicum esculentum) (Solanaceae).

1.4.- HLB control techniques

The best way to avoid losses due to citrus greening (HLB) is to avoid the entry and / or arrival of the disease.

In this sense, the risk that the disease arrives can be minimized by preventing the entry of plants and plant material infected by the bacteria (Candidatus Liberibacter spp.) Or by the psyllid vectors from infected areas. It is also important to regularly inspect the plantations and gardens in search of any symptoms of the psyllid vectors or HLB, raising awareness and training citizens in general, and agents of the citrus sector in particular, about the symptoms and the importance of giving notice to the competent authority of each country or region in case of any suspicion of its presence.





The chemical control of HLB vectors to reduce the incidence and spread of HLB is poorly compatible with European production systems subject to high levels of demand for residues in fruit ("zero waste") and existing regulations, which It is very restrictive in terms of the use of active materials.

The arrival of HLB would mean going from 2-3 treatments, which currently requires a citrus plantation per year, to more than 20 treatments that would be required for disease control. On the other hand, currently the European regulations do not include any authorized product for the control of the psila, requiring the development of more sustainable control strategies that integrate chemical, biological and technological measures.

Thus, the development of chemical control techniques, more rational and sustainable, classical biological control techniques, through the use of natural enemies of citrus psyllids, and technological techniques such as the control of non-productive sprouts (a in order to reduce psila populations) and the use of pattern-variety combinations, less attractive to psila and / or tolerant / resistant to HLB.

1.5.- Bibliography

BOVÉ J.M. (2006). Huanglongbing: a destructive, newly-emerging, century-old disease of citrus. *Journal of Plant Pathology*, 88 (1): 7-37.

PÉREZ-OTERO R., MANSILLA J.P., ESTAL P. (2015). Detección de la psila africana de los cítricos, *Trioza erytreae* (Del Guercio, 1918) (Hemiptera: Psylloidea: Triozidae), en la Península Ibérica. Arquivos Entomolóxicos, 13: 119-122.

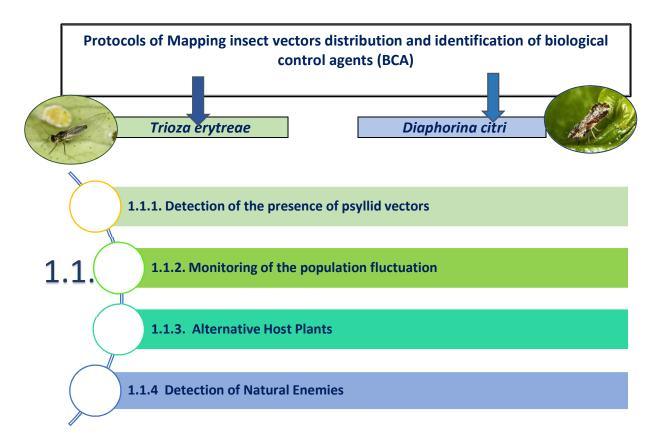
DURÁN-VILA N., BOVÉ J.M. (2013). Huanglongbing es la enfermedad más devastadora de los cítricos. Levante Agrícola, 4º trimestre: 340-344.





2. Protocols of Mapping insect vectors distribution and identification of biological control agents (BCA)

Project title: Development of sustainable control strategies for citric under threat of climate change & preventing entry of HLB in EU



1.1. Protocols for mapping insect vectors distribution and identification of biological control agents (BCA)

This section has a double objective:

- a) Present a protocol for early detection or monitoring of populations of insects vectors of Huanglongbing (HLB) of citrus fruits, *Trioza erytreae* (*Psylloidea, Triozidae*) and *Diaphorina citri* (*Psylloidea, Psyllidae*) psyllids, as a prevention tool against the possible arrival of disease vectors and basis of effective integrated management when they are present.
- b) Present a guide of those organisms to conserve in our demonstration plots as potential natural enemies with the ability to regulate the populations of both species of psyllids.

It is of vital importance to prevent the appearance of the vector insect in new territories, and if it appears, determine its distribution, act quickly and efficiently, and combat it in order to eradicate it and prevent its spread. On the other hand, once established in a territory, it is





necessary to know its population fluctuation and the natural factors that would allow us to regulate its populations, especially the generalist natural enemies present.

1.1.1. Detection of the presence of psyllid vectors

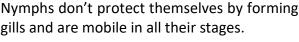
In order to detect the presence of the psyllid vectors of HLB in any area, it is essential to know how to identify the two species involved, as well as the different stages of these, at the same time that, the symptoms that both produce in the host plants. In the tables 1 and 2 are included the most relevant features, content to be expanded in the training package (Action A2)

Table 1.- Symptoms of psyllid vectors of HLB in host plants

Both T. erytreae and D. citri are considered minor citrus pests, but when their populations are high they can affect the vigor of the plant. The main damage caused by both insects is associated with the tree tender shoots, being able to interfere with the growth of plants, especially in young trees.

Trioza erytreae		Diaphorina citri
	When nymphs feed on plant tissue, they	Nymphs don't protect themselves by forming
	produce gills in the form of concave bulges	gills and are mobile in all their stages.
	from the underside of it.	







In very high populations the shoots are completely deformed and yellowish, defoliation never occurs.



Adults and nymphs cause twisting of the but leaves and young shoots, and can reduce their elongation and, in some cases, the fall of the terminal leaves.







Both nymphs and adults excrete molasses that Both nymphs and adults excrete abundant crystallizes and is deposited in the lower amounts of molasses that acquires a leaves, which favors the development of characteristic form of rolled filament. fumagina.





Table	Table 2 Differentiation of the developmental stages of the psyllid vectors of the HLB		
	Trioza erytreae	Diaphorina citri	
ADULTS	Body length ≈ 4mm, initially light green color and then, acquire a dark tonality during maturity. Black head Almost completely black antennas, except the first segment that is whitish in appearance. Transparent wings, without spots, with a very marked venation.	Body length ≈ 3-4mm, light color with brown spots. Slightly brown head The antennas have black tips with two small light brown spots in the middle segments. Opaque wings of light shades, mottled	









When they are feeding, adopt a very characteristic position, raising the body an angle of 35-45° with respect to the vegetal substrate.

Yellowed, flattened dorsiventrally and oval contour. Surrounded, even on the head, by a band of transparent waxy filaments.

Advanced nymphs (N5) have two dark spots at the base of the abdomen. They are individually placed in galls.

Initially light yellow, to later evolve towards more orange tones. The marginal waxy filaments are confined to the abdomen even in advanced nymphs (N5). More or less mobile in all its stages.

They have no dark spots and are exposed and never produce galls. Clearly visible wing primordia.

NYMPHS





Yellowed and oval shape with the pointed distal end.

The eggs are laid with the long horizontal axis to the surface

Almond-shaped, thicker at the base and narrows toward the distal end.

Pale yellow freshly turned to orange near hatching.

The eggs are placed in the plant tissue with the long vertical axis to the surface.

EGGS





They are preferably placed on the stems of the terminal shoots.







There are some very marked differential aspects between these two species of psyllids, which could be explicitly taken into account for their differentiation:

Stage	Trioza erytreae	Diaphorina citri
Eggs	The eggs are laid with the long horizontal axis to	The eggs are placed in the plant tissue with
Legs	the surface.	the long vertical axis to the surface.
	Nymphs develop on the leaves.	Nymphs develop on the stems of terminal
		shoots and petioles in an exposed manner.
	It produces molasses that crystallizes as a	The nymphs excrete a waxy white substance
Nymphs	powder that is deposited on the plant substrate.	as a thread that is deposited on the leaves.
	It produces galls open on the underside of the	It does not produce galls. The nymphs are
	leaves in which the nymphs are placed	completely exposed and are more or less free
	individually. The galls are projected on the beam.	to move
	The angle of adults when feeding is about 35°, so	The adults, when feeding form an angle of
	that it is not as marked as in D. citri.	45º.
	Totally transparent wings.	Mottled brown wings.
	Main vein of the anterior wing trifurcated from	Main vein of the anterior wing bifurcated in
	the same point.	two (media and cubitus).
Adults	-	Salvador Vitanza, Ph.D.
	Brownish color in the case of mature adults and	Light brown with dark brown spots.
	light green in the case of newly emerged adults.	

They differ from aphids by the presence of legs with jumping structures, the absence of cornicules and the presence of winged eggs and males in all generations.







Symptoms of clementine leaf curl per citrus aphid

In the choice of a methodology that allows us to detect the presence of these psyllids in any area, a priori, the possibility of two situations should be taken into account: whether it is the time of tree sprouting or that the trees are in vegetative state, since this aspect will condition the method chosen later for detection and sampling.

Both species of psyllids are closely related to the presence of new shoots, since the eggs are laid exclusively on them, and the nymphs only develop on the young tissues of the host plant. Consequently, if there is young sprouting in the trees, psyllids can be easily detected by observing the presence / absence of symptoms in the new sprouts, and it would be confirmed by observing if the eggs or immature stages of these insects are present (Sétamou et al., 2008). Therefore, the appropriate time to look for symptoms is that in which there is sprouting, which covers almost the whole year, since citrus fruits generally follow an annual cycle in which four phases are distinguished:

- From the end of February to the beginning of May, spring sprouting takes place.
- Between July and August, summer sprouting takes place.
- From September to the end of November the third sprouting or autumn sprouting takes place.
- During winter they do not enter completely at rest, but reduce their vegetative activity.

The visual inspection would consist of selecting young shoots, looking for the presence of symptoms (table 1) or the presence of immature stages of these species (table 2). Species like lemon have more or less continuous flowering throughout the year, so it is the most susceptible species.

However, <u>if the tree is in a vegetative stage we must prospect to look for adults that may be resting in the foliage.</u> Therefore, during the winter or whenever the trees are in a vegetative stage, the presence and abundance of these psyllids can be determined by adhesive traps (Aubert & Hua, 1990; Hall et al., 2010; Sétamou et al., 2014; Monzó et al., 2015), insect vacuums for sampling (Thomas, 2012) and stem-tap samples (Stansly et al., 2010; Monzó et al., 2015).





Yellow Sticky Traps

They are yellow plastic cards with adhesive on both sides. It is recommended to use a minimum size of 12×20 cm, which offers a useful area of capture of 480 cm^2 . They can be purchased commercially and trimmed to the required size. Yellow traps, are recommended for both psyllids, compared to other colors such as blue (Hall et al., 2007; Hall et al., 2010).



They are placed in the tree's sprouting area, approximately at the height of the operator's head (1.5 m high), and should be carefully checked in the laboratory to detect the presence of any of the psyllid species.

Stem-tap samples.





Stem-tap samples consists of hitting (manual beating) a randomly selected branch three times with a PVC tube (approx. 40 cm long and 2 cm in diameter). Adult psyllids are counted while falling on a splint with a 22 x 28 cm white sheet (approx. A4 size) or a white tray located horizontally below the branch.

Insect collection by suction

It involves the use of portable, lightweight and compact electrical devices with suction capacity that are modified for insect collection without damaging them. They are designed for use in the field.







The choice of one or the other method will depend on the particular conditions of each area, whether there are specialized personnel, etc. In table 3, we include a comparison of the different methods to serve as a guide when making our choice.

Table 3. Comparison of the different methods of monitoring adult populations of psyllids in citrus fruits. Method **Application Advantages** Inconveniences It is recommended for They can be used in trees of They require a greater early detection and low height (<1m). effort of sampling on time population (they require facilities fluctuation studies. Higher accuracy than other with magnifying glasses samples with low population for their revision) and Adults are attracted densities (for example, when money (they are Yellow Sticky frequent to color and get stuck insecticide expensive). Traps on the sticky surface. applications are performed) They are not specific to (Miranda et al., 2017). these species and Applicable for both someone with training is psyllid They can be used to monitor needed for their review species of vectors. large areas. and taxonomic determination. This technique allows The monitoring times are It must be done by an us to detect adults faster experienced monitor who than in visual who are in the citrus observation. can identify the copies of the vectors before they foliage without looking for them. It is cheaper than sampling It is recommended with yellow traps. Stem-tap when is necessary the It cannot be used on trees samples collection of low height. specimens that will for It would be only effective be used the detection of HLB for the detection of adults disease by molecular in areas with established methods. infestations. this It is the only The advantages It is slanted by the technique with which capacity of the observer technique are low cost and it is possible to count rapid evaluation. and his experience in the Visual sampling eggs and nymphs identification of the of shoot found exclusively in different stages of the shoots. development. lt requires more monitoring time.





			Although adults can be found in shoots, visual sampling requires more patience, especially when sprouting is scarce, since they are usually located under the leaves.
Insect collection by suction of insects	in cultivation as green areas or in the collection on natural	It is the most sensitive method for the detection of adults of psyllids when populations are scarce and widely dispersed.	and is expensive to acquire.

Other aspects of the biology of both species to be taken into account in their early detection, whether the is performed an observation of symptoms or if the presence of adults is sought by stem-tap samples or by means of adhesive chromatic traps, are:

Aspect	Trioza erytreae	Diaphorina citri	
Position in the crop plot Larger populations generally appear in trees located at the edg plantation.			
Tree Position	Adults tend to stand on shaded shoots.	Adults do not seem to show preferences for a specific location.	
	Adults do not show preference for a specific orientation.		

Although several investigations have been carried out to find pheromones or kairomonas for adults of *D. citri* (Aksenov et al., 2014; Coutinho-Abreu et al., 2014), there are still no effective semiochemicals to attract a number suitable for adults of *D. citri* in the field population. These studies have not been carried out in the case of *T. erytreae*.

1.1.1-a. Inspection procedures in Green Areas

Although *T. erytreae* has been described as a weak flyer (Catling, 1973), it can be a highly invasive insect (Samways & Manicom, 1983). Under normal conditions, *T. erytreae* is relatively immobile and disperses only weakly, but when conditions become adverse, it can show a rather different type of behavior, with great dispersal capacity to locate new egg laying points (Samway, 1987).

For this reason, prospections should be based on the possible routes of entry of vector insects, which makes it possible to optimize the human resources available for it. Possible routes of entry





are, for example: the natural dispersion from areas with presence of the pest by air currents and movements of susceptible material (ornamental hosts of the psyllids).

With the first spring sprouting, the surveys for the detection of symptoms should be started (table 1), subsequently confirming the presence of eggs or nymphal stages of the insects (Table 2). In this case, the observations should be directed towards young and tender shoots, and start from the margins of the area to be sampled.

Should be taken into account, all potentially host plants of these insects, which have eminently ornamental use, of both the rutinaceae family and other alternative species of different orders and families (see table listing host plants in section 1.1.3).

Yellow adhesive traps are probably the most widely used alternative worldwide for monitoring these psyllids in citrus fruits, but would not be recommended in the case of green areas. As an alternative, stem-tap samples could be used in green areas.

Two branches can be struck per tree in 10 groups of random trees in areas of possible psyllid entry.

1.1.1-b. Crop inspection procedures

As we mentioned in the section on green areas, a general proposal for a protocol for prevention or early detection is that, in the spring should begin prospecting for the detection of symptoms and/or signs of the insect.

<u>If the crop plot has plants of different ages</u>, it is better to focus monitoring on young plants and then continue with adults. Likewise, <u>if the crop plot has different varieties</u>, monitoring should be concentrated on those that are in sprouting or are more susceptible such as lemon.

Visual sampling for the count of immature stages is almost impossible, but in both species of psyllids it has been possible to correlate the number of individuals per outbreak with the percentage of occupied shoots (binomial sampling or presence / absence). If we opt for visual inspection, it would be done in the same way as in the case of stem-tap, that is, 10 groups of 4 trees are randomly sampled per hectare (a zig zag route is the most appropriate) observing the shoots of two branches by tree in the face of the cup that is in the interline; or 10 shoots (1 shoot per tree) are inspected at 10 stops per plot, including 5 stops on the margin of the plot and 5 stops inside the plot.

In the case of crops, yellow traps could be installed to capture adults during the vegetative period. The yellow traps should be placed at the height of the canopy preferably in trees on the periphery of the plots (adults will colonize them before), and should be carefully checked, since at first glance the psyllids could be confused with other similar insects (aphids, example) that can potentially be captured in the same trap. As these are areas without the presence of the pest, the revision of the yellow traps can be performed less frequently (e.g. monthly).





In the case of opting for Stem-tap samples, 10 stops per plot could be made on a zigzag route that includes 5 trees on the edge and 5 trees inside the plot, and in each of them hitting on 10 trees (one branch by tree) (Stansly et al., 2010).

1.1.2. Monitoring of the population fluctuation

Regular monitoring of psyllids in citrus fruits, when the plague is already present in a territory, is essential to know both the relative abundance and the seasonal evolution of them, and thus, choose the best time for the adoption of control measures.


a) By means of Yellow Sticky Traps

Within each tree, the traps are placed in the periphery, at the height of the operator, in points of easy access so that the replacement of them is agile and fast. The traps are placed at an average distance of 100 meters between each trap. If the plot is smaller than 4 hectares, a minimum of 5 traps per plot will be placed, with a disposition of one trap per cardinal point and one in the center of it, regardless of its shape and size.

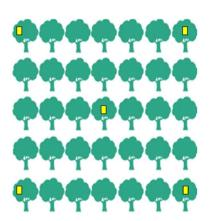
The change of traps should be carried out biweekly in the spring and summer months (in the presence of shoots) and monthly in the autumn and winter months (in the absence of shoots).

At the time of replacement, the trap is removed and protected with transparent film until the identification of the presence of insects in the laboratory; in this way, it prevents the damage to insects that are attached to the trap, which facilitates their correct identification.

When the traps cannot be processed on the same day of collection, they must be kept at 5°C for the conservation of the insects that remained attached until identification.



Trap placement design on plots larger than 4 ha



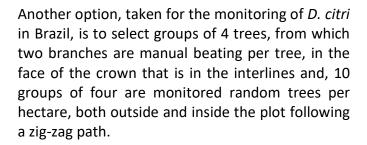
Design of placement of traps in plots smaller than 4 ha

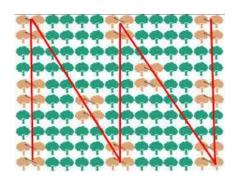




b) By menas of Stem-tap samples

The sampling taken in Florida for the follow-up of *D. citri* includes 100 stem-tap distributed in 10 stops, in which 10 trees perstop (one branch per tree) are manual beating, preferably 5 trees on the edge and 5 on the inside of the plot (Stansly et al., 2010). The striking of 122 trees per plot has also been proposed in a zigzag route (Stansly, 2016; Monzo & Stansly, 2017). This method would also be useful for monitoring *T. erytreae*.





1.1.3. Alternative Host Plants

Trioza erytreae is a plague of citrus fruits, although it can affect any species of the Rutaceae family, both wild (Clausena anisata (Willd.) Hook. F. Ex Benth, for example) and cultivated (CABI, 2014). It can feed on at least 18 plant species, but egg laying and nymphal development is restricted to 15 and 13 species respectively (Auber, 1987). Of citrus fruits, the lemon (Citrus limon (L.) Osbeck) and the lime (Citrus aurantiifolia (Christm.)) are the main guests (CABI, 2014). The potential host plants of Trioza erytreae are those presented in Table 4.

In general terms, the host species of *Diaphorina citri* are the same mentioned as susceptible to *Trioza erytreae*. Additionally, high susceptibility has been observed in species other than Rutáceas, as in *Artocarpus* (Moraceae). In the US and Brazil, is mentioned to Rutácea, Murraya paniculata (Mirto or Limonaria or Jasmine), a plant that is characterized by a very strong smell of jasmine, as the most important host plant due to the susceptibility to both the vector and the bacterium. The potential host plants of *D. citri*, both from the rutinaceae family and other alternative orders and families, are those presented in Table 5.





Table 4. List of potential host plants of <i>Trioza erytreae</i> (African citrus ps			
Rutaceae Family	Reference	Observations	
Scientific/Common Name Casimiroa edulis La Llave ex Lex.	MAPAMA (2015)	Sum a museum a .	
"Matasano, zapote blanco"	IVIAPAIVIA (2015)	Synonyms: -Casimiroa edulis f. microcarpa Martínez; Zanthoxylum araliaceum Turcz.	
		It is not difficult to find it for sale in Spanish nurseries, especially in Andalusia, the Levantine area and the Balearic Islands.	
Choisya ternata Kunth	Cocuzza et al. (2017)	Synonyms:	
"Mexican orange"	Perez-Otero et al. (2015)	-Choisya grandiflora Regel -Juliania caryophillata La Llave & Lex.	
Citrofortunella microcarpa (Bunge) Wijnands	MAPAMA (2015)	Synonyms: - Citrus fortunella - Citrus mitis	
"calamondina o calamansí, naranjo enano"			
Citroncirus webberi J.W. Ingram & H.E. Moore.	MAPAMA (2015)	Synonyms: Not found	
Citrus aurantifolia (Christm.) Swingle	Cocuzza et al. (2017)	Synonyms: -Citrus acida PersCitrus davaoensis (Wester) Yu.Tanaka -Citrus depressa var. voangasay (Bojer) Bory -Citrus excelsa Wester -Citrus javanica Blume -Citrus lima Lunan -Citrus macrophylla Wester This plant is reported as preferred host	
Citrus limon (L.) Burm. F	Cocuzza et al. (2017)	Synonyms Citrus limon (L.) Burm. F: -Citrus limonum Risso -Citrus medica subsp. limonum (Risso) -Citrus medica var. limonum (Risso) Lilja -Citrus medica var. limon L This plant is reported as common host	
Citrus maxima (Burm.) Merr	Cocuzza et al. (2017)	Synonyms: -Aurantium corniculatum Mill. -Aurantium decumana (L.) Mill. -Aurantium distortum Mill. -Aurantium maximum Burm. -Citrus aurantium var. crassa Risso -Citrus aurantium var. daidai Makino -Citrus aurantium var. decumana L. -Citrus costata Raf. -Citrus decumana L. nom. illeg. -Citrus grandis -Citrus humilis (Mill.) Poir. -Citrus sinensis This plant is reported as common host	
Citrus medica L.	Cocuzza et al. (2017)	Synonyms:	





	I	T
		-Aurantium medicum (L.) M. Gómez
		-Citreum vulgare Tourn. ex Mill.
		-Citrus alata (Tanaka) Yu.Tanaka
		-Citrus aurantium var. bergamia (Risso) Brandis
		-Citrus aurantium var. proper Guillaumin
		-Citrus balotina Poit. & Turpin
		-Citrus bergamia subsp. mellarosa (Risso) Rivera, et al.
		-Citrus bicolor Poit. & Turpin
		-Citrus bigena Poit. & Turpin
		-Citrus cedra Link
		-Citrus tuberosa Mill.
		-Limon racemosum Mill.
		-Limon spinosum Mill.
		This plant is reported as common host
Citrus paradisi Macfad.	Cocuzza et al. (2017)	Synonyms:
•		-Citrus Grandis (Grapefruit)
		This plant is reported as common host
Citrus reticulata Blanco	Cocuzza et al. (2017)	Synonyms:
"Mandarino"		-Citrus aurantium f. deliciosa (Ten.) M.Hiroe
		-Citrus aurantium var. tachibana Makino
		-Citrus aurantium var. tachibana Makino
		-Citrus chrysocarpa Lush.
6'' ' ' ' ' ' ' ' ' ' ' ' ' ' ' ' ' ' '	Ct -l (2047)	This plant is reported as common host
Citrus sinensis (L.) Osbeck	Cocuzza et al. (2017)	Synonyms:
		-Citrus aurantium ß sinensis L.
		This plant is reported as common host
		This plant is reported as common nost
Citrus unshiu (Swingle)	Cocuzza et al. (2017)	Synonyms: Not found
Citrus unshiu (Swingle)	Cocuzza et al. (2017)	Synonyms: Not found
		Synonyms: Not found This plant is reported as common host
Citrus unshiu (Swingle) Clausena anisata (Willd.)	Halbert &	Synonyms: Not found This plant is reported as common host Synonyms:
	Halbert & Manjunath (2004)	Synonyms: Not found This plant is reported as common host
	Halbert &	Synonyms: Not found This plant is reported as common host Synonyms: - Amyris anisata Willd. - Amyris dentata Willd.
	Halbert & Manjunath (2004)	Synonyms: Not found This plant is reported as common host Synonyms: - Amyris anisata Willd.
	Halbert & Manjunath (2004)	Synonyms: Not found This plant is reported as common host Synonyms: - Amyris anisata Willd. - Amyris dentata Willd.
	Halbert & Manjunath (2004)	Synonyms: Not found This plant is reported as common host Synonyms: - Amyris anisata Willd. - Amyris dentata Willd. - Amyris inaequalis (DC.) Spreng.
	Halbert & Manjunath (2004)	Synonyms: Not found This plant is reported as common host Synonyms: - Amyris anisata Willd. - Amyris dentata Willd. - Amyris inaequalis (DC.) Spreng. - Amyris nana Roxb.
	Halbert & Manjunath (2004)	Synonyms: Not found This plant is reported as common host Synonyms: - Amyris anisata Willd. - Amyris dentata Willd. - Amyris inaequalis (DC.) Spreng. - Amyris nana Roxb. - Amyris suffruticosa Roxb.
	Halbert & Manjunath (2004)	Synonyms: Not found This plant is reported as common host Synonyms: - Amyris anisata Willd. - Amyris dentata Willd. - Amyris inaequalis (DC.) Spreng. - Amyris nana Roxb. - Amyris suffruticosa Roxb. - Clausena anisata var. mollis Engl.
	Halbert & Manjunath (2004)	Synonyms: Not found This plant is reported as common host Synonyms: - Amyris anisata Willd. - Amyris dentata Willd. - Amyris inaequalis (DC.) Spreng. - Amyris nana Roxb. - Amyris suffruticosa Roxb. - Clausena anisata var. mollis Engl. - Clausena anisata var. multijuga Welw. ex Hiern - Clausena anisata var. paucijuga (Kurz) Molino
	Halbert & Manjunath (2004)	Synonyms: Not found This plant is reported as common host Synonyms: - Amyris anisata Willd. - Amyris dentata Willd. - Amyris inaequalis (DC.) Spreng. - Amyris nana Roxb. - Amyris suffruticosa Roxb. - Clausena anisata var. mollis Engl. - Clausena anisata var. multijuga Welw. ex Hiern - Clausena anisata var. paucijuga (Kurz) Molino - Clausena bergeyckiana De Wild. & T. Durand
	Halbert & Manjunath (2004)	Synonyms: Not found This plant is reported as common host Synonyms: - Amyris anisata Willd. - Amyris dentata Willd. - Amyris inaequalis (DC.) Spreng. - Amyris nana Roxb. - Amyris suffruticosa Roxb. - Clausena anisata var. mollis Engl. - Clausena anisata var. multijuga Welw. ex Hiern - Clausena anisata var. paucijuga (Kurz) Molino - Clausena bergeyckiana De Wild. & T. Durand - Clausena dentata (Willd.) M.Roem.
	Halbert & Manjunath (2004)	Synonyms: Not found This plant is reported as common host Synonyms: - Amyris anisata Willd. - Amyris dentata Willd. - Amyris inaequalis (DC.) Spreng. - Amyris nana Roxb. - Amyris suffruticosa Roxb. - Clausena anisata var. mollis Engl. - Clausena anisata var. multijuga Welw. ex Hiern - Clausena anisata var. paucijuga (Kurz) Molino - Clausena bergeyckiana De Wild. & T. Durand - Clausena dentata (Willd.) M.Roem. - Clausena dentata var. dunniana (H. Lév.) Swingle
	Halbert & Manjunath (2004)	Synonyms: Not found This plant is reported as common host Synonyms: - Amyris anisata Willd. - Amyris dentata Willd. - Amyris inaequalis (DC.) Spreng. - Amyris nana Roxb. - Amyris suffruticosa Roxb. - Clausena anisata var. mollis Engl. - Clausena anisata var. multijuga Welw. ex Hiern - Clausena anisata var. paucijuga (Kurz) Molino - Clausena bergeyckiana De Wild. & T. Durand - Clausena dentata (Willd.) M.Roem.
	Halbert & Manjunath (2004)	Synonyms: Not found This plant is reported as common host Synonyms: - Amyris anisata Willd. - Amyris dentata Willd. - Amyris inaequalis (DC.) Spreng. - Amyris nana Roxb. - Amyris suffruticosa Roxb. - Clausena anisata var. mollis Engl. - Clausena anisata var. multijuga Welw. ex Hiern - Clausena anisata var. paucijuga (Kurz) Molino - Clausena bergeyckiana De Wild. & T. Durand - Clausena dentata (Willd.) M.Roem. - Clausena dentata var. dunniana (H. Lév.) Swingle - Clausena willdenowii Wight & Arn. (illegitimate) - Cookia dulcis Bedd.
	Halbert & Manjunath (2004)	Synonyms: Not found This plant is reported as common host Synonyms: - Amyris anisata Willd. - Amyris dentata Willd. - Amyris inaequalis (DC.) Spreng. - Amyris nana Roxb. - Amyris suffruticosa Roxb. - Clausena anisata var. mollis Engl. - Clausena anisata var. multijuga Welw. ex Hiern - Clausena anisata var. paucijuga (Kurz) Molino - Clausena bergeyckiana De Wild. & T. Durand - Clausena dentata (Willd.) M.Roem. - Clausena dentata var. dunniana (H. Lév.) Swingle - Clausena willdenowii Wight & Arn. (illegitimate) - Cookia dulcis Bedd. - Elaphrium inaequale DC.
	Halbert & Manjunath (2004)	Synonyms: Not found This plant is reported as common host Synonyms: - Amyris anisata Willd. - Amyris dentata Willd. - Amyris inaequalis (DC.) Spreng. - Amyris nana Roxb. - Amyris suffruticosa Roxb. - Clausena anisata var. mollis Engl. - Clausena anisata var. multijuga Welw. ex Hiern - Clausena anisata var. paucijuga (Kurz) Molino - Clausena bergeyckiana De Wild. & T. Durand - Clausena dentata (Willd.) M.Roem. - Clausena dentata var. dunniana (H. Lév.) Swingle - Clausena willdenowii Wight & Arn. (illegitimate) - Cookia dulcis Bedd.
	Halbert & Manjunath (2004)	Synonyms: Not found This plant is reported as common host Synonyms: - Amyris anisata Willd. - Amyris dentata Willd. - Amyris inaequalis (DC.) Spreng. - Amyris nana Roxb. - Amyris suffruticosa Roxb. - Clausena anisata var. mollis Engl. - Clausena anisata var. multijuga Welw. ex Hiern - Clausena anisata var. paucijuga (Kurz) Molino - Clausena bergeyckiana De Wild. & T. Durand - Clausena dentata (Willd.) M.Roem. - Clausena dentata var. dunniana (H. Lév.) Swingle - Clausena willdenowii Wight & Arn. (illegitimate) - Cookia dulcis Bedd. - Elaphrium inaequale DC. - Fagarastrum anisatum G. Don
	Halbert & Manjunath (2004)	Synonyms: Not found This plant is reported as common host Synonyms: - Amyris anisata Willd. - Amyris dentata Willd. - Amyris inaequalis (DC.) Spreng. - Amyris nana Roxb. - Amyris suffruticosa Roxb. - Clausena anisata var. mollis Engl. - Clausena anisata var. multijuga Welw. ex Hiern - Clausena anisata var. paucijuga (Kurz) Molino - Clausena bergeyckiana De Wild. & T. Durand - Clausena dentata (Willd.) M.Roem. - Clausena dentata var. dunniana (H. Lév.) Swingle - Clausena willdenowii Wight & Arn. (illegitimate) - Cookia dulcis Bedd. - Elaphrium inaequale DC. - Fagarastrum anisatum G. Don
	Halbert & Manjunath (2004)	Synonyms: Not found This plant is reported as common host Synonyms: - Amyris anisata Willd. - Amyris dentata Willd. - Amyris inaequalis (DC.) Spreng. - Amyris nana Roxb. - Amyris suffruticosa Roxb. - Clausena anisata var. mollis Engl. - Clausena anisata var. multijuga Welw. ex Hiern - Clausena anisata var. paucijuga (Kurz) Molino - Clausena bergeyckiana De Wild. & T. Durand - Clausena dentata (Willd.) M.Roem. - Clausena dentata var. dunniana (H. Lév.) Swingle - Clausena willdenowii Wight & Arn. (illegitimate) - Cookia dulcis Bedd. - Elaphrium inaequale DC. - Fagarastrum anisatum G. Don - Myaris inaequalis (DC.) C. Pres
Clausena anisata (Willd.)	Halbert & Manjunath (2004)	Synonyms: Not found This plant is reported as common host Synonyms: - Amyris anisata Willd. - Amyris dentata Willd. - Amyris inaequalis (DC.) Spreng. - Amyris nana Roxb. - Amyris suffruticosa Roxb. - Clausena anisata var. mollis Engl. - Clausena anisata var. multijuga Welw. ex Hiern - Clausena anisata var. paucijuga (Kurz) Molino - Clausena bergeyckiana De Wild. & T. Durand - Clausena dentata (Willd.) M.Roem. - Clausena dentata var. dunniana (H. Lév.) Swingle - Clausena willdenowii Wight & Arn. (illegitimate) - Cookia dulcis Bedd. - Elaphrium inaequale DC. - Fagarastrum anisatum G. Don - Myaris inaequalis (DC.) C. Pres This plant is reported as alternative host plant
	Halbert & Manjunath (2004) Cocuzza et al. (2017)	Synonyms: Not found This plant is reported as common host Synonyms: - Amyris anisata Willd. - Amyris dentata Willd. - Amyris inaequalis (DC.) Spreng. - Amyris nana Roxb. - Amyris suffruticosa Roxb. - Clausena anisata var. mollis Engl. - Clausena anisata var. multijuga Welw. ex Hiern - Clausena anisata var. paucijuga (Kurz) Molino - Clausena bergeyckiana De Wild. & T. Durand - Clausena dentata (Willd.) M.Roem. - Clausena dentata var. dunniana (H. Lév.) Swingle - Clausena willdenowii Wight & Arn. (illegitimate) - Cookia dulcis Bedd. - Elaphrium inaequale DC. - Fagarastrum anisatum G. Don - Myaris inaequalis (DC.) C. Pres This plant is reported as alternative host plant
Clausena anisata (Willd.)	Halbert & Manjunath (2004) Cocuzza et al. (2017)	Synonyms: Not found This plant is reported as common host Synonyms: - Amyris anisata Willd. - Amyris inaequalis (DC.) Spreng. - Amyris nana Roxb. - Amyris suffruticosa Roxb. - Clausena anisata var. mollis Engl. - Clausena anisata var. multijuga Welw. ex Hiern - Clausena anisata var. paucijuga (Kurz) Molino - Clausena bergeyckiana De Wild. & T. Durand - Clausena dentata (Willd.) M.Roem. - Clausena dentata var. dunniana (H. Lév.) Swingle - Clausena willdenowii Wight & Arn. (illegitimate) - Cookia dulcis Bedd. - Elaphrium inaequale DC. - Fagarastrum anisatum G. Don - Myaris inaequalis (DC.) C. Pres This plant is reported as alternative host plant





		This plant is reported as alternative host plant
Fortunella spp.	Cocuzza et al. (2017) MAPAMA (2015)	Synonyms: Not found
Species:	, ,	This plant is reported as alternative host plant
-Fortunella crassifolia		
-Fortunella hindsii		
-Fortunella japonica		
-Fortunella margarita		
-Fortunella obovata		
-Fortunella polyandra		
"kumquat"		
Murraya exotica L. [=paniculata (L.)	Cocuzza et al. (2017)	Synonym:
Jack]		-Chalcas sp.
		-Limonia malliculensis
		This plant is reported as alternative host plant. It is a
		preferential host of <i>D. citri</i> .
Murraya koenigii (L.) Sprengel.	MAPAMA (2015)	Synonyms:
		-Bergera koenigii L. 1771
"Arbol de Curry"		-Chalcas koenigii (L.) Kurz 1875
•		
Poncirus trifoliata (L.) Raf.	Cocuzza et al. (2017)	Synonyms:
		-Aegle sepiaria DC
		-Citrus trifolia Thunb.
		-Citrus trifoliata L.
		-Citrus trifoliata subf. Monstrosa
		-Citrus triptera
		-Limonia trichocarpa
		-Poncirus trifoliata var. Monstrosa='Monstrosa'
		-Pseudaegle sepiaria
		This plant is reported as alternative host plant
	Cocuzza et al. (2017)	Synonym:
Toddalia asiatica (L.) Lam.		- Paullinia asiatica
		This plant is reported as alternative host plant
Vepris undulata (Thunb.) Verdoorn	Halbert &	Synonyms: Not found
& C.A. Smith	Manjunath (2004)	•
	Cocuzza et al. (2017)	This plant is reported as alternative host plant
"White ironwood"		
Vepris lanceolata (Lam.) G. Don	Halbert &	Synonyms:
	Manjunath (2004) Cocuzza et al. (2017)	-Toddalia lanceolata Lam
		It is suggested that T environs originally developed an
		It is suggested that <i>T. erytreae</i> originally developed on this indigenous Rutaceae.
Zanthoxylum capensis (Thunb.)	Cocuzza et al. (2017)	Synonyms:
Harv.		-Fagara capensis
"Small knobwood"		-Fagara magaliesmontana Engl.
		-Zanthoxylum thunbergii var. obtusifolia Harv.
		_
		This plant is reported as alternative host plant
Alternative host plants	Source/	Observations





(Not Rutaceae family)	Reference	
Araliaceae family	Cocuzza et al. (2017)	Refers to the bibliographic citation of Hollis (1984)
Menispermaceae family	Cocuzza et al. (2017)	Refers to the bibliographic citation of Hollis (1984)

Rutaceae Family Scientific/Common Name	Reference	Observations
Aegle marmelos (L.) Corr.	Halbert & Manjunath	Synonyms:
	(2004) refers to the	-Belou marmelos (L.) A. Lyons
	bibliographic citation of	-Crateva marmelos L.
	Viraktamath & Bhumannavar (2002)	
	Halbert & Manjunath	Synonyms:
Aeglopsis chevalieri Swingle	(2004) refers to the	-Aeglopsis mangenotii
3	bibliographic citation of	-Aeglopsis mangenotii
	Koizumi et al. (1996)	-Acgiopsis beguei
Afraegle spp.	Halbert & Manjunath	Synonyms:
Species:	(2004) refers to the	Afragaele paniculata:
A. gabonensis Engl.	bibliographic citation of	- Citrus paniculata,
A. paniculata (Schaum.) Engl.)	DPI Citrus Arboretum surveys	- Balsamocitrus paniculata.
Amyris madrensis S. Wats.	MAPAMA (2015)	Synonyms: Is not found
Atalantia sp. (Atalantia missionis	Halbert & Manjunath	Synonyms:
Oliver, Atalantia monophylla (L.)	(2004) refers to the	-Trichilia spinosa Willd.
Corr.)	bibliographic citation of	-Sclerostylis spinosa (Willd.) Bl.
Corr.)	Koizumi et al. (1996) and	-Merope spinosa M. Roem.
	Aubert (1990a)	-Malnerega malabarica Rafin.
		-Limonia spinosa Spreng.
		-Limonia monophylla Roxb.
		-Atalantia spinosa (Willd.) Hook. ex Koorders
		-Atalantia puberula Miq.
		In Atalantia sp. only adult insect feeding was
Bulanca situas dansai Chanf	B44 D484 (204 E)	detected.
Balsamocitrus dawei Stapf	MAPAMA (2015)	Synonyms: Is not found
Choisya Kunth	MAPAMA (2015)	Synonyms: Astrophyllum.
Species:		
<u>Choisya arizonica</u>		
<u>Choisya dewitteana</u>		
<u>Choisya dumosa</u>		
<u>Choisya grandiflora</u>		
<u>Choisya katherinae</u>		
	Ī	1
<u>Choisya ternata</u> <u>Kunth</u> - naranjo		





Citropsis schweinfurthii (Engl.) Swingle & Kellerm. Citrus aurantifolia (Christm.) Swingle	Halbert & Manjunath (2004) refers to the bibliographic citation of Chavan & Summanwar (1993) Halbert & Manjunath (2004) refers to the bibliographic citation of Aubert (1987, 1990a), Florida surveys.	Synonyms: -Citropsis mirabilis (A. Chev.) Swingle & M. KellermCitropsis preussii (Engl.) Swingle & M. KellermCitrus articulata Willd. ex SprengLimonia mirabilis A. ChevLimonia preussii This plant is reported as a good host for D. citri Synonyms: -Citrus acida PersCitrus davaoensis (Wester) Yu. Tanaka -Citrus depressa var. voangasay (Bojer) Bory -Citrus excelsa Wester -Citrus javanica Blume -Citrus lima Lunan
		-Citrus macrophylla Wester This plant is reported as preferred host for D . citri
Citrus aurantium	-Tsai, J.H & Liu, Y.J. (2000) -Halbert & Manjunath (2004) refers to the bibliographic citation of Florida surveys.	Synonyms: -Aurantium sp. (Aurantium acre Mill., -Aurantium bigarella Poit. & Turpin, -Aurantium corniculatum Mill., etc) -Citrus sp. (Citrus bigaradia Risso & Poit., Citrus humilis (Mill.) Poir., Citrus amara Link, Citrus aurata Risso, etc)
Citrus deliciosa Tenore	Halbert & Manjunath (2004) refers to the bibliographic citation of Aubert (1987)	Synonyms: -Citrus aurantium f. deliciosa (Ten.) M.Hiroe -Citrus aurantium var. tachibana Makino -Citrus aurantium var. tachibana Makino -Citrus chrysocarpa Lush.
Citrus jambhiri Lush.	-Tsai, J.H & Liu, Y.J. (2000) -Étienne, et al. (2001) - Halbert & Manjunath (2004) refers to the bibliographic citation of Florida surveys.	This plant is reported as common host of <i>D. citri</i> . Synonyms: Is not found
Citrus japonica var. madurensis (Loureiro) Guillaum (Calamondín)	- Rae, et al. (1997) - Halbert & Manjunath (2004)	Synonyms: -Atalantia hindsii -Atalantia monophylla BenthCitrofortunella madurensis (Lour.) -Citrus aurantium var. Japónica -Fortunella spSclerostylis hindsii Champ. ex Benth -Sclerostylis venosa Champ. ex Benth
Citrus limon (L.) Burm. F	Halbert & Manjunath (2004) refers to the bibliographic citation of Aubert (1987, 1990a) Nava et al. (2007)	Synonyms: -Citrus limonum Risso -Citrus medica subsp. limonum (Risso) -Citrus medica var. limonum (Risso) Lilja -Citrus medica var. limon L This plant is reported as common host of <i>D. citri</i> .
Citrus maxima (Burm.) Merr	Halbert & Manjunath (2004) refers to the	Synonyms: -Aurantium corniculatum Mill.





	bibliographic citation of	-Aurantium decumana (L.) Mill.		
	Aubert (1990a)	-Aurantium distortum Mill. -Aurantium maximum Burm.		
		-Citrus aurantium var. crassa Risso		
		-Citrus aurantium var. daidai Makino		
		-Citrus aurantium var. decumana L.		
		-Citrus costata Raf.		
		-Citrus decumana L. nom. illeg.		
		-Citrus grandis		
		-Citrus humilis (Mill.) Poir.		
		-Citrus sinensis		
		This plant is reported as occasional host, but observed nymphal development of <i>D. citri</i> .		
Citrus medica L	Halbert & Manjunath	Synonyms:		
	(2004) refers to the	-Aurantium medicum (L.) M. Gómez		
	bibliographic citation of Aubert (1987, 1990a)	-Citreum vulgare Tourn. ex Mill.		
	Aubert (1387, 1330a)	-Citrus alata (Tanaka) Yu. Tanaka		
		-Citrus aurantium var. bergamia (Risso) Brandis		
		-Citrus aurantium var. proper Guillaumin		
		-Citrus balotina Poit. & Turpin		
		-Citrus bergamia subsp. mellarosa (Risso) Rivera, et al.		
		-Citrus bicolor Poit. & Turpin		
		-Citrus bigena Poit. & Turpin		
		-Citrus cedra Link		
		-Citrus tuberosa Mill.		
		-Limon racemosum Mill.		
		-Limon spinosum Mill.		
		-Limon spinosum Mill. This plant is reported as common host of D. citri.		
Citrus nobilis Lour	Halbert & Manjunath	This plant is reported as common host of <i>D. citri</i> . Synonyms:		
Citrus nobilis Lour	(2004) refers to the	This plant is reported as common host of <i>D. citri</i> . Synonyms: -Citrus aurantium f. deliciosa (Ten.) M.Hiroe		
Citrus nobilis Lour	(2004) refers to the bibliographic citation of	This plant is reported as common host of <i>D. citri</i> . Synonyms: -Citrus aurantium f. deliciosa (Ten.) M.Hiroe -Citrus aurantium var. tachibana Makino		
Citrus nobilis Lour	(2004) refers to the bibliographic citation of Aubert (1987) and	This plant is reported as common host of <i>D. citri</i> . Synonyms: -Citrus aurantium f. deliciosa (Ten.) M.Hiroe -Citrus aurantium var. tachibana Makino -Citrus aurantium var. tachibana Makino		
Citrus nobilis Lour	(2004) refers to the bibliographic citation of	This plant is reported as common host of <i>D. citri</i> . Synonyms: -Citrus aurantium f. deliciosa (Ten.) M.Hiroe -Citrus aurantium var. tachibana Makino		
	(2004) refers to the bibliographic citation of Aubert (1987) and Florida surveys	This plant is reported as common host of <i>D. citri</i> . Synonyms: -Citrus aurantium f. deliciosa (Ten.) M.Hiroe -Citrus aurantium var. tachibana Makino -Citrus aurantium var. tachibana Makino -Citrus chrysocarpa Lush. This plant is reported as common host of <i>D. citri</i> .		
Citrus nobilis Lour Citrus paradisi Macfad.	(2004) refers to the bibliographic citation of Aubert (1987) and Florida surveys Halbert & Manjunath (2004) refers to the	This plant is reported as common host of <i>D. citri</i> . Synonyms: -Citrus aurantium f. deliciosa (Ten.) M.Hiroe -Citrus aurantium var. tachibana Makino -Citrus aurantium var. tachibana Makino -Citrus chrysocarpa Lush.		
	(2004) refers to the bibliographic citation of Aubert (1987) and Florida surveys Halbert & Manjunath (2004) refers to the bibliographic citation of	This plant is reported as common host of <i>D. citri</i> . Synonyms: -Citrus aurantium f. deliciosa (Ten.) M.Hiroe -Citrus aurantium var. tachibana Makino -Citrus aurantium var. tachibana Makino -Citrus chrysocarpa Lush. This plant is reported as common host of <i>D. citri</i> . Synonyms:		
	(2004) refers to the bibliographic citation of Aubert (1987) and Florida surveys Halbert & Manjunath (2004) refers to the	This plant is reported as common host of <i>D. citri</i> . Synonyms: -Citrus aurantium f. deliciosa (Ten.) M.Hiroe -Citrus aurantium var. tachibana Makino -Citrus aurantium var. tachibana Makino -Citrus chrysocarpa Lush. This plant is reported as common host of <i>D. citri</i> . Synonyms: -Citrus Grandis (Grapefruit)		
	(2004) refers to the bibliographic citation of Aubert (1987) and Florida surveys Halbert & Manjunath (2004) refers to the bibliographic citation of Aubert (1987), Florida surveys and Tsai & Liu (2000)	This plant is reported as common host of <i>D. citri</i> . Synonyms: -Citrus aurantium f. deliciosa (Ten.) M.Hiroe -Citrus aurantium var. tachibana Makino -Citrus aurantium var. tachibana Makino -Citrus chrysocarpa Lush. This plant is reported as common host of <i>D. citri</i> . Synonyms: -Citrus Grandis (Grapefruit) This plant is reported as host of <i>D. citri</i> : common		
	(2004) refers to the bibliographic citation of Aubert (1987) and Florida surveys Halbert & Manjunath (2004) refers to the bibliographic citation of Aubert (1987), Florida surveys and Tsai & Liu (2000) Halbert & Manjunath	This plant is reported as common host of <i>D. citri</i> . Synonyms: -Citrus aurantium f. deliciosa (Ten.) M.Hiroe -Citrus aurantium var. tachibana Makino -Citrus aurantium var. tachibana Makino -Citrus chrysocarpa Lush. This plant is reported as common host of <i>D. citri</i> . Synonyms: -Citrus Grandis (Grapefruit) This plant is reported as host of <i>D. citri</i> : common host, a preferred host in Florida and (DPI), best host in laboratory assays (Tsai & Liu, 2000). Synonyms:		
Citrus paradisi Macfad.	(2004) refers to the bibliographic citation of Aubert (1987) and Florida surveys Halbert & Manjunath (2004) refers to the bibliographic citation of Aubert (1987), Florida surveys and Tsai & Liu (2000) Halbert & Manjunath (2004) refers to the	This plant is reported as common host of <i>D. citri</i> . Synonyms: -Citrus aurantium f. deliciosa (Ten.) M.Hiroe -Citrus aurantium var. tachibana Makino -Citrus aurantium var. tachibana Makino -Citrus chrysocarpa Lush. This plant is reported as common host of <i>D. citri</i> . Synonyms: -Citrus Grandis (Grapefruit) This plant is reported as host of <i>D. citri</i> : common host, a preferred host in Florida and (DPI), best host in laboratory assays (Tsai & Liu, 2000).		
Citrus paradisi Macfad.	(2004) refers to the bibliographic citation of Aubert (1987) and Florida surveys Halbert & Manjunath (2004) refers to the bibliographic citation of Aubert (1987), Florida surveys and Tsai & Liu (2000) Halbert & Manjunath (2004) refers to the bibliographic citation of	This plant is reported as common host of <i>D. citri</i> . Synonyms: -Citrus aurantium f. deliciosa (Ten.) M.Hiroe -Citrus aurantium var. tachibana Makino -Citrus aurantium var. tachibana Makino -Citrus chrysocarpa Lush. This plant is reported as common host of <i>D. citri</i> . Synonyms: -Citrus Grandis (Grapefruit) This plant is reported as host of <i>D. citri</i> : common host, a preferred host in Florida and (DPI), best host in laboratory assays (Tsai & Liu, 2000). Synonyms: -Citrus aurantium ß sinensis L.		
Citrus paradisi Macfad.	(2004) refers to the bibliographic citation of Aubert (1987) and Florida surveys Halbert & Manjunath (2004) refers to the bibliographic citation of Aubert (1987), Florida surveys and Tsai & Liu (2000) Halbert & Manjunath (2004) refers to the bibliographic citation of Aubert (1987, 1990a)	This plant is reported as common host of <i>D. citri</i> . Synonyms: -Citrus aurantium f. deliciosa (Ten.) M.Hiroe -Citrus aurantium var. tachibana Makino -Citrus aurantium var. tachibana Makino -Citrus chrysocarpa Lush. This plant is reported as common host of <i>D. citri</i> . Synonyms: -Citrus Grandis (Grapefruit) This plant is reported as host of <i>D. citri</i> : common host, a preferred host in Florida and (DPI), best host in laboratory assays (Tsai & Liu, 2000). Synonyms:		
Citrus paradisi Macfad.	(2004) refers to the bibliographic citation of Aubert (1987) and Florida surveys Halbert & Manjunath (2004) refers to the bibliographic citation of Aubert (1987), Florida surveys and Tsai & Liu (2000) Halbert & Manjunath (2004) refers to the bibliographic citation of Aubert (1987, 1990a) and Florida surveys Halbert & Manjunath	This plant is reported as common host of <i>D. citri</i> . Synonyms: -Citrus aurantium f. deliciosa (Ten.) M.Hiroe -Citrus aurantium var. tachibana Makino -Citrus aurantium var. tachibana Makino -Citrus chrysocarpa Lush. This plant is reported as common host of <i>D. citri</i> . Synonyms: -Citrus Grandis (Grapefruit) This plant is reported as host of <i>D. citri</i> : common host, a preferred host in Florida and (DPI), best host in laboratory assays (Tsai & Liu, 2000). Synonyms: -Citrus aurantium ß sinensis L.		
Citrus paradisi Macfad. Citrus sinensis (L.) Osbeck	(2004) refers to the bibliographic citation of Aubert (1987) and Florida surveys Halbert & Manjunath (2004) refers to the bibliographic citation of Aubert (1987), Florida surveys and Tsai & Liu (2000) Halbert & Manjunath (2004) refers to the bibliographic citation of Aubert (1987, 1990a) and Florida surveys Halbert & Manjunath (2004) refers to the	This plant is reported as common host of <i>D. citri</i> . Synonyms: -Citrus aurantium f. deliciosa (Ten.) M.Hiroe -Citrus aurantium var. tachibana Makino -Citrus aurantium var. tachibana Makino -Citrus chrysocarpa Lush. This plant is reported as common host of <i>D. citri</i> . Synonyms: -Citrus Grandis (Grapefruit) This plant is reported as host of <i>D. citri</i> : common host, a preferred host in Florida and (DPI), best host in laboratory assays (Tsai & Liu, 2000). Synonyms: -Citrus aurantium ß sinensis L. This plant is reported as common host of <i>D. citri</i> .		
Citrus paradisi Macfad. Citrus sinensis (L.) Osbeck	(2004) refers to the bibliographic citation of Aubert (1987) and Florida surveys Halbert & Manjunath (2004) refers to the bibliographic citation of Aubert (1987), Florida surveys and Tsai & Liu (2000) Halbert & Manjunath (2004) refers to the bibliographic citation of Aubert (1987, 1990a) and Florida surveys Halbert & Manjunath (2004) refers to the bibliographic citation of Aubert (2004) refers to the bibliographic citation of	This plant is reported as common host of <i>D. citri</i> . Synonyms: -Citrus aurantium f. deliciosa (Ten.) M.Hiroe -Citrus aurantium var. tachibana Makino -Citrus aurantium var. tachibana Makino -Citrus chrysocarpa Lush. This plant is reported as common host of <i>D. citri</i> . Synonyms: -Citrus Grandis (Grapefruit) This plant is reported as host of <i>D. citri</i> : common host, a preferred host in Florida and (DPI), best host in laboratory assays (Tsai & Liu, 2000). Synonyms: -Citrus aurantium ß sinensis L. This plant is reported as common host of <i>D. citri</i> .		
Citrus paradisi Macfad. Citrus sinensis (L.) Osbeck	(2004) refers to the bibliographic citation of Aubert (1987) and Florida surveys Halbert & Manjunath (2004) refers to the bibliographic citation of Aubert (1987), Florida surveys and Tsai & Liu (2000) Halbert & Manjunath (2004) refers to the bibliographic citation of Aubert (1987, 1990a) and Florida surveys Halbert & Manjunath (2004) refers to the bibliographic citation of Aubert (1990a) and	This plant is reported as common host of <i>D. citri</i> . Synonyms: -Citrus aurantium f. deliciosa (Ten.) M.Hiroe -Citrus aurantium var. tachibana Makino -Citrus aurantium var. tachibana Makino -Citrus chrysocarpa Lush. This plant is reported as common host of <i>D. citri</i> . Synonyms: -Citrus Grandis (Grapefruit) This plant is reported as host of <i>D. citri</i> : common host, a preferred host in Florida and (DPI), best host in laboratory assays (Tsai & Liu, 2000). Synonyms: -Citrus aurantium ß sinensis L. This plant is reported as common host of <i>D. citri</i> . Synonyms: -Afraurantium A. Chev.		
Citrus paradisi Macfad. Citrus sinensis (L.) Osbeck	(2004) refers to the bibliographic citation of Aubert (1987) and Florida surveys Halbert & Manjunath (2004) refers to the bibliographic citation of Aubert (1987), Florida surveys and Tsai & Liu (2000) Halbert & Manjunath (2004) refers to the bibliographic citation of Aubert (1987, 1990a) and Florida surveys Halbert & Manjunath (2004) refers to the bibliographic citation of Aubert (2004) refers to the bibliographic citation of	This plant is reported as common host of <i>D. citri</i> . Synonyms: -Citrus aurantium f. deliciosa (Ten.) M.Hiroe -Citrus aurantium var. tachibana Makino -Citrus aurantium var. tachibana Makino -Citrus chrysocarpa Lush. This plant is reported as common host of <i>D. citri</i> . Synonyms: -Citrus Grandis (Grapefruit) This plant is reported as host of <i>D. citri</i> : common host, a preferred host in Florida and (DPI), best host in laboratory assays (Tsai & Liu, 2000). Synonyms: -Citrus aurantium ß sinensis L. This plant is reported as common host of <i>D. citri</i> . Synonyms: -Afraurantium A. ChevAurantium MillCitrofortunella J.W. Ingram & H.E. Moore -Clymenia Swingle		
Citrus paradisi Macfad. Citrus sinensis (L.) Osbeck	(2004) refers to the bibliographic citation of Aubert (1987) and Florida surveys Halbert & Manjunath (2004) refers to the bibliographic citation of Aubert (1987), Florida surveys and Tsai & Liu (2000) Halbert & Manjunath (2004) refers to the bibliographic citation of Aubert (1987, 1990a) and Florida surveys Halbert & Manjunath (2004) refers to the bibliographic citation of Aubert (1990a) and	This plant is reported as common host of <i>D. citri</i> . Synonyms: -Citrus aurantium f. deliciosa (Ten.) M.Hiroe -Citrus aurantium var. tachibana Makino -Citrus aurantium var. tachibana Makino -Citrus chrysocarpa Lush. This plant is reported as common host of <i>D. citri</i> . Synonyms: -Citrus Grandis (Grapefruit) This plant is reported as host of <i>D. citri</i> : common host, a preferred host in Florida and (DPI), best host in laboratory assays (Tsai & Liu, 2000). Synonyms: -Citrus aurantium ß sinensis L. This plant is reported as common host of <i>D. citri</i> . Synonyms: -Afraurantium A. ChevAurantium MillCitrofortunella J.W. Ingram & H.E. Moore -Clymenia Swingle -Eremocitrus Swingle		
Citrus paradisi Macfad. Citrus sinensis (L.) Osbeck	(2004) refers to the bibliographic citation of Aubert (1987) and Florida surveys Halbert & Manjunath (2004) refers to the bibliographic citation of Aubert (1987), Florida surveys and Tsai & Liu (2000) Halbert & Manjunath (2004) refers to the bibliographic citation of Aubert (1987, 1990a) and Florida surveys Halbert & Manjunath (2004) refers to the bibliographic citation of Aubert (1990a) and	This plant is reported as common host of <i>D. citri</i> . Synonyms: -Citrus aurantium f. deliciosa (Ten.) M.Hiroe -Citrus aurantium var. tachibana Makino -Citrus aurantium var. tachibana Makino -Citrus chrysocarpa Lush. This plant is reported as common host of <i>D. citri</i> . Synonyms: -Citrus Grandis (Grapefruit) This plant is reported as host of <i>D. citri</i> : common host, a preferred host in Florida and (DPI), best host in laboratory assays (Tsai & Liu, 2000). Synonyms: -Citrus aurantium ß sinensis L. This plant is reported as common host of <i>D. citri</i> . Synonyms: -Afraurantium A. ChevAurantium MillCitrofortunella J.W. Ingram & H.E. Moore -Clymenia Swingle -Eremocitrus Swingle -Feroniella Swingle		
Citrus paradisi Macfad. Citrus sinensis (L.) Osbeck	(2004) refers to the bibliographic citation of Aubert (1987) and Florida surveys Halbert & Manjunath (2004) refers to the bibliographic citation of Aubert (1987), Florida surveys and Tsai & Liu (2000) Halbert & Manjunath (2004) refers to the bibliographic citation of Aubert (1987, 1990a) and Florida surveys Halbert & Manjunath (2004) refers to the bibliographic citation of Aubert (1990a) and	This plant is reported as common host of <i>D. citri</i> . Synonyms: -Citrus aurantium f. deliciosa (Ten.) M.Hiroe -Citrus aurantium var. tachibana Makino -Citrus aurantium var. tachibana Makino -Citrus chrysocarpa Lush. This plant is reported as common host of <i>D. citri</i> . Synonyms: -Citrus Grandis (Grapefruit) This plant is reported as host of <i>D. citri</i> : common host, a preferred host in Florida and (DPI), best host in laboratory assays (Tsai & Liu, 2000). Synonyms: -Citrus aurantium ß sinensis L. This plant is reported as common host of <i>D. citri</i> . Synonyms: -Afraurantium A. ChevAurantium MillCitrofortunella J.W. Ingram & H.E. Moore -Clymenia Swingle -Eremocitrus Swingle		





		Thosas plants are reported as common best of		
		Theses plants are reported as common host of		
		D. citri.		
Clausena anisum-olens Merrill	Halbert & Manjunath	Synonyms:		
	(2004) refers to the	-Cookia anisum-olens Blanco		
	bibliographic citation of	-Clausena laxiflora Quis. & Merrill		
	Aubert (1990a)	-Clausena sanki (Perr.) Molino		
		This plant is reported as occasional host of D .		
		citri, observed nymphal development.		
Clausena lansium (Lour.) Skeels	Halbert & Manjunath	Synonyms:		
, ,	(2004) refers to the	-Clausena wampi (Blanco), Oliver.		
	bibliographic citation of	-Clausena punctata (Sonn.), Rehd. & E.H. Wils		
	Koizumi et al. (1996),	, , , , , , , , , , , , , , , , , , , ,		
	Aubert (1990) and	This plant is reported as host of D. citri: poor host		
	Florida surveys	(Koizumi et al., 1996), common host (Aubert,		
		1990), population highly variable (FL surveys).		
Eremocitrus glauca (Lindl.)	MAPAMA (2015)	Synonym:		
(Australian desert lime)		-Triphasia glauca Lindl.		
Esenbeckia berlandieri Baill. ex	MAPAMA (2015)	Synonyms:		
Hemsl	, ,	-Esenbeckia berlandieri subsp. berlandieri		
		-Esenbeckia ovata Brandegee		
		-Esenbeckia yaaxhokob Lundell		
Fortunella spp.	Halbert & Manjunath	Species:		
Fortunella Spp.	(2004) refers to the	·		
	bibliographic citation of	-Fortunella crassifolia		
	Aubert (1987, 1990a)	-Fortunella hindsii		
	/ (1507) 1550u)	-Fortunella japonica		
		-Fortunella margarita		
		-Fortunella obovata		
		-Fortunella polyandra		
		These plants are reported as occasional host of		
		D. citri , nymphal development in laboratory only		
		(Aubert 1990).		
Glycosmis pentaphylla	MAPAMA (2015)	Synonyms:		
		- Bursera nitida FernVill.		
		- Chionotria monogyna Walp.		
		- C. rigida Jack		
		- Glycosmis arborea (Roxb.) DC.		
		- G. arborea var. linearifoliolata V. Naray.		
		- G. chylocarpa Wight & Arn.		
		- G. madagascariensis Corrêa ex Risso		
		- G. pentaphylla (Retz.) Corrêa		
		- <i>G. pentaphylla</i> (Retz.) Correa - <i>G. pentaphylla</i> var. linearifoliolis Tanaka		
Micro citure Conincelo	MADAMA (2015)	- G. quinquefolia Griff.		
Microcitrus Swingle	MAPAMA (2015)	Synonym:		
		-Microcitrus australasica (F. Muell.) Swingle		
	11-11	1915		
Murraya koenigii (L.) Sprengel	Halbert & Manjunath	Synonyms:		
	(2004) refers to the	-Bergera koenigii L.		
	bibliographic citation of	-Chalcas koenigii (L.) Kurz		
	Koizumi et al. (1996),	This plant is reported as host30 of D. citri: good		
	Aubert (1987, 1990ª), Lim et al. (1990) and	host (Koizumi, 1996), occasional host, no egg		
	Florida surveys	observed (Aubert, 1987), good host with		
	i ioriua surveys	· -		
		nymphal development (Aubert, 1990a), not an		
		excellent host but will support a small		
		population, including eggs (FL surveys)		





Murraya papiantata (1.)	- Rae, et al. (1997)	Synanyma		
Murraya paniculata (L.)	- Kae, et al. (1997) - Étienne, et al. (2001)	Synonyms:		
	- Tsai, J.H & Liu, Y.J.	-Murraea exotica L.		
	(2000)	-Connarus sp.		
	- Halbert & Manjunath	-Chalcas sp.		
	(2004) refers to the	-Limonia malliculensis		
	bibliographic citation of	It is a preferential host of <i>D. citri</i> . It blooms throughout		
	Koizumi et al. (1996),	the year, its flowers are fragrant. It is also a host plant		
	Aubert (1987) and	for predators of the Coccinellidae and Chrysopid		
	Florida surveys	families, as well as the parasitoid Tamarixia radio		
		(Hymenoptera).		
	Nava et al. (2007)	This plant is widely planted in urban areas as landscap		
		hedge, it could serve as an alternate host		
	-Lozano-Contreras &	maintaining high <i>D. citri</i> populations during the periods		
	Ramírez-Jaramillo	when young citrus shoots are not available.		
	(2018)	Murraya spp. are good hosts of <i>D. citri</i> , and are		
		resistant or at least tolerant to citrus greening disease.		
Naringi crenulata (Roxb.) Nicolson	MAPAMA (2015)	Synonyms:		
		-Hesperethusa crenulata (Roxb.) Roem.		
		-Limonia crenulata Roxb.		
Pamburus missionis (Wall. ex Wight)	MAPAMA (2015)	Synonym:		
Swingle		-Limonia missionis Wight		
Jwillgie		Limonia missionis vvigni		
Poncirus trifoliata (L.) Raf.	Halbert & Manjunath	Synonyms:		
(=,,	(2004) refers to the	-Aegle sepiaria DC		
	bibliographic citation of	-Citrus trifolia Thunb.		
	Koizumi et al. (1996),	-Citrus trifoliata L.		
	Aubert (1987, 1990a)	-Citrus trifoliata subf. Monstrosa		
		-Citrus triptera		
		-Limonia trichocarpa		
		-Pseudaegle sepiaria		
		This plant is reported as assessment beat of S		
		This plant is reported as occasional host of D .		
Constitute board to the con-	B44 D484 4 (204 T)	citri, eggs, but no nymphs (Aubert 1987, 1990a)		
Severinia buxifolia (Poir.) Ten.	MAPAMA (2015)	Synonyms:		
		-Atalantia bilocularis (Roxb.) Wall. ex Skeels		
		-Atalantia buxifolia (Poir.) Oliv.		
		-Citrus buxifolia Poir.		
		-Limonia bilocularis Roxb.		
		-Sclerostylis buxifolia (Poir.) Benth.		
Swinglea glutinosa (Blanco) Merr.	MAPAMA (2015)	Synonyms:		
		-Limonia glutinosa Blanco		
	B48B454 (865-1)			
Tetradium ruticarpum (A. Juss) T.G.	MAPAMA (2015)	Synonyms:		
Hartley		-Euodia ruticarpa (A. Juss.) Benth.		
		-Evodia ruticarpa (A. Juss.) Hook.f. & Thomson		
Toddalia asiática (L.) Lam	Halbert & Manjunath	Synonyms:		
	(2004) refers to the bibliographic citation of	-Toddalia aculeata Pers.		
	Aubert (1987, 1990a)	-Toddalia ambigua Turcz.		
	Aubeit (1307, 1330d)	-Toddalia angustifolia Lam.		
		-Toddalia asiatica gracilis Gamble		
		-Toddalia asiatica var. floribunda (Wallich) Kurz		
		-Toddalia asiatica var. obtusifolia Gamble		
		-Toddalia effusa Turcz.		
		-Toddalia floribunda Wall.		
		-Toddalia micrantha Steud.		





		-Toddalia nitida Lam. -Toddalia rubicaulis Roem. & Schult. -Toddalia schmidelioides Baker -Toddalia tonkinensis Guill. -Toddalia willdenowii Steud.
		Common names: orange climber (Eng), ranklemoentjie (Afr), gwambadzi (Venda) This plant is reported as occasional host of <i>D.</i> citri, no eggs observed.
Triphasia trifolia (Burm. f.) P. Wilson	Halbert & Manjunath (2004) refers to the bibliographic citation of Koizumi et al. (1996), Aubert (1987, 1990a) and DPI Citrus Arboretum survey	Synonyms: -Limonia trifolia Burm. f., -Triphasia aurantiola Lour. This plant is reported as poor host (Koizumi, 1996), occasional host (Aubert, 1987), all stages and damage evident (FL surveys).
Alternative host plants (Not Rutaceae family)	Source/ Reference	Observations
Artocarpus heterophyllus Lamarck	Halbert & Manjunath (2004) refers to the bibliographic citation of Shivankar et al. (2000)	Synonyms: -Artocarpus brasiliensis Ortega -Artocarpus maximus Blanco -Artocarpus nanca Noronha -Artocarpus philippensis Lam.

1.1.4. Detection of Natural Enemies

In this section we simply list those natural enemies of interest in the biological control of the two species of psyllid HLB vectors. Information on refuge plants for these species or those species of greatest interest will be expanded in section 3.2 on control methods.

1.1.4-a) Natural enemies of *Trioza erytreae* Predators:

According to Catling (1970) field studies carried out in Transval and in Swaziland, they showed that *T. erytreae* is attacked by a complex of predators, including several species of neuroptera (crisopa, hemerobiidae and coniopterygidae), diptera (syrup), coleoptera (coccinellids), spiders and mites. Also in Madeira, they were able to observe that the populations of these predators, although little synchronized with *T. erytreae* at the beginning of summer, contributed to the reduction of the pest from mid-summer, continuing quite active in autumn and early winter (Passos from Caevalho & Franquinho Aguiar, 1997). The neuroptero *Chrysopa pudica* (Navás, 1914), the Syrphus *Allograpta pfeifferi* (Bigot, 1884), the coccinellid *Cheilomenes propinqua* (Mulsant, 1850), and the phytoseido *Iphiseius degenerans* (Berlese, 1889) are cited.

Estévez et al. (2018) in their study on the natural biological control of the African psyllid in the citrus crops of the Canary Islands, they observed ten predatory species (a neuroptera, two anthocorrids, six coccinellids, one syrphus). These authors report the Neoptera *Chrysoperla carnea* (Stephens), the sphynx *Episyrphus balteatus* (De Geer), the coccinellids *Harmonia axyridis* Pallas, *Exochomus quadripustulatus* (L.), *Olla v-nigrum* (Mulsant), *Cryptolaemus montrouzieri* Mulsant, *Delphastus catalinae* (Horn) and the anthocorid hemiptera *Orius albidipennis* Reuter (as = *O. laevigatus*) and *Anthocoris* sp.





Parasites:

Catling (1969b) showed in his studies, that parasitism is an important factor in the control of psila populations, the intensity of the parasitism being variable, depending mainly on the synchronization between the parasitoid and psila populations. In his studies the main parasite found was *Tamarixia dryi* (=*Tetrastichus radiadus* Waterston) (Waterston, 1922), sometimes surpassed by *Psyllaephagus pulvinatus* (Waterston).

McDaniel & Moran (1972) also refer to the importance of parasitoids as limiting factors for the abundance of the nymph populations of *T. erytreae*, mainly the eulophid *T. dryi*, which acts as an ectoparasite, and the encycled endoparasite *Psyllaephagus pulvinatus* (Waterston). In the same way that Catling (1969), these authors shows the importance for the control of the pest, of the relationship between parasitoids and their hyperparasitoids, mostly *Aphidencyrtus cassatus*, encyrtid present in the Rhodesian región, described for the first time by Annecke (1969).

Prinsloo (1980) establishes that the species next to *T. radiatus*, often referred to as *T.? radiatus*, in much of the bibliography on the biological control of *T. erytreae* is actually the eulophid *Tamarixia dryi*, native species of Africa and main parasitoid of *T. erytreae* (Prinsloo, 1984). Some authors have commented on the existence of another eulophid ectoparasite, *Tetrastichus sicarius* Waterston, which, like *T. dryi*, attacks the nymphal stages 3, 4 and 5 of *Trioza erytreae*, and both originally have been described in Kenya. However, some taxonomists consider *T. sicarius* as a synonym for *T. dryi*.

Tamesse (2009) in his study in Cameroon, cites the following parasites: **Syrphophagus cassatus**, **Psyllaephagus pulvinatus**, **Tamarixia** sp. and **Tamarixia dryi**. Several species like **Dilyta sp**. (*Figitidae*) and **Aphanogmus sp**. (*Ceraphronidae*), were cited for the first time in this study, in the parasitoid complex of **T. erytreae**.

In the particular case of Reunion Island, in 1972, was carried out the introduction of *Tamarixia dryi* and *Psyllaephagus pulvinatus*. Between 1972 and 1979, *T. dryi* was fully established, greatly reducing the number of psyllids in citrus fruits. In 1974, two years after the release of *T. dryi*, a significant reduction in attacks of *T. erytreae* was observed in areas of the island above 500 meters above sea level. In 1976, only a few shoots of lemon trees had symptoms of galls on the leaves, and since 1979, *T. erytreae* detections were very low, less than 5 leaves per lemon tree with symptoms throughout the island. Since 1980, due to the high percentage of parasitism obtained after the releases of *T. dryi* (Aubert et al., 1980) the pest was considered eradicated.

Taking into account the results in Reunion Island, it has been demonstrated that in biological control experiences of *T. erytreae*, the best results have been obtained through classical biological control, with the introduction of the specific parasitoid *Tamarixia dryi*.

Estevez, et al. (2018) did not observe parasitism by hymenoptera, nor evidence of this on any of the nymphal stages of *T. erytreae*. They only observed very frequently the presence of larvae of a mite belonging to the family *Erythraeidae* (*Trombidiformes, Prostigmata*); the larvae of these organisms are parasites of other arthropods, while adults are free-living predators.

Pérez-Rodríguez et al. (2019) also showed that parasitoids of the genus *Tamarixia* are among the most effective natural enemies of *T. erytreae* in South Africa, especially *Tamarixia dryi*. This species was the most abundant primary parasitoid (90-95%) followed by *P. pulvinatus* (79-80%) and *Tamarixia* sp. (65-70%). The most abundant hyperparasitoid was the infected *Aphidencyrtus cassatus* Annecke.





Entomophatogenics

In South Africa, the *Cladosporium oxysporum* fungus was isolated from the pseudococcal *Planoccocus citri*, and was multiplied and tested in the laboratory against *T. erytreae* with good results (Samways & Grech, 1986). Likewise, it has been observed that *Capnodium citri*, which induces a blackish mold, commonly known as fumagina or bold, is capable of causing a fungal epizootic in *T. erytreae* in artificial breeding. However, the effects of the two fungi are dependent on density, which is not compatible with the control of low levels of plague, being frequent on natural conditions (Aubert, 1987).

Table 6. Natural enemies of <i>Trioza erytreae</i>				
Species	Type (Pred/Par/Entomo)*	Stage of Host	CSA*	Reference and location
Adalia bipunctata (Coleoptera, Coccinellidae)	Predator of aphids, ocassional predator of psyllid.	Eggs	CA	Cocuzza et al. (2016) Canary Island
Brumus quadripustulatus (Coleoptera, Coccinellidae)	Predator of aphids		CA	Cocuzza et al. (2016) Canary Island
Allograpta pfeifferi (Diptera)	Predator (only when they were the only food offered and after 1 - 2 days)	Nymphs	CA	Hristova (2014)
Cheilomenes propinqua (Coleoptera)	Predator	Nymphs and adults	CA	Hristova (2014)
Chilocorus nigritus (F.) (Coleoptera, Coccinellidae)	Ocassional predator of psyllid	Nymphs	CA	Cocuzza et al. (2016) South Africa
Chrysopa pudica Nava (Neuroptera, Chrysopidae)	Generalist predators	Nymphs	CA	Cocuzza et al. (2016) South Africa
Chrysoperla carnea (Neuroptera, Chrysopidae)	Generalist predators	Nymphs and eggs	CA	Cocuzza et al. (2016) Canary Island
Cladosporium oxysporum (Berk. & Curt.)	Entomophatogenic fungus	Nymphs	CA	(Samways & Grech, 1986) Cocuzza et al. (2016) South Africa
Cryptolaemus montrouzieri (Coleoptera, Coccinellidae)	Predator of mealybugs, ocassional predator of psyllid.	Eggs	CA	Cocuzza et al. (2016) Canary Island
Exochomus quadripustulatus (L) (Coleoptera, Coccinellidae)	Predator of mealybugs, ocassional predator of psyllid.	Nymphs	CA	Estévez et al. (2018) Canary Island
Episyrphus balteatus (Diptera, Syrphidae)	Generalist predator	Nymphs		Hristova (2014)
Delphastus catalinae (Horn) (Coleoptera, Coccinellidae)	Predator of white flies and ocassional predator of psyllid.	Eggs	CA	Estévez et al. (2018) Canary Island





Harmonia axyridis	Predator	Nymphs and	CA	Cocuzza et al. (2016)
(Coleoptera, Coccinellidae)	Predator of mites,	eggs		Canary Island Cocuzza et al. (2016)
Iphiseius degenerans (Berlese) (Acari, Phytoseiid)	ocassional predator of psyllid.	Nymphs and eggs	CA	Hristova (2014) South Africa
Leptus sp. (Acari, Erythraeidae)	Parasite	Nymphs and adults	CA	Cocuzza et al. (2016) Canary Island
Microtus sjoestedti Wheel	Generalist predator	Nymphs	CA	Cocuzza et al. (2016) South Africa
Mites belonging to the genera Bochartia and Abrolophus	Ocassional predator of psyllid.	Nymphs	CA	Cocuzza et al. (2016) South Africa
Olla v-nigrum (Mulsant) (Coleoptera, Coccinellidae)	Predator of coccidae, ocassional predator of psyllid.	Nymphs	CA	Estévez et al. (2018) Canary Island
Orius albidipennis (Hemiptera, Anthocoridae)	Generalist predator	Eggs	CA	Cocuzza et al. (2016) Canary Island
Psyllaephagus pulvinatus Waterston (Hymenoptera, Encyrtidae)	Parasitoide: Primary, Solitary, koinobiont endoparasitoid Is frequently attacked by a complex of hyperparasitoids	Nymphs	CA	Tamesse (2009) Cocuzza et al. (2016) Perez-Rodriguez et al. (2019) South Africa, Swaziland and Cameroom
Syrphophagus cassatus Annecke (Hymenoptera, Encyrtidae)	Parasitoide: secondary			Tamesse (2009) Cameroom
Tamarixia dryi (=Tetrastichus dryi) (Waterston) (Hymenoptera, Eulophidae)	Parasitoide: Primary, Solitary, koinobiont ectoparasitoid Has been reported as the most common and effective parasitoid of <i>T.</i> erytreae Is frequently attacked by a complex of hyperparasitoids	Nymphs	CA BCD	Tamesse (2009) Perez-Rodriguez et al. (2019) Cameroom Canary Island, South Africa, Reunion Island, Mauritius, Swaziland
Tamarixia sp. (Hymenoptera, Eulophidae)	Parasitoide: Primary parasitoid.	Nymphs	CA BCD	Perez-Rodriguez, J., Kruger, K., et al. (2019) South Africa
Dilyta sp. (Hymenoptera, Figitidae)		Nymphs		Tamesse, J.L. (2009) Cameroom
Aphanogmus sp. (Hymenoptera, Ceraphronidae)		Nymphs		Tamesse, J.L. (2009) Cameroom

^{*}Type of NE: Predator (Pre), Parasite (Par), Entomophatogenic (Entomo)

with results in the field (BCD)

^{*}Current state of application of the natural enemy (CSA): Research (Re), Cited application (CA), Biological control demonstrated





1.1.4-b) Natural enemies of *Diaphorina citri* Predators:

The species complex of biological control agents attacking **D. citri** varies geographically, but usually includes various species of ladybeetles (Coleoptera: Coccinellidae); syrphid flies (Diptera: Syrphidae); lacewings (Neuroptera: Chrysopidae, Hemerobiidae); and spiders (Aranae).

One species of *Scymnus* (Coccinellidae) has been reported in Brazil (Gravena et al. 1996). Syrphids in the genus *Allograpta* have been found in Reunion and Nepal (Aubert 1987) and in Florida (Michaud 2002). Miranda et al. (2008) describe the fallowing insects as predators of *D. citri Cycloneda sanguinea* (L.), *Chilocorus cacti* (L.), *Exochomus cubensis* Dimn, *Scymnus distinctus* Casey (Coleoptera: Coccinellidae), *Chrysopa* sp. (Neuroptera: Chrysopidae) y *Ocyptamus* sp. (Diptera: Syrphidae). In Florida, the most abundant predators are *Harmonia axyridis* and *Olla v-nigrum* (Michaud 2001; Michaud 2002; Michaud 2004). *Olla v-nigrum* it was a relatively rare species before the arrival of *D. citri*, but exhibited a marked functional response to the establishment of *D. citri* (Michaud 2001).

Both Michaud (2002, 2004) in Florida and Al-Ghamdi (2000) in Saudi Arabia have observed that spiders may be important predators for **D. citri.** In Saudi Arabia, spiders accounted for 33.6% of total predators (Al-Ghamdi 2000). Several other predators, including a histerid beetle, *Saprinus chalcites* Illiger (Al-Ghamdi 2000).

Michaud & Olsen (2004) performed a series of experiments to assess the nutritional suitability of **D.** citri as a prey for 5 species of coccinellids. The results of the consumption assays reveal that adults of **H.** axyridis, **C.** coeruleus and **O.** v-nigrum are voracious feeders on **D.** citri.

Parasites:

There are two well-known primary parasites of *D. citri*: one is a eulophid ectoparasite, *Tamarixia* (=Tetrasticus) radiata (Waterston) (Hymenoptera: Eulophidae) and the other is an encyrtid endoparasite, *Diaphorencyrtus aligarhensis* (Shaffee et al., 1973) (Hymenoptera: Encyrtidae). Tamarixia radiata is more efficient at parasitizing *D. citri* than *D. aligarhensis* (Tang, 1989).

Tamarixia radiata is an idiobionte specific ectoparasitoid of nymphs of the Asian citrus psyllid, which was described from specimens that emerged from parasitized nymphs of **D. citri** on lemon leaves collected in Pakistan (Waterston, 1922). **T. radiata** was successfully introduced for the control of **D. citri** in the Reunion Islands, Taiwan, Mauritius, the Philippines, Saudi Arabia, Indonesia (East Java), Guadeloupe and the United States (Florida) (Grafton-Cardwell et al., 2013).





Entomophatogenics

The pathogenic fungi may be the most important mortality factor for *D. citri*, nymphal mortality of 60-70% could be expected where minimum daily relative humidity is high (Aubert 1987). Other entomopathogenic fungi have been reported, these include *Isaria fumosorosea* (Wize) *(=Paecilomyces fumosoroseus)* (Hypocreales: Cordycipitaceae), *Lecanicillium lecanii* R. Zare & W Gams, *Beauveria bassiana* (Bals.) Vuill., e *Hirsutella citriformis* Speare (Subandiyah et al., 2000; Meyer et al. 2007; Humber et al., 2011; Casique-Valdes et al., 2011)

	Table 7. Natu	ral enemies of <i>Did</i>	aphorina citri	
Species	Type (Pred/Par/Entomo)*	Stage of Host	CSA*	Reference and location
Anystis baccarum (L.) (Acari)	Ocassional predator		CA	Yang et al. (2006) Cited in Hall (2008) China
<i>Beauveria bassiana</i> (Bals.) Vuill.	Entomophatogenic fungus		CA	Rivero Aragon & Grillo-Ravelo (2000) Yang et al. (2006) cited in Hall (2008) Cuba, China
Brumus suturalis (Fab.) (Coleoptera: Coccinellidae)	Generalist predator		CA	Hall (2008) India
Capnodium citri Mont.	Entomophatogenic fungus	Nymphs	CA	Aubert (1987) cited in Halbert & Manjunath (2004) y Hal (2008) Florida
Cephalosphorium lecanii Zimm (Verticillium lecanii)	Entomophatogenic fungus		CA	Rivero-Aragon & Grillo- Ravelo (2000) Xie et al. (1988) cited in Hall (2008) Cuba, China
Cheilomenes sexmaculata Fab. (Coleoptera: Coccinellidae)	Ocassional predator		CA	Hall (2008) India
Chilocorus nigrita (Fab.) (Coleoptera: Coccinellidae)	Ocassional predator		CA	Hall (2008) India
Chilocorus cacti (L.) (Coleoptera: Coccinellidae)	Ocassional predator			Miranda et al. (2008)
Chrysopa boninensis Okamoto (Neuroptera: Chrysopidae)	Generalist predator		CA	Yang et al. (2006) cited in Hall (2008) China
Cycloneda sanguinea (L.)	Predator	Nymphs	CA	Michaud & Olsen (2004 Miranda et al. (2008) Florida





(Coleoptera:				
Coccinellidae)				
Cladosporium sp. nr. oxysporum Berk. & M.A. Curtis	Entomophatogenic fungus	Nymphs	CA	Aubert (1987 cited in Halbert & Manjunath (2004) Hall (2008) Florida
Coccinella rependa Thunberg (Coleoptera: Coccinellidae)	Generalist predator		CA	Hall (2008) India
Coccinella septempunctata L (Coleoptera: Coccinellidae)	Generalist predator		CA	Hall (2008) India
Coelophora inaequalis (F.) (Coleoptera: Coccinellidae)	Predator	Young nymphs	CA	Étienne et al. (2001) Guadeloupe islands
Curinus coeruleus Mulsant (larvae and adult females)	Predator	Nymphs	CA	Michau & Olsen (2004) Hall (2008) Florida
Cycloneda sanguinea L. (adults and larvae)	Predator	Nymphs	CA	Michaud (1999, 2002a) cited in Michaud & Olsen (2004) Hall (2008) Florida
Diaphorencyrtus aligarhensis (Hymenoptera: Encyrtidae)	Parasite: Endoparasitoid (well-known parasitoid)	Nymphs	CA	Étienne, et al. (2001) Hall, E.G. (2008) India, Philipine, Vietnam, China, Guadeloupe islands, Réunion Island, Taiwan,
For the more shill don't				Florida Michaud, J.P. & Olsen
Exochomus childreni Mulsan (larvae)	Predator	Nymphs	CA	L.E. (2004) Hall (2008) Florida
Harmonia axyridis Pallas (larvae and adult females)	Predator	Nymphs	CA	Michaud & Olsen (2004) Halbert & Manjunath (2004) Hall (2008) Florida
Hibana velox (Becker)	Predator		CA	Michaud (2004) cited in Hall (2008) Florida
Hirsutella citriformis Speare	Entomophatogenic fungus	Nymphs and adults	CA	Étienne et al. (2001) Rivero-Aragon & Grillo- Ravelo (2000) Subandiyah et al. (2000) Étienne et al. (2001) cited in Hall (2008) México, Indonesia, Cuba, Guadeloupe islands
Isaria fumosorosea Wize (= Paecilomyces fumosoroseus)	Entomophatogenic fungus	Nymphs	CA	Subandiyah et al. (2000) cited in Hall, E.G. (2008) Indonesia





				México, Cuba
Lecanicillium lecanii R. Zare & W Gams	Entomophatogenic fungus	Nymphs	CA	Subandiyah et al., (2000) Meyer et al. (2008) Hunter et al. (2011) Indonesia México, Cuba
Olla v-nigrum Mulsant (larvae and adult females)	Predator	Nymphs	CA	Michaud & Olsen (2004) Hall (2008) Florida
Psyllaephagus diaphorinae Lin & Tao	Parasite	Nymphs	CA	(Viraktamath & Bhumannavar, 2002) cited in Halbert & Manjunath (2004) Philippines
Saprinus chalcites Illiger	Predator	Nymphs	CA	(Al-Ghamdi 2000) cited in Halbert & Manjunath (2004) Saudi Arabia
Species of <i>Scymnus</i> (Coccinellidae)	Predator		CA	(Gravena et al. 1996) cited in Halbert & Manjunath (2004) Brazil
Allograpta spp. (Ex. Allograpta obliqua Say)	Predator	Nymphs	CA	(Aubert, 1987; (Michaud 2002) cited in Hall, E.G. (2008)
Syrphophagus taiwanus Hayat & Lin	Parasite: Hyperparasite	Nymphs	CA	Réunion, Nepal, Florida (Viraktamath & Bhumannavar, 2002) cited in Halbert & Manjunath (2004) Taiwan
Tamarixia radiata (Hymenoptera: Eulophidae)	Parasite: idiobiont, ectoparasitoid	Nymphs	BCD	Étienne, et al. (2001). Hall, E.G. (2008) India, Guadeloupe Islands Mauritius, Réunion, Island, The United States (Florida and Texas), Taiwan, Brazil, Viet-nam, Puerto rico, Arabian Peninsula.
Ocyptamus sp.	Predator	Nymphs	CA	Miranda et al. (2008)
(Diptera: Syrphidae) Zelus longipes L.	Ocassional predator		CA	(Hall et al. 2008) cited in Hall, E.G. (2008) Florida

^{*}Type of NE: Predator (Pred), Parasite (Par), Entomophatogenic (Entomo)

with results in the field (BCD)

^{*}Current state of application of the natural enemy (CSA): Research (Re), Cited application (CA), Biological control demonstrated





References

- **Aksenov, A.A., Martini, X., Zhao, W., Stelinski, L.L. & Davis, C.E. (2014).** Synthetic blends of volatile, phytopathogen-induced odorants can be used to manipulate vector behavior. *Frontiers in Ecology and Evolution*. 2, 78. doi: 10.3389/fevo.2014.00078.
- **Al-Ghamdi, K. M. S. (2000).** A field study on synchrony between the populations of citrus Psylla, *Diaphorina citri* (Kuwayama) [sic.] (Homoptera: Psyllidae) and its natural enemies in western Saudi Arabia. *Bull. Fac. Agric.*, Cairo University 51, 227-238.
- **Annecke, D.P. (1969).** Records and descriptions of African Encyrtidae (Hymenoptera: Chalcidoidea). *Journal of the Entomological Society* of *South Africa* 32, 443-459.
- Arenas F.J., Casado, G., Duran-Vila, N. and Bové J.M. (2016). Guía para la identificación y manejo del Huanglongbing (HLB) y sus insectos vectores. Consejería de Agricultura, Pesca y Desarrollo Rural. Junta de Andalucía. Instituto de Investigación y Formación Agraria y Pesquera, 1-39.
- Arenas-Arenas, F.J., Duran-Vila, N., Quinto J. & Hervalejo, A. (2018). Is the presence of *Trioza erytreae*, vector of huanglongbing disease, endangering the Mediterranean citrus industry? Survey of its population density and geographical spread over the last years. *Journal of Plant Pathology*. https://doi.org/10.1007/s42161-018-0109-8.
- **Aubert B (1987).** *Trioza erytreae* Del Guercio and *Diaphorina citri* Kuwayama (Homoptera: Psylloidea), the two vectors of citrus greening disease: Biological aspects and possible control strategies. *Fruits* 42, 149-162.
- **Aubert B., Bove J.M., Etienne J. (1980).** La lute contre la maladie du greening des agrumes a l'íle de la Réunion. Resultats et perspectives. *Fruits* 35, 605-624.
- Aubert, B. & Hua, X.Y. (1990). Monitoring flight activity of *Diaphorina citri* on citrus and *Murraya canopies*. In: Aubert B, Tontyaporn S, Buangsuwon D (eds) Proceedings of the 4th International Asia Pacific Conference on Citrus Rehabilitation, February 1990, Chiang May, Thailand. FAO UNDP, Rome, 181–187.
- Boina, D.R., Bloomquist, J.B. (2015). Chemical control of the Asian citrus psyllid and of huanglongbing disease in citrus. *Pest. Manag. Sci.* Published online in Wiley Online Library: DOI10.1002/ps.3957.
- **Burdyn, L., Hochmaier, V.E. & Bouvet, J.P. R. (2019).** Guía para identificar Huanglongbing (HLB) y su insecto vector. Guía de Bolsillo. Secretaría de Producción Gobierno de Entre Ríos. Argentina, 69p.
- **CABI (2014).** CABI Datasheets. *Trioza erytreae* (African citrus psyllid). Disponible online en: http://www.cabi.org/isc/datasheet/54914 [con acceso: 10 de octubre de 2019].
- Casique-Valdes, R., Reyes-Martinez, A.Y., Sanchez-Peña, S. R., Bidochka, M. J., & Lopez-Arroyo, J.I. (2011). Pathogenicity of *Hirsutella citriformis* (Ascomycota: Cordycipitaceae) to *Diaphorina citri* (Hemiptera: Psyllidae) and *Bactericera cockerelli* (Hemiptera: Triozidae). *Florida Entomologist*, 94(3), 703–705. doi:10.1653/024.094.0341.
- **Catling, H. D. (1970).** Distribution of the psyllid vectors of citrus greening disease, with notes on the biology and bionomics of *Diaphorina citri*. *FAO Plant Prot*. Bull. 18, 8–15.





- **Catling, H.D. (1969).** The bionomics of the South African citrus psylla, *Trioza erytreae* (Del Guercio) (*Homoptera: Psyllidae*) I. The influence of the flushing rhythm of citrus and factors which regulate flushing. *J Entomol Soc South Afr* 32: 191-208
- Catling, H.D. (1973). Notes on the biology of the South African citrus psylla, *Trioza erytreae* (Del Guercio) (Homoptera: Psyllidae). *J Entomol Soc S. Afr* 36, 299–306.
- Childers, C.C and Rogers, M.E. (2005). Chemical Control and management approaches of the Asian Citrus Psyllid, *Diaphorina citri* Kuwayama (Homoptera: Psyllidae) in Florida Citrus. *Proc. Fla. State Hortic. Soc.* 118, 49–53.
- Cocuzza, G.E.M., Urbaneja, A.., Hernandez-Suarez, E., Siverio, F., Di Silvestro, S., Tena, A., Carmelo, R. (2017). A review on *Trioza erytreae* (african citrus psyllid), now in mainland europe, and its potential risk as vector of *huanglongbing (HLB) in citrus. Journal of Pest Science*, 90(1), 1-17.
- Cook, G., Maqutu, V., Van Vuuren, S. (2014). Population dynamics and seasonal fluctuation in the percentage infection of *Trioza erytreae* with *Candidatus Liberibacter africanus*, the African citrus greening pathogen, in an orchard severely infected with African greening and transmission by field-collected *Trioza erytreae*. *Afr Entomol* 22, 127-135.
- Coutinho-Abreu, I. V., McInally, S., Forster, L., Luck, R. & Ray, A. (2014). Odorcoding in a disease-transmitting herbivorous insect, the Asian citrus psyllid. *Chem Senses* 39, 539–549. https://doi.org/10.1093/chemse/bju023.
- **Della Vechia, J.F., et al (2019).** Effects of insecticide and acaricide mixtures on *Diaphorina citri* control. *Rev. Bras. Frutic.*, Jaboticabal 41 (1). DOI: http://dx.doi.org/10.1590/0100-29452019076.
- Dionisio, M.A, Hernández-Suárez, E. & Rizza, R. et al. (2019). Puesta a punto de un programa de control químico de *Trioza erytreae* (Del Guercio). I Jornada Citricultura. XI Jornada Fruticultura SECH Retos de I+D+i en Citricultura y Fruticultura. Sevilla, 18 y 19 de septiembre 2019.
- **EPPO (2014) PQR database.** European and Mediterranean Plant Protection Organization. Paris, France.
- Esteban Cortés, A. (2016). Diseño de una estrategia para el control biológico de *Trioza erytreae* (Del Guercio) y *Diaphorina citri* (Kuwayama). Trabajo Final de Grado. Grado en Ingeniería Agroalimentaria y del Medio Rural Orientación en Recursos Naturales y Medio Ambiente. Instituto Valenciano de Investigaciones Agrarias. 28 de noviembre de 2016. Disponible en http://hdl.handle.net/10251/76536.
- Estévez, J.R., Hristova, H., Rizza, R., Peña-Darias, A., Piedra-Buena, A., Siverio, F., Alvarez, C., Reyes, J.A., & Hernández-Suárez, E. (2018). Dinámica poblacional y control biológico natural de la psila africana en los cultivos de cítricos de Canarias. Sanidad Vegetal. *Levante Agrícola*, 3rer Trimestre.
- **Étienne, J., et al. (2001).** Biological control of *Diaphorina citri* (Hemiptera: Psyllidae) in Guadeloupe by imported *Tamarixia radiata* (Hymenoptera: Eulophidae). *Fruits*, 56 (5), 307-315.
- **Fordjour Aidoo, O. (2019).** Bio-ecology of the African citrus triozid *Trioza erytreae* Del Guercio (Hemiptera: Triozidae) on citrus in Kenya. Degree Doctor of Agricultural Sciences (Dr.agr.) of the Faculty of Agriculture Rheinische Friedrich-Wilhelm-University Bonn.
- **Grafton-Cardwell, E.E., Stelinski, L.L., Stansly, P.A. (2013).** Biology and management of Asian citrus psyllid, vector of the huanglongbing pathogens. *Annu Rev Entomol.*, 58, 413-32. doi: 10.1146/annurev-ento-120811-153542. Review. PubMed PMID:23317046.





- Gravena, S., Beretta, M.J.G., Paiva, P.E.B., Gallão, R. and Yamamoto, P.T. (1996). Seasonal abundance and natural enemies of *Diaphorina citri* (Hemiptera: Psyllidae) in citrus orchards of São Paulo State. Brazil, p. 414 In J. V. da Graça, P. Moreno, and R. K. Yokomi [eds.], Proc. 13th Conference of the International Organization of Citrus Virologists (IOCV). University of California, Riverside.
 - Halbert & Manjunath (2004). Asian Citrus Psyllids (Sternorrhyncha: Psyllidae) and Greening Disease of Citrus: A Literature Review and Assessment of Risk in Florida. The Florida Entomologist, 87 (3), 330-353.
- **Hall, D.G., Hentz, M.G. (2010).** Sticky traps and stem-tap sampling protocols for the Asian citrus psyllid (Hemiptera: Psyllidae). *J Econ Entomol* 103, 541-549.
- Hall, D.G., Hentz, M.G., Ciomperlik, M.A. (2007). A comparison of traps and stem tap sampling for monitoring adult Asian citrus psyllid (Hemiptera: Psyllidae) in citrus. *Fla Entomol* 90, 327-334.
- Hall, D.G., Hentz, M.G., Meyer, J.M., et al. (2012). Observations on the entomopathogenic fungus *Hirsutella citriformis* attacking adult *Diaphorina citri* (*Hemiptera: Psyllidae*) in a managed citrus grove. *Biocontrol* 57, 663-675.
- Hall, D.G., Sétamou, M., Mizell, III R.F. (2010). A comparison of sticky traps for monitoring Asian citrus psyllid (*Diaphorina citri* Kuwayama). Crop Prot 29, 1341-1346.
- **Hernández, A.G. (2003).** *Trioza erytreae* (Del Guercio 1918): nueva plaga de los cítricos en Canarias. *Phytoma España*: La revista profesional de sanidad vegetal, 112-118.
- **Hilders, C.C and Rogers, M.E. (2005).** Chemical control and management approaches of the Asian Citrus Psyllid, *Diaphorina citri Kuwayama* (Homoptera: Psyllidae) in Florida Citrus. *Proc. Fla. State Hort. Soc.*, 118, 49-53.
- Hristova-Gueorguieva, H. (2014). Estudio de los enemigos naturales de *Trioza erytreae* (Del Guercio) en Canarias. Trabajo de Fin de Máster. Máster Universitario Oficial en Técnicas Avanzadas para la Investigación y la Producción en Fruticultura. Escuela Politécnica Superior de Orihuela. Universidad Miguel Hernández de Elche. Alicante. Valencia.
- Humber, R. A., Hansen, K., and Wheeler, M. (2011). Catalog of species. ARSEF, ARS Collection of Entomopathogenic Fungal Cultures. USDA-ARS, Ithaca, New York.
- Kumar, V., Avery, P. B., Ahmed, J., Cave, R. D., McKenzie, C. L., & Osborne, L. S. (2017). Compatibility and Efficacy of *Isaria fumosorosea* with Horticultural Oils for Mitigation of the Asian Citrus Psyllid, *Diaphorina citri* (Hemiptera: Liviidae). *Insects*, 8(4), 119. doi:10.3390/insects8040119
- Le Roux H, Van Vuuren S, Pretorius M et al (2006). Management of huanglongbing in South Africa. Proc. of the Huanglongbing-Greening Intl. Workshop, Ribeirão, Brazil ed., pp. 43-47.
- Lozano-Contreras, M.G. y Ramírez-Jaramillo, G. (2018). Incidencia de *Diaphorina citri* (Hemiptera: Psyllidae) y sus enemigos naturales en *Murraya paniculata* (L) Jack, en el estado de Yucatán. Revista del Centro de Graduados e Investigación. Instituto Tecnológico de Mérida, 33(71),50-56.
- **MAGRAMA (2015).** Encuesta sobre superficies y rendimientos de cultivos. Resultados nacionales y autonómicos. Ministerio de Agricultura, Alimentación y Medio Ambiente. Secretaría General Técnica. Subdirección General de Estadística. http://publicacionesoficiales.boe.es/
- **Mc Daniel, J. R. & Moran, V. C. (1972).** The parasitoid complex of the citrus psylla *Trioza erytreae* (Del Guercio)[Homoptera: Psyllidae]. *Entomophaga* 17, 297–317.





- Meyer, J. M., Hoy, M.A. y Boucias, D. G. (2007). Morphological and molecular characterization of a *Hirsutella* species infecting the Asian citrus psyllid, *Diaphorina citri* Kuwayama (Hemiptera: Psyllidae), in Florida. *Journal of Invertebrate Pathology*, 95, 101-109.
- **Michaud, J.P. & Olsen L.E. (2004).** Suitability of Asian citrus psyllid, *Diaphorina citri*, as prey for ladybeetles. *BioControl* 49, 417–431.
- **Michaud, J.P. (2001).** Numerical response of *Olla v-nigrum* (Coleoptera: Coccinellidae) to infestations of Asian citrus psyllid (Hemiptera: Psyllidae) in Florida. Florida *Entomologist* 84(4), 608-612.
- **Michaud, J.P. (2002).** Biological control of asian psyllid, Diaphorina citri (Hemiptera: Psyllidae) in Florida: a preliminary report. Entomological News. 113, 216-222.
- **Michaud, J.P. (2004).** Natural mortality of Asian citrus psyllid (Homoptera: Psyllidae) in central Florida. *Biological Control* 29, 260-269.
- **Miranda, I., Heyker, B., María, A. M. y Alemán, J. (2008).** Modelo teórico de la interacción de *Diaphorina citri* Kuwayama (Hemiptera: Psyllidae) con sus enemigos naturales. *Protección Vegetal*, 23(2), 126-130.
- **Miranda, M.P., et al. (2017).** Monitoring methods for *Diaphorina citr*i Kuwayama (Hemiptera: Liviidae) on citrus groves with different insecticide application programmes. *J Appl Entomol.* 00, 1–8.
- Monzó Ferrer, César & Arevalo, H & Jones, Moneen & Vanaclocha, Pilar & D. Croxton, Scott & Qureshi, Jawwad & Stansly, Philip. (2015). Sampling Methods for Detection and Monitoring of the Asian Citrus Psyllid (Hemiptera: Psyllidae). *Environmental Entomology* (44), 9p.
- Monzo, C., & Stansly, P. A. (2017). Economic injury levels for Asian citrus psyllid control in process oranges from mature trees with high incidence of huanglongbing. PloS one, 12(4), e0175333. doi:10.1371/journal.pone.0175333doi:10.4182/amt.2010. D9.
- Monzo, C., Qureshi, J.A., Stansly, P.A. (2014). Insecticide sprays, natural enemy assemblages and predation on Asian citrus psyllid, Diaphorina citri (Hemiptera: Psyllidae). Bulletin of Entomological Research, 104, 576-85.
- Monzó, C., Urbaneja, A. & Tena, A. (2015). Los psílidos *Diaphorina citri* y *Trioza erytreae* como vectores de la enfermedad de cítricos Huanglongbing (HLB): reciente detección de T. erytreae en la Península Ibérica. Boletín SEEA (1), 29-37.
- Passos de Carvalho, J. & Franquinho Aguiar, A.M. (1997). Pragas dos citrinos na ilha da Madeira. Direcção Regional de Agricultura. Regiao Autónoma da Madeira. Secretaria Regional e Agricultura Florestas e Pescas. Direcção Regional de Agricultura, 83-91.
- Perez-Rodriguez, J., Kruger, K., Pérez-Hedo, M., Ruiz-Rivero, O., Urbaneja, A. & Tena, A. (2019). Classical biological control of the African citrus psyllid *Trioza erytreae*, a major threat to the European citrus industry. *Scientific Reports*. 9 (1). 10.1038/s41598-019-45294-w.
- **Phytoma (2019).** PSILA AFRICANA DE LOS CÍTRICOS (*Trioza erythreae*). Aviso de plagas. Disponible en https://www.phytoma.com/sanidad-vegetal/avisos-de-plagas/psila-africana-de-los-citricos-trioza-erythreae
- **Prinsloo, G.L. (1980).** Annotated records of economically important chalcidoidea (Hymenoptera) from South Africa. Phytovhylactica 12, 159-183.
- **Prinsloo, G.L. (1984).** An illustrated guide to the parasitic wasps associated with citrus pests in the Republic of South Africa. Sci. Bull. Dep. Agric. Repub. S. Afr., 1-117.





- Qureshi J. A. and Stansly P. A. (2008). Rate, placement and timing of aldicarb applications to control Asian citrus psyllid, *Diaphorina citri* Kuwayama (Hemiptera: Psyllidae), in oranges. *Pest Manag Sci* 64, 1159–1169.
- Qureshi, J.A., Kostyk, C., Stansly, P.A. (2014). Insecticidal suppression of asian citrus psyllid *Diaphorina citri* (Hemiptera: Liviidae) vector of Huanglongbing pathogens. PLoSONE 9 (12), e112331.
- Rae, D.J., Liang, W.G., Watson, D.M., Beattie, G.A.C. and Huang, M. D. (1997). Evaluation of petroleum spray oils for control of the Asian citrus psylla, *Diaphorina citri* (Kuwayama) (Hemiptera: Psyllidae), in China. *International Journal of Pest Management*, 43(1), 71-75.
- Raygoza, J. (2010). Effects of organic production on *Diaphorina citri* dynamics of and nutrient absorption of citrus trees. Master's thesis, Texas A&M University-Kingsville.
- Rizza, A., Hernández-Suárez, E., Perera, S., Quinto, J., Hervalejo, A., Siverio, E., Arenas-Arenas, F.J. (2019). Evaluación de la eficacia de estrategias de manejo químico para el control de *Trioza erytreae* (*Hemiptera: Iríozidae*) en España. *Levante Agrícola* (2do Trimestre), 65-70.
- **Samway, M. J. (1987).** Weather and monitoring the abundance of the adult citrus psylla, *Trioza erytreae* (Del Guercio) (Horn., Triozidae). *J. Appl. Ent.* 103, 502-508.
- **Samway, M. J. (1987a).** Phototactic response of *Trioza erytreae* (Del Guercio) (Hemiptera: Triozidae) to yellow-coloured surfaces, and an attempt at commercial suppression using yellow barriers and trap tres. *Bull. ent. Res.*, 77, 91-98.
- **Samways, M. & Grech, N. (1986).** Assessment of the fungus *Cladosporium oxysporum* (Berk. and Curt.) as a potential biocontrol agent against certain homoptera. Agriculture, Ecosystems & Environment , 15 (4), 231–239.
- Samways, M.J., Manicom, B.Q. (1983). Immigration, frequency distribution and dispersion patterns of the psyllid Trioza erytreae (Del Guercio) in a citrus orchards. *J Appl Ecol* 20, 463–472.
- **Setamou, M., Flores, D., French, J.V., Hall, D.G. (2008).** Dispersion patterns and sampling plans for Diaphorina citri (Hemiptera: Psyllidae) in citrus. J. *Econ. Entomol.* 101, 1478–87.
- **Sétamou, M., Flores, D., French, J.V., Hall, D.G. (2008).** Dispersion patterns and sampling plans for Diaphorina citri (Hemiptera: Psyllidae) in citrus. *J Econ Entomol* 101, 478-1487.
- Setamou, M., Rodriguez, D., Saldana, R., Schwarzlose, G., Palrang, D., Nelson, S.D. (2010). Efficacy and uptake 'of soil-applied imidacloprid in the control of Asian citrus psyllid and a citrus leafminer, two foliar-feeding citrus pests. *J. Econ. Entomol.* 103, 1711–19.
- Shafee, S.M., Alam, S.M., Agarwal, M.M. (1973). Taxonomic survey of encyrtid parasites (Hymenoptera Encyrtidae) in India. In: Alam, S.M. (Ed.), Aligarh Muslim University Publication (Zoological Series) on Indian Insect Types, Aligarh, India, 91–93.
- Sohail, A., Nisar, A., and Rashad, R.K. (2004). Studies on Population Dynamics and Chemical Control of Citrus Psylla, *Diaphorina Citri. Int. J. Agri. Biol.*, 6(6), 970-973.
- **Stansly, P.A., Arevalo, H.A. & Zekri, M. (2010).** Area-wide psyllid sprays in Southwest Florida: An update on the cooperative program aimed at controlling the HLB vector. *Citrus Industry* 91, 6-8.
- **Stansly, P.A., Arevalo, H.A. and Qureshi, J.A. (2010).** Monitoring methods for Asian citrus psyllid. *Citrus Industry Magazine* April, 20–22.
- Stansly, P.A., Qureshi, J.A. & Kostyk, B.C. (2016). Response of Asian Citrus Psyllid to Four Application Rates of Fenpyroximate: Fall, 2015, Arthropod Management Tests, 41, (1), tsw020 https://doi.org/10.1093/amt/tsw020.





- Stansly, P.A., Qureshi, J.A., Kostyk, B.C. (2010). Foliar insecticides against Asian citrus psyllid and citrus leafminer in oranges, 2009. *Arthrop Manag Tests* 35. doi:10.4182/amt.2010.D10.
- Subandiyah, S., Nikoh, N., Sato, H., Wagiman, F., Tsuyumu, S., Fukatsu, T. (2000). Isolation and characterization of two entomopathogenic fungi attacking *Diaphorina citri* (Homoptera, Psylloidea) in Indonesia. *Mycoscience*, 41(5), 509-513.
- **Tamesse, J.L. (2009).** Key for identification of the Hymenopteran parasitoids of the African citrus psylla *Trioza erytreae* Del Guercio (Hemiptera: Triozidae) in Cameroon. *African Journal of Agricultural Research*, 4 (1), 85-91.
- Tang, Y.Q. (1989). A preliminary survey on the parasite complex of Diaphorina citri Kuwayama (Homoptera: Psyllidae) in Fujian, pp. 10-16 In B. Aubert, K. Chung, and C. Gonzales [eds.], Proc. 2nd FAO- UNDP Regional Workshop on the Asian-Pacific Citrus Greening Disease.
- **Thomas, D. (2012).** Comparison of Insect Vacuums for Sampling Asian Citrus Psyllid (Homoptera: Psyllidae) on Citrus Trees. *Southwest Entomol* 37, 55-60.
- Tiwari, S., Mann, R.S., Rogers, M.E., & Stelinski, L.L. (2011). Insecticide resistance in field populations of Asian citrus psyllid in Florida. *Pest management science*, 67(10), 12581268.
- **Tsai, J.H & Liu, Y.J. (2000).** Biology of *Diaphorina citri (Homoptera: Psyllidae)* on Four Host Plants. J. Econ. Entomol., 93(6), 1721-1725.
- **Urbaneja, A., Catalán, J., Tena, A., & Jacas, J. A. (2016).** Gestión integrada de plagas de cítricos. http://gipcitricos.ivia.es
- **Urbaneja-Bernat, P., et al. (2019).** Host range testing of *Tamarixia dryi* (Hymenoptera: Eulophidae) sourced from South Africa for classical biological control of Trioza erytreae (Hemiptera: Psyllidae) in Europe. *Biological Control*. https://doi.org/10.1016/j.biocontrol.2019.04.018.
- **US-EPA (2015). DRAFT Clover HI amendment 10T20T15.** Record Card of ASSAIL® 70WP Insecticide. Office of Chemical Safety and Pollution Prevention. United States Environmental Protection Agency. Washington, US.
- Van den Berg M, Deacon VE, Fourie CJ et al (1987). Predators of the citrus psylla, Trioza erytreae (Hemiptera: Triozidae), in the Lowveld and Rustenburg areas of Transvaal. Phytophylactica 19, 285-289.
- Van der Merwe, C. P. (1923). The citrus psylla (Trioza merwei, Pettey). J. Dept. Agric., Union S. Afr., Pretoria. Gov. Print. Station. Off. Repr.
- **Waterston, J. (1922).** On the chalcidoid parasites of psyllids (Hemiptera, Homoptera). *Bull. Entomol. Res.* 13, 41–58.
- Weathersbee & McKenzie (2005). Effect of a Neem biopesticide on repellency, mortality, oviposition and development of *Diaphorina citri* (Homoptera:Psyllidae). Florida Entomologist 88(4), 401-407.
- **Wortmann G.B., Schafer, E. (1977).** The control of sucking insects with particular reference to citrus psylla (*Trioza erytreae* Del G.) by means of a soil applied systemic insecticide. *Citrus and Subtropical Fruit Journal* 520, 14-16.

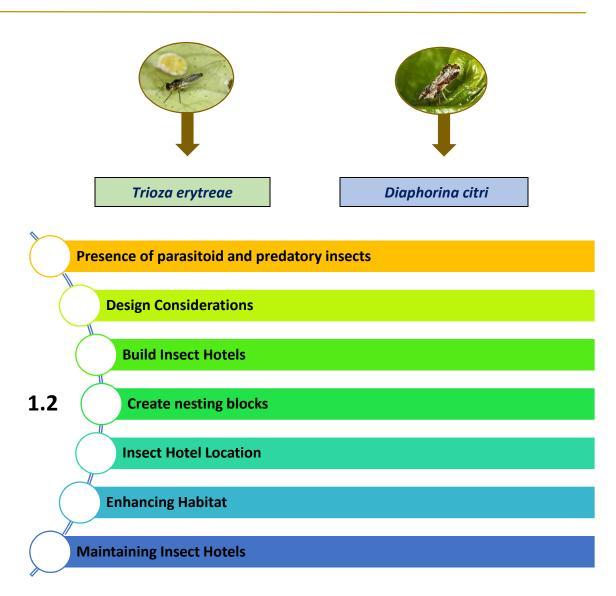




3. Installation of insect hotels and nest boxes

Project title: Development of sustainable control strategies for citric under threat of climate change & preventing entry of HLB in EU

1.2. Installation of insect hotels and nest boxes







1.2. Installation of insect hotels and nest boxes.

The insect hotel (nest box, box, house), also known as a bug hotel or insect house, is a manmade structure created to provide shelter for insects. Insect hotels can offer places for beneficial insects and pollinators to survive winter's chill and to nest in spring and summer.

Amongst the most common guests in these structures we can find solitary bees, lacewings, bumblebees or ladybirds. There are variety of shapes and sizes depending on the specific purpose or specific insect it is catered to. Most consist of different sections that provide insects with nesting facilities. In general, insect hotels favor the ecosystem, pollination and biodiversity, creating an environment that favors the balance between a large number of botanical species and a large number of animal species

The pollinator activity is mainly carried out by insects belonging to the orders Coleoptera (beetles), Lepidoptera (diurnal and nocturnal butterflies), Diptera (flies) and especially Hymenoptera, order in which besides bees and bumblebees, wasps and ants are grouped.





Figure 1. Images corresponding to the pollinator activity in citrus fruits.

In the last decades it is being observed a strong regression of bees and other pollinating insects. This not only represents a regrettable loss of biodiversity but also a serious threat to humans since the vast majority of crops depend on their pollinating function. This regression can be mostly attributed to the abuse of pesticides, such as neonicotinoids, as well as other toxic chemical agents.

Presence of predatory insects and parasitoids

The hotels aim to attract predatory insects that contribute to the control of unwanted pests in crop areas and green areas. There are many examples of this type of biological control, such as earwigs, whose presence in fruit trees and near them is very positive because they feed on aphids (a terracotta pot hung upside down, full of packages of straw or wool wooden offers an ideal housing for earwigs). Ladybugs, which are biological pest controllers par excellence, are easy to attract when many twigs are placed inside a wooden box (open on one side to provide many small cavities). Some species of ladybugs prefer to hibernate in larger groups, so insect hotels could be an attraction for these predators as a place of hibernation.





What types of predatory insects and parasitoids could we attract?

- ✓ Ladybirds overwinter as adults under branches and in log cavities. However, upon release they rarely stay in the area you intended. By offering overwintering habitats and alternative food supplies we may entice them to stay in the desired green or crop area.
- ✓ Parasitic wasps can burrow into trees, so including wood blocks with holes may lure them to your insect hotel. Although most adults feed on nectar or honeydew, they lay their eggs in the bodies of pests found in the green area or crop.
- ✓ Spiders overwinter as adults; they may stay active even at cold temperatures but seek out shelter to stay warm. They usually hibernate as immatures states under loose bark or as egg cases.
- ✓ Hoverflies overwinter as pupae in leaf debris, pinecones, and straw. These species are
 pollinators as adults, but their larvae are ferocious hunters of aphids. It necessary good
 sources of nectar and pollen for the adults to be attracted.
- ✓ The hoverflies spend the winter like pupae in remains of leaves, pineapples and straw. These species are pollinators in an adult state, but their larvae are fierce aphid hunters. If there are adequate sources of nectar and pollen, adults can be attracted to our hotel.
- ✓ Bees overwinter in nesting cavities (hollow cavities) and spend at least 10 months going from egg to adult. These nesting cavities can be made of bamboo sticks, hollow-stemmed plants like sunflowers, or holes drilled in wood. Inside the holes, the eggs are hatching, and the little larvae are consuming pollen. In some insect hotels these nesting cavities are placed in old drainage tiles to keep them dry.
- ✓ Green lacewings prefer to pupate in rolled-up corrugated paper.

Design Considerations

The most well-known artificial dwellings are simple wooden blocks drilled with holes. Hollow stems also work well; leave a node at one end to provide a "back wall". Stems of fennel, elderberry, bamboo, brambles, teasel, and many members of the buckwheat family (Polygonaceae) are all suitable. Stems of approximately the same diameter (about 5-6 inches long or 12.7-15.24 cm) can be tied in bundles or packed into cans, pipes, or other objects and used either singly or incorporated into larger structures. Wet clay or drilled dry clay blocks can be added to insect hotels as shelter for a variety of hymenoptera.

Other materials suitable for experimentation includes lichen, straw, bark, twigs, leaves, pinecones and other organic materials. Lacewings and other insects can use rolled-up corrugated cardboard as hibernation shelter. The use of dry materials is especially important in damp or foggy areas.





Building and location of Insect Hotels

A hotel can be fashioned from a simple box or can or designed as an elaborate structure requiring the services of a professional builder. Regardless of size, the hotel must be firmly attached to its base, and level. The shape and size of the "insect hotel", its orientation and the choice of its location are very important. It is advisable to direct the shelter towards a direction where it is protected from the wind, near a cultivated space, a mountain, an orchard or wild flowers. It must be at least 30 cm from the ground and offer shelter in case of bad weather. One way of protecting the hotel from a storm direction would be by placing it under an eave or providing a sheltering roof.

Position hotels to receive morning sunlight; east or southeast positions are preferred. Westfacing hotels may get too hot for most insects. If more than one hotel is being installed, experiment with locations and observe the different species each hotel attracts since resident species may have different temperature and relative humidity requirements.

It is important to stress that without objective information insect hotels are often badly designed and they offer unsuitable home to the target insects. The warning sign of such designs is the unnecessary use of pinecones, glued snail shells, wood shavings and clear plastic tubes. Too many off-shelf insect hotels or build-your-own websites do not come with clear guide on maintenance, which is very important in ensuring the survival of the insects we intend to host (Teh-Weisenburger, 2017).

Insect hotel locations not far from a cultivated plot, flower bed, orchard or wild flowers will maximize its function: it will be the hotel restaurant!



Figure 2. Comparison between non-ideal (left) and ideal insect hotels (right) (Image from David Werner). Source of image of David Werner:

https://www.naturgartenfreude.de/wildbienen/nisthilfen/schautafeln





The composition of rooms depending on the type of insect that is meant to be housed can be the following (Nadreau, s.f.):

- For lacewings: a red box stuffed with straw with some openings.
- For bumblebees: a box with a hole of 10 mm in diameter.
- For certain solitary bees and wasps: a braided cane mat.
- For solitary bees: bricks with holes filled with a mixture of clay and straw.
- For diptera (syrphids): some dry wood with holes like bamboo stalks.
- For earwigs: a pot turned and full of wood fibers or hay.





Figure 3. A nest cavity cross-section, showing bee larvae and nest materials and capped nest entrances. Source of images: NebGuide University of Nebraska–Lincoln Extension, Institute of Agriculture and Natural Resources (2015)

Also, the trunks are very popular shelters for many pollinators such as bees or solitary wasps, and the gaps between wooden boards can attract the ladybugs who come to spend the winter there.

Create nesting blocks

To encourage nests of different bee species, blocks of wood should be up to 6 inches or 15,24 cm in length, with tunnels that can be various hole diameters, for example: 1/2 - 3/16 inches or 1.27 - 0.47 cm, drilled into them (Figure 4). Hole diameter determines the depth of a tunnel, which should not breach the back of the wood block. The larger the diameter, the deeper the tunnel needs to be drilled. In addition to wood blocks, logs, or posts, bamboo or pithy reed grasses, ½ inches (1,27 cm) in diameter and under, may be used as nesting structures. Holes of varying diameters provided by these tubular plants will help to attract different species of solitary bees (Bauer & Lynch, et al., 2015).





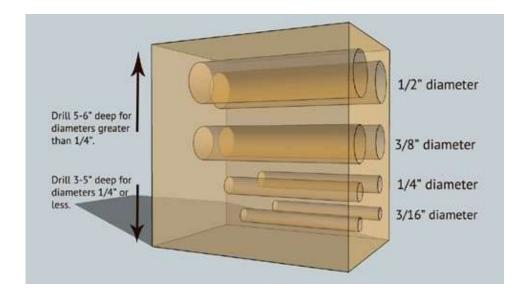


Figure 4. Hole diameter affects the type of bee or insect that will be at- tracted to the nesting block. Depth depends on the diameter of the hole, with larger diameters requiring deeper drilling. Source of images: NebGuide University of Nebraska–Lincoln Extension, Institute of Agriculture and Natural Resources (2015).

The nesting blocks and tubular plant materials should be placed and packed tightly in the bee hotel frame. Do not use glue to secure nesting materials to the frame, as these materials need to be replaced yearly.

It is also important to provide the nest with some colour, especially blue or violet to further attract the attention of potential and future tenants: for example, the bees, to which the blue and violet, especially draw their attention.

Enhancing Habitat

In addition to nesting sites insect hotels, other habitat resources should be included. A source of water, flowering plants that can feed insects, overwintering sites, and shelter from the wind are important in attracting a diversity of beneficial insects. Areas of wet clay provide a resource of mud nest-building predatory wasps and for "mud-puddling" butterflies. Brush and leaf piles, and bunch grasses are all attractive to overwintering insects; trees with loose or fissured bark provide winter shelter for butterflies and other insects.









Figure 5. In addition to nesting sites insect hotels, other habitat resources should be included important in attracting a diversity of beneficial insects, like example: flowering plants that can feed insects, a source of water, overwintering sites, and shelter from the wind, etc. Source of images: Experimental area of ecological crop at ICIA (Valle de Guerra, Tenerife).

Beneficial insects require flowering plants; besides bees and other familiar pollinators, many predatory insects use pollen and nectar as food in their adult stage, feeding live prey only to their larvae. Sequential flowering throughout the season in the area will ensure alternative food resources for natural enemies (hedges, crop surroundings, association of plants for the maintenance of native auxiliary fauna, etc). Must choose flowers with accessible nectar and pollen, such as plants in the daisy, carrot, mint, and mustard families. Bunch grasses are an important source of early season pollen for many insects. Other good choices are members of the rose and buckthorn families and native wildflowers; include a high proportion of locally native plants for best results.

"Layers" of forbs, grasses, shrubs, and trees create microhabitats, even in a designed landscape, and promote insect biodiversity. Layers also provide homes for alternate prey-food sources for predatory insects that will keep them in the area once they have eaten all their favored prey. Many insects are associated with particular species of host plants that can be incorporated. Let natural leaf mulch build up under native trees and shrubs and wait to cut back perennial plants.





Maintaining Insect Hotels

Insect hotels require maintenance for success, as some diseases and pests, such as mites, can build up in the facility after a few years. Some hotel builders advocate completely changing the filler materials every two years, or sanitizing drilled wooden blocks. Many pest and disease problems can be reduced by making small, disposable homes, but place new ones in the same location for insects that use the same site year after year.

Ants can be controlled with borax preparations applied at the base of an insect hotel. If woodpeckers become a problem (some authors suggest that an "insect hotel" could be easily become a "woodpecker restaurant"), consider installing a chicken wire barrier around the hotel.

Large insect hotels (aptly called insect condominiums) using wooden pallets are becoming very popular as individual or community gardening projects, sometimes to include non-insects such as frogs, toads and hedgehogs. In contrast, natural insect habitats occur as small separate nests, and large insect hotels pose risk of disease and parasitism to the insects inhabiting in high density inside. In fact, Rosita Moenen (2012) observed that increasing number of badly-designed artificial nesting sites contributed to higher loss of (solitary) bees by parasitism (Teh-Weisenburger, 2019).

Insect hotels (especially large ones) are very susceptible to parasitism (Moenen, 2012; Macivor & Packer, 2015). When not managed, the parasites will end up spreading to the rest of the insect hotels and will continue on for following seasons. In similar note, mould brings diseases to insects. It grows when moisture condenses and gets trapped in plastic materials used in insect hotels as tubes and blocks (Carlton, 2015). Lack of good roof/shelter on insect hotels, risking constant exposure to rain also contributes to mould growth (Teh-Weisenburger, 2019).

The right approach to insect hotels is the following (Teh-Weisenburger, 2019):

- Be realistic small is better: Assess your area where you plan to set up your insect hotel or refuge. Think small and have multiple units housing one species rather than a single large one that attempts to host an entire zoo, requiring potentially conflicting environments.
- Choose responsible design: There are a number of good guides online written by entomologists for non-bee hotels suitable for lady bugs, lace wings and non-migrating butterflies, Melanie von Orlow (2019) has written a book with detailed manuals, available in Dutch and German.
- Build it right: with materials like natural, untreated wood and without chemicals such as varnish, paint and wood protectant that will repel insects. The construction material will be treated with natural waterproofing substances such as virgin wax or oils, avoiding those that generate rejection of insects. To promote sustainability, consider using recycled or natural materials. If tubes are drilled into blocks, tubes should be smooth without splinters. Good insect hotels should be built sturdy with solid back and roof/shelter to protect from rain. The shelter must be well insulated and protected from moisture.
- Install it well: For example, bee hotels must be positioned in full sun, facing south east or south, at least a metre off the ground, with no vegetation in front of it obscuring the





entrances to the tunnels. It must also be fixed securely to prevent shaking and swaying from wind.

- Maintain and clean: This is the most overlooked part of having insect hotel. Taking care of insect hotel is just as important as building one. For example, bee hotels should be inspected at the end of summer to remove and clean dead cells. The clean will prevent mould and mites that would multiply on the dead bees or larvae. Some experts recommend bringing occupied insect hotel into cool dry area during winter to protect the overwintering inhabitants from wind and rain. Without timely maintenance and clean-up, a once-occupied insect hotel may not attract a new batch next season.
- Replace when it is time: Insect hotels can degrade naturally after two or more years because the material used is untreated. Change the nesting blocks or parts every two years to avoid build-up of mould, mites and parasites overtime.

















Figure 6. Several examples of insect hotel constructions, with different sizes and shapes, and inserted in different environments. Source of images:

NebGuide University of Nebraska-Lincoln Extension, Institute of Agriculture and Natural Resources (2015)

https://lighthouse.mq.edu.au/ resources/images/articles/march-2019/insect-hotel-inside700x400.jpg

https://s3-us-west-2.amazonaws.com/hobbyfarms.com/wp-content/uploads/08095306/insect-hotel7 Moira-Dunworth.jpg

https://www.google.com/url?sa=i&source=images&cd=&ved=2ahUKEwjKmumv6PDIAhULLBoKHdFcDI4QjRx6BAgBEAQ&url=https%3A%2

F%2Fwww.plant-theatre.co.uk%2Fbee-hotel-and-flower-

seeds.html&psig=AOvVaw0mSXpWX9zO9mKXJ45HAVHU&ust=1574063034647717

https://www.google.com/url?sa=i&source=images&cd=&ved=2ahUKEwi mMOv6fDIAhVB-

 $\underline{YUKHWFDAfgQjRx6BAgBEAQ\&url=https\%3A\%2F\%2Fwww.brabantslandschap.nl\%2Factueel\%2Fnieuws\%2Fnederland-https\%3A\%2F\%2Fwww.brabantslandschap.nl\%2Factueel\%2Fnieuws\%2Fnederland-https%3A\%2F\%2Fwww.brabantslandschap.nl\%2Factueel\%2Fnieuws\%2Fnederland-https%3A\%2F\%2Fwww.brabantslandschap.nl\%2Factueel\%2Fnieuws\%2Fnederland-https%3A\%2F\%2Fwww.brabantslandschap.nl\%2Factueel\%2Fnieuws\%2Fnederland-https%3A\%2F\%2Fwww.brabantslandschap.nl\%2Factueel\%2Fnieuws\%2Fnederland-https%3A\%2F\%2Fwww.brabantslandschap.nl%2Factueel\partial \text{constraint} \text{co$

zoemt%2F%3Fregion%3Dall%26area%3Dall&psig=AOvVaw0mSXpWX9zO9mKXJ45HAVHU&ust=1574063034647717

References cited and consulted

- Allsup Kelly (2016). Welcome Beneficial Guests with an Insect Hotel. Extension Educator, Horticulture. Illinois Extension. Available in: https://extension.illinois.edu/blogs/flowers-fruits-and-frass/2016-06-21-welcome-beneficial-guests-insect-hotel
- Bauer E.C., Lynch, L.L., et al. (2015). Creating a solitary Bee Hotel. NebGuide University of Nebraska–Lincoln Extension, Institute of Agriculture and Natural Resources (2015). Available in:
 - http://extensionpublications.unl.edu/assets/pdf/g2256.pdf
- **Lavoipierre Frederique.** Web Extra: A Resource Guide to insect hotels. Available in: https://www.pacifichorticulture.org/articles/web-extra-a-resource-guide-toinsect-hotels/
- Macivor, J. S., & Packer, L. (2015). Bee Hotels' as Tools for Native Pollinator Conservation: A Premature Verdict? Plos One, 10(3). doi: 10.1371/journal.pone.0122126.
- Moenen, R. (2012). De broed parasiet Cacoxenus indagator (Drosophilidae) en de parasitoïden Melittobia acasta (Eulophidae) en Coelopencyrtus sp. (Encyrtidae) bij solitaire bijen in kunstmatige nestgelegenheid. Entomologische Berichten, 1-2, 63-70. Retrieved September 8, 2017, from https://www.nev.nl/pages/publicaties/eb/nummers/2012/72-1-2/63-70.pdf.
- Nadreau, J. (s.f.). Hotel de Insectos Urbanos. Documento producido por Julien Nadreau, Hortelano de "Jardins des Aures" y miembro de RJSM durante el proyecto EU'GO. Available in:
 - https://www.eugolearning.org/sites/default/files/files/documents/insect house es.pdf
- Teh-Weisenburger, Jo-Lynn (2019). Insect Hotels: A Refuge or a Fad? Available in: https://entomologistlounge.wordpress.com/2017/09/18/insect-hotels-arefuge-or-a-fad/
- **Von Orlow, Melanie (2019)**. Bee Hotel: All you need to know in one concise manual. HAYNES PUBLISHING GROUP. J H Haynes & Co Ltd. 94p.

Images sources

- Bee hotel comparison by David Werner. Available in: https://www.naturgartenfreude.de/wildbienen/nisthilfen/schautafeln
- NebGuide University of Nebraska—Lincoln Extension, Institute of Agriculture and Natural Resources (2015). Available in: http://extensionpublications.unl.edu/assets/pdf/g2256.pdf

Links to interesting information on the subject: Hotels for insects

- POLLINATOR PARTNERSHIP. http://www.pollinator.org/gardens.htm





- UNIVERSITY OF NEBRASKA LINCOLN EXTENSION, INSTITUTE OF AGRICULTURE AND NATURAL RESOURCES. http://extensionpublications.unl.edu/assets/pdf/g2256.pdf
- CONSTRUCTOR DE HOTELES PARA POLINIZADORES. http://www.projectebrot.com/obras/insect-hotels/7/S/
- CAJAMAR e IFAPA. App PlantEn para la biodiversidad funcional en los cultivos. https://apps.apple.com/es/app/planten/id1381507079 https://play.google.com/store/apps/details?id=com.upwarestudios.upws011
- PERMACULTURE RESEARCH INSTITUTE. Building an Insect Hotel. https://permaculturenews.org/2013/10/08/building-insect-hotel/

Links to videos related to this topic: Hotels for insects

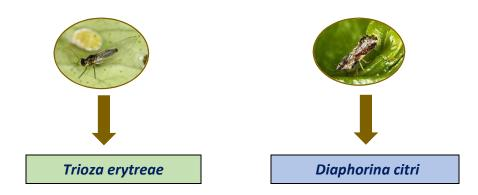
- https://youtu.be/2OKKiBbbQ3s
- https://youtu.be/ 0EXEstcA9Q





4. Alternative host plants: Identification of refuge plants for potential natural enemies of the main citrus pests

1.3. Alternative host plants: Identification of refuge plants for potential natural enemies of the main citrus pests.



1.3. Alternative host plants: Identification of refuge plants for potential natural enemies of the main citrus pests.

The natural biological control of pests by the community of natural enemies (native auxiliary fauna) that are present in agroecosystems, constitutes one of the ecosystem services of greater economic value for agriculture worldwide. Currently, it is estimated that natural enemies of plague insects are responsible for between 50% and 90% of natural biological control in crop fields (Pimentel, 2005; Rodríguez Navarro & González Fernández, 2014).

Conserving and increasing the populations of these native insects, through habitat management, is the primary objective of biological conservation control. Beneficial insects improve their growth, development, survival and/or fertility by exploiting the plant resources that plants offer them. In plants, natural enemies not only find refuge from adverse weather conditions and/or from predators, they also find preys and alternative hosts, especially when they are scarce in the fields. In addition, most of the natural enemies of the plagues are not strict predators, but rather have a high degree of omnivory. Thus, at some point in their biological cycle, either as a larva, as an adult, or in both cases, they depend on the food resources that plants offer them in the form of nectar (floral or extrafloral), pollen, seeds, juices, or molasses produced by phytophagous insects.

Within the selection criteria used to identify which plants can be potentially useful to attract and maintain the key natural enemies of agricultural pests are the following (Rodríguez Navarro & González Fernández, 2014):

- Use native plants that are commercially available in nurseries. The viability of a hedge, that its survival, repopulation is feasible and that its establishment is carried out in the shortest possible





time, is a key factor when designing a plant barrier. The use of native plants ensures this viability, since these are perfectly adapted to the edaphoclimatic conditions of the area in question, are less invasive, and have an easier handling than the native plants. In addition, it is known that native vegetation ensures better crop protection since it is less susceptible to attack by pests and / or diseases than cultivated or ornamental plants (Bianchi et al., 2013).

- **Use plants that are not reservoirs of viral diseases:** A viable option is to use native shrubby plants that do not play this role.
- Use plants that offer alternative food resources for example in the form of pollen and / or nectar. In general, the literature points out as families that produce pollen to the *Cruciferae*, *Cistaceae* and *Compositaceae*, and as producers of nectar, to the families *Lamiaceae*, *Borraginaceae*, *Scrophularicaeae*, *Ericaeae*, *Apiaciae* (*umbelliferae*) and some *Fabaceae*.
- Use plants that offer shelter and/or carry extrafloral nectaries: There are certain aspects of the morphology of a plant, such as extrafloral nectaries, or the presence of trichomes on the leaves, which can greatly influence phytophagous insects, natural enemies that they attract and their interactions. Extrafloral nectar is an important source of food, independent of flowering, for natural enemies with importance in the biological control of pests such as: crisopas, phytoseids, parasitoids or predatory flies (Koptur, 2013). On the other hand, it has been shown that the presence of trichomes in the leaves favors, for example, the installation of populations of phytoseid mites; as a refuge to avoid adverse abiotic conditions or to hide from predators, they also facilitate the increase of pollen capture and its subsequent use as a food source (Loughner et al., 2010). In general, plants belonging to the genus *Prunus* and the families *Fabaceae* and *Euphorbiaceae* usually have extrafloral nectaries.
- **Use shrubby plants:** Compared to other habitat types, shrub hedges are the ones that offer the greatest amount of resources to natural enemies of pests, and there is evidence that they improve biological control in adjacent crop fields (Holland, 2012).

Citrus fruits are evergreen trees, and can host a great diversity of auxiliary entomofauna (Soler et al., 2002, Puig-Ochoa, 2018). Therefore, knowledge in this regard and the development of pest management techniques by biological control has been especially important in citrus farming. Conventional citrus farming, given the type of active materials used and its mode of application, can seriously affect the natural enemies that allow pest self-regulation (Miret and García Marí, 2001). The methods of Integrated Pest Management and ecological management result in a management based on the minimum application of pesticides, according to threshold criteria, monitoring, sampling, and with extensive support in biological control methods (Garcia-Marí, 2009; Ramírez Ferrer, 2019).

Many of the main citrus pests (Table 1) have adequate natural biological control, although historically they have resorted to introductions of natural enemies; Two relevant examples are the establishment of insects of the Generalitat Valenciana for the release of predatory coccinellids as a flood control measure or the introduction of natural enemies such as *Citrostychus phillocnistoides* Narayan against the miner *Phyllocnistis citrella* Stainton (Lepidoptera: Gracillaridae), among others (Vercher et al., 2000; Van der Blom, 2002; Jacas et al., 2006) (Ramírez Ferrer, 2019).

Table 1. Main pests reported in citrus fruits (Soler J.M, 2019 (Bayer)). Natural enemies, calendar and sampling methods.





	PLAGUE Common name						_	cale opu			,			Natural enemies
	(Scientific name)		Sai	mplir	_							olds		
	Citrus Red Mite		Jai		16 141		us a			50 1111				AND DATE DATE OF
	(Panonychus citri)	Jan	Feb	March	April	Мау	June	yluly	August	Sept	Octob	Nov	Dec	
	Spider mites Genus Eutetranychus (E. orientalis y E. banksi)	Sampling every two weeks. Two fully formed leaves of the last sprout per tree should be sampled, determine number of leaves occupied by red mite. In addition, sample a mature leaf from the inside and determine the number of leaves occupied by phytoseids. Threshold: Treat when nº leaves with phytoseids < 30% and nº leaves with red mite>20% between august and october. To detect its presence in the field, it should be taken into account that, at the beginning of the colonization, the population is more abundant in the South-Southeast orientation of the tree and in the outer and upper part of the tree, it also has a preference for the central nerve of the beam of the leaves.											Controlled naturally by the fitoseido Euseius stipulatus (predator) Phytoseiid predators: Euseius stipulatus, Neoseiulus californicus, Phytoseiulus persimilis and Typhlodromus sp. (a) (b) (a) N. californicus (b) P. persimilis predating	
Mites	Red spider mite or two- spotted spider mite (Tetranychus urticae)	done and cont	ob t sins t do										No effective natural enemies are known, although phytoseid mites are often seen among their colonies (<i>Neoseiulus californicus y Phytoseiulus persimilis</i>) and larvae and adults of coleoptera (coccinellids) <i>Stethorus punctillum</i> .	
	Citrus bud mite (Aceria sheldoni)	For sand four per deve 1) vi 2) in under The show	samp sprin tree. tree. sually the inter		make fore t comprance each the fie attory cts of on tirtions	two the ne plete hes w brand ld, pr , at th the b me wi or w	annu annu bran vill be ch ob esenne bir ouds. Il be hen t	al obsoots ches of the serve ce of nocular when he pr	servatireach (or 30 e last : defor ar, pre 25% eseno	tions, 15 cm 15 budden matical control the	in au in au in Obs from ding f pons ee of i	serve the e fully mites nche	in end)	Stethorus punctillum Some species that attack the red spider, such as Amblyseius californicus o Stethorus puncttillum. However, the biological control of this pest is currently quite limited, having to resort to chemical treatments.
		show deformations or when the presence of mites is observed in 50% of the buds. If you decide to intervene, perform the application when most of the tree buds are between 4 and 6 cm.												

Table 1 – Continuation: Main pests reported in citrus





	California Red scale (Aonidiella aurantii)	Jan	Feb	March	April	Мау	June	July	August	Sept	Octob	Nov	Dec	Predators: Rhyzobius lophanthae and Chilocorus bipustulatus, Scymnus subvillous, Scymnus interruptus, Pilophorus gallicus
Hemiptera: Diaspididae	Adult female Adult male	dete - In the the prance Three If 29 cam sens - I ob	ermin mid-a maxir perce lom f esholo or r paign itive n per serve	e a % augus mum ntage ruits dis: more it is formed in ged in	of fr st, ca of se of fr in 50 of at reco s in th harv	uits a rry or ensitive ruit in trees ffecte mme he firs vest,	ttack ut pe ve for afesta a, 4 fr and fru and ge and ge	ed. riodic rms (r tion i uits / it is o to t nerati or r enera	c samyoung must tree) obser reat ton. more	npling g nymbe de l. ved into the	to danghs) eterming the max	ruits leterr For prev kimur ed fru sens	nine this, (200 ious n to	Adult and y larva of <i>R. lophanthae</i> In countries where the California red louse is controlled naturally, it is by parasites of the genus <i>Aphytis</i> . In addition, in those places where the control does not work naturally, the massive release of the parasitoid <i>A. melinus</i> is presented as a perfect tool for its control. Adult and larva of <i>Chilocorus bipustulatus</i> .
	Oleander scale (<i>Aspidiotus nerii</i>) (lemon Tree)	Jan	Feb	March	April	Мау	June	ylut	August	Sept	Octob	Nov	Dec	Predators: The coccinellids have been cited Chilocorus bipustulatus y Rhyzobius Iophanthae.
	Adults			_		the s			nmer	ndatio	ons giv	ven ir	the	Parasitoids: There are many species of hymenoptera that attack this pest, especially Aphytis melinus , A. chrysomphali , A. chilensis and Encarsia citrina .
	Cotonet citrus mealybug (Planococcus citri)	Jan	Feb	March	April	Мау	June	ylut	August	Sept	Octob	Nov	Dec	In those plots where the cotonet causes problems it is recommended to release predator <i>Cryptolaemus montrouzieri</i> in early spring. These
1ealybugs		of a	nts tessary	o tre /.	ees is	avo	ided,	inte	rvent	ion s	houl	d the	t be	releases can be complemented with the release of parasitoids Anagyrus pseudococci and Leptomastix dactylopii in june.
Hemiptera: Mealyb	Adults Nymphs taken care of by ants	rapid in au - Est fruit Thre	dly ar igust imate s spre	nd tre and s e the ead o d: Tre	eatme septe preso ver n	ent is mber ence nore t	requi whe of co than!	ired, n the tonet 50 tre	samp fema : (N3 ees.	ling s ales a and f	hould re in t emale	pulat d be o the fr es) in fruits	lone uits: 130	Adults and larvaes of <i>Cryptolaemus</i> montrouzieri predating cotonet

Tabl	Table 1 – Continuation: Main pests reported in citrus														
Hemipter	Chinese wax scale (Ceroplastes	Jan	Feb	March	April	Мау	June	July	August	Sept	Octob	Nov	Dec	Polyphagous predators such as coccinellids and neuroptera can feed on nymphs. Parasitoides:	
Ĭ	sinensis)														







Nymph



Young Nymph

It is important to sample those plots where the Chinese wax scale has caused damage in previous years. It must be done in late summer when the breeding females are in the branches. Observe four shoots (branches and leaves) to

determine the moment when the maximum number of individuals are detected in sensitive forms (nymphs). Number of trees: 75 - 100.

Threshold: It will be treated only when 3 individuals / outbreak are exceeded and when 100% of eggs are reached.

Scutellista caeruela (Hymenoptera: Pteromalidae), whose larvae feed on the eggs of the chinese wax scale, and the Microterys nietneri (Hymenoptera: Encyrtidae) are common parasitoids in our citrus fruits.



Scutellista caeruela Rodolia cardinalis, both larvae and

It is controlled by a coccinellid

adults feed in addition to adult

Cottony cushion scale (Icerya purchasi)





Nymphs and eggs

Octob April Sept June No V Σa Feb ₹ Jan Dec

As there are no serious problems, no sampling methods or treatment thresholds have been developed.



mealybugs.



Larvaes and adults of R. cardinalis predating Cottony cushion scale.

Cotton aphid (Aphis gossypii)



Hemiptera: Aphids

winged adult

March Octob April Sept June May Feb Ē Š Jan Pec

Sampling should be done weekly or biweekly, during spring sprouting in the plots. To determine the treatment threshold, two 0.25 m² (0.56 cm diameter) rings are placed on the surface of the tree canopy and the percentage of shoots attacked by aphids is determined.

Predators: Among coccinellids stand out of the genus Scymnus. Scymnus interruptus and S. subvillosus.

It is also common to observe Chrysoperla carnea (neuroptera: Chrysopidae), and cecidomyiid fly Aphidoletes aphidimyza (Diptera: Cecidomyiidae) about aphid colonies.



Scymnus predating aphid colonies.



Larva of Crisopa predating aphids.







nymph colonies

Threshold: Treatments are recommended when 25% of outbreaks are attacked. They will be considered attacked shoots, shoots with the presence of aphids.



Larva of syrphid flies



Larvaes of A. aphidimiza

Tabl	e 1 - Continuation													Civiliants & Minarcon III
	Spirea aphid (Aphis spiraecola)	Jan	Feb	March	April	Мау	June	July	August	Sept	Octob	Nov	Dec	Similar to Aphis gossypii. Predators: Among coccinellids stand out of the genus Scymnus. It is also common to observe Chrysoperla
Hemiptera: Aphids	Adult aptera Nymphs and adult	sprii	ng sp	routi	uld be ng in phis g	the p	lots.							carnea (neuroptera: Chrysopidae), and cecidomyiid fly Aphidoletes aphidimyza (Diptera: Cecidomyiidae) about aphid colonies.
	Woolly whitefly (Aleurothrixus floccosus)	Jan	Feb	March	April	Мау	June	ylul	August	Sept	Octob	Nov	Dec	Various species of predators can exert a population reduction of the pest: coccinellids Clistotethus arcuatus and Cryptolaemus montrouzieri, neuropterans Chrysoperla
Hemíptera: whiteflies	Adults Nymphs	spro Wood reco (adu para para In go tree Three agai exce	outing olly wommen ults, en asitism asitoidenera esholdenst teeds	yhitefendedeggs am shod <i>Calc</i> ial, it	sumi fily ha: d to c and ny oould es noi s recc is adv est i of att	s a probser also acki. The common standard acking the common standard acki	reference the desired to the desired	ence the protection of the second to second the second to second the second t	for your shoot shoot sample cise sinfest	oung ce of ots. The l, esp de 4 n ome	shoot fly in ne pro ecial ew sh type n of	ts, so idivid esence by by noots of ac the	it is uals te of the per	Although they have low effectiveness for effective control because they are general predators. It is an example of classic biological control, the parasitoid <i>Cales noacki</i> , that exerts total control of the pest since its introduction in our citrus fruits. Pupa of Conwentzia psociformis Adult of C. psociformis
	Nesting whitefly	Fly Larva of C. psociformis Adult of Chrysoperla carnea Polyphagous predators: family mites Phytoseiidae. Amblyseius spp., Euseius										psociformis Adult of Chrysoperia carnea Polyphagous predators: family mites		





	(Paraleyrodes minei) Adult Larva											active white Clitos	preda flies. F tethus	phlodromus spp., They are ators of eggs and nymphs of from the family of coccinellids arcuatus (Rossi).
Table	1 - Continuation Smaller green			ے					st					Several species of
	leafhopper (Empoasca)	Jan	Feb	March	April	Мау	June	July	August	Sept	Octob	Nov	Dec	hymenoptera belonging to families stand out as parasitoids of Empoasca
adellidae														Dryinidae y Mymaridae. García Marí (2009) reported: Anagrus atomus,L. (parasitoid), Coenosia
Hemiptera: Cicadellidae														Coenosia attenuata
	Kelly's citrus thrips (Pezothrips	Jan	Feb	March	April	Мау	June	ylnk	August	Sept	Octob	Nov	Dec	The most important biological control agents of <i>P. kellyanus</i> are the predatory mites
	kellyanus)		<u>-</u>							0,				present in the soil. Among them highlights the mite
Thysanoptera	Adult	unti Sam tree Thre with will	ppling I the f ppling 25 ti eshold the p deter	ruits I healt rees o I: The oreser mine	nave reaction treat the of the	eache lits an h side ment nym prese	ed a d d fres of th will b phs of	iamet shly so e plot pe car f <i>P. ke</i> f nym	er of a et extended (100 ried of the self	3.5-4 eriors trees out wh us are n 100	cm (6 : Two). nen 5' exce) hea	-8 we fruit % of f eded.	eks). s per fruits This	Gaeolaelaps (Hypoaspis) sp. The natural enemies of P. kellyanus present in the treetops are mostly generalist predators (myrids, Chrysopids, coccinellids and other thrips) and don't seem to have a very important impact on the abundance of their populations.
Lepidopte	Citrus leafminer (Phyllocnistis citrella)	Jan	Feb	March	April	May	June	July	August	Sept	Octob	Nov	Dec	Predadors: Many species of arthropods: <i>Thrips</i> sp. (Thysanoptera: Thripidae), <i>Chrysoperla carnea</i> (Neuroptera: Chrysopidae), <i>Orius</i> sp. (Hemiptera:











adult

In seedlings and grafts, the observation of attacked receptive shoots (100 shoots in 50 trees, 2 shoots / tree) in summer and autumn shoots is recommended.

Threshold: In seedlings and grafts, treat when the presence of the leafminer is observed from the 2nd sprouting.

It is important not to perform chemical applications on trees in full production.

Parasitoids: Citrostichus phyllocnistoides is a main parasitoid of



Adult



Egg on leafminer larva

Anthocoridae) and spiders (Araneae).

Generally prey leafminer in the absence of the species that they usually consume.



Nymph Orius sp.



Adult Orius sp.

Table 1 - Continuation

Spirea aphid (Aphis spiraecola)



Adult aptera

Hemiptera: Aphids



Nymphs and adult

Jan	Feb	March	April	Мау	June	July	August	Sept	Octob	Nov	Dec

Sampling should be done weekly or biweekly, during spring sprouting in the plots. Procedure similar to sampling of Aphis gossypii.

Similar to Aphis gossypii.

Predators: Among coccinellids stand out of the genus Scymnus.

It is also common to observe Chrysoperla carnea (neuroptera: Chrysopidae), and cecidomyiid fly Aphidoletes aphidimyza (Diptera: Cecidomyiidae) about aphid colonies.

Woolly whitefly (Aleurothrixus floccosus)



Hemíptera: whiteflies



Nymphs

August Octob April May June Sept ₹ Š Feb Dec Jan

Sample in the summer (July) and fall (September-October) sprouting.

Woolly whitefly has a preference for young shoots, so it is recommended to observe the presence of fly individuals (adults, eggs and nymphs) in these shoots. The presence of parasitism should also be determined, especially by the parasitoid Cales noacki.

In general, it is recommended to sample 4 new shoots per

Threshold: It is advisable to exercise some type of action against the pest if the level of infestation of the pest exceeds 20% of attacked shoots and the parasitism rate is less than 60%.

Various species of predators can exert a population reduction of the pest: coccinellids Clistotethus arcuatus and Cryptolaemus montrouzieri, neuropterans Chrysoperla carnea and Conwentzia psociformis.

Although they have low effectiveness for effective control because they are general predators.

It is an example of classic biological control, the parasitoid Cales noacki, that exerts total control of the pest since its introduction in our citrus fruits.



Conwentzia psociformis





Adult of *C. psociformis*







														arva o socifor		Adult of <i>Chrysoperla</i> carnea
	Nesting whitefly (Paraleyrodes minei)	Jan	Feb	March	April	May	June	Augus	Sept	Octob	Nov	Dec	Phyto spp., active white	oseiida and Ty preda flies. F	e. Ambly phlodro ators of errom the	ors: family mites yseius spp., Euseius ymus spp., They are eggs and nymphs of family of coccinellids us (Rossi).
	Adult													larva,	1	and adult <i>Clitostethus</i>
Table	e 1 - Continuation Smaller gree	n								٠,					Severa	I species of
	leafhopper (Empoasca)		Jan	Feb	March	April	May	June	ylut	August	Sept	Octob	Nov	Dec	familie	optera belonging to s stand out as coids of Empoasca
dae															Dryinio	dae y Mymaridae. Marí (2009) reported:
Hemiptera: Cicadellidae															Anagra (parasi attenu	us atomus, L. ttoid), Coenosia tata, S. (predador) Coenosia attenuata
	Kelly's citrus th (Pezothrips	-	Jan	Feb	March	April	May	June	July	August	Sept	Octob	Nov	Dec	contro	ost important biological lagents of <i>P. kellyanus</i> predatory mites
	kellyanus)							<u> </u>	_	_	5				presen	it in the soil. Among
Thysanoptera	Adult		unti Sam tree Thre with will	I the f pling . 25 to shold the p deter	ruits heal rees d: The prese	have thy for on ea e trea ence of the	reach ruits a ich sid atmen of nyn	ned a dend free of the twill of the twill on twill on the twill on the twill on the twill on twill on the twill on twill on twill on the twill on twill on the twill on twi	diame shly she plo be ca of <i>P. k</i> of ny e).	m the ter of set ext (100 rried of ellyan mphs	3.5-4 eriors trees out w us are in 10	cm (6 s: Two s). hen 5 e exce 0 hea	5-8 we fruit % of	eeks). s per fruits . This	The na kellyan treetop predat coccine and do import	tural enemies of P. tural enemies of P. turs present in the tos are mostly generalist tors (myrids, Chrysopids, tellids and other thrips) tor't seem to have a very teant impact on the tellips of their
Lepidopte	Citrus leafmin (Phyllocnisti citrella)		Jan	Feb	March	April	May	June	July	August	Sept	Octob	Nov	Dec	arthro (Thysa <i>Chryso</i> (Neuro	dors: Many species of pods: <i>Thrips</i> sp. noptera: Thripidae), pperla carnea pytera: Chrysopidae), sp. (Hemiptera:







Larva





adult

In seedlings and grafts, the observation of attacked receptive shoots (100 shoots in 50 trees, 2 shoots / tree) in summer and autumn shoots is recommended.

Threshold: In seedlings and grafts, treat when the presence of the leafminer is observed from the 2nd sprouting.

It is important not to perform chemical applications on trees in full production.

Parasitoids: Citrostichus phyllocnistoides is a main parasitoid of



Adult

April

F.

Jan

May



Egg on leafminer larva

Sept

Š

Dec

Anthocoridae) and spiders (Araneae).

Generally prey leafminer in the absence of the species that they usually consume.



Nymph Orius sp.



Adult Orius sp.

Table 1 - Continuation: Emerging pests

Cotonet de Les Valls (Delottococcus aberiae)



Fruit with population of D. aberiae



- It is recommended to carry out field sampling between April and June, in more than 50 trees. Threshold:

- Treat the fall of petals only if more than 12% of the fruits are infested with cotonet.

June

₹

No effective predators or parasitoids have yet been found. The predatory coccinellid Cryptolaemus montrouzieri it can get to control the populations of D. aberiae.



Larva of Cryptolaemus montrouzieri feeding of D. aberiae

Natural enemies include

of parasitoid wasps.

dactylopii in june.

In those plots where the

predators like Cryptolaemus

Scymnus spp. and nine species

montrouzieri, Nephus sp. y

Obscure mealybug Cotonet

Hemiptera

Adult male

(Pseudococcus viburni)



April June Sept Nov Ē Feb Jan



Cryptolaemus montrouzieri



Larva of Scymnus spp.



cotonet causes problems it is recommended to release the predator Cryptolaemus montrouzieri in early spring. These releases can be complemented with the release of the parasitoids Anagyrus pseudococci and Leptomastix



Nephus sp.





Cotonet
Long-tailed
mealybug
(Pseudococcus
longispinus)





Jan	Feb	March	April	May	June	July	Augus	Sept	Octob	Nov	Dec



Sympherobius sp.



C. montrouzieri

Predators: Beneficial insects with general feeding habits, such as Chrysopa, Cryptolaemus montrouzieri Muls., Sympherobius sp. (neuroptera).

In those plots where the cotonet causes problems it is recommended to release the predator *Cryptolaemus montrouzieri* in early spring. These releases can be complemented with the release of the parasitoids *Anagyrus pseudococci* and *Leptomastix dactylopii* in june.

Orchid thrips/ Citrus rust thrips or Anthurium thrip (Chaetanaphothrips ochidii)





Thysanoptera: Thripidae

Jan Heb March May June Junk August Sept Octob Nov Dec

The orchid thrips was identified long ago as a pest on Florida grapefruit by Thompson (1940). Re-occurrence of this problem likely is the result of pesticide substitutions away from ethion and other organophosphate insecticide uses applied during the postbloom and/or summer sprays. More specific acaricides such as Agri-mek + an HMO or dicofol, or an HMO applied alone have been substituted in the postbloom and/or summer sprays since the late 1980s to 1990. These spray programs were not effective in minimizing feeding damage to maturing fruit by the orchid thrips, D. trifasciatus, or the greenhouse thrips (Childers and Stansly, 2005).

This study validated the effectiveness of the alcohol wash method as a sampling method for estimating thrips numbers was validated. It was determined that a tentative action threshold of 3% of incipient damage is more realistic for grower usage, therefore, it could be a more practical treatment threshold level for monitoring than the 10% thrips incidence level by the visual method.

The control of this citrus thrips has only been studied in Florida (Childers & Stansly, 2005).
Orchid thrips attacks all citrus species, especially Navel oranges, Valencia and red grapefruit varieties (Childers and Stansly, 2005). It is considered an important citrus pest in Florida.

The incorporation of hedges and bands with woody species and wild or herbaceous species or selected species, uncultivated margins, vegetation covers or the preservation of natural areas near the plots allows to increase the diversity of arthropods, birds and other animals controlling agricultural pests (Boller et al., 2004; Franin et al., 2016). The use of green roofs, as an ecological infrastructure capable of housing auxiliary entomofauna useful for the control of citrus pests, is postulated as an independent method of inputs that promotes a more diverse and abundant entomofauna (Ramírez Ferrer, 2019).

The use of hedges provides shelter to the auxiliary fauna population at the end of the crop's vegetative cycle. It is interesting to combine different plant species, with different flowering periods, to obtain a more diversified entomofauna. The hedges, in addition to serving as an accommodation for auxiliary insects, act as a physical shelter reducing the effects of wind, erosive effects, etc.





Vercher Aznar, et al (2008) in their work "Entomofauna auxiliary associated with natural hedges in Valencian ecological citrus fruits", carried out a study on mixed hedges composed of Mediterranean species, such as lentisk, hawthorn, aladierno or cornicabra, and hedges monospecific of cypresses, tree of the sky and pomegranate. The results of this study showed a great diversity of auxiliary fauna, and the species found were similar to those found in citrus fruits, but different from those common in plant coverings. In both hedges and citrus, coniopterygids (Coniopterygidae) were the most common predators, while in plant cover they were the cecidomids (Cecidomyiidae). It was also found in this study that the plant species of hedge and the type of plant cover, influences the diversity and abundance of predators found, being among the hedges the lentisk the species with the highest diversity indexes. In the results of the first year of this study, it was observed that coccinellids (Coleoptera) and neuropterans (Neuroptera) constituted 50% of the identified predators, following in importance, ants (17%), spiders (13%), dipterans (syrphid and cecidomids, 11%) and heteroptera (8%). The aladierno species turned out to be a very interesting plant species because it mostly housed insects of the type coccinellids, heteroptera (being the most common family Miridae) and neuroptera (being the Chrysopa pallens (=septempuntata) the most common chrysopid (Chrysopidae), especially in the cornicabra). In the case of the cecidomid dipterans (27%), they were present in similar values in all the plant species analyzed in this work.





Figure 1. Lentisk (*Pistacia lentiscus* L.), plant species used as a hedge, which can house predatory insects with a high diversity index.

As for the flowery bands, these are more attractive than the crop, so that higher levels of pests and their auxiliaries are observed. When choosing the band, species with lots of flowers, pollen producers and with





a flowering suitable for the crop cycle should be chosen. As in the hedges, it is interesting to combine different types of species to increase biodiversity.

In other words, in general ecological infrastructures are capable of sustaining populations of natural enemies for various reasons (Silva et al., 2010). First, they provide complementary food sources, such as alternative hosts or preys. Secondly, another important factor is the supply of food sources of plant origin, whether pollen, molasses, floral or extrafloral nectar and even sap and leached sugars that may be important at different stages of the life cycle (Gillespie et al., 2016). Many species of predators and parasitoids have omnivorous feeding. For example, predators of the orders Diptera, Coleoptera, Hemiptera, Thysanoptera, Neuroptera, Lepidoptera and Arachnida take advantage of these resources (Wäckers et al., 2008).

Finally, plant ecological infrastructures offer protection. They generate shelters for estivation or hibernation, favorable microclimates, protection against the wind or against anthropic alterations (Bugg y Pickett, 1998; Boller et al., 2004; Bianchi et al., 2006, Jonsson et al., 2008).

Ramírez Ferrer (2019) in his work "Auxiliary Entomofauna associated with green roofs on an ecological citrus plot", using three types of green roofs: one spontaneous and two sown (Lolium perenne L. 50% + Trifolium repens L. 50% / Bromus invermis Leyss 15% + Dactylis glomerata L. 10% + Lolium rigidum Gaudin 10%, Onobrychis viciifolia Mill 15% + Vicia sativa L. 15% + Medicago sativa L. 15%), monitored the auxiliary entomofauna and the plant composition of the roofs, studying the abundance and diversity of predators, parasitoids and phytophages in each roof; to elucidate whether the variation of the plant composition included in the presence and abundance of the natural enemies of citrus pests. The results of this study showed that alfalfa (Medicago sativa L.) became a dominant cover, staying green even during the warmer months, and presented the greatest overall abundance of all arthropods, including natural enemies. And with respect to predators, the most abundant were the thysanoptera of the genus Aeolotrhips, spiders and cecidomid dipterans and of the genus Platypalpus.

1.3.1.Aspects and effects of Vegetable Roofs and Hedges in soil management and auxiliary entomofauna.

I. Vegetal Covers

When talking about vegetal covers it is important to know that there is no single type and that, these will vary according to the characteristics of the soil and the interactions that are created with the flora of the place (Domínguez et al., 2010). In a first group, we will talk about adventitious, weed or spontaneous plants in the case of those that appear spontaneously in the field, without the previous action of a farmer for this purpose. In this way, the bad name used until recently: "weeds" is discarded (Guzmán and Alonso, 2008). While, in a second group of this classification, all that flora introduced by the human being will be taken into account voluntarily, to develop specific biological control strategies or with the subsequent objective of mowing or burying it in the area to enrich the soil (Aguilar-Fenollosa et al. 2011; Gómez-Marco et al. 2016). This type of vegetation cover is called green manure or cultivated cover (Domínguez et al., 2010) (Rubio Cebolla, 2016).

The benefits of vegetal covers in general are as follows (Rubio Cebolla, 2016):

- Attraction and protection of auxiliary fauna.
- Protection of the land against erosion and washing.
- Improves the structure of soil aggregates.





- Mobilization of blocked nutrients.
- Nutrient recovery in depth.
- Activation of microbial life (mycorrhizae, symbiotic bacteria).
- Maintenance of moisture and decomposing fauna.
- Return of assimilated nutrients.
- Control of adventitious plants.
- Increase in organic matter and biological activity.
- Soil aeration and increased water retention.
- Ground status indicator.
- Increase the effectiveness of irrigation.
- Evasion of entry into roots and fruits by fungi such as *Phytophthera* spp.
- Allelopathic action.
- Nitrogen retention preventing it from being lost to the atmosphere or by leaching.

There are ideal characteristics for the green cover in the orange tree, and they are the following (Rubio Cebolla, 2016):

- Low growth and superficial rooting, so that it competes as little as possible with trees for water and nutrients.
- Grow well during the rainy season and compete for water with the rest of the adventitious, but not with the crop.
- That does not host pests that cause damage to our crop. That does not interfere with the cultivation operations.
- That is not combustible.
- That is capable of self-seeding.

Among the sown covers, it should be noted for their wide acceptance at the commercial level and for the services recognized in biological control, those composed mostly of grasses. The *Festuca arundinacea* specie adapts perfectly to the conditions of citrus cultivation in the Mediterranean. Studies with this species show that the biological control of the red spider, *Tetranychus urticae*, increases significantly thanks to the fact that on this plant species, develop populations of red spider adapted to monocotyledons, that do not rise to the citrus tree, but allow the appearance of mite complexes abundant and stable predators (phytoseids) with the ability to migrate to the tree when red spider populations exist in it (Aguilar-Fenollosa et al. 2011). Also, the biological control of aphids in citrus fruits is favored by this type of cover (Gómez-Marco et al. 2016).

Covered with flowers (dicotyledonous) can be very useful to offer alternative food resources to natural enemies when they are poorly fed. Recent studies show that the autumn and onset of winter are critical moments in terms of the availability of food resources for many species of natural enemies (Tena et al. 2013). The design of plant covers that offer food at this time will help overcome this food deficit. Numerous species of crucifers such as *Diplotaxis ericoydes* or *Lobularia maritime* are adapted to flourish at this time in conditions of Mediterranean or subtropical climate.

II. Hedges





Guzmán Casado and Alonso Mielgo (2008) define the word and the hedge object as "rows of trees and shrubs generally located in the limits of the cultivation plots, in the embankments and/or following the course of a stream of water that crosses the farm" (Rubio Cebolla, 2016).

A hedge can act as a space boundary barrier, either visually or physically (Guzmán and Alonso, 2008; Rubio Onion, 2016).

The hedges must comply the following functions (Rubio Cebolla, 2016):

- They create a refuge zone for the auxiliary entomofauna and provide food during the periods of the year in which the level of plague individuals drops. It is achieved, therefore, that the entomofauna continue in place, avoiding having to replace it again in the future.
- Likewise, hedges also serve as a refuge for pest insects. In this way, the auxiliary entomofauna that is sheltered there, is able to get food. By getting a shelter for both protagonists of the ecosystem, the escape of either is avoided.
- Hedges provide other food sources such as nectar and pollen that are essential for most natural enemies. This factor is decisive when choosing the species that will make up the hedge since it will be necessary to alternate its flowering with each other.
- They serve as a refuge for the auxiliary entomofauna in the face of adverse weather conditions.
- They serve as an ecological corridor.
- Act as windbreaker.

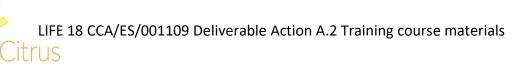
The process of obtaining a woody hedge is slow, which is why, herbal species are usually used until the expected result is achieved in a staggered manner. The two types of hedges can be distinguished taking into account the following (Rubio Cebolla, 2016):

- **Herbaceous hedge:** Hedges composed of herbaceous plants are an intermediate step in the conversion of crops to the ecological method. In general, they are more vulnerable plants and modify the microclimate less.
- **Woody hedge:** These hedges must meet certain characteristics to attract natural enemies, and are the following: Early, medium and late flowering (to obtain a continuous flowering), species that produce edible fruits and that are melliferous species.



Table 2. Selection of auxiliary flora and functional hedges to enhance the biodiversity and habitats of beneficial insects or natural enemies.

Natural enemies/ beneficial insects Potentials		List of Auxiliary flora and functional hedges		Target Pest*	References/ Sources
		Vegetal Covers	Hedges	_	
		P	REDATORS		
Neuroptera	 Chrysoperla carnea Conwentzia psociformis Crisoperla septempunctata Semidalis aleyrodiformis Others species of families: Coniopterygidae y Chrysopidae 	Medicago sativa L. (Alfalfa)	Amaranthus sp., L. (Moco de pavo, bledo) Chenopodium álbum, L. (Cenizo) Citrus clementina Hort Crataegus monogyna Jacq. Crithmun maritimun Cupressus sempervirens L. Ditrichia viscosa Efedra fragilis Genista umbelata Olea europea — *Plant PP Pistacia lentiscus L. (Lentisk) Pistacia terebinthus L. Rhamnus alaternus (Aladierno) Ricino comunis Stipa tenacissima Thymus hyemalis Thymus vulgaris Xanthium stramonium, L. (Cadillo)	-Chinese wax scale (Ceroplastes sinensis) - Woolly whitefly (Aleurothrixus floccosus) - Citrus leafminer (Phyllocnistis citrella) - Nesting whitefly (Paraleyrodes minei) - Citrus flower moth (Prays citri) - Cotton aphid (Aphis gossypii) - Spirea aphid (Aphis spiraecola) -Thrips	Vercher Aznar, et al (2008) García Marí (2009) Rubio Cebolla (2016) González Fernández (2016) Ramírez Ferrer (2019)





Delphastus catalinae Propylea quatuordecimpunctata Rodolia cardinalis Rhyzobius lophanthae Semidalis aleyrodiformis Scymnus interruptus Nanthium stramonium, L. (Cadillo) - Cottony cushion scale (Icerya purchasi) - Cottonet de Les Valls (Delottococcus aberiae) - Obscure mealybug Cotonet (Pseudococcus viburni) Scymnus interruptus	Coleoptera	Propylea quatuordecimpunctata Rodolia cardinalis Rhyzobius lophanthae Semidalis aleyrodiformis Scymnus interruptus Scymnus Subvillosus Stethorus punctillum Species of coccinellids	Lolium perenne L. Medicago sativa L. (Alfalfa) Trifolium repens L.	Amaranthus sp., L. (Moco de pavo, bledo) Chenopodium álbum, L. (Cenizo) Pistacia lentiscus L. (Lentisco) Vicia faba (Habas) Xanthium stramonium, L. (Cadillo)	(Icerya purchasi) - Cotonet de Les Valls (Delottococcus aberiae) - Obscure mealybug Cotonet (Pseudococcus viburni) - Woolly whitefly (Aleurothrixus floccosus) - Mediterranean fruit fly (Ceratitis capitata) - Oleander scale (Aspidiotus nerii) - California Red scale (Aonidiella aurantii) - Cotonet citrus mealybug (Planococcus citri) - Cotton aphid (Aphis gossypii) - Spirea aphid (Aphis	Soler J M (2019) (Bayer) Ramírez Ferrer
--	------------	---	--	---	--	---





Diptera	Cecidomyds Aphidoletes aphidimyza Episyrphus balteatus Eupeodes corollae Platypalpus flavicornis Coenosia attenuata	Lolium perenne L. Medicago sativa L. (Alfalfa) Trifolium repens L.	Crithmun maritimun Ditrichia viscosa Efedra fragilis Genista umbelata Olea europea — *Plant PP Rhamnus alaternus (Aladierno) Ricino comunis Stipa tenacissima	- Cotton aphid (Aphis gossypii) - Spirea aphid (Aphis spiraecola)	Vercher Aznar, et al (2008) García Marí (2009) González Fernández (2016) Rubio Cebolla
			Thymus hyemalis Thymus vulgaris		(2016) Ramírez Ferrer (2019)
Heteroptera	Antocorides: Orius, Cardiastethus Campyloneura vírgula Miridos	Medicago sativa L. (Alfalfa)	Rhamnus alaternus (Aladierno)	Lepidopterans Thrips	Vercher Aznar, et al (2008) García Marí (2009) Rubio Cebolla (2016) Ramírez Ferrer (2019)
Thysanoptera	Genus Aeolotrhips Orius laevigatus Orius sp.	Lolium perenne L. Medicago sativa L. (Alfalfa) Trifolium repens L.	Chamaemelum mixtum, L. Vicia faba (Habas) Whytania frutescens Plants that offer alternative prey to Orius sp.: Thymelaea hirsuta – *Plant PP Thymus hyemalis	Lepidopterans (larvaes) Thrips	Rubio Cebolla (2016) González Fernández (2016) Ramírez Ferrer (2019)





	Nabis		Crithmun maritimun	Lepidopterans	González Fernández
	(Hemiptera: Nabidae)		Ditrichia viscosa		(2016)
			Efedra fragilis		
e e			Genista umbelata		Rubio Cebolla
<u> </u>			Olea europea – *Plant PP		(2016)
Hemiptera			Ricino comunis		
I			Stipa tenacissima		Ramírez Ferrer
			Thymus hyemalis		(2019)
			Thymus vulgaris		
v	Syrphid flies		Amaranthus sp., L. (Moco de	-Citrus flower moth (Prays	Rubio Cebolla
ള			pavo, bledo)	citri)	(2016)
٧rp			Brassica campestris M (Colinabo)	- Cotton aphid (Aphis gossypii)	
S. S.			Chenopodium álbum L. (Cenizo)	- Spirea aphid (<i>Aphis</i>	González Fernández
er.			Vicia faba (Habas)	spiraecola)	(2016)
Diptera: Syrphids			Xanthium stramonium, L. (Cadillo)	-Thrips	
	Phytoseiid mites	Lolium perenne L.	Celtis australis.	-Citrus bud mite (Aceria	García Marí (2009)
	Euseius stipulatus	Trifolium repens L.	Rhamnus alaternus	sheldoni)	
	Neoseiulus californicus Phytoseiulus		Viburnum tinus	- Citrus Red Mite	González Fernández
	persimilis Typhlodromus phialatus			(Panonychus citri)	(2016)
				- Spider mites Genus	
es				Eutetranychus (E. orientalis & E. banksi)	Rubio Cebolla
Mites				- Red spider mite or two-	(2016)
				spotted spider mite	
				(Tetranychus urticae)	
				- Nesting whitefly	
				(Paraleyrodes minei)	
				-Thrips	



	Icius hamatus	Lolium perenne L.	Chamaemelum nobile	Lepidopterans Mediterranean fruit fly	García Marí (2009)
S		Trifolium repens L.	(Manzanilla) Crithmun maritimun Ditrichia viscosa Efedra fragilis Genista umbelata	wedien anean nate ny	Rubio Cebolla (2016)
Spiders			Olea europea – *Plant PP Ricino comunis		
			Symphytum officinale (consuelda) Stipa tenacissima		
			Thymus hyemalis		
			Thymus vulgaris		
	Phylodromus cespitum Cheiracanthium mildei		Chamaemelum nobile (Manzanilla)	Mediterranean fruit fly	García Marí (2009)
	Olios argelasius Clubiona genevensis		Symphytum officinale (consuelda)		Rubio Cebolla (2016)
ders					
Other spiders					
Othe					






	PARASITOIDS						
Hymenoptera	Aphelinidos Hymenoptera: Aphelinidae Encyrtidos Hymenoptera: Encyrtidae Hymenoptera: Braconidae (<i>Apanteles</i> sp.)	Ditrichia viscosa Doricnium pentaphillum Efedra fragilis Ricino communis Rosmarinus officinalis Stipa tenacissima Thymus hyemalis Thymus vulgaris Viburnum tinus. Whytania frutescens Convolvus sp Ditrichia viscosa Poligonum sp., L. Ricino communis Stipa tenacissima. Thymus vulgaris	-Chinese wax scale (Ceroplastes sinensis) - Smaller green leafhopper (Empoasca) - Obscure mealybug Cotonet (Pseudococcus viburni) - Woolly whitefly (Aleurothrixus floccosus) - Oleander scale (Aspidiotus nerii) -California Red scale (Aonidiella aurantii) - Cotonet citrus mealybug (Planococcus citri)	González Fernández (2016) Ramírez Ferrer (2019) González Fernández (2016) Ramírez Ferrer (2019)			
paras	umonid parasitoids (Hymenoptera)- itoid wasps itoids family flies Tachininae (Diptera)	Umbeliferous plant hedges (familiy Apiaciae)	Lepidopterans	Ramírez Ferrer (2019)			
Interesting plant species for the design of HEDGES because they are producers of pollen and/ or nectar that offer food to general predators		Phyllirea angustifolia — *Plan PP Thymelaea hirsuta — *Plant PP Olea europea — *Plant PP		González Fernández (2016)			

^{*} Pollen Production Plant: Planta





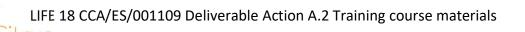




Figure 2. Selection of auxiliary flora and functional hedges to enhance the biodiversity and habitats of beneficial insects or natural enemies (See table 2). Source of images: https://es.m.wikipedia.org/

Bibliografía

- Aguilar-Fenollosa, E., Ibáñez-Gual, M. V., Pascual-Ruiz, S., Hurtado, M., & Jacas, J. A. (2011). Effect of ground-cover management on spider mites and their phytoseiid natural enemies in clementine mandarin orchards (I): bottom-up regulation mechanisms. *Biological control*, 59(2), 158-170.
- **Bianchi F. J., Booij, C. J. H. & Tscharntke, T. (2006).** Sustainable pest regulation in agricultural landscapes: a review on landscape composition, biodiversity and natural pest control. Proceedings of the Royal Society of London B: Biological Sciences, 273(1595), 1715-1727.
- Bianchi, F. J. J. A., Schellhorn, N. A., Cunningham, S.A. (2013). Habitat functionality for the ecosystem service of pest control: reproduction and feeding sites of pests and natural enemies". Agricultural and Forest Entomology (15), 12–23.
- **Boller, E. F., Hani, F. & Poehling, H. M. (2004).** Ecological infrastructures. Ideabook on functional biodiversity at the farm level. –IOBC/wprs, Lindau, Switzerland.
- **Boller, E.F., Häni, F. & Poehling, H. M. (2004).** Ecological infrastructures: ideabook on functional biodiversity at the farm level, 1st editio. ed. Swiss Centre for Agricultural Extension and Rural Development (LBL), Switzerland.
- Bugg, R.L. & Pickett, C.H. (1998). Introduction: enhancing biological control-habitat management to promote natural enemies of agricultural pests. pp. 1–23 en Pickett, C.H. & Bugg, R.L. (Eds) Enhancing Biol. Control. Berkeley, CA, USA, University of California Press.
- **Childers, C.C. & Stansly, P.A. (2005).** Thrips (Thysanoptera: Thripidae) Pests of Florida Grapefruit: Biology, seasonal and relative abundance, fruit damage and monitoring. Proc. Fla. State Hort. Soc. 118, 54-61.
- **Domínguez Gento, A. (2010).** Manejo de las cubiertas vegetales en cítricos ecológicos valencianos. Jornades de fertilització en citricultura ecològica. Estació Experimental Agrària de Carcaixent (IVIA).
- Domínguez Gento, A., Ballester, R., Raigón, M.D., García, M.D., Vercher, R., Moscardó, E., Calabuig, A. (2010). Efecto de cubiertas vegetales permanentes en la fertilidad del cultivo de cítricos ecológicos. Ponencia presentada en IX Congreso SEAE (Lleida).
- Franin, K., Barić, B. & Kuštera, G. (2016). The role of ecological infrastructure on beneficial arthropods in vineyards. Span. J. Agric. Res. 14, 1–10. http://dx.doi.org/10.5424/sjar/2016141-7371.
- **García-Marí, F. (2009).** Guía de campo. Plagas de cítricos y sus enemigos naturales. 1ra edición. Phytoma España. ISBN: 978-84-935247-4-6. 176 pp.
- **García-Marí, F. (2009).** Guía de campo. Plagas de cítricos y sus enemigos naturales. Phytoma España. ISBN: 978-84-935247-4-6. 176 pp.
- **Gillespie, M. A., Gurr, G. M., & Wratten, S. D. (2016).** Beyond nectar provision: the other resource requirements of parasitoid biological control agents. Entomologia Experimentalis et Applicata, 159(2), 207-2.
- Gómez-Marco, F., Urbaneja, A., & Tena, A. (2016). A sown grass cover enriched with wild forb plants improves the biological control of aphids in citrus. *Basic and applied ecology*, 17(3), 210-219.
- **González Fernández M. (2016).** Relación de Plantas Interesantes para Diseñar Setos en Huertos de Cítricos. Folleto Informativo. Responsible de Control Biológico. Estación Experimental de Cajamar "Las Palmerillas".



- **Guzmán Casado, G.I. & Alonso Mielgo, A.M. (2008).** Buenas prácticas en producción ecológica. Ministerio de Medio Ambiente y Medio Rural y Marino.
- **Holland, J. M. (2012).** Promoting agri-environment schemes for conservation biocontrol. Landscape Management for Functional Biodiversity IOBC/WPRS Bull. (75): 99–103.
- Jacas, J. A., Urbaneja, A. & Viñuela, E. (2006). History and future of introduction of exotic arthropod biological control agents in Spain: a dilemma? BioControl, 51(1), 1-30.
- Jonsson, M., Wratten, S.D., Landis, D.A. & Gurr, G.M. (2008). Recent advances in conservation biological control of arthropods by arthropods. Biol. Control 45, 172–175.
- **Koptur, S. (2013).** Nectar as fuel for plant protectors. En: Plant-Provided Food and Herbivore—Carnivore Interactions. Editado por F. L. Wäkers, P. C. J. van Rijn, J. Bruin. Cambridge University Press.
- Loughner, R., Wentworth, K., Loeb, G., Nyrop, J. (2010). Influence of leaf trichomes on predatory mite density and distribution in plant assemblages and implications for biological control. Biological Control (54), 255–262.
- Miret, J. A. J. & Garcia-Marí, F. (2001). Side effects of pesticides on selected natural enemies occurring in citrus in Spain. IOBC/WPRS Bulletin, Castelló de la Plana, 24(4), 103-112.
- **Pimentel D. (2005).** Environmental and Economic Costs of the Application of Pesticides Primarily in the United States". *Environ. Dev. Sustain.* 7(2), 229–252.
- **Puig Ochoa, J. (2018).** Identidad y abundancia de enemigos naturales en cítricos de la Península Ibérica.
- Ramírez Ferrer (2019). Entomofauna auxiliar asociada a cubiertas vegetales en una parcela de cítricos ecológicos. Trabajo de Fin de Máster en Producción y Sanidad Vegetal (Directora: Rosa Vercher Aznar). Departamento de Ecosistemas Agroforestales. Escuela Técnica Superior de Ingeniería Agronómica y del Medio Natural. Universidad Politécnica de Valencia.
- Rodríguez Navarro, E. & González Fernández M. (2014). Vegetación autóctona y control biológico: Diseñando una horticultura intensiva sostenible. Ficha de Transferencia 004. Negocio Agroalimentario y Cooperativo. Cajamar-Caja Rural. 13p.
- Rubio Cebolla, M.M. (2016). Diseño de infraestructuras ecológicas en un campo ecológico de naranjos Navel Lane Late en una Finca de Cítricos en La Rivera (Valencia). Tesis de Fin de Grado para obtener el Título de Ingeniero Agrónomo y Medio Rural (Directora: Rosa Vercher Aznar). Grado en Ingeniería Alimentaria y del Medio Rural. Escuela Técnica Superior de Ingeniería Agronómica y del Medio Rural. Universidad Politécnica de Valencia.
- Silva, E. B., Franco, J. C., Vasconcelos, T. & Branco, M. (2010). Effect of ground cover vegetation on the abundance and diversity of beneficial arthropods in citrus orchards. Bulletin of entomological research, 100(4), 489-499.
- Soler J. M. (2019). Muestreos de plagas de cítricos y sus enemigos naturales. Plagas claves en la citriculture Española. Presentación para la Formación Técnica de Bayer. Cátedra Bayer. Universidad Politécnica de Valencia.
- Soler, J. M., García-Marí, F. & Alonso, D. (2002). Evolución estacional de la entomofauna auxiliar en cítricos. Bol. San. Veg. Plagas, 28, 125-133.
- Tena, A., Pekas, A., Waeckers, F. L., & Urbaneja, A. (2013). Energy reserves of parasitoids depend on honeydew from non-hosts. *Ecological Entomology*, *38*(3), 278-289.
- Van der Blom, J. (2002). La introducción artificial de la fauna auxiliar en cultivos agrícolas.
 Bol. San. Veg. Plagas, 28(1), 109-120.
- Vercher Aznar, et al (2008). Entomofauna auxiliar asociada a setos naturales en cítricos ecológicos valencianos. Presentación Oral. VIII Congreso de Agricultura Ecológica (AE) de la SEAE. Bullas. Murcia.
- Vercher, R., Garcia-Marí, F., Costa Comelles, J., Marzal, C., & Granda, C. (2000). Importación y establecimiento de parásitos del minador de hojas de cítricos Phyllocnistis citrella (Lepidoptera: Gracillariidae). Bol. San. Veg. Plagas, 26, 577-591.
- Wäckers, F.L., van Rijn, P.C.J. & Heimpel, G. E. (2008). Honeydew as a food source for natural enemies: Making the best of a bad meal? Biological Control 45 (2008) 176–184.



5. Protocol to determine and improve soil health in citrus cultivation

Project title: Development of sustainable control strategies for citric under threat of climate change & preventing entry of HLB in EU

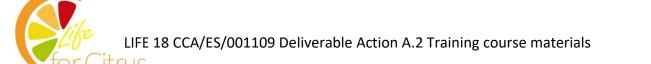
Protocol to determine and improve soil health in citrus cultivation"

1.- INTRODUCTION

Soil health is defined as soil quality, that is, it is the soil continuous ability to function as a vital ecosystem that supports plants, animals and humans (USDA-NTCS, 2012). As is known, the soil is a natural corp of great importance that provides environmental services, allows the growth of plants, stores water and retains nutrients, it is also a reservoir of organisms such as bacteria, fungi, nematodes, etc. In order to make the soil works correctly, it is important to use management practices aimed at improving soil health and achieving agronomic (increasing productivity and crop profitability) and environmental, immediate and future benefits.

From an agricultural and environmental point of view, soil health is directly related to favorable physical, chemical and biological properties that promote the plants development and help with environmental quality. This concept can be divided into *physical health* of soil, *chemical health* of soil and *biological health* of soil; which we will define below.

- Soil physical health. This concept relates to the balance that soil has in preserving and draining water, as well as its ability not to restrict the plant root growth. The Aabove is related to soil texture, permeability, porosity and drainage, mainly.
- Soil chemical health. It is defined as capacity of the soil so that nutrients are in balance and available to plants and soil acidity and alkalinity are in an optimal range for the crop, and there are not salinity or sodicity problems.
- Soil biological health. Soil biological properties mainly refer to the existence and action of organisms such as bacteria, fungi, nematodes, earthworms, annelids and arthropods (Fertilab), and their evaluations are related to the decomposition of organic material derived from plant and animal waste, as well as its recycling, since by-products of its action directly influence the physical and chemical properties of soils (Astier, et al.,





2002). This property is so dynamic that it allows monitoring degradation or recovery soil progress.

Soil biological properties include wealth and abundance of wildlife, microbial biomas carbon and nitrogen, the potentially mineralizable nitrogen and the soil respiration (Doran, et al. 1994), the last one is the parameter most related to soil health. The biological indicators mentioned are part of soil biological and chemical properties, which allow interpreting organic material dynamic and organic waste processes of transformation. Soil biological parameters are sensitive to environmental stress, respond quickly to changes in soil management and are easy to measure.

2.- MEASUREMENT OF SOIL QUALITY

Physical indicators to be determined

• <u>S</u>oil texture:

Soil is mainly composed by minerals (45%), water and air (50%) and organic material (5%). Soil texture refers to the content and proportion of the mineral particles of sand, silt and clay in the soil. Soil texture is a characteristic of great relevance; influences fertility, water storage (water retention), permeability (water drainage) and soil aeration. Soil texture issoil texture

Soil particles properties :

Properties	Sandy soil	Clay soil
Nutrients	Little bit	Much
Aeration	Good	Bad
Permeability	High	Very little
Water storage	Little bit	Much

Source: González, 2015

• Organic material:

Organic material is a very important factor for soil health, necessary to maintain the nutrients available for cultivation and soil organisms, retain soil moisture, allow easy handling and reduce the incidence of diseases and blights in crops. Most affected organisms in the soil live linked to soil organic material, being necessary for development of important activities that they carry out for conservation of soil health. Thus, most microorganisms are found in soil organic part.



Chemical indicators to be determined

• Soil nutrients:

Soil must present essential nutrients (macro and micro-nutrients) for optimal growth and profitability of the crop. In the availability of nutrients, several characteristic aspects of the soil are involved, such as texture, organic material content and micro-organisms (wildlife) present in soil (bacteria, fungi, nematodes and earthworms).

Soil pH:

Soil pH, a measure of acidity or alkalinity, affects the availability of soil nutrients and determines solubility of minerals present, as well as microorganisms activity.

So, most minerals are more soluble in acidic soils than in neutral or slightly basic soils. The highest availability for most nutrients is in a pH range between 6.0 and 7.0.

Soil pH also affects microorganisms activity beneficial to soil and crop, indirectly affecting nutrients availability.

In general, while fungi have a wide optimal pH range, bacteria and actinomycetes work best at intermediate or relatively high pH.

Salinity:

The electrical conductivity (EC) of the soil solution indicates the amount of salts present. All soils require some salts, essential for crop growth, an excess of salts can inhibit growth and crop production.

Although soil salinity may be due to natural causes, this is often due to improper use and management of the soil, such as excess fertilizers or the use of saline waters for irrigation. Saline soils are usually found in arid and semi-arid regions, where low annual precipitation does not allow to wash salts and accumulate these in the soil profile.

Electrical conductivity (dS/m or mmhos/cm), measures amount of cations or anions (salts) present in the soil solution. Ions generally associated with soil salinity are Ca ++, Mg ++, K +, Na +, H + (cations) and NO3-, SO4-, Cl-, HCO3-, OH- (anions).

Soil salinityl influences the availability of water for the crop, making decreasetheir growth and yield. The presence of salts hinders ability of the roots to absorb water due to increased soil solution osmotic potential.

On the other hand, some anions and cations produce problems of toxicity in plants and / or problems of permeability in soils, like a Cl- and Na +, both toxic to citrus cultivation, and Na + as dispersant of clay particles, which alters soil structure making drecrease its infiltration capacity and hydraulic conductivity.



In general, at a salinity of 1.71 dS/m symptoms begin to appear at the level of crops and microbial wildlife, making decrease crop yields and altering soil microbial processes. However, each crop has a certain tolerance to salts, for example, citrus cultivation is sensitive to salinity with yield reductions from 0.9 dS/m.

Biological indicators to be determined

Microorganisms contribute to the maintenance of chemical, physical and biological soil fertility. They transform inorganic nutrients, which otherwise cannot be absorbed by the plant; They also favor the decomposition and mineralization of organic material. Life in the soil is made up of microorganisms such as bacteria, fungi, protozoa, nematodes, viruses and algae; and macroorganisms in soils include vertebrates and invertebrates. This last group includes arthropods that vary from mites to large beetles, millipedes, termites and earthworms, among others.

Thus, the indicators to be determined in laboratories will be:

Microorganism count (cfu/g*)

*cfu/g: Colony forming units of bacteria per gram of soil

- Bacteria. Bacteria break down easy-to-use substrates, simple carbon compounds such as radical exudates and fresh plant residues. Waste produced by bacteria becomes organic material. Some microorganisms can break down pesticides and pollutants in the soil. They are especially important in the immobilization and retention of nutrients in their cells and, therefore, prevent the loss of nutrients from the root zone. <u>Mesophilic Bacteria, Thermophilic Bacteria and Nitrogen Transforming Bacteria</u> will be determined in laboratory.
- Fungus. They break down the most resistant organic material, retaining in soil the nutrients obtained in the form of fungus biomass and CO2 release. First, the less resistant material is broken down while the more resistant material, such as lignin and proteins, breaks down into various stages. Many of the secondary waste products are organic acids; therefore, fungus help increase the accumulation of organic material rich in humic acids, resistant to further degradation. There are those of free life and others like mycorrhizae that live in symbiotic form in the roots of plants. In addition to beneficial fungus, there are also phytopathogens. Therefore, the indicators to be determined in laboratory will be *Molds and Phytophthora spp*.
- Nematodes. These organisms not only weaken plants and decrease yields by their direct action on the roots, they also act in etiological complexes that involve fungi, bacteria and virus. When there are nematodes that feed on bacteria and fungus, nitrogen is released as (NH4+)), nitrogen that is available for the growth of plants and other soil organisms.





• **Number of earthworms**. They promote microbiological activity by means of fragmentation of the organic material and the increase in the area accessible to fungus and bacteria. Into the bargain, they stimulate extensive root growth in the subsoil due to the greater availability of nitrogen in the tunnels and the easy penetration of the roots through existing channels

Sampling for determinate biological indicators

Each plot will be divided into different sampling units based on soil heterogeneity (color, soil drainage, slope ...) and plantation (productivity, growth ...).

From each sampling unit we will take a sample of the surface layer (soil: 0-30 cm depth) and another of the immediately lower layer (subsoil: 30-60 cm depth). Each of these samples will be composed of several subsamples, with a number of 10 to 15 subsamples being recommended, which will be taken at random. Each sample will weigh approximately 1kg.

The extraction of the ground will be carried out with an auger in a wet bulb area. Each extracted subsample will be collected in a plastic bag, eliminating any foreign objects (stones, roots ...), where they will be mixed and the necessary sample will be taken (approximately 1 kg).

Soil samples will be taken preferably after harvest and never after applying a fertilizer or amendment.

3.- INTERPRETATION OF THE RESULTS

Healthy soil increases production, profitability and protects natural resources (air and water). To determine if a soil is healthy, its physical, chemical and biological characteristics must be evaluated.

HEALTHY SOILS	UNHEALTHY SOILS
Physical aspects	
Top layer of deep soil with presence of organic material	Eroded surface layer without organic material
Good drainage	Compacted / flooded
Water storage capacity	Poor (runoff) or excessive drainage (deep leaching)
Chemical aspects:	
Good balance and nutritional status of the soil	Imbalance and / or nutrient deficiency
Suitable pH	Unsuitable pH
Low salinity and absence of toxic elements	High salinity and presence of toxic elements
Biological aspects:	
High presence of worms	No worms



High beneficial microbial activity	Exhibits pathogenic microorganisms or absence of microorganisms
Other observations:	
Easy to work	Difficult to work
Nice smell*	Unrelated smell
Abundant non-invasive cover crops	Naked soil

Source: González, 2015

4.- PRACTICES TO IMPROVE SOIL QUALITY

In the case of unhealthy soils, and therefore of low productivity, practices should be used to improve soil quality, aimed at:

- Pay attention to soil fertility
- Take care and increase the life of it
- Prevent soil erosion
- Establish soil conservation practices

Among these practices, in citrus cultivation, can be considered:

• Minimum tillage and establishment of green roofs in the streets of the plantation.

The cover crops on the streets of the plantation increases the organic matter of the soil, prevents its erosion, conserves its humidity, increases the nutrient cycle, provides nitrogen for the crop, controls weeds and reduces soil compaction.

• Improvements in drainage: use of a ridge, incorporation of organic matter, black net mulch of plant lines...

The use of black net (polypropulene) mulch of the plant lines, allows to reduce soil erosion, moderate its temperature and air quality, increase organic matter, conserve moisture and control the proliferation of weeds.

- Management of chemical and organic waste: efficient application of phytosanitary products (avoiding drifts), incorporation of pruning remains in the soil (crushed and buried) ...
- Integrated pest management.

Perform an integrated pest management in order to minimize the use of pesticides through cultural and biological practices. The use of pesticides can

^{*}Healthy soils have a sweet and pleasant smell of ground, while an unhealthy soil has a sour or metallic smell





affect living organisms that are in the soil, which are necessary to break down organic matter and increase the availability of nutrients for the crop.

- Water conservation: irrigation installation and efficient irrigation water management, application of washing fraction in case of presence of salts...
- Efficient and balanced fertilization, avoiding antagonisms between elements.

It is important to apply the nutrients in the appropriate amounts, as well as at the physiologically required time by the crop and under favorable environmental conditions. In addition, the dose of fertilizers must be adjusted (corrected) based on the foliar analysis (nutritional status of the tree) and the irrigation water (nutrient supply through irrigation), thereby allowing a better utilization of nutrients by cultivation, reduce operation costs and chemical residues on the ground and pollution of aquifers, thus maintaining the quality of water and soil.

• Use of organic fertilizer

The realization of these practices translates into an improvement in crop production and conservation, water quality and efficiency, as well as a reduction in the use of fertilizers and pesticides.

Thus, within the practices of improvement of soil quality more interesting for the cultivation of citrus, and also for the health of the plant, the following are identified:

4.1.- Black net mulch of the plant lines (ridge):

Currently, the black net mulch of the citrus plant lines is presented as an interesting technique from an environmental and agronomic point of view.

As for the advantages over natural resources, the use of black net mulch of the plant lines contributes to both soil conservation and the most efficient use of irrigation water, allowing water savings of 30%. Thus, its use allows an effective control of the adventitious plants of the plantation line and a considerable saving in the irrigation water as a result of the reduction of the direct evaporation of the water of the soil and of the less competition for the water with the plants Adventures of the plantation line (Romero-Rodríguez et al., 2016). The mechanical control of the black net mulch on the adventitious plants replaces the use of herbicides, minimizing the contamination produced by them.

As for the agronomic or tree-level advantages, the black net mulch of the plant lines induces greater tree growth, an advance in the entry into production (Hervalejo et al. 2012; Romero-Rodríguez et al., 2013) and an improvement in the internal quality of the fruit. It also means protection against various phytosanitary problems, reducing the risk of root asphyxiation in situations of heavy rainfall, as well as the incidence of watery fruits by avoiding direct splashing of the soil.



As for inorganic mulch, black net mulch is more sustainable in the long term, generating a smaller volume of agricultural waste than others such as plastic. Thus, the technical characteristics of this net, 6 x 4.5 polypropylene, of great durability (between 8 and 10 years) together with its main interest in use in citrus plantations, which resides in the first years of planting until the tree reaches a sufficient canopy size to optimally shade the planting line, it makes a single installation (at the beginning of planting) sufficient.



Photograph 1.- Detail of black net mulch of citrus plant lines

Installation details:

Black net mulch is done only on plant lines. Before its colocation, ridge must be prepared. Then, two grooves are made at the base of the ridge, one on each side of it, being able to use a manual implement or a fence.





Photograph 2.- Making side grooves on a ridge of the

Photograph 3.- Spreading and fixing black net

A black net piece is then spreaded along each of the two grooves made, both blach net pieces are extended to the center of the ridge and overlapped each other by at least 15 cm. The black net is secured of the following manner: the edges of the black net located on both sides of the plant line (ridge) are covered with the soil previously removed from the grooves, while the ends of the black net overlapped on the center of



the plant line (ridge) are fixed each other with plastic clips or with metal forks nailed to the ground.



Photograph 4.- Fixing the two black net pieces over the center of the ridge

In the case of new plantations, the black net can also be extended in a single piece. Once the black net is fixed on both sides of the ridge (at its base) the necessary cuts will be made in the center of the ridge to introduce the seedling.

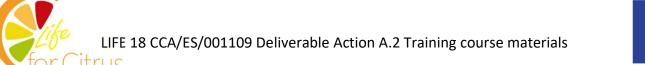


Photograph 5.- Spreading of the black net over the ridge



Photograph 6.- Black net cuts and planting of the seedleing

In the irrigation system, the dripperlines can be placed in two ways: under the black net, easier and cheaper action, with easy access to the drippers in the case of their clogging





(opening the both net black pieces superimposed on the center of the ridge); or above the black net, installation with more dripper shutter problems and more expensive. In the event that it is chosen for its placement above the black net, the carrier branch is placed above the balck net from which micro-tubes are inserted into the net through a small hole that is made in this.

As the only aspect to take into account, highlight the importance of good maintenance of irrigation facilities, especially in regard to cleaning drippers in order to avoid clogging.

4.2.- Irrigation strategies: efficiency of use and improvement of water quality

The impact of climate change threatens the Mediterranean Basin with a future scenario of lower availability and water quality as a result of increased temperatures, uncertainty in precipitation, more scarce and concentrated over time. This situation, together with the increase in the demand for food in 2050 (FAO, 2017), 50% higher than in 2012, as a result of the increase in the world population (9.7 billion people), will result in greater pressure on natural resources, thereby aggravating the effects of climate change. This situation requires sustainable strategies in the use of irrigation water.

It should not be forgotten that in many citrus regions of the Mediterranean Basin, water demand is currently well above the available resources, the search for strategies that allow a more efficient use of water in agriculture is necessary (sustainable deficit irrigation, controlled deficit irrigation), as well as greater availability of water for irrigation (use of low quality water).

4.2.1.- Deficit irrigation

Deficit irrigation (DI) is considered as an alternative aimed at improving water use efficiency, increasing its productivity (kg/m³ of water). Through deficit irrigation it is intended to minimize water expenditure without significantly affecting the final crop production.

There are different deficit irrigation strategies based on the way to perform the water cut (García-Tejero et al., 2010):

- Sustained deficit irrigation (SDI) takes place a water cut (on the water needs or evapotranspiration of the crop: ETc) constant throughout the irrigation campaign.
- Low frequency deficit irrigation (LFDI) consists of the alternation (cycles) of periods of irrigation and periods of restriction depending on the hydric state of the crop, establishing thresholds of water potential in stems at midday (Ψt) within the which should be maintained.

Culture evapotranspiration (ETc) is calculated through the product between potential evapotranspiration (ET $_0$), according to Allen et al. (1998), and a culture coefficient (Kc)





and reduction (Kr) according to the methodology described by Doorenbos and Pruitt (1974).

According to work carried out in trials with different citrus deficit irrigation strategies (García-Tejero et al., 2010) the following irrigation strategy is established:

Sustained deficit irrigation (SDI) with a water cut of 30% of the crop's needs (ETC) in years with optimal rainfall records during the spring (PhI: flowering and fruit set), applying an irrigation during this period (PhI) Low frequency deficit (LFDI) taking into account a threshold of Ψ t of stem at midday between -1.3 and -1.5MPa. These strategies allow a water saving between 20 and 35%, as well as an improvement of the internal quality of the fruit (increase in the sugar content of the juice; PBrix).

4.2.2.- Controlled deficit irrigation

Controlled deficit irrigation (CDI) is a water saving strategy in which water restrictions are made considering the development phase in which the crop is located, which have a different sensitivity to water scarcity, thereby minimizing its impact on the production and quality of fruit.

In relation to the phenological phases of the crop, considered for the application of controlled deficit irrigation (CDI), three different stages are established:

- PhI: Flowering and setting, from mid-March to the end of June approximately.
- PhII: Fruit growth, from late June to early September.
- PhIII: Fruit ripening, from the beginning of September until the fruits are harvested.

According to work carried out in trials of controlled deficit irrigation in citrus fruits (García-Tejero et al., 2010; Ginestar and Castel, 1996; González-Altozano and Castel, 1999; González-Altozano and Castel, 2000) the following irrigation strategy is established according to the cultivated variety:

- I.- `Clementina de Nules´ (mandarins): it is the flowering and fruit set (PhI) phenological phase the most sensitive to the water deficit, establishing the phenological phase of fruit growth (PhII) the most suitable for the restriction of irrigation water. The recommended controlled deficit irrigation strategy would be to apply a water restriction between 30 and 50% of the ETc during the PhII of fruit growth (end of June to beginning of September) which can lead to savings of Water up to 20%.
- II.- `Salustiana´ and` Navelina´ (oranges): the flowering and fruit setting (PhI) and fruit growth (PhII) phases are the most sensitive to the water deficit, establishing the phenological phase of fruit ripening (PhIII) the most suitable for the establishment of the irrigation restriction. The most advisable strategy is the reduction of 45% of the ETc during the PhIII (from the beginning of September until the collection) with reductions





of 30% of the ETc during the phenological phases PhI (from mid-March to the end of June) and PhII (end of June to beginning of September). This strategy allows a water saving of approximately 30%.

III.- `Fino´ (lemon): it is growth phase of the fruit (PhII) the most sensitive to the water deficit, on the contrary according to works in` Fino´ the phenological phases of flowering and fruit set (PhI) as well as The phenological phase of ripening of the fruit (PhIII) is suitable for the imposition of the irrigation restriction (Domingo et al., 1996). However, given the sensitivity of the phenological phase of flowering and fruit set in other citrus species (PhI), it is proposed to recommend an intermediate strategy consisting of a reduction of 45% of the ETc during the PhIII (from the beginning of September until the collection) with reductions of 30% of the ETc during the phenological phase PhI (from mid-March to the end of June) and the application of 100% of the ETc in the phenological phase PhII (end of June until the beginning of September). This strategy allows a water saving of approximately 20%.

For the success of these DRC strategies, a Ψt of stem at midday in summer from -1.2 to -1.3 MPa is recommended.

The CDI treatments increase the total soluble solids (sugars; PBrix) and the acidity of the fruit juice, which represents an economic advantage for the citrus markets.

4.3.- Cover crops in the citrus row middles

The control of soil water erosion requires adequate techniques for its management and conservation. Planting cover crops is considered as one of the best measures to prevent soil erosion, improve its structure and infiltration, minimize pollution caused by the use of phytosanitary products (Sands -Arenas et al., 2015), provide organic material, promoting enzymatic and microbial activity, and increasing the availability of nutrients for the crop, and favoring biological control.

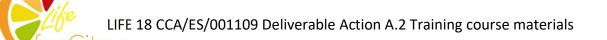
The most suitable cover crops for citrus are (Arenas-Arenas et al., 2015):

Annual species:

- Vicia sativa (Veza; 100 kg/ha) + Avena sativa (Avena; 80 kg/ha).
- Veza (60 kg/ha) + Pisum sativum (Guisante; 70 kg/ha) + avena (70 kg/ha).
- Vicia ervilia (Yeros; 60 kg/ha) + Lolium rigidum o Lolium multiflorum (Vallico; 25 kg/ha) + Melilotus officinalis (Meliloto; 25 kg/ha).

Perennial Species:

 Trifolium repens (Trébol blanco; 8 kg/ha) + Medicago sativa (alfalfa; 25 kg/ha) + Lolium perenne (ray-grass inglés; 25 kg/ha) o Festuca arundinacea (festuca; 40 kg/ha).





- Ray-grass inglés (25 kg/ha) o festuca (40 kg/ha) + Medicago spp (Mielgas; 10 kg/ha).
- Trifolium repens, Trifolium pratense o Trifolium subterraneum (Trébol blanco o morado; 10 kg/ha) + Dichondra (20 kg/ha) para zonas sombreadas.

Cover crops can provide large amounts of humus and nutrients annually (Domínguez-Gento et al., 2003). Thus, for example, a cover composed of a vetch or an alfalfa can provide more than 100 kg of nitrogen per hectare, if after its harvest it is incorporated into the land.

Planting cover crops takes place at the beginning of autumn, for which a seed bed should be prepared with a little work. After you let it grow throughout the winter, you can mow the cover once the spring has begun and it is in competition with the plantation (end of March).



Photograph 7.- Detail of a cover crop in the citrus row middle

4.4.- Improvement of biological control:

4.4.1.- Hedges

Biodiversity is a basic pillar for the maintenance of fertility and crop health. Flowering plants below or near the crop will maintain a wide range of parasites and predators that will find alternative food and breeding areas in those, making a natural control of unwanted insects.

Live hedges serve as a natural barrier, isolating the crop from environmental contaminants. They will also serve as shelter and food for auxiliary fauna. The control of aphids and other phytophages is closely related to these wild species.

The choice of species in a hedge must be carried out by different criteria:



- Adaptation to the environment. Association
- Fast and adequate growth with the environment.
- Low competition with the crop.
- Low or no invasive potential.
- Abundant flowering and complementary to the crop.
- Low maintenance and adaptation to strong pruning.
- 50% wind permeability.
- Contribution of alternative uses or useful by-products.

The plants used as a hedge of better growth in the citrus environment are the Mediterranean species that belong to a natural plant community, if possible evergreen, to choose according to the type of microsystem where the plantation is located:

For loose soils:

- Pistácea lentiscus
- Rhamnus alaternus
- Phyllirea angustifolia
- Viburnum tinus
- Fraxinus ornus
- Pistacea terebinthus
- Arbutus unedo
- Myrtus communis
- Genista spp., Retama spp.,...

For *heavy soils*:

- Nerium oleander
- Salix spp.
- Pistácea lentiscus
- Rhamnus alaternus

For warm climate or close to the sea:

- Nerium oleander
- Pistácea lentiscus
- Laurus nobilis
- Tamarix spp.

4.4.2.- Release of natural enemies

An interesting method to manage or lower populations of certain problematic arthropods is **biological control**. In addition to the establishment of flora that serves as a refuge for predators and parasitoids, through the use of plant coverings and hedges,





the inoculative or massive release of natural enemies for certain pests, and at certain times, can be interesting.

There are different commercial houses that offer species of insects or microorganisms useful in biological control, admitted by the European Regulation. Likewise, there are insectaries of the Plant Health Services (such as Silla in Valencia and Almanzora in Almería) in which the following arthropods can be found according to the pest to be controlled:

- Citrus melibug (*Planococcus citri*):
 - Cryptolaemus montrouzieri
 - Anagyrus
- Red scale (Aonidiella aurantii):
 - Aphytis melinus
 - Encarsia
 - Comperiella bifasciata
 Rizobius lophantae
- Cottony cushion scale (*Icerya purchasi*)
 - Rodolia cardinalis
- Ceratitis capitata, Bractocera oleae:
 - Opius concolortae

4.4.3.- Hotels for insects

Insect hotels are man-made artificial structures to provide shelter for beneficial insects during the summer and hibernation seasons. In general, insect hotels favor the ecosystem, pollination and biodiversity, creating an environment that favors the balance between a large number of botanical species and a large number of animal species. Hotels attract predatory insects that help control citrus pests. A protocol for the installation and maintenance of insect hotels and nest boxes has been carried out within the framework of this project

Although the full content of this protocol must be taken into account, this document extracts the final part of it in which the following key aspects are established as a summary or conclusion (Teh-Weisenburger, 2019):



- Be realistic: a small hotel is better than large. Evaluate the area where you plan to establish your hotel or insect shelter. Think small and have several units that house a species instead of a single large unit that attempts to house an entire zoo, which requires potentially conflicting environments.
- Choose a responsible design. There are a number of good online guides for hotels written by entomologists. Melanie von Orlow (2019) has written a book with detailed manuals, available in Dutch and German.
- Build it well: with materials such as natural wood, untreated and without chemicals such as varnish, paint or wood protector that repel insects. The construction material will be treated with natural waterproofing substances such as virgin wax or oils, avoiding those that generate insect rejection. To promote sustainability, consider the use of recycled or natural materials. Good insect hotels should be built sturdy with a solid back and roof / shelter to protect from rain. The shelter must be well insulated and protected from moisture.
- Install it well: For example, bee hotels should be located in full sun, facing southeast or south, at least one meter from the ground, with no vegetation in front of it obscuring the entrances to the tunnels. It must also be fixed securely to prevent it from shaking and swaying in the wind.
- Include other important habitat resources to attract a variety of beneficial insects, such as: flowering plants that can feed insects, a water source, wintering sites and wind shelter, etc. (Photograph 8)



Photograph 8.- Insect hotel with other important habitat resources: flowering plants, protection against the wind ... Image source: Experimental area of organic farming in ICIA (Valle de Guerra, Tenerife).

• Maintain and clean the hotels. This is the most overlooked part in regards to an insect hotel. Taking care of the insect hotel is very important. For example, bee hotels should be inspected at the end of the summer to remove and clean dead cells. Cleaning will prevent mold and mites that would multiply on dead bees or larvae. Without timely





maintenance and cleaning, a once-occupied insect hotel may not attract a new lot next season.

• Replace when the time is right: Insect hotels can degrade naturally after two or more years since the material used is not treated. Change the nesting blocks or pieces every two years to avoid the accumulation of mold, mites and parasites over time

4.5.- Sustainable fertilization:

Soil microorganisms have an important role in the improvement and maintenance of fertility, transforming inorganic nutrients and favoring the decomposition and mineralization of organic material.

Long periods of monoculture, such as citrus, can reduce soil quality in terms of microbial diversity and community structure. However, certain practices such as the use of organic fertilizers, biostimulants, slow-release mineral fertilizers and strains of mycorrhizae and trichodermas improve the microbiological quality of the soil and its fertility, thereby allowing a more sustainable fertilization of the crop.

4.5.1.- Mycorrhizae

Mycorrhizae are fungi that establish a symbiosis relationship with most plants, providing better nutrition, stress tolerance and balanced growth. In exchange for a small amount of carbohydrates, mycorrhiza gives the plant fundamental nutrients and water at the most critical moments of its development.

The benefits include the best tolerance to abiotic stress, which includes episodes of drought, salinity and extreme temperatures. It facilitates the uptake of minerals, especially phosphorus, zinc and copper, and resistance to adverse soil pH.

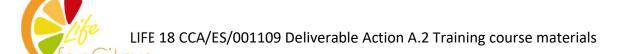






Figure 1.- Main benefits of mycorrhizae in plants https://www.atens.es/es/microorganismos/micorrizas/

The incorporation of mycorrhizae to the cultivation of citrus fruits increases the root system of the plant, and therefore, the absorption capacity of nutrients and water. In addition, it provides citrus fruits with greater resistance to any type of biotic or abiotic stress, favoring a balanced crop development. It quickly colonizes the soil and the rhizosphere of the plant leaving no other beneficial fungi without resources and spaces. Fortifies the plant acting at the molecular level.

Among mycorrhizae, *Rhizoglomus irregularulare* BEG72 (formerly *Rhizophagus intraradices*) is one of the best known and studied species. There is an extensive scientific literature that evaluates their abilities to promote plant growth and crop versatility. It has a very dynamic growth and ensures efficient absorption of nutrients from the soil. The BEG72 strain was isolated by the Institute of Agrifood Research and Technology (IRTA, Spain), an applied research institute of reference in agronomy.

Different commercial houses have products of this kind, such is the case of ATENS.

4.5.2.- Trichodermas

Trichoderma spp. are fungi of free life present in several soils and root ecosystems. They are symbionts of opportunistic and avirulent plants. These root-microorganism associations lead to changes in the plant's metabolome, which improves root growth and development, crop productivity and nutrient absorption and use.

Atens has investigated *Trichoderma koningii* TK7 for several years to find a strain that can effectively colonize the roots and form a symbiosis. TK7 competes for key seed exudates or plant roots that stimulate the germination of plant fungal propagules in the soil and, more generally, compete with soil microorganisms for nutrients and / or space. TK7 also increases the absorption and concentration of a variety of nutrients





(phosphorus, iron, manganese) and can synthesize plant hormones. The use of *Trichoderma* ensures stronger roots for citrus crops.

4.5.3.- Biostimulants

There are products based on plant extracts that promote plant metabolism and cell division, improve plant growth and development and increase plant resistance to climatic conditions and unfavorable diseases.

There are scientific studies that support the benefits of these products on crops, such is the case of HEPTABIOL from the ATENS commercial house on melon cultivation (Lucini et al., 2018). Radical biostimulant from 7 plant extracts that acts by modulating the hormonal metabolism of the plant. Among the benefits provided by HEPTABIOL can be mentioned:

- Stimulates radical growth.
- Protects against water stress.
- Increases antioxidant activity.
- Improves the response to biotic stress
- Promotes flowering and ripening of the fruit due to its auxin content.
- Stimulates the growth of mycorrhizae and *Trichodermas*.

5.- BIBLIOGRAPHY

Allen, R.G., Pereira, L. S., Raes, D., Smith, M. 1998. Crop evapotranspiration: Guidelines for computing crop water requirements. FAO irrigation and drainage paper no. 56. FAO, Rome, Italy.

Arenas-Arenas, F. J.; Hervalejo-García, A., De Luna-Armenteros, E. 2015. Guía de cubiertas vegetales en cítricos. Junta de Andalucía. Consejería de Agricultura, Pesca y Desarrollo Rural. Instituto de Investigación y Formación Agraria y Pesquera.

Astier-Calderón, M., Maas-Moreno, M., Etchevers-Barra, J. 2002. Derivación de indicadores de calidad de suelos en el contexto de la agricultura sustentable. Agrociencia. 36 (5):605.

Domínguez-Gento, A., Albelda, I. y Raigón, M. D. 2003. Aporte de biomasa, potasio y calcio de diversos abonos verdes de otoño-invierno en condiciones litorales mediterráneas; Agrícola Vergel, 263, 591-597.

Domingo, R., Ruiz-Sánchez, M. C., Sánchez-Blanco, M. J., Torrecillas, A. 1996. Water relations, growth and yield of Fino lemon trees under regulated deficit irrigation. Irrig. Sci. 16: 115-123



Doran, J. W., Coleman, D.C., Bezdicek, D.F., Stewart, B. A. 1994. Defining soil quality for a sustainable environment. Soil Science Society of America, Inc. Special Publication No. 35. Madison, Wisconsin, USA. 244 p.

Doorenbos, J, Pruitt, W. O. 1974. Crop water requirements. FAO irrigation and drainage paper no. 24. FAO, Rome, Italy.

FAO. s/f. Materia Orgánica y Actividad Biológica. Conservación de los recursos naturales para la agricultura sostenible. 28 p

Fertilab: https://www.fertilab.com.mx/blog/240-la-salud-del-suelo-conceptos-definiciones/

García-Tejero, I., Jiménes-Bocanegra, J. A., Pérez, R., Durán-Zuazo, V. H., García-Baquero, J., Muriel-Fernández, J. L. 2010. Comparación de diferentes estrategias de riego deficitario en el cultivo de cítricos. Vida Rural, 306: 44-50.

Ginestar, C., Castel, J. R. 1996. Response of young Clementine citrus trees to water stress during different phenological periods. The Journal of Horticultural Science, 71 (4): 551-559.

González Toro, C.. 2015. Año Internacional de la Salud de los Suelos (FAO). Guía Educativa sobre la Salud de los Suelos.

González-Altozano, P., Castel, J. R. 1999. Regulated déficit irrigation in "Clementina de Nules" citrus trees. I. Yield and fruit quality effects. J. Hort. Sci. Biotech, 74 (6): 706-713.

González-Altozano, P., Castel, J. R. 2000. Regulated deficit irrigation in "Clementina de Nules" citrus trees II: Vegetative effects. The Journal of Horticultural Science Biotech, 75 (4): 388-392.

Hervalejo, A., Merino, C., Arenas-Arenas, F. J. 2012. Efectos del acolchado del suelo con malla negra en el cultivo de los cítricos. Levante Agrícola. 2º trimestre de 2012, Vol. X, 92-97.

Lavoipierre Frederique. 2019. Web Extra: A Resource Guide to insect hotels. Available in: https://www.pacifichorticulture.org/articles/web-extra-a-resource-guide-to-insect-hotels/

Lucini, L., Rouphael, Y., Cardarelli, M., Bonini, P., Baffi, C., Colla, G. 2018. A Vegetal Biopolymer-Based Biostimulant Promoted Root Growth in Melon While Triggering Brassinosteroids and Stress-Related Compounds. Frontiers in plant science, 9, 472.

Macivor, J. S., Packer, L. 2015. Bee Hotels' as Tools for Native Pollinator Conservation: A Premature Verdict? Plos One, 10(3). doi: 10.1371/journal.pone.0122126.



Moenen, R. 2012. De broed parasiet Cacoxenus indagator (Drosophilidae) en de parasitoïden Melittobia acasta (Eulophidae) en Coelopencyrtus sp. (Encyrtidae) bij solitaire bijen in kunstmatige nestgelegenheid. Entomologische Berichten, 1-2, 63-70. Retrieved September 8, 2017, from https://www.nev.nl/pages/publicaties/eb/nummers/2012/72-1-2/63-70.pdf.

Porcuna, J. L., Gaude, M. I., Castejón, P., Dominguez, A. 2010. Guía de agricultura ecológica del Proyecto mayas. Eds. Federación de Cooperativas Agrarias de la Comunidad Valenciana (FECOAV). 126pp.

Romero-Rodríguez, E., Hervalejo, A., Arenas-Arenas, F. J. 2013. Efectos del acolchado del suelo con malla negra en cítricos. Vida Rural, 4º trimestre de 2013, Vol. 369, 48-54.

Romero-Rodríguez, E., Casado G., Hervalejo, A., González-Chimeno A. B., Arenas-Arenas, F.J. 2016. Acolchado con malla en cítricos: ventajas para el cultivo, instalación y manejo. Horticultura, 324: 12-17.

Teh-Weisenburger, J. L. 2019. Insect Hotels: A Refuge or a Fad? Available in:https://entomologistlounge.wordpress.com/2017/09/18/insect-hotels-a-refuge-or-a-fad/

USDA. 1999. Guía para la Evaluación de la Calidad y Salud del Suelo. 88 p

USDA. 2012. National Resources Inventory, Natural Resources Conservation Service, Washington, DC, and Center for Survey Statistics and Methodology, Iowa State University, Ames, Iowa. http://www.nrcs.usda.gov/technical/nri/12summary

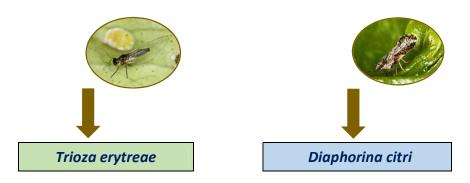
Von Orlow, M. 2019. Bee Hotel: All you need to know in one concise manual. HAYNES PUBLISHING GROUP. J H Haynes & Co Ltd. 94p.



6. Alternative Natural Vector Control Solution

Project title: Development of sustainable control strategies for citric under threat of climate change & preventing entry of HLB in EU

3. Protocols for Production Efficiency 3.2. Alternative Natural Vector Control Solution



3.2. Alternative natural vector control solution

3.2.1. Chemical control strategies

3.2.2. Phytosanitary Control in Ecological Citriculture

3.2.3. Biorational's products to control of psyllids in citrus

3.2.4. Biological control of psyllids

3.2.5. Entomophatogenic fungi to control of psyllids

References

- 3.2. Alternative Natural Vector Control solution
- 3.2.1. Chemical control strategies

The chemical management programs of the HLB vectors must apply the principles of Integrated Citrus Management, seeking effective control of the vector but at the same time, preserving as much as possible the benefitial fauna associtated to the crop (Monzó et al., 2014) and reducing to the maximum the risks of development of resistance to the active ingredients used (Tiwari et al., 2011). For this, those products that are effective in the control and respectful to those groups of key natural enemies of the crop must be selected (Urbaneja et al., 2016), and the greatest number of insecticide modes of action should be alternated according to IRAC recommendations (Esteban Cortés, 2016).



Synthetic insecticides have been used to control pests on fruit trees after the discovery of DDT in the mid-1940s until the 1960s. In South Africa, several foliar insecticides like dimethoate, endosulfan, and the nematicide aldicarb have been registered and are used to control African Citrus Triozid (Le Roux et al. 2006). Yet even intensive insecticide programs against African Citrus Triozid (ACT) do not always prevent the spread of HLB, especially in new citrus plantings (Tiwari et al. 2011). However, insecticides applied on the stems and during the periods of profuse flush growths and offseason can greatly reduce ACT populations (Hall et al. 2012), and are recommended for ACT management (Fordjour Aidoo, 2019).

There are many studies that evaluate efficacy, side effects and resistance development with many active ingredients used for the control of D. citri. However, the number of studies that evaluate these parameters with T. erytreae are scarce and also old, so that the majority of new active ingredients have not been yet studied. In Spain, MAGRAMA authorized for the control of T. erytreae, a neonicotinoid with the trade name "Actara 25 WG", which contains 25% of the active ingredient thiamethoxam. The use of other active substances such as 20% Imidacloprid authorised for aphid and whitefly control have also shown good results. It is recommended to for to apply these insecticides during the citrus sprouting when environmental conditions are favorable for the development of the psyllid, i.e. low temperatures and high relative humidity (Esteban Cortés, 2016).

Until April 2019 (Regulation No. 2018/785 of May 29, 2018), the management of Trioza erytreae in the affected European territories was based mostly on chemical control by thiamethoxam. However, as of the aforementioned date, the use of thiamethoxam, imidacloprid and clothianidin has been absolutely prohibited and their extensions expired in outdoor crops. Acetamiprid is the only neonicotinoid whose use remains in force for European citrus today. Therefore, citrus safety in the Iberian Peninsula and the whole of European territory is currently without chemical control tools to manage this insect vector (Rizza, Hernández-Suárez, Perera, et al., 2019).

In this sense, there are other active substances under different chemical families of pesticides that are known to be effective against citrus psyllids. Dimethoate (organophosphate) would be especially interesting (Catling, 1969; Wortmann and Schafer, 1977; Tiwari et al., 2011; Qureshi et al., 2014).

Qureshi, Kostyk & Stansly (2014) evaluated the efficacy of different insecticidal treatments for the control of D. citri, using 49 products or 44 active ingredients (a.i), such as foliar spray or soil applications. These field trials were conducted in the State of Florida (USA), between 2005 and 2013, on sweet orange trees of Valencia (Citrus sinensis (L.) Osbeck (Rutaceae).) During this study a combined effect of suppression of nymphs and adults was obtained, with a reduction of more than 90% of adults of D. citri during the 24-68 days after treatment. The effect of foliar application (spraying) of insecticides tested on adults of D. Citri showed that 38 of the 42 products evaluated significantly suppressed adults (P, 0.05). An average reduction of 90 to 100% of adult psyllids was observed for 24 to 57 days (3 to 8 weeks), in comparison with untreated control, when were applied foliar sprays of tolfenpirad (Apta 15 SC), chlorantraniliprole



+ thiamethoxam (VoliamFlexi), lamda-cyhalotrine (Warrior II), metidation (Supracide 2 E), fenpropathrin (Danitol 2.4 EC), abamectin + thiamethoxam (Agri-Flex), dimethoate (Dimethoate 4 E), chlorpyrifos (Lorsban 4 E) and chlorpyrifos + zeta-cypermethrin (Stallion). The observable effects on nymphs were generally shorter; however, a reduction of 76 to 100% of nymphs was observed during 99 to 296 days post-treatment, in young trees treated with neonicotinoids: imidacloprid, thiamethoxam or clothianidin and a new anthranilic diamide, ciantraniliprol.

Qureshi, Kostyk & Stansly (2014) also evaluated the effectiveness of different insecticide treatments in combination with HMO (Horticultural Mineral Oils), products that we will refer to in the following section on biorational products. The results of these trials showed that application of some insecticides with HMO improved their performance against Asian citrus psyllid (ACP). Significant suppression of adults prolonged 7–14 days and improved 9–47% with the addition of an adjuvant to treatments of fenpropathrin (Danitol 2.4 EC), sulfoxaflor (Closer SC), spinetoram (Delegate WG) and diflubenzuron (Micromite 80 WGS). HMO by itself provided an average of 36% reduction in adults for 18 days and provided an average of 50% reduction in nymphs for 9 days.

The results obtained in a recent trial conducted by Rizza et al. (2019) in the Canary Islands, indicate that the selected formulations can be distributed in four efficacy groups for the chemical control of nymphs of T. erytreae. First, they highlight the rapid shock broad-spectrum pesticides action of with systemic activity, particularly organophosphate dimethoate (efficacy greater than 80% at 3, 7, 14 and 21 ddt); in a second efficacy group Lambda Cihalotrin, a pyrethroid that acts by contact and ingestion and shows some residual and repellent activity (showing an intermediate efficacy in the short-medium term, at all times greater than 60%); in a third group, spirotetramat and abamectin are embedded, which showed relatively low efficacy at the earliest trial dates (less than 50%) and high long-term efficacy (greater than 80%); and in a final efficacy group there would be exclusively pimetrozin, a modulator of cordotonal organs with systemic activity and acting by ingestion and contact (efficacy results below 50% in both short and long term).

Table 1. Potential chemical control of psilids in citrus

Active ingredient (S.T.)*	Type of pesticide (Trade name)	RESULTS/FINDING Psyllid(s) that controls and Biological(s) stage(s)	Cultivation	CEE authorized in CITRUS (Insects it controls)	Reference(s)
Abamectin	Tetramic acid	Trioza erytreae:	Citrus	YES	Rizza et al.
1,8% EW	derived insecticide -	It showed a relatively		(Mites	(2019)
(10)	Avermectin	low efficacy in the first		and	
	(Cal-Ex Avance EW,	days of the trial		citrus	Burdyn,
	Dynamec)	(≤50%), and a high		miner)	Hochmaier &
		long-term efficacy (>			Bouvet
		80%).			(2019)
Abamectin	Tetramic acid	At 28 ddt, a high			
1,8% EC	derived insecticide -	percentage of nymph			
(10)	Avermectin	mortality (91.19%)			
	(Bermectine, Cal-Ex,	were obtained.			





	Dauparex, Marisol, Romectin, Safran, Apache, Vertimec, Vamectin 1.8 EC, Spidermec, Pickill, Laotta)	<i>Diaphorina citri:</i> Control of nymphs			
Abamectin Agri-mek + Sol- Oil 97 (*0.15 EC FC435-66- 10 oz/7 gal)(HMO)*	Tetramic acid derived insecticide – Avermectin (AGRI-MEK® SC) (Agri-mek + HMO)* (Agri-Flex)	Provided excellent knockdown of ACP adults 4-5 days after treatment (DAT) and good egg and nymphal suppression through 14 DAT. Diaphorina citri: According Qureshi, Kostyk & Stansly (2014), abamectin + thiamethoxam (Agri-Flex), is among the insecticide products of foliar application, where an average reduction of 90 to 100% of adult psyllids was observed, for 24 to 57 days (3 to 8 weeks), compared to	Citrus		Childers & Rogers (2005) Qureshi, Kostyk & Stansly (2014)
Acetamiprid	Neonicotinoide	the untreated control. Diaphorina citri:	Citrus,	YES	Childers &
70WP (30)	Insecticide (Assail)	nymphs As indicated US-EPA (2015), begin applications as pest populations begin to appear. Thorough coverage is necessary for optimum control. The addition of a spray adjuvant such as silicone-based surfactants or horticultural oil may enhance coverage and improve pest control. Scout groves regularly and retreat if needed. Use higher rates under heavy insect pressure.	Calamondin, Citron, Citrus Hybrids, Grapefruit, Japanese summer grapefruit, Kumquat, Lemon, Lime (including Australian desert, Australian finger, Australian round, Brown River finger, Mount White, Russell River, sweet, Tahiti, New Guinea Wild), Mandarin (Mediterrane an, Satsuma), Orange(swee t, sour,	(white, gray and red louse; miner, Aphids and whitefly)	Rogers (2005) US-EPA (2015) Boina & Bloomquist (2015)





Acetamiprid 20% SG (14) Acetamiprid 20% SL (30) Acetamiprid 20% SP (14) Aldicarb (*15 G- 2 oz/tree)	Neonicotinoide Insecticide (Gazel Plus SG, Epik 20 SG) Neonicotinoide Insecticide (Carnadine) Neonicotinoide Insecticide (Mospilan, Epik, Cornalina, Acemur) Systemic insecticide Nematicide (Temik) Aldicarb [2-methyl- 2-(methylthio) propionaldehyde O- methylcarbamoyl- oxime] is a systemic carbamate insecticide	Control of <i>Trioza</i> erytreae According Dionisio et al. (2019), under field conditions, a percentage of 91.5 ± 1.6 was obtained, mortality of T. erytreae per shoot, at 28 days of treatment. Diaphorina citri: Provided the longest residual control of nymphs through 19 DAT when the test was terminated. Very effective control of ACP. According Qureshi & Stansly (2008), aldicarb application at 5.6kg ha ⁻¹ to the bed side of mature citrus trees 2–3months before spring growth can suppress ACP through spring without a direct effect on principal psyllid natural enemies.	tachibana, trifoliate) Pummelo, Tangelo, Tangor, Uniq fruit & Cultivars, varieties and/or hybrids of these. Citrus Citrus	NO	Boina & Bloomquist (2015) Dionisio, Hernández- Suárez & Rizza, et al. (2019) (Jornadas Técnicas) Childers & Rogers (2005) Qureshi & Stansly (2008)
		According to Fordjour (2019) aldicarb has been registered and are used to control ACT (<i>T. erytreae</i>) in South Africa.	Citrus	NO	Le Roux et al. (2006) cited in Fordjour Aidoo (2019)
Chlorpyrifos (*4 EC- 4 pints)	Foliar insecticide (Lorsban 4E- USA and Brazil)	Diaphorina citri: Provided excellent knockdown of ACP adults 4-5 days after treatment (DAT) and	Citrus	NO	Childers & Rogers (2005) Qureshi, Kostyk &





		provided good suppression of ACP adults and nymphs through 18 DAT (good knockdown and residual activity against the Asian citrus psyllid). According Qureshi, Kostyk & Stansly (2014), chlorpyrifos (Lorsban 4 E) y chlorpyrifos + zetacypermethrin (Stallion), are among the insecticides of foliar application, that achieve adult psyllid reductions between 90-100%, for 24 to 57 days (3 to 8 weeks). Stansly & Qureshi, et al. (2019) recommend Lorsban 4E has a 2(ee) label for control of Asian citrus psyllid; because other formulations of chlorpyrifos are not currently labeled for psyllid control. Highly toxic to bees, do not apply during			Stansly (2014) Boina & Bloomquist (2015) Stansly & Qureshi, et al. (2019)
		bloom.			
Dimethoate 40% EC (NA)	Organophosphorus Insecticide (Dafene Progress, Sistematon 40 Progress, Rubitox, Rogor L 40, Dimidon)	Trioza erythreae: According to Rizza et al. (2019) is the best option to chemically combat the foci of T erytreae. It demonstrated an	Citrus	YES (mealybug, thrips and aphids)	Qureshi, Kostyk & Stansly (2014) Boina &
Dimethoate 40% EC (120)	Organophosphorus Insecticide (Afithion, Danadim Progress, Rodime- 40, Perfekthion Top)	efficiency greater than 80% for the control of nymphs (at 3, 7, 14 and 21 ddt), effectiveness that increased towards the end of the test until reaching almost 100% at 28 ddt, being therefore effective both Short as long term.	Citrus		Bloomquist (2015) Rizza et al. (2019) Fordjour Aidoo (2019) https://www.p hytoma.com/s anidad-





					vogotal/avices
		According to Fordjour Aidoo (2019) this insecticide has been registered and are used to control ACT (<i>T. erythreae</i>) in South Africa. Applied on the stems and during the periods of profuse flush growths and offseason can greatly reduce ACT populations. It is recommended only for seedlings without fruit production. Highly toxic to bees, do not apply during bloom. Stansly & Qureshi (2019) recommend not to make more than 2 applications per crop season. <i>Diaphorina citri</i> : According Qureshi, Kostyk & Stansly (2014), this product is among the insecticides of foliar application, that achieve adult psyllid reductions between 90-100%, for 24 to 57 days (3 to 8 weeks).			vegetal/avisos- de- plagas/psila- africana-de- los-citricos- trioza- erythreae Stansly, Qureshi, Stelinski, and Rogers (2019)
Dimethoate	Organophosphorus Insecticide	Diaphorina citri: Effect on the population reduction of citrus psylla. Provided the almost	Citrus	SI	Sohail, Nisar and Rashad (2004)
		completely control of the 7 days of application.			
Endosulfan	Foliar Insecticide (Thiodan 35 EC- Pakistan)	According to Fordjour Aidoo (2019) this insecticide has been registered and	Citrus	NO	Boina & Bloomquist (2015) Le Roux et al. (2006) cited





	I		-		
		are used to control			in Fordjour
		ACT (T. erythreae) in			Aidoo (2019)
		South Africa.			
		Applied on the stems			
		and during the			
		periods of profuse			
		flush growths and			
		offseason can greatly			
		reduce ACT			
		populations.			
Fenpropathrin	Foliar insecticide	Diaphorina citri:	Citrus	NO	Childers &
(*2.4 EC -16 oz)	(Danitol) (contains	Provided excellent			Rogers (2005)
	too petroleum	knockdown of ACP			
	distillates)	adults 4-5 days after			Qureshi,
	(Danitol 2.4 EC),	treatment (DAT) and			Kostyk &
	, "	gave good			Stansly
		suppression of eggs			(2014)
		and nymphs through			, ,
		15 DAT.			
					Stansly,
		Restricted use			Qureshi,
		pesticide. Highly toxic			Stelinski, and
		to bees, do not apply			Rogers (2019)
		during bloom.			
		aag 2.22			
		Diaphorina citri:			
		According Qureshi,			
		Kostyk & Stansly			
		(2014), this product is			
		among the			
		insecticides of foliar			
		application, that			
		achieve adult psyllid			
		reductions between			
		90-100%, for 24 to 57			
		days (3 to 8 weeks).			
Imidacloprid	Neonicotinoide	Trioza erytreae:	Citrus	NO	https://www.
20%	Systemic Insecticide	777024 61 7 67 64 61	0.0.00		phytoma.com
(14)	(NOLEP 20 SL, KOPY,	It is recommended			/sanidad-
(=+)	Couraze)	not to treat in plots			vegetal/aviso
	Couraze	with the presence of			s-de-
		grooved mealybug.			plagas/psila-
		Very dangerous for			africana-de-
		bees. To protect bees			los-citricos-
		and other pollinating			trioza-
		insects, do not apply			erythreae
		during flowering of			erytineae
		crops. Do not use			
		where there are bees			
		in active pecoreo.			
Imidacloprid	Foliar insecticide	Diaphorina citri:	Citrus	NO	Sohail, Nisar
(*1.6 F- 10 oz)	(Provado)	Control adults and	Citius	140	and Rashad
Imidacloprid	Systemic Insecticide	nymphs			(2004)
(*2 F- 0.25	Neonicotinoide	пушрпз			(2004)
oz/tree)		According Sohail,			Childers &
02/tree)	(Admire)	Nisar and Rashad			
		ivisar and Kasnad			Rogers (2005)





(2004 have effect on	Qureshi,
the population	Kostyk &
reduction of citrus	=
psylla. Provided the	Stansly
almost completely	(2014)
control of the 7 days	
of application.	Boina &
	Bloomquist
Diaphorina citri:	(2015)
According Childers &	
Rogers (2005):	Esteban
provided excellent	Cortés (2016)
knockdown of ACP	Burdyn,
adults 4-5 days after	Hochmaier &
treatment (DAT).	Bouvet
Good suppression of	(2019)
ACP adults and	
nymphs through 18	Stansly,
DAT, remained	Qureshi,
effective in	Stelinski, and
suppressing nymphs	Rogers (2019)
through 25 DAT.	
Provided good	
residual activity	
against the Asian	
citrus psyllid. Provided	
very effective control	
of ACP, had	
significantly lower	
adult numbers 5 DAT.	
Diaphorina citri:	
According Qureshi,	
Kostyk & Stansly	
(2014), a reduction of	
76–100% in nymphs	
or adults over 99–296	
days was seen on	
young trees receiving	
drenches of the	
neonicotinoids	
imidacloprid (too	
thiamethoxam or	
clothianidin).	
Stansly and Qureshi,	
et al. (2019)	
recommend the limit	
of 0.5 lb AI/A per	
growing season	
regardless of	
application type (soil	
and/or foliar) and	
trade name of	
imidacloprid product	
used.	





Imidacloprid Systemic Insecticide Trioza	erytreae: Citrus NO Dionisio,
	re results in Hernández-
	i-season Suárez &
	tions. High Rizza, et al.
	entage of (2019)
•	ality of T. (Jornadas
	per shoot (7,
	and 28 days
	reatment).
	orina citri: Citrus YES Qureshi,
	ing Qureshi, Kostyk &
	k & Stansly Stansly
	his product is (2014)
	ong the
	ides of foliar
	ation, that
1.1	adult psyllid
	ons between
	o, for 24 to 57
	to 8 weeks).
	rerytreae: Orange tree YES Rizza et al.
cihalotrin Piretroide	Mandarin (fruit fly, (2019)
	ng to Rizza et mealybug,
, ,	1019) This lice, Della Vechia
	e seems to be Citrus aphids, et al. (2019)
	r, showing whiteflies
	diate efficacy and
	nort-medium lemon
	60%), which moth)
	s considerably
	me passes Orange
	Iling efficacy tree
•	e to 90%).
	ercentage of
,	mortality was
	d: At 3 and 7
ddt (65.	.58%) and at
	93.63%), and
an avera	ge efficacy of
84	4.62%.
Efficient	in controlling
D. cit	tri (>80%)
according	g to studies of
Della V	echia et al.
(1)	2019)
	orina citri: Citrus NO Sohail, Nisar
	ct on the and Rashad
	· · · · · · · · · · · · · · · · · · ·
' '	on reduction (2004)
of cit	rus psylla.
of cit Metidation Organophosphate Diaph	rus psylla. orina citri: Citrus NO Qureshi,
Metidation Organophosphate Diaph insecticide Accordi	rus psylla. orina citri: ing Qureshi, Kostyk &
Metidation Organophosphate Diaph insecticide Accord (Supracide 2 E) Kostyl	rus psylla. orina citri: ing Qureshi, c & Stansly Citrus NO Qureshi, Kostyk & Stansly
Metidation Organophosphate insecticide (Supracide 2 E) Kostyl (2014), t	rus psylla. orina citri: ing Qureshi, k & Stansly his product is Citrus NO Qureshi, Kostyk & Stansly (2014)
Metidation Organophosphate insecticide (Supracide 2 E) Kostyl (2014), ti	rus psylla. orina citri: ing Qureshi, c & Stansly Citrus NO Qureshi, Kostyk & Stansly





Ortifas		1	T.	I	T
		application, that			
		achieve adult psyllid			
		reductions between			
		90-100%, for 24 to 57			
		days (3 to 8 weeks).			
Pimetrozin	Cordotonal organ	Trioza erythreae:	Citrus	SI	Rizza et al.
25% WP	modulator	Rizza et al. (2019)		(aphids)	(2019)
(21)	insecticide	obtained a low			
	(Pulfly)	efficacy for nymph			https://www.
Pimetrozin	Cordotonal organ	control (45.33%).	Orange tree		phytoma.com
50% WG	modulator	Efficacy less than 50%,	Mandarin		<u>/sanidad-</u>
(21)	insecticide	both short and long	Lemon tree		vegetal/aviso
	(Plenum)	term.			<u>s-de-</u>
					plagas/psila-
		Only one treatment is			<u>africana-de-</u>
		recommended. It can			<u>los-citricos-</u>
		be applied through			<u>trioza-</u>
		drip irrigation by			<u>erythreae</u>
		performing a single			
		treatment per			
		campaign at the			Stansly,
		beginning of the			Qureshi,
		attack, using 800			Stelinski, and
		g/Ha.			Rogers (2019)
Cuivatatuamat	Totromic ocid	Trioza omythycau	Citrus	VEC	
Spirotetramat 10% SC	Tetramic acid derived insecticide –	Trioza erythreae:	Citrus	YES (thrips,	
(14)		Rizza et al. (2019) obtained a percentage		aphids,	
(14)	(Movento Gold)	obtained a percentage			
, ,		of affectiveness in the		whiteflies,	
	Tetramic acid	of effectiveness in the	Orange tree	whiteflies, mites,	
Spirotetramat	Tetramic acid	control of nymphs of	Orange tree Mandarin	mites, mealybugs,	
Spirotetramat 15% OD	derived insecticide –		_	mites,	
Spirotetramat	derived insecticide – (Movento 150 O-	control of nymphs of 79.51%.	Mandarin	mites, mealybugs,	
Spirotetramat 15% OD	derived insecticide –	control of nymphs of	Mandarin	mites, mealybugs,	
Spirotetramat 15% OD	derived insecticide – (Movento 150 O-	control of nymphs of 79.51%. <i>Diaphorina citri:</i> Stansly & Qureshi, et	Mandarin	mites, mealybugs,	
Spirotetramat 15% OD	derived insecticide – (Movento 150 O-	control of nymphs of 79.51%. <i>Diaphorina citri:</i>	Mandarin	mites, mealybugs,	
Spirotetramat 15% OD	derived insecticide – (Movento 150 O-	control of nymphs of 79.51%. <i>Diaphorina citri:</i> Stansly & Qureshi, et al. (2019) recommend	Mandarin	mites, mealybugs,	
Spirotetramat 15% OD	derived insecticide – (Movento 150 O-	control of nymphs of 79.51%. Diaphorina citri: Stansly & Qureshi, et al. (2019) recommend only to control psyllid	Mandarin	mites, mealybugs,	
Spirotetramat 15% OD	derived insecticide – (Movento 150 O-	control of nymphs of 79.51%. Diaphorina citri: Stansly & Qureshi, et al. (2019) recommend only to control psyllid nymphs, not adults.	Mandarin	mites, mealybugs,	
Spirotetramat 15% OD	derived insecticide – (Movento 150 O-	control of nymphs of 79.51%. Diaphorina citri: Stansly & Qureshi, et al. (2019) recommend only to control psyllid nymphs, not adults. Limit of 0.32 lb ai per	Mandarin	mites, mealybugs,	
Spirotetramat 15% OD	derived insecticide – (Movento 150 O-	control of nymphs of 79.51%. Diaphorina citri: Stansly & Qureshi, et al. (2019) recommend only to control psyllid nymphs, not adults. Limit of 0.32 lb ai per acre per 12 month.	Mandarin	mites, mealybugs,	
Spirotetramat 15% OD	derived insecticide – (Movento 150 O-	control of nymphs of 79.51%. Diaphorina citri: Stansly & Qureshi, et al. (2019) recommend only to control psyllid nymphs, not adults. Limit of 0.32 lb ai per acre per 12 month. Minimum interval of 21 days between applications.	Mandarin	mites, mealybugs,	
Spirotetramat 15% OD	derived insecticide – (Movento 150 O-	control of nymphs of 79.51%. Diaphorina citri: Stansly & Qureshi, et al. (2019) recommend only to control psyllid nymphs, not adults. Limit of 0.32 lb ai per acre per 12 month. Minimum interval of 21 days between applications. During bloom, Stansly	Mandarin	mites, mealybugs,	
Spirotetramat 15% OD	derived insecticide – (Movento 150 O-	control of nymphs of 79.51%. Diaphorina citri: Stansly & Qureshi, et al. (2019) recommend only to control psyllid nymphs, not adults. Limit of 0.32 lb ai per acre per 12 month. Minimum interval of 21 days between applications. During bloom, Stansly & Qureshi, et al.	Mandarin	mites, mealybugs,	
Spirotetramat 15% OD	derived insecticide – (Movento 150 O-	control of nymphs of 79.51%. Diaphorina citri: Stansly & Qureshi, et al. (2019) recommend only to control psyllid nymphs, not adults. Limit of 0.32 lb ai per acre per 12 month. Minimum interval of 21 days between applications. During bloom, Stansly & Qureshi, et al. (2019), recommend	Mandarin	mites, mealybugs,	
Spirotetramat 15% OD	derived insecticide – (Movento 150 O-	control of nymphs of 79.51%. Diaphorina citri: Stansly & Qureshi, et al. (2019) recommend only to control psyllid nymphs, not adults. Limit of 0.32 lb ai per acre per 12 month. Minimum interval of 21 days between applications. During bloom, Stansly & Qureshi, et al. (2019), recommend only to control psyllid	Mandarin	mites, mealybugs,	
Spirotetramat 15% OD	derived insecticide – (Movento 150 O-	control of nymphs of 79.51%. Diaphorina citri: Stansly & Qureshi, et al. (2019) recommend only to control psyllid nymphs, not adults. Limit of 0.32 lb ai per acre per 12 month. Minimum interval of 21 days between applications. During bloom, Stansly & Qureshi, et al. (2019), recommend only to control psyllid nymphs, not adults.	Mandarin	mites, mealybugs,	
Spirotetramat 15% OD	derived insecticide – (Movento 150 O-	control of nymphs of 79.51%. Diaphorina citri: Stansly & Qureshi, et al. (2019) recommend only to control psyllid nymphs, not adults. Limit of 0.32 lb ai per acre per 12 month. Minimum interval of 21 days between applications. During bloom, Stansly & Qureshi, et al. (2019), recommend only to control psyllid nymphs, not adults. Limit of 0.32 lb ai per	Mandarin	mites, mealybugs,	
Spirotetramat 15% OD	derived insecticide – (Movento 150 O-	control of nymphs of 79.51%. Diaphorina citri: Stansly & Qureshi, et al. (2019) recommend only to control psyllid nymphs, not adults. Limit of 0.32 lb ai per acre per 12 month. Minimum interval of 21 days between applications. During bloom, Stansly & Qureshi, et al. (2019), recommend only to control psyllid nymphs, not adults. Limit of 0.32 lb ai per acre per season. Do	Mandarin	mites, mealybugs,	
Spirotetramat 15% OD	derived insecticide – (Movento 150 O-	control of nymphs of 79.51%. Diaphorina citri: Stansly & Qureshi, et al. (2019) recommend only to control psyllid nymphs, not adults. Limit of 0.32 lb ai per acre per 12 month. Minimum interval of 21 days between applications. During bloom, Stansly & Qureshi, et al. (2019), recommend only to control psyllid nymphs, not adults. Limit of 0.32 lb ai per acre per season. Do not make more than	Mandarin	mites, mealybugs,	
Spirotetramat 15% OD	derived insecticide – (Movento 150 O-	control of nymphs of 79.51%. Diaphorina citri: Stansly & Qureshi, et al. (2019) recommend only to control psyllid nymphs, not adults. Limit of 0.32 lb ai per acre per 12 month. Minimum interval of 21 days between applications. During bloom, Stansly & Qureshi, et al. (2019), recommend only to control psyllid nymphs, not adults. Limit of 0.32 lb ai per acre per season. Do not make more than one application during	Mandarin	mites, mealybugs,	
Spirotetramat 15% OD	derived insecticide – (Movento 150 O-	control of nymphs of 79.51%. Diaphorina citri: Stansly & Qureshi, et al. (2019) recommend only to control psyllid nymphs, not adults. Limit of 0.32 lb ai per acre per 12 month. Minimum interval of 21 days between applications. During bloom, Stansly & Qureshi, et al. (2019), recommend only to control psyllid nymphs, not adults. Limit of 0.32 lb ai per acre per season. Do not make more than one application during the major citrus	Mandarin	mites, mealybugs,	
Spirotetramat 15% OD	derived insecticide – (Movento 150 O-	control of nymphs of 79.51%. Diaphorina citri: Stansly & Qureshi, et al. (2019) recommend only to control psyllid nymphs, not adults. Limit of 0.32 lb ai per acre per 12 month. Minimum interval of 21 days between applications. During bloom, Stansly & Qureshi, et al. (2019), recommend only to control psyllid nymphs, not adults. Limit of 0.32 lb ai per acre per season. Do not make more than one application during the major citrus bloom period. They	Mandarin	mites, mealybugs,	
Spirotetramat 15% OD	derived insecticide – (Movento 150 O-	control of nymphs of 79.51%. Diaphorina citri: Stansly & Qureshi, et al. (2019) recommend only to control psyllid nymphs, not adults. Limit of 0.32 lb ai per acre per 12 month. Minimum interval of 21 days between applications. During bloom, Stansly & Qureshi, et al. (2019), recommend only to control psyllid nymphs, not adults. Limit of 0.32 lb ai per acre per season. Do not make more than one application during the major citrus bloom period. They Also recommend to	Mandarin	mites, mealybugs,	
Spirotetramat 15% OD	derived insecticide – (Movento 150 O-	control of nymphs of 79.51%. Diaphorina citri: Stansly & Qureshi, et al. (2019) recommend only to control psyllid nymphs, not adults. Limit of 0.32 lb ai per acre per 12 month. Minimum interval of 21 days between applications. During bloom, Stansly & Qureshi, et al. (2019), recommend only to control psyllid nymphs, not adults. Limit of 0.32 lb ai per acre per season. Do not make more than one application during the major citrus bloom period. They Also recommend to be applied in 2%	Mandarin	mites, mealybugs,	
Spirotetramat 15% OD	derived insecticide – (Movento 150 O-	control of nymphs of 79.51%. Diaphorina citri: Stansly & Qureshi, et al. (2019) recommend only to control psyllid nymphs, not adults. Limit of 0.32 lb ai per acre per 12 month. Minimum interval of 21 days between applications. During bloom, Stansly & Qureshi, et al. (2019), recommend only to control psyllid nymphs, not adults. Limit of 0.32 lb ai per acre per season. Do not make more than one application during the major citrus bloom period. They Also recommend to	Mandarin	mites, mealybugs,	





Tiametoxan	Neonicotinoide	Diaphorina citri:	Citrus	NO	Qureshi,
25% W.G	insecticide	Control adults and			Kostyk &
	(ACTARA 25 WG)	nymphs			Stansly
					(2014)
		Diaphorina citri:			
		According Qureshi,			Boina &
		Kostyk & Stansly			Bloomquist
		(2014), reduction of			(2015)
		76–100% nymphs or			
		adults over 99–296			Burdyn,
		days was seen on			Hochmaier &
		young trees receiving drenches of the			Bouvet (2019)
		neonicotinoid			(2019)
		thiamethoxam.			Della Vechia
		Clorantraniliprol +			et al. (2019)
		thiametoxam			Ct di. (2023)
		(VoliamFlexi) is also			https://www.
		among the			phytoma.com
		insecticides of foliar			/sanidad-
		application, that			vegetal/aviso
		achieve adult psyllid			s-de-
		reductions between			plagas/psila-
		90-100%, for 24 to 57			<u>africana-de-</u>
		days (3 to 8 weeks).			los-citricos-
		Efficient in controlling			<u>trioza-</u>
		D. citri (>80%)			<u>erythreae</u>
		according to studies of			
		Della Vechia et al.			Cha a alu
		(2019)			Stansly,
		Stansly & Qureshi et			Qureshi, Stelinski, and
		al. (2019) recommend			Rogers (2019)
		not to exceed a total			Rogers (2013)
		of 11.0 oz/A (0.172 lb			
		AI/A) of Actara or			
		0.172 lb a.i. of			
		thiamethoxam-			
		containing products			
		per acre per growing			
		season. Do not apply			
		during pre-bloom or			
		during bloom when			
		bees are actively			
		foraging.			
		Trioza erythreae:			
		It is recommended to			
		carry out a treatment without exceeding			
		600 g/ha, can also be			
		treated by drip			
		irrigation in a single			
		application at a rate of			
		0.6-0.8 g/tree			
		(authorized for aphids			
		and whiteflies)			
	l.				<u>. </u>





Tolfenpyrad Belongs to the Mitochondrial Complex I Electron Transport Inhibitors (METI 1), which MITOCHONG METI 1, which MITO	k & sly
Complex I Electron Transport Inhibitors (METI 1), which Kostyk & Stansly (2014), this product is among the	sly
Transport Inhibitors (2014), this product is (2014) among the	-
(METI 1), which among the	.4)
work by inhibiting incontining of foliar	
work by inhibiting insecticides of foliar	
cellular respiration application, that	
in the mitochondria achieve adult psyllid	
(Apta 15 SC) reductions between	
90-100%, for 24 to 57	
days (3 to 8 weeks).	
Use of broad Rotate modes of A dormant spray is a Mature NO Stan	sly
spectrum action (pyrethroids, foliar application of Citrus (201	.0)
insecticides OPs Carbamates) broad-spectrum	-
Chose from insecticide directed at	
recommended overwintering adult	
products based on psyllids.	
PHI and previous	
history Dormant Season	
(November to	
·	
February): Pyrethroids	
Carbamates (short	
PHIs) Soil applications.	
Post-bloom (Marche-	
May): selective	
insecticides if needed:	
Imidacloprid drench	
young trees.	
Summer (Jun -	
october):	
Organophosphates,	
carbamates or	
selective insecticides	
if needed.	
Management Due to restrictions Foliar insecticide Citrus NO Stans	sly,
using a broad on the amount of applications to mature Qure	shi,
spectrum neonicotinoid insectives during the Stelinsk	i, and
insecticides ticide products that growing season are Rogers (
can be used per best made with	,
growing season, the selective insecticides	
number of allowed to minimize impact on	
applications in solid natural enemies that	
plantings of trees 5— help control psyllids	
9' in height is greatly and other pests.	
limited. It is also Management	
important to note practices used within	
that imidacloprid, a grove can affect	
thiamethoxam and psyllid populations,	
clothianidin are not especially those	
alternatives for promote new flush	
rotation to prevent such as hedging,	
resistance because topping, and	
these insecticides fertilization. Trees	
share the same should always be	





		-	1
mode of action.	sprayed with a broad		
Foliar sprays of	spectrum insecticide		
products with	prior to or just after		
modes of action	hedging and topping		
other than the ones	and before flush	l	
used in drenches	develops.		
should be used	Management		
between soil-drench	strategies that reduce		
applications to	or limit the duration		
provide additional	of flush may help to		
control of ACP and	keep psyllid		
to help minimize	populations at low		
pest selection for	levels and reduce the		
insecticide	need for additional	l	
resistance	pesticide applications.		
development.			
		l	

^{*}The safety term (S.T.) is expressed in days or not applicable (NA)

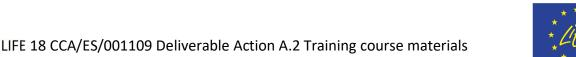
3.2.2. Phytosanitary Control in Ecological Citriculture

3.2.2.1. Introduction and Legislation

The need to produce in a way that avoids and controls the progressive environmental deterioration, has been changing the concept of agriculture towards sustainable agriculture that tries to exploit natural resources without compromising the development of future generations, so that not only act from an economic point of view but also ethical and environmental; with this in mind, Integrated Production arises. The International Organization of Biological Control (IOBC) defines it as a system of agricultural exploitation that produces food and other products of high quality, using natural resources and regulatory mechanisms, to replace polluting inputs and to ensure sustainable agricultural production.

Recently, in 1991, the European Directive 91/414/EEC of the Council, of 15 July, concerning the marketing of phytosanitary products, defined the integrated fight (protection) as "the rational application of a continuation of biological measures, biotechnological, chemical, crop, or vegetable selection, so that the use of chemical phytosanitary products is limited to the minimum necessary to keep the population of the pest at levels below those that would cause damage or losses unacceptable from the point of view economic". In each of these definitions a common basis is observed: all rely on chemical control, but seek to relegate it to the last resource, giving priority to natural methods and those techniques that are more environmentally friendly; it also based on the knowledge of the harmful agents that are intended to control, to specify the optimal time to perform the intervention in case this is necessary, according to the level of plague that exists and the state of the crop, valuing the action of the natural enemies and other regulatory factors.

^{*}Horticultural mineral oil (=HMO)





In terms of Ecological Production, in order to adapt to this new scenario, a series of agricultural methods that approximate agronomy to ecology have been put into operation, which together are known as «Sustainable or Sustainable Agriculture». This denomination of «sustainable agriculture» is the last link in a conceptual chain that turns around the practice of an alternative to intensive agriculture, which has been accompanied by a wide spectrum of different adjectives over time (ecological, biological, organic, biodynamic, etc.).

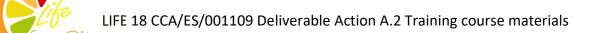
The ecological agriculture has been legally regulated in Spain since 1989, when the Regulation of the Generic Designation " Ecological Agriculture " was approved, which was applicable until the entry into force of Regulation (EEC) 2092/91 on organic agricultural production and its indication in agricultural and food products. Currently, since January 1, 2009, the date on which it has entered into application, organic production is regulated by Regulation (EC) 834/2007, the Council on production and labeling of organic products and by which it is repealed in Regulation (EEC) 2092/91 and by the Regulations: R(CE) 889/2008 of the Commission, laying down provisions for the application of R (EC) 834/2007 with respect to organic production, its labeling and Control and R(CE) 1235/2008 of the Commission establishing the implementing provisions of R(EC) 834/2007, as regards imports of organic products from third countries.

Regulation (EC) 834/2007, and all its provisions and modifications, establishes, among other precepts: the obligation to subject farmers, importers and processors, who wish to market Ecological Production products, to a control regime to ensure that production standards are respected, and that techniques incompatible with this agricultural system of food management and production are not used.

3.2.2.2. Crop Health in in Ecological Citriculture

The main pests and diseases that affect the organic cultivation of citrus fruits are the same as those found in conventional cultivation, but, given that there are fewer means of direct control, it is essential to maintain the crop in a satisfactory state through all preventive measures. It is necessary to understand the crop as a whole and consider the development of a disease or the proliferation of a pest as the expression of an imbalance before which we must adopt a set of measures or changes in order to restore balance.

In order to guarantee the health of the crop under organic production conditions, it is essential to maintain the highest possible biological diversity, since the regulations of potentially harmful organisms are higher and more stable. The work and fertilization must be seen within a global approach to plantation health. The use of phytosanitary products, even with authorized natural substances, should not be the first option for phytosanitary control, it should be based on models that prioritize the management of biodiversity (such as cover plant and more suitable hedges or associated auxiliary fauna), Good agricultural practices in the cultural control of cultivation and Biological Struggle.





Among the ecological practices recommended to maintain citrus health are the fallowing (Porcuna Coto, Gaude Soriano, Castejón de Romeros & Dominguez-Gento, 2010):

- Regular contributions of organic matter, green manures, fodder crops, pruning remains, etc.
- Diversity of crops: Permanent vegetal cover as long as possible (keep it at least until after the first sprouting), hedges alive around or between the crop (on edges and fringes or slopes of interior terraces, forced on borders with integrated production crops as neighbors).
- Reduced soil work with light tools.
- Enough and moderate irrigation. Adequate drainage. Citrus cultivation suffers more from excess than from lack of water. Aeration of the neck of the trees preventing water from suffocating the roots.
- Prunings little energetic and annual, adapted to each variety. Aerate without opening excessively.
- Moderate or no use of natural biocides. It is preferable to use natural reinforcing or repellent preparations.

In ecocitriculture, biodiversity is a basic pillar for the maintenance of fertility and crop health. The weed flora and the adventitious plants together with the green manures or vegetal coverings (cultivated or of the weeds themselves) perform beneficial functions such as, stimulate the biological activity of the soil, improve its structure, protect from erosion, decrease the leaching of the nutrients, etc.

I. Arthropod management

An interesting association that we must make in organic citrus cultivation are the hedges; these serve as a natural border, isolating from environmental pollutants (sometimes too close and numerous). They will also serve as refuge and alternative food supply for auxiliary fauna, such as herbaceous plants, for example: the control of aphids and other phytophagous is closely related to these wild species.

In this way, good management of biological diversity together with good agricultural practices would lead to stability of the agroecosystem equilibrium. According to Porcuna Coto, et al. (2010), in organic citrus the organisms that most often cause economic problems are usually hemiptera; and attention must be focused primarily on three diaspids: the California red scale, the gray scale and purple scale. The rest of arthropods (mealybugs, aphids, mites, whiteflies, leafminer) will only cause discomfort in specific situations (stress, sensitive varieties, early age, etc.), since in ecological conditions these phytophagous are generally well controlled by their predators and parasites (Porcuna Coto et al., 2010).

The case of mealybugs or coccids also has importance in ecocitriculture. Since, in general, the tree continues to grow well, the damage that obliges the farmer to carry out a treatment is the commercial depreciation of oranges, due to the discolorations



that occur in fruits, as well as their direct presence on the fruit skin (Porcuna Coto et al., 2010).

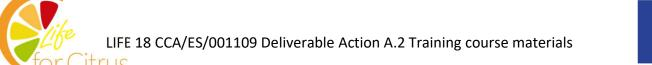
The actions that are proposed to control the populations of **the California red scale** (Aonidiella aurantii (Maskell)) are, on the one hand, to create niches suitable for predators and parasites, such as hedges adjacent to copious and winter blooms, that attract to others other mealybugs, which serve as an alternative food to parasitic wasps of the genus Aphytis. Despite having higher percentages of parasitism in organic gardens, so far it is not possible to fully control the scale naturally. Therefore, it is recommended to carry out treatments with mineral or paraffinic oils, 1-2% (Porcuna Coto et al., 2010).

Currently among the products of plant origin, a natural Insect growth regulator (IGR) is used, whose active ingredient is extracted from the seeds of the fruits of a plant (Azadirachta indica A. Juss). In Spain, A. melinus is the top competitor and has displaced the native parasitoid A. chrysomphali in the southern areas of the Iberian Peninsula, since it can better tolerate high temperatures in summer, however, in the northwest both coexist from the introduction of the first, and it has been suggested that this occurs because neither of them has been able to control populations of A. aurantii (Sorribas, 2011; Pekas, 2011; Cebolla, 2018).

Both *A. melinus* and *A. chrysomphali* accept *A. aurantii* equally and at high proportions, which has implications for augmentative biological control (ABC) programs, in which *A. melinus* releases are being recommended; to improve the release it would be recommended that the parasitoids had access to the hosts before the releases, so that they tended to parasitize when they are released in the field instead of using the hosts as a power source (Bru Martínez, 2014).

In Spain, several methods are used to control the populations of *A. aurantii* that range from cultural ones such as pruning, to chemical, biological and biotechnological ones that include sexual confusion (Bru Martínez, 2014). This technique recently developed in our country (Vacas et al., 2009; Vacas et al., 2010; Vacas et al., 2012) does not leave residues in fruit, does not pose any risk to human health and is compatible with others methods such as biological control (Vacas, Alfaro, Primo, et al., 2015).

The technique of sexual confusion of the California red scale as a control strategy has been developed at the Polytechnic University of Valencia as a method of biorational control of this pest; Its application is simple and consists of placing, once a year, between 400 and 500 steam diffusers per hectare that release pheromone in a controlled way to the environment. With this arrangement and this type of emitters it is achieved that a sufficient pheromone concentration is achieved in the environment to interrupt the chemical communication between males and females and, in conclusion, prevent the males of the species from finding the receptive females. This prevents this plague from reproducing and, therefore, during the successive generations the populations of this insect are reduced (Vacas et al., 2009; Vacas et al., 2010; Vacas et al., 2012; Vacas, Alfaro & Primo, et al., 2015). In addition,





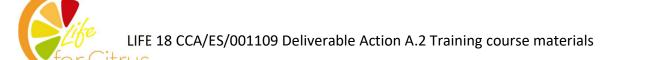
the combination of this technique of technological control, with the application of mineral oils has resulted in levels of efficiency above 90%. The application of the technique causes a delay in the development of the pest that favors the action of parasitoiodes by prolonging the period of susceptibility of the insect (Germán Casado Mármol et al., 2016).

When populations of the California red scale escape control of the parasitoid, the only biotic factors capable of maintaining the development of *A. aurantii* are predators. These natural enemies are effective in regulating high densities of *A. aurantii* and although they are not very specific, they have been used through inoculative and augmentative releases (Siscaro et al., 1999). In Spain, three species of coccinellids have been cited on diaspids (coccidea), which are: *Rhyzobius lophantae* Blaisdell, *Chilocorus bipustulatus* (L.) and *Exochomus quadripustulatus* (L.) (Moner, 2000; Urbaneja et al., 2005; Sorribas and Garcia-Marí, 2010; Bru Martínez, 2014)

In other citrus regions, some neuropteran from the *Chrysopidae* family and the *Conwentzia psociformis* (Curtis) (Neuroptera: Coniopterygidae) have been observed attacking various *A. aurantii* states for food. The thrips *Aleurodothrips fasciapennis* (Franklin) and mites of the *Hemisarcoptidae* family have also been cited. In Spain, some cecidomids dipterans have been observed depredating *A. aurantii* (Vanaclocha et al., 2012), as in the case of the species *Lestodiplosis aonidiellae* (Sorribas, 2011), also the phytoseid mites *Typhlodromus phialatus* (Athias-Henriot) and *Amblyseius swirskii* (Athias-Henriot) (Juan Blasco et al., 2008; Bru Martínez, 2014).

Very recent studies have shown that predation is the main biotic component of mortality from *A. aurantii*, causing reductions of more than 75% in recently settled cohorts. Bouvet et al. (2019) detected *Aonidiella aurantii* DNA in the digestive system of 11 species of predators, among which stand out for their higher proportion of positive detection: *Pilophorus cf gallicus, Rhyzobius lophanthae, Semidalis aleyrodiformis, Scymnus interruptus, Cheiracanthium mildei, Scymnus subvillosus and <i>Chrysoperla carnea*. In this case, generalist and stenophagous predators, mainly associated with other citrus pests such as aphids, proved to be the most important biological control agents of this pest (Bouvet, Urbaneja, Pérez-Hedo & Monzó, 2019).

For the rest of the diaspids, especially gray scale (*Parlatoria pergandii*) and purple scale (*Lepidosaphes* spp.), the same approach is used, with the exception of observing the biological cycle of each insect. It must be taken into account that on many occasions, by concentrating the efforts to control *Aonidiella*, we run the risk of firing the populations of *Parlatoria*, given that treatments to reduce sensitive individuals are not being adequately carried out (Porcuna Coto et al., 2010). According to experiences in this regard (Domínguez Gento 2007), with correctly performed treatments, more than 70% efficiency can be achieved (which means of the order of 90% of the orange of 1st commercial category, with less than 5% of depreciation for these circumstances).



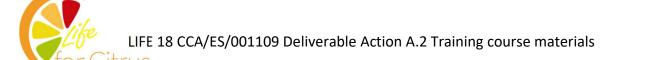


Other treatments with sodium silicate (3-5%) or calcium polysulphide (1-5%) seem to offer good results in other world ecocitrus areas. Vegetable oils appear as a possibility of substitution of mineral oil, but there are not yet enough studies to support their efficacy on citric acids. In some doses or conditions, the polysulfide could become phytotoxic (Domínguez, Chulià and Bolinches, 2003), as well as some formulations of vegetable oils, so we must be very careful (Porcuna Coto et al., 2010).

In some special case, such as **cotonet** (*Planococcus citri*), **biological control can be applied as a direct measure, releasing** *Cryptolaemus montrouzieri* (from 5 to 10 individuals per affected tree) and *Leptomastix dactilopii* (10 to 20 / tree). Other **practices to prevent its proliferation** would be to keep the tree well trimmed so that it is aerated, in a wide plantation frame or to **carry out treatments with 3% potassium soap, cleaning the insect exudate** (Porcuna Coto et al., 2010).

As for aphids, mainly Cotton aphid (Aphis gossypii) and Spirea aphid (Aphis spiraecola), the main damage caused by these insects is the weakening of the tree due to sap suction; Since ecological plantations do not usually have sprouts too tender (not having abundant or excessive nitrogen) both these, as the rest of sucking insects, are not usually excessively problematic organisms. In this type of ecological management, it is essential to have a minimum of patience. They usually end up being preyed upon or parasitized by parasitic hymenoptera, Coccinellid beetles (ladybugs), neuroptera (crisopa and conwentzia), Syrphid or Cecidomid dipterans, that are the most abundant predators in ecological crops; fungi of the genus Verticillium, complement the action of the previous ones. In the control of this pest the maintenance and improvement of the vegetation cover and other habitats for reserves of useful fauna plays a fundamental role, the graminean covers can significantly improve the effectiveness of the biological control that mainly Scymnus and cecidomids exert.

The abundance and diversity of predators does not ensure efficient biological control for A. spiraecola in citrus fruits, because there may be asynchrony between the population peaks of the pest and of the predators (predator-predatory dynamics), which is usually a limiting factor of their efficacy in all agroecosystems with explosive pests such as aphids (Welch and Harwood 2014). A study by Gómez-Marco (2016) showed the positive effect that an early arrival of predators would have on the colonies of A. spiraecola, concluding that the presence of predators at the beginning of the aphid season should be considered for the development of new treatment thresholds and for biological control programs. These authors evaluated the management of plant coverings planted with grasses as a biological conservation control strategy. These plant species harbored stenophagous aphids of grasses such as Rhopalosiphum padi L. and Sitobion fragariae Walker (Hemiptera; Aphididae), which appeared two months earlier in this ecosystem with respect to citrus aphids, serving as alternative prey for predators increased their number by start of the season Consequently, citrus plots with vegetation cover tended not to exceed the treatment threshold (Gómez-Marco, 2016; Gómez-Marco et al., 2016).





Several factors can affect the biological control by parasitoids of *A. spiraecola* in citrus fruits. One of them may be the presence of hyperparasitoids in this agroecosystem (Gómez-Marco et al. 2015), because hyperparasitoids are hymenopterans that lay eggs in an aphid mummy (i.e. an already parasitized aphid), and within this, they kill the larva of the primary parasitoid, emerging from the mummy an adult hyperparasitoid. In a study by Gómez-Marco (2016), they confirmed that the parasitism rates of *A. spiraecola* were low (less than 5%) and identified the species *Binodoxys angelicae* Haliday (Hymenoptera: Braconidae) as the only primary parasitoid that emerged of the mummies of A. spiraecola (Gomez-Marco et al., 2016).

Bouvet, Urbaneja & Monzó (2019) studied different effects on the population dynamics of aphids in the cultivation of citrus fruits (clementine mandarines). These authors determined that the success of biological control was only achieved through the early presence of natural enemies, such as predatory kitchens of the genus *Scymnus* sp., with the ability to efficiently regulate aphid populations in the colonization phase. Therefore, their results suggest that conservation strategies, aimed at preserving and improving *Scymnus* sp. populations, are an important contribution to the future success of the biological control of *Aphis* sp. as a key plague of citrus fruits (Bouvet, Urbaneja & Monzó, 2019).

In some specific case, when biological control is not enough, we can act with treatments from 2-4% potassium soap, recommended if there is molasses, rock dust, with Lithothamne (crushed calcareous algae) or wood ash, which they strengthen the buds and dry the aphids. If the leaves are rolled we can use neem or quasia extract, of sensitive systemic effect, which can be applied alone or in combination with paraffinic oil (1-1.5%). Preparations based on decoction of horsetail (Equisetum arvense) and nettle slurry (Urtica dioica L.), give strength (hardness and nutrients) to the plant, while they can act as repellents. Garlic extract can also have a repellent effect. Diatomaceous earth, kaolin or crushed minerals (silica or rock dust), can also harden sprouts against suckers or mites, while they can dry out and dehydrate many of these arthropods (and in some cases protect against spring fungi, which can occur due to excess moisture) (Porcuna Coto et al., 2010).

Lepidopterans are usually already minor problems. We must promote larger predators, such as insectivorous birds. For citrus flower moth (*Prays citri*) we can place traps with pheromones, for monitoring or massive captures and deal with *Bacillus thuringiensis* for the control of larvae (Porcuna Coto et al., 2010).

In the case of the citrus leafminer (*Phyllocnistis citrella* Stainton) we should only intervene in case of seedlings or reinserted, since the presence of adults does not affect production at all. Experiences have been carried out with different natural products in clementine seedlings (Dominguez, Lanchazo, Armengol, Carot, 2003), with 0.25% azadirachtin painted on the trunk is enough for its control. Other effective permitted products are garlic extract or *Bacillus thuringiensis* (Porcuna Coto et al., 2010).

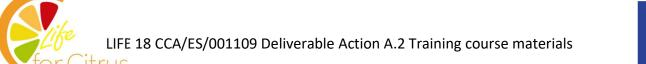




Something more problematic is the Mediterranean fruit fly (Ceratitis capitata Wied). Despite not being a widespread problem on all types of citrus fruits, their damage can be significant in early clementines (Marisol, Loretina, Beatriz, etc.) and in late varieties (Valencia-Late type). Currently, an effective way to control it is the massive trapping, which consists of capturing adults using traps and different types of synthetic attractants, with the aim of capturing and eliminating a proportion of individuals high enough to reduce the hurt. Traditional traps are glass or plastic flycatchers, which may contain 1% hydrolyzed protein, ammonium phosphate or apple or vinegar juices (attracts females) and insecticide (approximately 70% attractant and 30% insecticide). The use of Tri-pack®, a female attractant, which can be used alone or in combination with an insecticide, formed by the mixture of three components (ammonium acetate, putrescine and trimethylamine), has also been widespread, being formulated more efficiency than the old ones based on liquid hydrolyzed proteins. A small dose of insecticide is placed next to the food attractant to kill the captured flies. Authorized insecticides are pyrethrins for use in traps or, neem or Spinosad (Porcuna Coto et al., 2010; Monzó, 2010; Germán Casado Mármol et al., 2016).

Parallel to the massive trapping, there are other strategies for technological control of the Mediterranean fruit fly used today, chemosterilization and sterile insect technique or self-control. Chemosterilization seeks to reduce pest populations, by reducing the fertility or fertility of individuals in a population, by coming into contact with a chemical that negatively affects these parameters. Likewise, the autocidal or technical control of the sterile insect technique (SIT), is based on the sterilization by irradiation of a large number of males who, when released, compete with the wild males for fertilizing the wild females. The offspring produced by females that have copulated with these irradiated males is not viable, which has a negative impact on the wild populations of this pest (San Andrés et al., 2009). SIT programs are a non-polluting method of prevention, suppression or eradication of *C. capitata* that is being applied in different countries (Linquist 2000, Hendrichs et al. 2002; Monzó, 2010; Germán Casado Mármol et al., 2016).

Regarding the biological control of Ceratitis capitata, it has been based mainly on the augmentative releases of parasitoids. In recent years, more attention is being given to augmentative biological control, based primarily on the release of two species of braconids, Diachasmimorpha tryoni, larval parasitoid and Fopius arisanus, egg parasiotide (Monzó, 2010). Other potential agents of biological control of C. capitata are polyphagous predators present in the soil of this crop; taking into account that, the Mediterranean fruit fly develops part of its biological cycle in this environment, both third stage larvae, as well as pupae and newly emerged adults, are sensitive to the action of these predators. There are some works that cite ants, carabids, staphyloids and spiders, such as larval predators and fruit pupae (Eskafi and Kolbe 1990; Galli and Rampazo 1996; Urbaneja et al. 2006). On the other hand, Monzó (2010) in his study on this subject, found a great wealth and abundance (activity-density) of polyphagous predatory arthropods present in the soil of citrus agroecosystem in the Spanish Mediterranean: spiders with 51 species and 20 families they constituted the group of predators with greater diversity, being the Pardosa sieve lysoside the most abundant species; the group of staphyloids was the





second in species richness, being *Atheta mucronata*, new appointment in the Iberian Peninsula, the most abundant; likewise, the *Pseudoophonus rufipes* carabid represented more than 50% of the total of carabids and the *Forficula auricularia* dermaptero was the most abundant species of this group in all the plots.

It is necessary to consider a series of essential cultural measures that allow the control of the fruit fly, reducing the populations of this phytophagus. Among such measures are, the control of foci through the elimination of infested fruits, harvesting and subsequent burying of unharvested fruit, and the removal of isolated or abandoned fruit trees found within the citrus area. In this regard, an influence of the type of vegetation cover management on the abundance of predators has also been found, according to the study by Monzó (2010) in the plots where there was a spontaneous or cultivated vegetation cover, a greater abundance of predators.

It has also been introduced the use of insecticides of natural origin, such as Spinosad, a natural product obtained by the fermentation of the bacterium Sacharopolyspora spinosa, of the order of Actomycetales, the action of which is produced by the toxin metabolized by the bacteria (spinosyn), which has an insecticidal effect (similar to the toxins of Bacillus thuringiensis), included in the regulation of ecological agriculture. The treatment of patching on the south face with 0.20% Spinosad mixed with food attractant (hydrolyzed protein) is now the best (even more effective) alternative to mass trapping.

Other arthropods present in our organic citrus orchards are phytophagous mites, commonly known as "spiders". The most abundant in our territory are Tetranychus urticae (Red spider mite) and Panonychus citri (Citrus red mite). The varieties most sensitive to these tetraniquids are those of the Clementines. Fortunately, they are almost always accompanied by phytoseid mites (their most effective natural enemies, such as Euseius stipulatus, Thryphlodromus phialatus, Amblyseius californicus), cecidomids (very effective predatory flies) and some coleoptera coccinellid (Chilocorus bipustulatus, Stethorus punctillum) or chrysopids (Conwetzia psociformis, Semidalis, crisopas), which keep them within rational limits. Only in sensitive varieties, such as clementines, has minimal damage been observed in dry seasons. That is when you can perform some natural treatment with paraffinic oil (1-1.5%). Sulfur, being also effective, can affect phytosides precisely, leading to reinfestations in a few days; however, it can be used in its wettable form. The addition of neem or azadirachtin oil (its active ingredient with the greatest effect, 0.2%) to the mineral or vegetable oil, improves their effectiveness, giving satisfactory control. In the case of the lemon tree, the citrus bud mite (Aceria sheldoni (Erwing)) can cause damage to the spring sprouts; action should be taken if 20% of affected shoots are present, before the spring move (shoot <5 cm); It can also be treated at the beginning of the summer sprouting (Porcuna Coto et al., 2010).

In Spanish citrus fruits 12 species of phytoseids have been identified (García-Marí et al. 1986; Abad-Moyano et al. 2009a), at least 8 of these species have been described in the vegetal cover (Aucejo-Romero, 2005; Aguilar -Fenollosa et al., 2011a). The most important and commonly found species in the cups of clementine





orchards associated with colonies of *T. urticae* and / or *Panonychus citri* (McGregor) (Acari: Tetranychidae) are: *Euseius stipulatus* (Athias-Henriot), *Phytoseiulus persimilis* Athias-Henriot, *Neoseiulus californicus* (McGregor) (Acari: Phytoseiidae) and *Thyphlodromus phialatus* (Athias-Henriot) (Abad-Moyano et al., 2009a).

Regarding the biological control strategies of *T. urticae*, much emphasis has been given in recent years to biological control by conservation through vegetal cover management and biological control by inoculation through the augmentative releases of phytoseid mites. About biological control by conservation through the management of the vegetal cover, the use of the grass *Festuca arundinacea* Schreber (Poaceae) in the regulation of *T. urticae* populations has been demonstrated. The fescue sown between crop lines, acts as a reservoir keeping the populations of native or native natural enemies (mainly phytoseidos) elevated throughout the year (in addition if it is left to glean, pollen is used by phytoseids as food). In this way, predators act by regulating and decreasing the presence of *T. urticae* in trees (Aguilar-Fenollosa et al. 2011a, 2011b, 2011c; Aguilar-Fenollosa et al., 2012). Therefore, the use of this plant cover is being widely recommended to farmers.

In general, is important to note that, with a good management of the vegetal cover and hedges, it is found that these secondary arthropods can be controlled, such as aphids, whiteflies or mites (Garrido, 1999). Both in the case of *Ceratitis*, like in slugs and snails, the predatory fauna is of great importance to avoid the excessive population that can cause problems.

In the case of molluscs, it is vitally important to prevent them from climbing on the seedlings, especially in spring, since they will gnaw young shoots, leaves and even the trunk, reaching to paralyze their growth or dry a large part of the tree. It should therefore be applied to the soil of iron sulphate or ferric triphosphate, as soon as its presence is detected in seedlings and grafted shoots; the branches should be shaken before treating, to eliminate those that are above, repeating the treatment as many times as necessary if the product is moistened (and loses efficacy) or the problem reappears. You can also place traps with water, brewer's yeast and molluscicide, to remove them, but it is usually more expensive. Ducks or other domestic birds are also large snail predators.

The western flower thrips (Frankliniella occidentalis), is one of the most abundant in our citrus fruits according to a study by Navarro et al. (2008). This thrips and others also phytophagous, that could be found eating pollen or on fruits, do not cause remarkable damage; Even some species has a certain degree of interest in its behavior as a predator (Aeolothrips spp). As of 2007, serious damage caused by Pezothrips kellyanus is observed in the Valencian regions, which have been amplified and spread throughout the citrus territory (Porcuna Coto et al., 2010). Recently an increase in damage caused by orchid thrips (Chaetanaphothrips orchidii) has been detected in the south of the province of Valencia. If there is a risk, for the area in which the plot is located, of possible infestation of this thrips, it is recommended to perform treatments with oils (minerals or vegetables), together





with some natural insecticide (Spinosad, neem, quasin, pyrethrin), to reduce spring populations (in the flowering-curd season). From the point of view of cultural control for the control of Trips, the presence of flowering plants before citrus fruits, on the plot or at their edges, should be avoided, because the thrips could reproduce in these plants, and therefore more abundant and harmful when citrus blossoms (García-Marí, 2012).

The most important biological control agents of *Pezothrips kellyanus* are the predatory mites present in the soil, so that a greater abundance of soil mites is linked with a smaller population of thrips; among them, the mite *Gaeolaelaps (Hypoaspis)* sp. (Acari: Laelapidae). The natural enemies of *P. kellyanus* present in the treetops are mostly general predators (myrids, chrysopids, coccinellids and other thrips) and do not seem to have a very important impact on the abundance of their populations. Although there are no specific cultural practices recommended, it is also known that the management of the soil vegetal cover can also influence the damage (García-Marí, 2012).

Finally, ants can also cause headaches for citrus growers, especially the Argentine ant (Linepithema humile (Mayr)), which is the most abundant above the orange trees of our plantations. Ants have the double action, on the one hand they act as predators, especially of arthropods that at one time in their cycle can live on the ground, such as Ceratitis, and on the other, as an orange plague, at least indirectly, due to the defense and breeding of aphids they perform, driving away predators and parasites of the latter, and thus hindering their biological control.

Calabuig et al. (2015) in their study "Ants in citrus: impact on the abundance, species richness, diversity and community structure of predators and parasitoids", carried out ant exclusion trials in three commercial citrus orchards, each dominated by an ant species (Pheidole pallidula, Lasius grandis or Linepithema humile) for two consecutive years, and compared the abundance, species richness, diversity and community structure of predators and parasitoids, between treatments with and without the presence of an ant. According to their results, these authors suggest that ants in citrus fruits are not associated with a dramatic decrease in the abundance or biodiversity of the natural enemy, on the contrary, ants were associated with greater richness and diversity of parasitoid species; however, on the other hand, ants negatively affected the abundance of specific natural enemy species, mainly general predators, and the impact on these predators could explain the higher pest densities associated with ants in citrus fruits (Calabuig et al., 2015).

As control measures, the aphids that support ants must be fought; It is also possible to associate repellent plants or carry out treatments with extracts thereof (mint, garlic), but they have no lasting or total effect. The sticky traps around the trunk may be initially interesting, but they also manage to bypass them by building "walkways" of their own individuals.

Table 2. Strategies and actions for the Ecological Phytosanitary Control of some important arthropod pests in citrus cultivation (Table modified and updated as published by Porcuna Coto et al., 2010)





Pest*	Follow-up methodology *	Ecological alternatives*
	Intervention Threshold *	
California Red scale (Aonidiella aurantii)	Observation of fruits occupied in the previous year and population sampling. Chromotropic and sexual traps. Sampling during collection, observe 200 random fruits and determine a % of fruits attacked. Thresholds: If 2% or more of affected fruit is observed in the previous campaign it is recommended to treat to the maximum to sensitive forms in the first generation. - In pending harvest, if 2% or more of affected fruit is observed in the second generation, treat	Maintenance and improvement of vegetal covers and other habitats for wildlife reserves. Loose entomophageal fauna: - Unleash the predator <i>Cryptolaemus montrouzieri</i> in early spring to control coconet Perform massive release of the parasitoid <i>A. melinus</i> for the control of red and white scale.
Oleander scale	the sensitive forms (young nymphs) with oil. Similar to California red scale	Use of authorized organic products, biocides or natural preparations:
(Aspidiotus nerii)	Januar to Camornia reu scale	victides of flutural preparations.
Purple scale (Scale) (Cornuaspis sp.= Lepidosaphes beckii Newman, Insulaspis gloverii)	Observation of fruits occupied in the previous year and population sampling. Threshold: More than 2% of the fruit affected in previous harvest, treat first generation to the maximum of sensitive forms. If it is less than 2% tartare in second generation if necessary.	- Mineral oil (1-2%) - Paraffin oil (1.5-2%) - Potassium soap (1-3%) - Calcium polysulfide (1-3%) - Sodium silicate (0.3-5%) Technological control technique: The
Cotonet	Observation of presence in fruits.	technique of sexual confusion as a
(Planococcus citri)	Threshold: Treat only if more than 20% of the fruits are infested with cotonet.	method of biorational control of the California red scale in citrus fruits. This technique is based on the use of
Mediterranean black scale (Saisettia oleae) Indian wax scale (Ceroplastes sinensis)	Observation of presence in leaves and twigs. Threshold: The first generation will be treated up to L3 when 3 individuals / outbreak are exceeded and in the 2nd generation, when 100% of eggs are reached.	numerous emitters of a synthetic sex pheromone, similar to that of the insect, in order to saturate the culture environment and thus hinder the location of adult females by flying males. Thus, by using 400 pheromone diffusers per hectare, reductions in fruit damage of up to 70% can be achieved compared to control in early varieties, and 45-60% in late varieties. This prevents this pest from reproducing and, therefore, in the course of successive generations the populations of this insect are reduced. In addition, the combination of this technique of technological control, with the application of mineral oils has resulted in levels of efficiency greater than 90%. The application of the technique also causes a delay in the development of the pest that favors the action of parasitoiodes by prolonging the period of susceptibility of the insect (Germán Casado Mármol et al., 2016).
Aphids Cotton aphid (Aphis gossypii)	Chromotropic traps Observation of the percentage of damaged outbreaks. Threshold: Treatments are recommended when 25% of outbreaks are attacked. They will be	Maintenance and improvement of vegetal covers and other habitats for wildlife reserves. The covers of gramineas can significantly improve the effectiveness of the





U	US		
	Spirea aphid (Aphis spiraecola)	considered attacked shoots, shoots with the presence of aphids.	biological control that Scymnus and cecidomids mainly exert. An efficient natural control can be observed by predatory entomophageal fauna such as: - Coccinellids highlighting those of the genus Scymnus Chrysoperla carnea chrysopid neuropteran Dipteran like cecidomids Aphidoletes aphidimyza. Use of authorized organic products, biocides or natural preparations: - Potassium soap (1-3%) - Paraffinic and mineral oil (1-2%) - Rock dust mineral - Azadirachtin - Pyrethrin
	Mediterranean fruit fly (Ceratitis capitata)	There are two types of sampling: a) Determine the population level through the use of food and sexual traps b) Determine the presence of the first chopped fruits; For this, 8 fruits of definitive size per tree will be observed. Threshold: a) In food traps: catches of 0.5 flies /flycatcher/day, before the envero, indicate the need for some treatment. b) Likewise, the presence of chopped fruit is significant. Especially, extra-early clementine varieties should be monitored, at the end of summer, and late orange varieties, at the end of the campaign (end of spring).	Maintenance and improvement of vegetal covers and other habitats for wildlife reserves. Currently, the action of natural enemies is not enough to completely control the damage caused by C. capitata. Parasitoids Three species of Braconidae have been imported since 2002: Diachasmimorpha tryoni (Cameron) and D. longicaudata (Ashmead) (larval parasitoids) and Fopius arisanus (Sonan) (egg parasitoid). So far, the two species of the genus Diachasmimorpha have been released in the field, without their acclimatization to our area being confirmed for now. Among the native parasitoids the most abundant are the pteromalidae: Pachycrepoideus vindemmiae (Rondani) y Spalangia cameroni Perkins. Both parasitizing pupae. Use of authorized organic products, biocides or natural preparations: Mass capture with flycatchers and traps with food attractants:

-Mix: 2% ammonium acetate (or phosphate / bisphosphate) + a standard solution of hydrolyzed protein * (0.3%) +

1 tablespoon of borax.





		-Mix beer or 25% vinegar + biamonic phosphate + a standard solution of hydrolyzed protein * 0.3%. + 1 spoon of borax. -Mix beer or 25% vinegar + biamonic phosphate + a standard solution of hydrolyzed protein * 0.3%Commercial fishing boats with sexual attractants and putrescine (attractant that simulates synthetic food bait). Patching with Spinosad (0.2%) together with food attractant (hydrolyzed protein) and azadirectin, rotenone or pyrethrin can be added.
Woolly whitefly (Aleurothrixus floccosus Mask) Paraleyrodes (Paraleyrodes minei)	Sample in the summer (July) and fall (September-October) sprouting. Observe outbreaks its population and level of parasitism. Cottony whitefly has a preference for young shoots, so it is recommended to observe the presence of fly individuals (adults, eggs and nymphs) in these outbreaks. Thresholds: It is advisable to exercise some type of action against the pest if the level of infestation of the pest exceeds 20% of attacked outbreaks and the parasitism rate is less than 60%.	Maintenance and improvement of vegetal covers and other habitats for wildlife reserves. Various species of predators can exert a population reduction of the pest: Coccinellids: Clistotethus arcuatus and Cryptolaemus montrouzieri, Neuropteran: Chrysoperla carnea and Conwentzia psociformis. The parasitoid Cales noacki, that exerts total control of the pest since its introduction in our citrus fruits. Use of authorized organic products, biocides or natural preparations: - Potassium soap or neem oil
Leafminer (Phyllocnistis citrella Stainton)	In seedlings and grafts, the observation of attacked receptive shoots (100 shoots in 50 trees, 2 shoots / tree) in summer and autumn shoots is recommended. Threshold: In seedlings and grafts, treat when the presence of the leafminer is observed from the 2nd sprouting. It is important not to perform chemical applications on trees in full production.	Maintenance and improvement of vegetal covers and other habitats for wildlife reserves. Predadors: Many species of arthropods: Thrips sp. (Thysanoptera: Thripidae), Chrysoperla carnea (Neuroptera: Chrysopidae), Orius sp. (Hemiptera: Anthocoridae) and spiders (Araneae). Generally prey leafminer in the absence of the species that they usually consume. Use of authorized organic products, biocides or natural preparations: -Azadirachtin, neem, paraffinic oil, garlic extract, B. thuringiensis
Citrus flower moth (Prays citri)	Flight monitoring with sex pheromones; observation of the phenology and degree of attack of flowers and fruits. Thresholds: It is advisable to intervene when there is more than 50% open flower and 5% of	No specific natural enemies are known. There is spontaneous predation by Chrysopas and other generalists. Use of pheromone traps





	damaged flowers and fruits are exceeded, or more than 10% of flower buds and buds are observed. Subsequent treatments if more than 5% of floral elements with live larvae are observed.	Use of authorized organic products, biocides or natural preparations: - Use of Bacillus thuringiensis to control the larvae of this lepidopteran.
Citrus Red Mite Panonychus citri (Mc Gregor)	Sampling every two weeks. Two fully formed leaves of the last sprout per tree should be sampled, determine number of leaves occupied by red mite. In addition, sample a mature leaf from the inside and determine the number of leaves occupied by phytoseids. Threshold: Treat when nº leaves with phytoseids < 30% and nº leaves with red mite>20% between august and october, >80% the rest of the year.	Maintenance and improvement of vegetal covers and other habitats for wildlife reserves. Especially grasses (Poaceae or Gramineae) Natural biological control by predatory phytoseid mites: Euseius stipulatus, Neoseiulus californicus, Phytoseiulus persimilis and Typhlodromus sp. In the case of Tetranichus urticae, larvae
Red spider mite or two-spotted spider mite (Tetranychus urticae Koch)	Sampling with weekly or biweekly frequencies. Sampling is done by depositing two 56 cm Ø rings on the tree canopy and counting the number of "occupied rings", those that contain two or more symptomatic leaves (yellow spots). Four symptomatic leaves are also sampled and the number of leaves occupied by red spider is determined. Threshold: 10% of the leaves with presence of mobile forms or 2% of fruits with mobile forms in envero.	and adults of the Stethorus punctillum coccinellid have been observed near their colonies. Use of authorized organic products, biocides or natural preparations: -Use of paraffinic oil (1-1.5%) together with neem and aziradactin indicaUse of garlic extract (repellent) - Use of wettable sulfur.
Citrus bud mite (Aceria sheldoni)	For sampling, make two annual observations, in autumn and spring, before the new shoots reach 5 cm. Observe in four trees four complete branches (or 30 cm from the end) per tree. The branches will be of the last budding fully developed. In each branch observe: 1) visually in the field, presence of deformations 2) in the laboratory, at the binocular, presence of mites under the bracts of the buds. The intervention time will be when 25% of the branches show deformations or when the presence of mites is observed in 50% of the buds. If you decide to intervene, perform the application when most of the tree buds are between 4 and 6 cm. To detect its presence in the field, it should be	
Eutetranychus (E. orientalis y E. banksi)	taken into account that, at the beginning of the colonization, the population is more abundant in the South-Southeast orientation of the tree and in the outer and upper part of the tree, it also has a preference for the central nerve of the beam of the leaves.	
Smaller green leafhopper (Empoasca)	Yellow chromotropic traps Threshold: Presence in traps	Use of authorized organic products, biocides or natural preparations:





	-Use of plant insecticide (pyrethrin, rotenone)Use of hardeners: rock dust, horsetail, soda silicateUse of repellents: garlic extract, neem oil, nettle slurry extract.
--	---

II. Management of pathogenic microorganisms

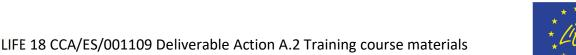
The approach we can have in organic citrus in the case of microorganisms is the same as in arthropods, but with more reason: to prevent rather than cure. The pathogenic microorganisms that cause disease are always difficult to manage once they have infested the tree; therefore, a preventive tactic is better. However, prevention must be based on the principles explained above, that is, on all types of cultural practices and diversity management before reaching products, which in these cases tend to be rather small in ecological agriculture (Porcuna Coto et al., 2010).

Among the nematodes, the only one that poses problems for citrus is *Tylenchulus* semipenetrans, a specific ectoparasite that grows in tired soils, with citrus repeats over citrus. *Poncirus trifoliata* and its hybrids (Citranges) create resistance to hypersensitivity, with the formation of a tissue under the bark that prevents larval penetration. The most recommended actions are to establish rotations, resting the ground with fruit or vegetables. Of course, adding any type of organic matter (green manure, unfinished manure, etc.) that causes digestion in the soil before planting, can favor an increase in microorganisms, which would increase competition and would decrease the attack of pathogens.

The brown rot of citrus fruit (Gomosis) is a disease caused by fungi of the genus *Phytophthora (Ph. Citrophtora, Ph. Parasitica*). These saprophytic fungi are found in any type of soil. Its damage occurs, especially in long periods of drought followed by waterlogging, causing anoxia (lack of oxygen) in the areas where it acts (around the neck of the tree). The symptoms go through a slight generalized yellowing, with the subsequent loss of leaves, deficiencies and dry of generalized branches, indicating that the damage has been installed in the neck and roots. We can act using resistant varieties, such as bitter orange, citrange, Poncirus. With good drainage the chances of damage are reduced. It is advisable to perform watering by buckets, grooves or located (without touching the neck or graft), as well as avoid waterlogging or accumulation of water (do not leave water at the root for more than 2 hours). The change to drip irrigation, if carried out without exhaustive control of soil moisture, usually causes many problems of excess water and waterlogging, with the consequent risk of infection of the fungus.

The Armillaria Root Rot (Armillaria mellea, Dematophora necatrix (= Rosellinia necatrix, Clitocybe tabescens) can be important at the time of transplantation or in new plantations. They are also facultative saprophytic fungi, which develop on old soil remains (dead roots, branches, etc.) Attacks can occur to the root system, by colonizing the woody parts of the thick roots and the base of the trunk. Armillaria affects more vigorous rootstocks (Citrange), where defoliation can be total in warm

^{*} Consult information about this in table 1 of section 1.3. Alternative host plants





times; in the less vigorous (mandarins) the defoliation is small; the bitter orange tolerates it. This fungus endures with low O_2 contents, so it can be found more than 1 m deep. It should be avoided leaving the stumps on the ground, after starting the tree. It is advisable to remove the remains of vegetables or decompose them naturally (with rotations of cereals, green manures or fresh manure) for a enough period.

The anthracnose or dry branches (Colletotrichum gloesporoides) affects trees weakened by natural or water imbalances. It hardly occurs in mandarins and clementines. There are always aerial spores of the fungus. It spreads with the first autumnal rains. In more humid areas, it increases, causing a characteristic drying of young branches. We must control the weakness, lack of soil, compaction, irrigation, nutrition, etc. Treatments with cupric products can be performed, but it is not advisable for the accumulation of this heavy metal in the soil, and the disorders that this can cause.

The moldiness and rot of fruits are caused by fungi of the genera *Penicillium* (*P. italicum* or blue mold; *P. digitatum* or green mold) and *Phytophtora* (*Ph. Citrophthora*, Ph. Sp., watery or brown rot). They occur in plantation or post-harvest. The low nitrogen and moisture content of the skin, together with natural waxes, decrease the percentage of depreciation (they are more resistant skin). The molds penetrate the epidermis through wounds (from insects, rubs, etc.). They are important in storage and transportation. It is recommended to take care not to make wounds, eliminate or not harvest those seen and monitor the nitrogen fertilizer. Cupric compounds, prepared from microorganisms or natural antiseptic substances (essential oils, propolis) would be possible treatments in the field or postharvest.

The only notable bacteriosis is *Pseudomonas syringae*. It occurs in more humid areas, where citrus fruits are more delicate to this disease. In the autumn rains it enters by wounds of branches. Copper and its derivatives can be healing in wounds. We can also perform treatments with whey and propolis.

Viruses occur especially in weak or sensitive trees, in agroecosystems that are degenerating. In our case, before the entry of sadness, these diseases were hardly important. However, with the entry of resistant material to this virus (tolerant patterns), we began to have serious problems with other types of virosis and mycoplasmas. Sadness, psoriasis, tater leaf, Vein Enation-Woody Gal, exocortis, xyloporosis or Sttuborn, all have similar treatments. The most recommended measure is to use certified, virus-free plants. Other hygiene measures are being careful with pruning tools and the like, which can serve as inoculum, scratching and painting with propolis, cupric compounds or whey, which can stop some viruses (such as psoriasis or similar), or organic subscribers that also improve their health status (Porcuna Coto et al., 2010).

The main pathogenic organisms and their management can be summarized according to the following table, described by Porcuna Coto et al. (2010) for ecological control in Valencian citrus fruits.



Table 3. Most important diseases of Valencian ecological citrus, along with its ecological management (Porcuna Coto et al., 2010)

Phytopathogenic organism	Ecological Management Proposal
Nematodes Tylenchulus sp.	-Rotation with vegetables and fruit trees (7-10 years)Use of tolerant patterns, for example: Poncirus and CitrangePotentiation of mycorrhizae and saprophytic fungi and soil antagonists (with organic matter and green manures)Association with nematicidal plants (Brassica sp., Sinapis sp.)Use of fresh manure buried in surface.
The brown rot of citrus fruit (Gomosis) is a disease caused by fungi of the genus Phytophthora (Ph. Citrophtora, Ph. Parasitica) and another fungis of soil, Armillaria Root Rot (Armillaria mellea, Dematophora necatrix)	- Enhancement of mycorrhizae and saprophytic fungi and soil antagonistsAvoid waterlogging and irrigation in the neck: cultivation on plateau or with aerated wheels, monitor localized irrigationSolarization and biofumigationGomosis biological control: <i>Mirotezium</i> sp., <i>Penicillium</i> spCleaning and disinfection of wounds with propolis, lime, sodium silicate, cupric compounds, potassium permanganate. Take care of replanting (rot), removing traces of roots, old branches, stumps, etc. Recommended rotation.
The anthracnose or dry branches (Colletotrichum gloesporoides, Phomopsis citri, Phoma tracheiphilia o Diplodia mutila) The moldiness and rot of fruits (Phytophtora sp., Penicillum sp.)	 - Watch, try only in the presence. -Avoid water or nutritional stress. - Disinfection with propolis, sodium silicate, potassium permanganate or copper. Soap can be mixed. -In the field: keep the vegetation cover in the rainy season. -Avoid excess nitrogen. -Treat with permanganate or copper in skirts. -In stock: avoid injuries or blows, make a good mess.
Citrus tristeza virus (CTV) (Closteroviridae: Closterovirus)	 -Use tolerant and free varieties (from controlled nurseries). -Avoid contacts with virotic materials (grafts). -Clean the pruning instruments well after each tree. -Eliminate adventures on which it can be transmitted.



According to what we have described in this section, regarding the management of arthropods and pathogenic microorganisms in ecological citriculture, we can summarize as a table, the phytosanitary products of possible use (Table 4). This summary has been based on a "Guide of Phytosanitary Products of Possible Use in Organic Agriculture" recently published by the Cabildo de Tenerife (Agrocabildo, 2019), which was prepared by consulting the registration of phytosanitary products of the Ministry of Agriculture, Fisheries and Food (Ministerio de Agricultura, Pesca y Alimentación-MAPA) updated as of September 18, 2019, choosing those that are considered, that can comply with the provisions of Annex II of EC Regulation No. 889/2008.

Table 4. Summary of Phytosanitary Products registered in Spain for possible use in ecological citriculture.

Denomination	Active ingredient/ Chemical Group	Tradename(s)	Pest or pathogen that controls
	Substances of p	lant or animal	origin
Azadirachtin extracted from Azadirachta indica (Neem Tree)	Azadiractin 1% (like azadiractin A) [EC]	Adina	Caterpillars, aphids, red spider, whitefly, phyllocnistis, thrips, orthoptera, aphids, leaf miners, noctuids, nematodes, mealybugs, cicadellids, ceratitis, moths, lepidopteran larvae, diptera.
	Azadiractin 2,6% (like azadiractin A) [EC]	Azatin, Align, Zenith, Azar, Zafiro, Azafit	Aphids, whitefly, orthoptera, cicadellids, mealybugs, thrips, leafminers, ceratitis, moths, diptera, noctuidos, caterpillars, mealybugs, leafminer, nematodes, lepidopteran larvae.
Hydrolyzed	Hydrolyzed proteins	Proteínas	Ceratitis, Olive fruit fly
proteins except gelatin	30% [SL]	Hidrolizadas Life, Biocebo Attrack	
		Nutrel	Mediterranean fruit fly, Olive fruit fly
Vegetable oils	Orange oil 6%[ME]	Limocide	Oidio fungus, whitefly, beetle, thrips, mites, cicadellids, psyllid , rust, fungal diseases, mildiu fungus, bedbugs.
	Orange oil 6% [SL]	Prevam	Aleyrodidae whitefly, cigarette, Thrips, Oidio and Mildiu fungus.
Natural pyrethrins extracted from	Piretrinas 4,65% (como extracto de pelitre) [EC]	Cordial Extra	Drosophila, whitefly, Aphids (<i>Myzus Persicae</i>), thrips, moths, Cicadellids.





Chrysanthemun							
cinerariaefolium							
Pyrethroids	Deltametrin 0,015%	Decis Trap	Ceratitis				
(Deltamethrin or	[RB]	Ceratipack					
lambdacihalotrin							
only)	Deltametrin 0,03%	Magnet Med	Ceratitis				
Office	[RB]						
Microor	ganisms ar substan	sos produsod b	w microorganisms				
	Microorganisms or substances produced by microorganisms croorganisms Bacillus thuringiensis Turex 50 WG Prays, cluster moth, noctuidae,						
Microorganisms	Aizawai 50% [WG]	Turex 50 WG	moth, leafminer.				
	Bacillus thuringiensis	Presa 16,	Plusia, heliothis, prays,				
	Kurstaki 16% (16 mill.	Bioscrop BT 16,	caterpillars, winding caterpillars,				
	de U.I./g) [WP]	Lepiback	deflector caterpillars, orugueta,				
	. 5, 5		cluster moth.				
	Bacillus thuringiensis	Dipel DF	Caterpillars, scrubbing				
	Kurstaki (ABTS-351		caterpillars, lizard, carpocaspa,				
	strain) (32 mill. de		caterpillar, prays, cacoecia,				
	CLU/g) 54% (540		cluster moth				
	g/kg) [WG]	Noturalia	Aphide whitefly thrips red				
	Beauveria bassiana (ATCC 74040 strain)	Naturalis-L	Aphids, whitefly, thrips, red spider, wireworms, fruit fly,				
	2.3% (2,3X10E7		cherry fly, olive fly, psyllid ,				
	viable spores /ml)		tetranychid mite				
	[OD						
	Trichoderma	Blindar	Esclerotinia, <i>Phytophtora</i> ,				
	asperellum (ICC012	Dillidai	brown rot, Armillaria,				
	strain) 2% +		Verticilium, fungal wood				
	Trichoderma gamsii		diseases				
	(ICC080 strain) 2% (3						
	x 10E7 cfu/g (sum of						
	both						
	microorganisms)						
	[WP]	T . D	D. II.: 6				
	Trichoderma	Trianum P	Pythium, fungus deseases				
	harzianum Rifai (T-22 strain) 1% (1 X 10E9						
	CFU/G) [WG]						
		r substances					
Aluminum	Kaolin 95% [WP]	Surround WP	Fruit fly, prays, fly, psyllid				
Silicate (Kaolin)		Crop Protectant	(Apply preventively before				
Sincate (Raoiiii)			laying eggs on fruits)				
Copper	Cupric hydroxide	Airone, Airone	Bacteriosis, Mildiu,				
compounds in	13,6% (Expr. en CU) +	SC Blue, Grifon	Anthracnosis, screening,				
the form of:	Copper oxychloride		Monilia, Alternaria,				
Copper	13,6% (Expr. en CU) [SC]		Phytophthora sp., shomopsis, spotted, tuberculosis,				
hydroxide,	[30]		Cercospora.				
Copper			- CC. COSPO. G.				
1	Cupric hydroxide 25%	Boxer	Mildiu, brown rot, Monilia,				
oxychloride,	(Expr. en CU) [WG]		screening, bacteriosis, spotted,				
Copper oxide,			tuberculosis, Anthracnosis,				
Bordeaux broth	1	1					
			royas.				





and Copper			
tribasic sulfate			
(Up to 6 kg of copper per ha and year. Notwithstanding the provisions, in the case of perennial crops, Member States may provide that the limit of 6 kg of copper may be exceeded during a given year, provided that the average amount actually used during a period of 5 years that covers this year plus the previous four years does not exceed 6 kg).	Cupric hydroxide 50% (Expr. en Cu) [WP]	Funguran-OH 50 PM	The brown rot of citrus fruit (Gomosis), mildiu, repilo, <i>Phytophthora</i> sp.
	Cupric hydroxide 50% (Expr. en Cu) [WP]	Hidroxigreen 50	Bacteriosis, <i>Phytophthora</i> sp., Alternaria, Anthracnosis, Mildiu, tuberculosis, <i>Alternaria</i> sp., roya.
	Cupric hydroxide 14% (exp. en Cu)+ Hidroxido cúprico 14% (exp. en Cu) [WG]	Cuprantol Duo	Mildiu, Leaf spot, <i>Phytophora infestans</i> , Pseudomonas, Phytophora sp., spotted, Anthracnosis.
	Cupric hydroxide 35% (exp. en Cu) [WP]	Cuprozin 35 WP	Phytophthora sp., mildiu, spotted
	Cupric hydroxide 38% (Expr. en Cu) [SC]	Curenox 38 Flow Blue	Bacteriosis, screening, mildiu, monilia, Alternaria sp., Anthracnosis, tuberculosis, roya.
	Cupric hydroxide 50% (Expr. en Cu) [WP]	Curenox 50 Blue, IQV Oxicloruro 50 Azul	Bacteriosis, Alternaria sp., Anthracnosis, mildiu, Phytophthora sp., spotted, phomosis, tuberculosis, roya, monilial, endophytic fungi, chancre.
		Covicampo-50, Cuprotec	Phytophthora sp., Anthracnosis, monilia, spotted, Alternaria sp.
		Cuper 50	Phytophthora sp., monilia, spotted, Alternaria sp.
	Cupric hydroxide 70% [SC]	Covinex 700 Flow, Cuper 70 Flow-Trade	Phytophthora sp., monilia, spotted, Alternaria sp., Phomisis, Anthracnosis, endophytic fungi, mildiu, bacteriosis.
Ethylene	Ethylene 4% [GA]	Frutargas	Growth regulator
		Nitroetil	Growth regulator, Suppression of regrowths
Paraffin oil	Paraffin oil 65,4% [EW]	Volck Verano, Benoil Naranjos, Agroaceite Blanco, Citrol, Aceite Emulsionable Agrofit	Aphids, whitefly, mealybugs, mites.





	Paraffin oil 79% [EC]	Benoil AE, Fulmit, Ivenol Massó, Ivenol-G, Ovipron, Cekuoil-V83,	Aphids, mealybugs, mites.
		Afroil-N, Laincoil	Mealybugs, mites, Red spider mite
	Paraffin oil 83% [EC]	Volck Miscible, Agroaceite Mosca	Whitefly, mealybugs, Aphids, mites.
Sulfur	Micronized sulfur 60%+ 4% Copper oxychloride (Expr. En CU) [DP]	Procuprico 60-4	Oidio

3.2.3. Biorational's products to control of psyllids in citrus

Biorational insecticides are substances that are derived from microorganisms, plants or minerals. Also, they can be synthetic substances similar or identical to others found in nature. These insecticides usually have a very low toxicity for humans and other vertebrates and degradates within a few hours after being applied. For these reasons, they are considered environmentally friendly. Its effect on wildlife and the environment is less harmful than that of conventional insecticides.

Among these biorational insecticides are: oils of vegetable or mineral origin (petroleum derived oils), botanicals that are extracted from plants (azadirachtin, essential oils, pyrethrin or pyrethrum, etc.), soaps (natural and synthetic), minerals (sulfur, kaolin or diatomaceous earth), growth regulators and pheromones.

Reduced-risk insecticides with novel chemistries and modes of action fulfill this requirement. Furthermore, application of reduced-risk insecticides in rotation with broad-spectrum insecticides may reduce the selection pressure for resistant alleles in target pest populations that is imposed by the latter compounds.

The insect growth regulators (IGRs) are known to be highly effective in killing immatures, especially nymphs, of several sucking insect pests, including ACP (Boina & Bloomquist, 2015). Under field conditions, the protection offered by IGRs, (diflubenzuron, flufenoxuron, lufenuron, novaluron and pyriproxyfen) ranged from 3 days (diflubenzuron) to 4–6 weeks (lufenuron and flufenoxuron). Given the potential of IGRs to reduce adult fecundity and control immatures, IGRs are an important and promising rotational tool in insecticide resistance management (IRM) programs for ACP (Boina & Bloomquist, 2015).

Table 5. Potential biorational products to control of psyllids in citrus

3.2.4. Biological control of psyllids





Biorational product (recomme nded/used Doses)	Active ingredient/ Chemical Group	Psyllid(s) that controls and Biological(s) stage(s)	Results/Finding	Applicatio n	Reference(s)
Lovis petroleum spray oil (500 ml/100 l of water) D-C-Tron NR petroleum spray (500 ml/100 l of water) Guangdong	Mineral oil derived from petroleum Mineral oil derived from petroleum Mineral oil derived from	Effect of oil on Diaphorina citri: eggs and nymphs Effect of oil on D. citri: eggs and nymphs Effect of oil on Diaphorina	When the oil concentration increased from 0.25% to 1.0% there was a linear decrease in the number of psylla of each stage present on foliar shoots after 8 days. 1st± 2nd instars were the most susceptible and eggs being the most tolerant to oil. It was clearly demonstrated	Authorized application in China, Asia, Australia, Florida and California	Rae, et al. (1997)
petroleum spray oil (500 ml/100 I of water)	petroleum	citri: eggs and nymphs			
Spintor (*2 SC- 6 oz) (Spinosad, naturally obtained insecticide)	Insecticide of microbial origin. It is a toxin produced by the bacteria Saccharopolyspora spinosa.	Efect of <i>Diaphorina</i> <i>citri:</i> nymphs	Spintor provided initial reduction of ACP through 4 DAT with sustained activity against nymphs 8 DAT.	Florida	Childers & Rogers (2005)
Azadiractin 3.2%	Oil that is extracted from the seeds of the neem tree, Azadirachta indica.	Trioza erythreae	Authorized in organic farming. It is recommended making the applications early in the morning or before dusk, in the presence of first stages of the pest. Repeat it if necessary at intervals of 7 days.	Spain	https://www. phytoma.com /sanidad- vegetal/avisos -de- plagas/psila- africana-de- los-citricos- trioza- erythreae
Azadiractin 4.5%	Oil that is extracted from the seeds of the neem tree,	Diaphorina citri	Effect on Adults: adult psyllids showed a slight but significant repellent behaviour to treated plants, but	United States	Weathersbee & McKenzie (2005)





	Azadirachta indica.		showed no oviposition preference to treated or untreated plants. Effect on Psyllid nymphs: they were susceptible to azadirachtin at very low concentrations as a result of developmental inhibition. At a concentration of 22.5 ppm azadirachtin, ecdysis was not observed past 4 days after treatment and all nymphs died within 7 days. The densities of psyllid nymphs were significantly reduced by concentrations as low as 10 ppm of azadirachtin. The product caused no phytotoxicity to tender foliage of either citrus or orange jasmine plants. All these determine suitability of neembased biopesticides for inclusion in citrus		
			suitability of neem-		
Program combinated : Kaolim – Azadiractin- cotton seed oil- alcohol ethoxylate	Azadiractin: Oil that is extracted from the seeds of the neem tree, Azadirachta indica. Caolín (Kaolin) or Chinese clay, fine white clay powder. Mineral Insecticide	Diaphorina citri	Program on sequential applications of: Kaolim-azadiractin (neem oil), Kaolim-cotton seed oil-alcohol ethoxylate and adjuvants and Kaolim-aceite (cotton seed oil) This biopesticides combination showed high efficacy in controlling ACP under	Texas, US	Raygoza, J. (2010)





	I		1100		
	Cotton seed oil: vegetable oil (cotton)	Displant	differents developmental stages. No long term residual control was nevertheless observed.	Tavas US	Davies
Program combinated : Neem oil- alcohol ethoxylate and vegetable oil		Diaphorina citri	Program based on sequential application of: Neem oil, alcohol ethoxylate and adjuvants and vegetable oil. This program also highly effective for control of <i>D. citri</i> eggs and nymphs.	Texas, US	Raygoza, J. (2010)
Program combinated the application of plants extracts: Capsicin, garlic oil and garlic juice	Vegetable oils and juice	Diaphorina citri	Program solely based on application of Capsicin, garlic oil and garlic juice. Effective for adult control but less effective for nymph control	Texas, US	Raygoza, J. (2010)
The insect growth regulators (IGRs)	Insect growth regulators The mode of action of these IGRs is chitin biosynthesis inhibition (benzoylphenyl ureas) Diflubenzuron (Micromite 80W DG) Flufenoxuron (Cascade 5-10C) Lufenuron (Match 050 EC) Novaluron (Rimon 10EC) Pyriproxyfen (Knack 0.86 EC)	Diaphorina citri	The insect growth regulators (IGRs) are known to be highly effective against immatures, especially nymphs, of several sucking insect pests, including ACP. Under field conditions, the protection offered by IGRs, (diflubenzuron, flufenoxuron, lufenuron, novaluron and pyriproxyfen) ranged from 3 days (diflubenzuron) to 4–6 weeks (lufenuron and flufenoxuron).	USA, Pakistan, Irán, India USA Pakistan Irán Pakistan India USA	Boina & Bloomquist (2015)
HMOs	НМО	Diaphorina	HMOs, petroleum oils	Malaysia	Boina &
(nC24 HMOs (0.35% v/v)	(horticultural mineral oil)	citri	and other oils have been used successfully to provide protection from ACP in the field		Bloomquist (2015)





Petroleum oils (Petroleum			that was comparable or even better than conventional insecticides.		
	HMO (horticultural mineral oil)	Diaphorina citri	Application of some insecticides with HMO improved their performance against ACP. Significant suppression of adults prolonged 7–14 days and improved 9–47% with the addition of an adjuvant to treatments of fenpropathrin (Danitol 2.4 EC), sulfoxaflor (Closer SC), spinetoram (Delegate WG) and diflubenzuron (Micromite 80 WGS). HMO by itself provided an average of 36% reduction in adults for 18 days	Florida	Qureshi, Kostyk & Stansly (2014)

3.2.4.1. Natural enemies (Biological Control) of vector *Trioza erytreae* (African citrus psyllid)

ACT populations are often suppressed by generalist predators (Aubert, 1987; EPPO, 2014). About 50 predator species on citrus and other Rutaceae in Republic of South Africa (RSA) have been documented (Van den Berg et al., 1987), though such information is generally lacking for East Africa and specifically for Kenya. In Réunion, two parasitoids have been credited with up to 75% parasitism in ACT but in RSA, their efficacy is limited by hyperparasitoids (McDaniel and Moran, 1972; Van der Merwe, 1923). According to Catling (1970), predators such as lacewings, syrphids, coccinellids, and predatory mites can suppress ACT populations.

Trioza erytreae is highly parasitized by several species of hymenopteran parasitoids. Parasitism rates were high in all the sampled areas in spring and ranged between 0.40 and 0.70. These rates are similar to those reported by Van der Merwe (1923) and Catling (1969) in South Africa and Swaziland, respectively, and Tamesse et al. (2009) in Cameroon. Therefore, as demonstrated by Catling in the 1960s, parasitoids are important biotic regulators of *T. erytreae* in those areas where insecticides are not sprayed in South Africa, e.g. abandoned and experimental orchards and public gardens (Catling, 1969, 1970). This result reinforces the suggestion of introducing exotic parasitoids to those areas where *T. erytreae* has arrived and where effective native parasitoids are absent. This is the case of Maderia (Portugal), the Canary Islands (Spain) and, more recently, mainland Europe (Cocuzza et al., 2016). Among the species of primary parasitoids of *T. erytreae*, *T. dryi* is the most effective and abundant, as has been previously demonstrated by other studies in South Africa and Swaziland



(Catling, 1969; Mc Daniel & Moran, 1972). Its relative abundance was higher than 90% in two sites (Perez-Rodriguez, et al., 2019).

Table 6. Natural enemies of vector *Trioza erytreae* (African citrus psyllid) and other control alternatives for integrated management.

Natural Enemies	Type (Pred/Par/Entomo)*	Stage of Host	Results/Finding	CSA*	Source/ Reference and Location
Adalia bipunctata (Coleoptera, Coccinellidae)	Predator	Eggs	It has been identified in citrus orchards in the Canary Islands associated to <i>T. erytreae</i> (Cocuzza et al., 2016). As observed by promptly predating eggs of <i>T. erytreae</i> , without observing more predation when different stages of <i>T. erytreae</i> were offered in a controlled environment for 48 hours (Hristova, 2014). Estevez et al. (2018) reported the predation of eggs by this coccinellid, in a timely manner, during their study to determine the population dynamics of <i>T. erytreae</i> and identify the natural enemies of this vector in the Canary Islands.	CA	Hristova Gueorguieva (2014) Cocuzza et al. (2016) Estévez, et al. (2018) Canary Island
Brumus quadripustulatus (Coccinellidae)	Predator	Nymphs	It has been identified in citrus orchards in the Canary Islands associated to <i>T. erytreae</i> (Cocuzza et al., 2016). Only ocassional predation on late nymphs stages was observed under controlled environmental conditions (Hristova, 2014)	CA	Hristova Gueorguieva (2014) Cocuzza et al. (2016) Canary Island
Allograpta pfeifferi (Diptera)	Predator	Nymphs	This predator consumed nymphs of <i>T. erytreae</i> , only when no other food resources available and after 1 - 2 days	CA	Hristova Gueorguieva (2014) Canary Island





Cheilomenes propinqua	Predator		This predator showed the		Hristova Gueorguieva
(Coleoptera)		Nymphs Adults	same preference for aphids as for nymphs of <i>T</i> . erytreae.	CA	(2014) Canary Island
Chilocorus nigritus (F.) (Coleoptera,	Predator	Nymphs	It has been observed occasionaly feeding on psyllid's eggs and	CA	Cocuzza et al. (2016) South Africa
Coccinellidae) Chrysopa pudica Nava (Neuroptera,	Predator	Nymphs	nymphs. Generalist predators of the African psyllid	CA	Cocuzza et al. (2016)
Chrysopidae) Chrysoperla carnea (Neuroptera, Chrysopidae)	Predator	all immature stages and Nymphs	Chrysoperla carnea has been observed depredating on all stages of T. erytreae, except adults because their mobility allows them to escape. It seems to present a preference for late nymphs, reaching consumption levels of 20 late nymphs (stages 4 and 5) in less than 48 hours (Hristova, 2014). It has been identified in citrus orchards in the Canary Islands associated to T. erytreae (Cocuzza et al., 2016) Estevez et al. (2018) reported this neuropter frequently predating all immature stages of the psila, during their study to determine the population dynamics of T. erytreae and their natural enemies	CA	Hristova Gueorguieva (2014) Cocuzza et al. (2016) Estévez, et al. (2018) Canary Island
Cryptolaemus montrouzieri (Coccinellidae)	Predator	Eggs	in the Canary Islands According Hristova (2014) timely predation of eggs of T. erytreae was observed. No predation was nevertheless registered on nymphal stages under a controlled environment for 48 hours (Larva of C. montrouzieri attacked by larva of C. carnea and by the mite Leptus sp).	CA	Hristova Gueorguieva (2014) Cocuzza et al. (2016) Estévez et al. (2018) Canary Island





Orti do					
			It has been identified in citrus orchards in the Canary Islands associated to <i>T. erytreae</i> (Cocuzza et al., 2016) Estevez et al. (2018) reported egg predation by this coccinellid in the Canary Islands.		
Exochomus quadripustulatus (L) (Coccinellidae)	Predator	Nymphs	In commercial crops of sweet orange trees from Tenerife and Gran Canaria, the predation of nymphs of <i>T. erytreae</i> by <i>Exochomus</i> quadripustulatus (L.) was observed in a timely manner.	CA	Estévez et al. (2018) Canary Island
Episyrphus balteatus (Diptera, Syrphidae)	Predator	all immature stages	The presence of this syrphid was observed and identified, although it was not confirmed preying on <i>T. erytreae</i> (Hristova, 2014). Estevez et al. (2018) reported this syrphid as a frequent predator of all immature stages of the psila in the Canary Islands	CA	Hristova Gueorguieva (2014) Estévez et al. (2018) Canary Island
Delphastus catalinae (Horn) (Coccinellidae)	Predator	Eggs	Estevez et al. (2018) reported predation of eggs of psila by this coccinellid in the Canary Islands.	CA	Estévez et al. (2018) Canary Island
Harmonia axyridis (Coccinellidae)	Predator	Eggs Nymphs	According to Hristova (2014), ocassional predation of eggs and late nymphs of <i>T. erytreae</i> was registered, both during the observation of field samples and the laboratory experiments of predation. It differs from the rest of coccinellids in that it is more aggressive. It has been identified in citrus orchards in the	CA	Hristova Gueorguieva (2014) Cocuzza et al. (2016) Estévez et al. (2018) Canary Island
			Canary Islands associated		





Ortras					
			to <i>T. erytreae</i> (Cocuzza et al., 2016) Estevez et al. (2018) reported that adults and larvae of this coccinellid were frequent predators of eggs of the psila in the Canary Islands.		
Iphiseius degenerans (Berlese) (Acari, Phytoseiid)	Predator	Nymphs eggs	Ocassional predator with feeding activity on psyllid eggs and nymphs. It has been observed attacking eggs and nymphs of <i>T. erytreae</i> .	CA	Hristova Gueorguieva (2014) Cocuzza et al. (2016) Canary Island
Leptus sp. (Acari, Erythraeidae)	Parasite	Nymphs Adults	According to Hristova (2014), larvae of <i>Leptus</i> sp. were observed parasitizing nymphs and adults of <i>T. erytreae</i> (having up to 10 larvae per nymph). All the collected individuals were in larval phase, not finding any adult. The larvae of the mite were "hooked" by the chelycer mainly to the abdomen of the psila, allegedly sucking the hemolymph.	CA	South Africa Hristova Gueorguieva (2014) Cocuzza et al. (2016) Canary Island
Microtus sjoestedti Wheel	Predator	Nymphs	Generalist predators of the African psyllid	CA	Cocuzza et al. (2016) South Africa
Mites belonging to the genera Bochartia and Abrolophus	Predator	Eggs Nymphs	Ocassional predator feeding activity on psyllid eggs and nymphs.	CA	Cocuzza et al. (2016) South Africa
Olla v-nigrum (Mulsant) (Coccinellidae)	Predator	Nymphs	Estevez et al. (2018) reported the predation of nymphs by this coccinellid in the Canary Islands.	CA	Estévez, et al. (2018) Canary Island
Orius laevigatus (Fieber) (Anthocoridae)	Predator	Eggs Nymphs	It was observed promptly by predating nymphs of <i>T. erytreae</i> . The larval phase of <i>O. laevigatus</i> has been observed making an attempt at predation, because it only stung nymphs without sucking (Hristova, 2014).	CA	Hristova Gueorguieva (2014) Cocuzza et al. (2016)





						Fatture at al
				It has been identified in citrus orchards in the Canary Islands associated to <i>T. erytreae</i> (Cocuzza et al., 2016)		Estévez, et al. (2018) Canary Island
				Estevez et al. (2018) reported the predation of eggs by this anthocorid in the Canary Islands.		
_	Anthocoris sp. (Anthocoridae)	Predator	Eggs	Estevez et al. (2018) reported the predation of eggs by this anthocorid, in the Canary Islands.	CA	Estévez, et al. (2018)
	Psyllaephagus pulvinatus Waterston (Hymenoptera, Encyrtidae)	Parasite: Primary parasitoid. Solitary koinobiont endoparasitoid	Nymphs	In Cameroon, as in South Africa, <i>P. pulvinatus</i> is found among the main primary parasitoids. It is a predominant specie in Cameroom (Tamesse, 2009). It has been reported parasitizing nymphs of <i>T. erytreae</i> . It nevertheless is frequently attacked by a complex of hyperparasitoids It was more efficient than <i>T. dryi</i> in Cameroon, suggesting that the efficacy of the parasitoid may vary depending on the environment.	CA	Tamesse, J.L. (2009) Hristova Gueorguieva (2014) Cocuzza et al. (2016) Perez- Rodriguez, J., Kruger, K., et al. (2019) South Africa, Swaziland and Cameroom
	Syrphophagus cassatus (Hymenoptera)	Secondary parasitoid		In Cameroon, as in South Africa, S. cassatus is found among the main secondary parasitoids. It is a predominant specie in Cameroom (Tamesse, 2009).	CA	Tamesse, J.L. (2009) Cameroom
	Tamarixia dryi (=Tetrastichus dryi) (Waterston) (Hymenoptera, Eulophidae)	Parasite: Primary parasitoid. Solitary koinobiont ectoparasitoid	Nymphs	It has been reported as the most common and effective parasitoid of <i>T. erytreae</i> (Specific endoparasite). T. dry is the organism that induces the highest mortality rates in the population of <i>T. erytreae</i> , although it is frequently	CA BCD	Aubert et al. (1980) Tamesse, J.L. (2009) Hristova Gueorguieva (2014) Estévez, et al. (2018)





			attacked by a complex of hyperparasitoids		Urbaneja- Bernat, et al.
			In experiences of		(2019)
			biological control of <i>T</i> .		Perez-
			erytreae, the best results		Rodriguez, J.,
			have been obtained		Kruger, K., et al. (2019)
			through classical		(2013)
			biological control, with		Cameroom
			the introduction of this		Canary Island,
			specific parasitoid. On the		South Africa,
			island of Reunion, T.		Reunion Island, Mauritius,
			erytreae is considered		Swaziland
			eradicated since 1980 due		
			to the high percentage of		
			parasitism obtained after the releases of <i>T. dryi</i>		
			(Aubert et al., 1980).		
			In Cameroon, as in South		
			Africa, <i>T. dry</i> is found		
			between the main		
			primary parasitoids, is a predominant specie in		
			Cameroom. Is a		
			predominant specie in		
			Cameroom (Tamesse,		
			2009).		
			Currently, in the Canary		
			Islands, an introduction		
			program of the <i>Tamarixia</i> dryi parasitoid has been		
			launched for mass rearing		
			and subsequent release		
			on the islands (Estévez et		
			al., 2018).		
			Tamarixia dryi was the		
			most abundant primary		
			parasitoid in Pretoria and		
			Nelspruit (South Africa) (>95% of the emerged		
			parasitoids), according		
			Perez-Rodriguez et al.		
			(2019)		
Tamarixia sp.	Parasite:		Globally, the best results		Tamesse, J.L.
(Hymenoptera,	Primary		in the control of HLB		(2009)
Eulophidae)	parasitoid.		vectors have been		Perez-
			through biological control		Rodriguez, J., Kruger, K., et al.
		Nymphs	through the introduction	CA	(2019)
			of specific parasitoids	BCD	Cameroom
			belonging to the Eulophidae family, genus		South Africa
			Tamarixia.		
			. amanaa.		





	Tamarixia sp. (65%) was one the most abundant species in Nelspruit and Tzaneen (South Africa) according Perez-	
	Rodriguez et al. (2019)	

^{*}Type of NE: Predator (Pred), Parasite (Par), Entomophatogenic (Entomo)

3.2.4.2. Natural enemies (Biological Control) of vector *Diaphorina citri* (African citrus psyllid)

Miranda et al. (2008) described as natural enemies of *D. citri* the predators *Cycloneda sanguinea* (L.), *Chilocorus cacti* (L.), *Exochomus cubensis* Dimn, *Scymnus distinctus* Casey (Coleoptera: Coccinellidae), *Chrysopa* sp. (Neuroptera: Chrysopidae) and *Ocyptamus* sp. (Diptera: Syrphidae). In addition, among the most important species of the coccinelidae family that have been described as predators of *Diaphorina citri* Kuwayama (Hemiptera: Liviidae), we find *Olla v-nigrum* (Mulsant), *Axion* sp., *Arawana* sp., *Azya orbigera* (Mulsant) and *Brachiacantha decora* (Casey) (Michaud, 2001, 2002, 2004; González et al., 2010).

Generally, there are numerous predators attacking *D. citri* populations. Usually the most abundant are some species of lacewings of Chrysoperla and Ceraeochrysa gender, also coccinellid (Cortez-Mondaca et al., 2010; Lopez-Arroyo et al., 2010; Cortez-Mondaca et al., 2016). Recently, Khan et al. (2016) reported the ladybird *Adalia bipunctata* L. (Coleoptera: Coccinellidae) as a potential predator of *D. citri*.

Regarding parasitoids, the ectoparasitoid *Tamarixia radiata* (Waterston) (Hymenoptera: Eulophidae) and the endoparasitoid *Diaphorencyrtus aligarhensis* (Shafee, Alam and Argarwal) (Hymenoptera: Encyrtidae) are accepted as the only known primary parasitoids of *D. citri* (Grafton-Cardwell et al., 2013).

Tamarixia radiata is an idiobionte specific ectoparasitoid of nymphs of the Asian citrus psyllid, which was described from specimens that emerged from parasitized nymphs of *D. citri* on lemon leaves collected in Pakistan (Waterston, 1922). *T. radiata* has been successfully introduced to control *D. citri* in Reunion, Taiwan, Mauritius, the Philippines, Saudi Arabia, Indonesia (East Java), Guadeloupe and the United States of America (Florida) (Grafton-Cardwell et al., 2013).

From 2014–2015, experimental *D. citri* cohorts were monitored by Kistner et al. (2016) to determine survivorship, life table parameters, and marginal rates of mortality of immature *D. citri* at three sites in Riverside County, at South of California. The egg through adult emergence rates were used to assess the relative importance of biotic and abiotic factors on psyllid survivorship rates by life stage. The predation of immature stages of *D. citri* by larvae of *Allograpta* sp. (Diptera: Syrphidae) and *Chrysoperla* sp. (Neuroptera: Chrysopidae) comprised 86% of all

^{*}Current state of application of the natural enemy (CSA): Research (Re), Cited application (CA), Biological control demonstrated with results in the field (BCD)



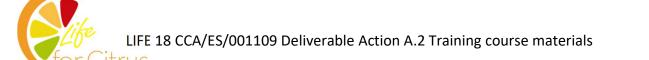


observed predation mortality. When protected from all other arthropods, parasitism by *Tamarixia radiata* (Waterston) (Hymenoptera: Eulophidae) comprised 21% of the total marginal rate of immature *D. citri* mortality. Overall, *D. citri* net reproductive rates were reduced by 55–95% when exposed to natural enemies, indicating the importance of the classical biological control agent, *T. radiata*, and generalist predators in reducing *D. citri* densities in urban areas of southern California but also in commercial citrus groves of Florida (Qureshi et al. 2009; Monzo et al. 2014; Kistner et al., 2016).

In some places like California, the top priority for citrus industry has been to diminish the rate of bacterium spread, by reducing Asian citrus psyllid populations in urban areas, where this pest primarily resides. In such as sense, according Milosavljević et al. (2017), an alternative approach has been a classical biological control program using parasitoids, *Tamarixia radiata* and *Diaphorencyrtus aligarhensis*, which attack the psyllid nymphs. *D. aligarhensis* is a host-specific solitary endoparasitoid of second through fourth instar ACP nymphs, Like *T. radiata*, this parasite kills its hosts through a combination of parasitism and host feeding, and a single *D. aligarhensis* female can kill up to 280 nymphs in her lifetime (Rohrig et al. 2011).

Moreover, the combination of *T. radiata* and increased attacks by native predators, such as syrphid fly larvae, which have started using ACP nymphs for food, are having a substantial impact, reducing urban ACP populations by more than 90% at some locations at certain times of year. In California, T. radiata releases are largely restricted to urban-grown citrus; releases are not made in commercial citrus production areas that are under area-wide management, where insecticide applications are coordinated over large areas and spray residues cause substantial mortality of *T. radiata* (Hall & Nguyen, 2010; Milosavljević et al., 2017). However, in Florida, T. radiata have established widely (Hoy & Nguyen, 2001), but their impact on ACP is not high, especially in comparison to coccinellid predator species, which appear to be significantly regulating ACP populations (Michaud, 2004). The reasons for the putative poor performance of T. radiata are varied, and may include the parasitoid's high sensitivity to pesticide residues in commercial citrus groves, low levels of genetic variation in released parasitoids that may have reduced their fitness and subsequent efficacy, and interference by ants tending honeydew-producing ACP nymphs (Navarrete et al., 2013; Milosavljević et al., 2017).

It is important to account the impacts of generalist natural enemies and invasive ants. Exchanges between natural enemies and ants that disrupt natural enemy activity are highly relevant interactions affecting biocontrol success. Ants are widely recognized as natural enemy antagonists because of the food-for-protection mutualisms they form with honeydew-producing hemipterans (HPHs), like ACP. Many species of HPH are invasive, economically damaging pests (e.g., aphids, mealybugs, scales, whiteflies and psyllids) (Helms, 2013). In addition to directly protecting HPHs from natural enemies, ants disperse tended pests to new foraging areas and provide sanitation services to HPHs, which reduce the incidence of disease and honeydew drowning. Furthermore, tended HPHs may respond to ant presence





by increasing their rate of phloem ingestion, resulting in more rapid development and higher reproductive output (Yoo & Holway, 2011). Because ants may exacerbate existing pest problems, ant control is a critical component of integrated pest management (IPM) programs targeting HPH pests, particularly programs that rely on biological control agents for population suppression. Studies from Florida found that ACP parasitism by *T. radiata* was substantially higher in groves where ACP-tending ant species were controlled (Navarrete et al. 2013; Milosavljević et al., 2017).

Table 7. Natural enemies (Biological Control) of vector *Diaphorina citri* (Asian citrus psyllid) and other control alternatives for integrated management.

Natural Enemies	Type (Pred/Par/Entomo)*	Stage of Host	Results/Finding	CSA*	Source/ Reference and Location
Allograpta sp. (Diptera: Syrphidae)	Predator	Inmmature stages	The predation of immature stages of <i>D. citri</i> by larvae of <i>Allograpta</i> sp. (Diptera: Syrphidae) comprised 86% of all observed predation mortality.	CA	Kistner et al. (2016) California
Anystis baccarum (L.) (Acari) Whirligig mite	Occasional predator	-	-	CA	(Yang et al., 2006) cited in Hall (2008) China
Harmonia axyridis Pallas (Coleoptera: Coccinellidae)	Predator	Nymph	-	CA	Michaud and Olsen (2004) cited in Michaud (2004)
Azya Orbigera (Coleoptera: Coccinellidae)	Predator	-	-	CA	Preza Durán (2011) Mexico (Veracruz)
Brachiantha dentipes (Coleoptera: Coccinellidae)	Predator	Adults	-	CA	Michaud (2004) Florida
Brachiantha decora (Coleoptera: Coccinellidae)	Occasional predator	ı	-	CA	Preza Durán (2011) Mexico (Veracruz)
Brachiacantha testudo (Coleoptera: Coccinellidae)	Occasional predator	-		CA	Murillo- Cuevas et al. (2010) Mexico
Brumus suturalis (Fab.) (Coleoptera: Coccinellidae)	Generalist predators	-	-	CA	Hall (2008) India





Cheilomenes	Generalist	-			Hall (2008)
sexmaculata Fab. (Coleoptera: Coccinellidae)	predators		-	CA	India
Chilocorus nigrita (Fab.) (Coleoptera: Coccinellidae)	Predator	-	Occasional predator of D. citri	CA	(Samways 1984) cited in Cocuzza at al. (2016) India Florida
Chilocorus cacti (L.) (Coleoptera: Coccinellidae)	Generalist Predator	Egg	González et al. (2003) reported percentages of predation of these insects in eggs of <i>D.</i> citri, but the presence of these natural enemies is sporadic, depending on high levels of population of <i>D. citri</i>	CA	González et al. (2000; 2003) Cuba Miranda et al. (2008) Murillo- Cuevas et al. (2010) MExico Florida
Chrysopa boninensis Okamoto (Neuroptera: Chrysopidae)	Predator	Nymph	-	CA	(Yang et al. 2006) cited in Hall (2008) China Florida Alemán et al. (2007) Taiwan
Chrysopids (Neuroptera: Chrysopidae) -Chrysoperla comanche (Banks), -Chrysoperla rufilabris (Burmeister) -Chrysoperla carnea s. lat.	Predator	Egg Nymph all immature stages	According Kistner et al. (2016), The predation of immature stages of D. citri by Chrysoperla sp. comprised 86% of all observed predation mortality. According Cortez-Mondaca et al. (2019): Ch. comanche and Ch. rufilabris showed greater capacity for predation immature eggs, nymphs girls (nymph 1 and nymph 2) and large nymphs (nymph 4 and nymph 5) to D. citri during the first six hours of exposure prey to predator. In the last reading of predation, at 24 h, all species of lacewing consumption	CA	(Aubert 1987) cited in Hall (2008) Réunion and Nepal Florida Murillo- Cuevas et al. (2010) Preza Durán (2011) Mexico (Veracruz) Cortez- Mondaca, et al. (2016) Mexico Kistner et al. (2016) California





			had almost similar (p> 0.05), about 100 specimens per predator. Egg consumption and nymph girl was greater than that of large nymphs. These results support the use of <i>Ch. comanche</i> for biological control of <i>D. citri.</i>		
Cycloneda sanguinea (L.) (Coleoptera: Coccinellidae)	Generalist Predator	Nymph Egg	Larvae and adult feed on the nymphs of <i>D. Citri</i> , is a very voracious predator. González et al. (2003) reported percentages of predation of these insects in eggs of <i>D. citri</i> between 33.3% and 41.4%, but the presence of these natural enemies is sporadic, with dependence on high levels of <i>D. citri</i> population.	CA	González et al. (2003) (Michaud, 1999, 2002a) cited in Michaud & Olsen (2004) Hall (2008) Miranda et al. (2008) Florida Cuba Preza Durán (2011) Florida Mexico (Veracruz)
Coccinella rependa Thunberg (Coleoptera: Coccinellidae)	Generalist predators	-	-	CA	Hall (2008) India
Coccinella septempunctata L (Coleoptera: Coccinellidae)	Generalist predators	-	-	CA	Hall (2008) India China
Coelophora inaequalis (F.) (Coleoptera: Coccinellidae) Ladybird	Predator	Young nymph Adults	Feed on the young <i>D.</i> citri larvae	CA	Étienne, et al. (2001). Guadeloupe islands Michaud (2004) Florida
Curinus coeruleus Mulsant	Predator	Nymph	Larvae and adult females feed on the nymphs of <i>D. citri</i>	CA	Michaud & Olsen (2004) Hall (2008) Florida
Diaphorencyrtus aligarhensis (Hymenoptera: Encyrtidae)	Parasite: Endoparasitoid (well-known parasitoid)	Nymph	C. aligarhensis is a host-specific solitary endoparasitoid of second through fourth instar ACP nymphs. In addition to acting as a parasite, feeds on young nymphs, showing death rates of	CA	Étienne, et al. (2001) Skelly and Hoy (2004) Hall, E.G. (2008) India, Philipine, Viet- nam, China,





66% (Skelly and Hoy, 2004). Like T. radiata, this parasite kills its hosts through a combination of parasitism and host feeding, and a single D. aligarhensis female can kill up to 280 nymphs in her lifetime (Rohrig et al. (2011)	s, on iwan, a
Like <i>T. radiata</i> , this parasite kills its hosts through a combination of parasitism and host feeding, and a single <i>D. aligarhensis</i> female can kill up to 280 nymphs in her lifetime	on iwan, a
parasite kills its hosts through a combination of parasitism and host feeding, and a single D. aligarhensis female can kill up to 280 nymphs in her lifetime lsland, Tal Rhorid (Rohrig e 2011 2011 Californ	iwan, a
through a combination of parasitism and host feeding, and a single D. aligarhensis female can kill up to 280 nymphs in her lifetime aligarit kills its Hosts Florid (Rohrig e 2011 2011 CROHRICH (Rohrig e 2011 CROHRICH CROHRIGH (Rohrig e 2011 CROHRICH CROHRIGH (Rohrig e 2011 CROHRICH CROHRIGH (Rohrig e 2011 CROHRIGH C	a
through a combination of parasitism and host feeding, and a single D. aligarhensis female can kill up to 280 nymphs in her lifetime (Rohrig e 2011 2011 CROHOMANIA	
feeding, and a single D. aligarhensis female can kill up to 280 nymphs in her lifetime (Kolling e 2011 Calling e (Kolling e 2011 Calling e	t al
feeding, and a single D. aligarhensis female can kill up to 280 nymphs in her lifetime (Kolling e 2011 Calling e (Kolling e 2011 Calling e	tal I
aligarhensis female can kill up to 280 et al. (20 nymphs in her lifetime Californ	
can kill up to 280 et al. (20 nymphs in her lifetime Californ	-
nymphs in her lifetime Californ	
	-
(Dahria at al. 2011)	nia
(Rohrig et al., 2011)	
Exochomus Michaul	d &
childreni Larvae feed on the Olsen (2	004)
Mulsan Predator Nymph nymphs of <i>D. Citri</i> , is a CA Hall (20	08)
(Coleoptera: very voracious Florid	а
nregator	
Coccinellidae)	
Exochomus Under controlled Palomai	
marginipennis conditions, the larva IV Pérez, e	
(Leconte) (98.8 ± 2.61) followed (2016	
(Coleoptera: by the larva III (97.60 ±	.0
Coccinellidae) 3.43) and the adult (96	
Fgg + 2.60) exercised	
Predator Nymph greater predation. Re	
The nymph V of D. citri	
is the stage consumed	
in less quantity by the	
adult and the four	
larval stages	
Harmonia Larvae and adults feed Michau	d &
axyridis Pallas on the nymphs of D. Olsen (20	004)
citri. Halbert	t &
Michaud and Olsen, Manjun	ath
Predator Nymph (2004) determined CA (2004)	-
that <i>H. axyridis</i> was the	08)
rioriu '	a
most voracious	
predator of the Asian	
psyllid.	
Hibana velox Predator According Michaed (Michael	-
(Becker) (spider) 2004	,
Nymph Nymph CA cited i	
in Florida	-
in Florida Florid	
Olla Predator - CA Reyes (2	-
abdominales Predator CA Argenti	ina
Michae	ud
(2001	.)
Michaud	-
Larvae and adult feed Olsen (20	004).
Olla v-nigrum	
Mulsant Predator Nymph Official Preza Di	
Citri, is a very (2011)	.)
voracious predator.	
Florid	a
Mexic Mexic	:0
(Veracr	uz)
Psyllaephagus Primary parasite Nymph (Viraktan	•
diaphorinae Lin - CA &	
diaphorniae Em	avar,
& Tao Bhumann	





us					
					2002) cited in
					Halbert &
					Manjunath (2004)
					Philippines
Saprinus	Predator				(Al-Ghamdi
chalcites Illiger	rieuatoi				2000) cited in
charites miger					Halbert &
		_	_	CA	Manjunath
					(2004)
					Saudi Arabia
Species of	Predator				(Gravena et
Scymnus					al. 1996) cited
(Coccinellidae)		_	_	CA	in Halbert &
				J	Manjunath
					(2004)
Completed files in	Duadatau				Brazil
Syrphid flies in	Predator				(Aubert, 1987;
the genus			Observed attacking D.		Michaud
Allograpta (Ex.			citri and capable of		2002) cited in
Allograpta		Nymph	completing	CA	Hall (2008)
obliqua Say)		Adults	development on a diet		Michaud
			of <i>D. citri</i> nymphs.		(2004)
			or <i>D. citit</i> flyffipfis.		Réunion,
					Nepal, Florida
Syrphophagus	Hyperparasite	Nymph			(Viraktamath
taiwanus Hayat					&
& Lin					Bhumannavar,
			-	CA	2002) cited in
					Halbert & Manjunath
					(2004)
					Taiwan
Tamarixia	Parasite: develops	Nymph	T. radiata attack the	BCD	Aubert (1987)
radiata	as an idiobiont		psyllid nymphs, and		cited by
(Hymenoptera:	ectoparasitoid on D.		has established widely		McFarland &
Eulophidae)	citri larvae.		and, in combination		Hoy (2001)
Luiopinuucj	(well-known		with generalist		Étienne, et al.
	parasitoid)		predators.		(2001)
	parasitolaj		predators.		González et al.
			In Reunion Island, T.		(2002)
			radiata, parasitized		Skelly & Hoy (2004)
			between 60% to 70%		Pluke et al.
			of the nymphs of <i>D</i> .		(2005)
			citri (Aubert, 1987).		Hall (2008)
			Citii (Aubert, 1967).		Postali et al.
			Assording Carafles at		(2010)
			According González et		Preza Durán
			al. (2001) (in Cuba)		(2011)
			parasitized the second,		Milosavljević
			third and fourth		et al. (2017)
			nymphal stage of the		India,
			Asian psyllid and		Guadeloupe Islands
			concluded after three		Mauritius,
			years of evaluation,		Réunion,
			they observed a		Island, The
			control effectiveness		United States
			between 30 and		(Florida,
			97.3%, with the lowest		California and
			between 30 and		(Florida,
			23.375, Then the lowest		California and





			parasitism percentages		Texas), Cuba,
			in the month of June		Puerto Rico
			and the highest		Taiwan, Brazil,
			between November		Viet-nam,
			and December.		Puerto rico, Arabian
					Peninsula,
			T. radiata, is		Mexico
			considered a solitary		(Veracruz).
			parasitoid, which in		(
			addition to acting as a		
			parasite, feeds on		
			young nymphs,		
			showing death rates of		
			57% (Skelly and Hoy,		
			2004).		
			In Puerto Rico, Pluke et		
			al., (2005), determined		
			that the parasitism of		
			T. radiata was 70% in		
			the last nymphal		
			stages of the psyllid.		
			This parasitoid was		
			also found in Murraya		
			paniculata, parasitizing		
			nymphs of D. citri		
			between 48% and 77%		
			regulating the		
			populations of the		
			psyllid.		
			According Milosavljević		
			et al. (2017) the		
			combination of <i>T</i> .		
			radiata and increased		
			attacks by native		
			predators, such as		
			syrphid fly larvae,		
			which have started		
			using ACP nymphs for		
			food, are having a		
			substantial impact,		
			reducing urban ACP		
			populations by more		
			than 90% at some		
			locations at certain		
			times of year.		
Ocyptamus sp.	Generalist Predator	Nymph	González et al. (2003)	CA	Miranda et al.
(Diptera:		Egg	reported percentages		(2008)
Syrphidae)			of predation of these		González et al.
			insects in eggs of D.		(2003)
			citri, but the presence		Cuba
			of these natural		23.33
			enemies is sporadic,		
			depending on high		
			levels of population of		
			D. citri		





Scymnus distinctus Casey (Coleoptera: Coccinellidae)	Generalist Predator	Egg	González et al. (2003) reported percentages of predation of these insects in eggs of <i>D.</i> citri, but the presence of these natural enemies is sporadic, depending on high levels of population of <i>D. citri</i>	CA	González et al. (2003) Cuba
Zelus longipes L. (The milkweed assassin bug)	Occasional predator	-	-	CA	(Hall et al. 2008) cited in Hall (2008) Florida

^{*}Type of NE: Predator (Pred), Parasite (Par), Entomophatogenic (Entomo)

3.2.5. Entomophatogenic fungi to control of psyllids

3.2.5.1. Trioza erytreae

In South Africa, the *Cladosporium oxysporum* fungus, which was multiplied and tested in the laboratory against *T. erytreae* with good results (Samways & Grech, 1986), was isolated from the pseudococcal *Planoccocus citri*. Likewise, it has been observed that *Capnodium citri*, which induces a blackish mold, commonly known as fumagina or bold, is capable of causing a fungal epizootic in *T. erytreae* in artificial breeding. However, the effects of the two fungi are dependent on density, which is not compatible with the control of low levels of plague, being frequent on natural conditions (Aubert, 1987).

Globally, several species of entomopathogens have been reported to attack ACT, with some of them used as biopesticides. Psyllids are known to be highly susceptible to a number of entomopathogenic fungi (Avery et al. 2009; Meyer et al. 2007;2008), and among the species known to attack ACT are *Isaria fumosorosea* Wize, *Isaria javanica* Friedrichs & Bally, and *Hirsutella citriformis* Pat. (Avery et al. 2009; Étienne et al. 2001) (Fordjour Aidoo, 2019).

Tabla 8. Entomopathogenic fungi for control *Trioza erytreae* (African citrus psyllid)

Type (Pred/Par/Entomo)*	Stage of Host	Results/Finding	CSA*	Source/ Reference and Location
Cladosporium oxysporum (Berk. & Curt.) Entomophatogenic fungus	Nymphs	This entomopathogenic fungus has been multiplied and tested in laboratory against <i>T. erytreae</i> with good results.	CA	Grech and Samways 1985 cited in Cocuzza et al. (2016) South Africa

^{*}Type of NE: Predator (Pred), Parasite (Par), Entomophatogenic (Entomo)

^{*}Current state of application of the natural enemy (CSA): Research (Re), Cited application (CA), Biological control demonstrated with results in the field (BCD)

^{*}Current state of application of the natural enemy (CSA): Research (Re), Cited application (CA), Biological control demonstrated with results in the field (BCD)



3.2.5.2. Diaphorina citri

Regarding entomopathogenic fungi, in 1987, Aubert cited by Halbert and Manjunath (2004), indicated that *Cladosporium* sp. and *Capnodium citri* Mont., could be a good alternative for the control of *D. citri*, when determining in the Reunion Island a mortality of nymphs between 60% and 70%, when there was a minimum diurnal relative humidity higher than 87.9%. Etienne et al., (2001), cited by Halbert and Manjunath (2004), noted that it is common to observe the fungus *Hirsutella citriformis* Speare, controlling psyllids, when the relative humidity was greater than 80% (Preza Durán, 2011).

Several species of entomopathogenic fungi that infect *D. citri* and that may be useful as biopesticides have been reported in the literature (Mellín-Rosas et al., 2016). According to Kondo et al. (2015, 2017), among the most cited species can be included: *Isaria fumosorosea* Wize (=Paecilomyces fumosoroseus), Hirsutella citriformis Speare, Lecanicillium (= Verticillium) lecanii Zimm., Beauveria bassiana (Bals.) Vuill., Cladosporium sp. nr. oxysporum Berk. & MA Curtis, Acrostalagmus aphidum Oudem, Paecilomyces javanicus (Friederichs & Bally) AHS Brown & G Smith, and Capnodium citri Berk. & Desm. (Hall et al. 2012; Mellín-Rosas et al. 2016).

In a research project carried out in Sinaloa, Mexico in 2009 and 2010, the entomopathogen mixture (*Metarrizium anisopliae*, *Beauveria bassiana and Paecilomyces fumosoroseus*) was sprayed at 10 mL / L-1 of water, obtaining 73% and 87% of control of nymphs in 2009 and 2010, respectively (Sandoval et al., 2010). Preza Durán (2011) was able to identify the fungus *Hirsutella citriformis* with a high number of mycosed psilids in Persian lemon, with greater affectations in October and December, when the average temperature was 20 to 25 °C and the relative humidity remained at 80 %. In this way, it coincides with that cited by Halbert and Manjunath (2004) demonstrating that this entomopathogenic fungus is capable of regulating *D. citri* populations naturally and that its occurrence is common during periods where the relative humidity is greater than 80%, which is decisive for its growth and sporulation.

Zhang et al. (2015) realized one study tests the novel use of predatory mites for dissemination of a fungal pathogen for insect biocontrol in the laboratory. They first evaluated the pathogenicity of *Beauveria bassiana* at several spore suspension concentrations against the nymphs of both the Asian citrus psyllid (*Diaphorina citri*) and two predatory mite species (*Amblyseius swirskii* and *Neoseiulus cucumeris*). The *B. bassiana* spores at suspension concentrations greater than 104 spores x ml⁻¹ were highly effective against *D. citri* nymphs, resulting in a mortality approaching 100% after 7 days, but caused only low mortality rates of *A. swirskii* and *N. cucumeris* nymphs (15 and 10%, respectively) after 7 days. They then observed whether these two predatory mites, when dusted with *B. bassiana* spores, could disseminate the pathogen to *D. citri* residing on small twigs of potted *Murraya paniculata* plants under high humidity conditions. Several days after the release of "dusted" *A. swirskii* and *N. cucumeris* females, most *D. citri* had been killed by *B. bassiana*. As



these phytoseiid predators exhibit a relatively high tolerance to this pathogen and are attracted to *D. citri*, this method might represent a new technique for using the *Beauveria* to control this pest insect.

Tabla 9. Entomopathogenic fungi for control *Diaphorina citri* (Asian citrus psyllid)

Type (Pred/Par/Entomo)*	Stage of Host	Results/Finding	CSA*	Source/ Reference and Location
Beauveria bassiana (Bals.) Vuill.	Nymph Adult	At the laboratory level Padulla and Alves (2009) indicate mortalities of up to 72% with strains of Beauveria bassiana (Vuill.) In a study conducted in Cuba, Álvarez et al., (1994), found in Mexican lemon trees Citrus aurantifolia Swingle and in plants of Murraya paniculata L. (Jack), nymphs and adults of D. citri, parasitized by B. bassiana. In a research project carried out in Sinaloa, Mexico in 2009 and 2010, the entomopathogen mixture (Metarrizium anisopliae, Beauveria bassiana and Paecilomyces fumosoroseus) was sprayed at 10 mL / L-1 of water, obtaining 73% and 87% of control of nymphs in 2009 and 2010 (Sandoval et al. (2010)	CA	(Rivero Aragon and Grillo- Ravelo 2000, Yang et al. 2006) cited in Hall, E.G. (2008) Cuba, China Álvarez et al. (1994) cited in Preza Durán (2011) Padulla and Alves (2009) cited in Preza Durán (2011) Sandoval et al (2010) cited in Preza Durán (2011) Mexico
Capnodium citri Mont.	Nymph	Affect nymphs of D. citri from the second to the fifth stage (Aubert, 1987)	CA	(Aubert 1987) cited in Halbert & Manjunath (2004) and Hall, E.G. (2008) Florida
Cephalosphorium lecanii Zimm (Verticillium lecanii)	-	-	CA	(Rivero-Aragon and Grillo-Ravelo 2000, Xie et al. 1988) cited in Hall, E.G. (2008) Cuba, China Kondo et al. (2015b)
Cladosporium sp. nr. oxysporum Berk. & M.A. Curtis	Nymph	Affect nymphs of D. citri from the second to the fifth stage (Aubert, 1987)	CA	(Aubert 1987) cited in Halbert & Manjunath (2004) and Hall, E.G. (2008) Florida
Cordyceps bassiana (ascomycete)	Nymphs Adults	Was evaluated for control of Diaphorina citri Kuwayama, on Mexican lemon orchard. In nymphs shared statistical equality with	CA	Lezama-Gutiérrez et al. (2014) Mexico





		chemical treatment, except in the second, third and ninth application.		
Hirsutella sp. H. citriformis Speare H. thompsonii Fisher H. (fungus)	Nymph and adults	Hirsutella citriformis Speare It stands out for the high percentage of insects attacked in the field. Étienne et al., (2001) mention that H. citriformis is able to regulate the populations of D. citri naturally and that its occurrence is common during periods when the relative humidity is greater than 80%, which is decisive for its growth and sporulation At the laboratory level Padulla and Alves (2009) indicate mortalities of up to 72% with strains of H. thompsnii. Reyes et al., (2009) recorded mortality in the field of D. citri of up to 73% caused by Hirsutella citriformis Speare. Preza Duran (2011) managed to identify a fungus of the genus Hirsutella (Hirsutella citriformis) with a higher incidence in Persian lemon. The results of this study coincide with that cited by Halbert and Manjunath in 2004, who point out that it is common to observe the fungus Hirsutella citriformis Speare, controlling psyllids, when the relative humidity was greater than 80%.	CA	Étienne, et al. (2001) (Rivero-Aragon and Grillo-Ravelo 2000, Subandiyah et al. 2000, Étienne et al. 2001) cited in Hall, E.G. (2008) México, Indonesia, Cuba, Guadeloupe islands Halbert & Manjunath (2004) Padulla & Alves (2009) and Reyes et al., (2009) cited in Preza Durán (2011)
Isaria fumosorosea Wize (= Paecilomyces fumosoroseus)	Nymph	At the laboratory level Padulla and Alves (2009) indicate mortalities of up to 72% with strains of Isaria fumosorosea Wize. In a research project carried out in Sinaloa, Mexico in 2009 and 2010, the entomopathogen mixture (Metarrizium anisopliae, Beauveria bassiana and Paecilomyces fumosoroseus) was sprayed at 10 mL / L-1 of water, obtaining 73% and 87% of control of the nymphs in 2009 and 2010 (Sandoval et al., 2010)	CA	(Subandiyah et al. 2000) cited in Hall, E.G. (2008) Padulla and Alves (2009) cited in Preza Durán (2011) Sandoval et al (2010) cited in Preza Durán (2011) Mexico Indonesia México, Cuba
Lecanicillium lecanii R. Zare & W Gams	Nymphs	-	CA	Xie et al. (1988) Subandiyah et al., (2000) Meyer et al. (2008) Hunter et al. (2011)





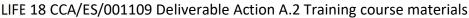
				Indonesia México, Cuba, China
Metarhizium anisopliae (ascomycete)	Nymphs Adults	Was evaluated for control of Diaphorina citri, on Mexican lemon orchard. In nymphs statistical equality with chemical treatment, except in the second, third and ninth application.	CA	Lezama-Gutiérrez et al. (2014) Mexico
Paecilomyces sp.	Adults	In a study conducted in Cuba, Álvarez et al., (1994), found in Mexican lemon trees <i>Citrus</i> aurantifolia Swingle and in plants of Murraya paniculata L. (Jack), nymphs and adults of <i>D. citri</i> , parasitized by <i>Paecilomyces</i> sp.	CA	Álvarez et al. (1994) cited in Preza Durán (2011) Cuba

^{*}Type of NE: Predator (Pred), Parasite (Par), Entomophatogenic (Entomo)

References

- Abad-Moyano, R., Pina, T., Dembilio, O., Ferragut, F. and Urbaneja, A. (2009a). Survey of natural enemies of spider mites (Acari: Tetranychidae) in citrus orchards in eastern Spain. Exp Appl Acarol 47, 49-61.
- Aguilar-Fenollosa, E., Ibanez-Gual, M.V., Pascual-Ruiz, S., Hurtado, M. and Jacas, J.A. (2011a). Effect of ground-cover management on spider mites and their phytoseiid natural enemies in clementine mandarin orchards (I): Bottom-up regulation mechanisms. Biol Control 59, 158-170.
- Aguilar-Fenollosa, E., Ibanez-Gual, M.V., Pascual-Ruiz, S., Hurtado, M. and Jacas, J.A. (2011b). Effect of ground-cover management on spider mites and their phytoseiid natural enemies in clementine mandarin orchards (II): Top-down regulation mechanisms. Biol Control 59, 171-179.
- Aguilar-Fenollosa, E., Pascual-Ruiz, S., Hurtado, M.A. and Jacas, J.A. (2011c). Efficacy and economics of ground cover management as a conservation biological control strategy against *Tetranychus urticae* in clementine mandarin orchards. Crop Prot 30, 1328-1333.
- Aguilar-Fenollosa, E., Pina, T., Gómez-Martínez, M., Hurtado, M.A. and Jacas, J.A. (2012). Does host adaptation of *Tetranychus urticae* populations in clementine orchards with a Festuca arundinacea cover contribute to a better natural regulation of this pest mite? Entomol Exp Appl 144, 181-190.
- Alemán, J., Baños, H., y Ravelo, J. (2007). Diaphorina citri y la enfermedad Huanglongbing una combinación destructiva para la producción citrícola. Rev. Protección Vegetal. 22(3), 154-165.
- Al-Ghamdi, K. M. S. (2000). A field study on synchrony between the populations of citrus Psylla, *Diaphorina citri* (Kuwayama) [sic.] (Homoptera: Psyllidae) and its natural enemies in western Saudi Arabia. Bull. Fac. Agric., Cairo University 51, 227-238.


^{*}Current state of application of the natural enemy (CSA): Research (Re), Cited application (CA), Biological control demonstrated with results in the field (BCD)





itrus

- Álvarez, F. J., Montes de Oca, N. F., y Grillo, R. H. (1994). Hongos entomopatógenos de *Diaphorina citri* Kirk. (Homóptera: Psíllidae) en Jovellanos, Matanzas, Cuba. 12 p.
- Arenas F.J., Casado G., Durán-Vila N., Bové J.M. (2016). Guía para la identificación y manejo del HLB y sus insectos vectores— Alcalá del Río (Sevilla). Consejería de Agricultura, Pesca y Desarrollo Rural. Instituto de Investigación y Formación Agraria y Pesquera. 1-44 p.
- Arenas F.J., Casado, G., Duran, N. and Bové J.M. (2016). Guía para la identificación y manejo del Huanglongbing (HLB) y sus insectos vectores. Consejería de Agricultura, Pesca y Desarrollo Rural. Junta de Andalucía. Instituto de Investigación y Formación Agraria y Pesquera, 1-39.
- Arenas-Arenas, F.J., Duran-Vila, N., Quinto J. & Hervalejo, A. (2018). Is the presence of Trioza erytreae, vector of huanglongbing disease, endangering the Mediterranean citrus industry? Survey of its population density and geographical spread over the last years. Journal of Plant Pathology https://doi.org/10.1007/s42161-018-0109-8.
- **Aubert B (1987).** *Trioza erytreae* Del Guercio and *Diaphorina citri* Kuwayama (Homoptera: Psylloidea), the two vectors of citrus greening disease: Biological aspects and possible control strategies. *Fruits* 42, 149-162.
- **Aubert B., Bove J.M., Etienne J. 1980.** La lute contre la maladie du greening des agrumes a l'íle de la Réunion. Resultats et perspectives. *Fruits* 35, 605-624.
- Aucejo-Romero, S. 2005. Manejo Integrado de Tetranychus urticae Koch (Acari: Tetranychidae) en clementinos: agregación, dinámica e influencia del estado nutricional de la planta huésped. Tesis Doctoral, Universidad Politécnica de Valencia.
- Avery, P.B., Hunter, W.B., Hall, D.G., et al. (2009). Diaphorina citri (Hemiptera: Psyllidae) infection and dissemination of the entomopathogenic fungus Isaria fumosorosea (Hypocreales: Cordycipitaceae) under laboratory conditions. Fla Entomol 92, 608-618
- Boina, D.R., Bloomquist, J.B. (2015). Chemical control of the Asian citrus psyllid and of huanglongbing disease in citrus. *Pest. Manag. Sci.* Published online in Wiley Online Library: DOI10.1002/ps.3957.
- Bouvet, J. P. R., Urbaneja, A., & Monzó, C. (2019). Effects of citrus overwintering predators, host plant phenology and environmental variables on aphid infestation dynamics in clementine citrus. Journal of economic entomology, 112(4), 1587-1597.
- Bouvet, J. P. R., Urbaneja, A., Pérez-Hedo, M., & Monzó, C. (2019). Contribution of predation to the biological control of a key herbivorous pest in citrus agroecosystems. Journal of Animal Ecology, 88(6), 915-926.
- Bru Martínez, P.F. (2014). Multiparasitismo heteroespecífico de Aphytis melinus DeBach y Aphytis chrysomphali (Mercet) (Hymenoptera: Aphelinidae) sobre su hospedador Aonidiella aurantii (Maskell) (Hemiptera: Diaspididae). Trabajo de Fin de Máster. Máster Universitario Oficial en Técnicas Avanzadas para la Investigación y la Producción en Fruticultura. Escuela Politécnica Superior de Orihuela. Universidad Miguel Hernández de Elche. Valencia. 66 pp.

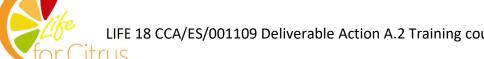




LIFE Citrus


- **Burdyn, L., Hochmaier, V.E. & Bouvet, J.P. R. (2019).** Guía para identificar Huanglongbing (HLB) y su insecto vector. Guía de Bolsillo. Secretaría de Producción Gobierno de Entre Ríos. Argentina, 69p.
- Calabuig, A., Garcia-Marí, F., & Pekas, A. (2015). Ants in citrus: impact on the abundance, species richness, diversity and community structure of predators and parasitoids. Agriculture, Ecosystems & Environment, 213, 178-185.
- Catling, H. D. (1970). Distribution of the psyllid vectors of citrus greening disease, with notes on the biology and bionomics of Diaphorina citri. FAO Plant Prot. Bull. 18, 8–15.
- Catling, H.D. (1969). The bionomics of the South African citrus psylla, *Trioza erytreae* (Del Guercio) (*Homoptera: Psyllidae*) I. The influence of the flushing rhythm of citrus and factors which regulate flushing. *J Entomol Soc South Afr* 32: 191-208
- Cebolla Sos, R. (2018). Effect of competition between Aphytis chrysomphali (Mercet) and A. melinus (Hymenoptera:Aphelinidae), on their coexistence and efficacy as biological control agents of Aonidiella aurantii (Hemiptera: Diaspididae). PhD Thesis. Report submitted to opt for the Degree of Doctor. Department of Agricultural and Natural Sciences. Universitat Jaume I. Valencia. 202 pp.
- Childers, C.C and Rogers, M.E. (2005). Chemical Control and management approaches of the Asian Citrus Psyllid, *Diaphorina citri* Kuwayama (Homoptera: Psyllidae) in Florida Citrus. *Proc. Fla. State Hort. Soc.* 118, 49-53.
- Cocuzza, G.E.M., Urbaneja, A.., Hernandez-Suarez, E., Siverio, F., Di Silvestro, S., Tena, A., Carmelo, R. (2017). A review on trioza erytreae (african citrus psyllid), now in mainland europe, and its potential risk as vector of huanglongbing (HLB) in citrus. Journal of Pest Science, 90(1), 1-17.
- Cook, G., Maqutu, V., Van Vuuren, S. (2014). Population dynamics and seasonal fluctuation in the percentage infection of Trioza erytreae with 'Candidatus' Liberibacter africanus, the African citrus greening pathogen, in an orchard severely infected with African greening and transmission by field-collected Trioza erytreae. Afr Entomol 22, 127-135.
- Cortez-Mondaca, E., et al. (2016). Especies de Chrysopidae asociadas a *Diaphorina citri* kuwayama en cítricos y capacidad de depredación en Sinaloa, México. *Rev. Mex. Cienc. Agríc.*, 7 (2), 15 de febrero 31 de marzo, 363-374.
- Cortez-Mondaca, E., Lugo-Angulo, N. E., Pérez-Márquez, J., & Apodaca-Sánchez, M. A. (2010). Primer reporte de enemigos naturales y parasitismo sobre *Diaphorina citri* Kuwayama en Sinaloa, México. *Southwest. Entomol.* 35(1), 113-116.
- **Della Vechia, J.F., et al (2019).** Effects of insecticide and acaricide mixtures on *Diaphorina citri* control. *Rev. Bras. Frutic., Jaboticaba*l 41 (1). DOI: http://dx.doi.org/10.1590/0100-29452019076.
- **Dionisio, M.A, Hernández-Suárez, E. & Rizza, R. et al. (2019).** Puesta a punto de un programa de control químico de *Trioza erytreae* (Del Guercio). I Jornada Citricultura. XI Jornada Fruticultura SECH Retos de I+D+i en Citricultura y Fruticultura. Sevilla, 18 y 19 de septiembre 2019.







- Dominguez Gento, A.; Ballester, R.; Moscardó, E.; Bolinches, J. (2007). Estudi de l'efecte de tractaments fitosanitaris ecològics sobre Poll roig de Califòrnia (Aonidiella aurantii Mask.); ponencia en el V Congrés valencià d'agricultura ecològica de la CV.; Orihuela, octubre de 2007.
- Dominguez Gento, A.; Chuliá Ferrandis, E.; Bolinches, J. (2003). Fitotoxicidad a corto plazo del polisulfuro de cal y del aceite parafínico como tratamiento de cochinillas en cítricos ecológicos, dentro de "L'Agricultura Ecológica a la Comunitat Valenciana", Actas del III Congreso valenciano de Agricultura Ecológica (Castelló, diciembre 2002), Ed. Universitat Jaume I., 343-352.
- Dominguez Gento, A.; Lanchcazo, E.; Armengol, J.; Carot, J.M. (2003). Ús de fitosanitaris naturals en el control del minador del cítrics en plançons de mandarí, dentro de "L'Agricultura Ecológica a la Comunitat Valenciana", Actas del III Congreso valenciano de Agricultura Ecológica (Castelló, diciembre 2002). Ed. Universitat Jaume I., 359-370.
- EPPO (2014) PQR database. European and Mediterranean Plant Protection Organization. Paris, France.
- Eskafi, F.M. & Kolbe, M. (1990). Predation on Larval and Pupal Ceratitis capitata (Diptera: Tephritidae) by the Ant Solenopsis geminata (Hymenoptera: Formicidae) and Other Predators in Guatemala. Environ. Entomol. 19, 148-153.
- Esteban Cortés, A. (2016). Diseño de una estrategia para el control biológico de Trioza erytreae (Del Guercio) y Diaphorina citri (Kuwayama). Trabajo Final de Grado. Grado en Ingeniería Agroalimentaria y del Medio Rural Orientación en Recursos Naturales y Medio Ambiente. Instituto Valenciano de Investigaciones Agrarias. 28 de noviembre de 2016. Disponible en http://hdl.handle.net/10251/76536.
- Estévez, J.R., Hristova, H., Rizza, R., Peña-Darias, A., Piedra-Buena, A., Siverio, F., Alvarez, C., Reyes, J.A., & Hernández-Suárez, E. (2018). Dinámica poblacional y control biológico natural de la psila africana en los cultivos de cítricos de Canarias. Sanidad Vegetal. Levante Agrícola, 3rer Trimestre.
- Étienne, J., et al. (2001). Biological control of Diaphorina citri (Hemiptera: Psyllidae) in Guadeloupe by imported Tamarixia radiata (Hymenoptera: Eulophidae). Fruits, 56 (5), 307-315.
- Fordjour Aidoo, O. (2019). Bio-ecology of the African citrus triozid Trioza erytreae Del Guercio (Hemiptera: Triozidae) on citrus in Kenya. Degree Doctor of Agricultural Sciences (Dr.agr.) of the Faculty of Agriculture Rheinische Friedrich-Wilhelm-University Bonn.
- Galli, J.C. y Rampazzo. E.F. (1996). Enemigos naturales predadores de Anastrepha (Diptera, Tephritidae) capturados con trampas de gravedad de suelo en huertos de Psidium guajava L. Bol. San. Veg. Plagas 22, 297-300.
- Garcia Marí, F. (2012). Plagas de los cítricos. Gestión Integrada en países de clima mediterráneo. Ed. Phytoma. Valencia. 556 pp. ISBN 978-84-935247-7-7.
- García-Marí, F., Ferragut, F., Marzal, C., Costa-Comelles, J. and Laborda, R. (1986). Ácaros que viven en las hojas de los cítricos españoles. Inv Agr Prod Prot Veg 1, 219-250.





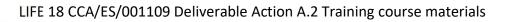
trus

- Garrido, A. (1999). Fauna útil en cítricos: control de plagas. Levante Agrícola 347 (2º Trimestre), 135-176.
- **Germán Casado Mármol et al. (2016).** Gestión Integrada de Plagas de Cítricos. Unidad Didáctica -Sevilla. Consejería de Agricultura, Pesca y Desarrollo Rural: Instituto Andaluz de Investigación y Formación Agraria, Pesquera, Alimentaria y de la Producción Ecológica. Andalucía.
- **Gómez-Marco, F. (2016).** Gestión integrada de *Aphis spiraecola* (Hemiptera: Aphididae) en clementino: mejora de su control biológico. Ecosistemas25(2), 114-118. Doi.: 10.7818/ECOS.2016.25-2.16.
- **Gómez-Marco, F., Tena, A., Jacas, J.A., Urbaneja, A. (2016).** Early arrival of predators control *Aphis spiraecola* (Hemiptera: Aphididae) colonies in citrus clementine. Journal of Pest Science 89: 69-79.
- Gómez-Marco, F., Urbaneja, A., Jaques, J.A., Rugman-Jones, P., Stouthamer, R., Tena, A. (2015). Untangling the aphid-parasitoid food web in citrus: Can hyperparasitoids disrupt biological control?. Biological Control 81, 111-121.
- **Gómez-Marco, F., Urbaneja, A., Tena, A. (2016).** A sown grass cover enriched with wild forb plants improves the biological control of aphids in citrus. Basic and Applied Ecology 17, 210-219.
- González, C., Borges, M., Gómez, M., Fernández, M., Hernández, D., Tapia, R. J., Cabrera, I. R., Beltrán, A. (2003). Manejo de *Diaphorina citri* Kuw. (Hemíptera: Psyllidae) en agroecosistemas citrícolas de Cuba. Instituto de Investigaciones en Fruticultura Tropical. La Habana, Cuba. p. 14.
- González, C., Hernández, D., Cabrera, I. R., Tapia, J. R. (2002). Diaphorina citri Kuw., inventario y comportamiento de los enemigos naturales en la citricultura cubana. Taller sobre plagas emergentes de los cítricos. Resúmenes de las sesiones orales. Instituto de Investigaciones de Cítricos y otros Frutales. La Habana. Cuba. P. 10.
- González-Fernández, C., M. Gómez-Pacheco, D. Hernández-Espinosa, y J. Rodríguez-Tapia. (2010). Entomófagos asociados a las plagas citrícolas, Lepidosaphes gloverii Packard (Hemiptera: Diaspididae), Phyllocnistis citrella Stainton (Lepidoptera: Gracillariidae) y Diaphorina citri (Kuwayama) (Hemiptera: Psyllidae) en naranjo Valencia. Centro Agrícola 37(4),75-81.
- Grafton-Cardwell, E.E., Stelinski, L.L. and Stansly, P.A. (2013). Biology and management of Asian citrus psyllid, vector of the huanglongbing pathogens. *Annual Review of Entomology*, 58, 413-432.
- Gravena, S., Beretta, M.J.G., Paiva, P.E.B., Gallão, R. and Yamamoto, P.T. (1996). Seasonal abundance and natural enemies of *Diaphorina citri* (Hemiptera: Psyllidae) in citrus orchards of São Paulo State. Brazil, p. 414 In J. V. da Graça, P. Moreno, and R. K. Yokomi [eds.], Proc. 13th Conference of the International Organization of Citrus Virologists (IOCV). University of California, Riverside.
- **Halbert & Manjunath (2004).** Asian Citrus Psyllids (Sternorrhyncha: Psyllidae) and Greening Disease of Citrus: A Literature Review and Assessment of Risk in Florida. The Florida Entomologist, 87 (3) (Sep., 2004), 330-353.



LIFE Citrus

- Halbert, S.E., Manjunath, K. L. (2004). Asian citrus psyllids (Sternorrhyncha: Psyllidae) and greening disease of citrus: A literature review and assessment of risk in Florida. *Florida Entomologi*st 87(3), 330-353.
- Hall, D. G., Hentz, M. G. & Adair Jr., R. C. (2008). Population ecology and phenology of *Diaphorina citri* (Hemiptera: Psyllidae) in two Florida citrus groves. Environ. Entomol. 37, 914–924.
- Hall, D.G., Hentz, M.G., Meyer, J.M., et al (2012). Observations on the entomopathogenic fungus *Hirsutella citriformis* attacking adult *Diaphorina citri* (Hemiptera: Psyllidae) in a managed citrus grove. *Biocontrol* 57, 663-675.
- Hall, D.G., Nguyen, R. (2010). Toxicity of pesticides to *Tamarixia radiata*, a parasitoid of the Asian citrus psyllid. *BioControl* 55, 601–11.
- **Helms, K.R. (2013).** Mutualisms between ants (Hymenoptera: Formicidae) and honeydew producing insects: Are they important in ant invasions? *Myrmecological News* 18, 61–71.
- Hendrichs, J., Robinson, A.S., Cayol, J.P. y Enkerlin, W. (2002). Medfly area wide sterile insect technique programmes for prevention suppression or eradication: The importance of mating behaviour studies. Fla. Entomol. 85, 1-13.
- Hernández, A.G. (2003). Trioza erytreae (Del Guercio 1918): nueva plaga de los cítricos en Canarias. Phytoma España: La revista profesional de sanidad vegetal: 112-118
- Hilders, C.C and Rogers, M.E. (2005). Chemical control and management approaches of the Asian Citrus Psyllid, *Diaphorina citri Kuwayama* (Homoptera: Psyllidae) in Florida Citrus. *Proc. Fla. State Hort. Soc.*, 118, 49-53.
- **Hoy, M.A., Nguyen, R. (2001).** Classical biological control of Asian citrus psylla. *Citrus Ind* 81, 48–50.
- Hristova-Gueorguieva, H. (2014). Estudio de los enemigos naturales de Trioza erytreae (Del Guercio) en Canarias. Trabajo de Fin de Máster. Máster Universitario Oficial en Técnicas Avanzadas para la Investigación y la Producción en Fruticultura. Escuela Politécnica Superior de Orihuela. Universidad Miguel Hernández de Elche. Alicante. Valencia.
- Juan-Blasco, M., Verdú, M.J. y Urbaneja, A. (2008). Depredación del piojo rojo de California, *Aonidiella aurantii* (Maskell), por fitoseidos depredadores. Bol. San. Veg. Plagas, 34, 187-200.
- Khan, A.A., Qureshi, J.A., Afzal, M., Stansly, P.A. (2016). Two-Spotted Ladybeetle *Adalia bipunctata* L. (Coleoptera: Coccinellidae): A Commercially Available Predator to Control Asian Citrus Psyllid *Diaphorina citri* (Hemiptera: Liviidae). PLoS ONE 11(9), e0162843.
- **Kistner, E.J., et al. (2016).** Abiotic and Biotic Mortality Factors Affecting Asian Citrus Psyllid (Hemiptera: Liviidae) Demographics in Southern California. Annals of the Entomological Society of America, 1–12. http://aesa.oxfordjournals.org/doi: 10.1093/aesa/saw053.
- **Kondo, T. (2017).** Protocolo de cría y liberación de *Tamarixia radiata* (Waterston) (Hymenoptera: Eulophidae) Protocolo de cría y liberación de *Tamarixia radiata* (Waterston) (Hymenoptera: Eulophidae). Mosquera Colombia: Corpoica.
- Kondo, T., C. Tauber, Y.C. Guzman-Sarmiento, A. Mondragón and D. Forero. (2015). A checklist of natural enemies of *Diaphorina citri* Kuwayama






(Hemiptera:Liviidae) in the Department of Valle del Cauca, Colombia and the World. Insecta Mundi 0457:1-14.

- Kondo, T., González F., G. y Guzmán Sarmiento, Y. C. (2017). Capítulo I. Enemigos naturales de *Diaphorina citri*. En T. Kondo (Ed.), Protocolo de cría y liberación de *Tamarixia radiata* Waterston (Hymenoptera: Eulophidae) (pp. 23-32). Mosquera, Colombia: Corporación Colombiana de Investigación Agropecuaria (Corpoica).
- Kumar, V., Avery, P. B., Ahmed, J., Cave, R. D., McKenzie, C. L., & Osborne, L. S. (2017). Compatibility and Efficacy of Isaria fumosorosea with Horticultural Oils for Mitigation of the Asian Citrus Psyllid, *Diaphorina citri* (Hemiptera: Liviidae). *Insects*, 8(4), 119. doi:10.3390/insects8040119
- Le Roux H, Van Vuuren S, Pretorius M et al (2006). Management of huanglongbing in South Africa. Proc. of the Huanglongbing-Greening Intl. Workshop, Ribeirão, Brazil ed., pp. 43-47.
- Lezama-Gutiérrez et al. (2014). Use of *Metarhizium anisopliae* and *Cordyceps bassiana* (Ascomycetes) to *Diaphorina citri* (Hemiptera: Psyllidae) control in Mexican Lemon. Biological Control. *Entomología Mexicana*, 1, 219-224.
- **Linquist, D. (2000).** Pest Management strategies: area-wide and convencional. En Tan, K.H. (ed). Area-Wide Management of Fruit Flies and other Major Insect Pests. Penag. University Sains Malaysia Press. Malaysia. 782pp.
- López-Arroyo, J. I., González-Hernández, A., Reyes-Rosas, M. A., Rodríguez-Guerra, R., Lozano-Contreras, M., Jasso Argumedo, J. y Cortez-Mondaca, E. (2010). Avances en el control biológico de *Diaphorina citri*, vector del patógeno causante del huanglongbing de los cítricos. In: Memoria del Simposio Nacional para el Control Biológico del Psílido Asiático de los Cítricos. Sociedad Mexicana de Control Biológico. 10-12 Noviembre de 2010. Uruapan, Michoacá, México. 87-98.
- Lozano-Contreras, M.G. y Ramírez-Jaramillo, G. (2018). Incidencia de *Diaphorina citri* (Hemiptera: Psyllidae) y sus enemigos naturales en *Murraya paniculata* (L) Jack, en el estado de Yucatán. Revista del Centro de Graduados e Investigación. Instituto Tecnológico de Mérida, 33(71),50-56.
- MAGRAMA (2015). Encuesta sobre superficies y rendimientos de cultivos. Resultados nacionales y autonómicos. Ministerio de Agricultura, Alimentación y Medio Ambiente. Secretaría General Técnica. Subdirección General de Estadística. http://publicacionesoficiales.boe.es/
- Mc Daniel, J. R. & Moran, V. C. (1972). The parasitoid complex of the citrus psylla Trioza erytreae (Del Guercio)[Homoptera: Psyllidae]. Entomophaga 17, 297–317.
- McFarland, C.D., Hoy, M. A. (2001). Survival of *Diaphorina citri* (Homoptera: Psillidae) and its Two parasitoids, *Tamarixia radiata* (Hymenoptera: Eulophidae) and *Diaphorencyrtus eligarhensis* (Hymenoptera: Encyrtidae) under different relative humidities and temperatura regimes. 1er Simposio Nacional sobre Investigación para el Manejo del Psílido Asiático de los Críticos y el Huanglongbing en México. *Florida Entomologist* 84, 227-233.
- Mellín-Rosas, M.A, Sánchez-González, J.A., Cruz-Ávalos, A.M., Montesinos-Matías, R. & Arredondo-Bernal, H.C. (2016). Patogenicidad de Cepas de Hongos Entomopatógenos sobre *Diaphorina citri* Kuwayama en Condiciones de






- Laboratorio. *Southwestern Entomologist* 41(3), 791-800. https://doi.org/10.3958/059.041.0321
- Meyer, J.M., Hoy, M.A., Boucias, D.G. (2007). Morphological and molecular characterization of a *Hirsutella* species infecting the Asian citrus psyllid, *Diaphorina citri* Kuwayama (Hemiptera: Psyllidae), in Florida. *J Invertebr Pathol* 95, 101-109.
- Meyer, J.M., Hoy, M.A., Boucias, D.G. (2008). Isolation and characterization of an *Isaria fumosorosea* isolate infecting the Asian citrus psyllid in Florida. *J Invertebr Pathol* 99, 96-102.
- **Michaud, J. P. (2004).** Natural mortality of Asian citrus psyllid (Homoptera: Psyllidae) in central *Florida*. *Biol. Control* 29, 260-269.
- **Michaud, J.P. & Olsen L.E. (2004).** Suitability of Asian citrus psyllid, *Diaphorina citri*, as prey for ladybeetles. *BioControl* 49, 417–431.
- **Michaud, J.P. (2001).** Numerical response of *Olla v-nigrum* (Coleoptera: Coccinellidae) to infestations of Asian citrus psyllid (Hemiptera: Psyllidae) in Florida. *Florida Entomologist* 84(4), 608-612.
- Michaud, J.P. (2002). Biological control of Asian citrus psyllid, *Diaphorina citri* (Hemiptera: Psyllidae) in Florida: a preliminary report. *Entomological News* 113, 216-222.
- Milosavljević, I., et al. (2017). Biocontrol program targets Asian citrus psyllid in California's urban areas. Review article. CALIFORNIA AGRICULTURE 71 (3), 169-177. http://calag.ucanr.edu
- **Miranda, I.; Baños, H.; Martínez, M. de los A.; Alemán, J. (2008).** Modelo teórico de la interacción de *Diaphorina citri* Kuwayana (Hemiptera: Psyllidae) con sus enemigos naturales. *Rev. Protección Veg.* 23(2), 126130.
- **Moner, J.P. (2000).** Consideraciones sobre el control del piojo rojo de California, *Aonidiella aurantii* (Maskell). Comunitat Valenciana Agraria, 16, 16-19.
- Monzó Ferrer, César & Arevalo, H & Jones, Moneen & Vanaclocha, Pilar & D. Croxton, Scott & Qureshi, Jawwad & Stansly, Philip. (2015). Sampling Methods for Detection and Monitoring of the Asian Citrus Psyllid (Hemiptera: Psyllidae). *Environmental Entomology* (44), 9p.
- Monzo, C., Qureshi, J. A., & Stansly, P. A. (2014). Insecticide sprays, natural enemy assemblages and predation on Asian citrus psyllid, Diaphorina citri (Hemiptera: Psyllidae). Bulletin of entomological research, 104(5), 576-585.
- Monzó, C., Urbaneja, A. & Tena, A. (2015). Los psílidos Diaphorina citri y Trioza erytreae como vectores de la enfermedad de cítricos Huanglongbing (HLB): reciente detección de T. erytreae en la Península Ibérica. Boletín SEEA (1), 29-37.
- Murillo-Cuevas, F.D., Cabrera-Mireles, H., Villanueva-Jiménez, J.A., Díaz-Zorrilla, U.A. (2010). Enemigos naturales de *Diaphorina citri* (Hemiptera: Psillidae) en la región centro de Veracruz. 1er simposio Nacional sobre investigación para el manejo del psílido asiático de los cítricos y el Huanglongbing en México. INIFAP.
- Navarrete, B., McAuslane, H., Deyrup, M., Peña, J.E. (2013). Ants (Hymenoptera: Formicidae) associated with *Diaphorina citri* (Hemiptera: Liviidae) and their role in its biological control. Fla Entomol 96, 590–7.





LIFE Citrus


- Navarro, C.; Pastor, M.T., Ferragut, F.J., García Marí, F. (2008). Trips (Thysanoptera) asociados a parcelas de cítricos en la Comunidad Valenciana: abundancia, evolución estacional y distribución espacial; Boletín de sanidad vegetal. Plagas, 34 (1), 53-64.
- **Padulla, L. F. L., Alves, S. B. (2009).** Susceptibilidade de ninfas de *Diaphorina citri* a fungos entomopatogenicos. *Arquivos do Instituto Biologico* 76, 297-302.
- Palomares-Pérez, M., et al. (2016). Aspectos Biológicos y capacidad de depredación de *Exochomus marginipennis* (LeConte) (Coleoptera: Coccinellidae) sobre *Diaphorina citri* Kuwayama (Hemiptera: Liviidae). *Chilean J. Agric. Anim. Sci.*, ex *Agro-Ciencia* 32(2), 102-109.
- Pekas, A., Aguilar, A., Tena, A. y Garcia-Marí, F. (2010). Influence of host size on parasitism by *Aphytis chrysomphali* and *A. melinus* (Hymenoptera: Aphelinidae) in Mediterranean populations of California red scale Aonidiella aurantii (Hemiptera: Diaspididae). Biological Control, 55: 132-140.
- Perez-Rodriguez, J., Kruger, K., Pérez-Hedo, M., Ruiz-Rivero, O., Urbaneja, A. & Tena, A. (2019). Classical biological control of the African citrus psyllid Trioza erytreae, a major threat to the European citrus industry. *Scientific Reports*. 9 (1). 10.1038/s41598-019-45294-w.
- **Phytoma (2019).** PSILA AFRICANA DE LOS CÍTRICOS (*Trioza erythreae*). Aviso de plagas. Disponible en https://www.phytoma.com/sanidad-vegetal/avisos-de-plagas/psila-africana-de-los-citricos-trioza-erythreae
- Pluke, R.W.H., Escribano, A., Michaud, J. P. & P. A. Stansly. (2005). Potential impact of lady beetles on *Diaphorina citri* (Homoptera: Psyllidae) in Puerto Rico. Fla. Entomol. 88: 123–128.
- Porcuna-Coto, J.L.; Gaude-Soriano, M.I., Castejón de Romero, P.; Domínguez-Gento, A. (2010). Guía de Agricultura Ecológica de Cítricos. Federación de Cooperativas Agrarias de la Comunidad Valenciana (FECOAV). Guías de Agricultura Ecológica del Proyecto mayas. Valencia.
- Postali, P. J. R., Spotti, L. J. R., Gómez, T. M. L., Nava, D. E., Branco, P. P. E. (2010). Bioecologia do vetor *Diaphorina citri* e transmissão de bactérias associadas ao Huanglongbing. *Citrus Research & Technology, Cordeirópolis*, Sao Paulo, Brasil. 31(1), 37-51.
- **Preza Durán, A. (2011).** Enemigos naturales de *Diaphorina citri* (Kuwayama) (Hemíptera: Psyllidae) en tres sitios del estado de Veracruz. Presentado en la Facultad de Ciencias Agrícolas de la Universidad Veracruzana, diciembre 2011, MX. Tesis Ing. Agrónomo. 63 pp.
- **Qureshi J. A. and Stansly P. A. (2008).** Rate, placement and timing of aldicarb applications to control Asian citrus psyllid, *Diaphorina citri* Kuwayama (Hemiptera: Psyllidae), in oranges. *Pest Manag Sci* 64, 1159–1169.
- Qureshi, J. A. & Stansly, P.A. (2008). Rate, placement and timing of aldicarb applications to control Asian citrus psyllid, *Diaphorina citri* Kuwayama (Hemiptera: Psyllidae), in oranges. *Pest Manag Sci* 64, 1159–1169 (2008) DOI: 10.1002/ps.
- Qureshi, J. A., & Stansly, P. A. (2009). Exclusion techniques reveal significant biotic mortality suffered by Asian citrus psyllid Diaphorina citri (Hemiptera: Psyllidae) populations in Florida citrus. Biological Control, 50(2), 129-136.






trus

- Qureshi, J. A., Kostyk, B. C., & Stansly, P. A. (2014). Insecticidal suppression of Asian citrus psyllid *Diaphorina citri* (Hemiptera: Liviidae) vector of huanglongbing pathogens. PloS one, 9(12).
- Rae, D.J., Liang, W.G., Watson, D.M., Beattie, G.A.C. and Huang, M. D. (1997). Evaluation of petroleum spray oils for control of the Asian citrus psylla, *Diaphorina citri* (Kuwayama) (Hemiptera: Psyllidae), in China. *International Journal of Pest Management*, 43(1), 71-75.
- Raygoza, J. (2010). Effects of organic production on Diaphorina citri dynamics of and nutrient absorption of citrus trees. Master's thesis, Texas A&M University-Kingsville.
- Reyes, M. R. (2006). El psílido asiático de los cítricos *Diaphorina citri* Kuwayama (Homoptera: Psyllidae), nueva plaga del limón pérsico *Citrus latifolia* Tanaka en El Salvador. *MAG- FRUTALES*. El Salvador. P. 20.
- Reyes-Rosas, M.A., López-Arroyo, J. I., Loera-Gallardo, J. (2009). Presencia de hongo entomopatógeno del psílido asiático de los cítricos *Diaphorina citri*, en Río Bravo, Tam. p. 420-424. XXVII Congreso Nacional de Control Biológico, Sociedad Mexicana de Control Biológico, Villa Hermosa, Tab., Mexico.
- Rivero-Aragon, A. & H. Grillo-Ravelo. (2000). Natural enemies of *Diaphorina citri* Kuwayama (Homoptera: Psyllidae) in the central region of Cuba. Centro-Agricola 27 (3): 87–88 (Abstract only).
- Rizza, A., Hernández-Suárez, E., Perera, S., Quinto, J., Hervalejo, A., Siverio, E., Arenas-Arenas, F.J. (2019). Evaluación de la eficacia de estrategias de manejo químico para el control de *Trioza erytreae* (*Hemiptera: Iríozidae*) en España. Levante Agrícola (2do Trimestre), 65-70.
- Rohrig, E., Shirk, P.D., Hall, D.G., Stansly, P.A. (2011). Larval development of Diaphorencyrtus aligarhensis (Hymenoptera: Encyrtidae), an endoparasitoid of Diaphorina citri (Hemiptera: Psyllidae). Ann Entomol Soc Am 10, 50–8.
- **Samway, M. J. (1987).** Weather and monitoring the abundance of the adult citrus psylla, Trioza erytzeae (Del Guercio) (Horn., Triozidae). J. Appl. Ent. 103, 502-508.
- **Samway, M. J. (1987a).** Phototactic response of *Trioza erytreae* (Del Guercio) (Hemiptera: Triozidae) to yellow-coloured surfaces, and an attempt at commercial suppression using yellow barriers and trap tres. Bull. ent. Res., 77, 91-98.
- Samways, M. & Grech, N. (1986). Assessment of the fungus *Cladosporium oxysporum* (Berk. and Curt.) as a potential biocontrol agent against certain homoptera. Agriculture, *Ecosystems & Environment*, 15 (4), 231–239.
- **Samways, M.J. (1984).** Biology and economic value of the scale predator *Chilocorus nigritis* (F) (Coccinellidae). *Biocontrol News Information* 5, 91–105.
- San Andrés, V., Pérez-Panades, J., Carbonell, E.A., Castañera, P. y Urbaneja, A. (2009). Effects of post-teneral nutrition and Ginger root oil exposure on longevity and mortality in bait treatments of sterile male Ceratitis capitata. Entomol. Exp. Appl. 132, 256-263.
- Sandoval-Rincón, J. A., Curti-Díaz, S. A., Díaz-Zorrilla, U. A., Medina-Urrutia, V. M., Robles-González, M. M. (2010). Alternativas para el manejo del psílido asiático de los cítricos (*Diaphorina citri* Kuwayama). 1er Simposio Nacional sobre





- Investigación para el Manejo del Psílido Asiático de los Críticos y el Huanglongbing en México. Monterrey, N.L., Méx, 154-173.
- Shafee, S.M., Alam, S.M., Agarwal, M.M. (1973). Taxonomic survey of encyrtid parasites (Hymenoptera Encyrtidae) in India. In: Alam, S.M. (Ed.), Aligarh Muslim University Publication (Zoological Series) on Indian Insect Types, Aligarh, India, 91–93.
- **Siscaro, G. Longo, S. y Lizzio, S. (1999).** Ruolo degli entomofagi di *Aonidiella aurantii* (Maskell) (Homoptera: Diaspididae) in agrumeti siciliani. Phytophaga, 9, 41-52.
- **Skelley, L. H., Hoy, M. A. (2004).** *A. synchronous* rearing method for the Asian citrus psyllid and its parasitoids in quarantine. *Biol. Control* 29, 14-23.
- Sohail, A., Nisar, A., and Rashad, R.K. (2004). Studies on Population Dynamics and Chemical Control of Citrus Psylla, *Diaphorina Citri*. Int. J. Agri. Biol., 6(6), 970-973.
- **Sorribas, J. (2011).** Biological control of California red scale, *Aonidiella aurantii* (Hemiptera: Diaspididae): spatial and temporal distribution of natural enemies, parasitism levels and climate effects. PhD Thesis. Departamento de Ecosistemas Agroforestales. Universidad Politécnica de Valencia. 196 pp.
- **Sorribas, J. y Garcia-Marí, F. (2010).** Comparative efficacy of different combinations of natural enemies for the biological control of California red scale in citrus groves. Biological Control, 55, 42-48.
- **Stansly, P.A. (2010).** Psyllid Management: Tactics and Timing. Conference. Extension: Institute of Food and Agricultural Science (IFAS). University of Florida.
- Stansly, P.A., Qureshi, J. A., Stelinski, L. L. and Rogers, M. E. (2019). 2018–2019 Florida Citrus Production Guide: Asian Citrus Psyllid and Citrus Leafminer. Extension: Institute of Food and Agricultural Science (IFAS). University of Florida.
- Subandiyah, S., Nikoh, N., Sato, H., Wagiman, F., Tsuyumu, S., Fukatsu, T. (2000). Isolation and characterization of two entomopathogenic fungi attacking Diaphorina citri (Homoptera, Psylloidea) in Indonesia. *Mycoscience*, 41(5), 509-513.
- **Tamesse, J.L. (2009).** Key for identification of the Hymenopteran parasitoids of the African citrus psylla *Trioza erytreae* Del Guercio (Hemiptera: Triozidae) in Cameroon. *African Journal of Agricultural Research*, 4 (1), 85-91.
- Tiwari, S., Mann, R.S., Rogers, M.E., & Stelinski, L.L. (2011). Insecticide resistance in field populations of Asian citrus psyllid in Florida. Pest management science, 67(10), 12581268.
- **Tsai, J.H & Liu, Y.J. (2000).** Biology of *Diaphorina citri (Homoptera: Psyllidae)* on Four Host Plants. J. Econ. Entomol., 93(6), 1721-1725.
- **Urbaneja, A., Catalán, J., Tena, A., & Jacas, J. A. (2016).** Gestión integrada de plagas de cítricos. http://gipcitricos.ivia.es
- Urbaneja, A., García-Marí, F., Tortosa, D., Navarro, C., Vanaclocha, P., Vargues, L. y Castañera, P. (2006). Influence of ground predators on the survival of the Mediterranean fruit fly pupae, *Ceratitis capitata*, in Spanish citrus orchards. BioControl 51, 611-626.





Citrus

- Urbaneja, A., Ripollés, JL., Abad, R., Calvo, J., Vanaclocha, P., Tortosa, D., Jacas, J.A. y Castañera, P. (2005). Importancia de los artrópodos depredadores de insectos y ácaros en España. Boletín de Sanidad Vegetal de Plagas, 31, 209-223.
- **Urbaneja-Bernat, P., et al. (2019).** Host range testing of *Tamarixia dryi* (Hymenoptera: Eulophidae) sourced from South Africa for classical biological control of Trioza erytreae (Hemiptera: Psyllidae) in Europe. Biological Control. https://doi.org/10.1016/j.biocontrol.2019.04.018.
- US-EPA (2015). DRAFT Clover HI amendment 10T20T15. Record Card of ASSAIL® 70WP Insecticide. Office of Chemical Safety and Pollution Prevention. United States Environmental Protection Agency. Washington, US.
- Vacas, S., Alfaro, C., Navarro-Llopis, V. y Primo, J. (2009). The first account of the mating disruption technique for the control of California red scale, *Aonidiella aurantii* Maskell (Homoptera: Diaspididae) using new biodegradable dispensers.
 Bulletin of Entomological Research, 99, 415-423.
- Vacas, S., Alfaro, C., Navarro-Llopis, V. y Primo, J. (2010). Mating disruption of California red scale, *Aonidiella aurantii* Maskell (Homoptera: Diaspididae), using biodegradable mesoporous pheromone dispensers. Pest Management Science, 66, 745-751.
- Vacas, S., Alfaro, C., Primo, J. et al. (2015). Deployment of mating disruption dispensers before and after first seasonal male flights for the control of Aonidiella aurantii in citrus. J Pest Sci 88, 321–329 (2015). https://doi.org/10.1007/s10340-014-0623-1.
- Vacas, S., Vanaclocha, P., Alfaro, C., Primo, J., Verdú, M.J., Urbaneja, A. y NavarroLlopis, V. (2012). Mating disruption for the control of *Aonidiella aurantii* Maskell (Hemiptera: Diaspididae) may contribute to increased effectiveness of natural enemies. Pest Management Science, 68(1), 142–148.
- Van den Berg M, Deacon VE, Fourie CJ et al (1987). Predators of the citrus psylla, *Trioza erytreae* (Hemiptera: Triozidae), in the Lowveld and Rustenburg areas of Transvaal. *Phytophylactica* 19, 285-289.
- Van der Merwe, C. P. (1923). The citrus psylla (*Trioza merwei*, Pettey). J. Dept. Agric., Union S. Afr., Pretoria. Gov. Print. Station. Off. Repr.
- Vanaclocha, P. (2012). Gestión integrada del piojo rojo de California, Aonidiella aurantii (Maskell) (Hemiptera: Diaspididae): Mejora de su control biológico.
 Departament de Ciències Agraries i del Medi Natural. Universitat Jaume I. 202 pp.
- Viraktamath, C. A., & Bhumannavar, B. X. (2002). Biology, ecology and management of *Diaphorina citri* Kuwayama (Hemiptera: Psyllidae). Pest management in Horticultural Ecosystems 7, 1-27.
- **Waterston, J. (1922).** On the chalcidoid parasites of psyllids (Hemiptera, Homoptera). *Bulletin of Entomological Research*, 13, 41-58.
- **Weathersbee & McKenzie (2005).** Effect of a Neem biopesticide on repellency, mortality, oviposition and development of *Diaphorina citri* (*Homoptera: Psyllidae*). *Florida Entomologist* 88(4), 401-407.





- trus
- **Welch K.D., Harwood J.D. (2014).** Temporal dynamics of natural enemy-pest interactions in a changing environment. Biological Control 75, 18-27.
- Wortmann G.B., Schafer, E. (1977). The control of sucking insects with particular reference to citrus psylla (Trioza erytreae Del G.) by means of a soil applied systemic insecticide. *Citrus and Subtropical Fruit Journal* 520, 14-16.
- Xie, P.H., C. Su, and Z. G. Lin, Z.G. (1988). A preliminary study on an entomogenous fungus (*Verticillium lecanii*) of *Diaphorina citri* Kuwayama (Hom.: Psyllidae). *Chin. J. Biol. Control.* 4, 92.
- Yang, Y, M. Huang, G. Andrew, C. Beattie, Y. Xia, G. Ouyang, and J. Xiong. (2006). Distribution, biology, ecology and control of the psyllid Diaphorina citri Kuwayama, a major pest of citrus: A status report for China. International Journal of Pest Management. 52 (4), 343-352.
- Yoo, H.J.S., Holway, D.A. (2011). Context-dependence in an ant— aphid mutualism: Direct effects of tending intensity on aphid performance. *Ecol Entomol* 36, 450–8.
- **Zhang et al. (2015).** A novel use of predatory mites for dissemination of fungal pathogen for insect biocontrol: The case of *Amblyseius swirskii* and *Neoseiulus cucumeris* (Phytoseiidae) as vectors of *Beauveria bassiana* against *Diaphorina citri* (Psyllidae). Systematic & Applied Acarology 20(2), 177–187.





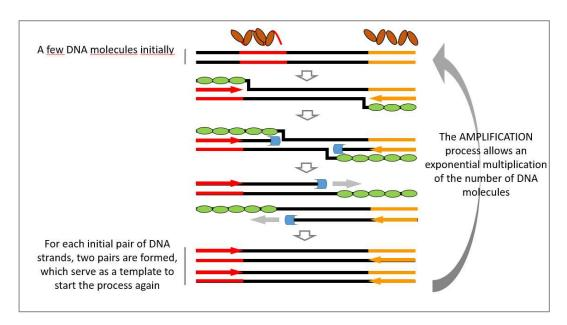
7. Development of HLB identification kit

Objective if Action C.2

To develop a diagnostic protocol for HLB, with a first part containing a kit for on-site detection, together with a simple instruction manual, and a second part for laboratory analysis.

Basis of the techniques

The protocol is based on amplification techniques, in which a few molecules of the target DNA (from bacteria of the genus 'Candidatus Liberibacter' spp. associated with HLB) are used to achieve an exponential increase in their number. And by means of a fluorescent signalling system they can be detected in real time, as the amplification takes place.



Part One of the Protocol. On-site diagnostic detection kit

Real-time Recombinase Polymerase Amplification Technique (real time RPA)

The advantages of this technique over real time PCR are:

- amplification occurs at temperatures below 40°C, so the equipment required is not as expensive as that for a PCR protocol
- the reaction is very fast, and a detection response can be obtained within 20 minutes
- no DNA extraction and purification is required

This makes it ideal as an on-site detection technique.



Part Two of the Protocol. Laboratory analysis

Real-time Polymerase Chain Reaction (Real-time PCR), in duplex format

The advantages of this technique over the previous one (RPA) are:

- the sensitivity is higher
- allows the determination of the species detected

It is the suitable technique for confirmatory analysis in laboratory.

Format of the on-site detection device

Equipment: portable fluorometer, small size, which can be taken to the field. Consumables: small tubes with a mixture of reagents, available for use with plant extracts prepared on site in a simple manner

Protocol for using the detection kit

The following figure summarizes the procedure for the analysis of samples in the field.

