## Plant and Pest Guide Los Angeles State Historic Park

Cheryl Wilen, Ph.D. Monica Dimson

2016

## Plant and Pest Guide Los Angeles State Historic Park



### Plant and Pest Guide

#### Los Angeles State Historic Park

This guide for the Los Angeles State Historic Park is intended to help the Park staff identify common diseases and pests that could infect or feed on the plants found at the park. Plants should be monitored on a regular basis so that problems can be addressed before they spread. Park staff should refer to this guide and other appropriate resources to help them implement the Park's Integrated Pest Management (IPM) policy.

This pest identification guidebook was developed with the support from Metabolic Studio of Los Angeles and the cooperation of the staff at Los Angeles State Historic Park.

#### Cheryl Wilen, Ph.D.

Area Integrated Pest Management Advisor University of California Cooperative Extension and UC Statewide IPM Program

#### **Monica Dimson**

Staff Research Associate
University of California Cooperative Extension

#### Printed March 2016

Photos in this guide are attributed to the author(s) and affiliation cited in each photo caption. University of California does not take credit for the photos used in this guide unless specifically stated. Photos in this guide are used with permission of the authors, under public domain, or licensed under one of the following Creative Commons licenses: CC BY-SA 2.0 (creativecommons.org/licenses/by-sa/2.0/deed.en), CC BY-SA 2.5 (creativecommons.org/licenses/by-sa/2.5), CC BY-NC 3.0 (creativecommons.org/licenses/by-nc/3.0), or CC BY-NC-SA 3.0 (creativecommons.org/licenses/by-nc-sa/3.0). SelecTree photos accessed at selectree.calpoly.edu.

The University of California, Division of Agriculture and Natural Resources (UC ANR) prohibits discrimination against or harassment of any person in any of its programs or activities on the basis of race, color, national origin, religion, sex, gender, gender expression, gender identity, pregnancy (which includes pregnancy, childbirth, and medical conditions related to pregnancy or childbirth), physical or mental disability, medical condition (cancer-related or genetic characteristics), genetic information (including family medical history), ancestry, marital status, age, sexual orientation, citizenship, status as a protected veteran or service in the uniformed services (as defined by the Uniformed Services Employment and Reemployment Rights Act of 1994 [USERRA]), as well as state military and naval service.

UC ANR policy prohibits retaliation against any employee or person in any of its programs or activities for bringing a complaint of discrimination or harassment. UC ANR policy also prohibits retaliation against a person who assists someone with a complaint of discrimination or harassment, or participates in any manner in an investigation or resolution of a complaint of discrimination or harassment. Retaliation includes threats, intimidation, reprisals, and/or adverse actions related to any of its programs or activities.

UC ANR is an Equal Opportunity/Affirmative Action Employer. All qualified applicants will receive consideration for employment and/or participation in any of its programs or activities without regard to race, color, religion, sex, national origin, disability, age or protected veteran status.

University policy is intended to be consistent with the provisions of applicable State and Federal laws.

Inquiries regarding the University's equal employment opportunity policies may be directed to: John I. Sims, Affirmative Action Compliance Officer and Title IX Officer, University of California, Agriculture and Natural Resources, 2801 Second Street, Davis, CA 95618, (530) 750-1397. Email: jsims@ucanr.edu. Website: http://ucanr.edu/sites/anrstaff/Diversity/Affirmative\_Action/.









## Table of Contents

Plant Profiles		Shrubs	
Grasses		Coyote Bush	
Small Fescue	2	Mulefat	
Hook Three Awn		San Diego Sunflower	
Rye Grass		Butterfly Bush	
Idaho Fescue		Natal Plum	
Mokelumne Western Fescue		Wild Lilac	
Molate Red Fescue		Blue Mountain Lilac	
California Barley		Sageleaf Rockrose	
Rio Creeping Wildrye		Pink Rockrose	
Coast Range Melic		California Buckwheat	
Deergrass		Golden Yarrow	
Switchgrass		Yellow Cranesbill	
		Flannel Bush	
Forbs		Miniature Gardenia	
Chinese Houses		Toyon	
Dwarf Goldfields		Mission Red Monkey Flower	
Stinging Lupine		Pacific Wax Myrtle	
California Poppy		Dwarf Myrtle	
Silver Licorice Plant		Prickly Pear	
Japanese Honeysuckle		Sweet Fragrant Olive	
White Yarrow		Winterborn Philodendron	
Deerweed		Silver Plectranthus	
Yerba Mansa		California Coffee Berry	
Tall Sagebrush		Yeddo Hawthorn	67
Beach Evening Primrose		Sugar Bush	
Tropicanna Gold Canna		Catalina Currant	
Red Valerian		Yellow Lady Banks Rose	
Tickseed		Upright Rosemary	
Purple Reed Stem Orchid		White Sage	
Route 66 California Fuchsia		Germander Sage	
Evening Primrose		Creeping Sage	
Blue-Eyed Grass		Mexican Marigold	77
Purple Wandering Jew	29	Star Jasmine	78
Palms		Succulents	
Mediterranean Fan Palm	31	Blue Fox Tail Agave	8
Dwarf Palmetto	32	Dasylirion Agave	
Reeds, Rushes, & Sedges		Coastal Agave	
Papyrus	34	Sunrise Tequila Agave	
Common Cattail		Octopus Agave	
Cape Rush		Bauer's Dracaena Palm	
Spiny Rush		Giant Chalk Dudleya	
California Gray rush		Our Lady's Candle	
Basket Rush		Soft Leaf Yucca	
Berkeley Sedge		Trees	
San Diego Sedge			0.7
Foothill Sedge		White Alder Marina Strawberry Tree	
Flax Lily		Incense Cedar	
New Zealand Flax		Eastern Redbud	
TON Ecularia Flux			
		Western Redbud	10

## Table of Contents

Rustleaf Fig	106	Invertebrates	
Jacaranda		Agave snout weevil	175
California Walnut		Alder flea beetle	
Goldenrain Tree	111	Ants	177
Fruitless White Mulberry	113	Aphids	178
Fruitless Olive	115	Asian citrus psyllid (ACP)	
California Sycamore	117	Billbugs	
Fremont Cottonwood	120	Canna leaf roller	
Fruiting Pomegranate	123	Citrus leafminer	182
Coast Live Oak	126	Codling moth	183
Cork Oak	129	Flatheaded borers	
Willow	131	Foliage-feeding caterpillars	185
Blue Elderberry	134	Gall and blister mites	
California Pepper	136	Glassy-winged sharpshooter (GWSS)	
Tipu Tree	138	Goldspotted oak borer (GSOB)	
California Bay	140	Grasshoppers	
		Leadcable borer	
		Leaffooted bug	
Pest Photos		Leafhoppers	
Diseases		Mealybugs	
Alternaria diseases	1.4.4	Mountain pine beetle	
Anthracnose		Olive psyllid	
Armillaria root rot		Peppertree psyllid	
Bacterial blight		Polyphagous shot hole borer (PSHB)	
Black spot		Poplar and willow borer	
Botrytis blight		Scales	
Collar rot		Snails and slugs	
Cordyline slime flux		Spider mite	
Crown gall		Sycamore borer	
Damping-off disease		Thrips	
Deep bark canker		Tipu psyllid	
Dollar spot		Treehoppers	
Dry pocket rot		Western conifer seed bug	
Ergot		Western oak bark beetle	
Fire blight		Western sycamore lace bug	
Head smut		White grubs	
Heart rot		Whitefly	
		Willow leaf gall sawfly	
Leaf spot diseases Nectria canker			
Oleander leaf scorch		Nematodes	
		Root knot nematodes	212
Phytophthora root and crown rot		Vertebrates	
Powdery mildew		Deer mouse	213
Pythium blight		Ground squirrel	
Red thread		Pocket gopher	
Rust		Rabbits	
Take-all disease		Rats	
Thousand cankers disease		Voles	
Tobacco mosaic virus		Weeds	
Twig dieback and trunk cankers			21/
Verticillium wilt	1/3	Red brome	219

Wetwood.....

# Plant Profiles Grasses

#### **SMALL FESCUE**

#### Vulpia microstachys

PLANT TYPE	Annual grass
PLANT SIZE	6-30 inches tall
CARE	Full sun; low-medium water needs; prefers thin, low-nutrient, sandy soils

#### **POSSIBLE PESTS**

#### Red brome, Bromus rubens

IMPACT Invasive weed that competes with establishment of

small fescue. Requires less water than most native

grasses to germinate.

MANAGEMENT Mow or hand remove red brome in early spring
OPTIONS before it flowers. Repeated moving (every 3 week

before it flowers. Repeated mowing (every 3 weeks) can reduce seed production. Dispose of plant material properly in order to prevent new infestations. Red brome is most vulnerable to herbicide application in

the seedling stage.

» photos on page 219



Small fescue. Photo: Keir Morse.

#### **HOOK THREE AWN**

Aristida ternipes var. hamulosa

PLANT TYPE	Perennial grass
PLANT SIZE	1-3 feet tall
CARE	Full sun; low water needs

#### **POSSIBLE PESTS**

No known major pest problems



Hook three awn. Photo: Keir Morse.

#### **RYE GRASS**

### Elymus condensatus 'Canyon Prince'

PLANT TYPE	Perennial evergreen grass
PLANT SIZE	2-3 feet tall by 3-4 feet wide
CARE	Full sun; low water needs—occasional watering needed, but overwatering will cause plant to wilt

#### **POSSIBLE PESTS**

No known major pest problems



Rye grass. Photo: Steve Matson.

#### **IDAHO FESCUE**

#### Festuca idahoensis

PLANT TYPE	Perennial evergreen grass
PLANT SIZE	1 foot tall with 18-24 inch flower stems
CARE	Full sun to light shade; low water needs—does not tolerate flooding, so do not overwater

#### **POSSIBLE PESTS**

#### **Grasshoppers** (multiple species)

IMPACT Generalist feeders that consume plant leaves and

flowers. Damage is usually limited to early summer.

MANAGEMENT ]
OPTIONS

Major grasshopper infestations are difficult to manage once the insects have invaded an area. If severe grasshopper activity is anticipated (e.g. during years of grasshopper migration), baits or trap crops can be used around the perimeter of an area to protect species of concern. Small grasshopper nymphs are easier to control than larger nymphs or adults, so treatments are best applied earlier in the season. See ipm.ucanr.edu/pmg/pestnotes/pn74103.html.

» photos on page 189

#### Damping-off disease (caused by Rhizoctonia and Pythium fungi)

IMPACT Infection by these diseases may cause: seeds to decay

before emerging; young plants to rot or partially rot near the soil surface, causing plants to fall or remain stunted before dying; infection at the root tips of

young plants that progresses up the stem.

MANAGEMENT OPTIONS

Damping-off is promoted by overwatering or poor soil drainage. Proper irrigation and soil aeration will help reduce susceptibility of young plants to infection. Excessive fertilization that injures seedlings or causes soft growth may also increase vulnerability to damping-off disease. See ipm.ucanr.edu/pmg/pestnotes/pn74132.html.

» photos on page 153

CONTINUED ON NEXT PAGE »





Idaho fescue. Photos: Keir Morse.

#### PESTS OF IDAHO FESCUE, CONTINUED

#### Deer mouse, Peromyscus maniculatus

**IMPACT** 

Vector of hantavirus.

MANAGEMENT OPTIONS Reduce protective vegetative cover, including overgrown shrubs, hedges, and weeds. Exclude deer mice from shelters and other structures by sealing openings larger than ¼ inch. Make sure that the material is rodent-proof, or mice will simply gnaw through the plug. See ipm.ucanr.edu/pmg/pestnotes/pn74161.html.

» photos on page 213

#### Voles, Microtus spp.

**IMPACT** 

Feed on garden, turf, and landscape plantings. May carry infectious pathogens and parasites.

MANAGEMENT OPTIONS

Voles prefer the cover of dense vegetation. Reducing protective vegetative cover can make it easier to detect or discourage moles from inhabiting an area. Protect young trees and ornamentals with physical barriers such as wire mesh, sheet metal, hardware cloth, or heavy plastic. Concentrated populations in smaller areas can be managed by trapping. See ipm. ucanr.edu/pmg/pestnotes/pn7439.html.

#### **MOKELUMNE WESTERN FESCUE**

Festuca occidentalis

PLANT TYPE	Perennial grass (summer dormant)
PLANT SIZE	3 feet tall by 2 feet wide
CARE	Part sun to part shade; requires moderate to occasional watering (every 2-4 weeks)

#### **POSSIBLE PESTS**

No known major pest problems



Mokelumne western fescue. Photo: Steve Matson.

#### **MOLATE RED FESCUE**

Festuca rubra

PLANT TYPE	Perennial grass
PLANT SIZE	12-18 inches tall; spreading growth habit
CARE	Full sun to partial shade; low water needs

#### **POSSIBLE PESTS**

#### Billbugs, Sphenophorus spp.

IMPACT Larvae feed on stem and crown, then may move

down to roots. Feeding evidenced by piles of fine frass

on the soil surface at the base of turfgrass plants.

MANAGEMENT OPTIONS

There are presently no curative treatments for billbug grubs. Preventative treatments need to be applied before eggs are laid and damage is detected. Sufficient irrigation may also help to prevent infestations, as drought-stress increases vulnerability. See ipm.ucanr. edu/PMG/r785300411.html.

» photos on page 180

CONTINUED ON NEXT PAGE »



Molate red fescue. Photo: Vernon Smith.

#### PESTS OF MOLATE RED FESCUE, CONTINUED

#### White grubs, Cyclocephala spp.

IMPACT Larvae feed or

Larvae feed on turfgrass roots, resulting in irregular dead patches of turf. Vertebrate predators (e.g. raccoons, skunks, coyotes) may dig up turf in search of grubs. Damage usually becomes apparent in late summer to fall.

MANAGEMENT OPTIONS

While symptoms resemble drought stress, damage will persist despite sufficient irrigation. Certain pathogenic nematodes can provide effective control of white grubs in late summer. If treating with chemical pesticides, timing is crucial. Depending on the treatment, applications are most effective either before adults lay eggs or when grubs are in the early instar stage. See ipm. ucanr.edu/PMG/r785301311.html.

» photos on page 209

#### Dollar spot (caused by Sclerotinia homeocarpa, Lanzia spp., Moellerodiscus spp.)

IMPACT Affected turf appears in small, circular patches. Leaves appear water-soaked, then turn brown,

often with a reddish band across the leaf. Necrosis occurs on the outer edges of the leaf blades.

Lesions often have a distinctive "hourglass" shape.

MANAGEMENT OPTIONS

Symptoms commonly appear in spring and fall. Disease is favored by moderate temperatures and high relative humidity, excess thatch, water stress, and/or nitrogen deficiency. Aeration, proper fertilization, minimizing thatch, adjusting irrigation, and raising mowing height help to alleviate conditions favorable to the disease. Fungicides are available if conditions such as temperature and humidity cause symptoms to persist. See ipm.ucanr.edu/PMG/r785101111.html.

» photos on page 155

#### Pythium blight (caused by *Pythium* spp.)

IMPACT Foliar form of Pythi

Foliar form of *Pythium*, which may also cause damping-off disease. Causes small, roughly circular spots of blackened, withered, greasy-looking leaf blades. The blades tend to life flat, stick together, and then turn reddish brown.

MANAGEMENT OPTIONS

Development of Pythium blight is favored by high temperatures and high relative humidity. Excess nitrogen also appears to make grass more susceptible to the disease, so avoid applying high levels of nitrogen during hot, humid weather. Practices and conditions that increase susceptibility to Pythium blight also include overwatering, mowing wet grass, and poor soil aeration and water drainage. Fungicides are best used preventively or as soon as symptoms are first evident. See ipm.ucanr.edu/PMG/r785100711.html.

» photos on page 166

#### Red thread (caused by *Laetisaria fuciformis*)

IMPACT Kills turfgrass in 2 to 8-inch diameter patches, or occurs over larger areas without killing plants.

Disease can be identified by a pink web of fungal threads that bind leaves together, or by pink,

gelatinous fungal crusts projecting from infected leaves.

MANAGEMENT OPTIONS

While rare in southern California, Red thread may occur during extended periods of leaf wetness and mild air temperatures. Nitrogen deficiency is associated with infected plants. Providing proper irrigation and fertilization will help to reduce the impact of the disease. Fungicides are rarely necessary. See ipm.ucanr.edu/PMG/r785102011.html.

#### **CALIFORNIA BARLEY**

#### Hordeum brachyantherum ssp. californicum

PLANT TYPE	Perennial grass
PLANT SIZE	1-3 feet tall
CARE	Full sun; low-moderate water needs

#### **POSSIBLE PESTS**

#### Head smut (caused by *Ustilago bullata*)

IMPACT Reduced seedling establishment, dwarfed stems,

release of brown or black spore masses when plants

flower.

MANAGEMENT OPTIONS Preventive seed treatments and systemic fungicides

are available for controlling Head smut, but

management is not typically required outside of seed

and forage production.

» photos on page 159

#### Rust (caused by *Puccinia* spp., *Uromyces* spp.)

IMPACT Causes discolored leaves with small yellow spots and

reddish-brown to orange pustules on stems. Leaves

are killed and overall plant vigor is reduced.

MANAGEMENT OPTIONS

Favored by moderately warm, moist weather, rust can usually be managed by proper irrigation practices,

proper mowing, and fertilization (it is made more

severe by nitrogen deficiency).



A field of California barley. Photo: Zoya Akulova.

#### **RIO CREEPING WILDRYE**

Leymus triticoides 'Rio'

PLANT TYPE	Perennial grass
PLANT SIZE	1-4 feet tall
CARE	Moderate water needs; flood-tolerant

#### **POSSIBLE PESTS**

#### Ergot (caused by Claviceps purpurea)

IMPACT Produces bluish-black, elongated sclerfotia on grain

spikes. These sclerotia are toxic to humans and

animals.

MANAGEMENT OPTIONS Manage ergot by using clean seed or deep tillage to bury sclerotia at least 4 inches underground. No chemical treatments have been recommended for this

disease.

» photos on page 157

#### Take-all disease (caused by Gaeumannomyces graminis)

**IMPACT** The disease infects the root tissue of young plants,

which then appear yellowed, stunted, and produce

bleached seed heads after maturing too quickly.

MANAGEMENT OPTIONS

Good soil drainage, proper irrigation (infrequent and deep), and well-aerated soil can help discourage

disease development. If the disease persists, replanting a non-host species may be necessary.

» photos on page 169

#### **COAST RANGE MELIC**

Melica imperfecta

PLANT TYPE	Perennial grass
PLANT SIZE	1-3 feet tall by 2-3 feet wide
CARE	Sun to partial shade; low water needs (watering every 3-4 weeks)

#### **POSSIBLE PESTS**

No known major pest problems



Rio creeping wildrye. Photo: Annie Young Mathews, USDA.



Coast range melic. Photo: Keir Morse.

#### **DEERGRASS**

#### Muhlenbergia rigens

PLANT TYPE	Perennial grass
PLANT SIZE	5 feet tall by 3-6 feet wide
CARE	Sun to partial shade; low water needs

#### **POSSIBLE PESTS**

## Rabbits - Jackrabbit, *Lepus californicus*; Desert Cottontail, *Sylvilagus audubonii*; Brush Rabbit; *S. bachmani*

IMPACT ]	Rabbits may feed	on young Deergrass	until it has
----------	------------------	--------------------	--------------

become well established, which may take a year or

longer.

MANAGEMENT OPTIONS

Set up protective barriers around young plants until they have become more stablished. Bury the bottom of the barrier at least 6-10 inches into the ground. Bending a few inches of the bottom of the fence outward will also help deter rabbits from digging beneath it. If using chicken wire, use a mesh size of less than 1 inch to keep away young rabbits.

» photos on page 216



IMPACT Ground squirrels may feed on young Deergrass until

it has become well established, which may take a year

or longer.

MANAGEMENT OPTIONS

Exclusion of ground squirrels is difficult to achieve. If only a few plants require protection, barriers such as those used for rabbits (see above) may deter ground squirrels. However, baiting or fumigation may also be necessary to manage ground squirrels. See ipm.ucanr. edu/pmg/pestnotes/pn7438.html.



Deergrass. Photo: Zoya Akulova.

#### **SWITCHGRASS**

Panicum virgatum 'Heavy Metal'

PLANT TYPE	Perennial grass
PLANT SIZE	3-6 feet tall by 2-3 feet wide
CARE	Full to partial sun; low water needs—requires only occasional watering once established

#### **POSSIBLE PESTS**

#### Damping-off disease (caused by *Rhizoctonia* and *Pythium* fungi)

Infection by these diseases may cause: seeds to decay before emerging; young plants to rot or partially rot

near the soil surface, causing plants to fall or remain stunted before dying; infection at the root tips of

young plants that progresses up the stem.

MANAGEMENT OPTIONS

Damping-off is promoted by overwatering or poor soil drainage. Proper irrigation and soil aeration will help reduce susceptibility of young plants to infection. Excessive fertilization that injures seedlings or causes soft growth may also increase vulnerability to damping-off disease. See ipm.ucanr.edu/pmg/pestnotes/pn74132.html.





Switchgrass. Photo: Jeff McMillian.

#### Rust (caused by *Puccinia* spp., *Uromyces* spp.)

IMPACT Causes discolored leaves with small yellow spots and reddish-brown to orange pustules on stems.

Leaves are killed and overall plant vigor is reduced.

**MANAGEMENT** Favored by moderately warm, moist weather, rust can usually be managed by proper irrigation practices, proper mowing, and fertilization (it is made more severe by nitrogen deficiency).

» photos on page 168

#### Spider mite, Tetranychus spp.

**IMPACT** Feeding causes stippling (light dots) on leaves, which eventually turn yellow or red and drop off.

Large amounts of webbing may cover leaves and twigs.

MANAGEMENT OPTIONS

Damage is primarily of aesthetic concern and can be managed by providing adequate irrigation and managing dust. Outbreaks often follow applications of broad-spectrum insecticides for other pests; use these materials carefully, for they also kill natural predators that typically provide good control of spider mites. See ipm.ucanr.edu/pmg/pestnotes/pn7405.html.

# Plant Profiles Forbs

#### **CHINESE HOUSES**

#### Collinsia heterophylla

PLANT TYPE	Herbaceous annual
PLANT SIZE	1-2 feet tall
CARE	Full sun to light shade; moderate water needs—prefers moist, but well-drained soil

#### **POSSIBLE PESTS**

No known major pest problems



Flowers of Chinese houses. Photo: Robert Potts © California Academy of Sciences.

#### **DWARF GOLDFIELDS**

Lasthenia californica

PLANT TYPE	Herbaceous annual or perennial
PLANT SIZE	Less than 1 foot tall
CARE	Full sun; moderate water needs—may require regular watering (every 3-7 days)

#### **POSSIBLE PESTS**

No known major pest problems



Flowering Dwarf goldfields. Photo: Barry Breckling.

#### STINGING LUPINE

#### Lupinus hirsutissimus

PLANT TYPE	Herbaceous annual
PLANT SIZE	1-3 feet tall
CARE	Full sun; low water needs

#### **POSSIBLE PESTS**

No known major pest problems



Eschscholzia californica

PLANT TYPE	Herbaceous annual or perennial
PLANT SIZE	0.5-2 feet tall; low-spreading growth habit
CARE	Full sun; very low water needs—survives on rainfall once established; good drainage required



Flower of Stinging lupine. Photo: Keir Morse.

#### **POSSIBLE PESTS**

#### Aphids (multiple genera)

ipinias (marcipie genera

Feeding causes yellowed leaves, stunted shoots, and honeydew, which often turns black with sooty mold fungus. Certain species of aphid can transmit viruses from plant to plant. Damage is primarily aesthetic,

and aphids rarely kill a host plant.

MANAGEMENT OPTIONS

**IMPACT** 

Prune out infested areas and remove nearby weeds that may harbor aphids. Limit nitrogen fertilizer applications, as high levels of nitrogen favor aphid reproduction. Insecticides are rarely needed, as most plants can tolerate low to moderate levels of aphid activity. It may be necessary to manage honeydewfeeding ants, which sometimes protect aphids from natural predators. See ipm.ucanr.edu/pmg/pestnotes/pn7404.html.

» photos on page 178



California poppy. Photo: Jo-Ann Ordano © California Academy of Sciences.

CONTINUED ON NEXT PAGE »

#### PESTS OF CALIFORNIA POPPY, CONTINUED

#### Leafhoppers (multiple genera)

IMPACT Feeding causes stippled, pale, or brown leaves and curled or dead shoots. Some leafhopper species

secrete honeydew, which then encourages the growth of black sooty mold.

MANAGEMENT OPTIONS

Leafhoppers are extremely mobile and thus difficult to manage, but control is rarely needed. General natural predators often provide some control, and insecticidal soaps or narrow-range oil can be used to reduce high populations of leafhopper nymphs. No effective controls are recommended for adults. See ipm.ucanr.edu/pmg/garden/veges/pests/leafhopper.html.

» photos on page 192

#### Thrips, order *Thysanoptera*

**IMPACT** 

Feeding causes stippling, discolored flecking, or silvering of plant surfaces, accompanied by black flecks of frass. Damaged leaves become papery and distorted and drop prematurely. Flowers may develop dark streaks and spots, deform, or fail to open.

MANAGEMENT OPTIONS

If thrip management becomes necessary, an integrated program of natural enemies, good cultural practices, and the most selective or least-toxic insecticide should be adapted to fit the situation. Keep plants properly irrigated, avoid excessive applications of nitrogen fertilizer, and remove spent flowers and nearby weeds, which can harbor thrips. It can be very difficult to control thrips with insecticide, which is rarely warranted in landscape situations. However, if insecticide use becomes necessary, use a selective herbicide that will not harm natural enemies. Timing of application is also extremely important. See ipm.ucanr.edu/pmg/pestnotes/pn7429.html.

#### SILVER LICORICE PLANT

Helichrysum petiolare

PLANT TYPE	Herbaceous annual or perennial
PLANT SIZE	1-2 feet tall by 3-4 feet wide
CARE	Full to partial sun; low-moderate water needs

#### **POSSIBLE PESTS**

#### Aphids (multiple genera)

**IMPACT** Feeding causes yellowed leaves, stunted shoots, and

honeydew, which often turns black with sooty mold fungus. Certain species of aphid can transmit viruses from plant to plant. Damage is primarily aesthetic,

and aphids rarely kill a host plant.

MANAGEMENT OPTIONS

Prune out infested areas and remove nearby weeds that may harbor aphids. Limit nitrogen fertilizer applications, as high levels of nitrogen favor aphid reproduction. Insecticides are rarely needed, as most plants can tolerate low to moderate levels of aphid activity. It may be necessary to manage honeydewfeeding ants, which sometimes protect aphids from natural predators. See ipm.ucanr.edu/pmg/pestnotes/pn7404.html.

» photos on page 178



Foliage of Silver licorice plant. Photo: Joseph M. DiTomaso, UC Regents.

#### Powdery mildew (Podosphaera spp., Sphaerotheca spp.)

IMPACT White to gray powdery mycelium and spore growth forms on the leaves, flowers, fruits, and

shoots of infected plants.

MANAGEMENT OPTIONS

Powdery mildew is favored by shade and moderate temperatures. Planning for adequate sun, providing good air circulation, and avoiding excess fertilizer applications help prevent disease

development. See ipm.ucanr.edu/pmg/pestnotes/pn7494.html.

» photos on page 165

#### Thrips, order *Thysanoptera*

IMPACT Feeding causes stippling, discolored flecking, or silvering of plant surfaces, accompanied by black

flecks of frass. Damaged leaves become papery and distorted and drop prematurely. Flowers may

develop dark streaks and spots, deform, or fail to open.

MANAGEMENT OPTIONS

If thrip management becomes necessary, an integrated program of natural enemies, good cultural practices, and the most selective or least-toxic insecticide should be adapted to fit the situation. Keep plants properly irrigated, avoid excessive applications of nitrogen fertilizer, and remove spent flowers and nearby weeds, which can harbor thrips. It can be very difficult to control thrips with insecticide, which is rarely warranted in landscape situations. However, if insecticide use becomes necessary, use a selective herbicide that will not harm natural enemies. Timing of application is also extremely important. See ipm.ucanr.edu/pmg/pestnotes/pn7429.html.

#### JAPANESE HONEYSUCKLE

Lonicera japonica 'Halliana'

PLANT TYPE	Herbaceous perennial
PLANT SIZE	Vine: climbs to 15 feet or more; groundcover: 2 feet tall
CARE	Full sun; low water needs once established

#### POSSIBLE PESTS

#### Aphids (multiple genera)

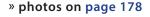
**IMPACT** Feeding causes yellowed leaves, stunted shoots, and

> honeydew, which often turns black with sooty mold fungus. Certain species of aphid can transmit viruses from plant to plant. Damage is primarily aesthetic,

and aphids rarely kill a host plant.

**MANAGEMENT OPTIONS** 

Prune out infested areas and remove nearby weeds that may harbor aphids. Limit nitrogen fertilizer applications, as high levels of nitrogen favor aphid reproduction. Insecticides are rarely needed, as most plants can tolerate low to moderate levels of aphid activity. It may be necessary to manage honeydewfeeding ants, which sometimes protect aphids from natural predators. See ipm.ucanr.edu/pmg/pestnotes/ pn7404.html.





Flowers of Japanese honeysuckle. Photo: Neal Kramer.

#### Powdery mildew (*Podosphaera* spp., *Sphaerotheca* spp.)

**IMPACT** White to gray powdery mycelium and spore growth forms on the leaves, flowers, fruits, and

shoots of infected plants.

MANAGEMENT

Powdery mildew is favored by shade and moderate temperatures. Planning for adequate sun, **OPTIONS** providing good air circulation, and avoiding excess fertilizer applications help prevent disease

development. See ipm.ucanr.edu/pmg/pestnotes/pn7494.html.

» photos on page 165

#### Thrips, order *Thysanoptera*

**IMPACT** Feeding causes stippling, discolored flecking, or silvering of plant surfaces, accompanied by black

flecks of frass. Damaged leaves become papery and distorted and drop prematurely. Flowers may

develop dark streaks and spots, deform, or fail to open.

MANAGEMENT **OPTIONS** 

If thrip management becomes necessary, an integrated program of natural enemies, good cultural practices, and the most selective or least-toxic insecticide should be adapted to fit the situation. Keep plants properly irrigated, avoid excessive applications of nitrogen fertilizer, and remove spent flowers and nearby weeds, which can harbor thrips. It can be very difficult to control thrips with insecticide, which is rarely warranted in landscape situations. However, if insecticide use becomes necessary, use a selective herbicide that will not harm natural enemies. Timing of application is also extremely important. See ipm.ucanr.edu/pmg/pestnotes/pn7429.html.

#### WHITE YARROW

#### Achillea millefolium

PLANT TYPE	Herbaceous perennial
PLANT SIZE	1-3 feet tall
CARE	Full sun to partial shade; low to moderate water needs

#### **POSSIBLE PESTS**

#### Aphids (multiple genera)

**IMPACT** Feeding causes yellowed leaves, stunted shoots, and

honeydew, which often turns black with sooty mold fungus. Certain species of aphid can transmit viruses from plant to plant. Damage is primarily aesthetic,

and aphids rarely kill a host plant.

MANAGEMENT OPTIONS

Prune out infested areas and remove nearby weeds that may harbor aphids. Limit nitrogen fertilizer applications, as high levels of nitrogen favor aphid reproduction. Insecticides are rarely needed, as most plants can tolerate low to moderate levels of aphid activity. It may be necessary to manage honeydewfeeding ants, which sometimes protect aphids from natural predators. See ipm.ucanr.edu/pmg/pestnotes/pn7404.html.



White yarrow. Photo: Joseph M DiTomaso, UC Regents.

» photos on page 178

#### Foliage-feeding caterpillars (multiple genera)

**IMPACT** Feeding behavior varies by species; caterpillars may devour the entire leaf and stem, create "nests"

in foliage, feed beneath a protective canopy of silk, or fold or roll leaves together to form shelters. Defoliation may kill the entire plant, but this has not been observed as a huge problem for White

Yarrow.

MANAGEMENT OPTIONS

Clip and dispose of infested foliage. Remove and dispose of any egg masses. Many foliage-feeding caterpillar populations are controlled by general predators, parasites, or naturally

occurring viruses.

» photos on page 185

#### Rabbits - Jackrabbit, Lepus californicus; Desert Cottontail, Sylvilagus audubonii; Brush Rabbit; S. bachmani

IMPACT

Rabbits may feed on the soft foliage of White Yarrow.

MANAGEMENT OPTIONS

Set up protective barriers around individual young plants until they have become more stablished. Bury the bottom of the barrier at least 6-10 inches into the ground. Bending a few inches of the bottom of the fence outward will also help deter rabbits from digging beneath it. If using chicken wire, use a mesh size of less than 1 inch to keep away young rabbits. If feeding persists, rabbits may need to be excluded from the entire planting.

#### **DEERWEED**

Acmispon glaber (syn. Lotus scoparius)

PLANT TYPE	Herbaceous perennial
PLANT SIZE	1-3 feet tall
CARE	Full sun; low water needs

#### **POSSIBLE PESTS**

No known major pest problems

#### YERBA MANSA

Anemopsis californica

PLANT TYPE	Herbaceous perennial
PLANT SIZE	1-2 feet tall; spreading growth habit
CARE	Full sun; requires regular watering (every 3-7 days)

#### **POSSIBLE PESTS**

#### Foliage-feeding caterpillars (multiple genera)

**IMPACT** Feeding behavior varies by species; caterpillars may

devour the entire leaf and stem, create "nests" in foliage, feed beneath a protective canopy of silk, or fold or roll leaves together to form shelters. Defoliation may kill the entire plant, but this has not been ob-

served as a huge problem for Yerba Mansa.

MANAGEMENT OPTIONS

Clip and dispose of infested foliage. Remove and dispose of any egg masses. Many foliage-feeding caterpillar populations are controlled by general predators, parasites, or naturally occurring viruses.



Deerweed flowers. Photo: Vernon Smith.



Yerba mansa. Photo: Gerald and Buff Corsi © California Academy of Sciences.

#### **TALL SAGEBRUSH**

#### Artemisia douglasiana

PLANT TYPE	Herbaceous perennial
PLANT SIZE	3-4 feet tall
CARE	Full sun to partial shade; low to moderate water needs (1-2 times monthly); cutting plants to ground in late fall/early winter will remove old stems and encourage new spring growth

#### **POSSIBLE PESTS**

No known major pest problems



Tall sagebrush. Photo: Richard Spellenberg.

#### **BEACH EVENING PRIMROSE**

Camissonia cheiranthifolia

PLANT TYPE	Herbaceous perennial
PLANT SIZE	1-3 feet wide by < 1 foot tall; dense, spreading growth habbit
CARE	Full sun, may tolerate partial shade; low to moderate water needs, but prefers moist soil

#### **POSSIBLE PESTS**

No known major pest problems



Beach evening primrose. Photo: Barry Breckling.

#### TROPICANNA GOLD CANNA

Canna indica 'Mactro'

PLANT TYPE	Herbaceous perennial
PLANT SIZE	4-6 feet tall
CARE	Partial to full sun; requires regular watering

#### **POSSIBLE PESTS**

#### Canna leaf roller, Calpodes ethlius

**IMPACT** Chews straight rows of holes on foliage. Young leaves

> are unable to open and may die. Groups of caterpillars may feed under their silk netting, while solitary larva will roll or fold leaves together before feeding.

MANAGEMENT Prune and destroy infested leaves. Dead foliage **OPTIONS** should also be removed during the winter, as larvae

will overwinter in dead leaves. This will remove the majority of the next generation of leaf rollers. Certain insecticidal soaps and sprays have also been recommended; these are very effective when applied to the undersides of the leaves, where the larvae rest during the day. See: aces.edu/pubs/docs/A/ANR-

1315/ANR-1315.pdf.

» photos on page 181

#### Rhizome Rot (caused by Sclerotium rolfsii, Fusarium spp.)

**IMPACT** Rhizomes to decay and stems rot at the base of the

plant. Infection may be accompanied by a cottony

fungal growth.

**MANAGEMENT** 

Discard damaged roots. Plantings should be regu-**OPTIONS** larly thinned and re-planted to improve vigor. The

fungi are best controlled through selection of healthy

rootstock.





Tropicanna gold canna. Photo: Moorea Biocode.

#### PESTS OF TROPICANNA GOLD CANNA, CONTINUED

#### Snails and slugs (multiple genera)

**IMPACT** Feed on a wide variety of living plants and decaying plant matter. They chew irregular holes with

smooth edges in leaves and flowers and will also clip fruit, young bark, and other succulent plant

parts. On Gold Canna, they prefer young, tender leaves that have not yet unfurled.

MANAGEMENT OPTIONS

Avoid overwatering, as snails and slugs often indicate excess moisture. If possible, adjust irrigation schedule. Many commercial snail baits are effective at controlling damage. If baits cannot be used, removing debris under and around plants will eliminate daytime shelters for snails and slugs. Ornamentals in planter beds can be protected with several types of barriers, including copper flashing and screen. See ipm.ucanr.edu/pmg/pestnotes/pn7427.html.

» photos on page 200

#### Spider mite, Tetranychus spp.

**IMPACT** Feeding causes a stippling of light dots on leaves, which eventually turn yellow or red and drop

off. Large amounts of webbing may cover leaves and twigs.

MANAGEMENT OPTIONS

Damage is primarily of an aesthetic concern and can be managed by providing adequate irrigation and managing dust. Mite outbreaks often follow applications of broad-spectrum insecticides for other pests; use these materials carefully, for they also kill natural predators that typically provide good control of spider mites. See ipm.ucanr.edu/pmg/pestnotes/pn7405.html.

» photos on page 201

#### Thrips, order Thysanoptera

IMPACT Feeding causes stippling, discolored flecking, or silvering of plant surfaces, accompanied by black

flecks of frass. Thrips are sometimes found on the flowers of Gold Canna, which may develop

dark streaks and spots, deform, or fail to open.

MANAGEMENT OPTIONS

If thrip management becomes necessary, an integrated program of natural enemies, good cultural practices, and the most selective or least-toxic insecticide should be adapted to fit the situation. Keep plants properly irrigated, avoid excessive applications of nitrogen fertilizer, and remove spent flowers and nearby weeds, which can harbor thrips. It can be very difficult to control thrips with insecticide, which is rarely warranted in landscape situations. However, if insecticide use becomes necessary, use a selective herbicide that will not harm natural enemies. Timing of application is also extremely important. See ipm.ucanr.edu/pmg/pestnotes/pn7429.html.

#### **RED VALERIAN**

#### Centranthus ruber 'Coccineus'

PLANT TYPE	Herbaceous perennial
PLANT SIZE	2-3 feet tall by 2-3 feet wide
CARE	Full sun; low water needs, only occasional watering needed once established

#### **POSSIBLE PESTS**

No known major pest problems

#### **TICKSEED**

#### Coreopsis 'Big Bang' Full Moon

PLANT TYPE	Herbaceous perennial
PLANT SIZE	2-3 feet tall by 1-2 feet wide
CARE	Partial to full sun; regular watering required (at least weekly, and more frequently in extreme heat)

#### **POSSIBLE PESTS**

#### Aphids (multiple genera)

IMPACT

Feeding causes yellowed leaves, stunted shoots, and honeydew, which often turns black with sooty mold fungus. Certain species of aphid can transmit viruses from plant to plant. Damage is primarily aesthetic, and aphids rarely kill a host plant.

MANAGEMENT OPTIONS

Prune out infested areas and remove nearby weeds that may harbor aphids. Limit nitrogen fertilizer applications, as high levels of nitrogen favor aphid reproduction. Insecticides are rarely needed, as most plants can tolerate low to moderate levels of aphid activity. It may be necessary to manage honeydewfeeding ants, which sometimes protect aphids from natural predators. See ipm.ucanr.edu/pmg/pestnotes/pn7404.html.

» photos on page 178

CONTINUED ON NEXT PAGE »



Flowering Red valerian. Photo: Luigi Rignanese.



Coastal plain tickseed, *Coreopsis gladiata*. Photo: Richard Spellenberg.

#### PESTS OF TICKSEED, CONTINUED

#### Leafhoppers (multiple genera)

IMPACT Feeding caus

Feeding causes stippled, pale, or brown leaves and curled or dead shoots. Some leafhopper species

secrete honeydew, which then encourages the growth of black sooty mold.

MANAGEMENT OPTIONS

Leafhoppers are extremely mobile and thus difficult to manage, but control is rarely needed. General natural predators often provide some control, and insecticidal soaps or narrow-range oil

can be used to reduce high populations of leafhopper nymphs. No effective controls are recom-

mended for adults. See ipm.ucanr.edu/pmg/garden/veges/pests/leafhopper.html.

» photos on page 192

#### Root knot nematodes, Meloidogyne spp.

**IMPACT** 

Cause distinctive swellings (galls) on the roots of affected plants. Nematodes feed inside the galls, which constrict the water- and nutrient-conducting abilities of the roots. Galls may also crack open, allowing other disease-causing microorganisms to infect the plant. Aboveground, infested plants may wilt, have yellowed leaves, and appear otherwise water stressed.

MANAGEMENT OPTIONS

Galls cannot be rubbed off the roots; this may also remove beneficial nodules. Management is generally very difficult and no chemical pesticides are available. The best way to manage nematodes is to avoid planting infested material or to select resistant plant varieties. Existing infestations need to be contained; these can spread via irrigation water runoff or in soil attached to tools and equipment. Soil solarization can temporarily reduce populations. See ipm.ucanr.edu/pmg/pestnotes/pn7489.html.

» photos on page 212

#### Powdery mildew (Podosphaera spp., Sphaerotheca spp.)

IMPACT

White to gray powdery mycelium and spore growth forms on the leaves, flowers, fruits, and shoots of infected plants.

MANAGEMENT OPTIONS

Powdery mildew is favored by shade and moderate temperatures. Planning for adequate sun, providing good air circulation, and avoiding excess fertilizer applications help prevent disease development. See ipm.ucanr.edu/pmg/pestnotes/pn7494.html.

» photos on page 165

#### Rust (caused by *Puccinia* spp. and others)

**IMPACT** 

Pustules, typically found on undersides of leaves, appear as powdery masses of yellow, orange, purple, black, or brown spores on leaves and sometimes stems.

MANAGEMENT OPTIONS

As water is necessary for infection, overhead irrigation should be avoided when rust is an issue. Remove leaves with spores on them; these should be rapidly composted or buried. See ipm. ucanr.edu/pmg/r280101211.html.

» photos on page 168

CONTINUED ON NEXT PAGE »

#### PESTS OF TICKSEED, CONTINUED

#### Snails and slugs (multiple genera)

**IMPACT** Feed on a wide variety of living plants and decaying plant matter. They chew irregular holes with

smooth edges in leaves and flowers and will also clip fruit, young bark, and other succulent plant

parts.

MANAGEMENT OPTIONS

Avoid overwatering, as snails and slugs often indicate excess moisture. If possible, adjust irrigation schedule. Many commercial snail baits are effective at controlling damage. If baits cannot be used, removing debris under and around plants will eliminate daytime shelters for snails and slugs. Ornamentals in planter beds can be protected with several types of barriers, including copper flashing and screen. See ipm.ucanr.edu/pmg/pestnotes/pn7427.html.

» photos on page 200

#### Rabbits - Jackrabbit, Lepus californicus; Desert Cottontail, Sylvilagus audubonii; Brush Rabbit; S. bachmani

IMPACT

Rabbits may feed on young Tickseed until it has become well established.

MANAGEMENT OPTIONS

Set up protective barriers around young plants until they have become more stablished. Bury the bottom of the barrier at least 6-10 inches into the ground. Bending a few inches of the bottom of the fence outward will also help deter rabbits from digging beneath it. If using chicken wire, use a mesh size of less than 1 inch to keep away young rabbits.

» photos on page 216

#### Ground squirrel, Spermophilus beecheyi

IMPACT

Ground squirrels may feed on young Tickseed until it has become well established.

MANAGEMENT OPTIONS Exclusion of ground squirrels is difficult to achieve. If only a few plants require protection, barriers such as those used for rabbits (see above) may deter ground squirrels. However, baiting or fumigation may also be necessary to manage ground squirrels. See ipm.ucanr.edu/pmg/pestnotes/pn7438.html.

#### **PURPLE REED STEM ORCHID**

Epidendrum 'Purple'

PLANT TYPE	Herbaceous perennial
PLANT SIZE	2-3 feet tall by 2-3 feet wide
CARE	Light shade to partial sun; moderate water needs

#### **POSSIBLE PESTS**

#### Aphids (multiple genera)

**IMPACT** Feeding causes yellowed leaves, stunted shoots, and

honeydew, which often turns black with sooty mold fungus. Certain species of aphid can transmit viruses from plant to plant. Damage is primarily aesthetic,

and aphids rarely kill a host plant.

MANAGEMENT OPTIONS

Prune out infested areas and remove nearby weeds that may harbor aphids. Limit nitrogen fertilizer applications, as high levels of nitrogen favor aphid reproduction. Insecticides are rarely needed, as most plants can tolerate low to moderate levels of aphid activity. It may be necessary to manage honeydewfeeding ants, which sometimes protect aphids from natural predators. See ipm.ucanr.edu/pmg/pestnotes/pn7404.html.



Purple reed stem orchid. Photo: San Marcos Growers.

» photos on page 178

#### Snails and slugs (multiple genera)

**IMPACT** Feed on a wide variety of living and decaying plant matter. They chew irregular, smooth-edged

holes in leaves and flowers and will also clip fruit, young bark, and other succulent plant parts.

MANAGEMENT OPTIONS

Avoid overwatering, as snails and slugs often indicate excess moisture. If possible, adjust irrigation schedule. Many commercial snail baits are effective at controlling damage. If baits cannot be used, removing debris under and around plants will eliminate daytime shelters for snails and slugs. Ornamentals in planter beds can be protected with several types of barriers, including cop-

per flashing and screen. See ipm.ucanr.edu/pmg/pestnotes/pn7427.html.

» photos on page 200

#### Damping-off disease (caused by Rhizoctonia and Pythium fungi)

IMPACT Infection by these diseases may cause: seeds to decay before emerging; young plants to rot or

partially rot near the soil surface, causing plants to fall or remain stunted before dying; infection

at the root tips of young plants that progresses up the stem.

MANAGEMENT OPTIONS

Damping-off is promoted by overwatering or poor soil drainage. Proper irrigation and soil aeration will help reduce susceptibility of young plants to infection. Excessive fertilization that injures seedlings or causes soft growth may also increase vulnerability to damping-off disease. See ipm. ucanr.edu/pmg/pestnotes/pn74132.html.

» photos on page 153

CONTINUED ON NEXT PAGE »

#### PESTS OF PURPLE REED STEM ORCHID, CONTINUED

#### **Tobacco Mosaic Virus**

IMPACT Causes distorted foliage or foliage streaked in

irregular patterns (that go from shades or green to

black).

MANAGEMENT OPTIONS

No treatment is available for this plant virus. Infected plants should be isolated or destroyed. The virus can be spread very easily by aphids and other sucking insects, nonsterilized cutting tools, and fingernails.

» photos on page 171

#### **ROUTE 66 CALIFORNIA FUCHSIA**

Epilobium canum (syn. Zauschneria californica) 'Rt 66'

PLANT TYPE	Herbaceous perennial
PLANT SIZE	1-2 feet tall by 2-4 feet wide
CARE	Partial to full sun; low water needs, requires regular watering until well-established; in hot, dry conditions, supplemental irrigation is recommended

#### **POSSIBLE PESTS**

#### Spider mite, Tetranychus spp.

**IMPACT** Feeding causes a stippling of light dots on leaves,

which eventually turn yellow or red and drop off. Large amounts of webbing may cover leaves and

twigs.

MANAGEMENT OPTIONS

Damage is primarily of an aesthetic concern and can be managed by providing adequate irrigation and managing dust. Mite outbreaks often follow applications of broad-spectrum insecticides for other pests; use these materials carefully, for they also kill natural predators that typically provide good control of spider mites. See ipm.ucanr.edu/pmg/pestnotes/pn7405.html.



Flowers of California fuchsia. Photo: Robert Sikora.

#### **EVENING PRIMROSE**

Oenothera elata ssp. hookeri

PLANT TYPE	Herbaceous perennial
PLANT SIZE	3-6 feet tall
CARE	Full sun; low water needs, but prefers moist soils

#### **POSSIBLE PESTS**

No known major pest problems



Evening primrose. Photo: Neal Kramer.

#### **BLUE-EYED GRASS**

Sisyrinchium bellum

PLANT TYPE	Herbaceous perennial
PLANT SIZE	1 foot tall by 1-2 feet wide
CARE	Full to partial sun; low water needs, but prefers moist soil; more drought tolerant once well-established

#### **POSSIBLE PESTS**

No known major pest problems



Blue-eyed grass in bloom. Photo: David McClurg.

#### **PURPLE WANDERING JEW**

Tradescantia pallida 'Purple Heart'

PLANT TYPE	Herbaceous perennial
PLANT SIZE	1 foot tall by 2-4 feet wide
CARE	Full sun; moderate water needs

#### **POSSIBLE PESTS**

#### Foliage-feeding caterpillars (multiple genera)

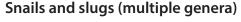
#### **IMPACT**

Feeding behavior varies by species; caterpillars may devour the entire leaf and stem, create "nests" in foliage, feed beneath a protective canopy of silk, or fold or roll leaves together to form shelters. Defoliation may kill the entire plant. While caterpillars may feed on young Purple Wandering Jew shoots, they are not usually a problem on the hardier, well-established plants.

## MANAGEMENT OPTIONS

Clip and dispose of infested foliage. Remove and dispose of any egg masses. Many foliage-feeding caterpillar populations are controlled by general predators, parasites, or naturally occurring viruses.

» photos on page 185



#### **IMPACT**

Feed on a wide variety of living plants and decaying plant matter. They chew irregular holes with smooth edges in leaves and flowers and will also clip fruit, young bark, and other succulent plant parts. While snails may feed on young Purple Wandering Jew shoots, they are not usually a problem on the hardier, well-established plants.

## MANAGEMENT OPTIONS

Avoid overwatering, as snails and slugs often indicate excess moisture. If possible, adjust irrigation schedule. Many commercial snail baits are effective at controlling damage. If baits cannot be used, removing debris under and around plants will eliminate daytime shelters for snails and slugs. Ornamentals in planter beds can be protected with several types of barriers, including copper flashing and screen. See ipm.ucanr. edu/pmg/pestnotes/pn7427.html.



Purple wandering Jew. Photo courtesy of Missouri Botanical Garden.

# Plant Profiles Palms

#### **MEDITERRANEAN FAN PALM**

### Chamaerops humilis

PLANT TYPE	Palm
PLANT SIZE	10-15 feet tall
CARE	Partial to full sun; low water needs once established—regular watering schedule required during first growing season to establish root system

#### POSSIBLE PESTS

No known major pest problems





Mediterranean fan palm. Photos: Luigi Rignanese.

## **DWARF PALMETTO**

## Sabal minor

PLANT TYPE	Palm
PLANT SIZE	5-10 feet tall
CARE	Full sun to light shade; moderate water needs—regular watering schedule required during first growing season to establish root system

## POSSIBLE PESTS

## Scales, family Diaspididae (armored) or Coccidae (soft)

**IMPACT** 

Different hosts are affected by different scale species. Infested plants are weakened, grow more slowly, and appear water stressed. Heavily infested branches and other plant parts may die. Leaves may turn yellow and drop prematurely or turn brown and remain on dead branches, giving plants a scorched appearance. Some scales secrete honeydew, which encourages ant activity and sooty mold growth.

MANAGEMENT OPTIONS

Natural predators and parasites often supply sufficient control of scales, unless these natural enemies are disrupted by ants, dust, or applications of broadspectrum insecticides. If infestations are limited to a few parts of smaller plants, these infested twigs and branches can be pruned. Pruning during hot summers can also help to open up canopies and reduce populations of certain scale species.

» photos on page 199

## Spider mite, Tetranychus spp.

**IMPACT** 

Feeding causes a stippling of light dots on leaves, which eventually turn yellow or red and drop off. Large amounts of webbing may cover leaves and twigs.

MANAGEMENT OPTIONS

Damage is primarily of an aesthetic concern and can be managed by providing adequate irrigation and managing dust. Mite outbreaks often follow applications of broad-spectrum insecticides for other pests; use these materials carefully, for they also kill natural predators that typically provide good control of spider mites. See ipm.ucanr.edu/pmg/pestnotes/pn7405.html.



Dwarf palmetto. Photo: Gary Hollar.

Plant Profiles
Reeds,
Rushes, &
Sedges

## **PAPYRUS**

## Cyperus papyrus

PLANT TYPE	Perennial reed
PLANT SIZE	2-3 feet tall
CARE	Full sun to partial shade; high water needs

## **POSSIBLE PESTS**

## Rust (caused by *Puccinia* spp., *Uromyces* spp.)

IMPACT Causes discolored leaves with small yellow spots and

reddish-brown to orange pustules on stems. Leaves

are killed and overall plant vigor is reduced.

MANAGEMENT OPTIONS Favored by moderately warm, moist weather, rust can usually be managed by proper irrigation practices,

proper mowing, and fertilization (it is made more

severe by nitrogen deficiency).

» photos on page 168

## **COMMON CATTAIL**

## Typha latifolia

PLANT TYPE	Perennial reed
PLANT SIZE	4-10 feet tall, dense growth habit
CARE	Full sun to partial shade; requires wet conditions and can grow in water

## **POSSIBLE PESTS**

No known major pest problems

## **CAPE RUSH**

## Chondropetalum tectorum

PLANT TYPE	Perennial evergreen grass
PLANT SIZE	2-3 feet tall by 3-4 feet wide
CARE	Full sun; low water needs; needs only occasional watering once established, as overwatering may cause plant to wilt; carefully remove old stems to showcase new growth

## **POSSIBLE PESTS**



Papyrus. Photo: Zoya Akulova.



Common cattail. Photo: Jean Pawek.



Flowering cape rush. Photo: UCCE Master Gardeners, Marin County.

## **SPINY RUSH**

## Juncus acutus

PLANT TYPE	Perennial rush
PLANT SIZE	3-5 feet tall
CARE	Full sun to light shade; requires wet conditions and can grow in water

## **POSSIBLE PESTS**

No known major pest problems

## **CALIFORNIA GRAY RUSH**

## Juncus patens

PLANT TYPE	Perennial rush
PLANT SIZE	1-2.5 feet tall by 1-2 feet wide
CARE	Full sun to part shade; requires regular water; may tolerate drier conditions once established

## **POSSIBLE PESTS**

## Rust (caused by *Puccinia* spp., *Uromyces* spp.)

reddish-brown to orange pustules on stems. Leaves

are killed and overall plant vigor is reduced.

Favored by moderately warm, moist weather, rust can MANAGEMENT **OPTIONS** 

usually be managed by proper irrigation practices, proper mowing, and fertilization (it is made more

severe by nitrogen deficiency).

» photos on page 168



Spiny rush. Photo: Luigi Rignanese.



California gray rush, also called spreading rush. Photo: Neal Kramer.

## **BASKET RUSH** Juncus textilis

Basket rush. Photo: Anthony Valois, National Park Service.

PLANT TYPE	Perennial rush
PLANT SIZE	3-6 feet tall; spreading growth habit
CARE	Full sun to light shade; requires regular water

## **POSSIBLE PESTS**

## **BERKELEY SEDGE**

## Carex divulsa

PLANT TYPE	Perennial, evergreen sedge
PLANT SIZE	1-3 feet tall; 1-3 feet wide
CARE	Full sun to partial shade; moderate water needs, may tolerate drier conditions once established

## **POSSIBLE PESTS**

While there are no known pest problems specific to Berkeley Sedge, many *Carex* species can be affected by:

## Leaf spot disease (caused by many fungi)

IMPACT	Caused by a variety of fungi on many different hosts,
	symptoms range from small discrete dots and raised
	areas to irregular yellow or brownish patches. Leaves

may fall off the tree if problem is severe.

MANAGEMENT OPTIONS

Damage is rarely long term and infections can usually be tolerated by hosts. Fungicide use is rarely warranted. Excess moisture can favor the fungi that cause the disease, so avoid overhead sprinklers and irrigate early in the day so that foliage dries more quickly. Fallen leaves and debris should be removed

promptly to avoid spreading the disease.

» photos on page 161

## Rust (caused by *Puccinia* spp., *Uromyces* spp.)

IMPACT	Causes discolored leaves with small yellow spots and
	reddish-brown to orange pustules on stems. Leaves
	1 1 1 1 1 1 1 1 1 1 1 1 1 1 1 1 1 1 1 1

are killed and overall plant vigor is reduced.

proper mowing, and fertilization (it is made more

MANAGEMENT Favored by moderately warm, moist weather, rust can usually be managed by proper irrigation practices,

severe by nitrogen deficiency).



Flower of Berkeley Sedge. Photo: Jean Claude.

## **SAN DIEGO SEDGE**

## Carex spissa

PLANT TYPE	Perennial, evergreen sedge
PLANT SIZE	3-4 feet tall by 2-3 feet wide
CARE	Full sun to light shade; requires moderate to regular water

## **POSSIBLE PESTS**

See possible pests of Berkeley Sedge, Carex divulsa



San Diego sedge. Photo: Keir Morse.

## **FOOTHILL SEDGE**

## Carex tumulicola

PLANT TYPE	Perennial, semi-evergreen sedge
PLANT SIZE	1 foot tall by 1-2 feet wide
CARE	Partial to full sun; moderate water needs, but tolerates periods of dryness

## **POSSIBLE PESTS**

See possible pests of Berkeley Sedge, Carex divulsa



Foothill sedge. Photo: Monica Dimson, UC Cooperative Extension.

## **FLAX LILY**

## Dianella tasmanica 'Silver Streak'

PLANT TYPE	Perennial sedge
PLANT SIZE	1-2 feet tall
CARE	Light shade; tolerates full coastal sun; moderate water needs—less water required once established

## **POSSIBLE PESTS**

## Scales, family Diaspididae (armored) or Coccidae (soft)

ī	M	P/	1	т
	IVI	Г <i>Г</i>	$\sim$	

Different hosts are affected by different scale species. Infested plants are weakened, grow more slowly, and appear water stressed. Heavily infested branches and other plant parts may die. Leaves may turn yellow and drop prematurely or turn brown and remain on dead branches, giving plants a scorched appearance. Some scales secrete honeydew, which encourages ant activity and sooty mold growth.

## MANAGEMENT OPTIONS

Natural predators and parasites often supply sufficient control of scales, unless these natural enemies are disrupted by ants, dust, or applications of broadspectrum insecticides. If infestations are limited to a few parts of smaller plants, these infested twigs and branches can be pruned. Pruning during hot summers can also help to open up canopies and reduce populations of certain scale species.

» photos on page 199

## **NEW ZEALAND FLAX**

Phormium 'Ed Carmen'

PLANT TYPE	Perennial sedge
PLANT SIZE	2-3 feet tall by 2-3 feet wide
CARE	Full sun to light shade; moderate water needs

## **POSSIBLE PESTS**



Flax lily. Photo: San Marcos Growers.



New Zealand flax. Photo courtesy of Missouri Botanical Garden.

# Plant Profiles Shrubs

## **COYOTE BUSH**

## Baccharis pilularis

PLANT TYPE	Evergreen shrub
PLANT SIZE	4-8 feet tall by 4-8 feet wide
CARE	Full sun; very low water needs; drought tolerant once established; does not tolerate dust on foliage

### **POSSIBLE PESTS**

## Flatheaded borers (multiple genera)

IMPACT Larvae tunnel beneath the bark, causing wet, sappy

areas on the bark of the main trunk, which may crack.

Boring may kill limbs or entire trees.

MANAGEMENT OPTIONS

Prevention is the most effective management approach for flatheaded borers, which typically attack trees that have been previously injured or damaged. Providing proper care and protecting landscape plants from injury will make them less attractive to the borers. Avoid pruning spring-summer while adults are active. Properly dispose of infested wood material, as beetles may emerge from logs and attack nearby plants. See ipm.ucanr.edu/pmg/garden/plants/invert/flatheaded.html.

» photos on page 184

## Foliage-feeding caterpillars (multiple genera)

**IMPACT** Feeding behavior varies by species; caterpillars may

devour the entire leaf and stem, create "nests" in foliage, feed beneath a protective canopy of silk, or fold or roll leaves together to form shelters.

Defoliation may kill the entire plant, but this has not

been observed as a huge problem for Coyote Bush.

MANAGEMENT OPTIONS

Clip and dispose of infested foliage. Remove and dispose of any egg masses. Many foliage-feeding

caterpillar populations are controlled by general predators, parasites, or naturally occurring viruses.

» photos on page 185



Coyote bush. Photo: Monica Dimson, UC Cooperative Extension.



Coyote bush flowers. Photo: Keir Morse.

## PESTS OF COYOTE BUSH, CONTINUED

## Gall and blister mites, family Eriophyidae

IMPACT Cause warty, woody swellings on twigs and green or brown raised blisters on leaves. Blistered

leaves may curl or become distorted.

MANAGEMENT OPTIONS

Landscape plants can usually tolerate some gall and blister mite damage, and no controls are known for most species. Aesthetic damage can be managed by pruning and disposing of infested leaves. When mites are abundant, it is important to conserve natural enemies and to keep plants healthy and vigorous. See ipm.ucanr.edu/pmg/garden/plants/invert/gallblistermites.html.

» photos on page 186

## Scales, family Diaspididae (armored) or Coccidae (soft)

IMPACT Different hosts are affected by different scale species. Coyote bush can be affected by Greedy

scale, Black scale, or Wax scale. Infested plants are weakened, grow more slowly, and appear water stressed. Heavily infested branches and other plant parts may die. Leaves may turn yellow and drop prematurely or turn brown and remain on dead branches, giving plants a scorched appearance. Some scales secrete hopeyday, which encourages ant activity and scotty mold growth

appearance. Some scales secrete honeydew, which encourages ant activity and sooty mold growth.

MANAGEMENT OPTIONS Natural predators and parasites often supply sufficient control of scales, unless these natural enemies are disrupted by ants, dust, or applications of broad-spectrum insecticides. If infestations are limited to a few parts of smaller plants, these infested twigs and branches can be pruned. Pruning during hot summers can also help to open up canopies and reduce populations of

certain scale species.

» photos on page 199

## Whitefly (multiple genera)

IMPACT Cause distortion, discoloration, or silvering of leaves while feeding. Excrete honeydew, which

encourages the growth of black sooty mold.

MANAGEMENT OPTIONS

Whiteflies develop rapidly in warm weather. They can usually be controlled by natural predators and parasites, but populations will build if their natural enemies are destroyed by broad-spectrum insecticides. Whiteflies themselves are not well controlled with any available insecticides. Early infestations can be managed by vigilantly removing infested leaves, vacuuming adults, or hosing down with water sprays. See ipm.ucanr.edu/pmg/pestnotes/pn7401.html.

» photos on page 210

## Powdery mildew (Podosphaera spp., Sphaerotheca spp.)

IMPACT White to gray powdery mycelium and spore growth forms on the leaves, flowers, fruits, and

shoots of infected plants.

MANAGEMENT OPTIONS

Powdery mildew is favored by shade and moderate temperatures. Planning for adequate sun, providing good air circulation, and avoiding excess fertilizer applications help prevent disease development. See ipm.ucanr.edu/pmg/pestnotes/pn7494.html.

## **MULEFAT**

## Baccharis salicifolia

PLANT TYPE	Evergreen shrub
PLANT SIZE	3-10 feet tall; fast growing plant
CARE	Full sun to partial shade; moderate water use

## **POSSIBLE PESTS**

No known major pest problems



Bahiopsis laciniata (syn. Viguiera laciniata)

PLANT TYPE	Evergreen shrub
PLANT SIZE	3-5 feet tall by 5-10 feet wide
CARE	Full to partial sun; low water needs

## **POSSIBLE PESTS**



Mulefat shrub. Photo: Jean Pawek.



Mulefat flowers. Photo: Keir Morse.



San Diego sunflower in bloom. Photo: Richard Spellenberg.

## **BUTTERFLY BUSH**

Buddleja davidii 'Alba'

PLANT TYPE	Semi-evergreen shrub
PLANT SIZE	6-8 feet tall by 3-5 feet wide
CARE	Full sun; moderate water needs

## **POSSIBLE PESTS**

## Aphids (multiple genera)

**IMPACT** Feeding causes yellowed leaves, stunted shoots, and

honeydew, which often turns black with sooty mold fungus. Certain species of aphid can transmit viruses from plant to plant. Damage is primarily aesthetic,

and aphids rarely kill a host plant.

MANAGEMENT OPTIONS Prune out infested areas and remove nearby weeds that may harbor aphids. Limit nitrogen fertilizer applications, as high levels of nitrogen favor aphid reproduction. Insecticides are rarely needed, as most plants can tolerate low to moderate levels of aphid activity. It may be necessary to manage honeydewfeeding ants, which sometimes protect aphids from natural predators. See ipm.ucanr.edu/pmg/pestnotes/pn7404.html.



Butterfly bush flower. Photo: Wikipedia user Cillas.

» photos on page 178

## Foliage-feeding caterpillars (multiple genera)

**IMPACT** Feeding behavior varies by species; caterpillars may devour the entire leaf and stem, create "nests"

in foliage, feed beneath a protective canopy of silk, or fold or roll leaves together to form shelters.

In some cases, defoliation may kill the entire plant.

MANAGEMENT OPTIONS

Clip and dispose of infested foliage. Remove and dispose of any egg masses. Many foliage-

feeding caterpillar populations are controlled by general predators, parasites, or naturally

occurring viruses.

» photos on page 185

## Spider mite, *Tetranychus* spp.

**IMPACT** Feeding causes stippling (light dots) on leaves, which eventually turn yellow or red and drop off.

Large amounts of webbing may cover leaves and twigs.

MANAGEMENT OPTIONS

Damage is primarily of aesthetic concern and can be managed by providing adequate irrigation and managing dust. Outbreaks often follow applications of broad-spectrum insecticides for other pests; use these materials carefully, for they also kill natural predators that typically provide good control of spider mites. See ipm.ucanr.edu/pmg/pestnotes/pn7405.html.

## **NATAL PLUM**

## Carissa macrocarpa

PLANT TYPE	Evergreen shrub
PLANT SIZE	2-3 feet tall by 3 feet wide
CARE	Full sun; regular water required

## **POSSIBLE PESTS**

## Damping-off disease (caused by Rhizoctonia and Pythium fungi)

Infection by these diseases may cause: seeds to decay before emerging; young plants to rot or partially rot near the soil surface, causing plants to fall or remain stunted before dying; infection at the root tips of

young plants that progresses up the stem.

MANAGEMENT OPTIONS Damping-off is promoted by overwatering or poor soil drainage. Proper irrigation and soil aeration will help reduce susceptibility of young plants to infection. Excessive fertilization that injures seedlings or causes soft growth may also increase vulnerability to damping-off disease. See ipm.ucanr.edu/pmg/pestnotes/pn74132.html.

» photos on page 153



IMPACT Caused by a variety of fungi on many different hosts,

symptoms range from small discrete dots and raised areas to irregular yellow or brownish patches. Severe

infection may cause defoliation.

MANAGEMENT OPTIONS

Damage is rarely long term and infections can usually be tolerated by hosts. Fungicide use is rarely warranted. Excess moisture can favor the fungi that cause the disease, so avoid overhead sprinklers and irrigate early in the day so that foliage dries more quickly. Fallen leaves and debris should be removed promptly to avoid spreading the disease.

» photos on page 161



Fruit and flowers of Natal plum. Photo: Marco Schmidt.

## PESTS OF NATAL PLUM, CONTINUED

## Mealybugs (multiple genera)

IMPACT

Congregate in large numbers, forming white, cottony masses on plants. May feed on stems or leaves, slowing plant growth and causing premature leaf drop or twig dieback.

MANAGEMENT OPTIONS

Moderate mealybug feeding will not cause significant damage. Natural predators and parasites typically provide adequate control of most species. Conserve these natural enemies by avoiding broad-spectrum insecticide sprays and by managing ants, which are attracted to mealybug honeydew and may protect them from beneficial insects. Removing overwintering sites (e.g. loose bark) can reduce populations. See: ipm.ucanr.edu/pmg/garden/plants/invert/mealybugs.html.

» photos on page 193

## Soft scales, family Coccidae

**IMPACT** 

Different hosts are affected by different scale species. Infested plants are weakened, grow more slowly, and appear water stressed. Heavily infested branches and other plant parts may die. Leaves may turn yellow and drop prematurely or turn brown and remain on dead branches, giving plants a scorched appearance. Some scales secrete honeydew, which encourages ant activity and sooty mold growth.

MANAGEMENT OPTIONS

Natural predators and parasites often supply sufficient control of scales, unless these natural enemies are disrupted by ants, dust, or applications of broadspectrum insecticides. If infestations are limited to a few parts of smaller plants, these infested twigs and branches can be pruned. Pruning during hot summers can also help to open up canopies and reduce populations of certain scale species.

## WILD LILAC

## Ceanothus 'Concha'

PLANT TYPE	Evergreen shrub
PLANT SIZE	6-8 feet tall by 6-12 feet wide
CARE	Full sun; low water needs

## **POSSIBLE PESTS**

## Aphids (multiple genera)

**IMPACT** Feeding causes yellowed leaves, stunted shoots, and

> honeydew, which often turns black with sooty mold fungus. Certain species of aphid can transmit viruses from plant to plant. Damage is primarily aesthetic,

and aphids rarely kill a host plant.

**MANAGEMENT OPTIONS** 

Prune out infested areas and remove nearby weeds that may harbor aphids. Limit nitrogen fertilizer applications, as high levels of nitrogen favor aphid reproduction. Insecticides are rarely needed, as most plants can tolerate moderate levels of aphid activity. It may be necessary to manage honeydew-feeding ants, which may protect aphids from natural predators. See ipm.ucanr.edu/pmg/pestnotes/pn7404.html.





Wild lilac shrub and foliage. Photos: UC Cooperative Extension.

## Mealybugs (multiple genera)

**IMPACT** Congregate in large numbers, forming white, cottony masses on plants. May feed on stems or

leaves, slowing plant growth and causing premature leaf drop or twig dieback.

MANAGEMENT **OPTIONS** 

Moderate mealybug feeding will not cause significant damage. Natural enemies typically provide adequate control of most mealybug species. Conserve natural predators and parasites by avoiding broad-spectrum insecticide sprays and by managing ants, which are attracted to mealybug honeydew and may protect them from beneficial insects. Removing overwintering sites (e.g. loose bark) can reduce populations. See: ipm.ucanr.edu/pmg/garden/plants/invert/mealybugs.html.

» photos on page 193

## Pacific flatheaded borer, Chrysobothris malis

**IMPACT** Larvae tunnel beneath the bark, causing wet, sappy areas on the bark of the main trunk, which

may crack. Boring may kill limbs or entire trees.

**MANAGEMENT OPTIONS** 

Prevention is the most effective management of flatheaded borers, which typically attack trees that have been previously injured or damaged. Providing proper care and protecting landscape plants from injury will make them less attractive to the borers. Avoid pruning spring-summer while adults are active. Properly dispose of infested wood material, as beetles may emerge from logs and attack nearby plants. Insecticide treatment is not recommended. See ipm.ucanr.edu/ pmg/garden/plants/invert/flatheaded.html.

» photos on page 184

## PESTS OF WILD LILAC, CONTINUED

## Scales, family Diaspididae (armored) or Coccidae (soft)

**IMPACT** 

Different hosts are affected by different scale species. Infested plants are weakened, grow more slowly, and appear water stressed. Heavily infested branches and other plant parts may die. Leaves may turn yellow and drop prematurely or turn brown and remain on dead branches, giving plants a scorched appearance. Some scales secrete honeydew, which encourages ant activity and sooty mold growth.

MANAGEMENT OPTIONS

Natural predators and parasites often supply sufficient control of scales, unless these natural enemies are disrupted by ants, dust, or applications of broad-spectrum insecticides. If infestations are limited to a few parts of smaller plants, prune infested twigs and branches. Pruning during hot summers can also help to open up canopies and reduce populations of certain scale species.

» photos on page 199

## Sycamore borer, Synanthedon resplendens

**IMPACT** 

Impact: Larvae bore into host bark, causing rough or gnarled bark, trunk and branch swellings, sap exudation, and sawdustlike frass.

MANAGEMENT OPTIONS

Preventing attack by providing proper cultural care is the primary management strategy for Sycamore borer. Oak and sycamore trees can tolerate extensive boring activity from this pest. If they become a serious threat to Ceanothus, traps are available for the *Synanthedon* species. These are typically used for detection, but may also help to provide some management. See ipm.ucanr. edu/pmg/pestnotes/pn7477.html.

» photos on page 202

## Whitefly (multiple genera)

**IMPACT** 

Cause distortion, discoloration, or silvering of leaves while feeding. Excrete honeydew, which encourages the growth of black sooty mold.

MANAGEMENT OPTIONS

Whiteflies develop rapidly in warm weather. They can usually be controlled by natural predators and parasites, but populations will build if their natural enemies are destroyed by broad-spectrum insecticides. Whiteflies themselves are not well controlled with any available insecticides. Early infestations can be managed by vigilantly removing infested leaves, vacuuming adults, or hosing down with water sprays. See ipm.ucanr.edu/pmg/pestnotes/pn7401.html.

» photos on page 210

## Rabbits - Jackrabbit, Lepus californicus; Desert Cottontail, Sylvilagus audubonii; Brush Rabbit; S. bachmani

**IMPACT** 

Rabbits may feed on young Ceanothus until it has become more established.

MANAGEMENT OPTIONS

Set up protective barriers around young plants until they have become more stablished. Bury the bottom of the barrier at least 6-10 inches into the ground. Bending a few inches of the bottom of the fence outward will also help deter rabbits from digging beneath it. If using chicken wire, use a mesh size of less than 1 inch to keep away young rabbits.

## **BLUE MOUNTAIN LILAC**

Ceanothus thyrsiflorus 'Skylark'

PLANT TYPE	Evergreen shrub
PLANT SIZE	4-5 feet tall by 6-7 feet wide
CARE	Full sun; requires low to moderate water; less water required once established

## **POSSIBLE PESTS**

See possible pests of Wild Lilac, Ceanothus 'Concha'



Blue mountain lilac in bloom. Photo: Steve Matson.

## **SAGELEAF ROCKROSE**

Cistus salviifolius 'Prostratus'

PLANT TYPE	Evergreen shrub
PLANT SIZE	1-2 feet tall by 4-6 feet wide
CARE	Full sun; low water needs

## **POSSIBLE PESTS**



Flowering Sageleaf rockrose. Photo: Hans Hillewaert.

## **PINK ROCKROSE**

## Cistus x skanbergii

PLANT TYPE	Evergreen shrub
PLANT SIZE	2-3 feet tall by 2-3 feet wide
CARE	Full sun; low water needs

## **POSSIBLE PESTS**

No known major pest problems



Pink rockrose. Photo: UCCE Marin County Master Gardeners.

## **CALIFORNIA BUCKWHEAT**

Eriogonum fasciculatum

PLANT TYPE	Evergreen shrub
PLANT SIZE	1-3 feet tall by 4-5 feet wide
CARE	Full sun to partial shade; low water needs

## **POSSIBLE PESTS**



California buckwheat. Photo: Wynn Anderson.

## **GOLDEN YARROW**

## Eriophyllum confertiflorum

PLANT TYPE	Semi-evergreen shrub
PLANT SIZE	1-2 feet tall
CARE	Full sun; low water needs

## **POSSIBLE PESTS**

## Aphids (multiple genera)

IMPACT Feeding causes yellowed leaves, stunted shoots, and
--

honeydew, which often turns black with sooty mold fungus. Certain species of aphid can transmit viruses from plant to plant. Damage is primarily aesthetic,

and aphids rarely kill a host plant.

## MANAGEMENT OPTIONS

Prune out infested areas and remove nearby weeds that may harbor aphids. Limit nitrogen fertilizer applications, as high levels of nitrogen favor aphid reproduction. Insecticides are rarely needed, as most plants can tolerate low to moderate levels of aphid activity. It may be necessary to manage honeydewfeeding ants, which sometimes protect aphids from natural predators. See ipm.ucanr.edu/pmg/pestnotes/pn7404.html.





Golden yarrow. Photo: Keir Morse.

## **YELLOW CRANESBILL**

Erodium chrysanthum

PLANT TYPE	Evergreen shrub
PLANT SIZE	< 1 foot tall by 1-2 feet wide
CARE	Full sun; moderate water needs

## **POSSIBLE PESTS**



Yellow cranesbill flower. Photo: Réginald Hulhoven.

## **FLANNEL BUSH**

Fremontodendron 'Ken Taylor'

PLANT TYPE	Evergreen shrub
PLANT SIZE	4-6 feet tall by 10+ feet wide
CARE	Full sun; low water needs once established; prefers well-drained soils and drier conditions

### **POSSIBLE PESTS**

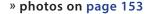
## Damping-off disease (caused by *Rhizoctonia* and *Pythium* fungi)

**IMPACT** 

Infection by these diseases may cause: seeds to decay before emerging; young plants to rot or partially rot near the soil surface, causing plants to fall or remain stunted before dying; infection at the root tips of young plants that progresses up the stem.

MANAGEMENT OPTIONS

Damping-off is promoted by overwatering or poor soil drainage. Flannel Bush requires dry conditions, so special care must be taken to ensure that proper irrigation and soil aeration are practiced. This will help reduce susceptibility of young plants to infection. Excessive fertilization that injures seedlings or causes soft growth may also increase vulnerability to damping-off disease. See ipm.ucanr.edu/pmg/pestnotes/pn74132.html.





Flannel bush in bloom. Photo: Steven Thorsted.

## Phytophthora Root and Crown Rot (caused by *Phytophthora* spp.)

IMPACT

Different species of *Phytophthora* fungus cause different symptoms, but general tree symptoms include reddish brown streaks on the outer and inner bark, as well as gum or dark sap oozing from the diseased area. Infected trees may appear drought stressed as leaves turn dull green, yellow, or red. Plants may experience overall wilting. Decline may occur slowly, over several years, or rapidly, within the first warm weather of the season.

MANAGEMENT OPTIONS

Phytophthora pathogens are favored by wet conditions, and risk of disease can be reduced with good water management. The disease tends to affect plants in poorly drained areas, where susceptible plants are surrounded by standing water or saturated soil for prolonged periods of time. Provide adequate drainage and know the water needs of individual plants. Trees that have evolved in dry conditions can be especially susceptible to Phytophthora when planted in an irrigated landscape. Younger trees are also vulnerable to rapid decline as their root systems and crowns are smaller. See ipm.ucanr.edu/pmg/pestnotes/pn74133.html.

## MINIATURE GARDENIA

Gardenia jasminoides 'Radicans'

PLANT TYPE	Evergreen shrub
PLANT SIZE	< 1 foot tall by 2-3 feet wide; spreading growth habit
CARE	Partial to full sun; regular water required

## **POSSIBLE PESTS**

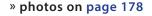
## Aphids (multiple genera)

IMPACT

Feeding causes yellowed leaves, stunted shoots, and honeydew, which often turns black with sooty mold fungus. Certain species of aphid can transmit viruses from plant to plant. Damage is primarily aesthetic, and aphids rarely kill a host plant.

MANAGEMENT OPTIONS

Prune out infested areas and remove nearby weeds that may harbor aphids. Limit nitrogen fertilizer applications, as high levels of nitrogen favor aphid reproduction. Insecticides are rarely needed, as most plants can tolerate low to moderate levels of aphid activity. It may be necessary to manage honeydewfeeding ants, which sometimes protect aphids from natural predators. See ipm.ucanr.edu/pmg/pestnotes/pn7404.html.





Miniature gardenia flower. Photo: Wiki user KENPEI.

## Root knot nematodes, Meloidogyne spp.

**IMPACT** 

Cause distinctive swellings (galls) on the roots of affected plants. Nematodes feed inside the galls, which constrict the water- and nutrient-conducting abilities of the roots. Galls may also crack open, allowing other disease-causing microorganisms to infect the plant. Aboveground, infested plants may wilt, have yellowed leaves, and appear otherwise water stressed.

MANAGEMENT OPTIONS

Galls cannot be rubbed off the roots; this may also remove beneficial nodules. Management is generally very difficult and no chemical pesticides are available. The best way to manage nematodes is to avoid planting infested material or to select resistant plant varieties. Existing infestations need to be contained; these can spread via irrigation water runoff or in soil attached to tools and equipment. Soil solarization can temporarily reduce populations. See ipm.ucanr.edu/pmg/pestnotes/pn7489.html.

» photos on page 212

## PESTS OF MINIATURE GARDENIA, CONTINUED

## Soft scales, family Coccidae

**IMPACT** 

Different hosts are affected by different scale species. Infested plants are weakened, grow more slowly, and appear water stressed. Heavily infested plant parts may die. Leaves may turn yellow and drop prematurely or turn brown and remain on dead branches, giving plants a scorched appearance. Some scales secrete honeydew, which encourages ant activity and sooty mold growth.

MANAGEMENT OPTIONS

Natural predators and parasites often supply sufficient control of scales, unless these natural enemies are disrupted by ants, dust, or applications of broad-spectrum insecticides. If infestations are limited to a few parts of smaller plants, prune infested twigs and branches. Pruning during hot summers can also help to open up canopies and reduce populations of certain scale species.

» photos on page 199

## Spider mite, Tetranychus spp.

**IMPACT** 

Feeding causes a stippling of light dots on leaves, which eventually turn yellow or red and drop off. Large amounts of webbing may cover leaves and twigs.

MANAGEMENT OPTIONS

Damage is primarily of an aesthetic concern and can be managed by providing adequate irrigation and managing dust. Mite outbreaks often follow applications of broad-spectrum insecticides for other pests; use these materials carefully, for they also kill natural predators that typically provide good control of spider mites. See ipm.ucanr.edu/pmg/pestnotes/pn7405.html.

» photos on page 201

## Whitefly (multiple genera)

**IMPACT** 

Cause distortion, discoloration, or silvering of leaves while feeding. Excrete honeydew, which encourages the growth of black sooty mold.

MANAGEMENT OPTIONS

Whiteflies develop rapidly in warm weather. They can usually be controlled by natural predators and parasites, but populations will build if their natural enemies are destroyed by broad-spectrum insecticides. Whiteflies themselves are not well controlled with any available insecticides. Early infestations can be managed by vigilantly removing infested leaves, vacuuming adults, or hosing down with water sprays. See ipm.ucanr.edu/pmg/pestnotes/pn7401.html.

» photos on page 210

## Phytophthora Root and Crown Rot (caused by *Phytophthora* spp.)

**IMPACT** 

Different species of *Phytophthora* fungus cause different symptoms, but general tree symptoms include reddish brown streaks on the outer and inner bark, as well as gum or dark sap oozing from the diseased area. Infected trees may appear drought stressed as leaves turn dull green, yellow, or red. Plants may experience overall wilting. Decline may occur slowly, over several years, or rapidly, within the first warm weather of the season.

MANAGEMENT OPTIONS

Phytophthora pathogens are favored by wet conditions, and risk of disease can be reduced with good water management. The disease tends to affect plants in poorly drained areas, where susceptible plants are surrounded by standing water or saturated soil for prolonged periods of time. Provide adequate drainage and know the water needs of individual plants. Trees that have evolved in dry conditions can be especially susceptible to Phytophthora when planted in an irrigated landscape. Younger trees are also vulnerable to rapid decline as their root systems and crowns are smaller. See ipm.ucanr.edu/pmg/pestnotes/pn74133.html.

## **TOYON**

## Heteromeles arbutifolia

PLANT TYPE	Evergreen shrub
PLANT SIZE	6-10 feet tall by 6-8 feet wide
CARE	Full sun to partial shade; low water needs

## **POSSIBLE PESTS**

## Flatheaded borers (multiple genera)

IMPACT Larvae tunnel beneath the bark, causing wet, sappy

areas on the bark of the main trunk, which may crack.

Boring may kill limbs or entire trees.

MANAGEMENT OPTIONS Prevention is the most effective management of flatheaded borers, which typically attack previously injured or damaged trees. Providing proper care and protecting landscape plants from injury will make them less attractive to the borers. Avoid pruning spring-summer while adults are active. Properly dispose of infested wood material, as beetles may emerge from logs and attack nearby plants. See ipm. ucanr.edu/pmg/garden/plants/invert/flatheaded.html.

» photos on page 184

## Foliage-feeding caterpillars (multiple genera)

**IMPACT** Feeding behavior varies by species; caterpillars may

devour the entire leaf and stem, create "nests" in foliage, feed beneath a protective canopy of silk, or fold or roll leaves together to form shelters. Defoliation may kill the entire plant, but this is

unlikely to occur on Toyon.

MANAGEMENT OPTIONS

Clip and dispose of infested foliage. Remove and dispose of any egg masses. Many foliage-feeding caterpillar populations are controlled by general predators, parasites, or naturally occurring viruses.





A fruiting Toyon shrub. Photo: Keir Morse.



Toyon flowers. Photo: Barry Breckling.

## PESTS OF TOYON, CONTINUED

## Soft scales, family Coccidae

**IMPACT** 

Different hosts are affected by different scale species. Infested plants are weakened, grow more slowly, and appear water stressed. Heavily infested branches and other plant parts may die. Leaves may turn yellow and drop prematurely or turn brown and remain on dead branches, giving plants a scorched appearance. Some scales secrete honeydew, which encourages ant activity and sooty mold growth.

MANAGEMENT OPTIONS

Natural predators and parasites often supply sufficient control of scales, unless these natural enemies are disrupted by ants, dust, or applications of broad-spectrum insecticides. If infestations are limited to a few parts of smaller plants, these infested twigs and branches can be pruned. Pruning during hot summers can also help to open up canopies and reduce populations of certain scale species.

» photos on page 199

## Thrips, order Thysanoptera

**IMPACT** 

Feeding causes stippling, discolored flecking, or silvering of plant surfaces, accompanied by black flecks of frass. Damaged leaves become papery and distorted and drop prematurely. Flowers may develop dark streaks and spots, deform, or fail to open.

MANAGEMENT OPTIONS

If thrip management becomes necessary, an integrated program of natural enemies, good cultural practices, and the most selective or least-toxic insecticide should be adapted to fit the situation. Keep plants properly irrigated, avoid excessive applications of nitrogen fertilizer, and remove spent flowers and nearby weeds, which can harbor thrips. It can be very difficult to control thrips with insecticide, which is rarely warranted in landscape situations. However, if insecticide use becomes necessary, use a selective herbicide that will not harm natural enemies. Timing of application is also extremely important. See ipm.ucanr.edu/pmg/pestnotes/pn7429.html.

» photos on page 203

## Whitefly (multiple genera)

**IMPACT** 

Cause distortion, discoloration, or silvering of leaves while feeding. Excrete honeydew, which encourages the growth of black sooty mold.

MANAGEMENT OPTIONS

Whiteflies develop rapidly in warm weather. They can usually be controlled by natural predators and parasites, but populations will build if their natural enemies are destroyed by broad-spectrum insecticides. Whiteflies themselves are not well controlled with any available insecticides. Early infestations can be managed by vigilantly removing infested leaves, vacuuming adults, or hosing down with water sprays. See ipm.ucanr.edu/pmg/pestnotes/pn7401.html.

» photos on page 210

## PESTS OF TOYON, CONTINUED

## Fire blight (caused by *Erwinia amylovora*)

**IMPACT** 

Most commonly infects open flowers and may extend into twigs and branches, causing flowers and small shoots to wilts. Dead, blackened leaves and fruit cling to branches throughout the season (hence the disease name). Causes branch and trunk cankers, which are small and inconspicuous at first. As the infection advances, cankers exude a watery, light tan bacterial ooze. This darkens as it is exposed to air and streaks the trunk and branches. Infected wood underneath the bark has pink to orange-red streaks.

MANAGEMENT OPTIONS

Monitor trees regularly and remove and destroy infected flowers and shoots. Infected wood must be pruned out. Preventative sprays are available, but will not eliminate wood infections. Avoid excess nitrogen fertilization and heavy pruning, both of which encourage the growth vulnerable succulent tissue. The disease is favored by moderate to warm temperatures of 75-85°F combined with intermittent rain or hail.

» photos on page 158

## Leaf spot diseases (caused by many fungi)

**IMPACT** 

Caused by a variety of different fungi on a many different hosts, symptoms range from small discrete dots and raised areas to irregular yellow or brownish patches. Leaves may fall off the tree in problem is severe.

MANAGEMENT OPTIONS

Damage is rarely long term and infections can usually be tolerated by hosts. Fungicide use is rarely warranted. Excess moisture can favor the fungi that cause the disease, so avoid overhead sprinklers and irrigate early in the day so that foliage dries more quickly. Fallen leaves and debris should be removed promptly to avoid spreading the disease.

» photos on page 161

## Phytophthora Root and Crown Rot (caused by *Phytophthora* spp.)

**IMPACT** 

Different species of *Phytophthora* fungus cause different symptoms, but general tree symptoms include reddish brown streaks on the outer and inner bark, as well as gum or dark sap oozing from the diseased area. Infected trees may appear drought stressed as leaves turn dull green, yellow, or red. Plants may experience overall wilting. Decline may occur slowly, over several years, or rapidly, within the first warm weather of the season.

MANAGEMENT OPTIONS

Phytophthora pathogens are favored by wet conditions, and risk of disease can be reduced with good water management. The disease tends to affect plants in poorly drained areas, where susceptible plants are surrounded by standing water or saturated soil for prolonged periods of time. Provide adequate drainage and know the water needs of individual plants. Trees that have evolved in dry conditions can be especially susceptible to Phytophthora when planted in an irrigated landscape. Younger trees are also vulnerable to rapid decline as their root systems and crowns are smaller. See ipm.ucanr.edu/pmg/pestnotes/pn74133.html.

## MISSION RED MONKEY FLOWER

Mimulus aurantiacus var. puniceus

PLANT TYPE	Evergreen shrub
PLANT SIZE	2-3 feet tall by 1-3 feet wide
CARE	Partial shade; moderate water needs; avoid overwatering

## **POSSIBLE PESTS**

## Aphids (multiple genera)

**IMPACT** 

Feeding causes yellowed leaves, stunted shoots, and honeydew, which often turns black with sooty mold fungus. Certain species of aphid can transmit viruses from plant to plant. Damage is primarily aesthetic, and aphids rarely kill a host plant.

MANAGEMENT OPTIONS

Prune out infested areas and remove nearby weeds that may harbor aphids. Limit nitrogen fertilizer applications, as high levels of nitrogen favor aphid reproduction. Insecticides are rarely needed, as most plants can tolerate low to moderate levels of aphid activity. It may be necessary to manage honeydewfeeding ants, which sometimes protect aphids from natural predators. See ipm.ucanr.edu/pmg/pestnotes/pn7404.html.



Mission red monkey flower in bloom. Photos: Keir Morse.



Flowers of Mission red monkey flower. Photos: Keir Morse.

## **PACIFIC WAX MYRTLE**

## Myrica californica

PLANT TYPE	Evergreen shrub
PLANT SIZE	20-30 feet tall by 10-20 feet wide
CARE	Full sun; moderate to regular water needs

## **POSSIBLE PESTS**

## Soft scales, family Coccidae

**IMPACT** 

Different hosts are affected by different scale species. Infested plants are weakened, grow more slowly, and appear water stressed. Heavily infested branches and other plant parts may die. Leaves may turn yellow and drop prematurely or turn brown and remain on dead branches, giving plants a scorched appearance. Some scales secrete honeydew, which encourages ant activity and sooty mold growth.

## MANAGEMENT OPTIONS

Natural predators and parasites often supply sufficient control of scales, unless these natural enemies are disrupted by ants, dust, or applications of broadspectrum insecticides. If infestations are limited to a few parts of smaller plants, these infested twigs and branches can be pruned. Pruning during hot summers can also help to open up canopies and reduce populations of certain scale species.

» photos on page 199

## Spider mite, Tetranychus spp.

**IMPACT** 

Feeding causes a stippling of light dots on leaves, which eventually turn yellow or red and drop off. Large amounts of webbing may cover leaves and twigs.

## MANAGEMENT OPTIONS

Damage is primarily of an aesthetic concern and can be managed by providing adequate irrigation and managing dust. Mite outbreaks often follow applications of broad-spectrum insecticides for other pests; use these materials carefully, for they also kill natural predators that typically provide good control of spider mites. See ipm.ucanr.edu/pmg/pestnotes/pn7405.html.

» photos on page 201



Pacific wax myrtle. Photo: Wiki user Daderot.

## PESTS OF PACIFIC WAX MYRTLE, CONTINUED

## Whitefly (multiple genera)

**IMPACT** 

Cause distortion, discoloration, or silvering of leaves while feeding. Excrete honeydew, which encourages the growth of black sooty mold.

MANAGEMENT OPTIONS

Whiteflies develop rapidly in warm weather. They can usually be controlled by natural predators and parasites, but populations will build if their natural enemies are destroyed by broad-spectrum insecticides. Whiteflies themselves are not well controlled with any available insecticides. Early infestations can be managed by vigilantly removing infested leaves, vacuuming adults, or hosing down with water sprays. See ipm.ucanr.edu/pmg/pestnotes/pn7401.html.

» photos on page 210

## Anthracnose (caused by multiple genera of fungi)

**IMPACT** 

Causes dark, sunken lesions on leaves, stems, flowers, and fruits. Infected leaves may have small tan, brown, black, or tarlike spots, depending on the species. New leaves are more affected than mature leaves. On some trees, cankers may develop on twigs, branches, and the trunk. However, anthracnose rarely causes permanent damage to trees in California.

MANAGEMENT OPTIONS

Anthracnose cannot be effectively controlled during the same season that symptoms develop or become severe. Rake and dispose of fallen leaves and twigs during the growing season and in fall. Prune during winter to increase air circulation in the canopy and remove the previous season's infected twigs and branches. The disease is favored by wet conditions; a wet spring or irrigation that hits foliage could result in a disease outbreak. See ipm.ucanr.edu/pmg/pestnotes/pn7420. html.

» photos on page 145

## Leaf spot diseases (caused by many fungi)

**IMPACT** 

Caused by a variety of different fungi on a many different hosts, symptoms range from small discrete dots and raised areas to irregular yellow or brownish patches. Leaves may fall off the tree in problem is severe.

MANAGEMENT OPTIONS

Damage is rarely long term and infections can usually be tolerated by hosts. Fungicide use is rarely warranted. Excess moisture can favor the fungi that cause the disease, so avoid overhead sprinklers and irrigate early in the day so that foliage dries more quickly. Fallen leaves and debris should be removed promptly to avoid spreading the disease.

## **DWARF MYRTLE**

Myrtus communis 'Compacta'

PLANT TYPE	Evergreen shrub
PLANT SIZE	2-3 feet tall by 2-3 feet wide
CARE	Full sun; low water needs after establishment

## **POSSIBLE PESTS**

## Spider mite, Tetranychus spp.

**IMPACT** Feeding causes a stippling of light dots on leaves,

which eventually turn yellow or red and drop off. Large amounts of webbing may cover leaves and

twigs.

MANAGEMENT OPTIONS

Damage is primarily of an aesthetic concern and can be managed by providing adequate irrigation and managing dust. Mite outbreaks often follow applications of broad-spectrum insecticides for other pests; use these materials carefully, for they also kill natural predators that typically provide good control of spider mites. See ipm.ucanr.edu/pmg/pestnotes/pn7405.html.



Dwarf myrtle. Photo: Gardenology.org.

## **PRICKLY PEAR**

## Opuntia littoralis

PLANT TYPE	Evergreen shrub; succulent foliage
PLANT SIZE	2-4 feet tall by 2-3 feet wide
CARE	Full sun to light shade; low water needs; avoid overwatering

### **POSSIBLE PESTS**

## Mealybugs (multiple genera)

IMPACT Congregate in large numbers, forming white, cottony

masses on plants. May feed on stems or leaves, slowing plant growth and causing premature leaf

drop or twig dieback.

MANAGEMENT OPTIONS Moderate mealybug feeding will not cause significant damage. Natural predators and parasites typically provide adequate control of most mealybug species. Conserve these natural enemies by avoiding broadspectrum insecticide sprays and by managing ants, which are attracted to mealybug honeydew and may protect them from beneficial insects. Removing their overwintering sites (e.g. loose bark) can reduce populations. See: ipm.ucanr.edu/pmg/garden/plants/invert/mealybugs.html.

» photos on page 193

## Soft scales, family Coccidae

**IMPACT** 

Different hosts are affected by different scale species. Infested plants are weakened, grow more slowly, and appear water stressed. Heavily infested branches and other plant parts may die. Leaves may turn yellow and drop prematurely or turn brown and remain on dead branches, giving plants a scorched appearance. Some scales secrete honeydew, which encourages ant activity and sooty mold growth.

MANAGEMENT OPTIONS

Natural predators and parasites often supply sufficient control of scales, unless these natural enemies are disrupted by ants, dust, or applications of broadspectrum insecticides. If infestations are limited to a few parts of smaller plants, these infested twigs and branches can be pruned. Pruning during hot summers can also help to open up canopies and reduce populations of certain scale species.



Fruits of Prickly pear. Photo: Zoya Akulova.



Flowers of Prickly pear. Photo: Keir Morse.

## **SWEET FRAGRANT OLIVE**

## Osmanthus fragrans

PLANT TYPE	Evergreen shrub
PLANT SIZE	8-10 feet tall by 6-8 feet wide
CARE	Partial to full sun; requires regular water

## **POSSIBLE PESTS**

## Aphids (multiple genera)

IMPACT

Feeding causes yellowed leaves, stunted shoots, and honeydew, which often turns black with sooty mold fungus. Certain species of aphid can transmit viruses from plant to plant. Damage is primarily aesthetic, and aphids rarely kill a host plant.

MANAGEMENT OPTIONS Prune out infested areas and remove nearby weeds that may harbor aphids. Limit nitrogen fertilizer applications, as high levels of nitrogen favor aphid reproduction. Insecticides are rarely needed, as most plants can tolerate low to moderate levels of aphid activity. It may be necessary to manage honeydewfeeding ants, which sometimes protect aphids from natural predators. See ipm.ucanr.edu/pmg/pestnotes/pn7404.html.

» photos on page 178

## Scales, family Diaspididae (armored) or Coccidae (soft)

**IMPACT** 

Different hosts are affected by different scale species. Infested plants are weakened, grow more slowly, and appear water stressed. Heavily infested branches and other plant parts may die. Leaves may turn yellow and drop prematurely or turn brown and remain on dead branches, giving plants a scorched appearance. Some scales secrete honeydew, which encourages ant activity and sooty mold growth.

MANAGEMENT OPTIONS

Natural predators and parasites often supply sufficient control of scales, unless these natural enemies are disrupted by ants, dust, or applications of broadspectrum insecticides. If infestations are limited to a few parts of smaller plants, these infested twigs and branches can be pruned. Pruning during hot summers can also help to open up canopies and reduce populations of certain scale species.



Sweet fragrant olive. Photo: Wiki user Achillu.

## WINTERBORN PHILODENDRON

Philodendron xanadu

PLANT TYPE	Evergreen shrub
PLANT SIZE	2-3 feet tall by 3-4 feet wide
CARE	Light shade to cool sun; moderate water needs

## **POSSIBLE PESTS**

## Scales, family Diaspididae (armored) or Coccidae (soft)

**IMPACT** 

Different hosts are affected by different scale species. Infested plants are weakened, grow more slowly, and appear water stressed. Heavily infested branches and other plant parts may die. Leaves may turn yellow and drop prematurely or turn brown and remain on dead branches, giving plants a scorched appearance. Some scales secrete honeydew, which encourages ant activity and sooty mold growth.

## MANAGEMENT OPTIONS

Natural predators and parasites often supply sufficient control of scales, unless these natural enemies are disrupted by ants, dust, or applications of broadspectrum insecticides. If infestations are limited to a few parts of smaller plants, these infested twigs and branches can be pruned. Pruning during hot summers can also help to open up canopies and reduce populations of certain scale species.

» photos on page 199



Winterborn philodendron foliage. Photo: Zoya Akulova.

## Spider mite, Tetranychus spp.

**IMPACT** 

Feeding causes a stippling of light dots on leaves, which eventually turn yellow or red and drop off. Large amounts of webbing may cover leaves and twigs.

## MANAGEMENT OPTIONS

Damage is primarily of an aesthetic concern and can be managed by providing adequate irrigation and managing dust. Mite outbreaks often follow applications of broad-spectrum insecticides for other pests; use these materials carefully, for they also kill natural predators that typically provide good control of spider mites. See ipm.ucanr.edu/pmg/pestnotes/pn7405.html.

## SILVER PLECTRANTHUS

## Plectranthus argentatus

PLANT TYPE	Evergreen shrub
PLANT SIZE	2-3 feet tall by 4-6 feet wide
CARE	Partial shade; no direct sun; moderate water needs

## **POSSIBLE PESTS**

## Mealybugs (multiple genera)

IMPACT Congregate in large numbers, forming white, cottony

masses on plants. May feed on stems or leaves, slowing plant growth and causing premature leaf

drop or twig dieback.

MANAGEMENT OPTIONS

Moderate mealybug feeding will not cause significant damage. Natural predators and parasites typically provide adequate control of most mealybug species. Conserve these natural enemies by avoiding broadspectrum insecticide sprays and by managing ants, which are attracted to mealybug honeydew and may protect them from beneficial insects. Removing their overwintering sites (e.g. loose bark) can reduce populations. See: ipm.ucanr.edu/pmg/garden/plants/invert/mealybugs.html.

» photos on page 193

## Scales, family Diaspididae (armored) or Coccidae (soft)

**IMPACT** 

Different hosts are affected by different scale species. Infested plants are weakened, grow more slowly, and appear water stressed. Heavily infested branches and other plant parts may die. Leaves may turn yellow and drop prematurely or turn brown and remain on dead branches, giving plants a scorched appearance. Some scales secrete honeydew, which encourages ant activity and sooty mold growth.

MANAGEMENT OPTIONS

Natural predators and parasites often supply sufficient control of scales, unless these natural enemies are disrupted by ants, dust, or applications of broadspectrum insecticides. If infestations are limited to a few parts of smaller plants, these infested twigs and branches can be pruned. Pruning during hot summers can also help to open up canopies and reduce populations of certain scale species.

» photos on page 199



Silver plectranthus foliage. Photos: Zoya Akulova.



Silver plectranthus flowers. Photos: Zoya Akulova.

## PESTS OF SILVER PLECTRANTHUS, CONTINUED

## Spider mite, Tetranychus spp.

**IMPACT** 

Feeding causes a stippling of light dots on leaves, which eventually turn yellow or red and drop off. Large amounts of webbing may cover leaves and twigs.

MANAGEMENT OPTIONS

Damage is primarily of an aesthetic concern and can be managed by providing adequate irrigation and managing dust. Mite outbreaks often follow applications of broad-spectrum insecticides for other pests; use these materials carefully, for they also kill natural predators that typically provide good control of spider mites. See ipm.ucanr.edu/pmg/pestnotes/pn7405.html.

» photos on page 201

## Phytophthora Root and Crown Rot (caused by *Phytophthora* spp.)

**IMPACT** 

Different species of *Phytophthora* fungus cause different symptoms, but general tree symptoms include reddish brown streaks on the outer and inner bark, as well as gum or dark sap oozing from the diseased area. Infected trees may appear drought stressed as leaves turn dull green, yellow, or red. Plants may experience overall wilting. Decline may occur slowly, over several years, or rapidly, within the first warm weather of the season.

MANAGEMENT OPTIONS

Phytophthora pathogens are favored by wet conditions, and risk of disease can be reduced with good water management. The disease tends to affect plants in poorly drained areas, where susceptible plants are surrounded by standing water or saturated soil for prolonged periods of time. Provide adequate drainage and know the water needs of individual plants. Trees that have evolved in dry conditions can be especially susceptible to Phytophthora when planted in an irrigated landscape. Younger trees are also vulnerable to rapid decline as their root systems and crowns are smaller. See ipm.ucanr.edu/pmg/pestnotes/pn74133.html.

## **CALIFORNIA COFFEE BERRY**

## Rhamnus californica

PLANT TYPE	Evergreen shrub
PLANT SIZE	6-8 feet tall by 6-8 feet wide
CARE	Full sun, but shade tolerant; low water needs

## **POSSIBLE PESTS**

## Rust (caused by Puccinia spp., Uromyces spp.)

IMPACT Causes discolored leaves with small yellow spots and

reddish-brown to orange pustules on stems. Leaves

are killed and overall plant vigor is reduced.

MANAGEMENT OPTIONS Favored by moderately warm, moist weather, rust can usually be managed by proper irrigation practices,

proper mowing, and fertilization (it is made more

severe by nitrogen deficiency).



California coffee berry foliage. Photo: Monica Dimson, UC Cooperative Extension.



Fruit and flowers of *Rhamnus* californica ssp. occidentalis. Photo: Keir Morse.

## YEDDO HAWTHORN

## Rhaphiolepis umbellata

PLANT TYPE	Evergreen shrub
PLANT SIZE	4-6 feet tall by 4-6 feet wide
CARE	Full sun; low water needs

## **POSSIBLE PESTS**

## Aphids (multiple genera)

**IMPACT** Feeding causes yellowed leaves, stunted shoots, and

honeydew, which often turns black with sooty mold fungus. Certain species of aphid can transmit viruses from plant to plant. Damage is primarily aesthetic,

and aphids rarely kill a host plant.

MANAGEMENT OPTIONS

Prune out infested areas and remove nearby weeds that may harbor aphids. Limit nitrogen fertilizer applications, as high levels of nitrogen favor aphid reproduction. Insecticides are rarely needed, as most plants can tolerate low to moderate levels of aphid activity. It may be necessary to manage honeydewfeeding ants, which sometimes protect aphids from natural predators. See ipm.ucanr.edu/pmg/pestnotes/pn7404.html.

» photos on page 178

## Flatheaded borers (multiple genera)

IMPACT Larvae tunnel beneath the bark, causing wet, sappy

areas on the bark of the main trunk, which may crack.

Boring may kill limbs or entire trees.

MANAGEMENT OPTIONS

Prevention is the most effective management of flatheaded borers, which typically attack previously injured or damaged trees. Providing proper care and protecting landscape plants from injury will make them less attractive to the borers. Avoid pruning spring-summer while adults are active. Properly dispose of infested wood material, as beetles may emerge from logs and attack nearby plants. See ipm. ucanr.edu/pmg/garden/plants/invert/flatheaded.html.

» photos on page 184



Flowering Yeddo hawthorn. Photos: Wiki user KENPEI.



Fruit of Yeddo Hawthorn. Photos: Wiki user KENPEI.

#### PESTS OF YEDDO HAWTHORN, CONTINUED

#### Root knot nematodes, Meloidogyne spp.

**IMPACT** 

Cause distinctive swellings (galls) on the roots of affected plants. Nematodes feed inside the galls, which constrict the water- and nutrient-conducting abilities of the roots. Galls may also crack open, allowing other disease-causing microorganisms to infect the plant. Aboveground, infested plants may wilt, have yellowed leaves, and appear otherwise water stressed.

MANAGEMENT OPTIONS

Galls cannot be rubbed off the roots; this may also remove beneficial nodules. Management is generally very difficult and no chemical pesticides are available. The best way to manage nematodes is to avoid planting infested material or to select resistant plant varieties. Existing infestations need to be contained; these can spread via irrigation water runoff or in soil attached to tools and equipment. Soil solarization can temporarily reduce populations. See ipm.ucanr.edu/pmg/pestnotes/pn7489.html.

» photos on page 212

# Scales, family Diaspididae (armored) or Coccidae (soft)

**IMPACT** 

Different hosts are affected by different scale species. Infested plants are weakened, grow more slowly, and appear water stressed. Heavily infested branches and other plant parts may die. Leaves may turn yellow and drop prematurely or turn brown and remain on dead branches, giving plants a scorched appearance. Some scales secrete honeydew, which encourages ant activity and sooty mold growth.

MANAGEMENT OPTIONS

Natural predators and parasites often supply sufficient control of scales, unless these natural enemies are disrupted by ants, dust, or applications of broad-spectrum insecticides. If infestations are limited to a few parts of smaller plants, these infested twigs and branches can be pruned. Pruning during hot summers can also help to open up canopies and reduce populations of certain scale species.

» photos on page 199

# Fire blight (caused by *Erwinia amylovora*)

**IMPACT** 

Most commonly infects open flowers and may extend into twigs and branches, causing flowers and small shoots to wilts. Dead, blackened leaves and fruit cling to branches throughout the season (hence the disease name). Causes branch and trunk cankers, which are small and inconspicuous at first. As the infection advances, cankers exude a watery, light tan bacterial ooze. This darkens as it is exposed to air and streaks the trunk and branches. Infected wood underneath the bark has pink to orange-red streaks.

MANAGEMENT OPTIONS Monitor trees regularly and remove and destroy infected flowers and shoots. Infected wood must be pruned out. Preventative sprays are available, but will not eliminate wood infections. Avoid excess nitrogen fertilization and heavy pruning, both of which encourage the growth vulnerable succulent tissue. The disease is favored by moderate to warm temperatures of 75-85°F combined with intermittent rain or hail.

» photos on page 158

#### PESTS OF YEDDO HAWTHORN, CONTINUED

#### Leaf spot diseases (caused by many fungi)

**IMPACT** 

Caused by a variety of different fungi on a many different hosts, symptoms range from small discrete dots and raised areas to irregular yellow or brownish patches. Leaves may fall off the tree in problem is severe.

MANAGEMENT OPTIONS

Damage is rarely long term and infections can usually be tolerated by hosts. Fungicide use is rarely warranted. Excess moisture can favor the fungi that cause the disease, so avoid overhead sprinklers and irrigate early in the day so that foliage dries more quickly. Fallen leaves and debris should be removed promptly to avoid spreading the disease.

» photos on page 161

# Phytophthora Root and Crown Rot (caused by Phytophthora spp.)

**IMPACT** 

Different species of *Phytophthora* fungus cause different symptoms, but general tree symptoms include reddish brown streaks on the outer and inner bark, as well as gum or dark sap oozing from the diseased area. Infected trees may appear drought stressed as leaves turn dull green, yellow, or red. Plants may experience overall wilting. Decline may occur slowly, over several years, or rapidly, within the first warm weather of the season.

MANAGEMENT OPTIONS

Phytophthora pathogens are favored by wet conditions, and risk of disease can be reduced with good water management. The disease tends to affect plants in poorly drained areas, where susceptible plants are surrounded by standing water or saturated soil for prolonged periods of time. Provide adequate drainage and know the water needs of individual plants. Trees that have evolved in dry conditions can be especially susceptible to Phytophthora when planted in an irrigated landscape. Younger trees are also vulnerable to rapid decline as their root systems and crowns are smaller. See ipm.ucanr.edu/pmg/pestnotes/pn74133.html.

» photos on page 164

# Verticillium wilt (caused by Verticillium spp.)

**IMPACT** 

Foliage turns faded green, yellow, or brown and sometimes wilts in scattered portions of the canopy or on scattered branches. Shoots and branches wilt and die, usually beginning on side of the plant. Dark stains can be seen along the grain of the wood of newly infected branches.

MANAGEMENT OPTIONS

Affected branches can be pruned out. Severely diseased trees may need to be removed. The best way to avoid or combat the disease is to keep plants otherwise healthy, for infected trees are capable of recovering with proper cultural care. No fungicides are available to cure infected trees. See ipm.ucanr.edu/pmg/garden/plants/diseases/vertwilt.html.

#### **SUGAR BUSH**

#### Rhus ovata

PLANT TYPE	Evergreen shrub
PLANT SIZE	6-10 feet tall by 8-10 feet wide
CARE	Full sun to light shade; low water needs

#### **POSSIBLE PESTS**

# Phytophthora Root and Crown Rot (caused by *Phytophthora* spp.)

#### **IMPACT**

Different species of *Phytophthora* fungus cause different symptoms, but general tree symptoms include reddish brown streaks on the outer and inner bark, as well as gum or dark sap oozing from the diseased area. Infected trees may appear drought stressed as leaves turn dull green, yellow, or red. Plants may experience overall wilting. Decline may occur slowly, over several years, or rapidly, within the first warm weather of the season.

# MANAGEMENT OPTIONS

Phytophthora pathogens are favored by wet conditions, and risk of disease can be reduced with good water management. The disease tends to affect plants in poorly drained areas, where susceptible plants are surrounded by standing water or saturated soil for prolonged periods of time. Provide adequate drainage and know the water needs of individual plants. Trees that have evolved in dry conditions can be especially susceptible to Phytophthora when planted in an irrigated landscape. Younger trees are also vulnerable to rapid decline as their root systems and crowns are smaller. See ipm.ucanr.edu/pmg/pestnotes/pn74133.html.

#### » photos on page 164

#### CATALINA CURRANT

Ribes viburnifolium

PLANT TYPE	Evergreen shrub
PLANT SIZE	3-4 feet tall by 4-6 feet wide
CARE	Full sun to light shade; low water needs

#### **POSSIBLE PESTS**

No known major pest problems



Sugar bush. Photo: Keir Morse.



Flowers of Catalina currant. Photos: Steve Matson.



Catalina currant foliage. Photos: Steve Matson.

#### YELLOW LADY BANKS ROSE

Rosa banksiae 'Lutea'

PLANT TYPE	Semi-evergreen vine
PLANT SIZE	15-20 feet long; vining growth habit
CARE	Full sun; requires regular water

#### **POSSIBLE PESTS**

# Aphids (multiple genera)

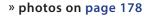
**IMPACT** Feeding causes yellowed leaves, stunted shoots, and


honeydew, which often turns black with sooty mold fungus. Certain species of aphid can transmit viruses from plant to plant. Damage is primarily aesthetic,

and aphids rarely kill a host plant.

MANAGEMENT OPTIONS

Prune out infested areas and remove nearby weeds that may harbor aphids. Limit nitrogen fertilizer applications, as high levels of nitrogen favor aphid reproduction. Insecticides are rarely needed, as most plants can tolerate low to moderate levels of aphid activity. It may be necessary to manage honeydewfeeding ants, which sometimes protect aphids from natural predators. See ipm.ucanr.edu/pmg/pestnotes/pn7404.html.





Flowering Yellow lady banks rose. Photo: Wiki user Cillas.

# Spider mite, Tetranychus spp.

**IMPACT** Feeding causes a stippling of light dots on leaves, which eventually turn yellow or red and drop

off. Large amounts of webbing may cover leaves and twigs.

MANAGEMENT OPTIONS

Damage is primarily of an aesthetic concern and can be managed by providing adequate irrigation and managing dust. Mite outbreaks often follow applications of broad-spectrum insecticides for other pests; use these materials carefully, for they also kill natural predators that typically provide good control of spider mites. See ipm.ucanr.edu/pmg/pestnotes/pn7405.html.

» photos on page 201

# Black spot (caused by Diplocarpon rosae)

IMPACT Causes dark purple or black patches on the upper leaf surface. Leaves with dark spots may turn

yellow or drop prematurely. Loss of foliage may greatly reduce plant vigor.

MANAGEMENT OPTIONS

Black spot requires free water to reproduce and grow. Generally, it is not a problem during dry California summers, but overhead sprinklers can or rainy or humid summers can provide favorable conditions for the fungi. Provide good air circulation around bushes, and water earlier in the day so that leaves never remain wet for more than 7 hours. See ipm.ucanr.edu/pmg/garden/plants/diseases/blackspot.html.

» photos on page 148

#### PESTS OF YELLOW LADY BANKS ROSE, CONTINUED

# Powdery mildew (Podosphaera spp., Sphaerotheca spp.)

IMPACT White to gray powdery mycelium and spore growth

forms on the leaves, flowers, fruits, and shoots of

infected plants.

MANAGEMENT OPTIONS

Powdery mildew is favored by shade and moderate temperatures. Planning for adequate sun, providing good air circulation, and avoiding excess fertilizer applications help prevent disease development. See ipm.ucanr.edu/pmg/pestnotes/pn7494.html.

» photos on page 165



Flowers of Yellow Lady Banks Rose. Photo: T. Kiya.

# **UPRIGHT ROSEMARY**

Rosmarinus officinalis 'Tuscan Blue'

PLANT TYPE	Evergreen shrub
PLANT SIZE	4-6 feet tall by 4-5 feet wide
CARE	Full sun; low water needs

#### **POSSIBLE PESTS**

# Aphids (multiple genera)

IMPACT

Feeding causes yellowed leaves, stunted shoots, and honeydew, which often turns black with sooty mold fungus. Certain species of aphid can transmit viruses from plant to plant. Damage is primarily aesthetic, and aphids rarely kill a host plant.

MANAGEMENT OPTIONS

Prune out infested areas and remove nearby weeds that may harbor aphids. Limit nitrogen fertilizer applications, as high levels of nitrogen favor aphid reproduction. Insecticides are rarely needed, as most plants can tolerate low to moderate levels of aphid activity. It may be necessary to manage honeydewfeeding ants, which sometimes protect aphids from natural predators. See ipm.ucanr.edu/pmg/pestnotes/pn7404.html.

» photos on page 178

Flowers of rosemary, *Rosmarinus* officinalis. Photo: Luigi Rignanese.

# PESTS OF UPRIGHT ROSEMARY, CONTINUED

# Whitefly (multiple genera)

**IMPACT** 

Cause distortion, discoloration, or silvering of leaves while feeding. Excrete honeydew, which encourages the growth of black sooty mold.

MANAGEMENT OPTIONS

Whiteflies develop rapidly in warm weather. They can usually be controlled by natural predators and parasites, but populations will build if their natural enemies are destroyed by broad-spectrum insecticides. Whiteflies themselves are not well controlled with any available insecticides. Early infestations can be managed by vigilantly removing infested leaves, vacuuming adults, or hosing down with water sprays. See ipm.ucanr.edu/pmg/pestnotes/pn7401.html.

» photos on page 210

# Phytophthora Root and Crown Rot (caused by *Phytophthora* spp.)

**IMPACT** 

Different species of *Phytophthora* fungus cause different symptoms, but general tree symptoms include reddish brown streaks on the outer and inner bark, as well as gum or dark sap oozing from the diseased area. Infected trees may appear drought stressed as leaves turn dull green, yellow, or red. Plants may experience overall wilting. Decline may occur slowly, over several years, or rapidly, within the first warm weather of the season.

MANAGEMENT OPTIONS

Phytophthora pathogens are favored by wet conditions, and risk of disease can be reduced with good water management. The disease tends to affect plants in poorly drained areas, where susceptible plants are surrounded by standing water or saturated soil for prolonged periods of time. Provide adequate drainage and know the water needs of individual plants. Trees that have evolved in dry conditions can be especially susceptible to Phytophthora when planted in an irrigated landscape. Younger trees are also vulnerable to rapid decline as their root systems and crowns are smaller. See ipm.ucanr.edu/pmg/pestnotes/pn74133.html.

» photos on page 164

# Powdery mildew (Podosphaera spp., Sphaerotheca spp.)

**IMPACT** 

White to gray powdery mycelium and spore growth forms on the leaves, flowers, fruits, and shoots of infected plants.

MANAGEMENT OPTIONS

Powdery mildew is favored by shade and moderate temperatures. Planning for adequate sun, providing good air circulation, and avoiding excess fertilizer applications help prevent disease development. See ipm.ucanr.edu/pmg/pestnotes/pn7494.html.

# **WHITE SAGE**

# Salvia apiana

PLANT TYPE	Evergreen shrub; drought deciduous
PLANT SIZE	4-5 feet tall by 4-5 feet wide
CARE	Full sun; low water needs

#### **POSSIBLE PESTS**

No known major pest problems

#### **GERMANDER SAGE**

Salvia chamaedryoides

PLANT TYPE	Evergreen shrub
PLANT SIZE	1-3 feet tall by 3-4 feet wide
CARE	Full sun to very light shade; low water needs

# White sage. Photo: Gary A. Monroe.

#### **POSSIBLE PESTS**

# Mealybugs (multiple genera)

IMPACT Congregate in large numbers, forming white, cottony

masses on plants. May feed on stems or leaves,

slowing plant growth and causing premature leaf

drop or twig dieback.

MANAGEMENT OPTIONS

Moderate mealybug feeding will not cause significant damage. Natural predators and parasites typically provide adequate control of most mealybug species. Conserve these natural enemies by avoiding broadspectrum insecticide sprays and by managing ants, which are attracted to mealybug honeydew and may protect them from beneficial insects. Removing their overwintering sites (e.g. loose bark) can reduce populations. See: ipm.ucanr.edu/pmg/garden/plants/invert/mealybugs.html.

» photos on page 193



Germander sage. Photo: Zoya Akulova.

#### PESTS OF GERMANDER SAGE, CONTINUED

# Spider mite, Tetranychus spp.

**IMPACT** 

Feeding causes stippling (light dots) on leaves, which eventually turn yellow or red and drop off. Large amounts of webbing may cover leaves and twigs.

MANAGEMENT OPTIONS Damage is primarily of aesthetic concern and can be managed by providing adequate irrigation and managing dust. Outbreaks often follow applications of broad-spectrum insecticides for other pests; use these materials carefully, for they also kill natural predators that typically provide good control of spider mites. See ipm.ucanr.edu/pmg/pestnotes/pn7405.html.

» photos on page 201

# Damping-off disease (caused by Rhizoctonia and Pythium fungi)

IMPACT

Infection by these diseases may cause: seeds to decay before emerging; young plants to rot or partially rot near the soil surface, causing plants to fall or remain stunted before dying; infection at the root tips of young plants that progresses up the stem.

MANAGEMENT OPTIONS

Damping-off is promoted by overwatering or poor soil drainage. Proper irrigation and soil aeration will help reduce susceptibility of young plants to infection. Excessive fertilization that injures seedlings or causes soft growth may also increase vulnerability to damping-off disease. See ipm.ucanr.edu/pmg/pestnotes/pn74132.html.

» photos on page 153

# Powdery mildew (*Podosphaera* spp., *Sphaerotheca* spp.)

**IMPACT** 

White to gray powdery mycelium and spore growth forms on the leaves, flowers, fruits, and shoots of infected plants.

MANAGEMENT OPTIONS

Powdery mildew is favored by shade and moderate temperatures. Planning for adequate sun, providing good air circulation, and avoiding excess fertilizer applications help prevent disease development. See ipm.ucanr.edu/pmg/pestnotes/pn7494.html.

# **CREEPING SAGE**

# Salvia sonomensis

PLANT TYPE	Evergreen shrub
PLANT SIZE	Up to 1 foot tall by 3-4 feet wide; spreading growth habit
CARE	Full to partial sun; low water needs; requires good drainage

#### **POSSIBLE PESTS**

# Aphids (multiple genera)

IMPACT On Creeping Sage, aphids prefer new growth.

Feeding causes yellowed leaves, stunted shoots, and honeydew, which often turns black with sooty mold fungus. Certain species of aphid can transmit viruses from plant to plant. Damage is primarily aesthetic,

and aphids rarely kill a host plant.

MANAGEMENT OPTIONS

Prune out infested areas and remove nearby weeds that may harbor aphids. Limit nitrogen fertilizer applications, as high levels of nitrogen favor aphid reproduction. Insecticides are rarely needed, as most plants can tolerate low to moderate levels of aphid activity. It may be necessary to manage honeydewfeeding ants, which sometimes protect aphids from natural predators. See ipm.ucanr.edu/pmg/pestnotes/pn7404.html.

» photos on page 178

# Powdery mildew (Podosphaera spp., Sphaerotheca spp.)

IMPACT White to gray powdery mycelium and spore growth

forms on the leaves, flowers, fruits, and shoots of

infected plants.

MANAGEMENT OPTIONS Powdery mildew is favored by shade and moderate temperatures. Planning for adequate sun, providing good air circulation, and avoiding excess fertilizer applications help prevent disease development. See ipm.ucanr.edu/pmg/pestnotes/pn7494.html.



Creeping sage. Photos: Gary A. Monroe.



Creeping sage flowers. Photos: Gary A. Monroe.

#### **MEXICAN MARIGOLD**

# Tagetes lemmonii

PLANT TYPE	Evergreen shrub
PLANT SIZE	4-6 feet tall by 4-6 feet wide
CARE	Full sun; low water needs

#### **POSSIBLE PESTS**

# Spider mite, Tetranychus spp.

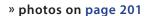
**IMPACT** Feeding causes a stippling of light dots on leaves,

which eventually turn yellow or red and drop off. Large amounts of webbing may cover leaves and

twigs.

MANAGEMENT OPTIONS

Damage is primarily of an aesthetic concern and can be managed by providing adequate irrigation and managing dust. Mite outbreaks often follow applications of broad-spectrum insecticides for other pests; use these materials carefully, for they also kill natural predators that typically provide good control of spider mites. See ipm.ucanr.edu/pmg/pestnotes/pn7405.html.





Mexican marigold. Photo: Stan Shebs.

#### Whitefly (multiple genera)

IMPACT Cause distortion, discoloration, or silvering of leaves while feeding. Excrete honeydew, which

encourages the growth of black sooty mold.

MANAGEMENT OPTIONS Whiteflies develop rapidly in warm weather. They can usually be controlled by natural predators and parasites, but populations will build if their natural enemies are destroyed by broad-spectrum insecticides. Whiteflies themselves are not well controlled with any available insecticides. Early infestations can be managed by vigilantly removing infested leaves, vacuuming adults, or hosing down with water sprays. See ipm.ucanr.edu/pmg/pestnotes/pn7401.html.

» photos on page 210

# Powdery mildew (*Podosphaera* spp., *Sphaerotheca* spp.)

IMPACT White to gray powdery mycelium and spore growth forms on the leaves, flowers, fruits, and

shoots of infected plants.

MANAGEMENT OPTIONS

Powdery mildew is favored by shade and moderate temperatures. Planning for adequate sun, providing good air circulation, and avoiding excess fertilizer applications help prevent disease development. See ipm.ucanr.edu/pmg/pestnotes/pn7494.html.

#### **STAR JASMINE**

# Trachelospermum jasminoides

PLANT TYPE	Evergreen shrub
PLANT SIZE	2-6 feet tall; spreading growth habit
CARE	Partial sun; moderate water needs

#### **POSSIBLE PESTS**

# Scales, family Diaspididae (armored) or Coccidae (soft)

#### **IMPACT**

Different hosts are affected by different scale species. Infested plants are weakened, grow more slowly, and appear water stressed. Heavily infested branches and other plant parts may die. Leaves may turn yellow and drop prematurely or turn brown and remain on dead branches, giving plants a scorched appearance. Some scales secrete honeydew, which encourages ant activity and sooty mold growth.

# MANAGEMENT OPTIONS

Natural predators and parasites often supply sufficient control of scales, unless these natural enemies are disrupted by ants, dust, or applications of broadspectrum insecticides. If infestations are limited to a few parts of smaller plants, these infested twigs and branches can be pruned. Pruning during hot summers can also help to open up canopies and reduce populations of certain scale species.

» photos on page 199

# Spider mite, Tetranychus spp.

**IMPACT** 

Feeding causes a stippling of light dots on leaves, which eventually turn yellow or red and drop off. Large amounts of webbing may cover leaves and twigs.

# MANAGEMENT OPTIONS

Damage is primarily of an aesthetic concern and can be managed by providing adequate irrigation and managing dust. Mite outbreaks often follow applications of broad-spectrum insecticides for other pests; use these materials carefully, for they also kill natural predators that typically provide good control of spider mites. See ipm.ucanr.edu/pmg/pestnotes/pn7405.html.

» photos on page 201



Star jasmine flowers. Photo: Luigi Rignanese.



Star jasmine foliage. Photo: Monica Dimson, UC Cooperative Extension.

#### PESTS OF STAR JASMINE, CONTINUED

# Armillaria root rot (caused by Armillaria mellea)

**IMPACT** 

Infects and kills cambial tissue, causing major roots and the trunk near the ground to die. Aboveground symptoms include undersized, discolored, and prematurely dropping leaves. Branch dieback often begins near the tops of plants. White mycelial plaques may form on the bark, with clusters of mushrooms forming at the base of the trunk. Black or dark reddish brown root-like structures (rhizomorphs) may be attached to the surface of the roots or root crown.

MANAGEMENT OPTIONS

Preventing infection and selecting resistant species are the only controls for this root rot. See ipm.ucanr. edu/pmg/garden/plants/diseases/armillariartrot.html.

» photos on page 146

# Phytophthora Root and Crown Rot (caused by *Phytophthora* spp.)

**IMPACT** 

Different species of *Phytophthora* fungus cause different symptoms, but general tree symptoms include reddish brown streaks on the outer and inner bark, as well as gum or dark sap oozing from the diseased area. Infected trees may appear drought stressed as leaves turn dull green, yellow, or red. Plants may experience overall wilting. Decline may occur slowly, over several years, or rapidly, within the first warm weather of the season.

MANAGEMENT OPTIONS

Phytophthora pathogens are favored by wet conditions, and risk of disease can be reduced with good water management. The disease tends to affect plants in poorly drained areas, where susceptible plants are surrounded by standing water or saturated soil for prolonged periods of time. Provide adequate drainage and know the water needs of individual plants. Trees that have evolved in dry conditions can be especially susceptible to Phytophthora when planted in an irrigated landscape. Younger trees are also vulnerable to rapid decline as their root systems and crowns are smaller. See ipm.ucanr.edu/pmg/pestnotes/pn74133.html.

# Plant Profiles Succulents

#### **BLUE FOX TAIL AGAVE**

Agave attenuata 'Arboleda Blue'

PLANT TYPE	Succulent
PLANT SIZE	3-4 feet tall by 3-4 feet wide
CARE	Full sun to some light; low water needs; requires well-drained soil

#### **POSSIBLE PESTS**

# Agave snout weevil, Scyphophorus acupunctatus

#### **IMPACT**

Female weevils chew into the plant base (look for a small, pencil-sized hole towards the base of a leaf), where they lay their eggs and infect the plant with a species of *Erwinia* bacteria. Hatched larvae feed on the rotting plant material. The bacterial infection is what actually causes the most damage; it induces wilting, accompanied by a putrid odor, and may cause the plant to collapse and die.

# MANAGEMENT OPTIONS

Remove all infected plant parts from the area and search surrounding soil for adult weevils or larvae. Preventative pesticides are available where snout weevil infestations are known to occur; these can be applied around the base of the plant in early April and late May. Selecting non-host species of agave is the best way to avoid an infestation; preferred species include varieties of *Agave Americana*, *A. murpheyi*, *A. parryi*, *A. tequilana*, and *A. weberi*.

» photos on page 175

# Mealybugs (multiple genera)

#### **IMPACT**

Congregate in large numbers, forming white, cottony masses on plants. May feed on stems or leaves, slowing plant growth and causing premature leaf drop or twig dieback.

# MANAGEMENT OPTIONS

Moderate mealybug feeding will not cause significant damage. Natural predators and parasites may provide adequate control of most species. Conserve natural enemies by avoiding broad-spectrum insecticide sprays and by managing ants, which are attracted to mealybug honeydew and may protect them from beneficial insects. Removing overwintering sites may help to reduce populations. See: ipm.ucanr.edu/pmg/garden/plants/invert/mealybugs.html.

» photos on page 193



Fox tail agave. Photo: Monica Dimson, UC Cooperative Extension.



Flowering stalks of fox tail agave. Photo: Forest and Kim Starr.

#### PESTS OF BLUE FOX TAIL AGAVE, CONTINUED

#### Scales, family *Diaspididae* (armored) or *Coccidae* (soft)

IMPACT

Different hosts are affected by different scale species. Infested plants are weakened, grow more slowly, and appear water stressed. Heavily infested plant parts may die. Leaves may turn yellow and drop prematurely or turn brown and give plants a scorched appearance. Some scales secrete honeydew, which encourages ant activity and sooty mold growth.

MANAGEMENT OPTIONS

Natural predators and parasites often supply sufficient control of scales, unless these natural enemies are disrupted by ants, dust, or applications of broad-spectrum insecticides. If infestations are limited to a few parts of smaller plants, infested parts can be pruned. Pruning during hot summers can also help to increase air circulation and reduce populations of certain scale species.

» photos on page 199

# Anthracnose (caused by multiple genera of fungi)

**IMPACT** 

Causes dark, sunken lesions on leaves, stems, flowers, and fruits. Infected leaves may have small tan, brown, black, or tarlike spots, depending on the species. New leaves are more affected than mature leaves. However, anthracnose rarely causes permanent damage to trees in California.

MANAGEMENT OPTIONS

Anthracnose cannot be effectively controlled during the season that symptoms develop or become severe. Rake and dispose of fallen plant parts during the growing season and in fall. Prune during winter to increase air circulation and remove the previous season's infected foliage. The disease is favored by wet conditions; a wet spring or irrigation that hits foliage could result in a disease outbreak. See ipm.ucanr.edu/pmg/pestnotes/pn7420.html.

» photos on page 145

# Damping-off disease (caused by Rhizoctonia and Pythium fungi)

**IMPACT** 

Infection by these diseases may cause: seeds to decay before emerging; young plants to rot or partially rot near the soil surface, causing plants to fall or remain stunted before dying; infection at the root tips of young plants that progresses up the stem.

MANAGEMENT OPTIONS Damping-off is promoted by overwatering or poor soil drainage. Proper irrigation and soil aeration will help reduce susceptibility of young plants to infection. Excessive fertilization that injures seedlings or causes soft growth may also increase vulnerability to damping-off disease. See ipm.ucanr.edu/pmg/pestnotes/pn74132.html.

» photos on page 153

# Phytophthora Root and Crown Rot (caused by *Phytophthora* spp.)

**IMPACT** 

Different species of *Phytophthora* fungus cause different symptoms, but general symptoms include reddish brown streaks on the outer and inner bark, as well as gum or dark sap oozing from the diseased area. Infected plants may appear drought stressed as leaves turn dull green, yellow, or red. Plants may experience overall wilting. Decline may occur slowly, over several years, or rapidly, within the first warm weather of the season.

MANAGEMENT OPTIONS

Phytophthora pathogens are favored by wet conditions, and risk of disease can be reduced with good water management. The disease tends to affect plants in poorly drained areas, where susceptible plants are surrounded by standing water or saturated soil for prolonged periods of time. Provide adequate drainage and know the water needs of individual plants. Plants that have evolved in dry conditions can be especially susceptible to Phytophthora when planted in an irrigated landscape. Younger plants are also vulnerable to rapid decline. See ipm.ucanr.edu/pmg/pestnotes/pn74133.html.

# **DASYLIRION AGAVE**

# Agave dasylirioides

PLANT TYPE	Succulent
PLANT SIZE	2-3 feet tall by 1-2 feet wide
CARE	Full sun to light shade; low water needs; requires well-drained soil

# **POSSIBLE PESTS**

See possible pests of Blue Fox Tail Agave, Agave attenuata 'Arboleda Blue'



Dasylirion Agave. Photo: San Marcos Growers.


# **COASTAL AGAVE**

Agave shawii

PLANT TYPE	Succulent
PLANT SIZE	2-3 feet tall by 3-4 feet wide
CARE	Full sun to light shade; low water needs; requires well-drained soil

# **POSSIBLE PESTS**

See possible pests of Blue Fox Tail Agave, Agave attenuata 'Arboleda Blue'



Coastal agave. Photo: Keir Morse.

# **SUNRISE TEQUILA AGAVE**

Agave tequilana 'Sunrise'

PLANT TYPE	Succulent
PLANT SIZE	4-6 feet tall by 4-6 feet wide
CARE	Full sun to light shade; low water needs; requires well-drained soil

#### **POSSIBLE PESTS**

See possible pests of Blue Fox Tail Agave, Agave attenuata 'Arboleda Blue'



Sunrise tequila agave. Photo: Stan Shebs.

# **OCTOPUS AGAVE**

Agave vilmoriniana

PLANT TYPE	Succulent
PLANT SIZE	3-4 feet tall by 3-4 feet wide
CARE	Full sun to light shade; low water needs; requires well-drained soil

# **POSSIBLE PESTS**

See possible pests of Blue Fox Tail Agave, Agave attenuata 'Arboleda Blue'



Octopus agave. Photo: Zoya Akyulova.

#### **BAUER'S DRACAENA PALM**

Cordyline 'Baueri'

PLANT TYPE	Perennial shrub
PLANT SIZE	5-10 feet tall by 3-5 feet wide
CARE	Partial to full sun; low water needs once established—regular watering schedule required to establish root system

#### **POSSIBLE PESTS**

# Foliage-feeding caterpillars (multiple genera)

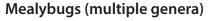
IMPACT Feeding behavior varies by species; caterpillars may devour the entire leaf and stem, create "nests" in foliage, feed beneath a protective canopy of silk, or fold or roll leaves together to form shelters.

Defoliation is unlikely to kill Bauer's Dracaena Palm.

MANAGEMENT OPTIONS

Clip and dispose of infested foliage. Remove and dispose of any egg masses. Many foliage-feeding caterpillar populations are controlled by general predators, parasites, or naturally occurring viruses.

» photos on page 185



**IMPACT** Usually found toward the leaf bases on Cordyline.

Congregate in large numbers, forming white, cottony masses on plants. May feed on stems or leaves, slowing plant growth and causing premature leaf

drop or twig dieback.

MANAGEMENT OPTIONS

Moderate mealybug feeding will not cause significant damage. Natural predators and parasites typically provide adequate control of most species. Conserve these natural enemies by avoiding broad-spectrum insecticide sprays and by managing ants, which are attracted to mealybug honeydew and may protect them from beneficial insects. Removing overwintering sites can help to reduce populations. See: ipm.ucanr.edu/pmg/garden/plants/invert/mealybugs.html.

» photos on page 193



Dracaena palm. Photo: Doreen Wynja, Monrovia.

#### PESTS OF BAUER'S DRACAENA PALM, CONTINUED

#### Scales, family *Diaspididae* (armored) or *Coccidae* (soft)

# **IMPACT**

Different hosts are affected by different scale species. Infested plants are weakened, grow more slowly, and appear water stressed. Leaves may turn yellow and drop prematurely, giving plants a scorched appearance. On Cordyline, lower leaves are usually more affected. Some scales secrete honeydew, which encourages ant activity and sooty mold growth.

# MANAGEMENT OPTIONS

Natural predators and parasites often supply sufficient control of scales, unless these natural enemies are disrupted by ants, dust, or applications of broadspectrum insecticides. Small infestations can be wiped off of leaves, or the leaves themselves can be removed. Pruning during hot summers can also help to open up canopies and reduce populations of certain scale species.

» photos on page 199

# Cordyline slime flux (caused by multiple species of bacteria)

#### **IMPACT**

Enters the plant through pre-existing wounds, typically caused by frost damage. Wounds may ooze a white liquid that may be frothy, have a slight orange tint, or have a foul odor. There may also be black stains beneath the ooze. Younger plants are more prone to frost damage, which can cause plants to wilt and appear to be rotting at the stem and the growing center.

# MANAGEMENT OPTIONS

The disease is not fatal, but because it is associated with frost damage, the affected plants parts may need to be removed. The ooze can be wiped or scrubbed off, but there is curative treatment available.

#### **GIANT CHALK DUDLEYA**

# Dudleya brittonii

PLANT TYPE	Succulent
PLANT SIZE	< 1 foot tall by 1-2 feet wide
CARE	Full sun; low water needs; requires well-drained soil

#### **POSSIBLE PESTS**

# Aphids (multiple genera)

IMPACT

Attracted to the flowering stalks of Dudleya. Feeding may produce honeydew, which often turns black with sooty mold fungus. Certain species of aphid can transmit viruses from plant to plant. Damage is primarily aesthetic, and aphids rarely kill a host plant.

MANAGEMENT OPTIONS

Prune out infested areas and remove nearby weeds that may harbor aphids. Limit nitrogen fertilizer applications, as high levels of nitrogen favor aphid reproduction. Insecticides are rarely needed, as most plants can tolerate low to moderate levels of aphid activity. It may be necessary to manage honeydewfeeding ants, which sometimes protect aphids from natural predators. See ipm.ucanr.edu/pmg/pestnotes/pn7404.html.

» photos on page 178

# Mealybugs (multiple genera)

**IMPACT** 

Congregate in large numbers, forming white, cottony masses on plants. May feed on stems or leaves, slowing plant growth and causing premature leaf drop or twig dieback.

MANAGEMENT OPTIONS

Moderate mealybug feeding will not cause significant damage. Natural predators and parasites may provide adequate control of most species. Conserve natural enemies by avoiding broad-spectrum insecticide sprays and by managing ants, which are attracted to mealybug honeydew and may protect them from beneficial insects. Removing overwintering sites may help to reduce populations. See: ipm.ucanr.edu/pmg/garden/plants/invert/mealybugs.html.

» photos on page 193



Giant chalk dudleya. Photo: Zoya Akulova.

#### PESTS OF GIANT CHALK DUDLEYA, CONTINUED

# Snails and slugs (multiple genera)

**IMPACT** Feed on a wide variety of living plants and decaying plant matter. They chew irregular holes with

smooth edges in leaves and flowers and will also clip fruit, young bark, and other succulent plant

parts.

MANAGEMENT OPTIONS

Avoid overwatering, as snails and slugs often indicate excess moisture. If possible, adjust irrigation schedule. Many commercial snail baits are effective at controlling damage. If baits cannot be used, removing debris under and around plants will eliminate daytime shelters for snails and slugs. Ornamentals in planter beds can be protected with several types of barriers, including copper flashing and screen. See ipm.ucanr.edu/PMG/PESTNOTES/pn7427.html.

» photos on page 200

# Powdery mildew (Podosphaera spp., Sphaerotheca spp.)

IMPACT White to gray powdery mycelium and spore growth forms on the leaves, flowers, fruits, and

shoots of infected plants.

MANAGEMENT OPTIONS

Powdery mildew is favored by shade and moderate temperatures. Planning for adequate sun, providing good air circulation, and avoiding excess fertilizer applications help prevent disease

development. See ipm.ucanr.edu/pmg/pestnotes/pn7494.html.

» photos on page 165

#### Alterneria diseases

IMPACT Dark brown to black spots that develop in a target pattern of concentric rings.

MANAGEMENT OPTIONS

Avoid overwatering and plant dudleya so that water does not collect and pool in the leaves. Growth and spread of *Alternaria* fungi are typically facilitated by periods of rain, heavy dew, or moist soil conditions. Free moisture must be available for infection. Fungicides are available for some species of *Alternaria*. See anreatalog.ucanr.edu/pdf/8040.pdf.

# **OUR LADY'S CANDLE**

Hesperoyucca whipplei ssp. intermedia (syn. Yucca whipplei ssp. intermedia)

PLANT TYPE	Succulent
PLANT SIZE	2-3 feet tall by 3-4 feet wide
CARE	Full sun; low water needs; requires well-drained soil

#### **POSSIBLE PESTS**

# Spider mite, Tetranychus spp.

**IMPACT** Feeding causes a stippling of light dots on leaves,

> which eventually turn yellow or red and drop off. Large amounts of webbing may cover foliage.

MANAGEMENT **OPTIONS** 

Damage is primarily of an aesthetic concern and can be managed by providing adequate irrigation and managing dust. Mite outbreaks often follow applications of broad-spectrum insecticides for other pests; use these materials carefully, for they also kill natural predators that typically provide good control of spider mites. See ipm.ucanr.edu/pmg/pestnotes/ pn7405.html.



Our Lady's Candle, Hesperoyucca whipplei. Photo: Keir Morse.

#### **SOFT LEAF YUCCA**

# Yucca recurvifolia

PLANT TYPE	Succulent
PLANT SIZE	6-8 feet tall
CARE	Full sun; low water needs—requires regular watering after planting, which can be reduced after establishment; prefers well-drained soil

#### **POSSIBLE PESTS**

# Spider mite, Tetranychus spp.

**IMPACT** Feeding causes a stippling of light dots on leaves,

which eventually turn yellow or red and drop off. Large amounts of webbing may cover foliage.

MANAGEMENT OPTIONS Damage is primarily of an aesthetic concern and can be managed by providing adequate irrigation and managing dust. Mite outbreaks often follow applications of broad-spectrum insecticides for other pests; use these materials carefully, for they also kill natural predators that typically provide good control of spider mites. See ipm.ucanr.edu/pmg/pestnotes/pn7405.html.





Soft leaf yucca. Photo: Wiki user Cillas.

# Ground squirrel, Spermophilus beecheyi

IMPACT
MANAGEMENT
OPTIONS

Ground squirrels may feed on young Yucca plants until they have become well established. Exclusion of ground squirrels is difficult to achieve. If only a few plants require protection, barriers such as those used for rabbits (see above) may deter ground squirrels. However, baiting or fumigation may also be necessary to manage ground squirrels. See ipm.ucanr.edu/pmg/pestnotes/pn7438.html.

» photos on page 214

# Rabbits - Jackrabbit, Lepus californicus; Desert Cottontail, Sylvilagus audubonii; Brush Rabbit; S. bachmani

MANAGEMENT OPTIONS

**IMPACT** 

Rabbits may feed on young Yucca plants until they have become well established.

Set up protective barriers around young plants until they have become more stablished. Bury the bottom of the barrier at least 6-10 inches into the ground. Bending a few inches of the bottom of the fence outward will also help deter rabbits from digging beneath it. If using chicken wire, use a

mesh size of less than 1 inch to keep away young rabbits.

# Plant Profiles Trees

# **WHITE ALDER**

# Alnus rhombifolia

PLANT TYPE	Deciduous tree
PLANT SIZE	50-90 feet tall
CARE	Full sun to partial shade; moderate to regular water needs

#### **POSSIBLE PESTS**

#### Alder flea beetle, Macrohaltica ambiens

IMPACT Both larvae and adults feed on leaves, skeletonizing

with dieback or herbicide sprays.

MANAGEMENT OPTIONS

Lasting damage from flea beetle defoliation is rare, and insecticide use is rarely warranted. Minimize use of broad spectrum pesticides in order to conserve natural enemy populations, which usually provide adequate control of the beetle. Maintaining plant vigor through proper cultural care will also help the host tree tolerate the infestation.

leaves and causing defoliation that may be confused

» photos on page 176



IMPACT Larvae tunnel beneath the bark, causing wet, sappy

areas on the bark of the main trunk, which may crack.

Boring may kill limbs or entire trees.

MANAGEMENT OPTIONS Prevention is the most effective management of flatheaded borers, which typically attack trees that have been previously injured or damaged. Providing proper care and protecting landscape plants from injury will make them less attractive to the borers. Avoid pruning spring-summer while adults are active. Properly dispose of infested wood material, as beetles may emerge from logs and attack nearby plants. See ipm.ucanr.edu/pmg/garden/plants/invert/flatheaded. html.

» photos on page 184



White alder tree. Photo: C. Stubler, M. Ritter, W. Mark and J. Reimer.



White alder foliage. Photo: Keir Morse.

#### PESTS OF WHITE ALDER, CONTINUED

#### Foliage-feeding caterpillars (multiple genera)

**IMPACT** 

Feeding behavior varies by species; caterpillars may devour the entire leaf and stem, create "nests" in foliage, feed beneath a protective canopy of silk, or fold or roll leaves together to form shelters. Defoliation may kill the entire plant, but this has not been observed as a huge problem for White Alder.

MANAGEMENT OPTIONS

Clip and dispose of infested foliage. Remove and dispose of any egg masses. Many foliage-feeding caterpillar populations are controlled by general predators, parasites, or naturally occurring viruses.

» photos on page 185

# Polyphagous shot hole borer, Euwallacea sp. and Fusarium dieback (caused by Fusarium euwallaceae)

**IMPACT** 

Beetle vectors the Fusarium dieback disease, which damages the host tree's xylem vessels and may lead to branch dieback and overall decline. The beetle bores perfectly round, < 1 mm entry-holes into trunks and primary branches. It then creates galleries in the wood where it lays its eggs and grows the Fusarium fungus. On Alder, wet, dark stains (or white/yellow stains when dry) appear around the entry-hole. Alder is a reproductive host of PSHB, meaning that it is both susceptible to the Fusarium dieback disease and can support beetle reproduction.

MANAGEMENT OPTIONS

Currently, most heavily infested or isolated host trees need to be removed entirely or pruned (if the infestation is confined to a few branches). Because the beetle can survive for several months in cut wood, infested material must be handled properly to prevent spreading the insect to uninfested sites. Ideally, wood should be chipped to less than < 1 inch in diameter, then solarized, composted, or taken to a landfill for use as Alternative Daily Cover. If wood cannot be chipped, logs must be solarized, frozen, or kiln-dried. Chemical treatment requires a bark spray for the beetles combined with soil injection/soil drench of a fungicide. Efficacies of various insecticides and fungicides are currently being researched. Visit pshb.org or eskalenlab.ucr.edu for research updates and contact information.

» photos on page 197

# Scales, family Diaspididae (armored) or Coccidae (soft)

**IMPACT** 

Different hosts are affected by different scale species. Infested plants are weakened, grow more slowly, and appear water stressed. Heavily infested branches and other plant parts may die. Leaves may turn yellow and drop prematurely or turn brown and remain on dead branches, giving plants a scorched appearance. Some scales secrete honeydew, which encourages ant activity and sooty mold growth.

MANAGEMENT OPTIONS Natural predators and parasites often supply sufficient control of scales, unless these natural enemies are disrupted by ants, dust, or applications of broad-spectrum insecticides. If infestations are limited to a few parts of smaller plants, these infested twigs and branches can be pruned. Pruning during hot summers can also help to open up canopies and reduce populations of certain scale species.

» photos on page 199

#### PESTS OF WHITE ALDER, CONTINUED

#### Collar rot (caused by *Phytophthora siskiyouensis*)

**IMPACT** 

Cankers form around the root base or near the soil line. Dark brown to black spots and patches on the bark ooze a dark reddish-brown fluid. Bleeding may be accompanied by cracks in the bark. Beneath the bark, the vascular tissue will be a cinnamon to dark brown color. May or may not show canopy dieback.

MANAGEMENT OPTIONS

Collar rot is favored by saturated soils and can be found in areas that are subject to flooding or overwatering. Improve drainage and keep the lower trunk dry. This may require adjusting sprinklers that hit tree trunks. While no fungicides are specifically registered for use on Alder, certain treatments may help protect plants if drainage and irrigation issues are addressed.

» photos on page 150

# Nectria canker (caused by Neonectria major)

**IMPACT** 

Early infection is indicated by spots on the bark that secrete a dark exudate. These spots gradually enlarge, cracks begin to form in the bark, and cankers (often with a cat-eyed shape) develop. May result in tree death. Pathogens may enter the host through any natural opening.

MANAGEMENT OPTIONS Weakened or drought-stressed trees are more susceptible to infection. It is important to maintain plant vigor and to avoid wounds through which the pathogens may infect the host. Infected hosts can be thinned during the winter or early spring to potentially reduce pathogens. Severely cankered or dead branches or trees should be removed and destroyed.

» photos on page 162

# Powdery mildew (Podosphaera spp., Sphaerotheca spp.)

**IMPACT** 

White to gray powdery mycelium and spore growth forms on the leaves, flowers, fruits, and shoots of infected plants.

MANAGEMENT OPTIONS

Powdery mildew is favored by shade and moderate temperatures. Planning for adequate sun, providing good air circulation, and avoiding excess fertilizer applications help prevent disease development. See ipm.ucanr.edu/pmg/pestnotes/pn7494.html.

» photos on page 165

#### Root knot nematodes, *Meloidogyne* spp.

**IMPACT** 

Cause distinctive swellings (galls) on the roots of affected plants. Nematodes feed inside the galls, which constrict the water- and nutrient-conducting abilities of the roots. Galls may also crack open, allowing other disease-causing microorganisms to infect the plant. Aboveground, infested plants may wilt, have yellowed leaves, and appear otherwise water stressed.

MANAGEMENT OPTIONS

Galls cannot be rubbed off the roots; this may also remove beneficial nodules. Management is generally very difficult and no chemical pesticides are available. The best way to manage nematodes is to avoid planting infested material or to select resistant plant varieties. Existing infestations need to be contained; these can spread via irrigation water runoff or in soil attached to tools and equipment. Soil solarization can temporarily reduce populations. See ipm.ucanr.edu/pmg/pestnotes/pn7489.html.

#### MARINA STRAWBERRY TREE

Arbutus 'Marina'

PLANT TYPE	Evergreen tree
PLANT SIZE	40-50 feet tall by 25-40 feet wide
CARE	Full sun or light shade in hot areas; low water needs; requires regular water while young trees are becoming established

#### **POSSIBLE PESTS**

# Foliage-feeding caterpillars (multiple genera)

IMPACT Feeding behavior varies by species; caterpillars may devour the entire leaf and stem, create "nests" in foliage, feed beneath a protective canopy of silk, or fold or roll leaves together to form shelters.

Caterpillars rarely pose a serious threat to Strawberry

Tree health.

MANAGEMENT OPTIONS Caterpillars are easily managed by pruning infested foliage. Remove and dispose of any egg masses. Many foliage-feeding caterpillar populations are controlled by general predators, parasites, or naturally occurring viruses.

» photos on page 185

# Madrone psyllid, Euphyllura arbuti

IMPACT Commonly found around Strawberry Tree flowers.

Produces copious amounts of a white, wax-like

material.

MANAGEMENT OPTIONS

Madrone psyllids are not considered a major pest and

can be easily controlled by pruning.







Marina strawberry tree, flowers and foliage, and peeling bark. Photos: Monica Dimson, UC Cooperative Extension.

#### PESTS OF MARINA STRAWBERRY TREE, CONTINUED

#### Annosus root disease (caused by Heterobasidion annosum or Fomes annosus)

**IMPACT** 

Infects the roots or butt of host tree. May cause extensive root decay and gradual tree death. Bark may separate from the tree, revealing dark brown streaks on the wood beneath. Silver or whitish flecks may appear on the inner bark surface, with small whitish mycelial growths on the outer bark. Conks may form on the root crown. These may form a small button, seashell-like bracket, or amorphous whitish, gray, or light brown growth.

MANAGEMENT OPTIONS

Avoid wounding trees, as wounds may become infection sites. Borax can be applied to fresh cuts to avoid infection if *H. annosum* is known to be in the area.

# Phytophthora Root and Crown Rot (caused by *Phytophthora* spp.)

**IMPACT** 

Different species of *Phytophthora* fungus cause different symptoms, but general tree symptoms include reddish brown streaks on the outer and inner bark, as well as gum or dark sap oozing from the diseased area. Infected trees may appear drought stressed as leaves turn dull green, yellow, or red. Plants may experience overall wilting. Decline may occur slowly, over several years, or rapidly, within the first warm weather of the season.

MANAGEMENT OPTIONS Phytophthora pathogens are favored by wet conditions, and risk of disease can be reduced with good water management. The disease tends to affect plants in poorly drained areas, where susceptible plants are surrounded by standing water or saturated soil for prolonged periods of time. Provide adequate drainage and know the water needs of individual plants. Trees that have evolved in dry conditions can be especially susceptible to Phytophthora when planted in an irrigated landscape. Younger trees are also vulnerable to rapid decline as their root systems and crowns are smaller. See ipm.ucanr.edu/pmg/pestnotes/pn74133.html.

» photos on page 164

# Twig dieback and trunk cankers (caused by Neofusicoccum arbuti, Botryosphaeria dothidea)

**IMPACT** 

Damage and kill the cambium, which is responsible for tree growth. Vigorous trees may be able to tolerate multiple cankers for several years, but some infected trees rapidly decline and die within 1-2 years. Bark becomes discolored, then peels off to reveal blackened and cracked wood. The two diseases are often present together. Twig dieback starts at branch tips and works downward. Cankers tend to occur on the main trunk or major branches, but may also be on smaller twigs. Cankers spiral around the trunk or branch, typically developing after bark injury.

MANAGEMENT OPTIONS

Monitor trees for early signs of the diseases so that they can be caught early. Pruning infested branches, shoots, and flowering stalks can be somewhat effective at slowing the progression of the disease. However, if the diseases become established in the trunk, control options are limited. No fungicides are known to be effective. Minimize host susceptibility by providing good cultural care: avoid bark injury to prevent cankers and apply deep waterings to help prevent twig dieback. The diseases are usually associated with drought, but it is also important to avoid overwatering and to provide good drainage as the trees are also susceptible to root and crown rot.

#### **INCENSE CEDAR**

# Calocedrus decurrens

PLANT TYPE	Evergreen tree
PLANT SIZE	70-90 feet tall
CARE	Full sun to light shade; low water needs; requires a few deep waterings during summer to avoid drought injury

#### **POSSIBLE PESTS**

# Mountain pine beetle, Dendroctonus ponderosae

IMPACT Attacks the mid-trunk of large trees. Boring activity

causes the canopy to turn yellow to red within 8-10 months of attack. Brown, pink, or white pitch tubes (resin masses) appear where the beetle has bored into the trunk. Infestation may also be evidenced by woodpecker feeding on trunk and the presence of long, J-shaped galleries in the wood or eggs, over-

wintering larvae, pupae, and/or adults under the bark.

MANAGEMENT OPTIONS

Improving host vigor often makes trees less susceptible to this beetle, which typically seeks stressed, damaged, or older trees. Leave adequate space between trees and thin susceptible stands if necessary. Sprays are available for short-term or preventative control. See ipm.ucanr.edu/pmg/pestnotes/pn7421.html.

F---------

# Western conifer seed bug, Leptoglossus occidentalis

IMPACT Consumes large amounts of seed by sucking out

the pulp. Large numbers of adults may suddenly invade buildings in search of overwintering sites or

congregate on the outside of structures.

MANAGEMENT OPTIONS Exclude the insects from buildings with well-fitting

window screens and doors.

» photos on page 206

» photos on page 194



Incense cedar. Photo: Scott Loring.



Incense cedar fruit and foliage. Photo: Daniel Passarini.



Incense cedar bark. Photo: Jean Pawek.

#### PESTS OF INCENSE CEDAR, CONTINUED

#### Annosus root disease (caused by Heterobasidion annosum or Fomes annosus)

**IMPACT** 

Infects the roots or butt of host tree. May cause extensive root decay and gradual tree death. Bark may separate from the tree, revealing dark brown streaks on the wood beneath. Silver or whitish flecks may appear on the inner bark surface, with small whitish mycelial growths on the outer bark. Conks may form on the root crown. These may form a small button, seashell-like bracket, or amorphous whitish, gray, or light brown growth.

MANAGEMENT OPTIONS

Avoid wounding trees, as wounds may become infection sites. Borax can be applied to fresh cuts to avoid infection if *H. annosum* is known to be in the area.

# Dry pocket rot (caused by Oligoporus amarus)

**IMPACT** 

Causes heartwood to rot. Early indicators include yellowish-brown discoloration in the heartwood. Advance decay indicated by round-ended pockets of dark brown, crumbly dry rot with long vertical shrinkage cracks; annual hoof-shaped, whitish to bright yellow conks appear on the bark, these are soft and moist at first, then dry with age; woodpecker feeding on insects that attack the conks.

MANAGEMENT OPTIONS

Dry pocket rot is mainly a problem on older trees and trees growing in excessively wet conditions (i.e. poorly-drained areas or areas that retain a lot of surface moisture). Adjust irrigation and/or drainage as necessary. Avoid wounding trees, as hosts become infected primarily through open wounds, large open knots, and broken branch stubs. Trees with conks pose a hazard in recreation areas and should be removed.

» photos on page 156

# Phytophthora Root and Crown Rot (caused by *Phytophthora* spp.)

**IMPACT** 

Different species of *Phytophthora* fungus cause different symptoms, but general tree symptoms include reddish brown streaks on the outer and inner bark, as well as gum or dark sap oozing from the diseased area. Infected trees may appear drought stressed as leaves turn dull green, yellow, or red. Plants may experience overall wilting. Decline may occur slowly, over several years, or rapidly, within the first warm weather of the season.

MANAGEMENT OPTIONS

Phytophthora pathogens are favored by wet conditions, and risk of disease can be reduced with good water management. The disease tends to affect plants in poorly drained areas, where susceptible plants are surrounded by standing water or saturated soil for prolonged periods of time. Provide adequate drainage and know the water needs of individual plants. Trees that have evolved in dry conditions can be especially susceptible to Phytophthora when planted in an irrigated landscape. Younger trees are also vulnerable to rapid decline as their root systems and crowns are smaller. See ipm.ucanr.edu/pmg/pestnotes/pn74133.html.

#### **EASTERN REDBUD**

Cercis canadensis 'Forest Pansy'

PLANT TYPE	Deciduous tree
PLANT SIZE	20-30 feet tall by 15-25 feet wide
CARE	Full sun; regular water required

#### **POSSIBLE PESTS**

# Foliage-feeding caterpillars (multiple genera)

**IMPACT** Feeding behavior varies by species; caterpillars may

devour the entire leaf and stem, create "nests" in foliage, feed beneath a protective canopy of silk, or fold or roll leaves together to form shelters.

Defoliation is unlikely to cause serious harm to

redbud.

MANAGEMENT Clip and dispose of infested foliage. Remove and dispose of any egg masses. Many foliage-feeding

caterpillar populations are controlled by general predators, parasites, or naturally occurring viruses.

» photos on page 185



Eastern redbud foliage. Photo: Ethan Simonoff.

# Treehoppers (Platycotis vittata, Stictocephala bisonia)

IMPACT Suck plant juices from foliage and produce honeydew,

which supports the growth of sooty mold. Create slits or punctures in the bark where they lay their eggs, causing bark to appear roughened and potential twig dieback. On redbud, damage is slight, but the white, sticky honeydew covering the treehopper eggs can be

very noticeable.

MANAGEMENT Insecticidal soaps or narrow-range oil can be applied during the dormant season to kill overwintering eggs.

Like leafhoppers, treehopper adults can be difficult to control. See ipm.ucanr.edu/pmg/garden/plants/

invert/treehopper.html.

» photos on page 205



Eastern redbud flowers. Photo: Gary A. Monroe.

# PESTS OF EASTERN REDBUD, CONTINUED

# Twig dieback and trunk canker (caused by Botryosphaeria ribis)

**IMPACT** 

Damages and kills the cambium, which is responsible for tree growth. Vigorous trees may be able to tolerate multiple cankers for several years, but some infected trees rapidly decline and die within 1-2 years. Twig dieback, seen as wilted and brown foliage, starts at branch tips and works downward. Dark, sunken cankers with black centers may girdle and kill branches.

MANAGEMENT OPTIONS

Monitor trees for early signs of the diseases so that they can be caught early. Pruning infested branches, shoots, and flowering stalks can be somewhat effective at slowing the progression of the disease. However, if the diseases become established in the trunk, control options are limited. No fungicides are known to be effective. Minimize host susceptibility by providing good cultural care. Avoid bark injury and prune dead or dying branches; the disease may enter the host through these wounds or weakened limbs. While the disease is usually associated with drought, but it is also important to avoid overwatering and to provide good drainage.

» photos on page 172

# Verticillium wilt (caused by Verticillium spp.)

**IMPACT** 

Foliage turns faded green, yellow, or brown and sometimes wilts in scattered portions of the canopy or on scattered branches. Shoots and branches wilt and die, usually beginning on side of the plant. Dark stains can be seen along the grain of the wood of newly infected branches.

MANAGEMENT OPTIONS

Affected branches can be pruned out. Severely diseased trees may need to be removed. The best way to avoid or combat the disease is to keep plants otherwise healthy, for infected trees are capable of recovering with proper cultural care. No fungicides are available to cure infected trees. See ipm.ucanr. edu/pmg/garden/plants/diseases/vertwilt.html.

# **WESTERN REDBUD**

# Cercis occidentalis

PLANT TYPE	Deciduous tree
PLANT SIZE	12-20 feet tall by 10-15 feet wide
CARE	Full to partial sun; low water needs; may require regular water to establish

# **POSSIBLE PESTS**

See possible pests of Eastern redbud, Cercis canadensis 'Forest Pansy'



Western redbud. Photo: Barry Rice.



Western redbud foliage. Photo: Monica Dimson, UC Cooperative Extension.



Western redbud flowers. Photo: Gary A. Monroe.

#### **VALENCIA ORANGE**

#### Citrus sinensis

PLANT TYPE	Evergreen tree
PLANT SIZE	Up to 25 feet tall by 20 feet wide
CARE	Full to partial sun; requires regular water

#### **POSSIBLE PESTS**

#### Ants

Common species: Argentine ant, *Linepithema humile*; Native gray ant, *Formica aerata*; Red imported fire ant, *Solenopsis invicta*; Southern fire ant, *S. xyloni* 

**IMPACT** 

Most pest ants feed on the honeydew produced by sap-sucking pests like aphids, mealybugs, scale, and whiteflies. They protect and tend to these insects, fighting off natural predators and parasites. The sub-sequent increase in the number of honeydew-producing insects then leads to exacerbated growth of sooty mold fungus. Some ants may also strip bark from young trees. Others may bite or sting when disturbed.



Ant control is often necessary in order to reduce numbers of honeydew producers. Skirt pruning (removing branches within 12-30 inches of the ground) and/or applying sticky materials to the trunk can prevent them from climbing into the canopy. Avoid using oil-based sticky materials, which can cause phytotoxicity. If snails are also a problem, choose a material containing tribasic copper sulfate to exclude both pests. Some sticky materials can cause bark damage if applied directly to the trunk. To prevent bark cracking, the material can be applied on top of a tree wrap. This is more labor intensive and may be reserved for younger or already weakened trees, which are more susceptible to bark damage. Apply the material higher above the ground to keep it from being wet by irrigation or collecting dirt too quickly. For various treatment options, see ipm.ucanr. edu/pmg/r107300211.html. For identification tips, see ipm.ucanr.edu/pmg/C107/m107bpants.html.

» photos on page 177



Valencia orange tree. Photo: Monica Dimson, UC Cooperative Extension.



Valencia orange fruit and foliage. Photo: Monica Dimson, UC Cooperative Extension.

#### PESTS OF VALENCIA ORANGE, CONTINUED

# Asian citrus psyllid, *Diaphorina citri*, and Huanglongbing disease (caused by *Candidatus Liberibacter asiaticus*)

**IMPACT** 

Asian citrus psyllid (ACP) attacks new citrus leaf growth and causes new leaf tips to twist or burn back. The primary concern over ACP is that it can carry and spread Huanglongbing (HLB) disease, which is considered one of the most destructive diseases of citrus worldwide. On HLB-infected trees, leaves are smaller than normal, yellow, and asymmetrically blotchy; fruit is also small, lopsided, and discolored with aborted seeds and bitter juice. Infected trees may be killed within 5-8 years.

# MANAGEMENT OPTIONS

There is no cure for HLB. As the disease is not yet widely distributed throughout California, rapid tree removal is critical for prevention of spread. Controlling ACP, the disease vector, can help to prevent HLB infection. Monitor regularly for ACP damage and treat as needed. Note that contact insecticides typically do not control all life stages and tend to show better efficacy against one stage over another. Releases of parasitic wasps began in 2012. While the wasps do provide some control, their populations have not reached high enough numbers to sufficiently control ACP and prevent the spread of HLB. Avoid using broad spectrum pesticides in order to preserve local parasitoid populations. See ipm.ucanr.edu/pmg/r107304411.html.

» photos on page 179

# Citrus leafminer, Phyllocnistis citrella

**IMPACT** 

Adult moths are attracted to new flush growth and lay their eggs on the underside of new leaves. Larvae feed by creating shallow tunnels (or mines) in young foliage, causing the leaves to curl and distort.

# MANAGEMENT OPTIONS

Leafminers prefer young, tender foliage and cannot tunnel in hardened leaves. Avoid applying nitrogen fertilizer while populations are high, or the new growth will be severely damaged. As pruning too frequently can also stimulate new flush growth, avoid pruning live branches more than once a year, so that cycles of flush growth are uniform and short. Do not prune off leaves that have been mined—the undamaged areas of the leaf are still able to produce food for the tree. Citrus leafminer damage is primarily aesthetic, and these cultural practices usually provide sufficient control. Tree growth and fruit production are unlikely to be affected in mature citrus trees. Younger citrus trees (less than 4 years old), however, may experience retarded growth if heavily infested. Various treatments are available for citrus leafminer control, but avoid using broad-spectrum insecticides in order to conserve the pest's natural enemies. See ipm.ucanr.edu/pmg/r107303211.html.

» photos on page 182

#### PESTS OF VALENCIA ORANGE, CONTINUED

#### Scales, family *Diaspididae* (armored) or *Coccidae* (soft)

IMPACT Different hosts are affected by different scale s

Different hosts are affected by different scale species. Infested plants are weakened, grow more slowly, and appear water stressed. Heavily infested plant parts may die. Leaves may turn yellow and drop prematurely or turn brown and remain on dead branches, giving plants a scorched appearance. Some scales secrete honeydew, which encourages ant activity and sooty mold growth.

MANAGEMENT OPTIONS

Natural predators and parasites often supply sufficient control of scales unless disrupted by ants, dust, or applications of broad-spectrum insecticides. If infestations are limited to a few parts of smaller plants, these infested twigs and branches can be pruned. Pruning during hot summers can also help to open up canopies and reduce populations of certain scale species.

» photos on page 199

# Snails and slugs (multiple genera)

**IMPACT** 

Feed on a wide variety of living plants and decaying plant matter. They chew irregular holes with smooth edges in leaves and flowers and will also clip fruit, young bark, and other succulent plant parts. On citrus trees, snails feed extensively on ripe or ripening fruit, leaving circular chewed areas in the rind. Damaged citrus leaves have large chewed areas along the margins. Snails and slugs are also food for rodents.

MANAGEMENT OPTIONS

Avoid overwatering, as snails and slugs often indicate excess moisture. If possible, adjust irrigation schedule. Many commercial snail baits are effective at controlling damage. If baits cannot be used, removing debris under and around plants will eliminate daytime shelters for snails and slugs. Ornamentals in planter beds can be protected with several types of barriers, including copper flashing and screen. See ipm.ucanr.edu/pmg/r107500111.html or ipm.ucanr.edu/pmg/pestnotes/pn7427.html.

» photos on page 200

# Ground squirrel, Spermophilus beecheyi

**IMPACT** 

Ground squirrels may be attracted to fruit and establish destructive burrows in the area. They will also gnaw on plastic irrigation heads and irrigation lines.

MANAGEMENT OPTIONS

Regularly remove fallen fruit to make the area less attractive to foraging ground squirrels. Exclusion is difficult to achieve. If only a few plants require protection, barriers such as those used for rabbits (see above) may deter ground squirrels. However, baiting or fumigation may also be necessary to manage ground squirrels. See ipm.ucanr.edu/pmg/pestnotes/pn7438.html.

» photos on page 214

## PESTS OF VALENCIA ORANGE, CONTINUED

# Pocket gopher, Thomomys spp.

**IMPACT** 

Pocket gophers may be attracted to fruit. Their burrow mounds and tunnels can pose a hazard to park visitors and divert and carry off irrigation water, leading to soil erosion. They will also gnaw and damage plastic water lines and lawn sprinkler systems.

MANAGEMENT OPTIONS

Address gopher problems as soon as their presence is detected. Regularly remove fallen fruit to make the area less attractive to gophers. Small areas with valuable hosts can be protected with underground fencing—extended at least 1 foot aboveground to deter gophers on the surface. Placing sprinkler lines or utility cables in 6-8 inches of coarse gravel can help to exclude gnawing gophers. Trapping provides effective control, but traps may pose a hazard to park visitors and dogs. Baiting and fumigation have similar risks. See ipm.ucanr.edu/pmg/pestnotes/pn7433.html.

» photos on page 215

# Rats, Rattus spp.

**IMPACT** 

Roof rats (*Rattus rattus*) and occasional Norway rats (*R. norvegicus*) are attracted to fruits, nuts, slugs, and snails. Roof rats are especially fond of citrus and often eat fruit that is still on the tree. They gnaw a hole through the rind and then remove the entire contents of mature fruit, leaving the hollowed-out rind on the tree. Once in the area, they will also cause damage to structures by gnawing on or tearing electrical wires, wooden material, and insulation material. Rats carry a number of diseases that can be transmitted to humans and animals.

MANAGEMENT OPTIONS

Management requires a combination of sanitation, exclusion measures, and, if necessary, population control. Collect and dispose of fallen fruit and other plant debris. Garbage should also be collected frequently, and trash cans should have tight-fitting lids to discourage scavenging. Thin out dense vegetation to make habitat less desirable to roof rats especially. Keep the rodents out of buildings by sealing cracks or openings in the foundation, around water pipes, electric wires, vents, etc.; installing tightly fitted doors, windows, and screens; and removing overhanging tree limbs within 3 feet of the roof so that it is more difficult for roof rats to move between them. Coarse steel wool, wire screen, and lightweight sheet metal are good materials for rat exclusion. Trapping is effective for population control, but traps must be kept away from park visitors and pets. See ipm.ucanr.edu/pmg/pestnotes/pn74106.html.

# **RUSTLEAF FIG**

# Ficus rubiginosa

PLANT TYPE	Evergreen tree
PLANT SIZE	35-50 feet tall by 35-60 feet wide
CARE	Full to partial sun; moderate water needs

#### **POSSIBLE PESTS**

# Scales, family *Diaspididae* (armored) or *Coccidae* (soft)

**IMPACT** 

Different hosts are affected by different scale species. Infested plants are weakened, grow more slowly, and appear water stressed. Heavily infested branches and other plant parts may die. Leaves may turn yellow and drop prematurely or turn brown and remain on dead branches, giving plants a scorched appearance. Some scales secrete honeydew, which encourages ant activity and sooty mold growth.

MANAGEMENT OPTIONS

Natural predators and parasites often supply sufficient control of scales, unless these natural enemies are disrupted by ants, dust, or applications of broadspectrum insecticides. If infestations are limited to a few parts of smaller plants, these infested twigs and branches can be pruned. Pruning during hot summers can also help to open up canopies and reduce populations of certain scale species.

» photos on page 199

# Spider mite, Tetranychus spp.

**IMPACT** 

Feeding causes a stippling of light dots on leaves, which eventually turn yellow or red and drop off. Large amounts of webbing may cover leaves and twigs.

MANAGEMENT OPTIONS

Damage is primarily of an aesthetic concern and can be managed by providing adequate irrigation and managing dust. Mite outbreaks often follow applications of broad-spectrum insecticides for other pests; use these materials carefully, for they also kill natural predators that typically provide good control of spider mites. See ipm.ucanr.edu/pmg/pestnotes/pn7405.html.

» photos on page 201



Rustleaf fig. Photo: M. Ritter, J. Reimer and C. Stubler via SelecTree.



Rustleaf fig foliage. Photo: M. Ritter, J. Reimer and C. Stubler via SelecTree.



Rustleaf fig fruit. Photo: M. Ritter, J. Reimer and C. Stubler via SelecTree.

#### PESTS OF RUSTLEAF FIG, CONTINUED

# Phytophthora Root and Crown Rot (caused by *Phytophthora* spp.)

#### **IMPACT**

Different species of *Phytophthora* fungus cause different symptoms, but general tree symptoms include reddish brown streaks on the outer and inner bark, as well as gum or dark sap oozing from the diseased area. Infected trees may appear drought stressed as leaves turn dull green, yellow, or red. Plants may experience overall wilting. Decline may occur slowly, over several years, or rapidly, within the first warm weather of the season.

# MANAGEMENT OPTIONS

Phytophthora pathogens are favored by wet conditions, and risk of disease can be reduced with good water management. The disease tends to affect plants in poorly drained areas, where susceptible plants are surrounded by standing water or saturated soil for prolonged periods of time. Provide adequate drainage and know the water needs of individual plants. Trees that have evolved in dry conditions can be especially susceptible to Phytophthora when planted in an irrigated landscape. Younger trees are also vulnerable to rapid decline as their root systems and crowns are smaller. See ipm.ucanr.edu/pmg/pestnotes/pn74133.html.

#### **JACARANDA**

# Jacaranda mimosifolia

PLANT TYPE	Semi-evergreen tree
PLANT SIZE	25-40 feet tall by 15-30 feet wide
CARE	Full sun; moderate water needs

#### **POSSIBLE PESTS**

## Oleander leaf scorch (caused by Xylella fastidiosa)

#### **IMPACT**

Interferes with the host tree's ability to transfer water and nutrients. Leaves or one or more branches on diseased trees may turn yellow and droop. Leaf margins turn a deeper yellow or brown and eventually die. The primary vector of the disease is the glassywinged sharpshooter (GWSS), which transfers the bacteria when feeding.

# MANAGEMENT OPTIONS

There is no known cure for oleander leaf scorch. Symptomatic branches can be pruned, but this will not save the plant. Removing the entire plant may help to reduce the source of the bacteria, thus preventing local GWSS from spreading it to other plants (it is possible for some species to harbor the bacteria without showing any symptoms of disease). Do not confuse leaf scorch symptoms with symptoms of drought or salt or boron toxicity. Drought stressed trees can sometimes recover when watered, but extra irrigation will not improve the appearance of a tree infected with leaf scorch. Salt or boron toxicity may cause leaf margins to brown, but the toxicity does not cause leaves to droop, and symptoms are typically more evident in older leaves. See ipm.ucanr.edu/pmg/ pestnotes/pn7480.html.



Jacaranda in bloom. Photo: M. Ritter, W. Mark, and J. Reimer via SelecTree.



Jacaranda foliage. Photo: M. Ritter, W. Mark, and J. Reimer via SelecTree.

#### **CALIFORNIA WALNUT**

Juglans regia 'Howard' and 'Franquette'

PLANT TYPE	Deciduous tree
PLANT SIZE	40-80 feet tall by 30-60 feet wide
CARE	Full sun; requires regular water

#### **POSSIBLE PESTS**

# Codling moth, Cydia pomonella

IMPACT Larvae feed on walnut kernels. If damaged early

in the season, small walnuts will quickly drop off trees. Damaged fruit may have frass-filled holes and contain pink to whitish larvae with brown heads.

MANAGEMENT OPTIONS

Codling moth prefers apples or pears to walnuts and is unlikely to become too problematic on non-commercial walnut trees. Sanitation is the first and most important step for codling moth management. Collect and dispose of infested walnuts, whether on the tree or dropped onto the ground. Traps and insecticides are also available, but should be applied in conjunction with sanitation methods. See ipm.ucanr. edu/pmg/pestnotes/pn7412.html.

» photos on page 183

# Deep bark canker (caused by Erwinia rubrifaciens)

**IMPACT** 

Causes deep cracks that run down tree scaffolds and trunks. Cracks ooze a reddish to dark brown substance from late spring through early fall. Beneath the bark surface, wood may be stained with dark brown to black streaks that run several feet up and down the trunk or affected branches. Numerous small, round, dark-colored spots extend into the wood beneath the cankered areas.

MANAGEMENT OPTIONS

Management options: Keep trees healthy so that they can tolerate some deep bark canker. Host trees will often respond to an improvement in cultural practices, including adjustments to water, fertilizer, and pruning activities. Hosts will only fail to recover if adverse growing conditions are not or cannot be addressed.

» photos on page 154



California walnut. Photo: C. Stubler, W. Mark, and J. Reimer via SelecTree.



California walnut fruit and foliage. Photo: C. Stubler, W. Mark, and J. Reimer via SelecTree.



California walnut flowers. Photo: C. Stubler, W. Mark, and J. Reimer via SelecTree.

#### PESTS OF CALIFORNIA WALNUT, CONTINUED

# Crown gall (caused by Agrobacterium tumefaciens)

**IMPACT** 

Causes rough, wart-like growths (galls), primarily on the root crown at the soil line or just below the soil surface. Galls are initially smooth, then develop rapidly into larger, rough, warty, or cracked swellings. Typically will not cause serious harm to woody plants unless galls appear in the root crown area when plants are young. On young plants, crown gall may cause stunting, make the tree more susceptible to wind damage and drought stress, or girdle and kill the tree.

MANAGEMENT OPTIONS

Purchase clean nursery stock and avoid injuring trees during transplanting. Take special care to avoid wounds where the tree comes into contact with soil. Plants can become infected through wounds, growth cracks, injured roots, or freezing injuries. If galls are found, they may be removed by cutting into healthy wood around galls, then exposing the tissue to drying. This must be performed during the dry season only, and minimal cuts should be made. Disinfect pruning tools before using on other plants. Severely infected plants may need to be removed and destroyed, but larger plants can usually tolerate gall development. See ipm.ucanr.edu/pmg/garden/plants/diseases/crowngall.html.

» photos on page 152

# Phytophthora Root and Crown Rot (caused by *Phytophthora* spp.)

**IMPACT** 

Different species of *Phytophthora* fungus cause different symptoms, but general tree symptoms include reddish brown streaks on the outer and inner bark, as well as gum or dark sap oozing from the diseased area. Infected trees may appear drought stressed as leaves turn dull green, yellow, or red. Plants may experience overall wilting. Decline may occur slowly, over several years, or rapidly, within the first warm weather of the season.

MANAGEMENT OPTIONS

Phytophthora pathogens are favored by wet conditions, and risk of disease can be reduced with good water management. The disease tends to affect plants in poorly drained areas, where susceptible plants are surrounded by standing water or saturated soil for prolonged periods of time. Provide adequate drainage and know the water needs of individual plants. Trees that have evolved in dry conditions can be especially susceptible to Phytophthora when planted in an irrigated landscape. Younger trees are also vulnerable to rapid decline as their root systems and crowns are smaller. See ipm.ucanr.edu/pmg/pestnotes/pn74133.html.

» photos on page 164

#### Thousand cankers disease (caused by Geosmithia morbida) and Walnut twig beetle, Pityophthorus juglandis

**IMPACT** 

The disease damages the cambium of the host tree, causing flagging and branch dieback. On the bark surface, the pinhole-sized emergence holes of the walnut twig beetle, which vectors the disease, can be seen. Dark wet cankers are often found next to beetle holes. As the disease and beetle spread through the tree, new cankers form and girdle the branches. The beetle's galleries, 1-2 inches long, can be seen underneath the bark. On its own, walnut twig beetle is not considered a major pest. The beetle attacks many species of walnut, but the impact of Thousand cankers disease is more severe on native black walnut species.

MANAGEMENT OPTIONS

There are no known controls or pesticides for thousand cankers disease. Preventing the spread of the disease through the beetle vector is extremely important. Infected trees should be removed and destroyed immediately by chipping to keep beetles from escaping. Report possible infections to the LA Agricultural Commissioner or UC Cooperative Extension. See ipm.ucanr.edu/exotic/thousandcankers.html.

#### **GOLDENRAIN TREE**

# Koelreuteria paniculata

PLANT TYPE	Deciduous tree
PLANT SIZE	30-40 feet tall by 30-40 feet wide
CARE	Full sun; moderate water needs; may be able to tolerate some drought

#### **POSSIBLE PESTS**

#### Flatheaded borers (multiple genera)

IMPACT Larvae tunnel beneath the bark, causing wet, sappy

areas on the bark of the main trunk, which may crack.

Boring may kill limbs or entire trees.

MANAGEMENT OPTIONS

Prevention is the most effective management of flatheaded borers, which typically attack trees that have been previously injured or damaged. Providing proper care and protecting landscape plants from injury will make them less attractive to the borers. Avoid pruning spring-summer while adults are active. Properly dispose of infested wood material, as beetles may emerge from logs and attack nearby plants. See ipm.ucanr.edu/pmg/garden/plants/invert/flatheaded. html.

» photos on page 184

# Verticillium wilt (caused by Verticillium spp.)

**IMPACT** 

Foliage turns faded green, yellow, or brown and sometimes wilts in scattered portions of the canopy or on scattered branches. Shoots and branches wilt and die, usually beginning on side of the plant. Dark stains can be seen along the grain of the wood of newly infected branches.

MANAGEMENT OPTIONS

Affected branches can be pruned out. Severely diseased trees may need to be removed. The best way to avoid or combat the disease is to keep plants otherwise healthy, for infected trees are capable of recovering with proper cultural care. No fungicides are available to cure infected trees. See ipm.ucanr. edu/pmg/garden/plants/diseases/vertwilt.html.

» photos on page 173



Goldenrain tree. Photo: M. Ritter, W. Mark, and J. Reimer via SelecTree.



Flowers and foliage of Goldenrain tree. Photo: M. Ritter, W. Mark, and J. Reimer via SelecTree.



Dried seed pods of Golderain tree. Photo: Jean Pawek.

#### PESTS OF GOLDENRAIN TREE, CONTINUED

# Polyphagous shot hole borer, *Euwallacea* sp. and Fusarium dieback (caused by *Fusarium euwallaceae*)

**IMPACT** 

Beetle vectors the Fusarium dieback disease, which damages the host tree's xylem vessels and may lead to branch dieback and overall decline. The beetle bores perfectly round, < 1 mm entry-holes into trunks and primary branches. It then creates galleries in the wood where it lays its eggs and grows the *Fusarium* fungus. On Goldenrain tree, wet stains and golden colored, translucent gumming appears around the entry-hole. Goldenrain tree has not yet shown to be a reproductive host of the beetle (i.e. it cannot support PSHB reproduction), but it is susceptible to Fusarium dieback.

# MANAGEMENT OPTIONS

This beetle/disease complex is relatively new to Southern California. Currently, most heavily infested or isolated host trees need to be removed entirely or pruned (if the infestation is confined to a few branches). Because the beetle can survive for several months in cut wood, infested material must be handled properly to prevent spreading the insect to uninfested sites. Ideally, wood should be chipped to less than < 1 inch in diameter, then solarized, composted, or taken to a landfill for use as Alternative Daily Cover. If wood cannot be chipped, logs must be solarized, frozen, or kiln-dried. Chemical treatment requires a bark spray for the beetles combined with soil injection/soil drench of a fungicide. Efficacies of various insecticides and fungicides are currently being researched. Visit pshb.org or eskalenlab.ucr.edu for research updates and contact information.

# FRUITLESS WHITE MULBERRY

# Morus alba

PLANT TYPE	Deciduous tree
PLANT SIZE	30-40 feet tall by 30-40 feet wide
CARE	Full sun to light shade; moderate water needs

#### **POSSIBLE PESTS**

## Glassy-winged sharpshooter, Homalodisca vitripennis

**IMPACT** 

Feeds on fluids in plant tissue, which may cause small plants to wilt in hot weather if populations are heavy. Feeding is usually less problematic than the copious amounts of liquid excreted by the insect. Liquid makes leaves and fruit appear whitewashed when dry. The main concern with glassy-winged sharpshooter (GWSS) is that it is a vector for *Xylella fastidiosa*, which causes oleander leaf scorch and Pierce's disease. One strain of the bacteria causes mulberry leaf scorch.

# MANAGEMENT OPTIONS

There is no cure for any of the *X. fastidiosa*-associated diseases at this time, but it appears that low numbers of GWSS may actually be vectoring the diseases. Controlling the insect is also difficult. The available chemical treatments have limited application, but are not usually necessary. See ipm.ucanr.edu/pmg/pest-notes/pn7492.html.

» photos on page 187

# Mealybugs (multiple genera)

IMPACT Congregate in large numbers, forming white, cottony

masses on plants. May feed on stems or leaves, slowing plant growth and causing premature leaf

drop or twig dieback.

MANAGEMENT OPTIONS

Moderate mealybug feeding will not cause significant damage. Natural predators and parasites typically provide adequate control of most mealybug species. Conserve these natural enemies by avoiding broadspectrum insecticide sprays and by managing ants, which are attracted to mealybug honeydew and may protect them from beneficial insects. Removing their overwintering sites (e.g. loose bark) can reduce populations. See: ipm.ucanr.edu/pmg/garden/plants/invert/mealybugs.html.

» photos on page 193



Fruitless white mulberry tree. Photo: M. Ritter and J. Reimer via SelecTree.



Fruitless white mulberry tree foliage. Photo: M. Ritter and J. Reimer via SelecTree.

#### PESTS OF FRUITLESS WHITE MULBERRY, CONTINUED

#### Whitefly (multiple genera)

**IMPACT** 

Cause distortion, discoloration, or silvering of leaves while feeding. Excrete honeydew, which encourages the growth of black sooty mold.

**MANAGEMENT OPTIONS** 

Whiteflies develop rapidly in warm weather. They can usually be controlled by natural predators and parasites, but populations will build if their natural enemies are destroyed by broad-spectrum insecticides. Whiteflies themselves are not well controlled with any available insecticides. Early infestations can be managed by vigilantly removing infested leaves, vacuuming adults, or hosing down with water sprays. See ipm.ucanr.edu/pmg/pestnotes/pn7401.html.

» photos on page 210

# Armillaria root rot (caused by *Armillaria mellea*)

**IMPACT** 

Infects and kills cambial tissue, causing major roots and the trunk near the ground to die. Aboveground symptoms include undersized, discolored, and prematurely dropping leaves. Branch dieback often begins near the tops of plants. White mycelial plaques may form on the bark, with clusters of mushrooms forming at the base of the trunk. Black or dark reddish brown root-like structures (rhizomorphs) may be attached to the surface of the roots or root crown.

**MANAGEMENT OPTIONS** 

Preventing infection and selecting resistant species are the only controls for this root rot. See ipm.

ucanr.edu/pmg/garden/plants/diseases/armillariartrot.html.

» photos on page 146

#### Bacterial blight (caused by *Pseudomonas syringae*)

**IMPACT** 

Causes small, black angular spots or large, irregular brown spots on foliage. Branch cankers and brown streaks in the wood may also occur. On some host twigs, elongated lesions may appear that ooze during wet weather. Symptoms are usually more extensive in wetter areas.

MANAGEMENT **OPTIONS** 

Bacterial blight is favored by overfertilization or overhead irrigation that keeps foliage wet. Good air circulation and avoiding pruning during the wet season helps make infection less likely to occur. If symptoms appear on foliage only, trees can often recover. Severely affected branches or branches showing dieback should be pruned (during the dry season). However, if cankers appear on the trunk, the tree will probably decline and should be removed. See ipm.ucanr.edu/pmg/ garden/plants/diseases/baclfblight.html.

» photos on page 147

#### Nectria canker (caused by *Neonectria major*)

**IMPACT** 

Early infection is indicated by spots on the bark that secrete a dark exudate. These spots gradually enlarge, cracks begin to form in the bark, and cankers (often with a cat-eyed shape) develop. May result in tree death. Pathogens may enter the host through any natural opening.

**MANAGEMENT OPTIONS** 

Weakened or drought-stressed trees are more susceptible to infection. It is important to maintain plant vigor and to avoid wounds through which the pathogens may infect the host. Infected hosts can be thinned during the winter or early spring to potentially reduce pathogens. Severely cankered or dead branches or trees should be removed and destroyed.

#### **FRUITLESS OLIVE**

Olea europaea 'Majestic Beauty'

PLANT TYPE	Evergreen tree
PLANT SIZE	25-30 feet tall by up to 25 feet wide
CARE	Full sun; low water needs; requires regular water to establish; requires good drainage

#### **POSSIBLE PESTS**

# Glassy-winged sharpshooter, Homalodisca vitripennis

**IMPACT** 

Feeds on fluids in plant tissue, which may cause small plants to wilt in hot weather if populations are heavy. Feeding is usually less problematic than the copious amounts of liquid excreted by the insect. Liquid makes leaves and fruit appear whitewashed when dry. The main concern with glassy-winged sharpshooter (GWSS) is that it is a vector for *Xylella fastidiosa*, which causes oleander leaf scorch and Pierce's disease. One strain of the bacteria causes a bacterial leaf scorch on olive.

#### MANAGEMENT OPTIONS

There is no cure for any of the *X. fastidiosa*-associated diseases at this time, but it appears that low numbers of GWSS may actually be vectoring the diseases. Controlling the insect is also difficult. The available chemical treatments have limited application, but are not usually necessary. See ipm.ucanr.edu/pmg/pestnotes/pn7492.html.

» photos on page 187

# Olive psyllid, Euphyllura olivina

**IMPACT** 

Feeds on buds, flowers, tender shoots, and small fruit. Produces honeydew, which increases sooty mold development, and secretes a waxy substance that causes flower and fruit drop and protects the insect from controls. Large populations may slow the growth of young trees.

# MANAGEMENT OPTIONS

In areas with hot temperatures, pruning out center limbs helps to enhance circulation and reduce psyllid numbers. Trees may be able to tolerate low numbers of olive psyllid, but it is best to control the first generation before populations increase. Monitoring between March and May is most useful. See ipm. ucanr.edu/pmg/r583301411.html.

» photos on page 195



Fruitless olive. Photo: J. Reimer via SelecTree.



Fruitless olive foliage. Photo: J. Reimer via SelecTree.

#### PESTS OF FRUITLESS OLIVE, CONTINUED

#### Scales, family Diaspididae (armored) or Coccidae (soft)

**IMPACT** 

Different hosts are affected by different scale species. Infested plants are weakened, grow more slowly, and appear water stressed. Heavily infested branches and other plant parts may die. Leaves may turn yellow and drop prematurely or turn brown and remain on dead branches, giving plants a scorched appearance. Some scales secrete honeydew, which encourages ant activity and sooty mold growth.

MANAGEMENT OPTIONS

Natural predators and parasites often supply sufficient control of scales, unless these natural enemies are disrupted by ants, dust, or applications of broad-spectrum insecticides. If infestations are limited to a few parts of smaller plants, these infested twigs and branches can be pruned. Pruning during hot summers can also help to open up canopies and reduce populations of certain scale species.

» photos on page 199

# Phytophthora Root and Crown Rot (caused by *Phytophthora* spp.)

**IMPACT** 

Different species of *Phytophthora* fungus cause different symptoms, but general tree symptoms include reddish brown streaks on the outer and inner bark, as well as gum or dark sap oozing from the diseased area. Infected trees may appear drought stressed as leaves turn dull green, yellow, or red. Plants may experience overall wilting. Decline may occur slowly, over several years, or rapidly, within the first warm weather of the season.

MANAGEMENT OPTIONS

Phytophthora pathogens are favored by wet conditions, and risk of disease can be reduced with good water management. The disease tends to affect plants in poorly drained areas, where susceptible plants are surrounded by standing water or saturated soil for prolonged periods of time. Provide adequate drainage and know the water needs of individual plants. Trees that have evolved in dry conditions can be especially susceptible to Phytophthora when planted in an irrigated landscape. Younger trees are also vulnerable to rapid decline as their root systems and crowns are smaller. See ipm.ucanr.edu/pmg/pestnotes/pn74133.html.

» photos on page 164

# Verticillium wilt (caused by Verticillium spp.)

**IMPACT** 

Foliage turns faded green, yellow, or brown and sometimes wilts in scattered portions of the canopy or on scattered branches. Shoots and branches wilt and die, usually beginning on side of the plant. Dark stains can be seen along the grain of the wood of newly infected branches.

MANAGEMENT OPTIONS Affected branches can be pruned out. Severely diseased trees may need to be removed. The best way to avoid or combat the disease is to keep plants otherwise healthy, for infected trees are capable of recovering with proper cultural care. No fungicides are available to cure infected trees. See ipm.ucanr.edu/pmg/garden/plants/diseases/vertwilt.html.

#### **CALIFORNIA SYCAMORE**

Platanus racemosa

PLANT TYPE	Deciduous tree
PLANT SIZE	30-80 feet tall by 25-50 feet wide
CARE	Full sun; low water needs; may require regular water to establish

#### **POSSIBLE PESTS**

# Polyphagous shot hole borer, *Euwallacea* sp. and Fusarium dieback (caused by *Fusarium euwallaceae*)

**IMPACT** 

Beetle vectors the Fusarium dieback disease, which damages the host tree's xylem vessels and may lead to branch dieback and overall decline. The beetle bores perfectly round, < 1 mm entry-holes into trunks and primary branches. It then creates galleries in the wood where it lays its eggs and grows the *Fusarium* fungus. On CA sycamore, wet, dark stains (or white/yellow stains when dry) appear around the entry-hole. CA sycamore is a reproductive host of PSHB, meaning that it is both susceptible to the Fusarium dieback disease and can support beetle reproduction.

# MANAGEMENT OPTIONS

This beetle/disease complex is relatively new to Southern California. Currently, most heavily infested or isolated host trees need to be removed entirely or pruned (if the infestation is confined to a few branches). Because the beetle can survive for several months in cut wood, infested material must be handled properly to prevent spreading the insect to uninfested sites. Ideally, wood should be chipped to less than < 1 inch in diameter, then solarized, composted, or taken to a landfill for use as Alternative Daily Cover. If wood cannot be chipped, logs must be solarized, frozen, or kiln-dried. Chemical treatment requires a bark spray for the beetles combined with soil injection/soil drench of a fungicide. Efficacies of various insecticides and fungicides are currently being researched. Visit pshb.org or eskalenlab.ucr.edu for research updates and contact information.

» photos on page 197



California sycamore. Photo: C. Stubler, M. Ritter, W. Mark and J. Reimer via SelecTree.



California sycamore foliage. Photo: C. Stubler, M. Ritter, W. Mark, and J. Reimer via SelecTree.



California sycamore seeds pods. Photo: Monica Dimson, UC Cooperative Extension.

#### PESTS OF CALIFORNIA SYCAMORE, CONTINUED

#### Sycamore borer, Synanthedon resplendens

**IMPACT** 

Larvae bore into host bark, causing rough or gnarled bark, trunk and branch swellings, sap exudation, and sawdustlike frass.

MANAGEMENT OPTIONS

Preventing attack by providing proper cultural care is the primary management strategy for Sycamore borer. Oak and sycamore trees can tolerate extensive boring activity from this pest. If they become a serious threat to Ceanothus, traps are available for the *Synanthedon* species. These are typically used for detection, but may also help to provide some management. See ipm.ucanr. edu/pmg/pestnotes/pn7477.html.

» photos on page 202

# Western sycamore lace bug, Corythucha confraterna

**IMPACT** 

Feed on the underside of leaves by sucking fluids from plant tissue, causing pale stippling and bleaching that becomes more obvious on the upper leaf surface by mid to late summer. Produce specks of dark, varnish-like excrement that may drip onto pavement or surfaces below infested plants. This kind of damage can be caused by various other pests; lace bugs are about 1/8 inch long with an elaborately sculptured thorax and forewings that form an expanded cover over their body. The thorax and forewings have tiny clear cells that have a lace-like appearance.

MANAGEMENT OPTIONS

Lace bug feeding is not a serious threat to plant health. Prolonged high populations may cause premature leaf drop and a minor reduction in plant growth rate, but injury is primarily aesthetic. Conserve natural enemies of lace bugs by avoiding broad-spectrum sprays and use good cultural practices to keep plants in good health. See ipm.ucanr.edu/pmg/pestnotes/pn7428.html.

» photos on page 208

# Anthracnose (caused by multiple genera of fungi)

**IMPACT** 

Causes dark, sunken lesions on leaves, stems, flowers, and fruits. Infected leaves may have small tan, brown, black, or tarlike spots, depending on the species. New leaves are more affected than mature leaves. On some trees, cankers may develop on twigs, branches, and the trunk. However, anthracnose rarely causes permanent damage to trees in California.

MANAGEMENT OPTIONS

Anthracnose cannot be effectively controlled during the season that symptoms develop or become severe. Rake and dispose of fallen leaves and twigs during the growing season and in fall. Prune during winter to increase air circulation in the canopy and remove the previous season's infected twigs and branches. The disease is favored by wet conditions; a wet spring or irrigation that hits foliage could result in a disease outbreak. See ipm.ucanr.edu/pmg/pestnotes/pn7420. html.

» photos on page 145

## PESTS OF CALIFORNIA SYCAMORE, CONTINUED

# Phytophthora Root and Crown Rot (caused by *Phytophthora* spp.)

**IMPACT** 

Different species of *Phytophthora* fungus cause different symptoms, but general tree symptoms include reddish brown streaks on the outer and inner bark, as well as gum or dark sap oozing from the diseased area. Infected trees may appear drought stressed as leaves turn dull green, yellow, or red. Plants may experience overall wilting. Decline may occur slowly, over several years, or rapidly, within the first warm weather of the season.

MANAGEMENT OPTIONS

Phytophthora pathogens are favored by wet conditions, and risk of disease can be reduced with good water management. The disease tends to affect plants in poorly drained areas, where susceptible plants are surrounded by standing water or saturated soil for prolonged periods of time. Provide adequate drainage and know the water needs of individual plants. Trees that have evolved in dry conditions can be especially susceptible to Phytophthora when planted in an irrigated landscape. Younger trees are also vulnerable to rapid decline as their root systems and crowns are smaller. See ipm.ucanr.edu/pmg/pestnotes/pn74133.html.

» photos on page 164

#### Powdery mildew (*Podosphaera* spp., *Sphaerotheca* spp.)

**IMPACT** 

White to gray powdery mycelium and spore growth forms on the leaves, flowers, fruits, and shoots of infected plants.

MANAGEMENT OPTIONS

Powdery mildew is favored by shade and moderate temperatures. Planning for adequate sun, providing good air circulation, and avoiding excess fertilizer applications help prevent disease development. See ipm.ucanr.edu/pmg/pestnotes/pn7494.html.

#### FREMONT COTTONWOOD

Populus fremontii

PLANT TYPE	Deciduous tree
PLANT SIZE	Up to 90 feet tall
CARE	Full sun; requires regular water

#### **POSSIBLE PESTS**

#### Gall and blister mites, family Eriophyidae

IMPACT Cause warty, woody swellings on twigs and green or

brown raised blisters on leaves. Blistered leaves may

curl or become distorted.

MANAGEMENT OPTIONS Landscape plants can usually tolerate some gall and blister mite damage, and no controls are known for most species. Aesthetic damage can be managed by pruning and disposing of infested leaves. When mites are abundant, it is important to conserve natural enemies and to keep plants healthy and vigorous. See ipm.ucanr.edu/pmg/garden/plants/invert/gallblistermites.html.

» photos on page 186



IMPACT Adults chews bark and lay eggs on current-year green

shoots. Larvae chew mines 1-3 inches long beneath and in bark and wood. Fine brown boring dust can be seen around the entrances to these galleries. Some

dieback may occur.

MANAGEMENT OPTIONS

Prune and dispose of infested or dying limbs or trees. Persistent insecticide treatments may be necessary to control heavy infestations. See ipm.ucanr.edu/pmg/

garden/plants/invert/poplrwilborer.html.

» photos on page 198







Top to bottom: Fremont cottonwood tree, foliage, and young fruit. Photos: C. Stubler, M. Ritter, W. Mark, and J. Reimer via SelecTree.

#### PESTS OF FREMONT COTTONWOOD, CONTINUED

# Polyphagous shot hole borer, *Euwallacea* sp. and Fusarium dieback (caused by *Fusarium euwallaceae*)

**IMPACT** 

Beetle vectors the Fusarium dieback disease, which damages the host tree's xylem vessels and may lead to branch dieback and overall decline. The beetle bores perfectly round, < 1 mm entry-holes into trunks and primary branches. It then creates galleries in the wood where it lays its eggs and grows the Fusarium fungus. On Fremont cottonwood, wet, dark stains (or white/yellow stains when dry) appear around the entry-hole, which may also contain dark frass. Fremont cottonwood is a reproductive host of PSHB, meaning that it is both susceptible to the Fusarium dieback disease and can support beetle reproduction.

MANAGEMENT OPTIONS

This beetle/disease complex is relatively new to Southern California. Currently, most heavily infested or isolated host trees need to be removed entirely or pruned (if the infestation is confined to a few branches). Because the beetle can survive for several months in cut wood, infested material must be handled properly to prevent spreading the insect to uninfested sites. Ideally, wood should be chipped to less than < 1 inch in diameter, then solarized, composted, or taken to a landfill for use as Alternative Daily Cover. If wood cannot be chipped, logs must be solarized, frozen, or kiln-dried. Chemical treatment requires a bark spray for the beetles combined with soil injection/soil drench of a fungicide. Efficacies of various insecticides and fungicides are currently being researched. Visit pshb.org or eskalenlab.ucr.edu for research updates and contact information.

» photos on page 197

#### Armillaria root rot (caused by Armillaria mellea)

**IMPACT** 

Infects and kills cambial tissue, causing major roots and the trunk near the ground to die. Aboveground symptoms include undersized, discolored, and prematurely dropping leaves. Branch dieback often begins near the tops of plants. White mycelial plaques may form on the bark, with clusters of mushrooms forming at the base of the trunk. Black or dark reddish brown root-like structures (rhizomorphs) may be attached to the surface of the roots or root crown.

MANAGEMENT OPTIONS

Preventing infection and selecting resistant species are the only controls for this root rot. See ipm. ucanr.edu/pmg/garden/plants/diseases/armillariartrot.html.

» photos on page 146

#### PESTS OF FREMONT COTTONWOOD, CONTINUED

#### Bacterial blight (caused by *Pseudomonas syringae*)

IMPACT Causes small black another spots or

Causes small, black angular spots or large, irregular brown spots on foliage. Branch cankers and brown streaks in the wood may also occur. On some host twigs, elongated lesions may appear

that ooze during wet weather. Symptoms are usually more extensive in wetter areas.

MANAGEMENT OPTIONS

Bacterial blight is favored by overfertilization or overhead irrigation that keeps foliage wet. Good air circulation and avoiding pruning during the wet season helps make infection less likely to occur. If symptoms appear on foliage only, trees can often recover. Severely affected branches or branches showing dieback should be pruned (during the dry season). However, if cankers appear on the trunk, the tree will probably decline and should be removed. See ipm.ucanr.edu/pmg/garden/plants/diseases/baclfblight.html.

» photos on page 147

# Powdery mildew (Podosphaera spp., Sphaerotheca spp.)

IMPACT White to gray powdery mycelium and spore growth forms on the leaves, flowers, fruits, and

shoots of infected plants.

MANAGEMENT OPTIONS

Powdery mildew is favored by shade and moderate temperatures. Planning for adequate sun, providing good air circulation, and avoiding excess fertilizer applications help prevent disease development. See ipm.ucanr.edu/pmg/pestnotes/pn7494.html.

» photos on page 165

#### Wetwood (associated with several bacteria species)

IMPACT Evidenced by stained, discolored or water-soaked areas of wood. Infected bark cracks or wounds

may exude a sour or rancid reddish-brown fluid. Severely infected trees may experience foliage wilt and branch dieback. Symptoms usually appear on trees that are at least 10 years old.

Management options:

MANAGEMENT OPTIONS

Prevent infection by avoiding injuries to bark and wood. Trees can also become infected through pesticide injection wounds. Note that while symptoms may be unsightly, infected wood is often just as strong as healthy wood. See ipm.ucanr.edu/pmg/garden/plants/diseases/wetwoodsslime. html.

# FRUITING POMEGRANATE

Punica granatum 'Wonderful'

PLANT TYPE	Deciduous tree
PLANT SIZE	10-20 feet tall by 10-20 feet wide
CARE	Full sun; low water needs; requires regular water to establish

#### **POSSIBLE PESTS**

# Leaffooted bug, Leptoglossus spp.

**IMPACT** 

Feed on leaves, shoots, and fruit by piercing plant tissue and sucking out fluids. Nymphs feed more shallowly than adults. Damage to foliage on noncommercial trees is minimal and of little concern. On pomegranate fruit, late season feeding generally causes no external damage but may cause the seeds to darken and wither, especially if the fungal yeast (*Eremothecium coryli*) associated with leaffooted bug enters the fruit. Large populations of the insect can also leave excrement on the fruit surface, reducing aesthetic appeal.

MANAGEMENT OPTIONS

Damage to landscape pomegranates is typically negligible, as leaffooted bug populations are low enough most years. Outbreaks can be managed by removing overwintering sites (in woodpiles, the culls of pomegranate fruit, or outbuildings), eliminating weeds that harbor the insects during winter and spring, physically removing insects from trees and smashing them on the ground, and by conserving natural enemies, particularly the tiny wasp (*Gryon pennsylvanicum*) that parasitizes leaffooted bug. See ipm.ucanr.edu/pmg/pestnotes/pn74168.html.

» photos on page 191







Top to bottom: Flowering pomegranate branches, pomegranate foliage, pomegranate fruit. Photos: W. Mark, J. Reimer, M. Ritter via SelecTree.

#### PESTS OF FRUITING POMEGRANATE, CONTINUED

# Mealybugs (multiple genera)

**IMPACT** 

Congregate in large numbers, forming white, cottony masses on plants. May feed on stems or leaves, slowing plant growth and causing premature leaf drop or twig dieback.

MANAGEMENT OPTIONS

Moderate mealybug feeding will not cause significant damage. Natural predators and parasites typically provide adequate control of most species. Conserve these natural enemies by avoiding broad-spectrum insecticide sprays and by managing ants, which are attracted to mealybug honeydew and may protect them from beneficial insects. Removing overwintering sites (e.g. loose bark) can reduce populations. See: ipm.ucanr.edu/pmg/garden/plants/invert/mealybugs.html.

» photos on page 193

# Soft scales, family Coccidae

**IMPACT** 

Different hosts are affected by different scale species. Infested plants are weakened, grow more slowly, and appear water stressed. Heavily infested branches and other plant parts may die. Leaves may turn yellow and drop prematurely or turn brown and remain on dead branches, giving plants a scorched appearance. Some scales secrete honeydew, which encourages ant activity and sooty mold growth.

MANAGEMENT OPTIONS

Natural predators and parasites often supply sufficient control of scales, unless these natural enemies are disrupted by ants, dust, or applications of broad-spectrum insecticides. If infestations are limited to a few parts of smaller plants, these infested twigs and branches can be pruned. Pruning during hot summers can also help to open up canopies and reduce populations of certain scale species.

» photos on page 199

## Armillaria root rot (caused by Armillaria mellea)

**IMPACT** 

Impact: Infects and kills cambial tissue, causing major roots and the trunk near the ground to die. Aboveground symptoms include undersized, discolored, and prematurely dropping leaves. Branch dieback often begins near the tops of plants. White mycelial plaques may form on the bark, with clusters of mushrooms forming at the base of the trunk. Black or dark reddish brown root-like structures (rhizomorphs) may be attached to the surface of the roots or root crown.

MANAGEMENT OPTIONS

Preventing infection and selecting resistant species are the only controls for this root rot. See ipm. ucanr.edu/pmg/garden/plants/diseases/armillariartrot.html.

» photos on page 146

#### PESTS OF FRUITING POMEGRANATE, CONTINUED

# Botrytis blight (caused by *Botrytis cinerea*)

IMPACT Infected plants may have spotted or discolored flowers that may fail to open; rotten buds;

discolored, wilting, decayed leaves and shoots; premature leaf drop; and/or twig dieback. Fungus

can be diagnosed by gray-brown spore masses.

MANAGEMENT OPTIONS

Favored by high humidity, botrytis blight can be managed or prevented by avoiding overhead watering, thinning the plant canopy to improve air circulation, and otherwise providing proper cultural care. Dying tissue can be pruned out. Fallen leaves and debris around the plants should also be removed and disposed. See ipm.ucanr.edu/pmg/garden/plants/diseases/botrytis.html.

» photos on page 149

# Ground squirrel, Spermophilus beecheyi

IMPACT Ground squirrels may be attracted to pomegranate fruit and establish destructive burrows in the

area. They will also gnaw on plastic irrigation heads and irrigation lines.

MANAGEMENT OPTIONS

Regularly remove fallen fruit to make the area less attractive to foraging ground squirrels. Exclusion is difficult to achieve. If only a few plants require protection, barriers such as those used for rabbits (see above) may deter ground squirrels. However, baiting or fumigation may also be necessary to manage ground squirrels. See ipm.ucanr.edu/pmg/pestnotes/pn7438.html.

» photos on page 214

#### Pocket gopher, *Thomomys* spp.

IMPACT Pocket gophers may be attracted to pomegranate fruit. Their burrow mounds and tunnels can

pose a hazard to park visitors and divert and carry off irrigation water, leading to soil erosion.

They will also gnaw and damage plastic water lines and lawn sprinkler systems.

MANAGEMENT OPTIONS

Address gopher problems as soon as their presence is detected. Regularly remove fallen fruit to make the area less attractive to gophers. Small areas with valuable hosts can be protected with underground fencing—extended at least 1 foot aboveground to deter gophers on the surface. Placing sprinkler lines or utility cables in 6-8 inches of coarse gravel can help to exclude gnawing gophers. Trapping provides effective control, but traps may pose a hazard to park visitors and dogs. Baiting and fumigation have similar risks. See ipm.ucanr.edu/pmg/pestnotes/pn7433.html.

#### **COAST LIVE OAK**

# Quercus agrifolia

PLANT TYPE	Evergreen tree
PLANT SIZE	Up to 90 feet tall by 30-80 feet wide
CARE	Full sun; tolerates some shade; low water needs

#### **POSSIBLE PESTS**

# Goldspotted oak borer (GSOB), Agrilus auroguttatus

#### **IMPACT**

Attacks coast live, canyon live, and California black oaks. Tends to attack older, mature trees and has not yet been observed in small diameter oaks (<12 cm at breast height). Larvae create feeding galleries under the bark surface, causing red or black staining, blistering, and oozing on the tree surface. After beetles pupate, they leave characteristic D-shaped holes where they emerge from the tree. Infested trees exhibit twig and branch die-back, premature leaf loss, gray or brown foliage, and overall crown thinning. Trees die after several years of GSOB activity.

#### MANAGEMENT OPTIONS

A native pest of Arizona, GSOB has not yet been detected in LA County, but is known to occur in San Diego, Orange, and Riverside Counties. As there are currently no effective tools for controlling the pest once it has infested a tree, it is extremely important to contain GSOB's range in California. Inspect all oak wood material or firewood that is brought into the park. Immediately report any signs or symptoms of GSOB to the local UC Cooperative Extension and County Agricultural Commissioner. Infested trees may need to be removed and destroyed. See ucanr. edu/sites/gsobinfo.





Mature coast live oak. Photo: Zoya Akulova.



Coast live oak foliage. Photo: M. Ritter, W. Mark, J. Reimer via SelecTree.

#### PESTS OF COAST LIVE OAK, CONTINUED

# Western oak bark beetle, *Pseudopityophthorus pubipennis*, and Foamy bark canker disease (caused by *Geosmithia pallida*)

**IMPACT** 

The beetle is native to California. It bores under the bark to create shallow galleries in which it lays its eggs. Its tiny entryholes are smaller than those of Polyphagous shot hole borer and are typically accompanied by frass. The beetle was recently discovered to be vectoring a disease called Foamy bark canker, which causes necrosis in the cambial layer of the host tree near the beetle's entryholes. The entryholes may ooze a reddish sap followed by copious amounts of a whitish foamy liquid. Advanced infections result in tree mortality.

MANAGEMENT OPTIONS

On its own, the beetle was considered a minor pest of trees already weakened by drought or otherwise stressed. Control is usually unnecessary for the beetle alone. Unfortunately, foamy bark canker disease was only recently discovered and no controls are currently available. Suspected infections should be immediately reported to the local UC Cooperative Extension, County Agricultural Commissioner, or the Eskalen Lab at UC Riverside. See eskalenlab.ucr.edu/coastliveoak.html.

» photos on page 207

# Polyphagous shot hole borer, Euwallacea sp. and Fusarium dieback (caused by Fusarium euwallaceae)

**IMPACT** 

Beetle vectors the Fusarium dieback disease, which damages the host tree's xylem vessels and may lead to branch dieback and overall decline. The beetle bores perfectly round, < 1 mm entry-holes into trunks and primary branches. It then creates galleries in the wood where it lays its eggs and grows the Fusarium fungus. On coast live oak, wet, dark stains (white/yellow when dry) appear around the entry-hole. PSHB tends to attack the branches, rather than trunk, of this host. Coast live oak is a reproductive host of PSHB, meaning that it is both susceptible to the Fusarium dieback disease and can support beetle reproduction.

MANAGEMENT OPTIONS

This beetle/disease complex is relatively new to Southern California. Currently, most heavily infested or isolated host trees need to be removed entirely or pruned (if the infestation is confined to a few branches). Because the beetle can survive for several months in cut wood, infested material must be handled properly to prevent spreading the insect to uninfested sites. Ideally, wood should be chipped to less than < 1 inch in diameter, then solarized, composted, or taken to a landfill for use as Alternative Daily Cover. If wood cannot be chipped, logs must be solarized, frozen, or kiln-dried. Chemical treatment requires a bark spray for the beetles combined with soil injection/soil drench of a fungicide. Efficacies of various insecticides and fungicides are currently being researched. Visit pshb.org or eskalenlab.ucr.edu for research updates and contact information.

» photos on page 197

# Sycamore borer, Synanthedon resplendens

**IMPACT** 

Larvae bore into host bark, causing rough or gnarled bark, trunk and branch swellings, sap exudation, and sawdustlike frass.

MANAGEMENT OPTIONS

Preventing attack by providing proper cultural care is the primary management strategy for Sycamore borer. Oak and sycamore trees can tolerate extensive boring activity from this pest. See ipm.ucanr.edu/pmg/pestnotes/pn7477.html.

» photos on page 202

#### PESTS OF COAST LIVE OAK, CONTINUED

#### Anthracnose (multiple genera of fungi)

IMPACT

Causes dark, sunken lesions on leaves, stems, flowers, and fruits. Infected leaves may have small tan, brown, black, or tarlike spots, depending on the species. New leaves are more affected than mature leaves. On some trees, cankers may develop on twigs, branches, and the trunk. However, anthracnose rarely causes permanent damage to trees in California.

MANAGEMENT OPTIONS

Anthracnose cannot be effectively controlled during the season that symptoms develop or become severe. Rake and dispose of fallen leaves and twigs during the growing season and in fall. Prune during winter to increase air circulation in the canopy and remove the previous season's infected twigs and branches. The disease is favored by wet conditions; an outbreak may result from a wet spring or irrigation that hits foliage. See ipm.ucanr.edu/pmg/pestnotes/pn7420.html.

» photos on page 145

# Armillaria root rot (caused by Armillaria mellea)

**IMPACT** 

Infects and kills cambial tissue, causing major roots and the trunk near the ground to die. Aboveground symptoms include undersized, discolored, and prematurely dropping leaves. Branch dieback often begins near the tops of plants. White mycelial plaques may form on the bark, with clusters of mushrooms forming at the base of the trunk. Black or dark reddish brown root-like structures (rhizomorphs) may be attached to the surface of the roots or root crown.

MANAGEMENT OPTIONS

Preventing infection and selecting resistant species are the only controls for this root rot. See ipm. ucanr.edu/pmg/garden/plants/diseases/armillariartrot.html.

» photos on page 146

# Nectria canker (caused by Neonectria major)

**IMPACT** 

Early infection is indicated by spots on the bark that secrete a dark exudate. These spots gradually enlarge, cracks begin to form in the bark, and cankers (often with a cat-eyed shape) develop. May result in tree death. Pathogens may enter the host through any natural opening.

MANAGEMENT OPTIONS

Weakened or drought-stressed trees are more susceptible to infection. It is important to maintain plant vigor and to avoid wounds through which the pathogens may infect the host. Infected hosts can be thinned during the winter or early spring to potentially reduce pathogens. Severely cankered or dead branches or trees should be removed and destroyed.

» photos on page 162

#### Phytophthora Root and Crown Rot (caused by *Phytophthora* spp.)

**IMPACT** 

Different species of *Phytophthora* fungus cause different symptoms, but general tree symptoms include reddish brown streaks on the outer and inner bark, as well as gum or dark sap oozing from the diseased area. Infected trees may appear drought stressed as leaves turn dull green, yellow, or red. Plants may experience overall wilting. Decline may occur slowly, over several years, or rapidly, within the first warm weather of the season.

MANAGEMENT OPTIONS

Phytophthora pathogens are favored by wet conditions, and risk of disease can be reduced with good water management. The disease tends to affect plants in poorly drained areas, where susceptible plants are surrounded by standing water or saturated soil for prolonged periods of time. Provide adequate drainage and know the water needs of individual plants. Trees that have evolved in dry conditions can be especially susceptible to Phytophthora when planted in an irrigated landscape. Younger trees are also vulnerable to rapid decline as their root systems and crowns are smaller. See ipm.ucanr.edu/pmg/pestnotes/pn74133.html.

# **CORK OAK**

# Quercus suber

PLANT TYPE	Evergreen tree
PLANT SIZE	40-60 feet tall by 30-50 feet wide
CARE	Full sun; tolerates light shade; low water needs

#### **POSSIBLE PESTS**

# Polyphagous shot hole borer, *Euwallacea* sp. and Fusarium dieback (caused by *Fusarium euwallaceae*)

**IMPACT** 

Beetle vectors the Fusarium dieback disease, which damages the host tree's xylem vessels and may lead to branch dieback and overall decline. The beetle bores perfectly round, < 1 mm entry-holes into trunks and primary branches. It then creates galleries in the wood where it lays its eggs and grows the Fusarium fungus. On cork oak, wet, dark stains appear around the entry-hole. Cork oak is a reproductive host of PSHB, meaning that it is both susceptible to the Fusarium dieback disease and can support beetle reproduction.

# MANAGEMENT OPTIONS

This beetle/disease complex is relatively new to Southern California. Currently, most heavily infested or isolated host trees need to be removed entirely or pruned (if the infestation is confined to a few branches). Because the beetle can survive for several months in cut wood, infested material must be handled properly to prevent spreading the insect to uninfested sites. Ideally, wood should be chipped to less than < 1 inch in diameter, then solarized, composted, or taken to a landfill for use as Alternative Daily Cover. If wood cannot be chipped, logs must be solarized, frozen, or kiln-dried. Chemical treatment requires a bark spray for the beetles combined with soil injection/soil drench of a fungicide. Efficacies of various insecticides and fungicides are currently being researched. Visit pshb.org or eskalenlab.ucr.edu for research updates and contact information.

» photos on page 197



Thick bark characteristic of cork oak. Photo: Zoya Akulova.



Cork oak foliage. Photo: M. Ritter, W. Mark, J. Reimer via SelecTree.

#### PESTS OF CORK OAK, CONTINUED

# Anthracnose (multiple genera of fungi)

IMPACT

Causes dark, sunken lesions on leaves, stems, flowers, and fruits. Infected leaves may have small tan, brown, black, or tarlike spots, depending on the species. New leaves are more affected than mature leaves. On some trees, cankers may develop on twigs, branches, and the trunk. However, anthracnose rarely causes permanent damage to trees in California.

MANAGEMENT OPTIONS Anthracnose cannot be effectively controlled during the season that symptoms develop or become severe. Rake and dispose of fallen leaves and twigs during the growing season and in fall. Prune during winter to increase air circulation in the canopy and remove the previous season's infected twigs and branches. The disease is favored by wet conditions; an outbreak may result from a wet spring or irrigation that hits foliage. See ipm.ucanr.edu/pmg/pestnotes/pn7420.html.

» photos on page 145

# Armillaria root rot (caused by Armillaria mellea)

IMPACT

Infects and kills cambial tissue, causing major roots and the trunk near the ground to die. Aboveground symptoms include undersized, discolored, and prematurely dropping leaves. Branch dieback often begins near the tops of plants. White mycelial plaques may form on the bark, with clusters of mushrooms forming at the base of the trunk. Black or dark reddish brown root-like structures (rhizomorphs) may be attached to the surface of the roots or root crown.

MANAGEMENT OPTIONS

Preventing infection and selecting resistant species are the only controls for this root rot. See ipm. ucanr.edu/pmg/garden/plants/diseases/armillariartrot.html.

» photos on page 146

## Nectria canker (caused by Neonectria major)

**IMPACT** 

Early infection is indicated by spots on the bark that secrete a dark exudate. These spots gradually enlarge, cracks begin to form in the bark, and cankers (often with a cat-eyed shape) develop. May result in tree death. Pathogens may enter the host through any natural opening.

MANAGEMENT OPTIONS

Weakened or drought-stressed trees are more susceptible to infection. It is important to maintain plant vigor and to avoid wounds through which the pathogens may infect the host. Infected hosts can be thinned during the winter or early spring to potentially reduce pathogens. Severely cankered or dead branches or trees should be removed and destroyed.

» photos on page 162

# Phytophthora Root and Crown Rot (caused by *Phytophthora* spp.)

**IMPACT** 

Different species of *Phytophthora* fungus cause different symptoms, but general tree symptoms include reddish brown streaks on the outer and inner bark, as well as gum or dark sap oozing from the diseased area. Infected trees may appear drought stressed as leaves turn dull green, yellow, or red. Plants may experience overall wilting. Decline may occur slowly, over several years, or rapidly, within the first warm weather of the season.

MANAGEMENT OPTIONS

Phytophthora pathogens are favored by wet conditions, and risk of disease can be reduced with good water management. The disease tends to affect plants in poorly drained areas, where susceptible plants are surrounded by standing water or saturated soil for prolonged periods of time. Provide adequate drainage and know the water needs of individual plants. Trees that have evolved in dry conditions can be especially susceptible to Phytophthora when planted in an irrigated landscape. Younger trees are also vulnerable to rapid decline as their root systems and crowns are smaller. See ipm.ucanr.edu/pmg/pestnotes/pn74133.html.

## **WILLOW**

Salix spp.

PLANT TYPE	Evergreen or deciduous tree
PLANT SIZE	Varies by species
CARE	Full sun; requires regular water

#### **POSSIBLE PESTS**

# Polyphagous shot hole borer, *Euwallacea* sp. and Fusarium dieback (caused by *Fusarium euwallaceae*)

**IMPACT** 

Beetle vectors the Fusarium dieback disease, which damages the host tree's xylem vessels and may lead to branch dieback and overall decline. The beetle bores perfectly round, < 1 mm entry-holes into trunks and primary branches. It then creates galleries in the wood where it lays its eggs and grows the Fusarium fungus. On willow species, wet, dark stains, often accompanied by frass, appear around the entry-hole. Several of species of willow are reproductive hosts of PSHB, meaning that they are both susceptible to the Fusarium dieback disease and can support beetle reproduction. These include red willow (*Salix laevigata*), Gooding's black willow (*S. goodingii*), and weeping willow (*S. babylonica*).


# MANAGEMENT OPTIONS

This beetle/disease complex is relatively new to Southern California. Currently, most heavily infested or isolated host trees need to be removed entirely or pruned (if the infestation is confined to a few branches). Because the beetle can survive for several months in cut wood, infested material must be handled properly to prevent spreading the insect to uninfested sites. Ideally, wood should be chipped to less than < 1 inch in diameter, then solarized, composted, or taken to a landfill for use as Alternative Daily Cover. If wood cannot be chipped, logs must be solarized, frozen, or kiln-dried. Chemical treatment requires a bark spray for the beetles combined with soil injection/soil drench of a fungicide. Efficacies of various insecticides and fungicides are currently being researched. Visit pshb.org or eskalenlab.ucr.edu for research updates and contact information.

» photos on page 197



Flowering branches of Arroyo willow, a California native. Photo: Jean Pawek.



Arroyo willow foliage. Photo: W. Mark and J. Reimer via SelecTree.



Flowers and foliage of Red willow, a California native. Photo: Keir Morse.

#### PESTS OF WILLOW, CONTINUED

# Poplar and willow borer, Cryptorhynchus lapathi

IMPACT Adults chews bark and lay eggs on current-year green shoots. Larvae chew mines 1-3 inches long

beneath and in bark and wood. Fine brown boring dust can be seen around the entrances to these

galleries. Some dieback may occur.

MANAGEMENT OPTIONS

Prune and dispose of infested or dying limbs or trees. Persistent insecticide treatments may be necessary to control heavy infestations. See ipm.ucanr.edu/pmg/garden/plants/invert/

poplrwilborer.html.

» photos on page 198

#### Willow leaf gall sawfly, Pontania pacifica

IMPACT While laying their eggs in

While laying their eggs in young willow leaves, female sawflies inject a fluid that causes the formation of reddish, berrylike galls. Galls are globular or elongate and about 1/3 of an inch long.

MANAGEMENT OPTIONS

The leaf galls may be considered unsightly, but they do not cause any apparent harm to the host plant. Thus, no controls are recommended or known for willow leaf gall sawfly. It has several natural enemies, including at least one weevil, one moth, and several wasps, which appear to play an important role in controlling sawfly populations. Avoid using persistent, broad-spectrum insecticides that may interfere with natural parasitoids and predators. See ipm.ucanr.edu/pmg/garden/plants/invert/gallmakers.html.

» photos on page 211

## Bacterial blight (caused by *Pseudomonas syringae*)

**IMPACT** 

Causes small, black angular spots or large, irregular brown spots on foliage. Branch cankers and brown streaks in the wood may also occur. On some host twigs, elongated lesions may appear that ooze during wet weather. Symptoms are usually more extensive in wetter areas.

MANAGEMENT OPTIONS

Bacterial blight is favored by overfertilization or overhead irrigation that keeps foliage wet. Good air circulation and avoiding pruning during the wet season helps make infection less likely to occur. If symptoms appear on foliage only, trees can often recover. Severely affected branches or branches showing dieback should be pruned (during the dry season). However, if cankers appear on the trunk, the tree will probably decline and should be removed. See ipm.ucanr.edu/pmg/garden/plants/diseases/baclfblight.html.

» photos on page 147

#### PESTS OF WILLOW, CONTINUED

# Crown gall (caused by Agrobacterium tumefaciens)

**IMPACT** 

Causes rough, wart-like growths (galls), primarily on the root crown at the soil line or just below the soil surface. Galls are initially smooth, then develop rapidly into larger, rough, warty, or cracked swellings. Typically will not cause serious harm to woody plants unless galls appear in the root crown area when plants are young. On young plants, crown gall may cause stunting, make the tree more susceptible to wind damage and drought stress, or girdle and kill the tree.

MANAGEMENT OPTIONS

Purchase clean nursery stock and avoid injuring trees during transplanting, and take special care to avoid wounds where the tree will come into contact with soil. Plants can become infected through wounds, growth cracks, injured roots, or freezing injuries. If galls are found, they may be removed by cutting into healthy wood around galls, then exposing the tissue to drying. This must be performed during the dry season only, and minimal cuts should be made. Disinfect pruning tools before using on other plants. Severely infected plants may need to be removed and destroyed, but larger plants can usually tolerate gall development. See ipm.ucanr.edu/pmg/garden/plants/diseases/crowngall.html.

» photos on page 152

# Phytophthora Root and Crown Rot (caused by *Phytophthora* spp.)

**IMPACT** 

Different species of *Phytophthora* fungus cause different symptoms, but general tree symptoms include reddish brown streaks on the outer and inner bark, as well as gum or dark sap oozing from the diseased area. Infected trees may appear drought stressed as leaves turn dull green, yellow, or red. Plants may experience overall wilting. Decline may occur slowly, over several years, or rapidly, within the first warm weather of the season.

MANAGEMENT OPTIONS

Phytophthora pathogens are favored by wet conditions, and risk of disease can be reduced with good water management. The disease tends to affect plants in poorly drained areas, where susceptible plants are surrounded by standing water or saturated soil for prolonged periods of time. Provide adequate drainage and know the water needs of individual plants. Trees that have evolved in dry conditions can be especially susceptible to Phytophthora when planted in an irrigated landscape. Younger trees are also vulnerable to rapid decline as their root systems and crowns are smaller. See ipm.ucanr.edu/pmg/pestnotes/pn74133.html.

» photos on page 164

#### Wetwood (associated with several species of bacteria)

**IMPACT** 

Evidenced by stained, discolored or water-soaked areas of wood. Infected bark cracks or wounds may exude a sour or rancid reddish-brown fluid. Severely infected trees may experience foliage wilt and branch dieback. Symptoms usually appear on trees that are at least 10 years old.

MANAGEMENT OPTIONS

Prevent infection by avoiding injuries to bark and wood. Trees can also become infected through pesticide injection wounds. Note that while symptoms may be unsightly, infected wood is often just as strong as healthy wood. See ipm.ucanr.edu/pmg/garden/plants/diseases/wetwoodsslime. html.

# **BLUE ELDERBERRY**

## Sambucus mexicana

PLANT TYPE	Deciduous tree
PLANT SIZE	25-40 feet tall by 15-30 feet wide
CARE	Full sun to part shade; moderate water needs

#### **POSSIBLE PESTS**

# Aphids (multiple genera)

**IMPACT** Feeding causes yellowed leaves, stunted shoots, and

honeydew, which often turns black with sooty mold fungus. Certain species of aphid can transmit viruses from plant to plant. Damage is primarily aesthetic,

and aphids rarely kill a host plant.

MANAGEMENT OPTIONS Prune out infested areas and remove nearby weeds that may harbor aphids. Limit nitrogen fertilizer applications, as high levels of nitrogen favor aphid reproduction. Insecticides are rarely needed, as most plants can tolerate low to moderate levels of aphid activity. It may be necessary to manage honeydewfeeding ants, which sometimes protect aphids from natural predators. See ipm.ucanr.edu/pmg/pestnotes/pn7404.html.



# Soft scales, family Coccidae

**IMPACT** 

Different hosts are affected by different scale species. Infested plants are weakened, grow more slowly, and appear water stressed. Heavily infested branches and other plant parts may die. Leaves may turn yellow and drop prematurely or turn brown and remain on dead branches, giving plants a scorched appearance. Some scales secrete honeydew, which encourages ant activity and sooty mold growth.

MANAGEMENT OPTIONS

Natural predators and parasites often supply sufficient control of scales, unless these natural enemies are disrupted by ants, dust, or applications of broadspectrum insecticides. If infestations are limited to a few parts of smaller plants, these infested twigs and branches can be pruned. Pruning during hot summers can also help to open up canopies and reduce populations of certain scale species.

» photos on page 199



Wild blue elderberry shrub. Photo: Keir Morse.



Blue elderberry fruit. Photo: Keir Morse.

#### PESTS OF BLUE ELDERBERRY, CONTINUED

# Nectria canker (caused by Neonectria major)

**IMPACT** 

Early infection is indicated by spots on the bark that secrete a dark exudate. These spots gradually enlarge, cracks begin to form in the bark, and cankers (often with a cat-eyed shape) develop. May result in tree death. Pathogens may enter the host through any natural opening.

MANAGEMENT OPTIONS

Weakened or drought-stressed trees are more susceptible to infection. It is important to maintain plant vigor and to avoid wounds through which the pathogens may infect the host. Infected hosts can be thinned during the winter or early spring to potentially reduce pathogens. Severely cankered or dead branches or trees should be removed and destroyed.

» photos on page 162



Blue elderberry flowers. Photo: Barry Breckling.

# Twig dieback and branch canker (caused by Botryosphaeria sp.)

**IMPACT** 

Damages and kills the cambium, which is responsible for tree growth. Vigorous trees may be able to tolerate multiple cankers for several years, but some infected trees rapidly decline and die within 1-2 years. Twig dieback, seen as wilted and brown foliage, starts at branch tips and works downward. Dark, sunken cankers with black centers may girdle and kill branches.

MANAGEMENT OPTIONS

Monitor trees for early signs of the diseases so that they can be caught early. Pruning infested branches, shoots, and flowering stalks can be somewhat effective at slowing the progression of the disease. However, if the diseases become established in the trunk, control options are limited. No fungicides are known to be effective. Minimize host susceptibility by providing good cultural care. Avoid bark injury and prune dead or dying branches; the disease may enter the host through these wounds or weakened limbs. While the disease is usually associated with drought, but it is also important to avoid overwatering and to provide good drainage.

#### **CALIFORNIA PEPPER**

# Schinus molle

PLANT TYPE	Evergreen tree
PLANT SIZE	25-40 feet tall by 25-40 feet wide
CARE	Full sun; very low water needs; requires well-drained soil

#### **POSSIBLE PESTS**

# Peppertree psyllid, Calophya rubra

#### **IMPACT**

Feed on host foliage by sucking fluids from the plant tissue. On California pepper, leaves develop a pit around the spot where each psyllid settles and feeds. However, the foliar distortion caused by peppertree psyllid feeding can be easily overlooked on the finely divided leaves of California pepper. Peppertree psyllid excretes relatively low amounts of honeydew compared to other psyllids.

# MANAGEMENT OPTIONS

A parasitic wasp (*Tamarixia schina*) usually provides sufficient control of peppertree psyllid, and no additional control is needed. Improving the host's health will increase its ability to tolerate psyllid activity. Provide adequate soil drainage and remove landscape plants or turf growing near trunks. See ipm.ucanr.edu/pmg/pestnotes/pn7423.html.

» photos on page 196

# Scales, family Diaspididae (armored) or Coccidae (soft)

#### **IMPACT**

Different hosts are affected by different scale species. Infested plants are weakened, grow more slowly, and appear water stressed. Leaves may turn yellow and drop prematurely or turn brown and remain on dead branches, giving plants a scorched appearance. Some scales secrete honeydew, which encourages ant activity and sooty mold growth. Heavily infested plant parts may die.

# MANAGEMENT OPTIONS

Natural enemies often supply sufficient control of scales unless disrupted by ants, dust, or applications of broad-spectrum insecticides. Infestations limited to a few parts of smaller plants can be pruned. Pruning during hot summers can help to open up canopies and reduce populations of certain scale species.

» photos on page 199



Foliage and flowers of California pepper. Photo: M. Ritter, W. Mark, J. Reimer via SelecTree.



California pepper tree. Photo: M. Ritter, W. Mark, J. Reimer via SelecTree.

#### PESTS OF CALIFORNIA PEPPER, CONTINUED

# Armillaria root rot (caused by Armillaria mellea)


**IMPACT** 

Infects and kills cambial tissue, causing major roots and the trunk near the ground to die. Aboveground symptoms include undersized, discolored, and prematurely dropping leaves. Branch dieback often begins near the tops of plants. White mycelial plaques may form on the bark, with clusters of mushrooms forming at the base of the trunk. Black or dark reddish brown root-like structures (rhizomorphs) may be attached to the surface of the roots or root crown.

MANAGEMENT OPTIONS

Preventing infection and selecting resistant species are the only controls for this root rot. See ipm.ucanr. edu/pmg/garden/plants/diseases/armillariartrot.html.

» photos on page 146



Fruiting California pepper tree. Photo: Luigi Rignanese.

#### Verticillium wilt (caused by *Verticillium* spp.)

**IMPACT** 

Foliage turns faded green, yellow, or brown and sometimes wilts in scattered portions of the canopy or on scattered branches. Shoots and branches wilt and die, usually beginning on side of the plant. Dark stains can be seen along the grain of the wood of newly infected branches.

MANAGEMENT OPTIONS

Affected branches can be pruned out. Severely diseased trees may need to be removed. The best way to avoid or combat the disease is to keep plants otherwise healthy, for infected trees are capable of recovering with proper cultural care. No fungicides are available to cure infected trees. See ipm.ucanr. edu/pmg/garden/plants/diseases/vertwilt.html.

#### **TIPU TREE**

# Tipuana tipu

PLANT TYPE	Semi-evergreen tree
PLANT SIZE	40-50 feet tall by 30-60 feet wide; older trees have been observed growing up to 70 feet tall by 100 feet wide
CARE	Full sun; moderate water needs

#### **POSSIBLE PESTS**

# Tipu psyllid, Platycorypha nigrivirga

**IMPACT** 

Invasive, exotic psyllid that attacks young foliage and branches. Extensive feeding may cause distorted shoots, curled leaves, and premature leaf drop. Adults and nymphs produce copious amounts of honeydew, which fosters the growth of black sooty mold on leaves and branches. Nymphs also produce pellets of wax-like residue.

# MANAGEMENT OPTIONS

Tipu psyllid is a recent introduction to Southern California with no known biological control agents (natural enemies). Provide the appropriate amount of irrigation and avoid applying excessive nitrogen fertilizer to suppress populations. Proper pruning can also help to lower psyllid numbers; make cuts just above branch crotches and nodes instead of shearing off terminals, which stimulates the new growth that psyllids prefer for feeding and egg laying. Most damage, however, is aesthetic, and psyllids will not require management. See ipm.ucanr.edu/pmg/pestnotes/pn7423.html.





Tipu tree. Photo: R. Baldwin, M. Ritter, J. Reimer via SelecTree.



Tipu tree canopy. Photo: R. Baldwin, M. Ritter, J. Reimer via SelecTree.

#### PESTS OF TIPU TREE, CONTINUED

# Phytophthora Root and Crown Rot (caused by *Phytophthora* spp.)

**IMPACT** 

Different species of *Phytophthora* fungus cause different symptoms, but general tree symptoms include reddish brown streaks on the outer and inner bark, as well as gum or dark sap oozing from the diseased area. Infected trees may appear drought stressed as leaves turn dull green, yellow, or red. Plants may experience overall wilting. Decline may occur slowly, over several years, or rapidly, within the first warm weather of the season.

# MANAGEMENT OPTIONS

Phytophthora pathogens are favored by wet conditions, and risk of disease can be reduced with good water management. The disease tends to affect plants in poorly drained areas, where susceptible plants are surrounded by standing water or saturated soil for prolonged periods of time. Provide adequate drainage and know the water needs of individual plants. Trees that have evolved in dry conditions can be especially susceptible to Phytophthora when planted in an irrigated landscape. Younger trees are also vulnerable to rapid decline as their root systems and crowns are smaller. See ipm.ucanr.edu/pmg/pestnotes/pn74133.html.



Tipu tree leaves. Photo: R. Baldwin, M. Ritter, J. Reimer via SelecTree.



Dried up fruit of Tipu tree. Photo: R. Baldwin, M. Ritter, J. Reimer via SelecTree.

#### **CALIFORNIA BAY**

#### Umbellularia californica

PLANT TYPE	Evergreen tree
PLANT SIZE	Up to 75 feet tall
CARE	Full sun to part shade; low water needs; requires regular water to establish

#### **POSSIBLE PESTS**

#### Leadcable borer, Scobicia declivis

**IMPACT** Borers tunnel into twigs or branches, often at the

crotch. May cause twig dieback. Adult beetles are

black or brown and about 1/4 inch long.

**MANAGEMENT OPTIONS** 

Prune out affected plant parts. Remove and dispose of nearby dead wood, which is where the beetles breed. Chemical control is ineffective once beetles have

infested a tree.

» photos on page 190

#### Western oak bark beetle, Pseudopityophthorus pubipennis

**IMPACT** The beetle is native to California. It bores under

> the bark to create shallow galleries in which it lays its eggs. Its tiny entryholes are smaller than those of Polyphagous shot hole borer and are typically

accompanied by frass.

**MANAGEMENT OPTIONS** 

The beetle is considered a minor pest and tends to attack trees that have already been weakened by drought or are otherwise stressed. Control is usually unnecessary for the beetle alone. The Foamy bark canker disease now associated with Western oak bark beetle on Coast live oak has not been observed on

California bay.

» photos on page 207





California bay tree. Photo: Barry Breckling.



California bay flowers. Photo: Barry Breckling.



California bay fruit. Fruit turns brown or purple as it ripens. Photo: W. Mark, J. Reimer, C. Stubler via SelecTree.

#### PESTS OF CALIFORNIA BAY, CONTINUED

#### Whitefly (multiple genera)

**IMPACT** 

Cause distortion, discoloration, or silvering of leaves while feeding. Excrete honeydew, which encourages the growth of black sooty mold.

MANAGEMENT OPTIONS

Whiteflies develop rapidly in warm weather. They can usually be controlled by natural predators and parasites, but populations will build if their natural enemies are destroyed by broad-spectrum insecticides. Whiteflies themselves are not well controlled with any available insecticides. Early infestations can be managed by vigilantly removing infested leaves, vacuuming adults, or hosing down with water sprays. See ipm.ucanr.edu/pmg/pestnotes/pn7401.html.

» photos on page 210

#### Anthracnose (multiple genera of fungi)

**IMPACT** 

Causes dark, sunken lesions on leaves, stems, flowers, and fruits. Infected leaves may have small tan, brown, black, or tarlike spots, depending on the species. New leaves are more affected than mature leaves. On some trees, cankers may develop on twigs, branches, and the trunk. However, anthracnose rarely causes permanent damage to trees in California.

MANAGEMENT OPTIONS

Anthracnose cannot be effectively controlled during the season that symptoms develop or become severe. Rake and dispose of fallen leaves and twigs during the growing season and in fall. Prune during winter to increase air circulation in the canopy and remove the previous season's infected twigs and branches. The disease is favored by wet conditions; a wet spring or irrigation that hits foliage could result in a disease outbreak. See ipm.ucanr.edu/pmg/pestnotes/pn7420. html.

» photos on page 145

#### Bacterial blight (caused by *Pseudomonas syringae*)

**IMPACT** 

Causes small, black angular spots or large, irregular brown spots on foliage. Branch cankers and brown streaks in the wood may also occur. On some host twigs, elongated lesions may appear that ooze during wet weather. Symptoms are usually more extensive in wetter areas.

MANAGEMENT OPTIONS

Bacterial blight is favored by overfertilization or overhead irrigation that keeps foliage wet. Good air circulation and avoiding pruning during the wet season helps make infection less likely to occur. If symptoms appear on foliage only, trees can often recover. Severely affected branches or branches showing dieback should be pruned (during the dry season). However, if cankers appear on the trunk, the tree will probably decline and should be removed. See ipm.ucanr.edu/pmg/garden/plants/diseases/baclfblight.html.

» photos on page 147

CONTINUED ON NEXT PAGE »

#### PESTS OF CALIFORNIA BAY, CONTINUED

#### Heart rot (caused by Ganoderma applanatum)

IMPACT Causes white rot of the sapwood and heartwood in roots and trunks. Forms semicircular conks

on the bark that are 2-30 inches wide and 1-8 inches thick. Conks are brown on the upper

surface and white on the lower surface.

MANAGEMENT OPTIONS

Avoid injury to trees, as the *Ganoderma* fungus enters the tree through wounds. Heart rot can be managed by cutting infected trees down to a height of 7 inches and allowing them to stump

sprout. See ipm.ucanr.edu/pmg/pestnotes/pn74109.html.

» photos on page 160

#### Nectria canker (caused by Neonectria major)

IMPACT Early infection is indicated by spots on the bark that secrete a dark exudate. These spots gradually

enlarge, cracks begin to form in the bark, and cankers (often with a cat-eyed shape) develop. May

result in tree death. Pathogens may enter the host through any natural opening.

MANAGEMENT OPTIONS

Weakened or drought-stressed trees are more susceptible to infection. It is important to maintain plant vigor and to avoid wounds through which the pathogens may infect the host. Infected hosts can be thinned during the winter or early spring to potentially reduce pathogens. Severely

cankered or dead branches or trees should be removed and destroyed.

» photos on page 162

#### Twig dieback and trunk canker (caused by Botryosphaeria sp.)

**IMPACT** 

Damages and kills the cambium, which is responsible for tree growth. Vigorous trees may be able to tolerate multiple cankers for several years, but some infected trees rapidly decline and die within 1-2 years. Twig dieback, seen as wilted and brown foliage, starts at branch tips and works downward. Dark, sunken cankers with black centers may girdle and kill branches.

MANAGEMENT OPTIONS

Monitor trees for early signs of the diseases so that they can be caught early. Pruning infested branches, shoots, and flowering stalks can be somewhat effective at slowing the progression of the disease. However, if the diseases become established in the trunk, control options are limited. No fungicides are known to be effective. Minimize host susceptibility by providing good cultural care. Avoid bark injury and prune dead or dying branches; the disease may enter the host through these wounds or weakened limbs. While the disease is usually associated with drought, but it is also important to avoid overwatering and to provide good drainage.

» photos on page 172

# Pest Photos

## **Alternaria diseases** caused by *Alternaria* fungi



Leaf lesions caused by Alternaria. Photo: Jack Kelly Clark/UC IPM.



Alternaria leaf spots on almond leaves. Photo: Jack Kelly Clark/UC IPM.

### AFFECTED PLANTS INCLUDE:

Giant chalk dudleya (p. 88)

### **Anthracnose** caused by multiple genera of fungi



Anthracnose on sycamore leaves. Photo: Jack Kelly Clark/UC IPM.

### AFFECTED PLANTS INCLUDE:

Agave spp. (p. 81-84)
California bay (p. 141)
California sycamore (p. 118)
Coast live oak (p. 128)
Cork oak (p. 130)
Pacific wax myrtle

(p. 59)



Anthracnose damage on sycamore. Photo: Jack Kelly Clark/UC IPM.



Anthracnose on coast live oak leaves. Photo: Monica Dimson, UC Cooperative Extension.

### **Armillaria root rot** caused by *Armillaria mellea*



Mushrooms of *Armillaria mellea*. Photo: Jack Kelly Clark/UC IPM.

#### AFFECTED PLANTS INCLUDE:

California pepper (p. 137)

Coast live oak (p. 128)

Cork oak (p. 130)

Fremont cottonwood (p. 121)

Fruiting pomegranate (p. 124)

Fruitless white mulberry (p. 114)

Star jasmine (p. 79)

Mycelial fans of Armillaria mellea on star jasmine root. Photo: Steven W. Swain/UC IPM.





A healthy cherry tree (left) next to a tree infected by Armillaria root rot (right). Photo: Jack Kelly Clark/UC IPM.

### **Bacterial blight** caused by *Pseudomonas syringae*



Wilted, blackened leaves infected with bacterial blight. Photo: Jack Kelly Clark/ UC IPM.



Foliar lesions caused by bacterial blight. Photo: Jack Kelly Clark/UC IPM.

#### AFFECTED PLANTS INCLUDE:

California bay (p. 141)

Fremont cottonwood (p. 122)

Fruitless white mulberry (p. 114)

Willow spp. (p. 132)

# **Black spot** caused by *Diplocarpon rosae*



Rose leaves infected by black spot. Photo: Jack Kelly Clark/UC IPM.



Rose leaves infected by black spot. Photo: Jack Kelly Clark/UC IPM.

### AFFECTED PLANTS INCLUDE:

Yellow lady banks rose (p. 71)

# **Botrytis blight** caused by *Botrytis cinerea*



Botrytis blight damage. Photo: Jack Kelly Clark/UC IPM.



Foliage killed by botrytis blight. Photo: Themis J. Michailides/UC IPM.

### AFFECTED PLANTS INCLUDE:

Fruiting pomegranate (p. 125)

# **Collar rot** caused by *Phytophthora siskiyouensis*



Trunk bleeding caused by collar rot on an alder tree. Photo: Laura Sims/Pacific Northwest Plant Disease Management Handbook.

### AFFECTED PLANTS INCLUDE:

White alder (p. 94)

# **Cordyline slime flux** caused by multiple species of bacteria



White frothing caused by Cordyline slime flux. Photo: Royal Horticultural Society.

### AFFECTED PLANTS INCLUDE:

Bauer's Dracaena palm (p. 86)

# **Crown gall** caused by *Agrobacterium tumefaciens*



Crown gall. Photo: Steven A. Tjosvold, UC Cooperative Extension Santa Cruz.

atswide IPM Project OD Regents, University of California

### AFFECTED PLANTS INCLUDE:

California walnut (p. 110) Willow spp. (p. 133)



#### **Damping-off disease**

(caused by Rhizoctonia and Pythium fungi



Roots of seedlings damaged by damping-off disease. Photo: Jack Kelly Clark/UC IPM.



Seedlings damaged by damping-off disease (right) next to healthy seedlings (left). Phoo: Jack Kelly Clark/UC IPM.

#### AFFECTED PLANTS INCLUDE:

Agave spp. (pp. 81-84) Flannel bush (p. 51)

Germander sage (p. 75)

Idaho fescue (p. 4)

Natal plum (p. 44)

Purple reed stem orchid (p. 26)

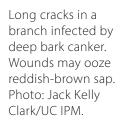
Switchgrass (p. 11)

## **Deep bark canker** caused by *Erwinia rubrifaciens*



Internal wood damage from deep bark canker. Photo: Jack Kelly Clark/UC IPM. AFFECTED PLANTS INCLUDE:

California walnut (p. 109)





**Dollar spot** caused by *Sclerotinia homeocarpa, Lanzia* spp., *Moellerodiscus* spp.



Dollar spot symptoms on turf. Photo: Arthur H. McCain.



Turf affected by dollar spot. Photo: M. Ali Harivandi/UC IPM.

### AFFECTED PLANTS INCLUDE:

Molate red fescue (p. 7)

# **Dry pocket rot** caused by *Oligoporus amarus*



AFFECTED PLANTS INCLUDE:

Incense cedar (p. 98)

Conk (fruiting body) of Oligoporus amarus. Photo: Mushroom Observer user Gerry.

> Damage from dry pocket rot. Photo: Darvin DeShazer.

# **Ergot** caused by *Claviceps purpurea*



Ergot damage to a grain head. Photo: Jack Kelly Clark/UC IPM.

### AFFECTED PLANTS INCLUDE:

Rio creeping wildrye (p. 9)

# **Fire blight** caused by *Erwinia amylovora*



Foliage infected by fire blight. Photo: Jack Kelly Clark/UC IPM.



Trunk oozing caused by fire blight. Photo: Jack Kelly Clark/UC IPM.

### AFFECTED PLANTS INCLUDE:

Toyon (p. 56)

Yeddo hawthorn (p. 68)



Wilted foliage due to fire blight. Photo: Jack Kelly Clark/UC IPM.

## **Head smut** caused by *Ustilago bullata*

### AFFECTED PLANTS INCLUDE:

California barley (p. 8)



Head smut damages the kernels of healthy grass. Photo: Marsha L. Campbell /UC IPM.

> Healthy kernels (left) replaced by head smut teliospores (right). Photo: Jack Kelly Clark/UC IPM.


LA STATE HISTORIC PARK: PLANT AND PEST GUIDE

UC Statewide IPM Project © 2000 Regents, University of California

# **Heart rot** caused by *Ganoderma applanatum*



Heart rot in a conifer trunk. Photo: Jack Kelly Clark/UC IPM.



Heart rot damage. Photo: Jack Kelly Clark/UC IPM.

### AFFECTED PLANTS INCLUDE:

California bay (p. 142)

## **Leaf spot diseases** caused by many fungi



Leaf spot symptoms on hawthorn. Photo: Jack Kelly Clark/UC IPM.



Leaf spot symptoms on a maple leaf. Photo: Jack Kelly Clark/UC IPM.

### AFFECTED PLANTS INCLUDE:

Berkeley sedge (p. 36)

Foothill sedge (p. 37)

Natal plum (p. 44)

Pacific wax myrtle (p. 59)

San Diego sedge (p. 37)

Toyon (p. 56)

Yeddo hawthorn (p. 69)

# **Nectria canker** caused by *Neonectria major*



Cat-eye shaped wounds caused by nectria canker. Photo: Jack Kelly Clark/UC IPM.

### AFFECTED PLANTS INCLUDE:

Blue elderberry (p. 135)

California bay (p. 142)

Coast live oak (p. 128)

Cork oak (p. 130)

Fruitless white mulberry (p. 114)

White alder (p. 94)

## Oleander leaf scorch caused by *Xylella fastidiosa*



Foliar symptoms of Oleander leaf scorch. Photo: Monica Dimson, UC Cooperative Extension.



Shrubs damaged by Oleander leaf scorch. Photo: Jack Kelly Clark/UC IPM.

### AFFECTED PLANTS INCLUDE:

Jacaranda (p. 108)

### Phytophthora root and crown rot

caused by *Phytophthora* spp.



Dark streaking in roots infected by Phytophthora. Photo: Jack Kelly Clark/UC IPM.

Canopy dieback on a tree infected by Phytophthora. Photo: Jack Kelly Clark/UC IPM.



Phytophthora canker. Photo: John M. Mircetich.

#### AFFECTED PLANTS INCLUDE:

Agave spp. (pp. 81-84)
California sycamore
(p. 119)

California walnut (p. 110)

Coast live oak (p. 128)

Cork oak (p. 130)

Flannel bush (p. 51)

Fruitless olive (p. 116)

Incense cedar (p. 98)

Marina strawberry tree (p. 96)

Miniature gardenia (p. 53)

Rustleaf fig (p. 107)

Silver plectranthus (p. 65)

Star jasmine (p. 79)

Sugar bush (p. 70)

Tipu tree (p. 139)

Toyon (p. 56)

Upright rosemary (p. 73)

Willow spp. (p. 133)

Yeddo hawthorn (p. 69)

#### **Powdery mildew**

caused by Podosphaera spp., Sphaerotheca spp.



Wilted shoots infected with powdery mildew. Photo: Jack Kelly Clark/UC IPM.

Powdery mildew on the underside of a leaf. Photo: Jack Kelly Clark/UC IPM.





Blossom damage from powdery mildew. Photo: Jack Kelly Clark/UC IPM.

#### AFFECTED PLANTS INCLUDE:

California sycamore (p. 119)

Coyote bush (p. 41)

Creeping sage (p. 76)

Fremont cottonwood (p. 122)

Germander sage (p. 75)

Giant chalk dudleya (p. 88)

Japanese honeysuckle (p. 17)

Mexican marigold (p. 77)

Silver licorice plant (p. 16)

Tickseed (p. 24)

Upright rosemary (p. 73)

White alder (p. 94)

Yellow lady banks rose (p. 72)

# **Pythium blight** caused by *Pythium* spp.



Turf infected by pythium blight. Photo: M. Ali Haviland/UC IPM.



Turf infected by pythium blight. Photo: M. Ali Haviland/UC IPM.

### AFFECTED PLANTS INCLUDE:

Molate red fescue (p. 7)

# **Red thread** caused by *Laetisaria fuciformis*




Turf affected by red thread. Photo: Arthur H. McCain.

### AFFECTED PLANTS INCLUDE:

Molate red fescue (p. 7)

### **Rust** caused by *Puccinia* spp., *Uromyces* spp.



Rust patches on the upper side of an infected leaf. Photo: Jack Kellly Clark/UC IPM.

### AFFECTED PLANTS INCLUDE:

Berkeley sedge (p. 36)

California barley (p. 8)

California coffee berry (p. 66)

California gray rush (p. 35)

Foothill sedge (p. 37)

Papyrus (p. 34)

San Diego sedge (p. 37)

Switchgrass (p. 11)

Tickseed (p. 24)

Rust pustules on the under side of an infected leaf. Photo: Monica Dimson, UC Cooperative Extension.





Rust on blades of ryegrass. Photo: Jack Kelly Clark/UC IPM.

## **Take-all disease** caused by *Gaeumannomyces graminis*



Damaged roots of grasses affected by take-all disease. Photo: M. V. Wiese.



Take-all disease symptoms include circular patches of affected grass. Photo: W. W. Bockus.

### AFFECTED PLANTS INCLUDE:

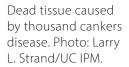
Rio creeping wildrye (p. 9)

#### Thousand cankers disease

caused by Geosmithia morbida and vectored by Walnut twig beetle, Pityophthorus juglandis



Yellow foliage and branch dieback caused by thousand cankers disease. Photo: Steven J. Seybold.





#### **AFFECTED PLANTS** INCLUDE:

California walnut (p. 110)

#### **Tobacco mosaic virus**



Tobacco mosaic virus can cause "shoestring" leaf symptoms. Photo: Jack Kelly Clark/UC IPM.



Tomato leaves affected by tobacco mosaic virus. Photo: Jack Kelly Clark/UC IPM.

### AFFECTED PLANTS INCLUDE:

Purple reed stem orchid (p. 27)

#### Twig dieback and trunk cankers

caused by Neofusicoccum arbuti, Botryosphaeria dothidea



Dead foliage caused by twig dieback and trunk cankers on California bay. Photo: Jack Kelly Clark/UC IPM.



Twig dieback and trunk canker symptoms. Photo: Jeff Hitchcock.

#### **AFFECTED PLANTS** INCLUDE:

Blue elderberry (p. 135)

California bay (p. 142)

Eastern redbud (p. 100)

Marina strawberry tree

(p. 96)

Western redbud (p. 101)

### **Verticillium wilt** caused by *Verticillium* spp.

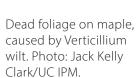


Yellow patches on sycamore leaves, caused by Verticillium wilt. Photo: Jack Kelly Clark/UC IPM.




AFFECTED PLANTS INCLUDE:

California pepper (p. 137)
Eastern redbud (p. 100)
Fruitless olive (p. 116)
Goldenrain tree (p. 111)
Western redbud (p. 101)
Yeddo hawthorn (p. 69)



## **Wetwood** associated with several species of bacteria



Wetwood staining symptoms. Photo: Jack Kelly Clark/UC IPM.

### AFFECTED PLANTS INCLUDE:

Fremont cottonwood (p. 122)

Willow spp. (p. 133)

Wetwood symptoms on tree bark. Photo: Jack Kelly Clark/UC IPM.

# **Agave snout weevil** *Scyphophorus acupunctatus*



Adult agave snout weevil. Photo: Wiki user Nanosanchez.

### AFFECTED PLANTS INCLUDE:

Agave spp. (p. 81-84)

Agave plant damaged by agave snout weevil. Photo: UC Cooperative Extension, Riverside.





Rotted plant base caused by agave snout weevil. Photo: UC Cooperative Extension, Riverside.

#### Alder flea beetle Macrohaltica ambiens



Adult alder flea beetle. Photo: US Forest Service.

## AFFECTED PLANTS INCLUDE:

White alder (p. 92)







Larvae of alder leaf beetle on the underside of a leaf. Photo: US Forest Service.

#### **Ants**

Common species: Argentine ant, *Linepithema humile;* Native gray ant, *Formica aerata;* Red imported fire ant, *Solenopsis invicta;* Southern fire ant, *S. xyloni* 



Argentine ants tend to scales on a citrus tree. Photo: Monica Dimson, UC Cooperative Extension.

## AFFECTED PLANTS INCLUDE:

Valencia orange (p. 102)







RIFA mound built around an irrigation head. Photo: Les Greenberg, UC Riverside.

#### **Aphids** multiple genera



Foliage covered by aphids. Photo: Jack Kelly Clark/UC IPM.

UC Statewide IPM Project © 2000 Regents, University of California



Honeydew secreted by aphids encourages black sooty mold. Photo: Jack Kelly Clark/ UC IPM.

#### **AFFECTED PLANTS** INCLUDE:

Blue elderberry (p. 134)

Blue mountain lilac (p. 48)

Butterfly bush (p. 43)

California poppy (p. 14)

Creeping sage (p. 76)

Giant chalk dudleya (p. 87)

Golden yarrow (p. 50)

Japanese honeysuckle (p. 17)

Miniature gardenia (p. 52)

Mission red monkey flower (p. 57)

Purple reed stem orchid (p. 26)

Silver licorice plant (p. 16)

Sweet fragrant olive (p. 62)

Tickseed (p. 23)

Upright rosemary (p. 72)

White yarrow (p. 18)

Wild lilac (p. 46)

Yeddo hawthorn (p. 67)

Yellow lady banks rose (p. 71)

#### Asian citrus psyllid (ACP)

Diaphorina citri, vector of Huanglongbing disease (caused by Candidatus Liberibacter asiaticus)



ACP nymphs and the wax they secrete. Photo: Michael E. Rogers, University of Florida.

## AFFECTED PLANTS INCLUDE:

Valencia orange (p. 103)







Parasitized ACP. Avoid broad spectrum pesticides when parasitoids are present. Photo: Mark Hoddle, Center for Invasive Species Research, UC Riverside.

**Billbugs** *Sphenophorus* spp.



Adult billbugs. Photo: Jack Kelly Clark/UC IPM.

## AFFECTED PLANTS INCLUDE:

Molate red fescue (p. 6)

# **Canna leaf roller** *Calpodes ethlius*



Larvae of canna leaf roller. Photo: Kim King, University of Western Ontario.



Canna leaf roller eggs on the underside of a leaf. Photo: Kim King, University of Western Ontario.

## AFFECTED PLANTS INCLUDE:

Tropicanna gold canna (p. 21)

## **Citrus leafminer** *Phyllocnistis citrella*



Signs of citrus leafminer include the tunnels created by larvae. Photo: David R. Haviland.

## AFFECTED PLANTS INCLUDE:

Valencia orange (p. 103)







Curled, distorted leaves affected by citrus leafminer can be pruned off, but do not generally harm the tree. Photo: Larry L. Strand/ UC IPM.

# **Codling moth** *Cydia pomonella*



Adult codling moth. Photo: Jack Kelly Clark/UC IPM.

## AFFECTED PLANTS INCLUDE:

California walnut (p. 109)







Codling moth pupa. Photo: Jack Kelly Clark/UC IPM.

## **Flatheaded borers** multiple genera



Flatheaded borer damage. Photo: Jack Kelly Clark/ UC IPM.

## AFFECTED PLANTS INCLUDE:

Coyote bush (p. 40)

Goldenrain tree (p. 111)

Toyon (p. 54)

White alder (p. 92)

Yeddo hawthorn (p. 67)

## PACIFIC FLATHEADED BORER:

Blue mountain lilac (p. 48)

Wild lilac (p. 46)





UC Statewide IPM Project © 2001 Regents, University of California

## **Foliage-feeding caterpillars** multiple genera



Larvae of gypsy moth feeding on foliage. Photo: Roger Zerillo.

Red-humped caterpillar. Photo: Jack Kelly Clark/UC IPM.





Frass, like that of California oakworm, is a sign of foliage-feeding caterpillars. Photo: Jack Kelly Clark/UC IPM.

#### AFFECTED PLANTS INCLUDE:

Bauer's Dracaena palm (p. 85)

Butterfly bush (p. 43)

Coyote bush (p. 40)

Eastern redbud (p. 99)

Marina strawberry tree (p. 95)

Purple wandering Jew (p. 29)

Toyon (p. 54)

Western redbud (p. 101)

White alder (p. 93)

White yarrow (p. 18)

Yerba mansa (p. 19)

# **Gall and blister mites** family *Eriophyidae*



Symptoms of gall and blister mites. Photo: Jack Kelly Clark/ UC IPM.



UC Statewide IPM Project © 2000 Regents, University of California

Symptoms of gall and blister mites. Photo: Jack Kelly Clark/UC IPM.

## AFFECTED PLANTS INCLUDE:

Coyote bush (p. 41)
Fremont cottonwood (p. 120)

#### **Glassy-winged sharpshooter (GWSS)**

Homalodisca vitripennis



GWSS adult. Photo: Jack Kelly Clark/UC IPM.

## AFFECTED PLANTS INCLUDE:

Fruitless olive (p. 115)
Fruitless white mulberry (p. 113)

Chalky sharpshooter "rain" causes foliage to appear whitewashed. Photo: Jack Kelly Clark/UC IPM.





Chalky sharpshooter "rain" on whitewashed foliage. Photo: Jack Kelly Clark/UC IPM.

#### Goldspotted oak borer (GSOB)

Agrilus auroguttatus



D-shaped GSOB emergence holes. Photo: Tom W. Coleman/ USDA.

## AFFECTED PLANTS INCLUDE:

Coast live oak (p. 126)








Crown thinning due to GSOB infestation. Photo: Tom W. Coleman/ USDA.

#### Grasshoppers multiple species



Rough-edged holes chewed by grasshoppers. Photo: Jack Kelly Clark/UC IPM.

#### **AFFECTED PLANTS INCLUDE:**

Idaho fescue (p. 4)



Grasshopper adult. Photo: Jack Kelly Clark/UC IPM.

## **Leadcable borer** *Scobicia declivis*



Adult leadcable borer. Photo: Jack Kelly Clark/UC IPM.



Leadcable borer wood damage. Photo: Jack Kelly Clark/UC IPM.

## AFFECTED PLANTS INCLUDE:

California bay (p. 140)

# **Leaffooted bug** *Leptoglossus* spp.



Adult leaffooted bug. Photo: David R. Haviland/UC IPM.



Leaffooted bugs aggregating on pomegranate. Photo: David R. Haviland/UC IPM.

## AFFECTED PLANTS INCLUDE:

Fruiting pomegranate (p. 123)

# **Leafhoppers** multiple genera



Leafhoppers caught in spider webs. Photo: David Rosen/UC IPM.



Leafhoppers feed on the underside of the leaf (left), causing stippling on the leaf surface (right). Photo: Jack Kelly Clark/UC IPM.

## AFFECTED PLANTS INCLUDE:

California poppy (p. 15) Tickseed (p. 24)

# **Mealybugs** multiple genera



UC Statewide IPM Project © 2000 Regents, University of California Cottony mass of mealybugs on citrus. Photo: Jack Kelly Clark/ UC IPM.



Mealybug honeydew attracts ants, which will ward off mealybug predators. Photo: Mark C. Battany.

Ants tend to mealybugs on tree bark. Photo: Larry L. Strand/UC IPM.

## AFFECTED PLANTS INCLUDE:

Agave spp. (pp. 81-84)

Bauer's Dracaena palm (p. 85)

Blue mountain lilac (p. 48)

Fruiting pomegranate (p. 124)

Fruitless white mulberry (p. 113)

Germander sage (p. 74)

Giant chalk dudleya (p. 87)

Natal plum (p. 45)

Prickly pear (p. 61)

Silver plectranthus (p. 64)

Wild lilac (p. 46)

# **Mountain pine beetle** *Dendroctonus ponderosae*

AFFECTED PLANTS INCLUDE:

Incense cedar (p. 97)

Pitch tubes indicate mountain pine beetle gallery holes. Photo: Padraic Ryan.

Mountain pine beetle pitch tube. Photo: Wiki user Hustvedt.

# **Olive psyllid** *Euphyllura olivina*



White, waxy material produced by olive psyllid nymphs. Photo: Marshall W. Johnson.

## AFFECTED PLANTS INCLUDE:

Fruitless olive (p. 115)



Olive psyllid adult. Photo: Gevork Arakelian/LA County Department of Agriculture.

Foliage covered in olive psyllid secretions. Photo: David Rosen/UC IPM.

# **Peppertree psyllid** *Calophya rubra*



Peppertree psyllid adult and damage caused by peppertree psyllid nymphs. Photo: Jack Kelly Clark/UC IPM.



Peppertree psyllid damage to foliage. Photo: Jack Kelly Clark/UC IPM.

## AFFECTED PLANTS INCLUDE:

California pepper (p. 136)

#### Polyphagous shot hole borer (PSHB)

*Euwallacea* sp., vector of Fusarium Dieback (caused by *Fusarium euwallaceae*)



Female PSHB adults and galleries in castor bean. Photo: Akif Eskalen, UC Riverside.

#### AFFECTED PLANTS INCLUDE:

California sycamore (p. 117)

Coast live oak (p. 127)

Cork oak (p. 129)

Fremont cottonwood (p. 121)

Goldenrain tree (p. 112)

White alder (p. 93)

Willow spp. (p. 131)

Willows in the Tijuana River heavily infested by the closely related Kuroshio shot hole borer and a similar Fusarium disease. Photo: John Kabashima, UC Cooperative Extension.





Common staining and gumming symptoms on sycamore (left) and Goldenrain (right). Photos: Monica Dimson and John Kabashima, UC Cooperative Extension.

#### Poplar and willow borer

Cryptorhynchus lapathi



Poplar and willow borer adult. Photo: Arthur L. Antonelli.

## AFFECTED PLANTS INCLUDE:

Fremont cottonwood (p. 120)

Willow spp. (p. 132)








Branch cross-section showing boring damage. Photo: Bill Zanze, Portland Parks.

## **Scales** family *Diaspididae* (armored) or *Coccidae* (soft)



Golden oak and pitting scales. Photo: Jack Kelly Clark/UC IPM.

#### AFFECTED PLANTS INCLUDE:

Agave spp. (pp. 81-84) Bauer's Dracaena palm (p. 86) Blue mountain lilac (p. 48) California pepper (p. 136) Coyote bush (p. 41) Dwarf palmetto (p. 32) Flax lily (p. 38) Fruitless olive (p. 116) Rustleaf fig (p. 106) Silver plectranthus (p. 64) Star jasmine (p. 78) Sweet fragrant olive (p. 62)Valencia orange (p. 104) White alder (p. 93) Wild lilac (p. 47) Winterborn philodendron (p. 63)Yeddo hawthorn (p. 68)

# PLANTS PRIMARILY AFFECTED BY SOFT SCALE:

Blue elderberry (p. 134)
Fruiting pomegranate (p. 124)
Miniature gardenia (p. 53)
Natal plum (p. 45)
Pacific wax myrtle (p. 58)
Prickly pear (p. 61)
Toyon (p. 55)

## **Snails and slugs** multiple genera



Adult brown garden snails chew irregular-shaped holes in foliage. Photo: Jack Kelly Clark/UC IPM.



Foliar damage to citrus leaves. Photo: David Rosen/UC IPM.

## AFFECTED PLANTS INCLUDE:

Giant chalk dudleya (p. 88)

Purple reed stem orchid (p. 26)

Purple wandering Jew (p. 29)

Tickseed (p. 25)

Tropicanna gold canna (p. 22)

Valencia orange (p. 104)

## **Spider mite** *Tetranychus* spp.



Spider mites and webbing. Photo: Jack Kelly Clark/UC IPM.

Leaf stippling caused by spider mite feeding. Photo: Jack Kelly Clark/UC IPM.





Webbing and leaf mottling caused by spider mite activity. Photo: Jack Kelly Clark/UC IPM.

#### AFFECTED PLANTS INCLUDE:

Switchgrass (p. 11)
Route 66 California fuschia (p. 27)
Dwarf palmetto (p. 32)
Butterfly bush (p. 43)
Miniature gardenia (p. 53)
Pacific wax myrtle (p. 58)

Tropicanna gold canna (p. 22)

Dwarf myrtle (p. 60)

Silver plectranthus (p. 65)

Winterborn philodendron (p. 63)

Germander sage (p. 75)

Mexican marigold (p. 77)

Star jasmine (p. 78)

Our lady's candle (p. 89)

Soft leaf yucca (p. 90)

Rustleaf fig (p. 106)

Yellow lady banks rose (p. 71)

# **Sycamore borer** *Synanthedon resplendens*



Signs of sycamore borer include red frass and pupal cases. Photo: Monica Dimson, UC Cooperative Extension.

## AFFECTED PLANTS INCLUDE:

Blue mountain lilac (p. 48)

California sycamore (p. 118)

Coast live oak (p. 127) Wild lilac (p. 46)



Roughened bark caused by sycamore borer activity may look dramatic, but generally will not seriously damage the tree. Photo: Akif Eskalen/ UC Riverside.

## **Thrips** order *Thysanoptera*



Browned foliage damaged by thrips. Photo: Jack Kelly Clark/UC IPM.

## AFFECTED PLANTS INCLUDE:

California poppy (p. 15)

Japanese honeysuckle (p. 17)

Silver licorice plant (p. 16)

Toyon (p. 55)

Tropicanna gold canna (p. 22)



Myoporum and Cuban laurel thrips can cause rolled, podlike leaf terminals to occur. Photo: Jack Kelly Clark/UC IPM.



Silvering of walnut foliage caused by thrip activity. Photo: Wilbur O. Reil.

# **Tipu psyllid** *Platycorypha nigrivirga*



Adult tipu psyllid. Photo: Gevork Arakelian/ LA County Department of Agriculture.

## AFFECTED PLANTS INCLUDE:

Tipu psyllid (p. 138)

Foliage with tipu psyllid excretions (top) and unaffected foliage (bottom). Photo: Gevork Arakelian/LA County Department of Agriculture.





Adult tipu psyllids and nymphs and their residue. Photo: Gevork Arakelian/ LA County Department of Agriculture.

# **Treehoppers** *Platycotis vittata, Stictocephala bisonia*

# UC Statewide IPM Project © 2000 Regents, University of California

Treehopper cast. Photo: Jack Kelly Clark/UC IPM.

Buffalo treehopper. Photo: Jack Kelly Clark/UC IPM.

## AFFECTED PLANTS INCLUDE:

Eastern redbud (p. 99)
Western redbud (p. 101)



#### Western conifer seed bug Leptoglossus occidentalis



Western conifer seed bug. Photo: Didier Descouens.



Western conifer seed bug. Photo: Wiki user Walcoford.

## AFFECTED PLANTS INCLUDE:

Incense cedar (p. 97)

#### Western oak bark beetle

Pseudopityophthorus pubipennis



Western oak bark beetle. Photo: Jack Kelly Clark/UC IPM.



Frass around the gallery holes of western oak bark beetle. Photo: Jack Kelly Clark/UC IPM.

## AFFECTED PLANTS INCLUDE:

California bay (p. 140) Coast live oak (p. 127)

#### Western sycamore lace bug

Corythucha confraterna



Bleached, stippled foliage caused by western sycamore lace bug feeding. Photo: Jack Kelly Clark/UC IPM.



Bleached, discolored foliage caused by western sycamore lace bug feeding. Photo: Jack Kelly Clark/UC IPM.

## AFFECTED PLANTS INCLUDE:

California sycamore (p. 118)

# **White grubs** *Cyclocephala* spp.



Patches of turf damaged by white grubs. Photo: Jack Kelly Clark/UC IPM.



Larvae of predatory ground beetle and masked chafer. Photo: Jack Kelly Clark/UC IPM.

## AFFECTED PLANTS INCLUDE:

Molate red fescue (p. 7)

## **Whitefly** multiple genera



Giant whitefly excretions produce waxy, beardlike strands. Photo: Jack Kelly Clark/UC IPM.

#### AFFECTED PLANTS INCLUDE:

Blue mountain lilac (p. 48)

California bay (p. 141)

Coyote bush (p. 41)

Fruitless white mulberry (p. 114)

Mexican marigold (p. 77)

Miniature gardenia (p. 53)

Pacific wax myrtle (p. 59)

Toyon (p. 55)

Upright rosemary (p. 73)

Wild lilac (p. 47)



Woolly whitefly eggs, pupae, and honeydew. Photo: Jack Kelly Clark/UC IPM.



Nymphs of crown whitefly and black sooty mold. Photo: Jack Kelly Clark/UC IPM.

#### Willow leaf gall sawfly

Pontania pacifica



Symptoms of willow leaf gall sawfly. Photo: Jack Kelly Clark/UC IPM.



Larvae of willow leaf gall sawfly feed inside these bright red galls. Photo: Jack Kelly Clark/UC IPM.

## AFFECTED PLANTS INCLUDE:

Willow spp. (p. 132)

#### **Root knot nematodes**

Meloidogyne spp.



AFFECTED PLANTS INCLUDE:

Miniature gardenia (p. 52)

Tickseed (p. 24)

White alder (p. 94)

Yeddo hawthorn (p. 68)

Root galls symptomatic of a root knot nematode infestation. Photo: Jack Kelly Clark/UC IPM.



A healthy root (left) and root infested by root knot nematodes (right). Photo: Jack Kelly Clark/UC IPM.

## **Deer mouse** *Peromyscus maniculatus*



Adult deer mouse. Photo: Jack Kelly Clark/UC IPM.



Fruit damaged by deer mice, which will typically eat the nut of the fruit. Photo: Jack Kelly Clark/UC IPM.

## AFFECTED PLANTS INCLUDE:

Idaho fescue (p. 5)

#### **Ground squirrel**

Spermophilus beecheyi



Adult California ground squirrel. Photo: Jack Kelly Clark/UC IPM.

## AFFECTED PLANTS INCLUDE:

Deergrass (p. 10)

Fruiting pomegranate (p. 125)

Soft leaf yucca (p. 90)

Tickseed (p. 25)

Valencia orange (p. 104)

Ground squirrel burrow entrance in pavement. Photo: Jack Kelly Clark/UC IPM.





Ground squirrel damage to an irrigation line. Photo: Jack Kelly Clark/UC IPM.

## Pocket gopher

Thomomys spp.



Adult pocket gopher. Photo: Jack Kelly Clark/UC IPM.

## AFFECTED PLANTS INCLUDE:

Fruiting pomegranate (p. 125)

Valencia orange (p. 105)







Bark on this tree's root crown has been stripped by pocket gophers. Photo: Roger G. Platt.

#### **Rabbits**

Jackrabbit, *Lepus californicus*; Desert Cottontail, *Sylvilagus audubonii*; Brush Rabbit, *S. bachmani* 



Desert cottontail (left) and blacktailed jackrabbit (right). Photos: Ross O'Connell (left) and David Johnson (right).

## AFFECTED PLANTS INCLUDE:

Blue mountain lilac (p. 48)

Deergrass (p. 10)

Soft leaf yucca (p. 90)

Tickseed (p. 25)

White yarrow (p. 18)

Wild lilac (p. 47)



Bark damage from jackrabbits. Photo: Jack Kelly Clark/UC IPM.

# **Rats** *Rattus* spp.



Norway rat. Photo: Jack Kelly Clark/UC IPM.

## AFFECTED PLANTS INCLUDE:

Valencia orange (p. 105)



Rat burrow in a weedy area. Photo: Jack Kelly Clark/UC IPM.

# **Voles** *Microtus* spp.



Adult vole, also called a meadow mouse. Photo: Jack Kelly Clark/UC IPM.

## AFFECTED PLANTS INCLUDE:

Idaho fescue (p. 5)

Shallow vole burrows are connected by visible runways. Photo: Jack Kelly Clark/UC IPM.





Voles will strip the bark from the lower trunk, sometimes girdling the crown. Photo: Jack Kelly Clark/UC IPM.

## **Red brome** *Bromus rubens*



Red brome. Photo: Robb Hannawacker, Joshua Tree National Park.



A stand of red brome. Photo: Stan Shebs.

## AFFECTED PLANTS INCLUDE:

Small fescue (p. 2)

Commissioned by Metabolic Studio in collaboration with the staff of the Los Angeles State Historic Park, this guide is intended to support the implementation of the Park's Integrated Pest Management Policy and help identify common diseases and pests that could infect or feed on the plants within the park.