# INSECTA MUNDI

A Journal of World Insect Systematics

#### 0120

A review of *Lathropus* Erichson (Coleoptera: Laemophloeidae) in Florida and the West Indies, excluding the Lesser Antilles

 $\begin{array}{c} \textbf{Michael C. Thomas} \\ \textbf{Florida State Collection of Arthropods} \\ \textbf{Florida Department of Agriculture and Consumer Services} \\ \textbf{P.O. Box 147100} \\ \textbf{Gainesville, FL 32614-7100} \end{array}$ 

Date of Issue: April 2, 2010

Michael C. Thomas

A review of Lathropus Erichson (Coleoptera: Laemophloeidae) in Florida and the West

Indies, excluding the Lesser Antilles

Insecta Mundi 0120: 1-21

#### Published in 2010 by

Center for Systematic Entomology, Inc. P. O. Box 141874 Gainesville, FL 32614-1874 U. S. A. http://www.centerforsystematicentomology.org/

**Insecta Mundi** is a journal primarily devoted to insect systematics, but articles can be published on any non-marine arthropod taxon. Manuscripts considered for publication include, but are not limited to, systematic or taxonomic studies, revisions, nomenclatural changes, faunal studies, book reviews, phylogenetic analyses, biological or behavioral studies, etc. **Insecta Mundi** is widely distributed, and referenced or abstracted by several sources including the Zoological Record, CAB Abstracts, etc.

As of 2007, **Insecta Mundi** is published irregularly throughout the year, not as quarterly issues. As manuscripts are completed they are published and given an individual number. Manuscripts must be peer reviewed prior to submission, after which they are again reviewed by the editorial board to insure quality. One author of each submitted manuscript must be a current member of the Center for Systematic Entomology.

Managing editor: Paul E. Skelley, e-mail: insectamundi@gmail.com Production editor: Michael C. Thomas, e-mail: insectamundi@gmail.com

Editorial board: J. H. Frank, M. J. Paulsen

Subject editors: J. Eger, A. Rasmussen, F. Shockley, G. Steck, A. Van Pelt, J. Zaspel

#### Printed copies deposited in libraries of:

CSIRO, Canberra, ACT, Australia Museu de Zoologia, São Paulo, Brazil

Agriculture and Agrifood Canada, Ottawa, Ontario, Canada

The Natural History Museum, London, England Muzeum i Instytut Zoologii Pan, Warsaw, Poland

Ni di la i i i i ani i ani i ani

National Taiwan University, Taipei, Taiwan

California Academy of Sciences, San Francisco, CA, USA

Florida Department of Agriculture and Consumer Services, Gainesville, FL, USA

Field Museum of Natural History, Chicago, IL, USA

National Museum of Natural History, Smithsonian Institution, Washington, DC, USA

#### Electronic copies in PDF format:

Printed CD mailed to all members at end of year.

Florida Center for Library Automation: http://purl.fcla.edu/fcla/insectamundi

University of Nebraska-Lincoln, Digital Commons: http://digitalcommons.unl.edu/insectamundi/Goethe Universität, Frankfurt am Mains: http://edocs.ub.uni-frankfurt.de/volltexte/2010/14363/

#### Author instructions available on the Insecta Mundi page at:

http://www.centerforsystematicentomology.org/insectamundi/

Printed Copy ISSN 0749-6737 On-Line ISSN 1942-1354 CD-ROM ISSN 1942-1362

## A review of *Lathropus* Erichson (Coleoptera: Laemophloeidae) in Florida and the West Indies, excluding the Lesser Antilles

Michael C. Thomas
Florida State Collection of Arthropods
Florida Department of Agriculture and Consumer Services
P.O. Box 147100
Gainesville, FL 32614-7100
thomasm@doacs.state.fl.us

Abstract. The species of the genus *Lathropus* Erichson are reviewed for Florida and the West Indies, excluding the Lesser Antilles. Seven species are recorded from this region, three of which are described as new: *Lathropus chickcharnie* Thomas, **new species**, *Lathropus jamaicensis* Thomas, **new species**, and *Lathropus rhabdophloeoides* Thomas, **new species**. A **lectotype** is designated for *Lathropus vernalis* Casey, and *Lathropus striatus* Casey is synonymized under *Lathropus vernalis* Casey, **new synonymy**. Illustrations and a key to the species of this geographgic region are provided.

#### Introduction

The last significant contribution towards the taxonomy of *Lathropus* Erichson in the New World was published more than 90 years ago by Casey (1916). Since then, these beetles have been ignored except for mention in faunal studies (e.g., Thomas 1993).

Over the past few years trapping initiatives by the Florida Department of Agriculture and Consumer Services' Cooperative Agricultural Pest Survey have produced many specimens of these normally rarely collected beetles, prompting this study. I have restricted this study to include species found in Florida and the western West Indies because of a paucity of specimens from other areas, especially from the western United States. However, data from extralimital specimens of the species treated here are presented.

While examining representatives of various laemophloeid genera under scanning electron microscopy, I discovered that the arrangement and type of sensillae on the antennomeres of the antennal club vary among genera. This character is discussed and illustrated below for several genera.


Almost all of the specimens making up this study are deposited in the Florida State Collection of Arthropods (FSAC), Gainesville, FL, or in the private collection of Robert H. Turnbow (RHTC), Enterprise, AL. Paratypes of the new species described here will be deposited in the U.S. National Museum of Natural History (USNM), Washington, D.C.

#### Lathropus Erichson

Lathropus Erichson 1846: 327. Type species: Trogosita? sepicola Müller, by monotypy.

**Diagnosis.** The members of this genus are easily recognized by the following combination of character states: their minute size (<2mm); short, clubbed antennae; tarsal formula 5-5-5 in both sexes; lateral lines on head obliterated by coarse surface sculpture (Fig. 13-18); dorsal pubescence composed of bifurcate setae (Fig. 62); apical sensillae on antennomeres IX-X arranged in a complete ring (Fig. 53); pronotum usually with 3-4 lateral denticles and with discal impressions (Fig. 19-26); each elytral cell enclosing two rows of deep punctures and five rows of setae (Fig. 51); anterior coxal cavities posteriorly closed (Fig. 60); and mesocoxal cavities closed laterally by meso- and metasterna (Fig. 61). Mouthparts (Fig. 47-50) and genitalia (Fig. 41-45) are similar to those of other laemophloeid genera.

**Distribution.** There is one known European species, the type species *L. sepicola* (Müller). The remaining species occur in the New World where they range from northeastern North America west to California and south through Central America and throughout the Caribbean. I have also seen undescribed South American species from as far south as Bolivia.



 $\textbf{Figure 1-4.} \ \text{Habitus}, Lathropus \ \text{spp. 1)} \ L. \ parvulus \ \text{Grouvelle (Panama)}. \ \textbf{2)} \ L. \ parvulus \ \text{Grouvelle (Cayman Islands)}. \\ \textbf{3)} \ L. \ pictus \ \text{Schwarz}. \ \textbf{4)} \ L. \ chickcharnie \ \text{Thomas}, n. \ \text{sp}. \\$ 

**Discussion.** The affinities of *Lathropus* are unclear. Only one other laemophloeid genus, *Carinophloeus* Lefkovitch, is known to possess closed mesocoxal cavities, but otherwise differs in many ways from *Lathropus*: anterior coxal cavities open; dorsal setae grooved, not bifurcate (Fig. 57); antennal sensillae arranged in two incomplete arcs (Fig. 58); elytral cells without rows of deep punctures or rows of setae except for the cell margins (Fig. 57).

Members of *Rhabdophloeus* Sharp resemble those of *Lathropus* in general body shape and extremely coarse dorsal surface sculpture but have open procoxal and mesocoxal cavities; grooved setae (Fig. 55); elytral cells as in *Carinophloeus*; and generally longer antennae with sensillae confined to two well-defined pits (Fig. 56).

An undescribed genus from the Middle East also has extremely coarse surface sculpture which obliterates the sublateral lines of the head and pronotum (Fig. 59) and with two rows of deep punctures and three rows of setae in each cell (Fig. 52) it approaches the elytral cell arrangement of *Lathropus*. However, it has open procoxal and mesocoxal cavities, grooved setae, and different genitalia. The sensillae are in a complete ring around antennomeres IX-X but differ in that the portion of the antennomere bearing the sensillae protrudes anteriorly (Fig. 54).

The habits and habitats of the New World members of this genus are poorly known, with information limited to an association with scolytine curculionids (Thomas 1993). Uliana (2003), in a detailed study of the biology of *L. sepicola* in Italy, found no real association with scolytines beyond the fact both are found in the same habitat. Instead, adults and larvae both fed on fruiting bodies of *Diplodia melaena* Lév. (Fungi Imperfecti) (Uliana 2003).

#### Lathropus parvulus Grouvelle

Fig. 1, 2, 5, 6, 19, 20, 27, 34

Lathropus parvulus Grouvelle 1878: 73

**Diagnosis.** Length, 1.16mm – 1.34mm. The adults of this species strongly resemble those of *L. robustulus* in their rather broad, rounded pronotum (Fig. 19-20), and the armature of the internal sac (Fig. 21), but differ in being bicolored (Fig. 1-2) (versus all dark in *L. robustulus*) and with the sculpture of the pronotum arranged in an obliquely parallel linear pattern (Fig. 27). They differ from those of the other bicolored species treated here in their body form and genitalic characters.

**Distribution.** Mexico, Central America, Bahamas, Cayman Islands, Dominican Republic; Turks and Caicos.

Specimens examined. Many from Central America, plus 99 from: BAHAMAS: Great Inagua: strand S of Middle Point; CAYMAN ISLANDS: Cayman Brac: jct. Hemmington Rd. at Songbird Dr.; Maj. Donald Dr., .6km E. jct. Ashton Reid Dr.; south side road west; Sovereign Heights; The Creek; Grand Cayman: no specific locality; Little Cayman: North Coast Rd., .1km W Olivine Kirk Dr.; 3km SE Spot Bay; DOMINICAN REPUBLIC: Barahona: Payaso; Monseñor Novel: Bonao; Pedernales: Cabo Rojo; km. 24.5 N. Cabo Rojo; Peravia: 12km SE Rio Ocoa; La Vega: 1km S Manabao; TURKS AND CAICOS: Grand Turk: Turks and Caicos Nat. Mus. (FSCA, RHTC)


**Discussion.** The West Indian representatives of this widespread species differ somewhat from the Central American population in being generally paler, but the two populations are very similar in body shape, sculpture, and genitalic characters.

#### Lathropus pictus Schwarz

Fig. 3, 9, 15, 23, 33, 35

Lathropus pictus Schwarz 1878: 358

Lathropus costatus Grouvelle 1902: 763; synonymy by Thomas 1993: 43



 $\label{eq:Figure 5-8.} \textbf{Figure 5-8.} \ \textbf{Habitus}, Lathropus \ \text{spp. 5)} \ L. \ parvulus \ \textbf{Crouvelle} \ (\textbf{Panama}). \ \textbf{6)} \ L. parvulus \ \textbf{Grouvelle} \ (\textbf{Cayman Islands}). \\ \textbf{7)} \ L. \ jamaicensis \ \textbf{Thomas}, \ n. \ \text{sp. 8)} \ L. \ rhabdophloeoides \ \textbf{Thomas}, \ n. \ \text{sp.} \\ \end{cases}$ 




Figure 9-12. Habitus, Lathropus spp. 9) L. pictus Schwarz. 10) L. chickcharnie Thomas, n. sp. 11) L. robustulus Casey. 12) L. vernalis Casey.


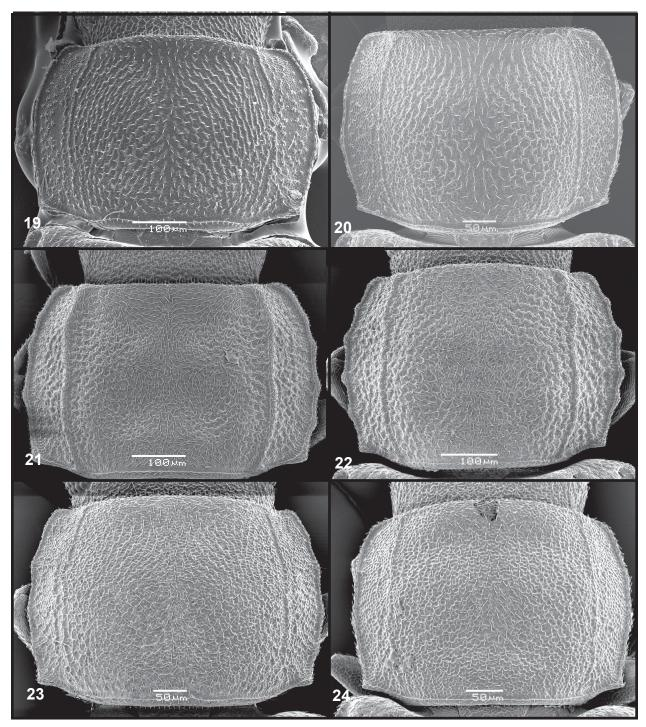


Figure 13-18. Surface sculpture of head, Lathropus spp. 13) L. jamaicensis Thomas, n. sp. 14) L. rhabdophloeoides Thomas, n. sp. 15) L. pictus Schwarz. 16) L. chickcharnie Thomas, n. sp. 17) L. vernalis Casey. 18) L. robustulus Casey.

**Diagnosis.** Length, 1.06mm - 1.44mm. The combination of the following character states is diagnostic for this species: color yellowish brown; elytra with irregular dark blotches (Fig. 3); pronotal margins distinctly undulating (Fig. 23); sublateral line of pronotum partially effaced, represented by a shallow groove (Fig. 23); male genitalia as in Fig. 35.



**Figure 19-24.** Pronotum, *Lathropus* spp. **19)** *L. parvulus* Grouvelle (Panama). **20)** *L. parvulus* Grouvelle (Cayman Islands). **21)** *L. jamaicensis* Thomas, n. sp. **22)** *L. rhabdophloeoides* Thomas, n. sp. **23)** *L. pictus* Schwarz. **24)** *L. chickcharnie* Thomas, n. sp.

**Distribution.** From Florida throughout the West Indies, and Mexico. It has been recorded specifically in the literature from Mexico (Sharp 1899), Guadeloupe (Grouvelle 1902), Florida (Schwarz 1878), U.S. Virgin Islands (Thomas 1993), and the Bahamas (Turnbow and Thomas 2008). The specimens recorded below represent many of the islands of the West Indies from the Greater Antilles through the Lesser Antilles south to Grenada.




Figure 25-26. Pronotum, Lathropus spp. 25) L. robustulus Casey. 26) L. vernalis Casey.

Specimens examined: 127, USA: Florida: Alachua Co.: Gainesville; Bay Co.: 25.6496 -80.41075; Brevard Co.: Cape Canaveral; Broward Co.: 1 mi. N. Andytown; Ft. Lauderdale; Collier Co.: Fakahatchee Strand Preserve State Park; Dade Co.: 25.69951 -80.31346; Coral Gables, Camp Mahachee; Miami, Deering Estate Park; Highlands Co.: Highlands Hammock State Park; Monroe Co.: Key Largo; Palm Beach Co.: Jupiter; Loxahatchee; Putnam Co.: Katherine Ordway Pres.; Santa Rosa Co.: 30.36221 -87.14331; St. Lucie Co., Hutchinson Island; Sumter Co.: Lake Panasofkee; BAHAMAS: Andros Island: Maidenhair Coppice; Great Abaco: Marsh Harbour; DOMINICAN REPUBLIC: Pedernales: 25 km. N Cabo Rojo, 700m; Barahona: nr. Filipinas Larimar Mines; La Vega: Hotel Montaña; GRENADA: St. Andrews: Mirabeau Agric. Sta.; MONTSERRAT: Brades; ST. LUCIA: Union Agricultural Station; Gros Islet, Bonn Terra, Habitat; U.S. VIRGIN ISLANDS: St. Croix: Sprat Hall; Fredericksted, Est. William; St. John: Lameshur Bay.

**Discussion.** Thomas (1993) examined type material, designated lectotypes, and proposed the synonymy of *L. costatus* Grouvelle under *L. pictus* Schwarz. The amount of elytral maculation in this species is variable, ranging from almost entirely dark to almost entirely pale, although the maculation is usually visible. I have not seen a completely dark specimen; the few entirely pale specimens can be distinguished based on pronotal characters and male genitalia.

#### Lathropus robustulus Casey

Fig. 11, 18, 25, 28, 37, 41-45

Lathropus robustulus Casey 1916: 120

**Diagnosis.** Length, 1.18mm - 1.72mm. This is one of two entirely dark species treated in this paper. It differs from the other, L. vernalis, in its more evenly rounded pronotum with the less prominent basal angle clearly situated outside of a line drawn through the apical angle (Fig. 25). The surface sculpture of the pronotum is very coarse so that it appears dull, and there is no area of different sculpture (Fig. 28). The armature of the internal sac (Fig. 37, 42) is quite different from that of L. vernalis but is very similar to that of L. parvulus, which it resembles in many other respects as well, differing primarily in L. parvulus having a color pattern and different pronotal sculpture.

Distribution. Southern and central U.S., from Indiana south to Florida and west to Texas.

Specimens examined. 61, USA: Alabama: Jefferson Co.: Rocky Ridge; Walker Co.: Jasper; Florida: Alachua Co.: 29°34.5′N 82°29′W; Gainesville; Marion Co.: Village of Rainbow Springs; Indiana: Marion Co.: Indianapolis; Monroe Co.: Bloomington; Posey Co.: Hovey Lake; Kansas: Linn Co.: 4 mi. N

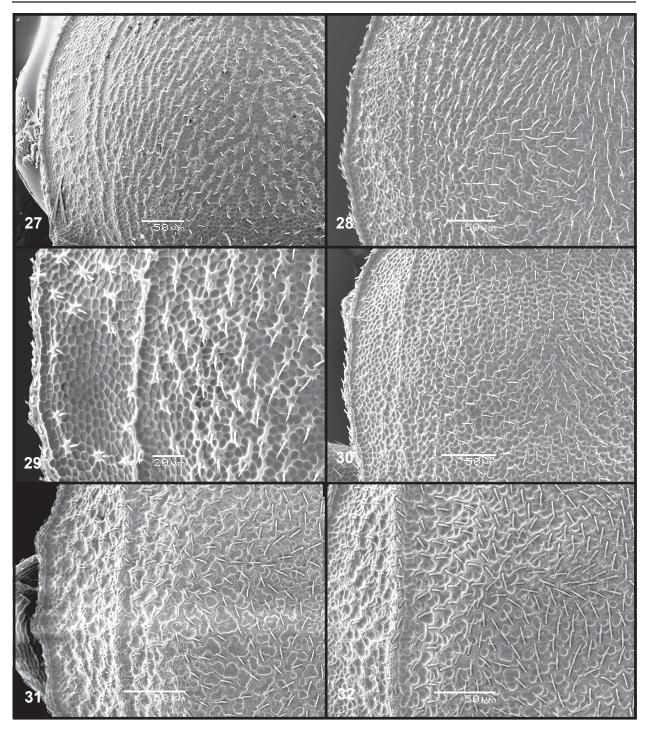


Figure 27-32. Pronotal detail, *Lathropus* spp. 27) *L. parvulus* Grouvelle (Panama). 28) *L. robustulus* Casey. 29) *L. vernalis Casey.* 30) *L. chickcharnie* Thomas, n. sp. 31) *L. rhabdophloeoides* Thomas, n. sp. 32) *L. jamaicensis* Thomas, n. sp.

Pleasanton Hwy. 69, Wildlife Area Unit C, E 1350 Rd.; **Mississippi: Noxubee Co.:** Noxubee N. W. Refuge; **Oktibbeha Co.:** Starkville T18N R14E sec. 2; **Winston Co.:** Norubee N.W. Refuge 33°16'05"N 88°48'53"W; **Oklahoma: Latimer Co.:** 5mi. W. Red Oak.


**Discussion.** Described from a "...single specimen, taken by Mr. Schwarz at Columbus, Texas." (Casey 1916). I have examined the female holotype in the USNM, which has the following label data: "Columbu [?]-8 Texa" [part of the data have been cut away on this label]/"CASEY bequest 1925"/"robustulus Csy."/"Lathropus robustulus Csy".

#### $Lathropus\,vernalis\,{\rm Casey}$

Fig. 12, 17, 26, 29, 36, 46

Lathropus vernalis Casey 1884: 95 Lathropus striatus Casey 1916: 119, **n. syn.** 

**Diagnosis.** Length,  $1.25 \, \text{mm} - 1.78 \, \text{mm}$ . This is one of the two generally dark brown to piceous species treated here. Color alone should separate it from all other species except L. robustulus, from



 ${\bf Figure~33.~Pronotal~detail}, Lathropus~pictus~{\bf Schwarz}$ 

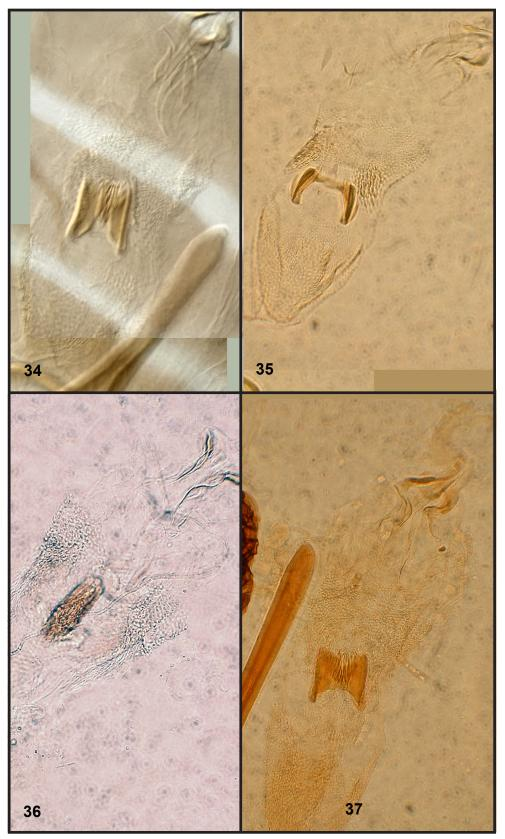
which it differs in having the pronotum distinctly narrowed posteriorly so that the prominent basal angle is even with the anterior angle (Fig. 26); the lateral line of the pronotum is distinct and uninterrupted (Fig. 26); the elytra are proportionally longer; and it has an area of distinctly different surface sculpture laterally at the midline of the pronotum (Fig. 29). The armature of the internal sac is diagnostic (Fig. 36). In the female, the distal part of the gonocoxite is heavily pigmented (Fig. 46) and is clearly visible through the cuticle in specimens in alcohol. This is the only species with such a character among those treated here, but the female of the European *L. sepicola* (Müller) has both parts of the gonocoxite heavily pigmented.

**Distribution.** Eastern North America from Canada south to central Florida and west to Oklahoma and Texas.

Specimens examined. 112, CANADA: Ontario: Kent Co.: Tilbury; USA: Alabama: Dale Co.: Ft. Rucker Military Reservation; Escambia Co.: 3.4 mi. SW Dixie; Florida: Alachua Co.: .2 mi. W Melrose; 29°34 1/2'N 82°29'W; Hernando Co.: Withlacoochee State Forest, Richloam Unit; Highlands Co.: 2 mi. S Sebring; Archbold Biological Station; Okaloosa Co.: 1.9 mi. WNW Holt; Okaloosa Co.: 3.8 mi. E Crestview; Santa Rosa Co.: 1.7 mi. N Munson; Maryland: Prince George's Co.: College Park; Michigan: Washtenaw Co.: Whitmore Lake; Mississippi: Desoto Co.: hwy. 61, 2.5 mi. SW jct. 302; Noxubee Co.: Noxubee N.W. Refuge; Winston Co.: Noxubee N.W. Refuge; New Jersey: Burlington Co.: 5 mi. NW Chatsworth; New York: Albany Co.: Albany pine barrens; Oklahoma: Latimer Co.; South Dakota: Brookings Co.: McCrory Gardens.

**Discussion.** Thomas (1993) discussed the history of this name, which is repeated here:

"LeConte (1866:379) reported the occurrence of *Lathropus* in North America, based on specimens collected in Washington, D.C. and California, but did not describe any species. LeConte (*in* Zimmermann 1869:257) pointed out that Zimmermann had used *vernalis* as a manuscript name, but that the species was still undescribed. Nevertheless, Crotch (1873:45) used the name, crediting it to LeConte, and Hubbard and Schwarz (1878:634, 652) listed "*Lathropus vernalis* Lec." in their work on the Coleoptera of Michigan. Casey (1884:95) used the name again in connection with a detailed description. This was the first time that *vernalis* had been used validly and thus Casey is the actual author of *Lathropus vernalis*, a fact to which he later called attention (Casey 1916: 118). All previous uses are *nomina nuda*. Despite this, Leng (1920:200) and Hetschko (1930:45) cited LeConte (1866:379) as the author of *vernalis*."



 $\textbf{Figure 34-37.} \ Sclerotization of internal sac, \\ \textit{Lathropus} \ \text{spp. 34)} \ \textit{L. parvulus} \ Grouvelle. \ \textbf{35)} \ \textit{L. pictus} \ Schwarz. \ \textbf{36)} \\ \textit{L. vernalis} \ Casey. \ \textbf{37)} \ \textit{L. robustulus} \ Casey.$ 



Figure 38-40. Sclerotization of internal sac, *Lathropus* spp. 38) *L. chickcharnie* Thomas, n. sp. 39) *L. jamaicensis*. Thomas, n. sp. 40) *L. rhabdophloeoides* Thomas, n. sp.

Casey (1884) was not aware that he was providing the first description of this species and he designated no type specimens. Thomas (1993) listed the specimens of *Lathropus vernalis* in the LeConte collection at the Museum of Comparative Zoology, to which Casey probably had access. I have since examined four specimens in the Casey collection at the USNM. Label data for them are: "N.J"/"CASEY bequest 1925"/"Lathropus vernalis Lec."; "N.Y"/"CASEY bequest 1925"/"CASEY determ. vernalis - 2"; "C.A. Frost Framingham [?]-21-12 Mass."/"CASEY bequest 1925"/"CASEY determ. vernalis - 3"; "N.J."/"CASEY bequest 1925"/"CASEY determ. vernalis - 4". The third specimen cannot be part of the original series as it was collected decades after the description. The other three are within Casey's stated geographical range of "Atlantic and Mississippi regions." In the interest of stability, I here select the first listed specimen as **lectotype**.

I have examined the female holotype of *Lathropus striatus* Casey, with label data as follow: "Detroit June"/"CASEY bequest 1925"/"TYPE USNM 49147"/"striatus Csy"/"Lathropus striatus Csy". It is conspecific with the lectotype of *L. vernalis*, **new synonym**.

The treatment of this species by Thomas (1993) included true *L. vernalis* plus *L. robustulus* and an unrecognized new species described below, none of which could be distinguished at the time.

Casey (1916) suggested that L. vernalis and L. sepicola might be conspecific. Based on an examination of two female specimens of L. sepicola I conclude that while the two species are similar they are not conspecific. The European species differs from L. vernalis in having red legs and both gonacoxites deeply pigmented and in lacking the differently sculptured area on the pronotum.

#### Lathropus chickcharnie Thomas, n. sp.

Fig. 4, 10, 16, 24, 30, 38, 51, 62

**Diagnosis.** Length, 1.09mm - 1.28mm. The combination of the following character states is diagnostic for this species: body orange-testaceous, with transverse dark bands at base, middle, and apex of elytra (Fig. 4); pronotum relatively narrow with lateral margins not distinctly undulating (Fig. 24); sublateral line partially effaced; pronotum densely, confusedly punctate (Fig. 30); male genitalia as in Fig. 38.

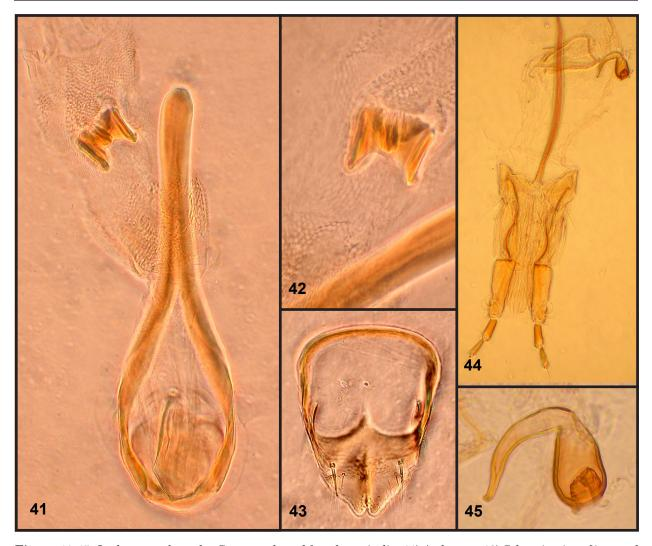


Figure 41-45. Lathropus robustulus Casey, male and female genitalia. 41) Aedeagus. 42) Sclerotization of internal sac (enlarged). 43) Tegmen. 44) Female genitalia. 45) Spermatheca (enlarged).

**Description. Holotype**, sex not determined, in FSCA, with label data: "BAHAMAS: Andros Uncle Charlies Blue Hole 7 June 2001 R. Turnbow".

**Body** elongate-oval; orange testaceous, mouthparts paler; elytra with dark transverse bands at base, apical two-thirds, and at apex (Fig. 4). Length, 1.30mm.

 ${f Head}~2.00\times$  wider than long; surface sculpture extremely coarse (Fig. 16); setae bifurcate; epistome prolonged, comprising 0.37 total length of head measured along midline from front of eyes to front of head capsule, emarginate; antennal scape and pedicel subequal in length, scape and pedicel almost equal in width; antennomeres III-VIII quadrate, about equal in length; antennomeres IX-X broader and longer than preceding flagellar antennomeres; XI longer than X; eye slightly convex, about 0.62 length of head.

**Pronotum** (Fig. 24) 1.33× wider than long; surface sculpture extremely coarsely areolate-rugose (Fig. 30); setae as on head; broadest at about middle, broader across base than at apex; sublateral line faint, almost effaced; anterior angles rounded, not produced; posterior angles almost right, moderately produced; broad teeth on lateral margins barely indicated.

**Elytra** 1.61× longer than combined width; broadestnear midlength; margins narrowly explanate; microsculpture coriarious.

Genitalia. Sclerotization of internal sac of male genitalia as in Fig. 38.

**Variation.** The degree of development of the lateral pronotal denticles varies from barely indicated to not discernible.

**Distribution.** Bahamas.

Type material. Paratypes, 18, with label data as follows: 9, "BAHAMAS: Andros Uncle Charlies Blue Hole, 7 June 2001 R. Turnbow" (RHTC); 1, "BAHAMAS: Andros Island Uncle Charlie's Blue Hole 7-VI-2001; beating coll. M. C. Thomas" (FSCA); 8, "BAHAMAS: Great Abaco Marsh Harbour, Pinewoods Nursery 22-XII-1990 R. Keys blacklight trap" (FSCA, USNM).

**Etymology.** This species is named after the chickcharnie, a mythical forest creature unique to Andros Island in the Bahamas. It is used as a noun in apposition.

**Discussion.** Most of the Andros Island specimens of this species were collected by beating small, burned hardwood trees on which was growing an orange, powdery fungus.

*Lathropus jamaicensis* Thomas, n. sp. Fig. 7, 13, 21, 32, 39, 53

**Diagnosis.** Length, 1.24mm - 1.68mm. This and the following species are distinct in being unicolorous testaceous and in having well-developed pronotal sublateral lines (Fig. 21). From the



Figure 46. Lathropus vernalis Casey, female genitalia.

following species, *L. jamaicensis* can be distinguished by its more strongly developed sublateral line and by the structure of the internal sac (Fig. 39).

**Description. Holotype**, sex not determined, in FSCA, with label data: "JAMAICA: St. Catherine Caymanas Est. 17-XI-1968 S.A. Apeji blacklight trap".

Body (Fig. 7) elongate-oval; testaceous, mouthparts paler. Length, 1.58mm.

**Head** 1.75× wider than long; surface sculpture extremely coarse (Fig. 13); setae bifurcate; epistome prolonged, comprising 0.33 total length of head measured along midline from front of eyes to front of head capsule, emarginate; antennal scape and pedicel subequal in length, scape broad, pedicel narrower; antennomeres III-VIII quadrate, about equal in length; antennomeres IX-X broader and longer than preceding flagellar antennomeres; XI longer than X; eye slightly convex, about 0.60 length of head.

**Pronotum** (Fig. 21) 1.36× wider than long; surface sculpture extremely coarsely areolate-rugose (Fig.32); setae as on head; broadest at basal third, broader across base than at apex; sublateral line sinuate, strongly carinate (Fig. 21); anterior angles obtuse, not produced; posterior angles almost right, not produced; lateral margins with four broad denticles.

**Elytra** 1.60× longer than combined width; broadestnear midlength; margins broadly explanate; microsculpture coriarious.

Genitalia. Sclerotization of internal sac of male genitalia as in Fig. 39.

Variation. The degree of development of the lateral pronotal denticles varies but is always discernible.

Distribution. Jamaica.

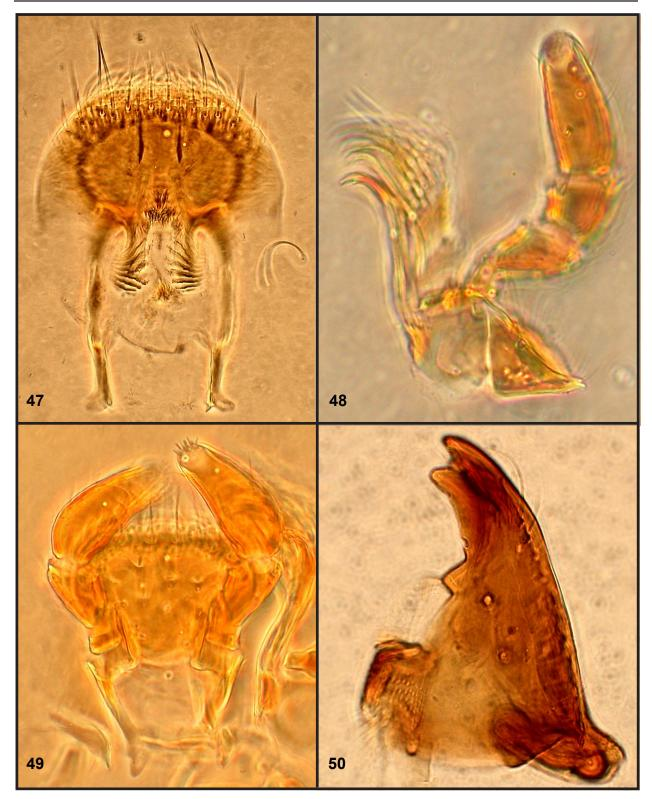



Figure 47-50. Lathropus rhabdophloeoides Thomas, n. sp., mouthparts. 47) Labrum. 48) Maxilla. 49) Labium. 50) Mandible.



 $\begin{tabular}{l} \textbf{Figure 51-56.51)} \ Lathropus \ chickcharnie \ Thomas, n. sp., elytral cell. \textbf{52)} \ N. gen, n. sp., elytral cell. \textbf{53)} \ Lathropus \ jamaicensis \ Thomas, n. sp., antennal club. \textbf{54)} \ N. gen, n. sp., antennal club. \textbf{55)} \ Rhabdophloeus \ sp., Brazil, pronotum. \textbf{56)} \ Rhabdophloeus \ sp., Brazil, antennal club. \\ \end{tabular}$ 

Type material. Paratypes, 33, with label data as follows: 23, "JAMAICA: St. Andrew, Kingston, Liguanea Terrace Hotel, 29-X-1968M.H. Muma, blacklight trap"; 5, "JAMAICA: Parrish St. Catherine Worthy Park Est. 11-VI-1975 R. E. Woodruff blacklight trap"; 1, "JAMAICA: St. Catherine Par., Worthy Park 15-VI-1975 R. E. Woodruff blacklight trap"; 7, "JAMAICA: St. Catherine Caymanas Est., 17-XI-1968, S.A. Apeji blacklight trap"; 4, "JAMAICA: Manchester Par. Mandeville 23-VIII-1969 J.H. Frank blacklight trap"; all FSCA and USNM.

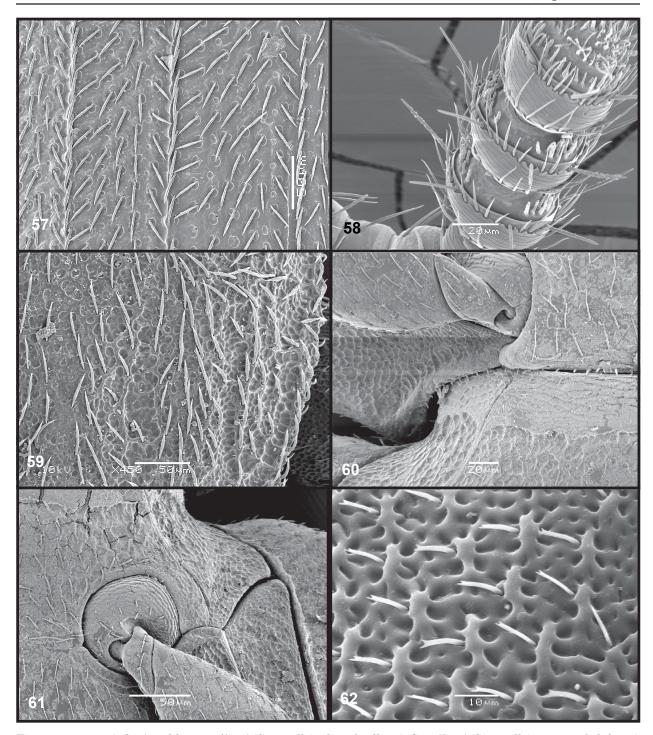


Figure 57-61. 57) Carinophloeus raffrayi (Grouvelle), elytral cell. 58) C. raffrayi (Grouvelle), antennal club. 59) N. gen, n. sp., pronotal detail. 60) Lathropus rhabdophloeoides Thomas, n. sp., procoxal cavity. 61) Lathropus rhabdophloeoides Thomas, n. sp., mesocoxa and surrounding sclerites. 62) Lathropus chickcharnie Thomas, n. sp., bifurcate setae of head.

Etymology. Named for the island on which it was collected and to which it may be endemic.

**Discussion.** This is one of the most distinct species of ther genus and it and the following species approach most closely to members of the genus *Rhabdophloeus* in shape of the pronotum and possessing a carinate sublateral line.

#### Lathropus rhabdophloeoides Thomas, n. sp.

Fig. 8, 14, 22, 31, 40, 47-50, 60, 61

**Diagnosis.** Length, 1.12mm - 1.74mm. The adults of this species are similar to those of *L. jamaicensis*, differing primarily in their less developed sublateral line (Fig. 31) and in the armature of the internal sac (Fig. 40).

**Description. Holotype**, female, in FSCA, with label data: "BAHAMAS: Andros Island Uncle Charlie's Blue Hole 7-VI-2001; beating coll. M.C. Thomas"

Body (Fig. 8) elongate-oval; dark testaceous, mouthparts paler. Length, 1.72mm.

**Head** 1.80× wider than long; surface sculpture extremely coarse (Fig. 14); setae bifurcate; epistome prolonged, comprising 0.36 total length of head measured along midline from front of eyes to front of head capsule, emarginate; antennal scape and pedicel subequal in length, scape broad, pedicel narrower; antennomeres III-VIII quadrate, about equal in length; antennomeres IX-X broader and longer than preceding flagellar antennomeres; XI longer than X; eye slightly convex, about 0.54 length of head.

**Pronotum** (Fig. 22) 1.40× wider than long; surface sculpture extremely coarsely areolate-rugose (Fig. 31); setae as on head; broadest at basal third, broader across base than at apex; sublateral line sinuate, strongly carinate (Fig. 22); anterior angles obtuse, not produced; posterior angles almost right, not produced; lateral margins with four broad denticles.

**Elytra** 1.53× longer than combined width; broadest near midlength; margins broadly explanate; microsculpture coriarious.

Genitalia. Sclerotization of internal sac of male genitalia as in Fig. 40.

**Variation.** The degree of development of the lateral pronotal denticles varies from well developed to not discernible.

Distribution. Florida, Bahamas, Cuba, Hispaniola, Virgin Islands.

Type material. Paratypes,75, with label data as follows: 1, "BAHAMAS: Andros Island Cpt. Bill's Blue Hole; 27-VII-2006; MC Thomas beating vegetation" (FSCA); 1, "BAHAMAS: Andros Forfar Field Station bl trap, 26 July 2006 R. Turnbow" (RHTC); 1, "BAHAMAS: Andros Island Forfar Field Sta., Stafford Creek, 4-VI-2001, M.C. Thomas, blacklight trap in coastal coppice" (FSCA); 1, "BAHAMAS: Andros Is. Maidenhair Coppice 9-VI-2001 M.C. Thomas" (FSCA); 8, "BAHAMAS: Andros Is. Maidenhair Coppice 10-VI-2004 M.C. Thomas" (FSCA); 6, "BAHAMAS: Andros Island Uncle Charlies Blue Hole 7-VI-2001 coll. M.C. Thomas beating" (FSCA); 24, "BAHAMAS: Andros Uncle Charlies Blue Hole 7 June 2001 R. Turnbow" (RHTC); 26, "BAHAMAS: Great Abaco Marsh Harbour, Pinewoods Nursery 22-XII-1990 R. Keys blacklight trap" (FSCA, USNM); 4, "BAHAMAS: Great Abaco Marsh Harbour, Pinewoods Nursery 17-XI-1990 R. Keys blacklight trap" (FSCA); 1, "BAHAMAS: Great Inagua, Northwest Point, 9 July 2007 R. Turnbow" (RHTC); 1, "BAHAMAS: Long Island Stella Maris 7-I-1977 Coll: R.M. Baranowski blacklight trap" (FSCA); 1, "BAHAMAS: Long Island Hard Bargain 27-VI-1972 coll. F.D. Bennett blacklight trap" (FSCA).

**Other specimens examined.** In addition to the type series from the Bahamas, another 67 specimens were examined from the British Virgin Islands, Cuba, Dominican Republic, and Florida in the USA. Label data for those specimens are summarized in Table 1. All are deposited in the FSCA and RHTC.

**Etymology.** The species epithet refers to its resemblance to members of the genus *Rhabdophloeus* Sharp. **Discussion.** There are a number of Florida specimens that are similar to this species in being unicolored testaceous but which have different genitalia. Their status is still uncertain and they are not dealt with in this review.

### Key to the adults of Lathropus Erichson in Florida and the West Indies, excluding the Lesser Antilles

1.	Elytra with a color pattern (Fig. 1-4)	5
	Elytra without a color pattern	2
2(1).	Sublateral line of pronotum carinate and complete (Fig.21-22); color usually testaceous; occurri in Florida and the West Indies	
_	Sublateral line of pronotum obsolescent or broken (Fig. 25-26); color dark brown to piceous; r known from the West Indies	
3(2).	Sublateral line more strongly carinate (Fig.21); pronotum not constricted at base; armature internal sac as in Fig. 39. Jamaica	
_	Sublateral line less strongly carinate (Fig. 22); pronotum slightly constricted at base; armature internal sac as in Fig. 40. Florida and the West Indies	•••
4(2).	Pronotum more or less evenly rounded laterally, widest at about middle (Fig. 25); pronotal sculptu even over entire surface (Fig. 28); armature of internal sac as in Fig. 37, 42. eastern U including Florida	.S.
_	Pronotum distinctly constricted basally, widest before middle (Fig. 26); pronotum with an area obviously different sculpture laterally (Fig. 29); armature of internal sac as in Fig. 36. easte U.S. including Florida	rn
5(1).	Elytral color pattern consisting of irregular dark blotches (Fig. 3); ground color brownish yello armature of internal sac as in Fig. 35. Florida, West Indies	
	Elytral color pattern consisting of transverse bands; ground color orange	
6(5).	Elytra pale with transverse dark bands at base, middle and apex (Fig. 4); armature of interresac as in Fig. 38. Bahamas	sp.
_	Elytra dark with a pale transverse band at basal 1/3 (Fig. 1-2); armature of internal sac as in F	

#### Acknowledgments

This study would not have been possible without the specimens supplied by the Cooperative Agricultural Pest Survey (CAPS) and especially John Leavengood who made a special effort to set aside specimens of this genus from trap samples. Having an abundance of specimens to dissect and study under the SEM proved critical in discovering characters useful in distinguishing species. I am especially grateful to Andy Cline and Floyd Shockley for their careful and useful reviews of the manuscript. Two of the new species were first discovered during collecting trips to the Bahamas partially supported by the Florida Department of Agriculture and Consumer Services, Division of Plant Industry. Robert Turnbow collected many of the Bahamian specimens used in this study. For permits to collect on Andros Island and Great Inagua, I thank the Bahamian Department of Agriculture and the Bahamas National Trust; and for making the Andros trips possible I thank International Field Studies, Inc., and especially the personnel at Forfar Field Station. Collecting in the Cayman Islands was made possible by the Cayman Islands Department of the Environment, and especially Mat Cottam, which provided permits and invaluable logistical support.

This is Florida Department of Agriculture and Consumer Services, Division of Plant Industry, Bureau of Entomology, Nematology, and Plant Pathology, Entomology Contribution No. 1183.

#### Literature Cited

- Casey, T. L. 1884. Revision of the Cucujidae of America North of Mexico. Transactions of the American Entomological Society 11: 69-112.
- Casey, T. L. 1916. Some random studies among the Clavicornia. Memoirs on the Coleoptera 7: 35-300.
- Crotch, G. R. 1873. Checklist of the Coleoptera of America, North of Mexico. Naturlist's Agency; Salem, Mass. 136 p.
- Erichson, W. F. 1846. Naturgeschichte der Insecten Deutschlands, 1. Coleoptera, 3: 321-480.
- **Grouvelle, A. 1902.** Supplément a la liste des coléoptères de la Guadeloupe de MM. Fleutiaux et Sallé. Annales de la Société Entomologique de France 71: 756-765.
- Hetschko, A. 1930. Cucujidae. Colopterorum Catalogus 15(109): 1-93.
- **Hubbard, H. G., and E. A. Schwarz.** 1878. The Coleoptera of Michigan. Proceedings of the American Philosophical Society 17: 593-669.
- **LeConte, J. L. 1866.** Additions to the coleopterous fauna of the United States, No. 1. Proceedings of the Academy of Natural Sciences of Philadelphia 1866: 361-394.
- **LeConte, J. L. 1869.** [Note]. p. 257. *In*: C. C. A. Zimmermann. Synonymical notes on Coleoptera of the United States with descriptions of new species, from the MSS of the late Dr. C. Zimmermann. Transactions of the American Entomological Society 2: 243-259.
- **Lefkovitch, L.P. 1959.** A revision of European Laemophloeinae (Coleoptera: Cucujidae). Transactions of the Royal Entomological Society London 111: 95-118.
- **Lefkovitch, L.P. 1962.** A revision of African Laemophloeinae (Coleoptera: Cucujidae). Bulletin of the British Museum of Natural History (Entomology) 12: 167-245.
- Leng, C. W. 1920. Catalogue of the Coleoptera of America, north of Mexico. John D. Sherman, Jr.; Mount Vernon, N. Y. 470 p.
- Schwarz, E. A. 1878. The Coleoptera of Florida. Proceedings of the American Philosophical Society 17: 353-469.
- Sharp, D. 1899. Cucujidae. Biologia-Centrali Americana, Coleoptera 2(1): 449-563.
- **Thomas, M. C. 1993.** The flat bark beetles of Florida (Laemophloeidae, Passandridae, Silvanidae). Arthropods of Florida and Neighboring Land Areas 15: i-viii and 1-93.
- **Turnbow, R. H., and M. C. Thomas. 2008.** An annotated checklist of the Coleoptera (Insecta) of the Bahamas. Insecta Mundi 0034: 1-64.
- **Uliana, M. 2003**. *Lathropus sepicola* (Ph. W. Müller, 1821): osservazioni bio-etologiche e descrizione degli stadi preimmaginali (Coleoptera Cucujidae Laemophloeinae). Bollettino del Museo Civico di Storia Naturale di Venezia 54: 71-85.

Received March 8, 2010; Accepted March 17, 2010.

 Table 1. Label data of non-type specimens examined of Lathropus rhabdophloeoides Thomas, n. sp.

				baited w/ETOH			baited w/ETOH	Lindgren funnel trap in scrub, burned X-2002 Lindgren funnel trap baited w/ETOH	simaruba (L.) Sarg. simaruba (L.) Sarg.
	Notes	Lindgren funnel blacklight trap blacklight trap blacklight trap	blacklight trap blacklight blacklight	rain tree Lindgren funnel trap baited w/ETOH blacklight tren	blacklight trap	blacklight trap blacklight trap blacklight trap		Lindgren funnel trap in scrub, burne Lindgren funnel trap baited w/ETOH	emerged ex Bursera simaruba (L.) Sarg, emerged ex Bursera simaruba (L.) Sarg, blacklight trap blacklight trap
	Collector	B. & B. Valentine T.S. Josey	R. Woodruff, R. Baranowski M.C. Thomas C. O'Brien C. O'Brien M.C. Thomas	M.C. I nomas L. Delgato M. Meadows J. Gloscon	MCThomas & LParker MCThomas & LParker MCThomas & LParker	J.&N. Gleason J.&N. Gleason J.&N. Gleason M.C. Thomas	M. Meadows R.E. Woodruff & S.A. Fragoso Mark Deyrup	M. Deyrup D. Gaskill M.C. Thomas	R. Turnbow R. Turnbow F.W. Mead Collector M.C. Thomas
	Date	1.7-X-2001 9-II-1965 10-II-1965 3-IX-1964 90 VII 1065	2-VII-1998 12-VII-1996 29-VIII-1997 30-VII-1997	17-111-1304 23-III-1990 3-I-2007 VT-VII-1993	27-V-1983 6-IX-1983	23-31-VII-1998 1-7-VII-1998 17-27-VI-1998 10-IV-1993	23-II-2007 21-V-1978 18-19-III-1986	5-10-II-2003 15-III-2007 5-V-1982	26-31 July 1977 9-15 July 1977 8-IV-1966 1-IV-1976
ı	Locality	Guantanamo Bay, U.S. Navy Base Guantanamo Bay, U.S. Navy Base Guantanamo US Navy Base Guantanamo US Navy Base	km. 24.5 N Cabo Rojo. 25km N. Cabo Rojo, 700m Bonao Goixeonillo	Gamesvine Kennedy Space Center Ft. Lauderdale Camn Maharhae	Camp Mahachee, nr. Matheson Hammock Camp Mahachee, nr. Matheson Hammock Camp Mahachee, nr. Matheson Hammock Camp Mahachee, nr. Matheson Hammock	Coral Gables Girl Scout Camp Mahachee Coral Gables Girl Scout Camp Mahachee Coral Gables Girl Scout Camp Mahachee Virginia Key			Key Largo Key Largo Plantation Key Upper Key Largo
	County		on death	Alachua Co. Brevard Co. Broward Co. Dade Co.	Dade Co. Dade Co. Dade Co.	Dade Co. Dade Co. Dade Co. Dade Co.	Dade Co. Dixie Co. Highlands Co.	Highlands Co. Hillsborough Co. Marion Co.	Monroe Co. Monroe Co. Monroe Co.
	St./Isl./Prov. County	Guana	Pedernales	Florida Florida Florida Florida	Florida Florida Florida	Florida Florida Florida Florida	Florida Florida Florida	Florida Florida Florida	Florida Florida Florida Florida
	Country	British Virgin Islands Guana Cuba Cuba Cuba Cuba	Dominican Republic Dominican Republic Dominican Republic Dominican Republic	USA USA USA	USA USA USA	USA USA USA USA	USA USA USA	USA USA USA	USA USA USA