





PRODUCT INFORMATION Ver. 3

SANMOTION SERVO SYSTEMS





SANYO DENKI Develops Products That Contribute to the Happiness of All People.



Contents

Product Overviewp.	3
Features	
Cooling Systems ·····p.	6
Power Systemsp.	14
Servo Systemsp.	22
Product Lineup	
Cooling Systems Productsp.	30
Power Systems Productsp.	36
Convo Cyctoma Producton	16

San Ace Cooling Systems Products

Many of the devices that are essential to today's society, such as IT infrastructure like servers and communication equipment, medical inspection equipment, and control devices used in factories, require heat control solutions. Our San Ace Cooling Systems products are used to cool these devices to ensure their stable operation. SANYO DENKI's cooling fans are characterized by best-in-class performance, quality, and reliability, and they contribute to improving the performance and reliability of our customers' equipment.



The electronic devices and communication networks indispensable for our daily lives cannot be maintained without a stable power supply. Our SANUPS Power Systems products, including uninterruptible power supplies (UPS) and renewable energy inverters, supply high-quality and stable power to customers' equipment in the event of unexpected power outages as well as in normal situations. They can be used for disaster management and business continuity planning purposes as well.



SANMOTION
Servo Systems Products

Our motors and the amplifiers that drive them are required for "motion" of devices such as machine tools and industrial robots in factories, and medical equipment. Our products are best suited to applications that require accurate positioning and high performance. Our SANMOTION Servo Systems products improve the productivity of customers' equipment with high-precision and high-speed drive, as well as flexible customization.

SANYO DENKI Products Making Contributions in a Wide Range of Industries

Our products are the unsung heroes of society that work behind the scenes to support our lives. They are used all over the world, from convenience stores to factories, and contribute to people.



In hospitals

Our products are found in a variety of equipment including medical inspection and analysis equipment.

Dental X-rays

speed and direction

San Ace	Fans
Cooling contro	l boards
SANUPS	UPS
Power backup in	case of power outages
SANMOTION	Servo Systems
Driving equipm	ent while controlling

Blood analyzers

San Ace	Fans
Cooling contro	l boards
SANUPS	UPS
Power backup o	of inspection equipment
SANMOTION	Servo Systems
Rotating axis o	of specimen holders



In food factories

In food and semiconductor manufacturing factories, SANYO DENKI products are used to supply stable power to various units on automated production lines and the entire factory.

Air showers

San Ace	Fans
Blowing clean	air through filters

Automatic labelers

SANUPS	UPS
Power backup PC in case of p	of the labeler and data ower outages
SANMOTION	Servo Systems
Driving label ta belts	pe rolls and conveyor



In convenience stores

Our products are found in store fixtures for heating and cooling goods and equipment for providing convenient services.

ATM

San Ace	Fans	
Cooling the housing	and paper curren	cy detector
SANUPS	UPS	
Power backup	during power	outages
SANMOTION	Stepping Sys	stems

Dispensing paper currency, conveying receipts and cards

POS registers

San Ace	Fans
Cooling the C	PU and power supply
SANUPS	UPS
Power backu	n of registers and data

Power backup of registers and data PCs



In IT systems

Our products ensure that servers, base stations, and other critical IT systems operate safely through cooling and power backup.

Servers

San Ace	Fans	
Cooling the ho	using and individual units	
SANUPS	UPS	
Long-term power backup of data centers		

5G base stations

San Ace	Fans	
Cooling the ho	ousing and individ	dual units
SANUPS	UPS	
Power backui	n during nower	outanes

Power backup during power outage



FA

Our products are used in robots, machine tools, and control devices, achieving factory automation (FA).

Palletizing robots

San Ace Fans

Cooling control boards

SANUPS UPS

Power backup of palletizing robots during outages

SANMOTION Servo Systems

Driving robots while controlling speed and trajectory

Machine tools

San Ace Fans
Cooling control boards and power supplies
SANUPS Voltage Dip Compensator
For protection from momentary voltage dips
SANMOTION Servo Systems
Workpiece feeding and shaft driving




In telecom and TV fields



Wireless relay stations located on the rooftops of buildings transmit radio waves for mobile phones and TV broadcasts. For outdoor use, San Ace fans which feature high water resistance and long service lives are used.

In IT and advertising fields



In recent years, digital signage has become widely installed in restaurants and public facilities.

Energy-saving and low-noise fans are used.

Why they choose San Ace?

Point

1

High-reliability & high-performance design



San Ace was introduced in 1965 as the first fan produced domestically in Japan, and has continued to be developed while maintaining high reliability. We design and develop highly reliable and high-performance fans at our two Technology Centers in Ueda City, Nagano Prefecture, and Subic Special Economic Zone in the Republic of the Philippines.

All of our DC fans are equipped with ball bearings to stabilize the load during rotation and rotor covers to fix the magnets and impellers for high reliability and long life.

Point

2

High-quality production and manufacturing



In terms of production technology, we are also constantly developing technologies to provide high-quality products. For example, we manufacture our own original precision molds to achieve high-quality manufacturing in a short period of time. In addition, we use precise technology in our production procedures to correct balance and inspect all fans, which greatly affects their service life and reliability.

Point

3

Various proposals to satisfy customers' needs



We have a lineup of many unique products to solve our customers' problems, including fans with excellent environmental resistance such as Long Life Fans and Splash Proof Fans, and ACDC Fans that are driven by DC power with an AC input.

We also specialize in customizing existing fans with connectors and tubing to improve their durability for the environments in which they will be used. We have a variety of controllers to control fan speed and use them under optimal operating conditions, as well as measuring instruments to select the best fan for the equipment.

Point

4

Short Lead Time Service



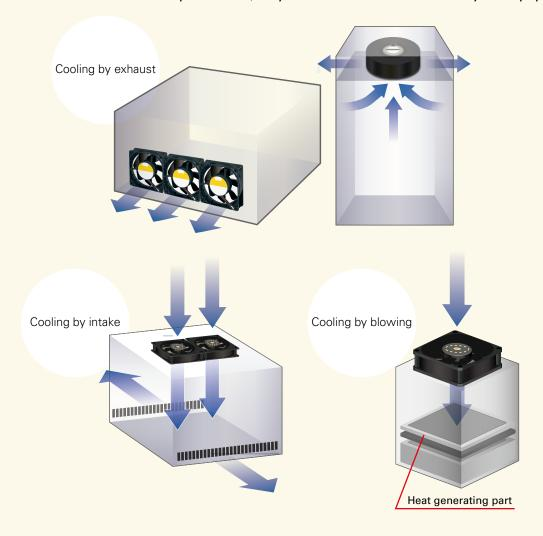
A Short Lead Time Service is available for the prompt delivery of our products. Please contact your point of sale for details.

A variety of ways to use fans

Cooling

There are many ways to provide cooling.

San Ace offers a rich lineup available, so you can find a model that fits your equipment.



Make selection easy

You can narrow down fans by size and airflow with the **Advanced Search** on our Product Site.



https://products.sanyodenki.com/en/sanace/search/



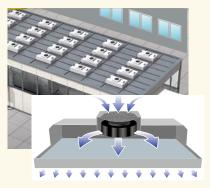
Not just cooling

Air supply and circulation

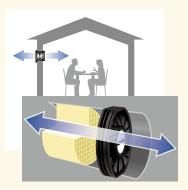
They can be used for a variety of applications that require wind.



Air circulation (Inside showcases, in plant factories, etc.)



Sending air through filters (in the ceilings of factories)



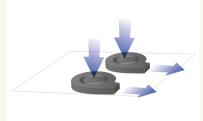
Indoor ventilation

Spraying and suction

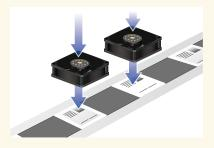
Suitable fans can be selected to meet the required airflow.



Contaminant removal (Production line finishing and forming processes)




Holding paper by air suction (Printers, copiers, etc.)



Using blasts of air for drying (Food processing machines, production lines, etc.)

The Airflow Tester portable measurement device makes selection easy

To cool equipment efficiently while reducing the power consumption and noise of the fan, it is important to measure the system impedance and operating airflow of the equipment to select the optimal fan. The Airflow Tester is a portable, double-chamber measurement device weighing only about 6 kg, which allows the easy and accurate selection of the optimal fan for a device.



Problem

How to choose between axial fans, blowers, centrifugal fans, and other types of fans?

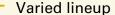
Solved!

Choose from a wide range of products to meet different needs



Our rich lineup includes products with features such as high airflow and low noise. They are suitable for a variety of applications such as air blowing, ventilation, and local cooling.


























The two impellers concentrate the wind flow into a straight direction. Rotating Fan They are ideal for dense equipment that requires high airflow.




Example of use inside a server

Devices such as 1U servers have a very dense interior. This often requires multiple fans, but power consumption becomes a problem. Counter Rotating Fans provide efficient cooling and reduce power consumption.

Counter Rotating Fan mechanism

When two fans are used in series, the air will spread out like the wind from a household fan. A Counter Rotating Fan has two impellers that rotate in opposite directions to improve the flow of air and deliver wind in a straight direction.





A fan that can switch the airflow direction. Ideal for applications where changing the wind direction is needed.



In some cases, such as in house ventilation systems, multiple fans are used to blow air in both directions. For these cases, our Reversible Flow Fans can reduce the number of fans used, leading to cost reductions and space savings.

They are simple to control, and airflow and static pressure are almost the same in either direction.





Since air is expelled in a 360° direction, exhaust vents can be designed freely. It is ideal for applications with large spaces and multiple heating elements.



Centrifugal Fans can change the flow of air by 90° and are most suitable for use when installing an exhaust vent on the side of equipment.


Applications:

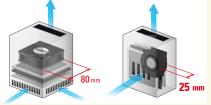
ICT equipment, servers, storage, heat exchangers, air purifier systems





Can expel air at a right angle. High static pressure makes it ideal for spot cooling and applications where air does not flow easily.





Systems can be designed thinner while providing the same cooling performance.

It is suitable for spot cooling and applications where air flows poorly because it can discharge air in a straight direction with high static pressure.

In applications like supplying air in ducts where high static pressure is required.



Applications:

Servers, storage, mobile communications base stations, applications where air must be blown into a narrow space

Problem

Outdoor equipment exposed to rain. Inspection is difficult!

Solved!

Splash Proof Fans provide high resistance to dust and water

Equipment installed outdoors such as communications base stations and EV chargers must be waterproof to withstand rain and humidity. Resistance to dust is also important in food factories and other environments where powder is scattered. Splash Proof Fans with up to IP68 water and dust resistance provide peace of mind.

· In addition, Splash Proof Long Life Fans have a 180,000 hour expected life.





Problem

Is there a fan that can be used safely in environments with high or low temperatures?

Solved!

Wide Temperature Range Fans can be used in a wide temperature range of -40°C to +85°C

Wide Temperature Range Fans are suitable for many applications, from low-temperature refrigerators and freezers to high-temperature lighting equipment.

The fan's expected life is 40,000 hours at an ambient temperature of 85°C. It can contribute to extending the service life of devices.



Low-temperature Applications

- · Freezers
- Wind power generator,
 EV quick chargers, and
 devices installed outdoors
 in cold regions



High-temperature Applications

- · Projectors
- · LED lighting
- · Inverters
- · LCD monitors





Problem

Want to control the fan speed efficiently according to the ambient temperature?

Solved!

Controller for easy control of fan speed

The San Ace series offers two types of controller to control the speed of PWM fans. A single controller can control the speed of up to four fans.



PWM Controller

Fans can be controlled to save energy and achieve low noise without needing to design additional circuit to control the fan speed.



San Ace Controller

Monitoring and automatic/manual control of fans and sensors can be performed remotely via wireless or wired LAN. The IoT function allows for efficient fan use.

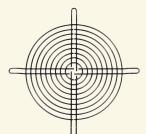
Problem

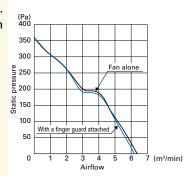
Finger guards might reduce airflow?

Solved! Our dedicated finger guards do not sacrifice the performance of fans

Depending on the fan's mounting position, finger guards may be required. We offer metal finger guards and resin finger guards made in our own factories with high quality control.

They can be used with confidence, as there is almost no difference in fan performance when installed.





Problem

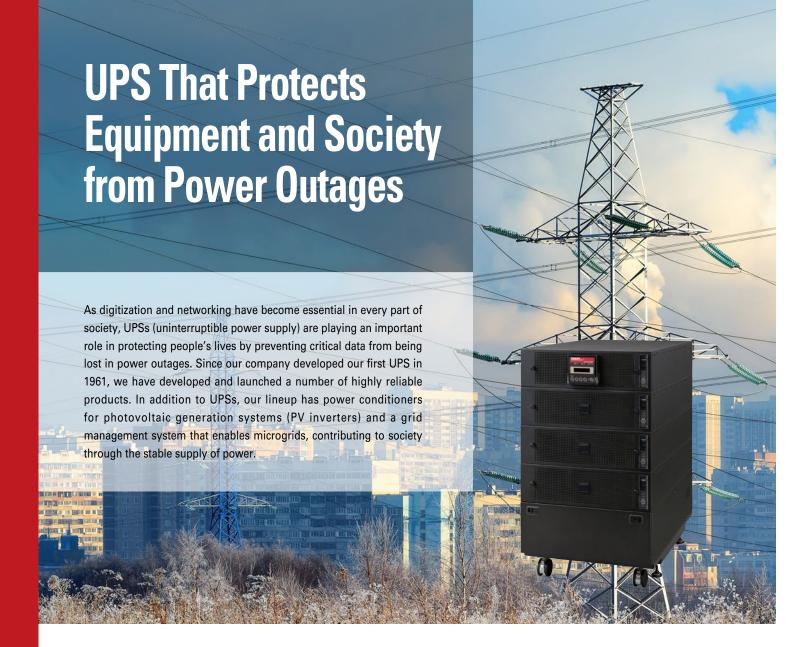
Want to keep the air in a large room clean

Solved! San Ace Clean Air can clean a large space of up to 127 m² in 30 minutes

This air purifier has a high airflow of 16.5 m³/min and can cover a room of 127 m², which is suitable for large rooms such as offices and conference rooms. Smaller rooms can be cleaned more quickly, with 13.2 m² cleaned in less than 4 minutes.

Note: This product is designed for use in Japan only.





In data centers



In data centers, UPSs are widely used to protect critical data from power outages. We have a rich lineup of easy-to-use UPSs, such as ones with a highly reliable topology and ones suitable for mounting in server racks.

In medical clinics



Outage protection is vital for temperature control of specimen and chemical storage equipment. Our rich UPS lineup includes long-term backup models and compact, lightweight models available for safe use in hospitals.

Why they choose SANUPS?

Point

1

High reliability



All of our products have their origins in 1927, when we developed a radio power generator. Since then, we have been constantly developing highly reliable products that ensure a stable power supply. Our rich lineup offers UPSs that feature various topologies. We also have a number of UPSs available that provide a fail-safe through a redundant configuration where even if one unit fails unexpectedly, the remaining ones can continue to supply power.

Point

2

Easy battery replacement



The batteries of our small-capacity UPSs are user-replaceable, reducing maintenance time and costs.

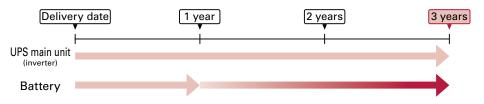
Point

3

Warranty for peace of mind



UPS batteries are warrantied for one year. Moreover, for some products, the warranty period can be extended to three years by registering the UPS. Within the period, customers can enjoy such benefits as free replacement batteries and battery replacement timing reminders. Note: This benefit is limited to users in Japan.



Visit our website for details on applicable models and conditions. Find the information page by searching for 'SANYO DENKI UPS registration.'

Point

4

Maintenance services



To keep SANUPS products functioning at their best, we offer a variety of maintenance services such as repairs and periodic inspections where we provide replacement and repair parts.

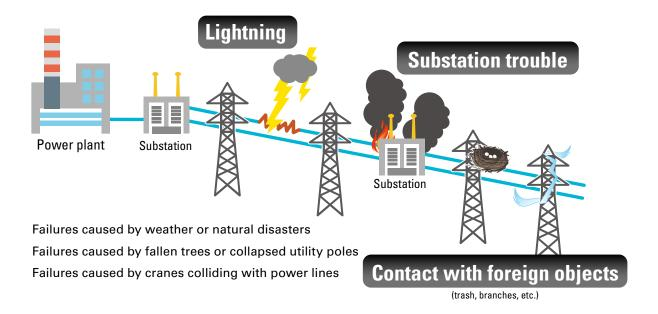
SANUPS Products Provide Safe Power in These Applications

Protection from momentary outages/dips

UPS

Voltage Dip Compensator

Power failures occur unexpectedly

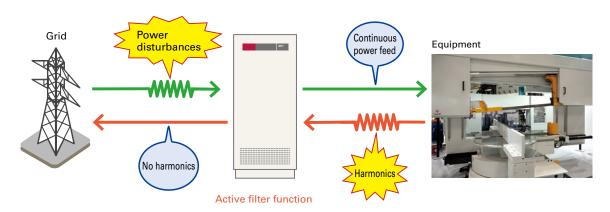


Protection from harmonics

UPS

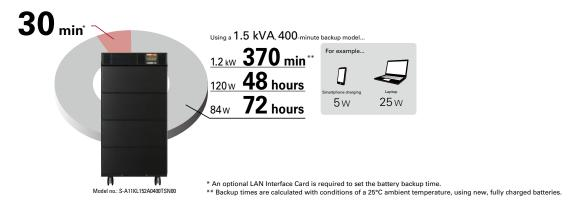
Voltage Dip Compensator

Our UPSs and voltage dip compensators provide not only protection from power outages and dips, but also protection from harmonics generated by equipment such as plating machines and machine tools. (Excluding standby UPSs) Also, there is no need to purchase an active filter separately, contributing to cost reduction.



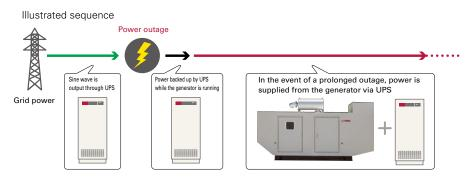
Long-term backup UPSs can be used not only to protect data loss from momentary power failures, but also for BCP (business continuity planning) purposes.

For example, using a model with a 400-minute backup time...



Also, when an emergency diesel engine generator (DEG) is combined with a UPS...

At normal times high-quality power is supplied from the UPS, and in the event of a momentary voltage dip or outage, power is supplied from the battery. In the event of a prolonged power outage, the UPS switches to the generator without interruption, maintaining a stable power supply.



We also offer mobile power generation vehicles that can provide power whenever and wherever necessary. It may be difficult to install generators in multiple locations due to cost, space, and maintenance problems. A mobile power generation vehicle, however, can move to where it is needed.





What is a UPS?

A UPS (uninterruptible power supply) ensures that continuous power is supplied to a load even in the event of a power grid failure. Typically, a UPS consists of a rectifier that converts AC to DC power, an inverter that converts DC to AC power, and storage batteries. During a power failure, the inverter converts the DC power stored in the battery into AC power to power the load.

Without a UPS...

With a UPS...

Power failure





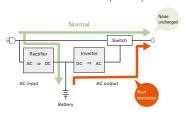
- Electrical equipment stops abnormally
- •Requires a long amount of time to restart electrical equipment and systems

Our lineup has UPSs with the following topologies available to allow you to select the best UPS for your application.

■ Topology

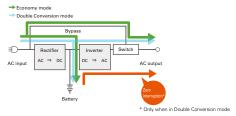
Passive Standby

This topology offers the lowest power conversion loss. Since there will be a momentary interruption, this UPS is suitable for applications such as surveillance cameras where a momentary interruption is not a problem.



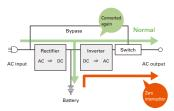
Hybrid

UPSs featuring this topology automatically select the optimal mode of operation for any given input power conditions. They provide high-quality power and low power losses, and are suitable for elevators and the control part of machine tools.



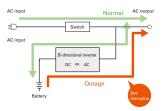
Double Conversion Online

This topology continuously provides the best-quality power through the inverter. It also offers zero transfer time during outages. These UPSs are ideal for critical applications such as base stations and communication servers.



Parallel Processing

This topology ensures that a bi-directional inverter corrects the power factor and absorbs noise, improving the quality of input power. It also offers zero transfer time during outages. These UPSs feature a high efficiency, and are suitable for industrial production equipment.



Installation method

Free-standing Installation on the floor



Rack-mount

Suitable for 19-inch rack servers



Outdoors



For outdoor installation, UPSs with IP65-rated water and dust protection are also available.

■ Input voltage

In addition to 100 V and 200 V class models, we also have 400 V class models available in the lineup for use in factories and outside Japan. UPSs with a wide input range are also available.

You can narrow down UPSs with the **Advanced Search** on our Product Site.





https://products.sanvodenki.com/en/sanups/search/ups/

Always Use Clean Power

— Situations where power products are useful —


Problem

A UPS that can withstand the large startup current of FA equipment?

Solved!

Parallel processing UPSs are best suited to production equipment!

Equipment that has a motor experiences a large inrush current at startup. Our parallel processing UPSs feature a high overload capability of 800%, so you can focus on the rated capacity when selecting UPSs without worrying about startup currents. With no need to introduce a large-capacity UPS for the startup current, space saving can be achieved.



Problem

Need a power backup with the highest reliability for a critical system?

Solved!

Increased reliability with parallel redundant operation

By configuring power redundancy, highly reliable double conversion online UPSs can be made even more prepared for power problems.

- •With extra capacity, a parallel redundant configuration is possible.
- Provides multiple layers of power protection for critical equipment.

Parallel redundant operation illustrated with A11N (figure on the right)
In an N+1 configuration, the UPS provides a fail-safe protection; in the event that one UPS unit fails, the remaining units can continue to provide power.



Problem

Need a long-term power backup for emergency management, but there's no space for generators!

Solved!

UPS with lithium-ion batteries can provide a long-term backup, and can be used for BCP purposes

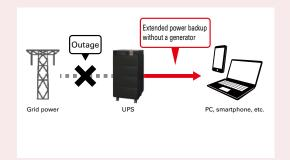
UPSs with lithium-ion batteries can be used for protection from momentary dips at normal times, and also as emergency power in the event of a prolonged power outage. Unlike generators, there is no exhaust gas emission. Also, they operate quietly.

Lithium-ion battery...

Provides a longer backup time than lead-acid batteries, and does not require replacement for 10 years.

Lead-acid battery...

Is a standard storage battery that is used in many of our UPSs, and has a life expectancy of 5 years. (Depends on the product)



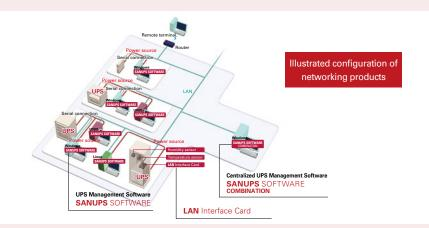
Problem

Need a way to manage many UPSs efficiently?

Solved!

A wide range of networking options for central management of multiple UPSs

By combining a LAN interface card and management software for monitoring and managing multiple UPSs, your system can be managed centrally and efficiently. LAN Interface Card models with Modbus, a communication standard widely used in industrial equipment, are also available.





LAN Interface Card



UPS Management Software SANUPS SOFTWARE

Solved!

With a power conditioner and grid management system, fluctuating renewable energy can be converted into stable power

Power conditioners (renewable energy inverters) convert the power generated from renewable energy, such as photovoltaic, wind, and hydro power generations, into a usable form of power.

With isolated operation capability, they can continue supplying power during times of emergency

We also have grid management devices available that control the power flow of systems that include distributed power sources, storage batteries, and hybrid type power conditioners that combine solar cells and storage batteries.

These devices enable efficient operation of such systems by efficiently using the power from renewable energy and storage batteries, contributing to BCP purposes.



Problem

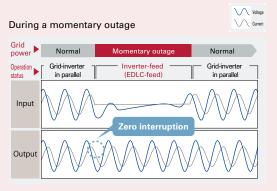
Need a solution for momentary power outages, but have a limited installation space?

Solved!

A voltage dip compensator with a built-in EDLC (electric double layer capacitor) provides protection

Our voltage dip compensator with a built-in EDLC requires less space than a UPS with lead-acid batteries. In the event of a voltage dip or momentary outage of less than 1 second, the dip compensator ensures that loads will be powered with a pure sine wave without interruption. With a long-life EDLC, maintenance-free operation can also be expected.







In automated factories



In an articulated robot on a production line, the smooth motion of the arm is achieved through the precise synchronized driving of multiple SANMOTION Servo Systems.

In medical clinics



SANMOTION Servo Systems are used in a wide variety of equipment such as diagnostic, testing, and analysis devices, as well as electric beds used in hospital wards.

Why they choose SANMOTION?

Point

1

Highly reliable design, flexible customization



1952 Servo Motor Prototype

Since we developed the first domestic servo motors in 1952, we have been making high-quality servo systems and stepping systems. They are equipped with the high performance that we have cultivated along with our technical history. We also offer flexible customization to best suit the customer's equipment.

Point

2

Rich lineup

We offer a wide lineup that includes motors with precise positioning, and amplifiers, drivers, and controllers for controlling them.



Stepping Systems

SANMOTION F2 (2-Phase) SANMOTION F3 (3-Phase) SANMOTION F5 (5-Phase)



Closed Loop Stepping Systems

SANMOTION Model No.PB



AC Servo Systems

SANMOTION G
SANMOTION R



DC Servo Systems

SANMOTION K



SANMOTION

Linear Servo Systems



Motion Controllers

SANMOTION C

Point

3

Meticulous pre-sales service



We offer software to assist you in selecting the best motor for your equipment. Also, our dedicated setup software makes it easy to set up systems. In addition, our technical assistance service can help improve the precision of your equipment.



Automatically, Quickly, Precisely, and Repeatedly




SANMOTION motors are the best choice because they can

move a set distance,

at a set speed,

within a set time



Accurate Stopping and Smooth Motion

- Pressing
- Pulling
- Injecting
- Inserting
- Processing
- Moving
- Lifting
- Rotating
- Affixing labels
- Gripping





You can narrow down motors and amplifiers with the **Advanced Search** on our Product Site.

https://products.sanyodenki.com/en/sanmotion/search/ac_servo/





Want to easily perform positioning control?

Solved!

Simple stepping systems without encoders

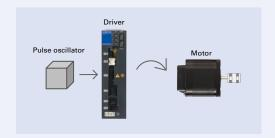
Stepping Systems

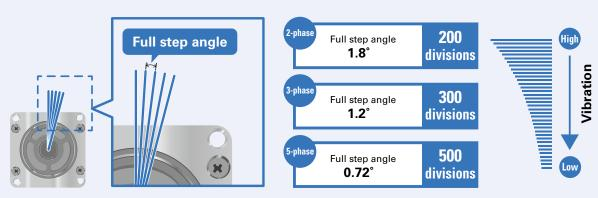
SANMOTION F2 (2-Phase) SANMOTION F3 (3-Phase) SANMOTION F5 (5-Phase)

Stepping motors are driven precisely at a set angle (Full step angle) according to the number of pulses input to the driver from a pulse oscillator. These use open-loop control without an encoder (position detection sensor), helping build simple and low-cost systems. Ease of use is a key point.

In addition, they use holding force when stopped, and feature stable stopping without micro vibrations.







The more subdivisions, the smaller the vibration, and the more precise and smooth motion can be achieved.

Application example: Food manufacturing equipment

With an induction motor As the motor speed is affected by the viscosity of the filling material, the number of rotations must be adjusted by an inverter. Startup time is also slow. Stepping motors can stably dispense a constant amount because they simply rotate at a fixed angle regardless of the viscosity of the material. Startup time is also short. Ideal rotation Actual rotation Finne Insufficient supply Excessive supply Time With a stepping motors Stepping motors can stably dispense a constant amount because they simply rotate at a fixed angle regardless of the viscosity of the material. Startup time is also short.



The step-out and heat generation of stepping systems is a concern. And servo systems are too complicated...

Solved!

Closed-loop control using encoder-equipped stepping motors

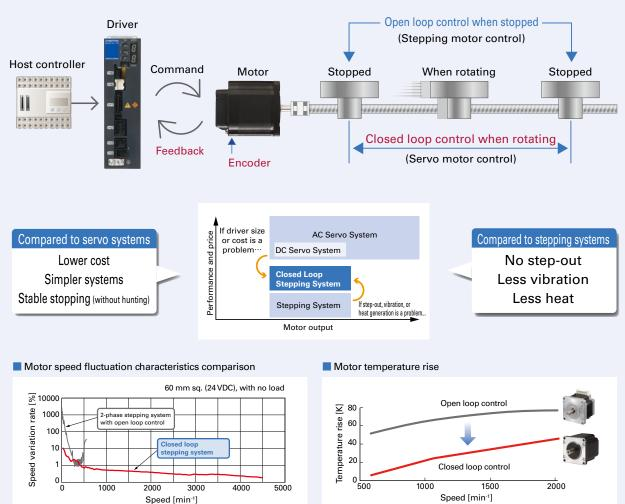
Closed Loop Stepping Systems

SANMOTION Model No.PB



Closed loop stepping systems provide the ease of use of stepping systems and the reliability of servo systems. The stepping motor in these systems has an encoder that provides feedback to the driver to prevent step-out (misalignment), which is a weak point of stepping motors.

In addition, since the current flowing through the motor is controlled to match the device, these systems generate less vibration and heat compared to open loop stepping motors, and can be operated with higher efficiency.

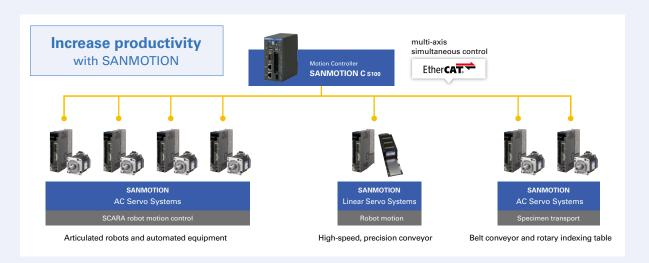


Problem

Want to make your factory automated and IoT-ready?

Solved!

SANMOTION provides comprehensive motion control solutions with servo motors, servo amplifiers, and motion controllers.





AC Servo Systems SANMOTION G

This is a brand new compact, lightweight, and energy-efficient AC servo system with evolved servo performance. This servo system provides high-speed and high-precision control of equipment, greatly improving the productivity and processing quality. It has various safety functions to ensure the safety of operators, such as monitoring of power supply status and communication quality, estimation of the remaining life of the holding brake, and prevention of electronic component failures. In addition to standard rotary motors, compact, high-thrust linear servo motors are also available.

SANMOTION R

We offer a wide range of servo motors with variations in capacity and feature. Servo amplifiers are available in analog/pulse, EtherCAT, built-in positioning, and functional safety types (with functional safety modules) that can be used with peace of mind for devices and robots that operate near people.



Motion Controllers

SANMOTION C S100 / S500

The SANMOTION S100 motion controller can perform synchronous control of up to 8 axes and robot control. The SANMOTION S500 is a high-end motion controller that can easily control 7-axis articulated robots and multiple robots, contributing to in-house robot motion planning. With a variety of open networks supported, it can contribute to making factories automated and IoT-ready by sharing information between devices in real time.

Problem

Want to improve the precision of devices with low-speed driving?

Solved!

DC servo systems that excel in low-speed operation

DC Servo Systems

SANMOTION K



DC servo motors are less susceptible to interference and have less speed fluctuation, so they can provide stable driving even at low speeds. The lineup has low-voltage models (24 VDC) available which are safe for use in medical equipment and other applications close to people.



Application example: Coordinate measuring machine

Problem

Want to make a small and simple table mechanism?

Solved! A custom motor with high thrust load capacity enables direct drive of index tables

Conventionally

Because a standard motor is unable to support the workpiece load directly, the table is indirectly driven using a pulley and timing belt.



Solution

A customized heavy-duty hollow shaft stepping motor directly takes the load of the workpiece and simplifies the mechanism.



Besides this example, various customizations can be made to best suit your equipment.

Custom harness/shaft




Rotary damper, mounting surface damper



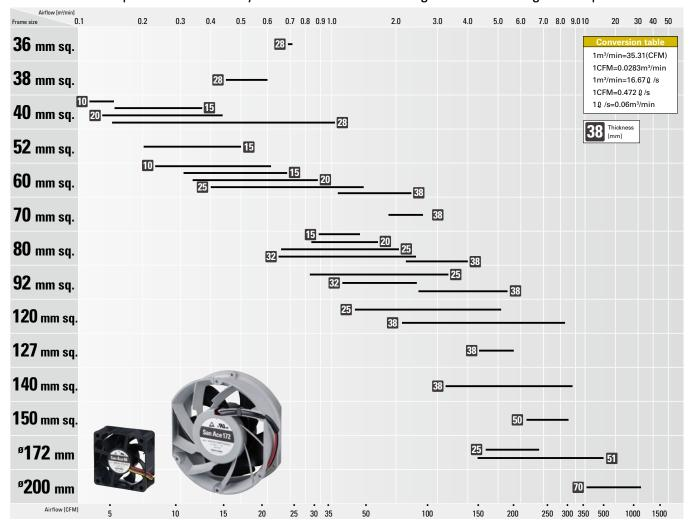


Gears, encoders, and brake



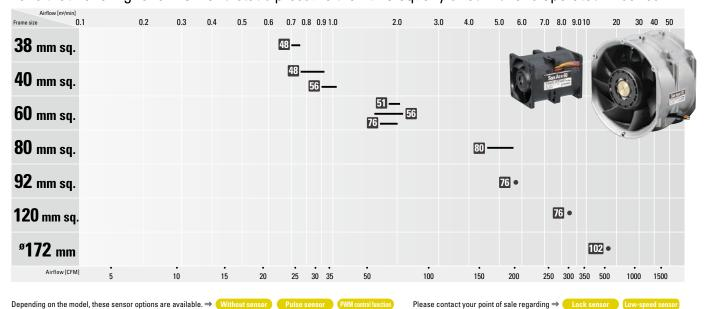
DC Fan

The DC Fan lineup has a wide variety of models that feature high airflow and high static pressure



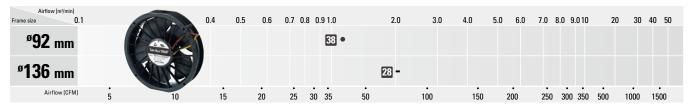
Counter Rotating Fan

Fans that have higher airflow and static pressure than two equally sized DC fans operated in series



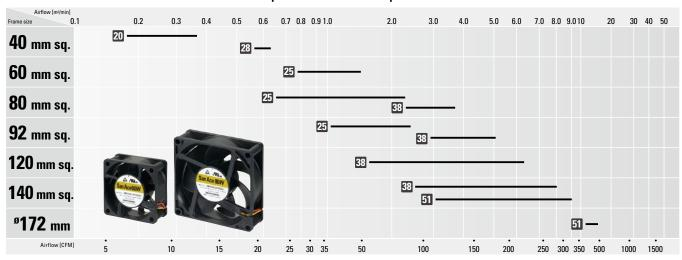
Reversible Flow Fan

Fans that can blow air in both directions, which can be switched



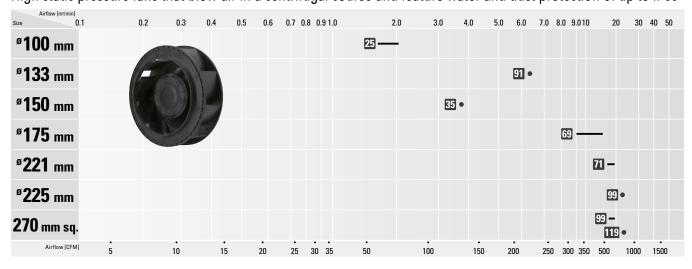
Splash Proof Fan

Fans that feature water and dust protection of up to IP68



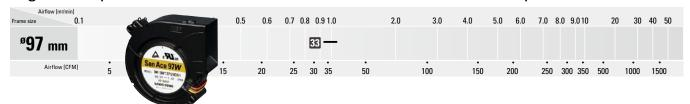
Splash Proof Centrifugal Fan

High static pressure fans that blow air in a centrifugal course and feature water and dust protection of up to IP68



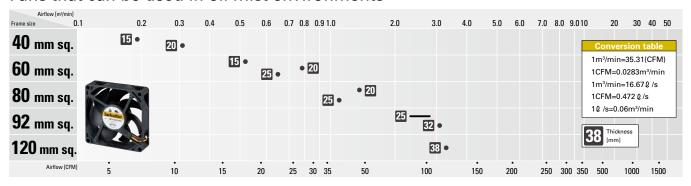
Splash Proof Blower

High static pressure blower fans with IP68-rated water and dust protection



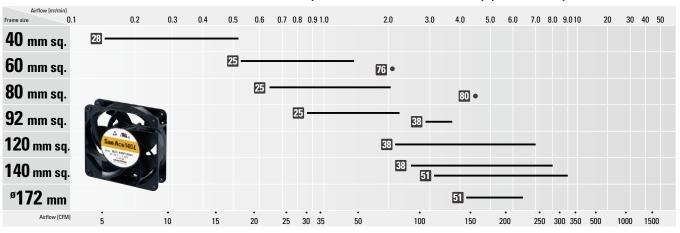
Oil Proof Fan

Fans that can be used in oil mist environments



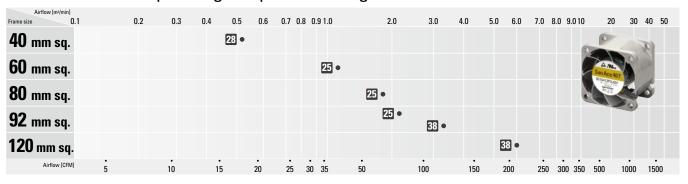
Long Life Fan

Fans with an extended service life of up to 180,000 hours (approx. 20 years)



Wide Temperature Range Fan

Fans with a wide operating temperature range of -40°C to +85°C



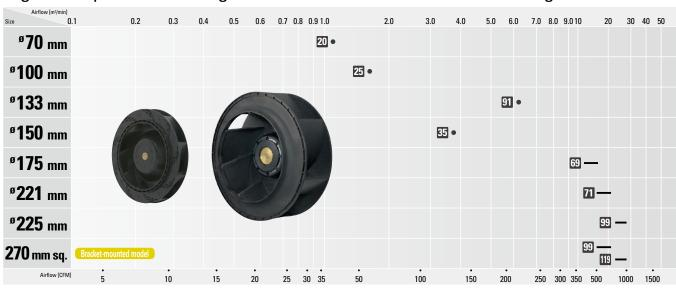
G Proof Fan

Fans that can withstand high levels of G-force



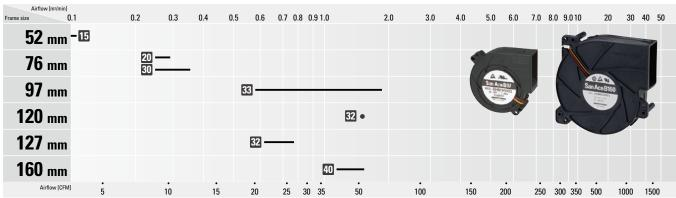
Centrifugal Fan

High static pressure and high airflow fans that blow air in a centrifugal course



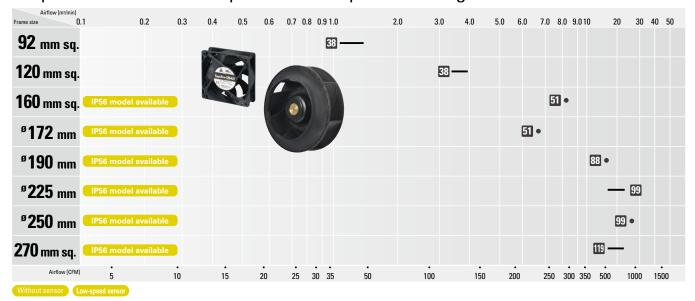
Blower

Fans that are specialized in high static pressure



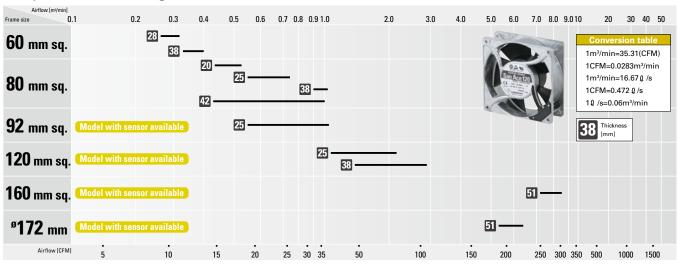
ACDC Fan

AC-powered fans with low power consumption and long service life



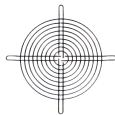
AC Fan

AC-powered cooling fans



Options

Finger guards



High-quality finger guards prevent foreign objects from entering the fan, enhancing safety. They do not significantly affect the fan's airflow and static pressure performance and provide stable fan operation.

For 36 to 270 mm sq. fans and ø92 to ø250 mm fans

EMC guards

A piece of metal for protecting fans from electromagnetic noise. For 80 to 120 mm sq. and ø172 mm DC Fans

Resin finger guards

For 60 to 120 mm sq. fans

Resin filter kits

Filters the dust in the suctioned air.

For 60 to 120 mm sq. fans

Inlet nozzle for Centrifugal Fans and Splash Proof Centrifugal Fans

Equipment to be mounted to the inlet side of fans for adjusting incoming flow of air.

For ø70 to ø250 mm fans

- OFilter kits, screen kits
- For $120 \times 120 \times 38$ mm AC Fans
- OPlug cords

For 80 to 160 mm sq. and \emptyset 172 mm AC Fans

San Ace Controller



It can optimize airflow and static pressure of fans by controlling individual fan speeds.

In addition, since the sensor's measurement value can be used for automatic control, it contributes to low noise and energy savings in devices.

In addition to connection via the customer's terminal through wireless or wired LAN, remote monitoring and control can be done via a cloud server.

	With wireless LAN	Without wireless LAN	With wireless LAN, cUL certified		
Model no.	9CT1-001	9CT1-002	9CT1-U001 (Use a UL Class 2 power supply.)		
Rated voltage	12/24/48 VDC		12/24 VDC		
Operating voltage range	7 to 60 VDC		7 to 27.6 VDC		
Operating temperature range	-20 to +70°C				
Control signal	PWM signal, high-level voltage (V _{OH}): 3.3/5 V, frequency: 25 kHz				
Monitoring criteria	Fan speed, fan current, fan operation hours, sensor detection value, external input				
Allowable fan connection terminal current	5 A (per terminal) 5 A (12 VDC), 4 A (24 VDC)		5 A (per terminal)		5 A (12 VDC), 4 A (24 VDC)
Dimensions (W \times H \times D)	50 × 180 × 135 mm				
Mass	450 g				

Sensor type	Temperature/humidity sensor	Barometer	Accelerometer
Model no.	9CT1-T	9CT1-P	9CT1-A
Measurement range	Temperature: -20 to +70°C Humidity: 20 to 85% RH ⁽¹⁾	Barometric pressure: 800 to 1100 hPa	Acceleration: 0 to 60 m/s ² (2)
Operating temperature range	-20 to +70°C		
Operating humidity range	20 to 85% RH ⁽¹⁾		
Dimensions (W \times H \times D)	53 × 22 × 46 mm		
Mass	35 g		

(1) Non-condensing (2) Total acceleration from 3-axes

PWM Controller



You can control the speed of fans with the PWM control function. Contributes to reduced system power consumption and noise.

Туре		Box Type	PCB Type
Rated voltage		12/24/48 VDC	
Power consum	ption	0.2 W*	
Operating tempe	erature range	-20 to +70°C	
Input terminal	Input voltage range	7 to 60 V	
Output	PWM signal output	High-level voltage (V _{0H}): 3.3 or 5 V selectable	
terminal	No. of connectable fans	Max. 4	
Mounting meth	od	DIN rail mounting or screw mounting Screw mounting	
Dimensions (W	× H × D)	66 × 86 × 38 mm 45 × 80 × 17 mm	
Mass		110 g 27 g	
Material		Case: Plastic PCB: FR-4	

Airflow Tester



This compact, portable, and easy-to-operate measuring instrument can measure the system impedance and airflow in devices.

Model no.		9AT2560S-000□*	9AT2560A-000□*	9AT2560C-000□*		
Measurement range	Airflow	0.20 to 8.00 m³/min (Resolution: 0.01 m³/min) (Resolution: 1 CFM)		7 to 282 CFM (Resolution: 1 CFM)		
	Static pressure	0 to 1,000 Pa (Resolution: 1 Pa)	0 to 4.01 inchH ₂ O (Resolution: 0.01 inchH ₂ O)	0 to 1,000 Pa (Resolution: 1 Pa)		
Management	Airflow	Within ±7% of maximum airflow measured with each nozzle				
Measurement accuracy	Static pressure	Within \pm 10 Pa (0.04 inH ₂ O) of measurements < 200 Pa, Within \pm 50 Pa (0.20 inH ₂ O) of measurements \ge 200 Pa				
Operating/storage	Ambient temperature	0 to +40°C				
environment	Humidity	20 to 85% RH (non-condensing)				
Display function		Data no., measurement values (airflow, static pressure**), measurement status, nozzle selection, measurement mode				
Communication protocol		Digital output: Use a dedicated USB cable				
Input power		Input voltage 100 to 240 VAC, 50/60 Hz				
Dimensions (W × H × D)		600 × 250 × 250 mm				
Mass		Main unit: Approx. 6 kg Connection duct (including board holder): Approx. 1.5 kg				

The AC power plug shape differs with the number in \square of model numbers.

Cooling Fan Units

Examples







- With a variety of fans from our lineup, the optimal cooling fan unit specifically tailored to your needs can be built.
- ●The pictures above are only a few examples. We are willing to design and develop a custom cooling fan unit optimized for your requests. Contact us for details.

Air Purifier San Ace Clean Air



This air purifier has a high airflow of 16.5 m³/min and can cover a room of 127 m², which is suitable for large rooms such as offices and conference rooms. Smaller rooms can be cleaned more quickly, with 13.2 m² cleaned in less than 4 minutes.

Note: This product is designed for use in Japan only.

Model no.	9AP1600-1
Dimensions (W \times H \times D)	500 × 1600 × 400 mm
Mass	40 kg
Input power	Single-phase 100 V (50/60 Hz common)
Power cord length	2.6 m
Room coverage	127 m² or less*

^{*} Calculated by the test method based on the JEMA's JEM 1467 standard.

Operation mode	1 [Low]	2 [Medium]	3 [High]	Automatic
Airflow	3.2 m³/min	10.5 m³/min	16.5 m³/min	Built-in sensors detect dust and
Operating power consumption*	18 W	28 W	90 W	odors to automatically select the
Noise level	30 dB(A)	45 dB(A)	54 dB(A)	optimal operation mode.

^{*} Standby power consumption is 3 W

^{*} When output terminals are turned on.

Be noted that if applied input voltage or frequency is out of range of the connected fan, how the fan speed responds to the PWM duty cycle may be altered.

^{**} The Au power plug snalep offers with the full model number in | or model number |

**AC power plug included in models with 1 in | is for Europe region |2 round pins + a female grounding ontact), input voltage: 100/120 VAC,50/60 Hz

**AC power plug included in models with 2 in | is for Europe region |2 round pins + a female grounding contact), input voltage: 220 VAC, 50 Hz

**AC power plug included in models with 3 in | is for China region |2 angled flat pins + a flat grounding pin), Input voltage: 220 VAC, 50 Hz

Product also available without an AC power cable. Model no. 9AT2560S-0000, 9AT2560A-0000, 9AT2560C-00000** Static pressure in Pa, where standard atmosphere is 1013 hPa at 20°C.

Uninterruptible Power Supply (UPS) with Lithium-Ion Batteries

Hybrid UPS

SANUPS E11B-Li











Input/Output	Output capacity			Battery backup time		
AC 100, 110, 115, 120 V Single-phase 2-wire	1 kVA (0.8 kW)	1.5 kVA (1.2 kW)	2 kVA (1.6 kW)			
AC 200, 208, 220, 230, 240 V Single-phase 2-wire	1 kVA (0.8 kW)		2 kVA (1.6 kW)	4 min		

Online UPS

SANUPS A11M-Li











8 min





Input/Output	Output capacity	Battery backup time		
AC 100, 110, 115, 120 V Single-phase 2-wire	1 to 8 kVA			
AC 200, 208, 220, 230, 240 V Single-phase 2-wire	(0.8 to 6.4 kW)	4 min		

Parallel Redundant Configurations

N configuration	2 kVA	3 kVA	4 kVA	5 kVA	6 kVA	7 kVA	8 kVA
	(1.6 kW)	(2.4 kW)	(3.2 kW)	(4.0 kW)	(4.8 kW)	(5.6 kW)	(6.4 kW)
N+1 configuration	1 kVA	2 kVA	3 kVA	4 kVA	5 kVA	6 kVA	7 kVA
	(0.8 kW)	(1.6 kW)	(2.4 kW)	(3.2 kW)	(4.0 kW)	(4.8 kW)	(5.6 kW)

Hybrid UPS

SANUPS E11A-Li

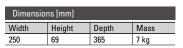








350 VA (245 W)



AC 100, 110, 115, 120 V

Single-phase 2-wire

Online UPS

SANUPS A11K-Li













Battery backup time: 8 to 19 min

Input/Output	Output capacity					
100/110/120 VAC	1 kVA	1.5 kVA	2 kVA	3 kVA	5 kVA	
Single-phase 2-wire	(0.8 kW)	(1.2 kW)	(1.6 kW)	(2.4 kW)	(4 kW)	

Battery ba	Battery backup time and dimensions [mm]											
Output capacity [kVA]	Time	Width	Height	Depth	Mass		Output capacity [kVA]	Time	Width	Height	Depth	Mass
1	13 min			440	17 kg		2	9 min	190		625	32 kg
1.5	8 min	191	477	488	18 kg	· 3	19 min	204	435	000	47 kg	
1.5	19 min	191	4//	COE	27 1.0		5	11 min	234		690	49 kg
2	15 min			625 27 kg								

Note: Including the vertical stand and floor mounting bracket

Battery backup time: 30 to 400 min

Input/Output	Output capacity				
100/110/120 VAC	1.5 kVA	3 kVA	5 kVA		
Single-phase 2-wire	(1.2 kW)	(2.4 kW)	(4 kW)		

Battery backup time			
Output capacity [kVA]	1.5	3	5
Backup time [min]	100 to 400	50 to 200	30 to 90

Dimensions [mm] ■ Free-standing type

Output capacity [kVA]	Width	Height	Depth	Mass
1.5	317.5			66 kg
3	365	443	520	74 kg
5	409			82 kg

Note: Including the vertical stand and floor mounting bracket dimensions

■ Rack mount type

Output capacity [kVA]	Width*	Height**	Depth	Mass**
1.5		86 + 175		14+52 kg
3	480	131 + 175	520	22+52 kg
5		175 + 175		30+52 kg

Standby UPS **SANUPS N11C-Li**







Input/Output	Output capacity				
100/110/120 VAC	1.5 kVA	3 kVA	5 kVA		
Single-phase 2-wire	(1.2 kW)	(2.4 kW)	(4 kW)		

Battery backup time			
Output capacity [kVA]	1.5	3	5
Backup time [min]	100 to 400	50 to 200	30 to 90

■ Free-standing type

Output capacity [kVA]	Width	Height	Depth	Mass
1.5	317.5			66 kg
3	365	443	520	74 kg
5	409			82 kg

Note: Including the vertical stand and floor mounting

■ Rack mount type

Output capacity [kVA]	Width*	Height**	Depth	Mass**
1.5		86 + 175		14+52 kg
3	480	131 + 175	520	22+52 kg
5		175 + 175		30+52 kg

* Including rack mounting bracket dimensions
** Height/Mass of UPS unit + battery unit

bracket dimensions

Standby UPS

SANUPS N11B-Li







Input/Output			
100/110/120 VAC Single-phase 2-wire	1 kVA (0.8 kW)	1.5 kVA (1.2 kW)	3 kVA (2.4 kW)
200/220/230/240 VAC Single-phase 2-wire		1 kVA (0.8 kW)	

Battery backup time					
100 V models					
Output capacity [kVA]	1	1.5	3		
Backup time [min]	150	150	30		
200 V models					
Output capacity [kVA]	1	_			
Backup time [min]	100	-			

Dimensions [mm]				
Output capacity [kVA]	Width	Height	Depth	Mass
1 (100 V models)	300	950	250	65 kg
1 (200 V models)	450	950	300	90 kg
1.5	430	530	300	85 kg
3	450	1100	300	80 kg

IP65

^{*} Including rack mounting bracket dimensions ** Height/Mass of UPS unit + battery unit

Uninterruptible Power Supply (UPS)

Hybrid UPS

SANUPS E11B














Input/Output	Output capacity				Battery backup time		
100/110/115/120 VAC Single-phase 2-wire			., , ,				0 : /5 : \\
200/208/220/230/240 VAC Single-phase 2-wire	1 kVA (0.8 kW)		:VA kW)	3 kVA (2.4 kW)	3 min (5 min)*		

^{*} In parentheses are the values at a load power factor of 0.7.

Dimensions [r	nm]			
Output capacity [kVA]	Width	Height	Depth	Mass
1	480	86	408 (+8)	15 kg
1.5	480	86	500 (+8)	20 kg
2	480	86	565 (+8)	25 kg
3	480	86	750 (+8)	39 kg

Hybrid UPS

SANUPS E11A













Input/Output	Output capacity					
100/110/115/120 VAC	0.35 kVA	0.75 kVA	1 kVA	1.5 kVA		
Single-phase 2-wire	(0.245 kW)	(0.525 kW)	(0.7 kW)	(1.05 kW)		

Battery backup time								
Output capacity [kVA]	0.35	0.75	1	1.5				
Standard backup time [min]	6		5					
Available options* [min]	_		20 to 60					

^{*} For 1 to 3 kVA models, except for the tower type, the backup time can be extended by combining optional external battery modules.

Dimensions [mm]										
■ Standard type										
Output capacity [kVA]	Width	Height	Depth	Mass		Output capacity [kVA]	Width	Height	Depth	Mass
0.35	250	69	365	8 kg		0.75			350	14 kg
0.75	350	86	408	13.5 kg		1	150	250	395	17 kg
						1.5			450	22 kg

Online UPS

SANUPS A11K







Input/Output	Output capacity							
100/110/120 VAC	1 kVA	1.5 kVA	2 kVA	3 kVA	5 kVA			
Single-phase 2-wire	(0.8 kW)	(1.2 kW)	(1.6 kW)	(2.4 kW)	(4 kW)			

Battery Dackup time								
Output capacity [kVA]	1	1.5	2	3	5			
Backup time [min]	10 to 180				10 to 120			

Dimensions [mm]

wertical type								
Output capacity [kVA]	Width	Height	Depth	Mass				
1			440	22 kg				
1.5	191	447	488	29 kg				
2				40 kg				
3	190	443	625	58 kg				
5	234	443	690	80 kg				

■ Rack mount type

Output capacity [kVA]	Width Height		Depth	Mass				
1			440	22 kg				
1.5		86	488	29 kg				
2	480		625	40 kg				
3]	131	625	58 kg				
5]	175	690	80 kg				

Note: Including the vertical stand and floor mounting bracket dimensions

Note: Including rack mounting bracket dimensions

Online UPS

SANUPS A11M













support mountable		
Input/Output	Output capacity	Battery backup time
100/110/115/120 VAC Single-phase 2-wire	1 to 8 kVA	
200/208/220/230/240 VAC Single-phase 2-wire	(0.8 to 6.4 kW)	3 min (5 min)*

^{*} In parentheses are the values at a load power factor of 0.7.

Parallel Redundant Configurations


N configuration	2 kVA (1.6 kW)	3 kVA (2.4 kW)	4 kVA (3.2 kW)	5 kVA (4.0 kW)	6 kVA (4.8 kW)	7 kVA (5.6 kW)	8 kVA (6.4 kW)
N+1 configuration	1 kVA (0.8 kW)	2 kVA (1.6 kW)	3 kVA (2.4 kW)	4 kVA (3.2 kW)	5 kVA (4.0 kW)	6 kVA (4.8 kW)	7 kVA (5.6 kW)

Dimensions [mm]					
	Width	Height	Depth	Mass	
UPS unit	480	86	408+8	15 kg	

Note: Combine UPS units with a power distribution unit.

Online UPS

SANUPS A11N











Input	Output	Output capacity	Battery backup time
200 VAC	200 VAC single-phase 2-wire	5 to 20 kVA	F. of
single-phase 2-wire	100 VAC single-phase 2-wire or 100/200 VAC single-phase 3-wire	(4.5 to 18 kW)	5 min

Parallel Redundant Configurations

N configuration	5 kVA (4.5 kW)	10 kVA (9 kW)	15 kVA (13.5 kW)	20 kVA (18 kW)
N+1 configuration	-	5 kVA (4.5 kW)	10 kVA (9 kW)	15 kVA (13.5 kW)


Dimensions [mm]					
Output capacity	Battery backup time	Width	Height	Depth*	Mass
5 kVA (single unit)	E min	435	130	700+40	63 kg
10 kVA (single unit)	5 min	430	260	700+105	127 kg

^{*} Depth of UPS unit + cable cover

Uninterruptible Power Supply (UPS)

Online UPS

SANUPS A11J













Input	Output		Output	capacity	
100 VAC or 200 VAC single-phase 2-wire	100 VAC single-phase 2-wire or 5 kVA 100/200 VAC single-phase 3-wire (4.5 kW)		10 kVA (9 kW)		
200 VAC sizala abasa 2 wina	200 VAC single-phase 2-wire	5 kVA	10 kVA	15 kVA	20 kVA
200 VAC single-phase 2-wire	100 VAC single-phase 2-wire or 100/200 VAC single-phase 3-wire	(4.5 kW)	(9 kW)	(13.5 kW)	(18 kW)

Parallel redundant operation

Single-unit/Parallel operation

Output capacity				
5 kVA	10 kVA	15 kVA		
(4.5 kW)	(9 kW)	(13.5 kW)		

Output capacity				
5 kVA	10 kVA	15 kVA	20 kVA	
(4.5 kW)	(9 kW)	(13.5 kW)	(18 kW)	

Standard backup	5	10
time [min]	3U models	4U models
Available options [min]	15 to 180 Note that not all possible co	ombinations of the installation type and output capacity are available.

Dimensions [mm]					
Output capacity	Battery backup time	Width	Height	Depth*	Mass
E IAVA (ainalaia)	5 min	435	130	700+30	61 kg
5 kVA (single unit)	10 min	430	351	700+80	113 kg

^{*} Depth of UPS unit + cable cover

●UL/CE certified models

Standard backup time [min] 5

Input	Output		Output	capacity	
200 VAC single-phase 2-wire	200 VAC single-phase 2-wire	5 kVA (4.5 kW)	10 kVA (9 kW)	15 kVA (13.5 kW)	20 kVA (17 kW)
Battery backup time	Dimensions [mm]				

Output capacity [kVA] Width

Online UPS

SANUPS A22A







Depth*

700+115

700+121

Height

130

262



Mass

61 kg

126 kg



400 VAC model

Input	Output	Output capacity
380/400/415 VAC 3-phase 4-wire	380/400/415 VAC 3-phase 4-wire	5 to 105 kVA

200 VAC model

Input	Output	Output capacity
380/400/415 VAC 3-phase 4-wire	220/230/240 VAC Single-phase 2-wire	5 to 55 kVA

Battery backup time	
Standard backup time [min]	10

Dimensions [mm]					
	Width	Height*	Depth	Mass	
Cabinet	600	1700 + 100	1000	Approx. 160 kg	
(Half-size)	600	1150 + 100	1000	Approx. 125 kg	

^{*} Support base height included

Online UPS

SANUPS A23D







Battery backup time	
Standard backup time [min]	10
Available options [min]	5 to 180

Dimensions (mm)				
■Inverter panel				
Output capacity [kVA]	Width	Height*	Depth	Mass
30	600	1775		335 kg
50	000	000 1775	700	350 kg
75	800	1950		560 kg
100	000	1930		570 kg

^{*} Support base height included Note: Contact us for the dimensions of battery cabinets.

¹⁰ * Depth of UPS unit + cable cover

Online UPS

SANUPS A23C







	Input/Output				
		0 VAC			
	3-phase	e 3-wire			
	Output capacity				
30 kVA 50 kVA 75 kVA 100 kVA (27 kW) (45 kW) (67.5 kW) (90 kW)					
150 kVA 200 kVA 300 kVA (135 kW) (180 kW) (270 kW)					

Battery backup time	
Standard backup time [min]	10
Available options [min]	5 to 180

Dimensions [mm]						
■ Inverter panel						
Output capacity [kVA]	Width	Height*	Depth	Mass		
30	600	1775		320 kg		
50	000	1773	700	350 kg		
75	800	700	600 kg			
100	000			ooo ky		
150	1500	1950	800	1250 ka		
200	1300		000	1250 Kg		
300	2200		900	1950 kg		

^{*} Support base height included Note: Contact us for the dimensions of battery cabinets.

Online UPS

SANUPS RMA



Input/Output	Output o	capacity
200 VAC 3-phase 3-wire	50 kVA (45 kW)	100 kVA (90 kW)

Battery backup time	
Standard backup time [min]	10
Available options [min]	5 to 180

Dimensions [mm]						
■ Inverter panel						
Output capacity [kVA] Width Height Depth Mass						
50	1000 1950	1050	900	1100 kg		
100	1900	1330	900	2050 kg		

Note 1: Contact us for installation dimensions.

Note 2: For 60 minutes or longer backup times, consult with us.

Note 3: Contact us for the dimensions of battery cabinets.

Parallel Processing UPS

SANUPS E23A







Battery backup time				
Output capacity [kVA]	20	50 to 200		
Standard backup time [min]	8	10		
Available options [min]	30 to 180			

Dimensions [mm]				
■ Inverter panel				
Output capacity [kVA]	Width	Height*	Depth	Mass
20	500	1525	700	400 kg**
50	300	1775	700	350 kg
100	750	1950	800	600 kg
200	1500	1930	000	1200 kg

* Support base height included ** Including the weight of built-in battery

Note: Contact us for battery cabinet dimensions.

Output capacity

Parallel Processing UPS

SANUPS E33A









10	
	10

Input/Output

(180 KVV)	(270 KVV)	(300 KVV)	(400	KVV)	
Dimen	sions [mm]				
		10/	- dela	III a San Isana	Doub
		VV	idth	Height*	Depth
UPS unit		70	0	1950	800

400 kVA (360 kW)

500 kVA (450 kW)

600 kVA

(540 kW)

* Support base height included Note 1: See our catalog for the dimensions of I/O panels. Note 2: Contact us for the dimensions of battery cabinets.

Voltage Dip Compensator Highly efficient and reliable voltage dip compensator without interruption

SANUPS C23A





mm]				
Width	Height**	Depth	Mass	
500	1525	700	230 kg	
750	1775	700	450 kg	
730	1773	700	500 kg	
1050	1050		650 kg	
1000	1900	onn	670 kg	
1550	1550	000	1100 kg	
1650	20/3		1200 kg	
	Width 500 750 1050 1550	Width Height** 500 1525 750 1775 1050 1950 1550 2075	Width Height* Depth 500 1525 700 750 1775 700 1050 1950 800	

^{**} Support base height included

Grid Management System Realizes microgrids

SANUPS K23A M type



							ECO PRODUCTS
Input/Output						Output capacity	
200 VAC 3-phase 3-wire				20 kW	50 kW	100 kW	
Dimensions	[mm]						
Output capacity [kW]	Width	Height*	Depth	Mass			
20	500	1525	700	250 kg	_		
50	800	1775	700	450 kg			
100	1050	1950	800	700 kg	_		
* Support base hei	iaht include	d			_		

Peak Cut Device

Peak shaving system for reducing energy costs in factories

SANUPS K33A



Input	Output	Max. output	
Rated voltage	Rated frequency	σαιραί	capacity
380/400/415/420/440 VAC 3-phase 3-wire	50/60 Hz	Direct current	1800 kW

Contact us for dimensional and specification details.

SANUPS D11A





48 VDC



Dimensions [mm]				
	Width	Height	Depth	Mass
Inverter unit	40.5	340.6	10 kg	
Single-unit operation cabinet	480	43.5	450	10 kg
3-unit parallel operation cabinet		177.5	410.6 (+38)	10 kg

Note: Contact us for the dimensions of UL/CE certified models.

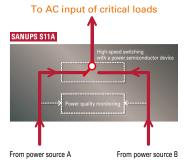
100/120 VAC

Static Transfer Switch

Constantly monitors two power sources and shifts from the main to spare without interruption

SANUPS S11A





Inp	out/Output	R	Rated current		
	100 VAC -phase 2-wire		30 A		
Dimensio	ns [mm]				
Width	Height	Depth	Mass		
480	88	396	10 kg		

Networking Products

UPS Management Software

SANUPS SOFTWARE



SANUPS SOFTWARE

Power management of multiple computers connected to a UPS can be implemented.

Model no.	
Windows version	PMS52_00DL
for download	PMS52_00DL-10 (10 licenses)
	PMS52_00DL-50 (50 licenses)
	PMS52_00DL-100 (100 licenses)
Windows version, CD-ROM	PMS52⊡01 (with cable)
Multi-OS* version	PMS53□00DL
for download	PMS53_00DL-10 (10 licenses)
	PMS53_00DL-50 (50 licenses)
	PMS53_00DL-100 (100 licenses)
Multi-OS* version, CD-ROM	PMS53 01 (with cable)

SANUPS SOFTWARE COMBINATION

Up to 1,000 UPS units can be remotely managed via a network.

Model no.	
Windows version	PMS42D00

Network Power Manager

SANUPS T



Remotely manage and control the power of network equipment.

Input/Output	Rated current
100 VAC	15 A
200 to 240 VAC	10 A
200 to 240 VAC	20 A (10 A × 2 systems)

Dimensions [mm]						
Width	Height	Depth	Mass			
430	46	205	3 to 4 kg			

^{*} Windows, UNIX, and Linux
Note: The \(\subseteq \text{ symbols denote revision characters. For the latest OS support information, see our website.



PV Inverter

Grid-connected type

SANUPS P73J



Certified by Japan Electrical Safety & Environment Technology Laboratories (JET) Registration no.: MP-0136 (9.9 kW model) MP-0135 (10 kW model)



Input operating voltage range		Rated output voltage			Rated output capacity	
150 to 570 VDC		202 VAC 3-phase 3-wire			9.9/10 kW	
FRT	Dimensions [r	nm]				
	Width	Depth	Height	Mass	s	
IP65	700	320	600	64 kg	3	

IP65 Output Control

Grid-connected isolated type

SANUPS P73H



Input operating v	oltage range	Rated o	utput voltage	Ra	ated output capacity
150 to 600	VDC	202 VAC 3-phase 3-wire			10 kW
FRT	Dimensions [r	nm]	11111		1

IP65 Output Control Width 700 Depth Mass 320 600 62 kg

Grid-connected isolated charging type/Grid-connected isolated type

SANUPS P73L



Input operating voltage range	Rated output voltage	Rated output capacity
150 to 570 VDC	202 VAC 3-phase 3-wire	10 to 60 kW

FRT Output Control

Grid-connect	ted isol	ated cha	rging typ	е
Output capacity [kW]	Width	Depth	Height*	Mass
10			950	190 kg
20	650		1250	290 kg
30		650	1550	390 kg
40		030	1250	580 kg
50	1300	1300	1550	705 kg
60			1330	780 kg

Grid-connect	ed isola	ated type	9	
Output capacity [kW]	Width	Depth	Height*	Mass
10			700	145 kg
20	1300	650	1000	220 kg
30			1300	295 kg
40			1000	440 kg
50			1300	540 kg
60			1300	590 kg

SANUPS P83E



Grid-connected type/Grid-connected isolated type

Input operating voltage range	Rated output voltage	Rated output capacity
240 to 600 VDC	202 VAC 3-phase 3-wire	100 kW

FRT Output Control

Dimensions [mm]				
	Width	Depth	Height	Mass
Grid-connected type	750	900	1950	880 kg
Grid-connected isolated type	1050	800	1900	1030 kg

Power Conditioner for Wind and Hydro Power Generation Systems

Grid-connected type/Grid-connected isolated type

SANUPS W73A





Input operating	g voltage range	Rated o	utput voltage		Rated output capacity	
150 to !	150 to 570 VDC		202 VAC 3-phase 3-wire		9.9 kW	
IP65	Dimensions [r	Dimensions [mm]				
	Width	Depth	Height	Mass		
	700	320	600	64 kg		

Remote Monitoring of PV Systems

SANUPS PV Monitor



(

Dimensions [mm]						
Width	Height	Depth	Mass			
220	43	153	1 kg			

PV System Status Monitoring Service

SANUPS™ NET



This service enables you to remotely monitor the status of photovoltaic power systems via the internet.

It makes maintenance easier, providing long-lasting peace of mind.

Emergency Diesel Generator

SANUPS G53A



output capacity		AC output	Continuous operation time
200/230 kVA (For 50/60 Hz)		200/220 V 3-phase 3-wire	2 hours or more
[mm]			
Width	Heig	t Mass	
1200	2575	3500 kg	
	r 50/60 Hz) [mm] Width	0/230 kVA or 50/60 Hz) [mm] Heigh	00/230 kVA 200/220 V 3-phase 3-wire [mm] Width Height Mass

Power Generation Vehicle

SANUPS M53A



Output capacity					[No. of phases/wires]		
Vehicle model	Output circuit	At 3-p	hase	At single	e-phase	Output	voltage
model		50 Hz	60 Hz	50 Hz	60 Hz	50 Hz	60 Hz
Van	3-/single-phase	20 kVA	25 kVA	11.5 kVA	14.4 kVA	200 V 3-phase 3-wire or 100/200 V	220 V 3-phase 3-wire or 110/220 V
type	switchable	37 kVA	45 kVA	21.4 kVA	26 kVA	single-phase 3-wire	single-phase 3-wire
Truck type	3-phase	100 kVA	125 kVA	_	_	210 V 3-phase 3-wire	210 V 3-phase 3-wire

SANMOTION Servo Systems Products

AC Servo Systems

SANMOTION G





100 VAC: 10 A, 20 A, 30 A

200 VAC: 10 A, 20 A, 30 A, 50 A

Analog/Pulse

EtherCAT®

Servo	motors

Flange size	Rated output
40 mm	30 W, 50 W, 100 W, 150 W
60 mm	100 W, 200 W, 400 W, 600 W
80 mm	200 W, 400 W, 750 W, 1 kW
86 mm	750 W, 1 kW
100 mm	750 W, 1 kW, 1.5 kW
130 mm	550 W, 1.2 kW

Encoder: Battery-less absolute encoder and single-turn absolute encoder

SANMOTION R 3F Model





Functional safety

100 VAC: 10 A, 20 A, 30 A

200 VAC: 10 A, 20 A, 30 A, 50 A, 75 A, 100 A, 150 A, 300 A, 600 A

Analog/Pulse

EtherCAT®


Built-in positioning function

CE CH CNUS @

Servo motors

Flange size	Rated output
40 mm	30 W, 50 W, 80 W, 90 W, 100 W
60 mm	100 W, 200 W, 360 W, 400 W
80 mm	200 W, 400 W, 750 W
86 mm	750 W, 1 kW
100 mm	750 W, 1 kW, 1.5 kW, 2 kW, 2.5 kW
130 mm	550 W, 1.2 kW, 1.8 kW, 2 kW, 3 kW, 4 kW, 5 kW
180 mm	3.5 kW, 4.5 kW, 5.5 kW, 7.5 kW, 11 kW, 15 kW
220 mm	5 kW, 7 kW, 11 kW, 15 kW, 20 kW, 21 kW
275 mm	30 kW

Encoder: Battery-less absolute encoder and single-turn absolute encoder



Servo amplifiers

Functional safety

400 VAC: 25 A, 50 A, 100 A, 150 A, 300 A, 800 A

Analog/Pulse

EtherCAT®

Built-in positioning function

Servo motors

Flange size	Rated output
100 mm	750 W, 1 kW, 1.5 kW, 2 kW
130 mm	550 W, 1.2 kW, 1.8 kW, 2 kW, 3 kW
180 mm	3.5 kW, 4.5 kW, 5.5 kW, 7.5 kW, 11 kW, 15 kW
220 mm	11 kW, 15 kW, 20 kW, 21 kW
275 mm	30 kW
320 mm	55 kW

Encoder: Battery-less absolute encoder and single-turn absolute encoder

SANMOTION R ADVANCED MODEL





Servo amplifiers

48 VDC: 25 A, 40 A

Single-axis: Pulse input EtherCAT® Multi-axis: EtherCAT®

Servo motors

Flange size	Rated output
14 mm	2.4 W
20 mm	20 W, 30 W
40 mm	30 W, 50 W, 80 W, 100 W
60 mm	100 W, 200 W

Encoder: Battery-less absolute encoder and single-turn absolute encoder

Linear Servo Motors



Linear servo motors

Туре	Magnet rail width	Rated thrust	Max. thrust
Dual magnet type with core	35 to 45 mm	610 to 800 N	1400 to 2200 N
Flat type with core	45 to 85 mm	140 to 340 N	270 to 700 N
Center magnet type with core	30 mm	350 N	650 N

Compatible servo amplifiers: SANMOTION G / R 3E Model, 200 VAC



Compact cylinder linear servo motors


Motor width	Stroke length	Rated thrust	Max. thrust
12 mm	30 mm	5.1 N	16.5 N
20 mm	50 mm	15 N	50 N

Compatible servo amplifier: SANMOTION R ADVANCED MODEL, 48 VDC

SANMOTION multi-axis integrated linear servo motor unit that integrates multiple cylinder linear servo motors into a single unit is also available.

AC Spindle Motors and AC Servo Amplifiers

SANMOTION S



Servo amplifiers

200 VAC: 150 A

Analog/Pulse

EtherCAT®

Spindle motors

Flange size	Rated output
160 mm	3.2 kW, 4.5 kW

CE CA CAL US @



DC Servo Systems

SANMOTION K





Servo motors	
Flange size	Rated output
42 mm	23 W, 40 W, 60 W
54 mm	60 W, 80 W, 110 W
76 mm	200 W, 300 W
88 mm	400 W, 500 W

Closed Loop Stepping Systems

SANMOTION Model No.PB











Drivers		
RS-485 + Paralle	I I/O Pulse input	EtherCAT®
Туре	Power supply	Input type
Type R	Single-phase 100 to 115 VAC	RS-485 + Parallel I/O
Type P	Single-/3-phase 200 to 230 VAC	Pulse input
Tuno M	24 / 48 VDC	RS-485 + Parallel I/O
Type M	24 / 46 VDC	Pulse input
Type R (Multi-axis)	24 / 36 VDC	RS-485 + Parallel I/O
Type P (Multi-axis)	24 / 48 VDC	Pulse input
Type E (Multi-axis)	24 / 48 VDC	EtherCAT

Motors			
Compatible driver	Model	Motor size	Gear ratio
	Standard motor	42 mm, 60 mm, 86 mm	-
Type R	Low backlash gear motor	42 mm, 60 mm	1:3.6, 1:7.2, 1:10, 1:20, 1:30
Type P	Harmonic gear motor	42 mm, 60 mm	1:30, 1:50, 1:100
	Electromagnetic brake motor	42 mm, 60 mm	_
Type M	Standard motor	28 mm, 42 mm, 60 mm	_
Type R (Multi-axis)	Low backlash gear motor	42 mm, 60 mm	1:3.6, 1:7.2, 1:10, 1:20, 1:30
Type P (Multi-axis)	Harmonic gear motor	28 mm, 42 mm, 60 mm	1:30, 1:50, 1:100
Type E (Multi-axis)	Electromagnetic brake motor	28 mm, 42 mm, 60 mm	_

Battery-less absolute encoder (for 42 mm and 60 mm motors with a Type E driver only) and incremental encoder

SANMOTION F2





Drivers

24/36 VDC Unipolar and bipolar

Pulse input

Stepping motors		
Motor size	Full step angle	Remarks
14 mm	1.8°	Only bipolar available
28 mm	1.8°	
35 mm	1.8°	Only unipolar available
42 mm	1.8°, 0.9°	
50 mm	1.8°	
56 mm	1.8°	
60 mm	1.8°, 0.9°	
86 mm	1.8°	
ø106 mm	1.8°	



IP65-rated stepping motors		Waterproof and Dustproof
Motor size	Full step angle	Remarks
56 mm	1.8°	Only bipolar available
86 mm	1.8°	Olly bipolal available

3-Phase Stepping Systems

SANMOTION F3



Stepping motors

Motor size	Full step angle
42 mm	1.2°
50 mm	1.2°
56 mm	1.2°
60 mm	1.2°

SANMOTION Servo Systems Products

5-Phase Stepping Systems

SANMOTION F5





Drivers

Pulse input

Driver	Power supply	Remarks
AC input driver	100 to 120 VAC, 200 to 240 VAC	Microstep
DC input driver	24/36 VDC	Microstep, full/half-step

Stepping motors

Motor size	Full step angle
28 mm	
42 mm	
50 mm	0.72°
60 mm	
86 mm	

Set orders

Compatible driver	Model	Motor size	Gear ratio
AC input driver	Standard motor	42 mm, 60 mm, 86 mm	_
	CE/UL-certified motor	42 mm, 60 mm, 86 mm	_
	Low backlash gear motor	42 mm, 60 mm, 86 mm	1:3.6, 1:7.2, 1:10, 1:20, 1:30, 1:36
	Harmonic gear motor	42 mm, 60 mm, 86 mm	1:30, 1:50, 1:100
	Electromagnetic brake motor	42 mm, 60 mm, 86 mm	_
DC input driver	Standard motor	28 mm, 42 mm, 60 mm, 86 mm	_
	Low backlash gear motor	42 mm, 60 mm, 86 mm	1:3.6, 1:7.2, 1:10, 1:20, 1:30, 1:36
	Harmonic gear motor	28 mm, 42 mm, 60 mm, 86 mm	1:30, 1:50, 1:100
	Electromagnetic brake motor	42 mm, 60 mm, 86 mm	_



Linear actuator stepping motors

A stepping motor and ball screw are integrated into one compact unit.

Motor size	Rated current	Stroke length	Thrust
42 mm	0.75 A/Phase	50 mm	370 N
60 mm	1.4 A/Phase	80 mm	450 N

Available with or without brake

SANMOTION C \$100











		(IND. CONT. EG.) R-R-SRV-26 E302733	
Model no.	SMC100-A	SMC100-B	
	EtherCAT (100 Mbps) master function, FoE-compatible		
Interface	Ethernet (10/100/1000 Mbps) protocols (Modbus TCP, OPC-UA)		
	RS-485 (9600 to 115200 bps)		
	USB 2.0 (for memory storage)		
Digital I/O	Digital input: 16 points; rated input voltage: 24 VDC; positive/negative common input Digital output: 8 points; load voltage range: 19.2 to 30 VDC; maximum load current: 0.5 A/point; sink output		
Input power supply	Rated voltage: 24 VDC (main power supply, I/O power supply)		
Max. no. of controllable axes	8		
Control functions	Sequence control Motion control Robot control	Sequence control Motion control (PTP control)	
Control language	Programming languages as per IEC 61131-3 G-code (SMC100-A only)		
Dimensions (W × H × D)	55 × 120 × 110 mm		

SANMOTION C *S500*











			LISTED (1ND. CONT. EG.) R-R-SRV-263 E302733
Model no.	SMC520	SMC507	SMC505
	EtherCAT (100 Mbps) master function		
Interface	Ethernet (10/100/1000 Mbps) protocols (Modbus TCP, OPC-UA)		
	-	RS-232/RS-422/RS-485 (9600 to 115200 bps)	
	USB 3.0 /2.0	2.0 USB 2.0	
Input power supply	24 VDC (19.2 to 33 VDC)		
Max. no. of controllable axes	64		
Robot communication cycle	1 ms or more	2 ms or more	4 ms or more
Max. controllable robot	4	2	1
Control functions	Sequence control Motion control Robot control (can calculate kinematics such as cartesian, delta, SCARA, palletizing, and 6-/7-axis articulated robots)		
Control language	Sequence/motion control: Programming languages as per IEC 61131-3 Robot control: Original language		
Dimensions (W × H × D)	124.2 × 161.2 × 94 mm	126.5 × 83.6 × 94.9 mm	

Peripherals

Wi	Wireless Adapter 3A		
Model r	10.	SMC-USBW-01	
Basic	Dimensions (W × H × D)	21.8 × 11.5 × 56.5 mm	
Basic specifications	Interface	USB 2.0 Type A	
tions	Use with	SANMOTION C S100 motion controllers only	
	Wireless standard	Compliant with IEEE802.11b/IEEE802.11g/IEEE802.11n	
	Operating frequency band	2.4 GHz band	
_	Channels	1 to 13 ch	
Functions	Maximum communication speed	72.2 Mbps	
tions	Wireless LAN mode	Access point mode (Acting as a master network station)	
0,		Station mode (Acting as a slave network station)	
	Maximum number of connectable units	3 (in access point mode)	
	Security	WPA2-PSK (AES)	

EtherCAT® is a registered trademark and patented technology, licensed by Beckhoff Automation GmbH, Germany. SANYO DENKI CO., LTD. 3-33-1 Minami-Otsuka, Toshima-ku, Tokyo 170-8451, Japan TEL: +81 3 5927 1020 https://www.sanyodenki.com/ The names of companies and/or their products specified in this document are the trade names, and/or trademarks and/or registered trademarks of such respective companies.