

618 618



2017

www.bachmanntrains.com

On the cover: photo courtesy of Matt Donnelly. The latest generation of electric motive power for Amtrak's Northeast Corridor, Siemens' ACS-64 Electric Locomotive, arrives at Bachmann in a DCC Sound Value-Equipped model.

## 2017

Bachmann is going full steam ahead with *E-Z App*® Wireless Train Control! This year we are pleased to introduce our first *E-Z App*®-equipped steam locomotive, the Alco 2-6-0. Now you can use either your Android™ or Apple® smart device and the FREE *E-Z App*® download to enjoy touch-screen control of a variety of our exclusive *E-Z App*®-equipped engines and train sets, including our new Boy Scouts of America® *Scout Special*.

For our HO *Thomas & Friends*™ fans, the newest locomotive is *Paxton* (with moving eyes). The Narrow Gauge *Thomas & Friends*™ product line welcomes *Rusty*. *Diesel* (with moving eyes) and new rolling stock are joining the Large Scale *Thomas & Friends*™ line.

Our HO line of DCC Sound Value-Equipped locomotives expands with the USRA Light Pacific 4-6-2 Steam Locomotive and SD40-2 Diesel. Enjoy an exciting ride with the new PCC Streetcar with Sparking Trolley Pole with DCC Sound Value on Board. HO rolling stock additions include our Old-Time Passenger Cars with Rounded End Clerestory Roof, PS-2 Two Bay Covered Hopper, Track Cleaning 40' Box Car, and Old-Time MOW Blacksmith and Derrick Cars.

The newest N scale DCC Sound Value-equipped locomotives are the *Baldwin 2-8-0 Consolidation* and *GE Dash 8-40CW*. N scale passenger railroads can now feature 72' Smooth-Side Baggage Cars plus 85' Smooth-Side Coach and Observation Cars (both with interior lighting). Other N scale rolling stock includes the 40' Wood-Side Reefer and PS-2 Three-Bay Covered Hopper.

Time-honored illustrations by the beloved artist adorn our new On30 train set, *Norman Rockwell's American Christmas* and the Reversing Track, Battery-Operated Streetcar set, *Norman Rockwell's Main Street*. An On30 *Open Excursion Car* boards in five paint schemes, including one memorializing H. Lee Riley.

Fun additions in Large Scale include a Speeder (with flashing roof light, operating headlight, and two figures) and Eggliner Motive Power in five whimsical designs.

From helpful accessory items and figures to colorful HO Operating Carnival Ride Kits, we continue to offer a wide variety of new products to please hobbyists. As you explore the catalog, look for the Online Video logo that indicates you can watch that product in action on Bachmann's YouTube channel. Now that's the way to run a railroad!®









Bachmann, Bachmann Industries, Bach Man, Bachmann E-Z Track System, Bachmann Quality Since 1833, Big Haulers, DCC On Board, DCC Sound On Board, DCC Sound Value On Board, E-Z, E-Z Command, E-Z Lube, E-Z Mate, E-Z Riders, E-Z Street, E-Z Track, Golden Memories, Golden Spike, Li'l Big Haulers, Luxury Lines, Now That's The Way To Run A Railroad, Plasticville, Plasticville U.S.A., Roadside U.S.A., SceneScapes, Silver Series, Spectrum, Spektrum, True Blast II, True Blast Plus, The Night Before Christmas, White Christmas, Williams, and Williams by Bachmann are all registered trademarks of Bachmann Industries, Inc.

Bachmann Industries, Inc. is an offical licensee of Amtrak<sup>®</sup>. Amtrak, Amtrak California, Amtrak Cascades, America's Railroad and Pacific Surfliner are service marks of the National Railroad Passenger Corporation.

Bachmann Industries, Inc. is an official licensee of CSX Corporation and is authorized to use trademarks owned and/or registered by CSX Corporation. Products bearing Union Pacific, Chicago & Northwestern, Denver & Rio Grande Western, Missouri Pacific, Pacific Fruit Express, Rio Grande, Southern Pacific, and Western Pacific are used under trademark license from Union Pacific Railroad Company.

iPad®, iPad Air®, iPad mini™, iPhone®, iPod touch®, iPad Pro®, and Apple App Store<sup>5M</sup> are trademarks of Apple Inc. The Bluetooth® word mark and logos are registered trademarks owned by Bluetooth SIG, Inc. and any use of such marks by Bachmann Industries, Inc. is under license.

## **Table of Contents**

Christmas Trains	C2
Holiday shopping just got easier with the special Christmas Trains section. you can browse our HO, N, On30, Large Scale and O Gauge Christmas p in one convenient spot.	Now roduc
HO Scale	
E-Z App™ Touch-Screen Train Control  Track and Road PlayTape® Thomas & Friends™ Ringling Bros. and Barnum & Bailey™ and Norman Rockwell  E-Z Command® DCC Sets Electric Train Sets Locomotives and Other Motive Power Rolling Stock  E-Z Track® and Accessories  E-Z Mate® Couplers.	10 25 28 32 48 105 136
N Scale	
Train Sets	156
On30 Scale	
Train Sets Locomotives Rolling Stock Accessories	205 214
Large Scale	
Thomas & Friends™	230 234 236 237 247 248
Landscaping, Buildings, Figures, and Accessories	
Grass Mats Trees Landscaping Buildings and Accessories Figures Additional Accessories	260 262 265 280
DCC Systems	
E-Z Command® Systems and Dynamis®	286
E-Z Lube® Lubricants, Smoke Fluid, and Power Packs	289
Williams by Bachmann	W1



## HO Scale Thomas' Christmas Express



an E-Z Tracke set

Item No. 00721 • Suggested price: \$235.00

Sporting a merry hat and equipped with a snowplow, Thomas is ready to brave the winter weather to make sure the Christmas tree and important cargo arrive on time for the Island of Sodor holiday party, The festive *Thomas' Christmas Expres* will deliver Yuletide fun to children of all ages!



#### This ready-to-run train set includes:

- Thomas the Tank Engine<sup>™</sup> with plow, holiday hat, and moving eyes
- Open Wagon with decorated tree and international-style hook and loop couplers
- Flat Car with Crated Load and international-style hook and loop couplers
- "Merry Christmas" Ventilated Van with international-style hook and loop couplers
- 56" x 38" oval of snap-fit E-Z Track® with 12 pieces of curved track, 3 pieces of straight track, and 1 straight plug-in terminal rerailer
- · power pack and speed controller
- illustrated instruction manual



## HO Scale A Norman Rockwell Christmas

an E-Z Track\* set with E-Z Mate\* couplers

Item No. 00741 • Suggested price: \$299.00

A festive tribute to America's beloved artist, our Norman Rockwell Christmas train set displays four classic Rockwell holiday illustrations. From Santa fulfilling a child's wish to a father and son bringing home the tree, each heart-warming scene is charmingly detailed. An instant classic for around the tree, the ready-to-run Norman Rockwell Christmas train set is sure to delight the whole family this Christmas...and for many holidays to come.

#### This ready-to-run train set includes:

- 0-6-0 steam locomotive with operating headlight and tender
- · quad hopper
- · box car
- · bobber caboose
- 47" x 38" oval of snap-fit E-Z Track<sup>®</sup> including 12 pieces of curved track, 1 piece of straight track and 1 plug-in terminal rerailer
- · power pack and speed controller
- · illustrated instruction manual







\*\*\*\*\*\*\*\*\*\*\*\*\*







Thomas' Eyes Move Side to Side



@ 2017 Gullane (Thomas) Limited.





## HO Scale Jingle Bell Express

an E-Z Track\* set with E-Z Mate\* couplers

Item No. 00724 . Suggested price: \$245.00

The Jingle Bell Express rushes last-minute wishes from the North Pole to homes around the world. Decked out in red and green and carrying a sweet cargo of holiday treats, the Jingle Bell Express will deliver merry dreams around your Christmas tree for years to come.

#### This ready-to-run train set includes:

- 0-6-0 steam locomotive with operating headlight and coal tender
- single-dome tank car
- box car
- · quad hopper
- off-center caboose
- body-mounted E-Z Mate\* couplers
- 47" x 38" oval of snap-fit E-Z Track\*, including 12 pieces of curved track, 1 piece of straight track, and 1 plug-in terminal rerailer
- · power pack and speed controller
- · illustrated instruction manual








#### HO SCALE "GANDY DANCER" OPERATING HAND CAR

Suggested price: \$69.00





Item No. 19704

#### HO SCALE 40' BOX CAR

Suggested price: \$29.00



LAUS CANDY CANE CO. (illustration shown) Item No. 17007

#### N SCALE BRILL TROLLEY with OPERATING HEADLIGHT and 8 WHEEL DRIVE

Suggested price: \$65.00



CHRISTMAS Item No. 61085









## N Scale Spirit of Christmas

an E-Z Tracka set

Item No. 24017 • Suggested price: \$225.00

Good things come in small packages. This is certainly true when it comes to the *Spirit of Christmas* N scale set. Perfect for underthe-tree in a small space and festively decorated for a very Merry Christmas, this ready-to-run set features:

- 0-6-0 steam locomotive and tender
- · old-time combine
- two old-time coaches
- 34" x 24" oval of nickel silver E-Z Track\* including 11 pieces curved track, 4 pieces straight track, and 1 curved plug-in terminal rerailer
- · power pack and speed controller
- · illustrated instruction manual













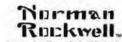


an E-Z Tracke set with E-Z Mate couplers

Item No. 25023 • Price to be announced

A festive tribute to America's beloved artist, Norman Rockwell's American Christmas train displays four classic Rockwell holiday illustrations. From Santa fulfilling a child's wish to a father and son bringing home the tree, each heart-warming scene is charmingly detailed. An instant classic for around the tree, the ready-to-run Norman Rockwell's American Christmas is sure to delight the whole family this year...and for many Christmases to come. This ready-to-run train set includes a 2-6-0 steam locomotive with operating headlight and coal tender, lighted combine, lighted observation car, 56" x 38" oval of snap-fit nickel silver E-Z Track®, magnetically operated E-Z Mate® couplers on all cars, power pack and speed controller,







## On30 Scale

and illustrated instruction manual

Auto-Reversing, Battery-Operated +



Requires four AA batteries for operation (not included).

## Norman Rockwell's Main Street Christmas Streetcar Set

with electronic auto-reversing nichel silver E-Z Track\*

Item No. 25100 . Suggested price: \$275.00

Norman Rockwell's Main Street Christmas boasts a festively decorated Streetcar with a classic Rockwell holiday illustration. This point-topoint set with auto-reversing track will merrily transport passengers back and forth through your Christmas Village scene. Snap-fit track and battery operation make set-up quick and easy on a table, shelf, or mantelpiece. With its festive decorations, headlights, and lighted interior, Norman Rockwell's Main Street Christmas is now boarding to wish one and all a very merry Christmas!

#### Features includes:

- · Streetcar with Norman Rockwell illustration, Norman Rockwell passenger image, headlights, and lighted interior
- · battery operated for easy table, shelf or mantlepiece set-up (4 AA batteries required for operation; batteries not included) · 4 pieces of 18" radius curved, auto-reversing E-Z Track\*\*
- · 6 pieces of 9" straight, auto-reversing E-Z Track
- · 2 Hayes bumpers
- illustrated instruction manual





















On30 — O scale narrow gauge trains that run on HO track

## On30 Scale Yuletide Special Delivery

an E-Z Tracko set with E-Z Mate couplers

Item No. 25022 • Suggested price: \$439.00

Making an express run direct from the North Pole, the Yuletide Special Delivery is racing to transport its important cargo in time for the holiday festivities. With its load of Yule logs and fresh milk from the North Pole Dairy to keep the eggnog flowing, this merry train will also deliver loads of Christmas cheer. The ready-to-run Yuletide Special Delivery comes complete with a 2-6-0 steam locomotive (with operating headlight) and coal tender, tank car, high-sided gondola with wood load, caboose, 56" x 38" oval of nickel silver E-Z Track®, magnetically operated E-Z Mate® couplers on all cars, power pack and speed controller, and illustrated instruction manual.



## On30 Scale Village Streetcar Set - Christmas

with electronic auto-reversing nickel silver E-Z Tracke

Item No. 25017 . Suggested price: \$275.00

Our Village Streetcar Set features an electronic auto-reversing E-Z Track\* system that's the perfect solution for point-to-point passenger transit on your layout. With a variable speed controller to determine the rate of travel, you can enjoy the ride while your town or city comes to life!

#### Features include:

- streetcar with headlights and lighted interior
- · variable speed control
- 4 pieces of 18" radius curved, auto-reversing E-Z Track®
- 3 pieces of 9" straight, auto-reversing E-Z Track\*
- 1 piece of straight E-Z Track<sup>®</sup> with attached station house















#### On30 SCALE 2-6-0 STEAM LOCOMOTIVE and TENDER

Suggested price: \$199.00





Irem No. 25227

## On30 SCALE CLOSED STREETCAR (with headlights and lighted interior)

Suggested price: \$109.00





CHRISTMAS Item No. 25127



## Large Scale Thomas' Christmas Delivery

with international-style book and loop couplers

Item No. 90087 • Suggested price: \$539.00

Wearing a familiar cap and armed with his trusty snowplow, Thomas hauls two festively decorated cars to bring BIG holiday cheer to one and all. The *Thomas' Christmas Delivery* ready-to-run electric train set includes Thomas the Tank Engine<sup>w</sup> (with hat, snowplow and moving eyes), open wagon with presents, coach, 5'4" x 4'3" oval of track (14 pieces), wall pack and speed controller, illustrated instruction manual, and DVD-format video instructions.



Thomas' Eyes Move Side to Side



## Large Scale Night Before Christmas™

Item No. 90037 • Suggested price: \$499.00

Perhaps there is no other gift more fun to find under the Christmas tree than a brand new train. Delivering its promise of magic and delight is the Night Before Christmas™ train set. The Night Before Christmas™ complete with a 4-6-0 steam locomotive (with operating headlight, smoke, and speed-synchronized sound), tender with coal load, gondola, bobber caboose, and Santa figure. Also included are a 5'4" x 4'3" oval of track (14 pieces), power pack and speed controller, illustrated "Bach Man" instruction manual, and DVD-format video instructions.

Note: Sound system requires one 9V battery for operation. Battery is not included.



#### **CHRISTMAS TRAINS**





\*\*\*\*\*\*\*\*\*\*\*\*\*\*





## Large Scale White Christmas® Express

Item No. 90076 • Suggested price: \$569.00

Create a festive scene under your tree with this colorful Yuletide set. With a full head of steam in the boiler, your passengers will be transported on a magical holiday adventure aboard the White Christmas Express. The White Christmas Express comes complete with a 4-6-0 steam locomotive (with operating headlight, smoke, and speed-synchronized sound), tender with wood load, combine with operating door and lighted interior, coach car with lighted interior, 8'2' x 4'3" oval of track (20 pieces), power pack and speed controller, illustrated "Bach Man" instruction manual, and DVD-format video instructions.





Note: Sound system and passenger car lights require one 9V battery each for operation. Batteries are not included.

#### LARGE SCALE EGGLINER MOTIVE POWER

Suggested price: \$219.00

This whimsical, colorful "Eggliner" is ready to celebrate the holidays and brighten your Large Scale railroad. Features operating headlights and marker lights.



(illustration shown) Item No. 96276

#### LARGE SCALE ANIMATED STOCK CAR


Suggested price: \$135.00

Enjoy the fun action as four reindeer heads peek back and forth through windows as car moves around the track.



NP&S° with REINDEER (North Pole & Southern Reindeer Transport) Item No. 98704





DY BACHMANN

#### O GAUGE OPERATING HANDCAR

Navigates O-16 curves • Length 3.75" • Height 3.25"

Suggested price: \$89.95

#### Features include:

- gandy dancer pumping action
- two crew figures included



CHRISTMAS SANTA & ELF Item No. 23803



# WHAT GOES INTO A BACHMANN LOCOMOTIVE? MORE THAN MEETS THE EYE!

As an example, we have laid out all 273 parts of our HO scale Baldwin 52" Driver 4-6-0. But the carefully manufactured parts are just the beginning. It takes design expertise, skilled craftsmanship, and strict quality control to make a locomotive that is worthy of the Bachmann name.



HO DCC Sound Value-Equipped Balwin 52" Driver 4-6-0 – PRR

#### LOCOMOTIVE BODY

- 3 Metal Castings
- 23 Plastic Parts
- 2 Metal Safety Valves
- 3 Wire Hand Rails
- 11 Metal Hand Rail Stanchions
- 5 Screws

#### LOCOMOTIVE CAB

- 9 Plastic Parts
- 2 Wire Hand Rails

#### FRONT TRUCK

- 4 Plastic Wheel Insulators
- 4 Metal Wheels
- 2 Metal Axles
- 3 Plastic Parts
- 7 Screws

#### LOCOMOTIVE CHASSIS

- 6 Plastic Wheel Insulators
- 12 Screws
- 6 Metal Wheels
- 3 Metal Axles
- 1 Metal Casting
- 7 Wire Hand Rails
- 4 Metal Hand Rail Stanchions
- 56 Valve Gear Components
- 36 Plastic Parts
- 1 Metal Coupler Spring
- 2 Metal Electric Pick-up Plates

#### GEAR BOX

- 2 Metal Castings
- 14 Gearbox Assembly Parts
- 1 Drive Belt
- 1 Motor
- 3 Screws


#### TENDER BODY

- 6 Plastic Parts
- 4 Wire Handrails

#### TENDER CHASSIS

- 2 Wire Hand Rails
- 1 Metal Coupler Spring
- 1 Metal Brake Line
- 2 Metal Plates
- 5 Screws
- 4 Metal Axles
- 8 Metal Wheels
- 4 Plastic Wheel Insulators
- 1 Circuit Board
- 1 Decoder/Sound Board
- 1 Speaker

**TOTAL PARTS = 273** 





E-Z APP® TOUCH-SCREEN



## Scout Special with E-Z App® Train Control

an E-Z Track set with E-Z Mate couplers

Item No. 01503 . Suggested price: \$349.00



Bachmann salutes the Boy Scouts of America with the E-ZApp\*equipped Scout Special. Enjoy wireless touch-screen control of this ready-to-run set through your smart device\* and the FREE E-Z App download. Wearing its red, white, and blue color scheme and classic artwork with pride, the Scout Special uses the latest Bluetooth® technology for a fun railroading adventure. Be prepared for touch-screen train control with the Boy Scouts of America and Bachmann Trains!

#### This E-Z App "-equipped train set features:

- · E-Z App -equipped F7-A diesel with touchscreen wireless control and operating headlight
- · 40' box car with Norman Rockwell and Joseph Csatari illustrations
- · 40' quad hopper with BSA Railroad Merit Badge design
- · illustrated instructions
- 56" x 38" oval of snap-fit nickel silver E-Z Track\* including 12 pieces of curved track, 3 pieces of straight track, and I plug-in terminal rerailer
- · wall power pack





## A BREAKTHROUGH IN TRAIN CONTROL! E-Z APP® TOUCH-SCREEN TRAIN CONTROL FROM YOUR SMART DEVICE

Enjoy wireless touch-screen control of *E-Z App\**-equipped trains through your Android\* or *Bluctooth\** 4-supported Apple\* smart device. Now you can have speed, direction, lighting, and sound control at your fingertips using your smart device and the FREE *E-Z App\** download. Get ready for wireless touch-screen control with Bachmann's *E-Z App\**!

#### Features of E-Z App Touch-Screen Train Control include:

- wireless control with any Android™ device (running Android™ 4.3 or newer) or Bluetooth® 4-supported iPhone®, iPad®, or iOS device (includes iPhone® 4s, 5, 5c, 5s, 6, and 6 Plus; iPad Air® and iPad mini™, 3rd and 4th generations; and iPod touch® 5 or newer)
- · operates from up to 100 feet away with Bluetooth Smart technology
- · realistic, dynamic engine sound broadcast through your smart device
- · requires 16 volt DC or DCC track power for operation
- ready to launch and use instantly after downloading the FREE Bachmann E-Z App<sup>®</sup> from the Apple App Store™ or Google Play™ store.
- \* no configuration or additional equipment required



Boy Scouts of Ametica<sup>®</sup>, the Corporate Emblem, Jambonee<sup>®</sup>, Merit Badge Designs and Prepared. For Life.<sup>®</sup> are either register trademasks or trademasks of the Boy Scouts of America in the United States and/or other countries. Manufactured under Items from the Boy Scouts of America. All rights reserved.

OFFICIALLY



## Blue Lightning Train Set with E-Z App® Train Control

un E-Z Tracks set with E-Z Mates couplers

Item No. 01501 • Suggested price: \$315.00





Enjoy touch-screen control of the E-Z App®-equipped Blue Lightning train set through your Android™ or Apple smart device®. Now you can have speed, direction, lighting, and sound control at your fingertips using your smart device and our FREE E-Z App® download. Touch-screen wireless train control technology is available in a flash with the ready-to-run Blue Lightning set!



#### This E-Z App"-equipped train set features:

- E-Z App\*-equipped FT diesel locomotive with touch-screen wireless control and operating headlight
- . 40' box car
- · gondola
- · off-center caboose

- 56" x 38" oval of snap-fit nickel silver E-Z Track<sup>®</sup> including 12 pieces of curved track, 3 pieces of straight track, and 1 plug-in terminal rerailer
- · wall power pack
- · illustrated instructions



\*See the previous page for more details.

## Blue Star Train Set with E-Z App® Train Control

an E-Z Track" set with E-Z Mate" couplers

Item No. 01502 • Suggest price: \$355.00

Introducing our first train set with an E-ZApp\*-equipped steam locomotive, Enjoy wireless touch-screen control of the E-ZApp\*-equipped Blue Star train set through your smart device\*. Now you can have speed, direction, lighting, and sound control at your fingertips using your smart device and the FREE E-ZApp\* download.

## TOUCH-SCREEN TRAIN CONTROL

#### This E-Z App"-equipped train set features:

- E-Z App\*-equipped Alco 2-6-0 steam locomotive with touch-screen wireless control and operating headlight
- · old-time tank car
- old-time gondola
- · old-time combine

- 56" x 38" oval of snap-fit nickel silver E-Z Track\* including 12 pieces of curved track, 3 pieces of straight track, and 1 plug-in terminal rerailer
- · wall power pack
- · illustrated instructions



<sup>\*</sup>See the previous page for more details.

#### E-Z APP® TOUCH-SCREEN TRAIN CONTROL

















#### E-Z APP® TOUCH-SCREEN TRAIN CONTROL

### ALCO 2-6-0 LOCOMOTIVE with E-Z APP<sup>1</sup> TRAIN CONTROL

Performs best on 18" radius curves or greater.

Suggested price: \$249.00 each







NEW YORK CENTRAL® #1910 Item No. 57801



PRR #3236 Item No. 57802



L&N #549 Item No. 57804



Item No. 57803



UNION PACIFIC® #41 Item No. 57805

#### FT LOCOMOTIVE with E-Z APP® TRAIN CONTROL

Performs best on 18" radius curves or greater.

Suggested price: \$219.00 each



VIDEO



SANTA FE #163 (war bonnet) Item No. 68901



NEW YORK CENTRAL® #1600 (lightning stripe) Item No. 68902





LACKAWANNA #604 Item No. 68903



SOUTHERN #6100 Item No. 68904



WESTERN PACIFIC™ #901 (green & yellow) Item No. 68905

#### E-Z APP® TOUCH-SCREEN TRAIN CONTROL



EMD GP35 DIESEL with E-Z APP® TRAIN CONTROL

Performs best on 18" radius curves or greater.

Suggested price: \$239.00 each









BNSF #2520 Item No. 68801



PRR #2252 Item No. 68802



**GREAT NORTHERN #3021** Item No. 68803



RIO GRANDE® #3044 Item No. 68804



CANADIAN NATIONAL #4000 Item No. 68805

ALCO RS-3 DIESEL LOCOMOTIVE with E-Z APP® TRAIN CONTROL

Performs best on 18" radius curves or greater.

Suggested price: \$239.00 each



PRR #8605 Item No. 68601



RIO GRANDE® #5202 Item No. 68602





BOSTON & MAINE #1508 - McGINNIS Item No. 68604





SANTA FE #2099 Item No. 68605



## Track and Road PlayTape®



Bachmann's Train Track and Road PlayTape\* lets little 3+ engineers instantly create their own play area for their kid-powered toy trains and cars. PlayTape\* sticks on any flat surface but can be easily pulled up to remove or reposition. It can be torn to any length to create track or road layouts matching a child's imagination. Bachmann's Track and Road PlayTape\* provide hours of fine that sticks!\*\*

#### Play Tape features:

- sticks to any flat surface for instant track or roadway building
- simply pull up to reposition or remove
- · no residue
- · tears to any length
- turns floors, tables, and carpets into places for fun
- perfect for 3+ toy trains and cars
- · made in the USA

Thomas & Friends™ Track PlayTape® is decorated with colorful Thomas & Friends™ artwork including Thomas' familiar "peep peep" whistle.



















© 2017 Gullane (Thomas) Limited.









### Whistle & Chuff Thomas!

an E-Z Track® set

Item No. 00739 • Suggested price: \$289.00

With a friendly toot of his whistle, sound-equipped Thomas the Tank Engine signals the Troublesome Trucks that it is time to go to work. Our analog sound Thomas locomotive also features moving eyes plus speed-synchronized chuff and steam exhaust sound upon stopping. As he happily peeps and puffs around the track, everyone can hear that Thomas is a Very Useful Engine!

#### This ready-to-run electric train set comes complete with:

- . Thomas the Tank Engine" with speed-activated sound and moving eyes. His analog sound system includes whistle, puffs, and steam exhaust upon stopping.
- Troublesome Truck #1 with international-style hook and loop couplers
- . Troublesome Truck #2 with international-style hook and loop couplers
- . 36" circle of snap-fit E-Z Track"
- · power pack and speed controller
- · illustrated instruction manual











Speed Controller with Plug-In Wiring



Thomas' Eyes





## Thomas with Annie & Clarabel

an E-Z Tracke set

Item No. 00642 • Suggested price: \$175.00

Thomas and his loyal coaches Annie and Clarabel are carrying a number of very important passengers, and you're invited to join in their adventures! This HO scale electric train set is the perfect way to begin your *Thomas & Friends*<sup>TM</sup> collection.

#### This ready-to-run train set includes:

- Thomas the Tank Engine™ with moving eyes
- Annie coach with international-style hook and loop couplers
- Clarabel coach with international-style hook and loop couplers
- 36" circle of snap-fit E-Z Track\* with 11 pieces of curved track and 1 curved plug-in terminal rerailer
- · power pack and speed controller
- · illustrated instruction manual









## Emily's Passenger Set

an E-Z Track® set

Item No. 00684 • Suggested price; \$225.00

Emily is a beautiful engine with shiny paintwork and gleaming brass fittings. After bravely rescuing two of her railway friends, Sir Topham Hatt rewarded Emily with a brand new pair of coaches. Now you can ride along with Emily as she proudly displays her splendid passenger cars to all of Sodor.

#### This ready-to-run train set includes:


- · Emily locomotive with moving eyes
- Emily's Coach with international-style hook and loop couplers
- Emily's Brake Coach with international-style hook and loop couplers
- 47" x 38" oval of snap-fit E-Z Track\* with 12 pieces of curved track, 1 piece of straight track, and 1 straight plug-in terminal rerailer
- · power pack and speed controller
- · illustrated instruction manual















## Thomas' Christmas Express

an E-Z Tracke set

Item No. 00721 • Suggested price: \$235.00

Sporting a merry hat and equipped with a snowplow, Thomas is ready to brave the winter weather to make sure the Christmas tree and important cargo arrive on time for the Island of Sodor holiday party. The festive *Thomas' Christmas Express* will deliver Yuletide fun to children of all ages!

## 56" x 38" Oval

#### This ready-to-run train set includes:

- Thomas the Tank Engine™ with plow, holiday hat, and moving eyes
- Open Wagon with decorated tree and international-style hook and loop couplers
- Flat Car with Crated Load and international-style hook and loop couplers
- "Merry Christmas" Ventilated Van with international-style hook and loop couplers
- 56" x 38" oval of snap-fit E-Z Track\* with 12 pieces of curved track, 3 pieces of straight track, and 1 straight plug-in terminal rerailer
- · power pack and speed controller
- · illustrated instruction manual



## Deluxe Thomas & Friends™ Special

an E-Z Track® set

Item No. 00644 • Suggested price: \$219.00

Thomas the Tank Engine™ and his coaches
Annie and Clarabel have started on a magical journey
across the Island of Sodor. Back at the station, Sir Topham
Hatt sends Harold the Helicopter and Bertie the Bus to
keep an eye on Thomas to make sure he arrives on time.
With our Deluxe Thomas & Friends™ Special set,
you can relive the stories seen in the Thomas & Friends™
books, television shows, videos and feature films, or create
your own railway adventures.

#### This ready-to-run train set includes:

- Thomas the Tank Engine™ with moving eyes
- Annie coach with international-style hook and loop couplers
- Clarabel coach with international-style hook and loop couplers
- · Bertie the Bus
- . Harold the Helicopter
- · Sir Topham Hatt figure



Thomas' Eyes Move Side to Side



Speed Controller with Plus-In Wiring

- 56" x 38" oval of snap-fit E-Z Track\* with 12 pieces of curved track, 3 pieces of straight track, and 1 straight plug-in terminal rerailer
- · power pack and speed controller
- · illustrated instruction manual











Thomas' Eyes Move Side to Side







#### HO SCALE THOMAS & FRIENDS™ SEPARATE-SALE

Now you can hear Thomas' steam sounds! With an analog sound system including whistle, puffs, and steam exhaust upon stopping, this sound-equipped Thomas brings to life the sights and sounds of the Island of Sodor.



THOMAS the TANK ENGINE™ with SPEED-ACTIVATED ANALOG SOUND (with moving eyes)

Item No. 58701 • Suggested price: \$129.00 Performs best on 15" radius curves or greater.



In honor of the 70th birthday of Thomas the Tank Engine™, we offer this "Celebration Thomas" with colorful banners and a specialedition metallic paint finish. Thomas is dressed and ready for his party!



CELEBRATION THOMAS

(with moving eyes) Item No. 58740 • Suggested price: \$85.00 Performs best on 15" radius curves or greater.



THOMAS the TANK ENGINE™ (with moving eyes)

Item No. 58741 • Suggested price: \$85.00 Performs best on 15" radius curves or greater.



PERCY the SMALL ENGINE

(with moving eyes) Item No. 58742 • Suggested price: \$85.00 Performs best on 15" radius curves or greater.



JAMES the RED ENGINE

(with moving eyes) Item No. 58743 • Suggested price: \$105.00 Performs best on 18" radius curves or greater.



GORDON the EXPRESS ENGINE (with moving eyes)

Item No. 58744 • Suggested price: \$139.00 Performs best on 18" radius curves or greater.



HENRY the GREEN ENGINE

(with moving eyes) Item No. 58745 • Suggested price: \$129.00 Performs best on 18" radius curves or greater.



EDWARD

(with moving eyes) Item No. 58746 • Suggested price: \$129.00 Performs best on 18" radius curves or greater.



TOBY the TRAM ENGINE

(with moving eyes) Item No. 58747 • Suggested price: \$87,00 Performs best on 15" radius curves or greater.





EMILY (with moving eyes) Item No. 58748 • Suggested price: \$119.00 Performs best on 18" radius curves or greater.



(with moving eyes) Item No. 58749 • Suggested price: \$149.00 Performs best on 18" radius curves or greater.



MAVIS (with moving eyes) Item No. 58801 • Suggested price: \$85.00 Performs best on 15" radius curves or greater.



DIESEL (with moving eyes) Item No. 58802 • Suggested price: \$110.00 Performs best on 15" radius curves or greater.



BILL (with moving eyes) Item No. 58805 • Suggested price: \$99.00 Performs best on 15" radius curves or greater.



BEN (with moving eyes) Item No. 58806 • Suggested price: \$99.00 Performs best on 15" radius curves or greater.



(with moving eyes)
Item No. 58807 • Suggested price: \$115.00 Performs best on 18" radius curves or greater.



(with moving eyes) Item No. 58808 • Suggested price: \$115.00 Performs best on 18" radius curves or greater.



(with moving eyes) Item No. 58810 • Suggested price: \$115.00 Performs best on 18" radius curves or greater.



IRON 'ARRY (with moving eyes) Item No. 58812 • Suggested price: \$119.00 Performs best on 15" radius curves or greater.



IRON BERT (with moving eyes) Item No. 58813 • Suggested price: \$119.00 Performs best on 15" radius curves or greater.





OLIVER
(with moving eyes)

Item No. 58815 • Suggested price: \$115.00
Performs best on 18" radius curves or greater.



ROSIE
(with moving eye; illustration shown)
Item No. 58816 • Suggested price: \$119.00
Performs best on 18" radius curves or greater.



PAXTON
(with moving eyes; illustration shown)
Item No. 58817 • price to be announced
Performs best on 15" radius curves or greater.



RED COACH Item No. 76038 • Suggested price: \$37.00



RED BRAKE COACH Item No. 76039 • Suggested price: \$37.00



MAIL CAR - RED Item No. 76040 • Suggested price: \$35.00



SPENCER'S SPECIAL COACH Item No. 76041 • Suggested price: \$62.00



EMILY'S COACH Item No. 76042 • Suggested price: \$28.00



EMILY'S BRAKE COACH Item No. 76043 • Suggested price: \$28.00



ANNIE COACH Item No. 76044 • Suggested price: \$28.00



CLARABEL COACH Item No. 76045 • Suggested price: \$28.00





VENTILATED VAN - GREAT WESTERN (illustration shown) Item No. 77011 • Price to be announced



VENTILATED VAN - SODOR FRUIT & VEGETABLE CO.
(illustration shown)
Item No. 77012 • Price to be announced



McCOLL'S CATTLE WAGON (illustration shown)

Item No. 77013 • Price to be announced



SODOR SALT WAGON Item No. 77014 • Suggested price: \$31.00



TROUBLESOME TRUCK #5
Item No. 77015 • Suggested price: \$31.00



GWR CATTLE WAGON Item No. 77016 • Suggested price: \$28.00



REFRIGERATOR CAR - LIVE LOBSTERS Item No. 77017 • Suggested price: \$35.00



MAIL CAR - GREEN Item No. 77018 • Suggested price: \$33.00



TOAD Item No. 77019 • Suggested price: \$37.00



TROUBLESOME TRUCK #4

Item No. 77020 • Suggested price: \$25,00



ICE CREAM WAGON Item No. 77021 • Suggested price: \$32.00



TROUBLESOME TRUCK #3 Item No. 77025 • Suggested price; \$25.00





VENTILATED VAN Item No. 77026 • Suggested price: \$31.00



HENRIETTA Item No. 77028 • Suggested price: \$31.00



COAL WAGON with LOAD Item No. 77029 • Suggested price: \$35.00



CREAM TANKER Item No. 77032 • Suggested price: \$35.00



RASPBERRY SYRUP TANKER Item No. 77033 • Suggested price; \$35.00



OPEN WAGON - RED Item No. 77037 • Suggested price: \$31.00



OIL TANK Item No. 77038 • Suggested price: \$32.00



SODOR FUEL TANK Item No. 77039 • Suggested price: \$32,00



S. C. RUFFEY Item No. 77041 • Suggested price: \$31.00



OPEN WAGON - BLUE Item No. 77042 • Suggested price: \$31.00



CARGO CAR Item No. 77043 • Suggested price: \$31.00



BRAKE VAN Item No. 77045 • Suggested price: \$31.00



TROUBLESOME TRUCK #1 Item No. 77046 • Suggested price: \$25.00



TROUBLESOME TRUCK #2
Item No. 77047 • Suggested price: \$25.00



TIDMOUTH MILK TANK Item No. 77048 • Suggested price: \$32.00



#### Thomas & Friends™ Narrow Gauge (runs on N Scale track)



Narrow Gauge Thomas & Friends™ products are HO models that operate on N scale track. Running from the main line at Crovan's Gate to the Blue Mountain slate quarry, the Narrow Gauge Skarloey Railway provides important transport for Sodor Mining. As the respected leader of the quarry line, our Skarloey engine is a great start for your Narrow Gauge Railway. New for 2017 is a diesel locomotive, Rusty, and three slate wagons.



NARROW GAUGE SKARLOEY (die-cast construction) Item No. 58601 • Suggested price: \$149.00 Performs best on 11.25" radius curves or greater.



NARROW GAUGE RHENEAS (die-cast construction; illustration shown) Item No. 58602 • Suggested price: \$149.00 Performs best on 11.25 radius curves or greater.



NARROW GAUGE RUSTY (die-cast construction; illustration shown) Item No. 58603 . Price to be announced Performs best on 11.25" radius curves or greater.

#### THOMAS & FRIENDS™ NARROW GAUGE ROLLING STOCK (runs on N Scale track)





NARROW GAUGE OPEN WAGON (with international-style hook and loop couplers) Item No. 77201 . Suggested price: \$63.00



NARROW GAUGE BOX VAN - BLUE (with international-style hook and loop couplers) Item No. 77202 • Suggested price: \$63.00



NARROW GAUGE BOX VAN - RED (with international-style hook and loop couplers) Item No. 77203 . Suggested price: \$63.00



NARROW GAUGE SLATE WAGON with LOAD (with removable load and international-style hook and loop couplers) Item No. 77301 • Suggested price: \$30.00



NARROW GAUGE SLATE WAGON with LOAD #101 (with removable load and international-style hook and loop couplers) Item No. 77302 . Suggested price: \$30.00



SLATE WAGON with LOAD #164 (with removable load and international-style book and loop couplers) Item No. 77303 . Suggested price: \$30.00



#### THOMAS & FRIENDS™ ACCESSORIES



JEREMY Item No. 42440 • Suggested price: \$35.00



HAROLD the HELICOPTER Item No. 42441 Suggested price: \$25.00



BERTIE the BUS Item No. 42442 Suggested price: \$25.00



SIR TOPHAM HATT (3" H) Item No. 42443 Suggested price: \$15.00



CRANKY the CRANE (Manually operated crame swivels 360" with independently adjustable book and boom.) Item No. 42444 Suggested price: \$52.00



CONDUCTOR (3¼" H) Item No. 42445 Suggested price: \$18.00



TERENCE the TRACTOR Item No. 42447 Suggested price: \$35.00



FARMER McCOLL (33%" H) Item No. 42448 Suggested price: \$17.00



SWITCH TOWER Item No. 45237 • Suggested price: \$49.00



LIGHTHOUSE with BLINKING LED LIGHT (requires AC accessory power for operation) Item No. 45240 Suggested price: \$95.00



OPERATING WINDMILL (requires AC accessory power for operation) Item No. 45241 Suggested price: \$119.00



ROUND WATER TOWER Item No. 45242 Suggested price: \$17.50



WATER TOWER Item No. 45243 Suggested price: \$20.00



# Tidmouth Sheds with Manually Operated Turntable

Item No. 45236 . Suggested price: \$265.00

Now you can give your Thomas & Friends™ standard gauge HO scale locomotives a place of their own after a full day's work on the Island of Sodor. Five bays and a manually operated turntable keep engines ready for new and exciting adventures! Tidmouth Sheds can be expanded to include up to twelve stalls by using the Tidmouth Sheds Expansion Pack (Item No. 45238).







#### TIDMOUTH SHEDS EXPANSION PACK

Item No. 45238 • Suggested price: \$53.00

Use this expansion pack to add an engine shed to Tidmouth Sheds (Item No. 45236).



# **Knapford Station**

Item No. 45239 . Suggested price: \$175.00

Includes three platforms; two or more kits can be combined to create larger station configurations.

> Measures approximately 10.5" wide x 26" long x 6.25" high when assembled.





#### HO SCALE THOMAS & FRIENDS™ RESIN BUILDINGS





BLACK LOCH FOLLY 3½" H x 2" Diameter; Steps, ¾" W Item No. 35902 • Suggested price: \$31.00



SIGNAL BOX 51/2" W x 21/4" D x 31/2" H Item No. 35903 • Suggested price: \$45.00



BRENDAM WAREHOUSE 18" W x 53%" D x 434" H Item No. 35904 • Suggested price; \$119.00



ENGINE SHED 10½" W x 3" D x 5" H Item No. 35905 • Suggested price: \$129.00



TRACKSIDE STATION 23/2" W x 13/4" D x 17/8" H Item No. 35906 • Suggested price: \$39.00



CORRUGATED HUT 55%" W x 2½" D x 1½" H Item No. 35907 • Suggested price: \$42.00



STORAGE SHED 4½" W x 1¾" D x 1¾" H Item No. 35908 • Suggested price: \$47.00

#### HOOK-AND-LOOP COUPLERS (3 pairs per pack)

Item No. 78979 • Suggested price: \$13.00

These couplers are compatible with many of our *Thomas & Friends* products and many European prototype models.







#### RINGLING BROS, and BARNUM & BAILEY™ SEPARATE SALE



F7-A LOCOMOTIVE (see Diesel Locomotives section for more information) Item No. 63711 . Suggested price: \$109.00



OPEN-SIDED EXCURSION CAR with SEATS #142 Item No. 16602 . Suggested price: \$47.00



TIGER BOX CAR #17 Item No. 16604 . Suggested price: \$37.00



FLAT CAR with CRATE LOAD #122 - BLUE Item No. 16606 . Suggested price: \$42.00



OLD-TIME BAGGAGE CAR with ROUNDED-END CLERESTORY ROOF Item No. 16610 • Suggested price: \$35.00





COACH #75 Item No. 16601 \* Suggested price: \$41.00



GONDOLA #120 Irem No. 16603 . Suggested price: \$32.00



FLAT CAR with CRATE LOAD #119 - YELLOW Item No. 16605 . Suggested price: \$42,00



ELEPHANT STOCK CAR #22 Item No. 16607 • Suggested price: \$33.00

© Feld Entertainment, RINGLING BROS, AND BARNUM &: BAILEY and THE GREATEST SHOW ON EARTH are trademarks of and are used under license from Ringling Bros.-Barnum & Bailey Combined Shows, Inc. All rights reserved, www.Ringling.com

>>>>>



### Ringmaster

an E-Z Tracko set with E-Z Maten couplers

Item No. 00714 • Suggested price: \$279.00

Audience and performers, musicians and animals, all listen to the command of his voice. It's the ringmaster who directs the action in the circus ring. Our Ringmaster ready-to-run train set will command your attention and let you know the Ringling Bros. and Barnum & Bailey. Circus is coming to town!

#### This ready-to-run train set includes:

- Ringling Bros. and Barnum & Bailey™ 0-6-0 locomotive and tender with operating headlight
- · performers' car
- · water tank car
- · horse stock car
- bobber caboose
- · body-mounted E-Z Mate couplers



- 47" x 38" oval of snap-fit E-Z Track\* including 12 pieces of curved track, 1 piece of straight track, and 1 plug-in terminal rerailer
- power pack and speed controller
- · illustrated instruction manual



### A Norman Rockwell Christmas

an E-Z Track set with E-Z Mate couplers

Item No. 00741 . Suggested price: \$299.00

A festive tribute to America's beloved artist, our Norman Rockwell Christmas train set displays four classic Rockwell holiday illustrations. From Santa fulfilling a child's wish to a father and son bringing home the tree, each heart-warming scene is charmingly detailed. An instant classic for around the tree, the ready-to-run Norman Rockwell Christmas train set is sure to delight the whole family this Christmas...and for many holidays to come.

- 0-6-0 steam locomotive with operating headlight and tender
- quad hopper
- box car
- · bobber caboose
- 47" x 38" oval of snap-fit E-Z Truck\* including 12 pieces of curved track, 1 piece of straight track and 1 plug-in terminal rerailer
- · power pack and speed controller
- · illustrated instruction manual

















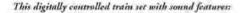


# Echo Valley Express with Digital Sound

an E-Z Tracko set with E-Z Mate couplers

Item No. 00825 . Suggested price: \$365.00

A whistle echoes through the walls of a deep valley as you hear the unmistakable chuffing of a classic steam locomotive approaching. The Echo Valley Express is steaming ahead with carloads of coal to fuel America's hungry furnaces. It features a DCC sound-equipped Alco 2-6-0 with a steam sound package that includes authentic prototypical chuff, short and long whistles, bell, air compressor, and blower—all in polyphonic 16-bit sound that you control with our E-Z Command\* digital control system.



- DCC sound-equipped Alco 2-6-0 steam locomorive with tender and operating headlight
- · gondola
- · quad hopper







- off-center caboose
- E-Z Command<sup>®</sup> Control Center with wall pack and speed controller
- body-mounted E-Z Mate\* couplers
- 56" x 38" oval of snap-fit nickel silver E-Z Track\* including 12 pieces of curved track, 3 pieces of straight track, and 1 plug-in terminal rerailer
- · illustrated instruction manual

# Thunder Chief with Digital Sound

un E-Z Track\* set with E-Z Mate\* couplers

Item No. 00826 . Suggested price: \$365.00

With the roar of its mighty motor and a blast of its horn, the Thunder Chief announces its arrival. Commanding the attention of one and all, there is no missing the excitement of the Thunder Chief storming into the station. This set features a DCC sound-equipped F7-A locomotive with a diesel sound package that includes prototypical prime mover, 3 air horns, and bell-all in polyphonic 16-bit sound that you control with our E-Z Command\*\* digital control system.

#### This digitally controlled train set with sound features:

- DCC sound-equipped F7-A diesel locomotive with operating headlight
- 40' box car
- three-dome tank car








- off-center caboose
- E-Z Command® Control Center with wall pack and speed controller
- · body-mounted E-Z Mate\* couplers
- 56" x 38" oval of snap-fit nickel silver E-Z Track\* including 12 pieces of curved track, 3 pieces of straight track, and 1 plug-in terminal rerailer
- · illustrated instruction manual









# Digital Commander

an E-Z Track\* set with E-Z Mate\* couplers

Item No. 00501 • Suggested price: \$429.00





The Digital Commander has everything you need to get started in digital model railroading in one ready-to-run set! It includes our exclusive, easy-to-use E-Z Commander digital system that lets you independently control the speed, direction, and lighting of two decoder-equipped locomotives. Take control of your own freight rail empire with the Digital Commander!

#### This digitally controlled train set features:

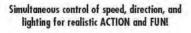
- · DCC-equipped EMD GP40 locomotive with operating headlight
- · DCC-equipped EMD FT-A locomotive with operating headlight
- · plug-door box car
- · open quad hopper
- wide-vision caboose
- · E-Z Command \* Control Center with wall pack and plug-in wiring
- · body-mounted E-Z Mate\* couplers
- 56" x 38" oval of nickel silver E-Z Track®, including 12 pieces curved track, 4 pieces straight track, 1 terminal rerailer, 1 manual turnout – left, under-track magnet with brakeman figure, and 1 Hayes bumper
- DVD-format E-Z Command o instruction video
- · illustrated instruction manual















### Acela Express Set

an E-Z Tracks set

Item No. 01204 · Suggested price: \$529.00

The high-speed passenger train that revolutionized rail travel comes to layouts everywhere courtesy of Bachmann Industries. As an official Amtrak licensee of the Acela Express\* train, we're proud to present this DCC-equipped model in our award-winning Spectrum\* line. Our Acela Express\* features the latest in technology and tool making, and its powerful locomotive can reach scale speeds of 150 mph or more. The Acela Express\* set comes complete with dual locomotives (one powered, one non-powered), a first class passenger car, business class passenger car, and Café Acela car. Also included are a 22" radius, 81" x 45" nickel silver E-Z Track\* oval, power pack and speed controller, and DVD-format video with assembly instructions.





#### Locomotive features:

- · DCC-equipped for speed, direction, and lighting
- · interior selector switch for choice
- between rail and pantograph operation
- · die-cast gear towers and chassis
- · precision motor
- · working directional headlights, ditch lights, and markers
- · operating doors







### Canyon Chief

an E-Z Track" set with E-Z Mate" couplers

Irem No. 00740 . Suggested price: \$142.00

Navigating with ease past the deep gorges and steep mesas of the Southwest landscape is the Canyon Chief. Commanded by a Santa Fe EMD F7 in the iconic "war bonnet" paint scheme, the unyielding Canyon Chief always delivers its freight load on time.

- · F7 diesel locomotive with operating headlight
- · three-dome tank car
- · gondola
- wide-vision caboose
- 36" circle of snap-fit E-Z Track®, including 11 pieces curved track and 1 curved plug-in terminal rerailer
- · power pack and speed controller
- · illustrated instruction manual









- · blackened RP25 wheels
- photo-etched, blackened brass inserts on air ducts
- · finescale interior detail, including passenger seats and tables







### The General

an E-Z Track\* set with E-Z Mate\* couplers

Item No. 00736 • Suggested price; \$299.00

The Civil War's famous Great Locomotive Chase. commemorated in a movie of the same name, comes to life with The General train set! On April 12, 1862, James J. Andrew and a group of Union raiders commandeered the South's American 4-4-0, named The General, from the Western & Atlantic Railroad. Their daring plan was to sabotage rebel railroad lines deep behind enemy lines. An alert W&ARR conductor, William Fuller, noticed the locomotive moving and with two fellow employees was soon in hot pursuit through the mountains of Northern Georgia. They followed The General on foot until they were able to commandeer another locomotive, "The Texas," to continue the chase, After many stops to uproot track and cut telegraph lines. The General ran out of wood fuel and water and was abandoned. Andrew's Raiders were later captured outside Chattanooga, Some were able to escape from jail, but eight were hung as spies. The youngest of the Raiders, 19-year-old Jacob Parrort, was the first soldier awarded the Medal of Honor by Secretary of War Stanton. The General train set lets you experience all the excitement of this historic adventure and comes complete with:





- 4-4-0 American locomotive with operating headlight and tender
- · old-time box car
- old-time gondola
- · old-time combine
- quartermaster and telegraph office building
- 56" x 38" oval of snap-fit E-Z Track\* including 12 pieces of curved track, 3 pieces of straight track, and 1 plug-in terminal rerailer
- · power pack and speed controller
- · illustrated instruction manual

# McKinley Explorer

an E-Z Track" set with E-Z Mate" couplers

Item No. 00743 . Suggested price: \$279.00

Treating passengers to breathtaking views of the Alaskan wilderness in special vista-dome cars is the McKinley Explorer. The modern version of the McKinley Explorer features models of bi-level dome dining-lounge cars. At 18 feet 2 inches tall and 89 feet long, these cars manufactured by the Colorado Railcar Company are the largest dome cars ever built.

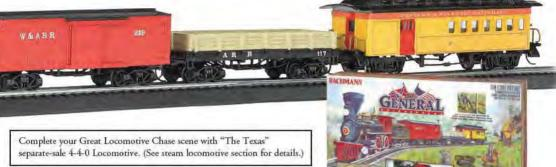
- EMD GP40 locomotive with directional headlights
- two 89' Colorado Railcar full-dome passenger cars (the Knik and Kenai, both named after Alaskan Rivers)
- · body-mounted E-Z Mare\* couplers
- 63" x 45" oval of snap-fit E-Z Truck\* including 16 pieces of 22" radius curved track, 3 pieces straight track, and 1 curved plug-in terminal rerailer
- · power pack and speed controller
- · illustrated instruction manual



















### Coastliner

an E-Z Track" set with E-Z Mate couplers

Item No. 00734 · Suggested price: \$205.00

From southern seashores to northern ports, rail transport keeps freight moving and American factories humming. With its distinctive engine and cars displaying the classic CSX\* paint schemes, the Coastliner is proud to ride the busy rails of the Eastern seaboard.

#### This ready-to-run train set includes:

- EMD GP40 diesel locomotive with operating headlight
- · two flat cars with container loads
- · wide-vision caboose
- body-mounted E-Z Mate\* couplers
- 36" circle of snap-fit E-Z Track\*, including 11 pieces curved track and 1 curved plug-in terminal rerailer
- · power pack and speed controller
- · illustrated instruction manual





### Harvest Express

an E-Z Track\* set with E-Z Mate\* couplers

Item No. 00735 . Suggested price: \$245.00

Streaking through the golden wheat fields of central Canada is the *Harvest Express*. As it hauls colorful hoppers bursting with grain, its powerful EMD GP40 engine ensures a bountiful harvest is swiftly delivered across the vast Canadian landscape.

- EMD GP40 diesel locomotive with operating headlight
- three Canadian 4-bay cylindrical grain hoppers
- · body-mounted E-Z Mate\* couplers
- 47" x 38" oval of snap-fit E-Z Track<sup>e</sup> including 12 pieces of curved track, 1 piece of straight track, and 1 plug-in terminal rerailer
- · power pack and speed controller
- · illustrated instruction manual





























# Jingle Bell Express

an E-Z Track" set with E-Z Mate couplers

Irem No. 00724 . Suggested price: \$245.00

The Jingle Bell Express rushes last-minute wishes from the North Pole to homes around the world. Decked out in red and green and carrying a sweet cargo of holiday treats, the Jingle Bell Express will deliver merry dreams around your Christmas tree for years to come.

#### This ready-to-run train set includes:

- 0-6-0 steam locomotive with operating headlight and coal tender
- · single-dome tank car
- · box car
- quad hopper
- off-center caboose
- · body-mounted E-Z Mate\* couplers
- 47" x 38" oval of snap-fit E-Z Track<sup>a</sup>, including 12 pieces of curved track,
   1 piece of straight track, and 1 plug-in terminal rerailer
- · power pack and speed controller
- · illustrated instruction manual







### Pacific Flyer

an E-Z Tracke set with E-Z Mate couplers

Item No. 00692 • Suggested price: \$152.00

Assembly and breakdown of trains in the railway yard is tough work, but this 0-6-0 steam switcher is ready to get the job done. Assemble your consist, clear the yard and move your freight to its final destination with the Pacific Flyer!

- 0-6-0 steam locomotive with operating headlight and tender
- · gondola
- · box car
- · off-center caboose
- · body-mounted E-Z Mate couplers
- 36" circle of snap-fit E-Z Track\* including 11 pieces of curved track and 1 curved plug-in terminal rerailer
- power pack and speed controller
- · illustrated instruction manual



















### Thoroughbred

an E-Z Track® set with E-Z Mate® couplers

Item No. 00691 . Suggested price: \$142.00

Wheels rumble like the pounding of hooves as this iron horse rounds the bend. Hauling freight with the ease and grace of a champion, the *Thoroughbred* delivers fun and adventure to your stable of trains.

#### This ready-to-run train set includes:

- F7 diesel locomotive with operating headlight
- · open quad hopper
- gondola
- wide-vision caboose
- · body-mounted E-Z Mate\* couplers
- 47" x 38" oval of snap-fit E-Z Track\* including 12 pieces of curved track, 1 piece of straight track, and 1 plug-in terminal rerailer
- power pack and speed controller
- · illustrated instruction manual







# Durango & Silverton

an E-Z Track" set with E-Z Matea couplers

Item No. 00710 . Suggested price: \$299.00

Built originally as a mining line, the scenic value of the Durango & Silverton was quickly recognized in passenger service. After surviving natural disasters, wars, and financial instability, a determined staff (and starring roles in several Hollywood movies) promoted the tourism that ensures the line's survival to this day. Now recognized as a National Historic Landmark and a National Historic Civil Engineering Landmark, the Durango & Silverton continues to provide year-round tourist service. Our Durango & Silverton passenger set comes complete with:







- · DCC-ready 2-8-0 locomorive and tender with operating headlight
- factory-installed 8-pin socket for DCC decoder installation of your choice
- open excursion car
- · old-time combine
- · old-time coach
- 47" x 38" oval of snap-fit E-Z Track\* including 12 pieces of curved track, 1 piece of straight track, and 1 plug-in terminal rerailer
- · power pack and speed controller
- · illustrated instruction manual

















### Liberty Bell Special

an E-Z Track set with E-Z Mate couplers

Item No. 00711 . Suggested price: \$279.00

This Liberty Bell Special train set celebrates our cherished Liberty Bell's historic train travels. The Bell's first rail trip in 1885 was to New Orleans for the World's Industrial Cotton Exposition while one of its last trips was to the 1915 Panama-Pacific Exposition in San Francisco. Specially modified Pennsylvania Railroad flatcars were used to carry the 2,080-pound Bell in its wide-ranging travels. The visits to nearly 400 cities and towns over a 32-year span drew huge cheering crowds and special celebrations that often included music, parades, and military salutes. We are proud to present the Liberty Bell Special, and through railroading, let you share in the Bell's rich history.



#### This ready-to-run train set includes:

- 2-6-0 steam locomotive and tender with operating headlight
- 1860-1880 combine "Philadelphia"
- 1860-1880 coach "Boston"
- · flat car with Liberty Bell and flags
- 47" x 38" oval of snap-fit E-Z Track\* including 12 pieces of curved track, 1 piece of straight track, and 1 plug-in terminal rerailer
- · power pack and speed controller
- illustrated instruction manual



### Chattanooga

an E-Z Tracko set with E-Z Mateo couplers

Item No. 00626 • Suggested price: \$245.00

Capturing all the energy and excitement of train travel is the *Chattanuoga*. Named for the famous Nashville, Chattanuoga & St. Louis Railroad, this 155-piece set includes all the miniature people, buildings, and structures you'll need to recreate the romance of the steam era.

- 0-6-0 steam locomotive and tender with operating smoke and headlight
- · plug-door box car
- · open quad hopper
- · single-dome tank car



- · off-center caboose
- · body-mounted E-Z Mate couplers
- 47" x 38" oval of snap-fit E-Z Track\*, including 12 pieces of curved track, 1 piece of straight track, and 1 plug-in terminal rerailer
- suburban station

- signal bridge
- 48 railroad and street signs
- 36 telephone poles
- 48 assorted figures
- · power pack and speed controller
- illustrated instruction manual




































# Rail Chief

an E-Z Track" set with E-Z Mate" couplers

Item No. 00706 • Suggested price: \$215.00

You will command the rails with our striking Rail Chief set. Complete with miniature people and a signal bridge, this 130-piece set will let you oversee your own detailed railroading empire.

- EMD GP40 diesel locomotive with operating headlight
- · open quad hopper
- · gondola
- · steel reefer
- · off-center caboose
- · body-mounted E-Z Mate couplers
- 47" x 38" oval of snap-fit E-Z Track\*, including 12 pieces curved track, 1 piece of straight track, and 1 plug-in terminal rerailer
- · signal bridge
- 36 miniature figures
- 24 telephone poles
- 48 railroad and street signs
- · power pack and speed controller
- · illustrated instruction manual











# The DeWitt

an E-Z Tracko set

Irem No. 00641 • Suggested price: \$189.00

Named after the father of the Erie Canal, the DeWitt Clinton made its maiden run on August 9, 1831. As one of the earliest steam operated carriers in America, the DeWitt Clinton is truly unique in railroading history. With its passengers riding in standard stagecoach bodies mounted on railroad wheels, the sight of the DeWitt Clinton was just as startling in 1831 as it would be today!



#### The DeWitt Clinton includes:

- DeWitt Clinton locomotive and tender (with die-cast wood load and water barrels)
- · three DeWitt Clinton coaches
- · precision motor
- · nickel silver wheels

- 47" x 38" oval of snap-fit nickel silver E-Z Track\*, including 12 pieces curved track, 1 piece of straight track, and 1 plug-in terminal rerailer
- · power pack and speed controller
- · illustrated instruction manual





### Overland Limited

an E-Z Track set with E-Z Mate couplers

Item No. 00614 . Suggested price: \$385.00

The biggest and the best for serious railroad enthusiasts. From a powerful 4-8-4 steam locomotive, to an impressive consist of nine cars, this set has it all! The Overland Limited comes complete with Bachmann's exclusive E-Z Track® snap-fit track and roadbed system, plus:

- · Union Pacific\* 4-8-4 steam locomotive and tender with operating smoke and headlight
- · grain car
- · three-dome tank car
- · flat car with logs







- · center-flow hopper
- · open quad offset hopper
- · two plug-door box cars
- · wood stock car
- · wide-vision caboose
- · body-mounted E-Z Mates couplers
- 72" x 45" oval of snap-fit E-Z Track\* with 16 pieces of 22" radius curved track, 5 pieces of straight track, and 1 plug-in terminal rerailer
- · power pack and speed controller
- · illustrated instruction manual















# USRA LIGHT PACIFIC 4-6-2 LOCOMOTIVE (DCC SOUND VALUE-EQUIPPED)

Performs best on 18" radius curves or greater.

Suggested price: \$399.00 each



The advent of heavier, longer passenger trains in the early 20th century called for a new type of steam locomotive. The 4-6-2 (or Pacific class as it came to be known) answered that call in 1901. It went on to become the predominant express passenger engine for over 40 years. Bachmann's new DCC sound-equipped 4-6-2 includes our Sound Value SoundTraxes steam package with authentic prototypical chuff, short and long whistles, bell, air pump, steam release, and blower—all in 16-bit polyphonic sound.





B&O\* #5213 Item No. 52801



NYC<sup>a</sup> #4552 Item No. 52802



SANTA FE #1385 Item No. 52803



GRAND TRUNK WESTERN #5629 Item No. 52804





#### BALDWIN 2-8-0 CONSOLIDATION LOCOMOTIVE (DCC EQUIPPED)

Performs best on 18" radius curves or greater.

Suggested price: \$239.00 each

DCC ON BOARD\* locomotives feature dual-mode digital command control decoders enabling operation with a standard DC analog power pack or any NMRA-compliant Digital Command Control system. Speed, direction, and lighting control.





**DURANGO & SILVERTON #493** Item No. 51313



SOUTHERN #722 (green) Item No. 51314



WESTERN PACIFIC™ #35 Item No. 51316



ROCK ISLAND #2123 Item No. 51317



NORFOLK & WESTERN #718 Item No. 51318



UNION PACIFIC® #619 (new roadnumber) Item No. 51319





GS64 4-8-4 & TENDER with OPERATING HEADLIGHT (DCC EQUIPPED)

Performs best on 22" radius curves or greater.

Suggested price: \$299.00



DCC ON BOARD\* locomotives feature dual-mode digital command control decoders enabling operation with a standard DC analog power pack or any NMRA-compliant Digital Command Control system. Speed, direction, and lighting control.



WESTERN PACIFIC™ #485 Item No. 50206

#### 4-8-4 LOCOMOTIVE & TENDER with OPERATING HEADLIGHT (DCC READY)

Performs best on 22" radius curves or greater.

Suggested price: \$259.00 each



UNION PACIFIC® #807 Item No. 53502



NEW YORK CENTRAL\* #6010 Item No. 53503

#### STEAM LOCOMOTIVES



GS4 4-8-4 & TENDER with OPERATING HEADLIGHT (DCC EQUIPPED)

Performs best on 22" radius curves or greater.

Suggested price: \$299.00 each

DCC ON BOARD® locomotives feature dual-mode digital command control decoders enabling operation with a standard DC analog power pack or any NMRA-compliant Digital Command Control system. Speed, direction, and lighting control.







SOUTHERN PACIFIC™ RAILFAN DAYLIGHT #4449 Item No. 50201



SOUTHERN PACIFIC™ DAYLIGHT #4446 Item No. 50202



#### 2-8-4 BERKSHIRE STEAM LOCOMOTIVE & TENDER with OPERATING HEADLIGHT (DCC SOUND VALUE-EQUIPPED)

Performs best on 22" radius curves or greater.



Suggested price: \$349.00 each

This DCC sound-equipped locomotive includes our Sound Value Sound Thise, steam package that includes authentic prototypical chuff, short and long whistles, bell, air pump, steam release, and blower – all in 16-bit polyphonic sound. Precision motor, die-cast chassis, details and tender style per prototype, brass-machined flywheel, metal handrails and stanchions, LED headlight and tender backup light, die-cast marker lights, see-through underframe, metal wheels, and E-Z Mate. Mark II couplers.





NICKEL PLATE #765 - RAILFAN VERSION Item No. 52401



CHESAPEAKE & OHIO\* KANAWHA #2718 Item No. 52402



PERE MARQUETTE #1225 Item No. 52403





NICKEL PLATE #759 Item No. 52404

CHESAPEAKE & OHIO\* KANAWHA #2705 Item No. 52405

#### STEAM LOCOMOTIVES



#### 2-8-4 BERKSHIRE STEAM LOCOMOTIVE & TENDER with OPERATING HEADLIGHT (DCC EQUIPPED)

Performs best on 22" radius curves or greater.

Suggested price: \$269.00 each

DCC ON BOARD® locomotives feature dual-mode digital command control decoders enabling operation with a standard DC analog power pack or any NMRA-compliant Digital Command Control system. Speed, direction, and lighting control.







PERE MARQUETTE #1225 Item No. 50901



PERE MARQUETTE #1218 Item No. 50902



NICKEL PLATE #765 - RAIL FAN VERSION Item No. 50906



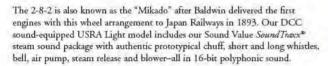
Have a question? You can "Ask the Bach Man" on our message board at www.bachmanntrains.com!



USRA LIGHT 2-8-2 STEAM LOCOMOTIVE (DCC SOUND VALUE-EQUIPPED)

Performs best on 18" radius curves or greater.

Suggested price: \$399.00 each










UNION PACIFIC® #2487 with MEDIUM TENDER Item No. 54301





BALTIMORE & OHIO\* #4508 with MEDIUM TENDER (high headlight) Item No. 54302

PENNSYLVANIA RAILROAD #9630 with MEDIUM TENDER (high headlight)







NEW YORK CENTRAL\* #6405 with MEDIUM TENDER. Item No. 54304

MAINE CENTRAL #617 with MEDIUM TENDER Item No. 54305

#### STEAM LOCOMOTIVES



USRA LIGHT 2-8-2 STEAM LOCOMOTIVE (DCC READY with NMRA 8-PIN PLUG)

Performs best on 18" radius curves or greater.

Suggested price: \$319.00 each

The 2-8-2 is also known as the "Mikado" after Baldwin delivered the first engines with this wheel arrangement to Japan Railways in 1893. Our DCC-ready USRA Light model has a factory-installed 8-pin socket for the DCC decoder installation of your choice.





PERE MARQUETTE #2378 with LONG TENDER Item No. 54401





ROCK ISLAND #2319 with MEDIUM TENDER Item No. 54402

SOUTHERN #4501 with LONG TENDER Item No. 54403





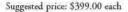
FRISCO #4027 with MEDIUM TENDER Item No. 54405

WESTERN PACIFIC™ #302 with MEDIUM TENDER Item No. 54404



BALDWIN 52" DRIVER 4-6-0 STEAM LOCOMOTIVE (DCC SOUND VALUE-EQUIPPED)

Performs best on 18" radius curves or greater.



This Baldwin Ten Wheeler is a DCC sound-equipped 52" driver version that includes our Sound Value Sound Trace\* steam sound package with authentic prototypical chuff, short and long whistles, bell, air pump, steam release and blower—all in polyphonic 16-bit sound. Die-cast chassis and E-Z Mate\* Mark II couplers.







PRR #7080 Item No. 51401





UNION PACIFIC® #1429 Item No. 51402







C&O\* #377 Item No. 51404

SANTA FE #498 Item No. 51405

#### STEAM LOCOMOTIVES



#### BALDWIN 52" DRIVER 4-6-0 STEAM LOCOMOTIVE

(DCC READY with NMRA 8-PIN PLUG)

Performs best on 18" radius curves or greater.

Suggested price: \$299.00 each

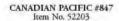
This Baldwin Ten Wheeler is a DCC-ready 52" driver version that has an 8-pin socket ready for DCC decoder installation of your choice. Die-cast chassis and E-Z Mate\* Mark II couplers.



NYC® #1238 Item No. 52201



B&O\* #1357 Item No. 52202







**TEXAS PACIFIC #316** Item No. 52205

#### MARYLAND and PENNSYLVANIA #27 Item No. 52204



Have a question? You can "Ask the Bach Man" on our message board at www.bachmanntrains.com!





Performs best on 18" radius curves or greater.

Suggested price: \$149.00 each



UNION PACIFIC® #1836 Item No. 51501



SOUTHERN Item No. 51504



PENNSYLVANIA #2761 Item No. 51522



SOUTHERN PACIFIC\*\* #1905 with VANDERBILT TENDER Item No. 51523



CANADIAN NATIONAL #613 Item No. 51524



RIO GRANDE™#74 (Flying Grande) Item No. 51526



BALTIMORE & OHIO\*#2451 Item No. 51527



#### STEAM LOCOMOTIVES



4-4-0 AMERICAN STEAM LOCOMOTIVE (DCC SOUND VALUE-EQUIPPED) Performs best on 18" radius curves or greater.

Suggested price: \$319.00 each





All new tooling. Our DCC sound-equipped 4-4-0 includes our Sound Value Sound Traxx\* steam sound package with authentic prototypical chuff, short and long whistles, bell, air pump, steam release and blower-all in 16-bit polyphonic sound.



UNION PACIFIC® #119 with WOOD LOAD Item No. 52701



CENTRAL PACIFIC #60 "Jupiter" with WOOD LOAD Item No. 52702



BALTIMORE & OHIO® with COAL LOAD Item No. 52703



SANTA FE #91 with WOOD LOAD Item No. 52704



W&ARR "The General" with WOOD LOAD Item No. 52705



NCRR "The York" with WOOD LOAD Item No. 52706

4-4-0 AMERICAN STEAM LOCOMOTIVE (DCC READY with NMRA 8-PIN PLUG) Performs best on 18" radius curves or greater.

Suggested price; \$239.00 each

All new tooling. Our DCC-ready model has a factory-installed 8-pin socket for the DCC decoder installation of your choice.



UNION PACIFIC® #119 with WOOD LOAD Item No. 51002



W&ARR "Texas" with WOOD LOAD Item No. 51004



CENTRAL PACIFIC #60 "Jupiter" with WOOD LOAD Item No. 51003



PENNSYLVANIA with COAL LOAD Item No. 51005



#### ALCO 2-6-0 (DCC SOUND VALUE-EQUIPPED)

Performs best on 18" radius curves or greater.

Suggested price: \$265.00 each



The Alco Moguls could go as fast as 70 miles per hour, making them useful for both light freight and passenger service. This DCC sound-equipped Alco 2-6-0 includes our Sound Value Sound Trave\* sound package with authentic prototypical chuff, short and long whistles, bell, air pump, steam release, and blowerall in polyphonic 16-bit sound.

#### Features includes

- DCC sound-equipped
- dual-mode
- NMRA-compliant decoder
- die-cast chassis
- metal valve gear and side rods
- · operating LED headlight and backup light
- · metal cut levers
- · metal handrails
- metal wheels
- · E-Z Mate Mark II couplers



NEW YORK CENTRAL\* #1904 Item No. 51808



WABASH #573 Item No. 51812



CANADIAN NATIONAL #409 Item No. 51814



ATSF #9448 Item No. 51816



PENNSYLVANIA #3233 Item No. 51807



BOSTON & MAINE #1360 Item No. 51811



LACKAWANNA #565 Item No. 51813



SOUTHERN #7082 Item No. 51815

## STEAM LOCOMOTIVES



#### ALCO 2-6-0 (DCC-READY)

Performs best on 18" radius curves or greater.

Suggested price: \$169.00 each

The Alco Moguls could go as fast as 70 miles per hour, making them useful for both light freight and passenger service. Bachmann's 2-6-0 model is a practical choice for your mainline and branchline railroads. Factory-installed 8-pin socket for DCC decoder installation of your choice.

#### Features include:

- · die-cast chassis
- · metal valve gear and side rods
- · operating LED headlight and backup light
- · metal cut levers
- · metal handrails
- · metal wheels
- · E-Z Mate\* Mark II couplers





PENNSYLVANIA #3237 Item No. 51707



NEW YORK CENTRAL® #1907 Item No. 51708



CANADIAN NATIONAL #6013 Item No. 51709



ATSF #9444 Item No. 51710



UNION PACIFIC® #40 Item No. 51711



GREEN BAY & WESTERN #256 Item No. 51712



USRA 0-6-0 & SLOPE TENDER with SMOKE & OPERATING HEADLIGHT (DCC EQUIPPED) Performs best on 18" radius curves or greater.

Suggested price: \$159.00 each

DCC ON BOARD\* locomotives feature dual-mode digital command control decoders enabling operation with a standard DC analog power pack or any NMRA-compliant Digital Command Control system. Speed, direction, and lighting control.





NEW HAVEN #2333 Item No. 51606



BALDWIN LOCOMOTIVE WORKS

(illustration shown) Item No. 51610



WABASH #516 (illustration shown) Item No. 51611

# USRA 0-6-0 & SHORT HAUL TENDER with SMOKE & OPERATING HEADLIGHT

Performs best on 18" radius curves or greater.

Suggested price: \$129.00 each



SMOKY MOUNTAIN #99 Item No. 50402



JERSEY CENTRAL, #105 Item No. 50404



N.C. & ST. L. #152 Item No. 50616



## STEAM LOCOMOTIVES



USRA 0-6-0 & SLOPE TENDER with SMOKE & OPERATING HEADLIGHT

Performs best on 18" radius curves or greater.

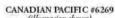
Suggested price; \$129.00 each



UNION PACIFIC® #4442 Item No. 50603




**SANTA FE #2128** Item No. 50604



(illustration shown) Item No. 50607



SOO LINE #344 (illustration shown) Item No. 50608





PENNSYLVANIA #3234 Item No. 50615





USRA 0-6-0 & VANDERBILT TENDER with SMOKE & OPERATING HEADLIGHT

Performs best on 18" radius curves or greater.

Suggested price: \$129.00 each





Item No. 50706

#### PORTER 0-6-0T SIDE TANK LOCOMOTIVE (DCC EQUIPPED)

Performs best on 18" radius curves or greater.

Suggested price: \$145.00 each

A hard worker in industrial settings such as steel mills and quarries, this little switcher proudly displays its Porter heritage. Features include DCC-equipped for speed, direction, and lighting; dual-mode NMRA-compliant decoder; precision motor; operating directional soft white LED headlights; hidden drive train; low-speed gear box; metal motor bearings; metal detail parts, including bell, handrails, and stanchions; metal cut levers; blackened main and side rods; and magnetically operated E-Z Mate® Mark II couplers, front and rear.





BETHLEHEM STEEL #2 Item No. 52101





MIDVALE STEEL #5 Item No. 52102



USRA 0-6-0 & VANDERBILT TENDER with SMOKE & OPERATING HEADLIGHT (continued)





Have a question? You can "Ask the Bach Man" on our message board at www.bachmanntrains.com!

SOUTHERN PACIFIC™ #1274 Item No. 50705

### PORTER 0-6-0T SIDE TANK LOCOMOTIVE (continued)



MIDWEST QUARRY & MINING CO. #12 Item No. 52103



SANTA FE #2240 Item No. 52105





PENNSYLVANIA RAILROAD #2780 Item No. 52104

HO

# 50-TON TWO-TRUCK CLIMAX (DCC EQUIPPED AND SOUND READY)

Performs best on 15" radius curves or greater.

Suggested price: \$399.00 each

The Class "B" two-truck locomotive, introduced by Climax in 1893, featured a horizontal boiler with slanted cylinders. The new design was an instant success and quickly became Climax's most popular model, remaining so throughout the company's history. Our HO scale model with all-metal gears in the trucks and driveline is DCC-equipped and ready for the addition of 16-bit Tsunami\* plug-and-play prototypical sound. (Separate-sale Item No. 44956, 50-Ton Two-Truck Climax Plug-and-Play Sound Module, required for sound-on-board performance.)

#### Features include:

- · DCC equipped for speed, direction, and lighting
- · sound ready with factory-installed speaker
- all-metal gears in trucks and driveline
- · die-cast construction
- · all-wheel electrical pickup
- · two-gearbox power train for realistic operation
- · scale-speed gearing
- · detailed cab interior
- . LED headlight and backup light
- · separately applied stack, domes, and cab
- separate detail parts, including bell, whistle, pop valves, and handrails
- . E-Z Mate Mark II couplers







MOORE-KEPPEL & CO. #3 Item No. 80601



W.M. RITTER #4 Item No. 80602

#### E60CP (DCC EQUIPPED)

Performs best on 22" radius curves or greater.

Suggested price: \$179.00 each

DCC ON BOARD® locomotives feature dualmode digital command control decoders enabling operation with a standard DC analog power pack or any NMRA-compliant Digital Command Control system. Speed, direction, and lighting control.





50-TON TWO-TRUCK CLIMAX (DCC EQUIPPED AND SOUND READY; continued)



CLIMAX #3 (demonstrator) Item No. 80603



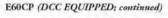




PAINTED, UNLETTERED - BLACK Item No. 80604



50-TON TWO-TRUCK CLIMAX PLUG-AND-PLAY SOUND MODULE Irem No. 44956 \* Suggested price: \$129.00 each Provides 16-bit prototypical Sound Traxx\* Tsunam!\* sound when plugged into the decoder inside Bachmann HO 50-Ton Two-Truck Climax.





AMTRAK® PHASE II #976 Item No. 65506





AMTRAK° PHASE III #978 Item No. 65507



SIEMENS ACS-64 ELECTRIC LOCOMOTIVE (DCC SOUND VALUE-EQUIPPED)

Performs best on 22" radius curves or greater.

Suggested price: \$349.00 each





The latest generation of electric motive power for the Northeast Corridor, the energy-efficient ACS-64 can reach speeds of 125 mph. Bachmann's model features our Sound Value SoundTraxx\* electric sound package with prototypical motors with blowers, pantograph extension and retraction, air compressors, short and long horns, and bell-all in 16-bit polyphonic sound. Built to modernize "America's Railroad\*," these new Amtrak Cities Sprinters will be ready to race around your HO layout in 2017. All new tooling,



(Prototype photograph shown for illustrative purposes.)



AMTRAK #607 (Amtrak® illustration shown; details may vary) Item No. 67401



AMTRAK #619 (Amtrak<sup>®</sup> illustration shown; details may vary) Item No. 67402



AMTRAK #642 – SALUTES OUR VETERANS (Amtrak® illustration shown; details may vary) Item No, 67403



AMTRAK – FLAG DEMO (not shown) Item No. 67404



#### GG-1 ELECTRIC LOCOMOTIVE (DCC SOUND VALUE-EQUIPPED)

Performs best on 22" radius curves or greater.

Suggested price: \$329.00 each





The electric GG-1 was introduced in the 1930s by the Pennsylvania Railroad, which needed a locomotive that could carry more rolling stock at greater speeds. Its dynamic streamlined design captured the public's imagination and made it the star of countless movies and advertisements. This DCC sound-equipped model includes our Sound Value Sound Travel<sup>10</sup> sound package with prototypical motors with blowers, pantograph extension and retraction, air compressors, short and long horns, and bell-all in 16-bit polyphonic sound. Features include a die-cast frame, 12-wheel drive, twin operating metal pantographs that can be powered by overhead wires if desired, soft white LED directional headlights with dimming function, and



PRR #4829 - BRUNSWICK GREEN with FEATHERED STRIPE Item No. 65307



#### GG-1 ELECTRIC LOCOMOTIVE (DCC READY)

Performs best on 22" radius curves or greater.

Suggested price: \$235.00 each

The electric GG-1 was introduced in the 1930s by the Pennsylvania Railroad, which needed a locomotive that could carry more rolling stock at greater speeds. Its dynamic streamlined design captured the public's imagination and made it the star of countless movies and advertisements. This DCC-ready model features a diecast frame, 12-wheel drive, twin operating metal pantographs that can be powered by overhead wires if desired, soft white LED directional headlights with dimming function, and E-Z Mate\* Mark II couplers. Factory-installed 8-pin socket for DCC decoder installation of your choice.





PENNSYLVANIA #4912 BRUNSWICK GREEN SINGLE STRIPE Item No. 65201



PENNSYLVANIA #4842 BRUNSWICK GREEN 5 STRIPE Item No. 65203



PENNSYLVANIA #4866 SILVER with RED STRIPE "CONGRESSIONAL" Item No. 65204



PENN CENTRAL #4882 BLACK with WHITE LETTERING Item No. 65205



PENNSYLVANIA #4890 TUSCAN RED 5 STRIPE Item No. 65206



AMTRAK® #926 Item No. 65207

## DIESEL LOCOMOTIVES



SD40-2 DIESEL LOCOMOTIVE (DCC SOUND VALUE-EQUIPPED) Performs best on 18" radius curves or greater.

Suggested price: \$209.00 each



The dependable, versatile 3,000-HSP SD40-2 was one of EMD's best-selling engines. We have added this DCC sound-equipped version to our line of popular SD40-2 diesels. It includes our Sound Value Sound Traxx\* diesel sound package with prototypical prime mover, 3 air horns, and bell-all in polyphonic 16-bit sound.





CP RAIL #5612 - DUAL FLAGS Item No. 67201



CSX #8013 - DARK FUTURE (HTM) Item No. 67202



KANSAS CITY SOUTHERN #651 Item No. 67203



NORFOLK SOUTHERN #3430 (Thoroughbred) Item No. 67204



UNION PACIFIC® #3450 Item No. 67205



EMD SD40-2 with ALL-WHEEL DRIVE (DCC EQUIPPED) Performs best on 18" radius curves or greater.

Suggested price: \$139.00 each

DCC ON BOARD® locomotives feature dual-mode digital command control decoders enabling operation with a standard DC analog power pack or any NMRA-compliant Digital Command Control system. Speed, direction, and lighting control.





SANTA FE #5020 Item No. 60913



NEW YORK, SUSQUEHANNA & WESTERN #3018 Item No. 60914



MILWAUKEE ROAD #133 Item No. 60915



BNSF #1734 - HERITAGE III (illustration shown) Item No. 60916



(illustration shown) Item No. 60917



FLORIDA EAST COAST #714 (illustration shown) Item No. 60918

# DIESEL LOCOMOTIVES



#### EMD SD40-2 with ALL-WHEEL DRIVE (DCC READY)

Performs best on 18" radius curves or greater.

Suggested price: \$109.00 each

DCC ready with a factory-installed 8-pin socket for DCC decoder installation of your choice.



CANADIAN PACIFIC RAILWAY #6601 (modern) Item No. 67021



CANADIAN NATIONAL #6023 Item No. 67022



CSXº #8840 (Dark Future) Item No. 67024



KANSAS CITY SOUTHERN #691 Item No. 67025



UNION PACIFIC® #3643 (new roadnumber) Item No. 67026



NORFOLK SOUTHERN #6160 (Thoroughbred) Item No. 67027



EMD E7-A DIESEL LOCOMOTIVE (DCC SOUND VALUE-EQUIPPED) Performs best on 22" radius curves or greater.





Suggested price: \$299.00 each

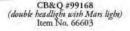
Designed for high-speed passenger service, the first "E" series diesel was introduced by GM in 1937 and became one of the most popular passenger engines ever made. Bachmann is proud to introduce this DCC sound-equipped EMD E7-A that includes our Sound Value SoundTraxx\* diesel sound package with prototypical prime movers, 3 air horns, and bell-all in polyphonic 16-bit sound. Features include precision motor with dual flywheels, die-cast frame, all-wheel drive, directional LED headlight style per prototype, illuminated number boards, RP25 wheel contours, and E-Z Mate\* Mark II couplers.



PRR - 5 STRIPE #5881 (single headlight) Item No. 66601



Item No. 66602





SOUTHERN #2910 (double headlight)

NYC\* #4028 (single headlight) Item No. 66604



B&O\*#74 (single headlight) Item No. 66605



# EMD E7-A DIESEL LOCOMOTIVE (DCC READY with NMRA 8-PIN PLUG)

Performs best on 22" radius curves or greater.

Suggested price: \$199.00 each

Designed for high-speed passenger service, the first "E" series diesel was introduced by GM in 1937 and became one of the most popular passenger engines ever made. Bachmann is proud to introduce this DCC-ready version that has an 8-pin socket for the DCC decoder installation of your choice. Features include precision motor with dual flywheels, die-cast frame, all-wheel drive, directional LED headlight style per prototype, illuminated number boards, RP25 wheel contours, and E-Z Mate\* Mark II couplers.





#### GE ES44AC (DCC SOUND VALUE-EQUIPPED)

Performs best on 22" radius curves or greater.

Suggested price: \$319.00 each





Bachmann is proud to commemorate Norfolk Southern's 30th anniversary milestone with these GE ES44AC DCC sound-equipped locomotives in heritage paint schemes. These are DCC sound-equipped models featuring our Sound Value Sound Traxx\* diesel sound package with prototypical prime mover, dynamic brakes, 3 air horns, and bell-all in 16-bit polyphonic sound. Some models also feature operating ditch lights as indicated below.







SOUTHERN Item No. 65402



LEHIGH VALLEY Item No. 65403



NICKEL PLATE ROAD Item No. 65405



INTERSTATE #8105 (This model has operating disch lights.) Item No. 65406



MONONGAHELA #8025 (This model has operating ditch lights.) Item No. 65407



NORFOLK & WESTERN #8103 (This model has operating ditch lights.) Item No. 65408



CONRAIL #8098 (This model has operating ditch lights.) Item No. 65409



NORFOLK SOUTHERN RAILWAY #8114 (This model has operating disch lights.)
Item No. 65410



EMD SD70ACe (DCC SOUND VALUE-EQUIPPED)

Performs best on 22" radius curves or greater.



Suggested price: \$319.00 each

Bachmann is proud to commemorate Norfolk Southern's 30th anniversary milestone with these EMD SD70ACe DCC sound-equipped locomotives in heritage paint schemes. These are DCC sound-equipped models featuring our Sound Value SoundTraxx\* diesel sound package with prototypical prime mover, dynamic brakes, 3 air horns, and bell-all in 16-bit polyphonic sound. Some models also feature operating ditch lights as indicated below.





ONLINE

WABASH Item No. 66001

ERIE Item No. 66002





JERSEY CENTRAL LINES Item No. 66003

NEW YORK CENTRAL® Item No. 66004





VIRGINIAN Item No. 66005

ILLINOIS TERMINAL #1072 (This model has operating ditch lights.)
Item No. 66006





PENN CENTRAL #1073 (This model has operating ditch lights.)
Item No. 66007

READING COMPANY #1067 (This model has operating ditch lights.) Item No. 66008





SAVANNAH & ATLANTA #1065 (This model has operating ditch lights.)
Item No. 66009

DELAWARE, LACKAWANNA & WESTERN #1074 (This model has operating disch lights.)
Item No. 66010



#### EMD DD40AX CENTENNIAL (DCC SOUND VALUE-EQUIPPED)

Performs best on 22" radius curves or greater.

Suggested price: \$319.00 each



The largest diesel locomotive ever made is available in this DCC sound-equipped model that includes our Sound Value Sound Traxe® diesel sound package with prototypical prime movers (dual-motor sound), 3 air horns, dynamic brakes, and bell—all in polyphonic 16-bit sound. Dual motors per the prototype, operating "gumball" light, lighted number boards, and E-Z Mate® Mark II couplers.



UNION PACIFIC® #6900 (not shown) Item No. 65101 UNION PACIFIC\* #6929 Item No. 65102

UNION PACIFIC® #6940 (not shown) Item No. 65103

# EMD GP50 with ALL-WHEEL DRIVE

Performs best on 18" radius curves or greater.

Suggested price: \$89.00 each



SOUTHERN #9014 Item No. 61205





NORFOLK & WESTERN #6518 Item No. 61206



#### EMD DD40AX CENTENNIAL (DCC EQUIPPED)

Performs best on 22" radius curves or greater.

Suggested price; \$219.00 each

DCC ON BOARD® locomotives feature dualmode digital command control decoders enabling operation with a standard DC analog power pack or any NMRA-compliant Digital Command Control system. Speed, direction, and lighting control. This EMD DD40AX also features dual motors per the prototype.







UNION PACIFIC® #6910 Item No. 62106

UNION PACIFIC® #6900 (not shown) Item No. 62105

#### EMD GP40 DIESEL LOCOMOTIVE with ALL-WHEEL DRIVE (DCC SOUND VALUE-EQUIPPED)

Performs best on 18" radius curves or greater.

Suggested price: \$239.00 each



This DCC sound-equipped EMD GP40 Diesel includes our Sound Value SoundTraxx\* diesel sound package with prototypical prime mover, 3 air horns, and bell-all in polyphonic 16-bit sound. All-wheel drive and E-Z Mate\* Mark II couplers.



UNION PACIFIC® #906 Item No. 66301



SANTA FE #2964 Item No. 66302





ALASKA #3002 Item No. 66303



SOO LINE #4603 Item No. 66304



NORFOLK SOUTHERN #3057 Irem No. 66305



# EMD GP40 with ALL-WHEEL DRIVE (DCC EQUIPPED) Performs best on 18" radius curves or greater.

Suggested price: \$135.00 each

DCC ON BOADIN I amonimo franco do de



DCC ON BOARD\* locomotives feature dual-mode digital command control decoders enabling operation with a standard DC analog power pack or any NMRA-compliant Digital Command Control system. Speed, direction, and lighting control.



SANTA FE #3508 Item No. 60304





CANADIAN NATIONAL #4008 Item No. 60307



MILWAUKEE ROAD #2001 Item No. 60308



DETROIT, TOLEDO & IRONTON #405 Item No. 60310



SEABOARD® #626 Item No. 60311



#### EMD GP40 with ALL-WHEEL DRIVE (DCC READY)

Performs best on 18" radius curves or greater.

Suggested price: \$92.00 each

DCC ready with a factory-installed 8-pin socket for DCC decoder installation of your choice.



**BURLINGTON NORTHERN #3519** Item No. 63503



CONRAIL #3078 Item No. 63516



CSX<sup>®</sup> #4451 (Dark Future) Item No. 63524



CHESSIE® #4150 Item No. 63525



**SANTA FE #2964** (new roadnumber) Item No. 63526



MISSOURI-KANSAS-TEXAS #234 (The Katy; new roadnumber) Item No. 63527



UNION PACIFIC® #657 Item No. 63528



NEW YORK CENTRAL® #3084 (illustration shown) Item No. 63529



#### EMD GP38-2 (DCC SOUND VALUE-EQUIPPED)

Performs best on 18" radius curves or greater.

Suggested price: \$239.00 each

This DCC sound-equipped GP38-2 Diesel includes our Sound Value SoundTraxe<sup>®</sup> diesel sound package with prototypical prime mover, 3 air horns, and bell—all in polyphonic 16-bit sound.





SANTA FE #3529 Item No. 66801



NORFOLK SOUTHERN #5555 (Thoroughbred) Item No. 66802



CSXº #2640 Item No. 66803



ALASKA #2007 Item No. 66804



CANADIAN PACIFIC #3039 Item No. 66805



Have a question? You can "Ask the Bach Man" on our message board at www.bachmanntrains.com!



# EMD GP38-2 with ALL-WHEEL DRIVE (DCC EQUIPPED)

Performs best on 18" radius curves or greater.

Suggested price: \$135.00 each

DCC ON BOARD® locomotives feature dual-mode digital command control decoders enabling operation with a standard DC analog power pack or any NMRA-compliant Digital Command Control system. Speed, direction, and lighting control.







NORFOLK SOUTHERN #5612 (Thoroughbred) Item No. 61117



BNSF #2344 Item No. 61118



CSXº #2511 (Dark Future) Item No. 61119



BELT LINE #5260 Item No. 61120



EMD GP38-2 with ALL-WHEEL DRIVE

Performs best on 18" radius curves or greater.

Suggested price: \$105.00 each

DCC ready with a factory-installed 8-pin socket for DCC decoder installation of your choice.



WISCONSIN CENTRAL #2001 Item No. 61712



NORFOLK SOUTHERN #5616 (Thoroughbred) Item No. 61716





NEW ENGLAND CENTRAL #3848 Item No. 61711



CSX\* #2784 (Dark Future) Item No. 61714



CANADIAN NATIONAL #4720 Item No. 61717



RAIL AMERICA #3821 Item No. 61718



EMD GP35 (DCC EQUIPPED) Performs best on 18" radius curves or greater.

Suggested price: \$129.00



DCC ON BOARD® locomotives feature dual-mode digital command control decoders enabling operation with a standard DC analog power pack or any NMRA-compliant Digital Command Control system. Speed, direction, and lighting control.





#### EMD GP30 (DCC EQUIPPED) Performs best on 18" radius curves or greater.

Suggested price: \$129.00

DCC ON BOARD® locomotives feature dual-mode digital command control decoders enabling operation with a standard DC analog power pack or any NMRA-compliant Digital Command Control system. Speed, direction, and lighting control.



Have a question? You can "Ask the Bach Man" on our message board at www.bachmanntrains.com!



ATLANTIC COAST LINE #902 Item No. 60818



EMD GP7 (DCC SOUND VALUE-EQUIPPED)
Performs best on 18" radius curves or greater.

Suggested price: \$225.00 each



This DCC sound-equipped GP7 includes our Sound Value Sound Traxe\* diesel sound package with prototypical prime mover, 3 air horns, and bell-all in 16-bit polyphonic sound.



GM DEMONSTRATOR #100 Item No. 65602



ROCK ISLAND #1207 Item No. 65606



READING #623 Item No. 65607



PRR #8501 (without dynamic brake) Item No. 65608



JERSEY CENTRAL #1523 (without dynamic brake) Item No. 65609





### EMD GP7 (DCC EQUIPPED)

Performs best on 18" radius curves or greater.

Suggested price: \$139,00 each



DCC ON BOARD® locomotives feature dual-mode digital command control decoders enabling operation with a standard DC analog power pack or any NMRA-compliant Digital Command Control system. Speed, direction, and lighting control.





RIO GRANDE™ #5102 Item No. 62412



PENNSYLVANIA #8805 Item No. 62414



NEW YORK CENTRAL® SYSTEM #5676 Item No. 62415



WESTERN PACIFIC™ #709 Item No. 62416



COTTON BELT #304 (Black Widow) Item No. 62417



BOSTON & MAINE #1567 (maroon) Item No. 62418



#### EMD GP9 (DCC EQUIPPED)

Performs best on 18" radius curves or greater.

Suggested price: \$139.00 each

Built by the Electro-Motive Division of General Motors between 1954 and 1963, this entry in the "Geep" series was one of the best-selling diesels ever produced. It was distinguished by a powerful 16-cylinder 1,750-HSP 567 engine and available with optional dynamic brakes and winterization hatch.

#### Features include:

- · DCC-equipped for speed, direction, and lighting
- · dual-mode NMRA-compliant decoder
- · all-wheel drive
- · precision can motor
- · dual, precision-balanced flywheels
- · super-quiet drive train
- · die-cast chassis
- · metal cut levers
- · finescale handrails
- · blackened metal wheels
- · directional lighting · RP25 wheel contours
- . E-Z Mate Mark II couplers







SANTA FE #2937 (zebra stripe; with dynamic brakes) Item No. 62809



BANGOR & AROOSTOOK #80 (with dynamic brakes) Item No. 62812





UNION PACIFIC® #150 (with dynamic brakes) Item No. 62807



PENNSYLVANIA #7085 (with dynamic brakes) Item No. 62808



**BURLINGTON #272** (without dynamic brakes) Item No. 62811



CANADIAN NATIONAL #1720 (with dynamic brakes) Item No. 62813



GE 70-TON DIESEL (DCC EQUIPPED) Performs best on 18" radius curves or greater.

Suggested price: \$119.00 each

DCC ON BOARD® locomotives feature dual-mode digital command control decoders enabling operation with a standard DC analog power pack or any NMRA-compliant Digital Command Control system. Speed, direction, and lighting control.



LOUISVILLE & NASHVILLE® #99 Item No. 60604



PAINTED, UNLETTERED - GREEN Item No. 60608



SOUTHERN PACIFIC™ #5114 (black & orange) Item No. 60613





PAINTED, UNLETTERED - YELLOW & BLACK Item No. 60607



BETHLEHEM STEEL Item No. 60612



ALCO RS-3 (DCC SOUND VALUE-EQUIPPED)

Performs best on 18" radius curves or greater.

Suggested price: \$249.00 each



This DCC sound-equipped model includes our Sound Value SoundTruce\* diesel sound package with prototypical prime mover, 3 air horns, and bell—all in 16-bit polyphonic sound. Die-cast chassis, all-wheel drive, precision can motor, dual precision-balanced flywheels, super-quiet helical cut gears, metal cut levers, finescale handrails, blackened metal wheels, prototype-specific directional headlights, RP25 wheel contours, and E-Z Mate\* Mark II couplers.



CP RAIL #8438 (Multimark) Item No. 63902





GREAT NORTHERN #229 Item No. 63906



SEABOARD\* #1633 Item No. 63907



SANTA FE #2099 Item No. 63908



Item No. 63909



#### ALCO RS-3 DIESEL LOCOMOTIVE (DCC EQUIPPED)

Performs best on 18" radius curves or greater.

Suggested price: \$149.00 each



Introduced in 1950, this all-purpose 1600-HSP locomotive had the stamina and strength for freight and passenger service yet was agile enough for yard work. With its rugged, dependable design, it's no wonder that many of these versatile RS-3 locomotives are still hauling freight and working on short lines and tourist lines.

#### Features include:

- · DCC-equipped for speed, direction, and lighting
- · dual-mode NMRA-compliant decoder with 8-pin plug
- · all-wheel drive
- · precision can motor
- · dual, precision-balanced flywheels
- · super-quiet, helical cut gears
- · die-cast chassis
- · metal cut levers
- · finescale handrails
- · blackened metal wheels
- · prototype-specific directional headlights
- · RP25 wheel contours
- . E-Z Mate\* Mark II couplers



BOSTON & MAINE #1545 Item No. 64201



SOUTHERN #2735 Item No. 64208



ROCK ISLAND #493 Irem No. 64209



PENNSYLVANIA #8601 Item No. 64210



NEW YORK CENTRAL® #8295 (lightning stripe) Item No. 64211



#### EMD F7-A DIESEL LOCOMOTIVE (DCC-READY)

Performs best on 18" radius curves or greater.

Suggested price: \$99.00 each (unless otherwise shown)

Die-cast chassis, operating single or dual directional headlight per prototype, teardrop windows, separate windshield wipers, crew figures, and *E-Z Mate\** Mark II couplers. DCC ready with a factory-installed 8-pin socket for DCC decoder installation of your choice.



WESTERN MARYLAND® (speed lettering) Item No. 63706



BALTIMORE & OHIO\* Item No. 63709



DENVER & RIO GRANDE WESTERN™ Item No. 63707



RINGLING BROS, and BARNUM & BAILEY™ Item No. 63711 • Suggested price: \$109,00

# ALASKA Item No. 63710

# EMD F7-B DIESEL LOCOMOTIVE (DCC-READY)

Performs best on 18" radius curves or greater.

Suggested price: \$99.00 each

Die-cast chassis and E-Z Mate<sup>at</sup> Mark II couplers. DCC ready with a factory-installed 8-pin socket for DCC decoder installation of your choice.



WESTERN MARYLAND\* (speed lenering) Item No. 63806



DENVER & RIO GRANDE WESTERN™ Item No. 63807



CHESAPEAKE & OHIO\* Item No. 63808



BALTIMORE & OHIO\* Item No. 63809



ALASKA Item No. 63810



#### EMD F7-A DIESEL LOCOMOTIVE (DCC SOUND VALUE-EQUIPPED)

Performs best on 18" radius curves or greater.

Suggested price: \$199.00 each

This DCC sound-equipped model includes our Sound Value Sound Traxx\* diesel sound package with prototypical 567 prime mover, 3 air horns, and bell-all in polyphonic 16-bit sound. Die-cast chassis, operating single or dual headlight per prototype, teardrop windows, separate windshield wipers, and E-Z Mate\* Mark II couplers.





SANTA FF (red & silver) Item No. 64301



NORFOLK SOUTHERN #4271 Item No. 64303



NEW YORK CENTRAL® (lighening stripe) Item No. 64302



SOUTHERN PACIFIC\* (Black Widow) Item No. 64304



PENNSYLVANIA (single stripe) Item No. 64305

# EMD F7-B DIESEL LOCOMOTIVE (DCC SOUND VALUE-EOUIPPED)

Performs best on 18" radius curves or greater.

Suggested price: \$199.00 each

This DCC sound-equipped model includes our Sound Value SoundTraxx\* diesel sound package with prototypical 567 prime mover in 16-bit polyphonic sound. Die-cast chassis and E-Z Mate Mark II couplers.





NEW YORK CENTRAL® (lightning stripe) Item No. 64402



NORFOLK SOUTHERN #4276 Item No. 64403



PENNSYLVANIA (single stripe) Item No. 64405



#### ALCO FA2 DIESEL (DCC SOUND VALUE-EQUIPPED)

Performs best on 18" radius curves or greater.

Suggested price: \$229.00 each



The FA2 had several upgrades over the FA1 including an improved 1600-horsepower Model 244 engine. This DCC sound-equipped FA2 includes our Sound Value Sound Trasse\* diesel sound package with prototypical prime mover, 3 air horns, and bell—all in 16-bit polyphonic sound.

#### Features include:

- DCC sound-equipped
- operating headlight
- · die-cast chassis
- dual flywheels
  metal handrails
- detailed fan
- · E-Z Mate\* Mark II couplers



NEW YORK CENTRAL\* Item No. 64702





ERIE LACKAWANNA Item No. 64703



LOUISVILLE & NASHVILLE Item No. 64704



PENNSYLVANIA (single stripe Keystone) Iltem No. 64706



BALTIMORE & OHIO\* Item No. 64705

## DIESEL LOCOMOTIVES



ALCO FB2 DIESEL (DCC SOUND VALUE-EQUIPPED)

Performs best on 18" radius curves or greater.

Suggested price: \$229.00 each



This DCC sound-equipped FB2 includes our Sound Value Sound Traces diesel sound package with prototypical prime mover in 16-bit polyphonic sound.

- Features include:
- · DCC sound-equipped
- · die-cast chassis
- · dual flywheels
- · metal handrails
- · detailed fan
- . E-Z Mate Mark II couplers



CANADIAN NATIONAL Item No. 64901



NEW YORK CENTRAL® Item No. 64902



ERIE LACKAWANNA Item No. 64903



LOUISVILLE & NASHVILLE Item No. 64904



BALTIMORE & OHIO® Item No. 64905



PENNSYLVANIA (single stripe Keystone) Item No. 64906



#### ALCO FA2 DIESEL (DCC-READY)

Performs best on 18" radius curves or greater,

Suggested price: \$135.00 each

The FA2 had several upgrades over the FA1 including an improved 1600-horsepower Model 244 engine. Bachmann is pleased to offer the FA2 in this DCC-ready model with factory-installed 8-pin socket for DCC decoder installation of your choice.

## Features include:

- · operating headlight
- die-cast chassis
- · dual flywheels

- metal handrails
- · detailed fan
- · E-Z Mate Mark II couplers





CANADIAN NATIONAL Item No. 64601



NEW YORK CENTRAL® Item No. 64602



ERIE LACKAWANNA Item No. 64603



Have a question? You can "Ask the Bach Man" on our message board at www.bachmanntrains.com!



LOUISVILLE & NASHVILLE Item No. 64604



## ALCO FB2 DIESEL (DCC-READY)

Performs best on 18" radius curves or greater.

Suggested price: \$135.00 each

Bachmann is pleased to offer the FB2 in this DCC-ready model. Factory-installed 8-pin socket for DCC decoder installation of your choice.

#### Features include:

- · dual flywheels
- · detailed fan

· die-cast chassis

- · metal handrails
- · E-Z Mate Mark II couplers



CANADIAN NATIONAL Item No. 64801



NEW YORK CENTRAL® Item No. 64802



ERIE LACKAWANNA Item No. 64803



LOUISVILLE & NASHVILLE Item No. 64804



BALTIMORE & OHIO\* Item No. 64805

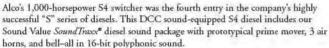


PENNSYLVANIA (single stripe Keystone) Item No. 64806



ALCO S4 DIESEL (DCC SOUND VALUE-EQUIPPED) Performs best on 18" radius curves or greater.

Suggested price: \$239.00 each



#### Features include:

- DCC sound value-equipped
- operating dual directional headlights





- die-cast chassis
- · die-cast fuel tanks and underframe
- E-Z Mate\* Mark II couplers



MILWAUKEE ROAD #816 Item No. 63211



ERIE LACKAWANNA #528 Item No. 63212



CHESAPEAKE & OHIO\* #5109 Item No. 63214



C&NW #1078 Item No. 63215



PENNSYLVANIA #8487 Item No. 63216



NEW YORK CENTRAL® SYSTEM P&LE #9762 Item No. 63217

## DIESEL LOCOMOTIVES



## ALCO S4 DIESEL (DCC-READY)

Performs best on 18" radius curves or greater.

Suggested price: \$129.00 each

Alco's 1,000-horsepower S4 switcher was the fourth entry in the company's highly successful "S" series of diesels. Bachmann is pleased to offer the S4 in this DCC-ready model with factory-installed 8-pin socket for DCC decoder installation of your choice.

#### Features include:

- · operating dual directional headlights
- · die-cast chassis
- · die-cast fuel tanks and underframe
- . E-Z Mate\* Mark II couplers



GRAND TRUNK #8087 Item No. 63107



NORTHERN PACIFIC #713 Item No. 63109



VERMONT RAILWAY #6 Item No. 63111





NORFOLK and WESTERN #2046 Item No. 63108



NEW YORK CENTRAL® #8598 (cigar band) Item No. 63110



PENNSYLVANIA #8490 Item No. 63112

# GE CENTER-CAB 45-TON SWITCHER (DCC EQUIPPED)

Performs best on 9" radius curves or greater.

Suggested price: \$169.00 each

Slow and steady wins the race where switchers are concerned. And with a top speed of 20 miles per hour, the early-phase center-cab 45-Tonner couldn't be beat. Used primarily in private industry and military applications during the 1940s, many GE 45-Tonners remain in service today, thanks to a simple and efficient design. Following GE's lead in creating sturdy and reliable switchers, our models will remain in service on your railroad for many years to come.

#### Features include:

- DCC-equipped for speed, direction, and lighting
- dual-mode NMRA-compliant decoder
- · precision motor
- · low-speed gearing
- · eight-wheel drive
- die-cast chassis, side rods, and counterweights
- · LED headlights
- RP25 wheel contours
  painted engineer figure
- · designed for aftermarket sound installation
- . E-Z Mate Mark II couplers



ectrum





PAINTED, UNLETTERED - YELLOW with BLACK SAFETY STRIPES Item No. 85201



PAINTED, UNLETTERED - RED with YELLOW HANDRAILS Item No. 85203



PAINTED, UNLETTERED - YELLOW & BLACK Item No. 85207



## GE 44-TON SWITCHER (DCC EQUIPPED)

Performs best on 15" radius curves or greater.

Suggested price: \$129.00 each







DCC ON BOARD\* locomotives feature dual-mode digital command control decoders enabling operation with a standard DC analog power pack or any NMRA-compliant Digital Command Control system. Speed, direction, and lighting control.



PAINTED, UNLETTERED - YELLOW with BLACK STRIPES Item No. 62201



PAINTED, UNLETTERED - BLACK Item No. 62202



SANTA FE #465 (zebra stripe) Item No. 62211



PENNSYLVANIA #9338 Item No. 62212



DENVER & RIO GRANDE WESTERN™ #43 Item No. 62213



NICKEL PLATE #90 Item No. 62214



#### MAINTENANCE OF WAY HI RAIL EQUIPMENT TRUCK with CRANE (DCC EQUIPPED)

Performs best on 15" radius curves or greater.

Suggested price: \$129.00 each

DCC-equipped for speed, direction and lighting control, our *Hi Rail Equipment Truck* also features a manually operated crane that moves up and down and swivels 360 degrees.










PAINTED, UNLETTERED WHITE Irem No. 16901

I Ite

CONRAIL Item No. 16903





UNION PACIFIC® Item No. 16904

# HIGH RAILER - MAINTENANCE OF WAY VEHICLES

Performs best on 15" radius curves or greater.

Suggested price: \$79.00 each





RAIL DETECTOR STEP VAN with HIGH RAILERS Item No. 46204





BUS with HIGH RAILERS - WHITE Item No. 46215



#### PCC STREETCAR with SPARKING TROLLEY POLE (DCC SOUND VALUE-EQUIPPED)

Performs best on 15" radius curves or greater.

Suggested price: \$225.00 each

New and existing tooling.

Our new PCC Streetcar features realistic simulated sparking at the end of its trolley pole. This DCC-sound equipped model includes a Sound Value Sound Tranx® package with bell, stop request, opening/closing doors, trolley pole adjustment, traction motor, electrical arcing sounds synchronized to spark effects, and generator - all in 16-bit polyphonic sound. Updated to sit lower over the wheels as per the prototype, this model also includes enhanced details on the wheels and truck brakes.



#### Features include:

- · new and existing tooling
- · DCC sound-equipped
- · simulated sparking trolley pole
- · operating headlight

- · illuminated interior
  - · die-cast power truck
  - · passenger silhouettes



SAN DIEGO Item No. 60501



Item No. 60502



PHILADELPHIA TRANSIT COMPANY® Item No. 60503

ALLEGHENY TRANSIT - PITTSBURGH Item No. 60505



CHICAGO Item No. 60504



NI TRANSIT Item No. 60506



## "GANDY DANCER" OPERATING HAND CAR

Performs best on 15" radius curves or greater.

Suggested price: \$69.00 each







ASSORTED COLORS (illustrations shown) Item No. 46223





CHRISTMAS (illustration shown) Item No. 46224

# PCC STREETCAR with OPERATING HEADLIGHT and DIE-CAST POWER TRUCK

Performs best on 15" radius curves or greater.

Suggested price: \$75.00 each



Item No. 62937



PHILADELPHIA TRANSIT COMPANY<sup>®</sup> Item No. 62945



#### OLD-TIME BAGGAGE CAR with ROUNDED-END CLERESTORY ROOF

Suggested price: \$33.00 each

New and existing tooling.



WESTERN & ATLANTIC RAILROAD Item No. 15301





NORTHERN CENTRAL RR Item No. 15303

Item No. 15302

#### OLD-TIME COMBINE CAR with ROUNDED-END CLERESTORY ROOF

Suggested price: \$33.00 each

New and existing tooling.



WESTERN & ATLANTIC RAILROAD Item No. 15201





NORTHERN CENTRAL RR Item No. 15203



PRR Item No. 15202

## OLD-TIME COACH with ROUNDED-END CLERESTORY ROOF

Suggested price: \$33.00 each

New and existing tooling.



WESTERN & ATLANTIC RAILROAD Item No. 15101



PRR Item No. 15102





NORTHERN CENTRAL RR Item No. 15103

>>>>>>>>>



#### 1860-1880 PASSENGER CARS

Suggested price: \$32.00 each



COMBINE - PAINTED, UNLETTERED - RED Item No. 13502



COMBINE - PAINTED, UNLETTERED - YELLOW Item No. 13503



COMBINE - DURANGO & SILVERTON #213 "Home Ranch" Item No. 13504



COMBINE - PAINTED, UNLETTERED - GREEN Item No. 13505



COACH - PAINTED, UNLETTERED - RED Item No. 13402



COACH - PAINTED, UNLETTERED - YELLOW Item No. 13403



COACH - DURANGO & SILVERTON #257 "Shenandoah" Item No. 13408



COACH - PAINTED, UNLETTERED - GREEN Item No. 13405



COACH - WESTERN & ATLANTIC RAILROAD Item No. 13406



## 1860-1880 PASSENGER CARS (continued)



COMBINE - DURANGO & SILVERTON #150 - RED "Elk Park" (illustration shown) Item No. 13507



COACH - DURANGO & SILVERTON #270 - RED "Yankee Girl" (illustration shown) Item No. 13409

#### OPEN-SIDED EXCURSION CAR with SEATS

Suggested price: \$45.00 each





**DURANGO & SILVERTON** Item No. 17432



CUMBRES & TOLTEC #9619 (illustration shown) Item No. 17433



ROYAL GORGE Item No. 17435



CASS SCENIC RAILROAD Item No. 17445



PAINTED, UNLETTERED - SILVER & BLACK Item No. 17447



PAINTED, UNLETTERED - YELLOW & SILVER Item No. 17448



#### JACKSON SHARP OPEN-SIDED EXCURSION CAR with SEATS

Suggested price: \$57.00 each



AMUSEMENT PARK - CREAM and OLIVE GREEN

(illustration shown) Item No. 19344



AMUSEMENT PARK - CREAM, RED and AQUA

(illustration shown) Item No. 19345



PAINTED, UNLETTERED - RED & BROWN Item No. 19349

#### 89' COLORADO RAILCAR FULL-DOME PASSENGER CAR with LIGHTED INTERIOR

Performs best on 22" radius curves or greater.

Suggested price: \$79.00 each



89' McKINLEY EXPLORER "CHENA" #1052

(A Car)

Item No. 13341



89' McKINLEY EXPLORER "CHULITNA" #1056

(A Car) Item No. 13347



89' PRINCESSº "SANFORD" #7086 (A Car)

Item No. 13345



89' PRINCESS® "HUNTER" #7087 (A Car)

Item No. 13346



89' PRINCESSº "BLACKBURN" #7088

(A Car)

Item No. 13348



#### 85' FULL-DOME PASSENGER CAR with LIGHTED INTERIOR

Performs best on 22" radius curves or greater.

Suggested price: \$59.00 each



SANTA FE Item No. 13002



AMTRAK PHASE I Item No. 13005



AMTRAK PHASE II Item No. 13032



GREAT NORTHERN Item No. 13011



NORFOLK SOUTHERN Item No. 13047

## 80' PULLMAN CAR with LED LIGHTING

Performs best on 22" radius curves or greater,

Suggested price: \$109.00 each

· die-cast trucks



PENNSYLVANIA RAILROAD (Edisonville) Item No. 13902



NEW YORK CENTRAL® (Mohawk) Item No. 13904





SANTA FE (Moose Lake) Item No. 13901



BALTIMORE & OHIO\* (Loch Lomond) Item No. 13903



UNION PACIFIC® (Lake Waccamaw) Item No. 13905

>>>>>



#### 72' HEAVYWEIGHT COMBINE with LIGHTED INTERIOR

Suggested price: \$109.00 each

New and existing tooling. Constant amber DC/DCC LED lighting and updated coupler pockets.



BALTIMORE & OHIO\* #1443 with 4-WINDOW DOOR (blue, gray & black) Item No. 13602



NEW YORK CENTRAL® #304 with 4-WINDOW DOOR (green & yellow:) Item No. 13604



SOUTHERN #654 with 2-WINDOW DOOR Item No. 13606



SANTA FE #1524 with 2-WINDOW DOOR (Pullman green) Item No. 13603



UNION PACIFIC\* #2512 with 4-WINDOW DOOR (yellow, gray & red) Item No. 13605



PRR #5159 - POSTWAR with ROUND-WINDOW DOOR (Tuscan red & yellow) Item No. 13607



PAINTED, UNLETTERED - PULLMAN GREEN Item No. 13608

## 72' HEAVYWEIGHT OBSERVATION CAR with LIGHTED INTERIOR

Suggested price: \$109.00 each

The classic 72' Heavyweight Observation Car with Lighted Interior has returned to our line with constant amber DC/DCC LED lighting and updated coupler pockets.



SANTA FE #407 Item No. 13801



PENNSYLVANIA RAILROAD #130 Item No. 13802



#### 72' HEAVYWEIGHT COACH with LIGHTED INTERIOR

Suggested price: \$109.00 each

New and existing tooling. Constant amber DC/DCC LED lighting and updated coupler pockets.



BALTIMORE & OHIO® #5482 (blue, gray & black) Item No. 13702



NEW YORK CENTRAL® #854 (green & yellow) Item No. 13704



SOUTHERN #1050 Item No. 13706



PAINTED, UNLETTERED - PULLMAN GREEN Item No. 13708





SANTA FE #829 (Pullman green) Item No. 13703



UNION PACIFIC® #1115 (yellow, gray & red) Item No. 13705



PRR #4536 - POSTWAR (Tuscan red & yellow) Item No. 13707

## 72' HEAVYWEIGHT OBSERVATION CAR with LIGHTED INTERIOR (continued)



BALTIMORE & OHIO® #901 Item No. 13803



NEW YORK CENTRAL® #9 Item No. 13804





#### PS-2 TWO-BAY COVERED HOPPER

Suggested price: \$49.00 each

All new tooling.



SANTA FE Item No. 73501



BURLINGTON NORTHERN Item No. 73502



B&O® Item No. 73503



NYC® Item No. 73504



PENN CENTRAL Item No. 73505



The Silver Series® rolling stock

- on these pages feature:

   blackened metal wheels

   body-mounted couplers
- non-magnetic axles



#### 56' ACF CENTER-FLOW HOPPER

Suggested price: \$29.00 each





CSXº #256439 Item No. 17501



SANTA FE Item No. 17502



BNSF Item No. 17505



NEW YORK CENTRAL® - JADE GREEN Item No. 17520



NEW YORK CENTRAL\* - GRAY Item No. 17523



CP RAIL Item No. 17529



CARGILL SALT Item No. 17531



SHELL Item No. 17534

>>>>>>



#### CANADIAN 4-BAY CYLINDRICAL GRAIN HOPPER

Suggested price: \$30.00 each



SANTA FE Item No. 19102



GREAT NORTHERN Item No. 19111



CANADIAN NATIONAL Item No. 19113



CP RAIL Item No. 19129



CANADA GRAIN Item No. 19131



CN ENVIRONMENTAL MODE Item No. 19132



CANADIAN NATIONAL - DEMONSTRATOR Item No. 19133



GOVERNMENT OF CANADA - RED Item No. 19134



GOVERNMENT OF CANADA - YELLOW Item No. 19136



ALBERTA/EDMONTON Item No. 19138



HERITAGE FUND Item No. 19139



SASKATCHEWAN - WHEAT HERALD Item No. 19140



POTACAN Item No. 19141



CANADIAN PACIFIC Item No. 19142



POTASH CORPORATION Item No. 19143





#### BETHLEHEM STEEL 100-TON THREE-BAY HOPPER

Suggested price; \$34.00 each



UNION PACIFIC® #36255 Item No. 18702





CONRAIL Item No. 18708



NORFOLK SOUTHERN #144920 Item No. 18709



PENNSYLVANIA #180658 - YELLOW BALL Item No. 18714



DETROIT, TOLEDO & IRONTON Item No. 18730



WHEELING & LAKE ERIE Item No. 18731



WESTERN MARYLAND® #63834 Item No. 18737

## 55-TON 2-BAY USRA OUTSIDE BRACED HOPPER with REMOVABLE COAL LOAD

Suggested price: \$34.00 each



PENNSYLVANIA #158637 Item No. 19507



BALTIMORE & OHIO® #723046 (Capitol Dome) Item No. 19509



ERIE #159100 Item No. 19508



NEW YORK CENTRAL® - BIG FOUR Item No. 19510





NICKEL PLATE ROAD Item No. 19511



40' QUAD HOPPER

Suggested price: \$26.00 each



PENNSYLVANIA #249907 - BLACK (new roadnumber) Item No. 17603



BALTIMORE & OHIO\* #434811 (Capitol Dome; new roadnumber) Item No. 17606



CSX<sup>o</sup> Item No. 17618



SOUTHERN 252450

SOUTHERN Item No. 17604



NORFOLK & WESTERN #12986 (new roadnumber) Item No. 17607



DELAWARE & HUDSON Item No. 17627



CHESAPEAKE & OHIO\*#71511 Item No. 17605



ROCK ISLAND Item No. 17608



BOSTON & MAINE Item No. 17644

### ORE CAR

Suggested price: \$27.00 each



UNION PACIFIC\* Item No. 18601



DULUTH, MISSABE & IRON RANGE #71302 MINERAL RED Item No. 18604



CP RAIL #375514 (Multimark) Item No. 18602



PENNSYLVANIA #14517 TUSCAN RED Item No. 18605



NORFOLK & WESTERN #21998 Item No. 18603



PENNSYLVANIA - BLACK Item No. 18614



#### ACF 50'6" OUTSIDE BRACED SLIDING DOOR BOX CAR

Suggested price: \$38.00 each

Operating sliding doors, 100-ton roller-bearing trucks, metal wheels, detailed underframe, optional tack boards included, and E-Z Mate\* Mark II couplers.





MI EN LE TRUE T

BOX

McCLOUD RIVER Item No. 19602

MIDDLETOWN & NEW IERSEY Item No. 19603

RAIL BOX #44049 Item No. 19610



MAINE CENTRAL Item No. 19611



NORFOLK SOUTHERN Item No. 19612

#### 50' SLIDING DOOR BOX CAR

Suggested price: \$35.00 each



CENTRAL OF GEORGIA (with roof walk) Item No. 19401



ATLANTIC COAST LINE (with roof walk) Item No. 19407



NEW YORK CENTRAL® (with roof walk) Item No. 19402



UNION PACIFIC® (without roof walk) Item No. 19408



PENNSYLVANIA (with roof walk) Item No. 19410



SANTA FE (with roof walk) Item No. 19406



WESTERN MARYLAND® (speed lettering; with roof walk) Item No. 19409



PRR - MERCHANDISE SERVICE (with roof walk) Item No. 19411



>>>>>>



#### EVANS ALL-DOOR BOX CAR

Suggested price: \$28.00 each





SOUTHERN Item No. 18104



TRIANGLE PACIFIC Item No. 18138

#### 50' PLUG-DOOR BOX CAR

Suggested price: \$29.00 each





SANTA FE Item No. 18002



BOY SCOUTS OF AMERICA\* - JAMBOREE Item No. 18004



UNION PACIFIC\* #499637 (illustration shown) Item No. 18005



PENNSYLVANIA Item No. 18014



NEW YORK CENTRAL\* Item No. 18020



FRISCO Item No. 18025



CP RAIL Item No. 18027



NEW HAVEN Item No. 18031



GULF, MOBILE & OHIO Item No. 18032



#### EVANS ALL-DOOR BOX CAR (continued)



**SANTA FE #3785** Item No. 18140



CANADIAN FOREST #4541 Item No. 18141



SOUTHERN PACIFIC™ #51188 Item No. 18142

#### OLD-TIME BOX CAR

Suggested price: \$29.00 each

This early steam era box car looks great with our 4-4-0 American steam locomotive.



UNION PACIFIC® (Furniture Car) Item No. 72302



CANADIAN PACIFIC Item No. 72303

DESIGNATION PACES.





**BOSTON & ALBANY** Item No. 72305



Item No. 72306



#### TRACK CLEANING 40' BOX CAR

Suggested price: \$52,00 each

Our first Track Cleaning Box Car includes a removable dry pad (dishwasher-safe). Replacement pads are available.



The Damage Control Car was used in engineer training for the proper handing of cargo. To simulate the prototype, our Damage Control Car has a clear body shell with a painted screen and printed cargo load.

UNION PACIFIC® (Damage Control Car) Item No. 16316



WESTERN PACIFIC - SILVER (Feather Car) Item No. 16317



TRACK CLEANING REPLACEMENT PADS (2 per pack) Item No. 16949 Suggested price: \$22.00

#### 40' STEAM ERA BOX CAR

Suggested price: \$28.00 each

These box cars from the 1930s-1950s feature steam era prototypical paint schemes.





SANTA FE Item No. 15001



UNION PACIFIC® Item No. 15002



BURLINGTON Item No. 15003



NICKEL PLATE ROAD Item No. 15004



DELAWARE & HUDSON Item No. 15005



CHESAPEAKE & OHIO\* Item No. 15006



40' BOX CAR

Suggested price: \$29.00 each



NEW YORK, SUSQUEHANNA & WESTERN (Suzy Q) Item No. 17001



**GREAT NORTHERN #39392** (new roadnumber) Item No. 17003



SOUTHERN (Look Ahead Look South) Item No. 17004



SEABOARD®#24963 (Through the Heart of Dixie; new roadnumber) Item No. 17005



CHESAPEAKE & OHIO\* (illustration shown) Item No. 17006



CLAUS CANDY CANE CO. (illustration shown) Item No. 17007



PRR MERCHANDISE SERVICE Item No. 17014



BUFFALO CREEK Item No. 17018



MISSOURI PACIFIC "HERBIE" Item No. 17022



CHICAGO & ILLINOIS MIDLAND Item No. 17025



NEW HAVEN - McGINNIS Item No. 17027



NEW HAVEN - RED Item No. 17031



TOLEDO, PEORIA & WESTERN Irem No. 17032



BANGOR & AROOSTOOK Item No. 17038



BOSTON & MAINE Item No. 17048



#### 50' STEEL REEFER

Suggested price: \$29.00 each



UNION PACIFIC® Item No. 17901



CANADIAN PACIFIC Item No. 17906



ERIE LACKAWANNA Item No. 17928



RAILWAY EXPRESS Item No. 17904



SANTA FE #56252 (new roadnumber) Item No. 17907



TROPICANA - ORANGE Item No. 17946



CHICAGO & NORTHWESTERN Item No. 17905



BANGOR & AROOSTOOK (illustration shown) Item No. 17908



TROPICANA - WHITE & GREEN Item No. 17947

## 40' WOOD-SIDE REEFER

Suggested price: \$36.00 each



MERCHANT'S DESPATCH Item No. 19801



AMERICAN REFRIGERATOR TRANSIT COMPANY Irem No. 19803



UNION/SOO LINE Item No. 19802



PURE CARBONIC COMPANY Item No. 19805



GRAND UNION Item No. 19806



ROBERTS "Meats of Distinction" Item No. 19807



SONOMA COUNTY WINES Item No. 19808



#### 50'6" DROP-END GONDOLA with LOADS

Suggested price: \$46.00 each



SCRAP LOAD - MONTANA RAIL LINK #40013 Item No. 71905



STEEL COIL LOAD - LEHIGH VALLEY Item No. 71908

TIRE LOAD - ROCK ISLAND

Item No. 71911





CRUSHED CARS - READING #38114

Item No. 71906

COIL LOAD - CONRAIL Item No. 71909



TIRE LOAD - PENNSYLVANIA Item No. 71912



CRUSHED CARS - CP RAIL #340215 Item No. 71907



SCRAP LOAD PATAPSCO & BACK RIVERS Item No. 71910



40' GONDOLA

Suggested price: \$25.00 each



PENNSYLVANIA #357625 (new roadnumber) Item No. 17202



GREAT NORTHERN Item No. 17211



NORFOLK & WESTERN Item No. 17228



UNION PACIFIC® Item No. 17201



BURLINGTON NORTHERN #500043 (illustration shown) Item No. 17203



CANADIAN NATIONAL Item No. 17213



NORTHERN PACIFIC Item No. 17229



SU UT HE RN

SOUTHERN Item No. 17204



LEHIGH VALLEY Item No. 17227



NEW HAVEN Item No. 17231

>>>>>>



## 40' ANIMATED STOCK CAR

Suggested price: \$35.00 each

Enjoy the fun action as four horse or cow heads (or reindeer heads in Christmas model) peek through windows on both sides as car moves around the track. The car also features sliding doors, metal wheels, and E-Z Mate Mark II couplers.



THERN



SOUTHERN with HORSES Item No. 19702



CHRISTMAS with REINDEER Item No. 19704



D&RGWTM with CATTLE Item No. 19706

UNION PACIFIC® with HORSES Item No. 19701



CHICAGO AND NORTHWESTERN® with HORSES Item No. 19703



SANTA FE with CATTLE Item No. 19705



BALTIMORE & OHIO® with CATTLE Item No. 19707



#### 40' STOCK CAR

Suggested price: \$28.00 each



UNION PACIFIC® Item No. 18501





SANTA FE Item No. 18502



SOUTHERN PACIFIC™ #70325 Item No. 18503



BALTIMORE & OHIO\*#46110 Item No. 18504



CB&Q Item No. 18505



NEW YORK CENTRAL® Item No. 18520



CP RAIL, Item No. 18527

\*\*\*\*\*\*



## 40' THREE-DOME TANK CAR

Suggested price: \$28.00 each





SHELL #1253 Item No. 17101



BRITISH AMERICAN OIL #BAOX 3769 Item No. 17102



ALLEGHENY REFINING Item No. 17103



PENNSYLVANIA #498655 (illustration shown) Item No. 17104



PROTEX INDUSTRIES (illustration shown) Item No. 17105



CARBIDE and CARBON CHEMICALS #303 (new roadnumber) Item No. 17106



QUAKER STATE Item No. 17137



TRANSCONTINENTAL OIL CO. Item No. 17142



COOK PAINT & VARNISH CO. Item No. 17145

#### TRACK CLEANING TANK CAR

Suggested price: \$52.00 each

Includes a removable dry pad (dishwasher-safe) as shown. Replacement pads are available.



MAINTENANCE OF WAY Item No. 16301



UTLX Item No. 16302



UNLETTERED - OXIDE RED Item No. 16303



#### OLD-TIME TANK CAR

Suggested price: \$37.00 each

New & existing tooling. This early steam era tanker looks great with our 4-4-0 American steam locomotive.





B&O\* Item No. 72101

NYC LINES Item No. 72102



VIRGINIA & TRUCKEE Item No. 72104



US MILITARY RAILROAD Item No. 72105

#### TRACK CLEANING TANK CAR (continued)



UNLETTERED - SILVER Item No. 16304



UNION PACIFIC® POTABLE WATER Item No. 16305



TRACK CLEANING REPLACEMENT PADS (2 per pack) Item No. 16949 Suggested price: \$22.00

>>>>>>>



#### 40' SINGLE-DOME TANK CAR

Suggested price: \$28.00 each



U.S. ARMY Item No. 17815



ATLANTIC COAST LINE Item No. 17827



TEXACO Item No. 17828



GRAMPS Item No. 17832



SHELL Item No. 17834



CLARK Item No. 17836



QUAKER STATE Item No. 17837



TIDEWATER Item No. 17842



C. F. SIMONIN'S SONS, INC. Item No. 17847



SPARTON OIL COMPANY Item No. 17848



#### 52' CENTER-DEPRESSED FLAT CAR



with TRANSFORMER Item No. 18348 • Suggested price: \$30.00



with NO LOAD
Item No. 18349 • Suggested price: \$27.00

#### 52' FLAT CAR

Suggested price: \$27.00 each





SANTA FE Item No. 17302



(new roadnumber) Item No. 17303



(illustration shown) Item No. 17304



PENNSYLVANIA Item No. 17314



LOUISVILLE & NASHVILLE Item No. 17315



CHESAPEAKE & OHIO® Item No. 17322



NORTHERN PACIFIC Item No. 17333



NORFOLK & WESTERN Item No. 17342



The Silver Series® rolling stock on these pages feature:

- blackened metal wheels
- body-mounted couplers • non-magnetic axles



#### OLD-TIME MAINTENANCE OF WAY BLACKSMITH CAR

Performs best on 18" radius curves or greater.

Suggested price: \$59.00 each

Equipped with the tools of the trade, this 19th century Blacksmith Car looks great with our 4-4-0 Americans.





**B&O**® Item No. 16401



WESTERN & ATLANTIC RAILROAD Item No. 16402



CENTRAL PACIFIC Item No. 16403



U.S. MILITARY RR Item No. 16404

## OLD-TIME MAINTENANCE OF WAY DERRICK CAR

Performs best on 18" radius curves or greater.

Suggested price: \$59.00 each

With a movable crane, this 19th century Derrick Car looks great with our 4-4-0 Americans.





VIRGINIA & TRUCKEE



PENNSYLVANIA LINES Item No. 16418



CANADIAN PACIFIC Item No. 16417



U.S. MILITARY RR Item No. 16419



### ACF 40' LOG CAR with LOGS

Suggested price: \$64.00 each



1906-1935 VERSION Item No. 18332



1935-1960 VERSION Item No. 18849



Die-cast car with painted resin logs

### ACF 40' LOG CAR with LOG SKIDDER and CRATES



NON-OPERATING LOG SKIDDER and CRATES on 40' LOG CAR Item No. 18301

### LOG SKIDDER

Suggested price: \$36.00



NON-OPERATING LOG SKIDDER (2 per card) Item No. 18302

### 250-TON STEAM CRANE & BOOM TENDER

Crane swivels 360°. Removable knob included for adjusting boom position.

Suggested price: \$69.00 each





SANTA FE Item No. 16102



PENNSYLVANIA Item No. 16114



MAINTENANCE OF WAY Item No. 16138



READING Item No. 16110



CHESAPEAKE & OHIO® Item No. 16122



PAINTED, UNLETTERED Item No. 16149



### 1950s/60s TRUCK CAB and TWO PIGGYBACK TRAILERS

Suggested price: \$66.00 each











### 52'6" FLAT CAR with 35' PIGGYBACK TRAILER

Suggested price: \$51.00 each

The 52'6" Flat Car has ramps that you can lift up and down and body-mounted *E-Z Mate*® Mark II couplers. The removable 35' Piggyback Trailer features graphics to correspond with the prototype.



SANTA FE with NAVAJO FREIGHT LINES TRAILER Item No. 16701



BALTIMORE & OHIO® with REA TRAILER Item No. 16702



NEW YORK CENTRAL® with NYC® TRAILER Item No. 16703



READING with READING TRAILER Item No. 16704



WESTERN MARYLAND® with WESTERN MARYLAND® TRAILER Item No. 16706



NEW HAVEN with NEW HAVEN TRAILER Item No. 16707



NEW YORK CENTRAL® with PACEMAKER TRAILER Item No. 16708

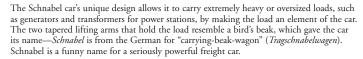




### 380-TON SCHNABEL CAR with TRANSFORMER LOAD (North American style)

27.5" long; performs best on 22" radius curves or greater.

Suggested price: \$329.00 each





### Features include:

- 16 sets of 125-ton roller-bearing trucks
- prototypically correct 36" metal wheels
- RP25 wheel contours
- 8 span bolsters
- detailed transformer load
- · molded hydraulic lines and pumps



BLUE & BLACK with GRAY LOAD and BLACK TRUCKS Item No. 80501







RED & BLACK with GRAY LOAD and SILVER TRUCKS Item No. 80503



BLUE & BLACK Item No. 80511



### GRAY & BLACK





### NORTHEAST STEEL CABOOSE

Suggested price: \$40.00 each



PAINTED, UNLETTERED - CABOOSE RED Item No. 16806



DELAWARE & HUDSON Item No. 16812



WESTERN MARYLAND® #1858 (speed lettering) Item No. 16816



BOSTON & MAINE #C-120 Item No. 16818





LEHIGH VALLEY #95094 Item No. 16815



NORFOLK and WESTERN - RED #500825 Item No. 16817



**NEW HAVEN #C-543** Item No. 16820



### BOBBER CABOOSE

Suggested price: \$26.00 each



PENNSYLVANIA #476087 (new roadnumber; illustration shown) Item No. 18402



**DURANGO & SILVERTON - YELLOW** (illustration shown) Item No. 18403





BALTIMORE & OHIO® #C-1775 (illustration shown) Item No. 18404



CASS SCENIC R.R. Item No. 18445



PAINTED, UNLETTERED - RED Item No. 18449

### 36' WIDE-VISION CABOOSE

Suggested price: \$27.00 each



UNION PACIFIC® Item No. 17701



CHESSIE® - YELLOW Item No. 17709



SANTA FE #999771 - RED (illustration shown) Item No. 17704



RIO GRANDE™ Item No. 17725



CHESAPEAKE & OHIO® #3260 (illustration shown) Item No. 17705



CHESSIE® - ORANGE Item No. 17726

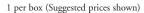


ERIE LACKAWANNA Item No. 17728





### DECODER-EQUIPPED HO SCALE NICKEL SILVER E-Z TRACK® TURNOUTS





>>>>>>



Includes addressable DCC decoder compatible with all NMRA-compliant DCC controllers.



E-Z COMMAND® DCC TURNOUT - LEFT Item No. 44130 • \$66.00



E-Z COMMAND® DCC TURNOUT - RIGHT Item No. 44131 • \$66.00



*E-Z COMMAND*® DCC #4 TURNOUT - LEFT Item No. 44139 • \$79.00



*E-Z COMMAND*® DCC #4 TURNOUT - RIGHT Item No. 44140 • \$79.00



E-Z COMMAND® DCC #5 TURNOUT - LEFT Item No. 44132 • \$79.00



*E-Z COMMAND®* DCC #5 TURNOUT - RIGHT Item No. 44133 • \$79.00



*E-Z COMMAND®* DCC #5 WYE TURNOUT Item No. 44134 • \$79.00



*E-Z COMMAND®* DCC #6 TURNOUT - LEFT Item No. 44135 • \$93.00



E-Z COMMAND® DCC #6 TURNOUT - RIGHT Item No. 44136 • \$93.00



E-Z COMMAND® DCC #6 SINGLE CROSSOVER TURNOUT - LEFT Item No. 44137 • \$107.00



*E-Z COMMAND®* DCC #6 SINGLE CROSSOVER TURNOUT - RIGHT Item No. 44138 • \$107.00



# Bachmann's exclusive E-Z Track® System makes set-up quick, easy and fun!

See following pages for product photos. All analog turnouts (non-DCC) require AC accessory power supply for operation.

81	8	0 , 1 , 1 , 11 ,	
	NICKEL SILVER/GRAY	ROADBED E-Z TRACK® BY THE CARD	Suggested price:
OL COLOR	Item No. 44501	18" RADIUS CURVED TRACK (4/card)	\$16.00
	Item No. 44502	18" RADIUS CURVED TERMINAL RERAILER with WIRE (1/card)	\$11.50
	Item No. 44503	22" RADIUS CURVED TRACK (4/card)	\$21.00
	Item No. 44504	33.25" RADIUS 18 DEGREE CURVED TRACK (5/card)	\$27.50
I	Item No. 44505	15" RADIUS CURVED TRACK (4/card)	\$18.00
	Item No. 44506 Item No. 44507	28" RADIUS 18 DEGREE CURVED TRACK (5/card) 35.50" RADIUS 18 DEGREE CURVED TRACK (5/card)	\$27.50 \$27.50
	Item No. 44507	33.25" RADIUS 6 DEGREE CURVED TRACK (4/card)	\$20.00
	Item No. 44509	33.25" RADIUS 12 DEGREE CURVED TRACK (4/card)	\$20.00
	Item No. 44510	9" STRAIGHT TERMINAL RERAILER with WIRE (1/card)	\$11.50
	Item No. 44511	9" STRAIGHT TRACK (4/card)	\$16.00
	Item No. 44512	3" STRAIGHT TRACK (4/card)	\$11.50
	Item No. 44513	2.25" STRAIGHT TRACK (4/card)	\$11.50
	Item No. 44514	4.50" STRAIGHT TRACK (4/card)	\$13.00
	Item No. 44519	26" RADIUS CURVED TRACK (5/card)	\$27.50
	Item No. 44528	9" STRAIGHT RERAILER (2/card)	\$10.50
	Item No. 44529	18" RADIUS CURVED RERAILER (2/card)	\$10.50
IIII	Item No. 44530	ONE-THIRD SECTION 18" RADIUS CURVED TRACK (4/card)	\$12.00
	Item No. 44531	HALF SECTION 18" RADIUS CURVED TRACK (4/card)	\$12.00
iiii	Item No. 44532	HALF SECTION 22" RADIUS CURVED TRACK (4/card)	\$18.00
	Item No. 44540 Item No. 44541	30 DEGREE CROSSING (1/card)	\$19.00 \$23.00
III	Item No. 44542	90 DEGREE CROSSING (1/card) 60 DEGREE CROSSING (1/card)	\$19.50
	Item No. 44543	45 DEGREE CROSSING (1/card)	\$19.00
	Item No. 44557	#4 TURNOUT - LEFT (1/card)	\$51.00
	Item No. 44558	#4 TURNOUT - RIGHT (1/card)	\$51.00
	Item No. 44559	#4 TURNOUT - RIGHT (1/card) #6 TURNOUT - LEFT (1/card)	\$64.00
	Item No. 44560	#6 TURNOUT - RIGHT (1/card)	\$64.00
	Item No. 44561	REMOTE TURNOUT - LEFT (1/card)	\$39.00
	Item No. 44562	REMOTE TURNOUT - RIGHT (1/card)	\$39.00
IEI	Item No. 44565	#5 TURNOUT - LEFT (1/card)	\$52.00
	Item No. 44566	#5 TURNOUT - RIGHT (1/card)	\$52.00
	Item No. 44569	#5 WYE TURNOUT (1/card)	\$52.00
	Item No. 44575	#6 REMOTE CROSSOVER TURNOUT - LEFT (1/box)	\$95.00
	Item No. 44576 Item No. 44591	#6 REMOTE CROSSOVER TURNOUT - RIGHT (1/box)	\$95.00 \$17.00
	Item No. 44592	HAYES BUMPERS (2/card) CONNECTOR TRACK ASSORTMENT	\$17.00
	Item 10. 44372	(2 each .75", 1", 1.25", 1.5" and 2" straight pieces per card)	\$20.00
(1 <del>111</del> 11)	Item No. 44594	NICKEL SILVER <i>E-Z TRACK</i> ® LAYOUT EXPANDER SET	\$121.00
	Item No. 44596	WORLD'S GREATEST HOBBY® TRACK PACK	\$279.00
BULK PACK	Item No. 44597	9" POWER TERMINAL with INSULATED GAP (2/card)	\$40.00
36" LONG STRAIGHT	DITT VICKET STIVE	DICDAY DOADDED E 7 TDACE® (DY THE CADTON)	C . 1
(25/box) Item No. 44584	Item No. 44580	R/GRAY ROADBED E-Z TRACK® (BY THE CARTON)  18" RADIUS CURVED TRACK - BULK (50 pieces per carton)	Suggested price: \$172.00
Item No. 44364	Item No. 44581	9" STRAIGHT TRACK - BULK (50 pieces per carton)	\$172.00
	Item No. 44583	22" RADIUS CURVED TRACK - BULK (50 pieces per carton)	\$242.00
	Item No. 44584	36" STRAIGHT TRACK - BULK (25 pieces per carton)	\$429.00
	Item No. 44588	18" STRAIGHT TRACK - BULK (25 pieces per carton)	\$199.00
	DECODED FOLLIDDED		c 1 :
	Item No. 44130	O NICKEL SILVER E-Z TRACK® TURNOUTS E-Z COMMAND® DCC TURNOUT - LEFT (1/box)	Suggested price: \$66.00
	Item No. 44131	E-Z COMMAND® DCC TURNOUT - RIGHT (1/box)	\$66.00
	Item No. 44132	E-Z COMMAND® DCC TURNOUT - RIGHT (1/box) E-Z COMMAND® DCC #5 TURNOUT - LEFT (1/box)	\$79.00
	Item No. 44133	E-Z COMMAND® DCC #5 TURNOUT - RIGHT (1/box)	\$79.00
	Item No. 44134	E-Z COMMAND® DCC #5 WYE TURNOUT (1/box)	* \$79.00
	Item No. 44135	E-Z COMMAND® DCC #6 TURNOUT - LEFT (1/box)	\$93.00
	Item No. 44136	E-Z COMMAND® DCC #6 TURNOUT - RIGHT (1/box)	DARD \$93.00
	Item No. 44137	E-Z COMMAND® DCC #6 SINGLE CROSSOVER	¢107.00
	I NI- 44129	TURNOUT - LEFT (1/box)	\$107.00
	Item No. 44138	E-Z COMMAND® DCC #6 SINGLE CROSSOVER TURNOUT - RIGHT (1/box)	\$107.00
	Item No. 44139	E-Z COMMAND® DCC #4 TURNOUT - LEFT (1/box)	\$79.00
	Item No. 44140	E-Z COMMAND® DCC #4 TURNOUT - EEFT (1/80x) E-Z COMMAND® DCC #4 TURNOUT - RIGHT (1/box)	\$79.00
	-		
		REVERSING NICKEL SILVER E-Z TRACK®	Suggested price:
	Item No. 44547 Item No. 44548	NICKEL SILVER <i>E-Z TRACK</i> ® REVERSING SYSTEM For auto-reversing sets only: 9" STRAIGHT TRACK (4/card)	\$205.00 \$43.00
	Item No. 44549	For auto-reversing sets only: 9 31 RAIGHT TRACK (4/card) For auto-reversing sets only: 18" RADIUS CURVED TRACK (4/card)	\$43.00
	11011110. 41/1/	Tot auto revelsing sets only. To Total to Services Tronck (4/card)	Ψ-1.00



# Bachmann's exclusive E-Z Track® System makes set-up quick, easy and fun!

See following pages for product photos (shown in nickel silver/gray roadbed only for illustrative purpose). All analog turnouts (non-DCC) require AC accessory power supply for operation.

STEEL ALLOY/BLAC	CK ROADBED E-Z TRACK® by the card	Suggested price:
Item No. 44401	18" RADIUS CURVED TRACK (4/card)	\$12.00
Item No. 44402	18" RADIUS CURVED TERMINAL RÉRAILER with WIRE (1/card)	\$11.00
Item No. 44403	22" RADIUS CURVED TRACK (4/card)	\$13.75
Item No. 44410	9" STRAIGHT TERMINAL RERAILER with WIRE (1/card)	\$11.00
Item No. 44411	9" STRAIGHT TRACK (4/card)	\$12.00
Item No. 44412	3" STRAIGHT TRACK (4/card)	\$10.00
Item No. 44428	9" STRAIGHT RERAILER (2/card)	\$7.50
Item No. 44429	18" RADIUS CURVED RERAILER (2/card)	\$7.50
Item No. 44440	30 DEGREE CROSSING (1/card)	\$12.00
Item No. 44441	90 DEGREE CROSSING (1/card)	\$16.00
Item No. 44461	REMOTE TURNOUT - LEFT (1/card)	\$30.00
Item No. 44462	REMOTE TURNOUT - RIGHT (1/card)	\$30.00
Item No. 44491	HAYES BUMPERS (2/card)	\$16.50
Item No. 44494	STEEL ALLOY <i>E-Z TRACK®</i> LAYOUT EXPANDER SET	\$87.00
Item No. 44497	STEEL ALLOY WORLD'S GREATEST HOBBY® TRACK PACK	\$195.00

BULK STEEL ALLOY/BL	ACK ROADBED E-Z TRACK® by the carton	Suggested price:
Item No. 44480	18" RADIUS CURVED TRACK - BULK (50 pieces per carton)	\$105.00
Item No. 44481	9" STRAIGHT TRACK - BULK (50 pieces per carton)	\$105.00
Item No. 44483	22" RADIUS CURVED TRACK - BULK (50 pieces per carton)	\$155.00
Item No. 44486	36" STRAIGHT TRACK - BULK (25 pieces per carton)	\$275.00

ADDITIONAL ACCESS	Suggested price:	
Item No. 42901	HO/On30 E-Z RIDERS™	88 1
	with BALL-BEARING ROLLERS (4 per pack)	\$83.00
Item No. 42903	36" FLAT BACK WHEEL SETS (12 per card)	\$20.00
Item No. 42904	36" FLAT BACK WHEEL SETS (12 per card) 33" FLAT BACK WHEEL SETS (12 per card)	\$20.00
Item No. 44471	14-PIECE <i>E-Z TRACK®</i> GRADUATÉD PIER SET	\$30.00
Item No. 44472	8-PIECE <i>E-Z TRACK</i> ® TALL PIER SET	\$24.00
Item No. 44473	E-Z TRACK® TRUSS BRIDGE with BLINKING LIGHT	\$25.00
Item No. 44475	STEEL ALLOY OVER-UNDER FIGURE 8 TRACK PACK	price to be announced
Item No. 44487	STEEL ALLOY <i>E-Z TRACK®</i> FIGURE 8 TRACK PACK	\$76.00
Item No. 44492	E-Z <sup>®</sup> RAILER	\$3.75
Item No. 44498	10' POWER EXTENSION WIRE - RED (1/card)	\$12.00
Item No. 44499	RAIL JOINERS (36/card)	\$9.00
Item No. 44579	<i>E-Z Track</i> ® Crossing gate	\$48.00
Item No. 44595	18-PIECE <i>E-Z TRACK</i> ® GRADUATED PIER SET	
	(for higher HO elevation & On30 clearances)	\$41.00
Item No. 44598	10' REMOTE SWITCH EXTENSION WIRE - GREEN (1/card)	\$16.00
Item No. 46299	MOTORIZED TURNTABLE	\$205.00

PLUG-IN 10' POWER EXTENSION WIRE - RED

Item No. 44371

ADDITIONAL ACCESSORY ITEMS



PLUG-IN 10' REMOTE SWITCH EXTENSION WIRE - GREEN Item No. 44598 • (1/card)



15" RADIUS CURVED TRACK Item No. 44505 • (4/card)

> make up one third (120°) of a 30"



36° CODE 100 NICKEL SILVER FLEX TRACK (25 per box) Note: This item is not part of the E-Z Track® system (it does not have attached roadbed with clips).

ONE-THIRD SECTION 18" RADIUS CURVED TRACK Item No. 44530 • (4/card)

\$199.00





HALF SECTION 18" RADIUS CURVED TRACK Item No. 44531 • (4/card)



18" RADIUS CURVED TRACK Item No. 44501 • (4/card)



4 pieces of track make up one third (120°) of an 36" diameter circle.

# 18" RADIUS CURVED RERAILER

Item No. 44529 • (2/card)



18" RADIUS CURVED TERMINAL RERAILER with WIRE Item No. 44502 • (1/card)



HALF SECTION 22" RADIUS CURVED TRACK





22" RADIUS CURVED TRACK Item No. 44503 • (4/card)



4 pieces of track make up one quarter (90°) of a 44" diameter circle.



26" RADIUS CURVED TRACK Item No. 44519 • (5/card)



5 pieces of track make up one quarter (90°) of a 52" diameter circle.





5 pieces of track make up one quarter (90°) of a 56" diameter circle.

### 33.25" RADIUS 6 DEGREE CURVED TRACK Item No. 44508 • (4/card)



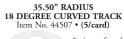
33.25" RADIUS 12 DEGREE CURVED TRACK Item No. 44509 • (4/card)



33.25" RADIUS 18 DEGREE CURVED TRACK Item No. 44504 • (5/card)



5 pieces of track make up one quarter (90°) of a 66.50" diameter circle.





5 pieces of track make up one quarter (90°) of a 71" diameter circle.



### CONNECTOR ASSORTMENT Item No. 44592 • (10/card)



2 each .75", 1", 1.25", 1.5", and 2" straight pieces per card.

# **2.25" STRAIGHT TRACK** Item No. 44513 • (4/card)



**3" STRAIGHT TRACK** Item No. 44512 • (4/card)



**4.50" STRAIGHT TRACK** Item No. 44514 • (4/card)



9" STRAIGHT TRACK Item No. 44511 • (4/card)



9" STRAIGHT RERAILER Item No. 44528 • (2/card)



9" STRAIGHT TERMINAL RERAILER with WIRE Item No. 44510 • (1/card)



9" POWER TERMINAL with INSULATED GAP Item No. 44597 • (2/card)



For under track power connection and reverse loop operation.

### **30 DEGREE CROSSING** Item No. 44540 • (1/card)



This 30 Degree Crossing is the centerpiece of a basic "Figure 8" track configuration. To make a 76" x 39" Figure 8 you also need: 21 pieces of 18" Radius Curved Track and 1 piece 18" Radius Curved Rerailer.

### 45 DEGREE CROSSING Item No. 44543 • (1/card)



60 DEGREE CROSSING Item No. 44542 • (1/card)



90 DEGREE CROSSING Item No. 44541 • (1/card)



This 90 Degree Crossing has many useful applications in nailroad design. However, if your goal is to make a "Figure 8" layout, you should start with a 30 Degree Crossing.



#4 TURNOUT - LEFT Item No. 44557 • (1/card)



#4 TURNOUT - RIGHT Item No. 44558 • (1/card)



**REMOTE TURNOUT - LEFT** Item No. 44561 • (1/card)



REMOTE TURNOUT - RIGHT Item No. 44562 • (1/card)



#5 TURNOUT - LEFT Item No. 44565 • (1/card)



#5 TURNOUT - RIGHT Item No. 44566 • (1/card)



#5 WYE TURNOUT Item No. 44569 • (1/card)



#6 TURNOUT - LEFT Item No. 44559 • (1/card)



#6 TURNOUT - RIGHT Item No. 44560 • (1/card)



#6 REMOTE CROSSOVER TURNOUT - LEFT Item No. 44575 • (1/box)



#6 REMOTE CROSSOVER TURNOUT - RIGHT



HAYES BUMPERS Item No. 44591 • (2/card)





# NICKEL SILVER *E-Z TRACK*® AUTO-REVERSING TRACK SYSTEM

Item No. 44547 • Suggested price: \$205.00

Featuring our electronic auto-reversing *E-Z Track*®, this track set is the perfect solution for point-to-point passenger and freight transit on your layout. With a variable speed controller, you can determine the rate of travel and bring your town or city to life! Add-on track sections are also available separately (Item Nos. 44548 & 44549).

- 4 pieces of 9" straight auto-reversing E-Z Track®
- 4 pieces of 18" radius curved auto-reversing E-Z Track®
- 2 pieces of 9" straight E-Z Track®
- 2 Hayes bumpers
- power pack and variable speed controller
- illustrated instructions



# ELECTRONIC AUTO-REVERSING NICKEL SILVER E-Z TRACK®

Suggested price: \$43.00 each

You can expand your auto-reversing train set or track system with Electronic Auto-Reversing Nickel Silver *E-Z Track®* sections. Available in 9" straight and 18" radius curved sections, this electronically equipped track is specifically designed for the openend track configuration of our autoreversing track system, allowing you to go virtually anywhere in your layout.



Note: this track will not operate as reversing track unless it is used in conjunction with train set numbers 00401, 00402, 25016, 25017, 25100, or with our auto-reversing track system, Item No. 44547



AUTO-REVERSING 9" STRAIGHT (4 per card)

Item No. 44548

AUTO-REVERSING 18" RADIUS CURVED
(4 per card)
Item No. 44549


### 36" CODE 100 NICKEL SILVER FLEX TRACK

Item No. 44371 • Suggested price: \$199.00

Made from all new tooling, our nickel silver Code 100 Flex Track features American-style finescale ABS plastic wood-grained ties. Offered in 36" sections, this track conforms to NMRA standards.

### Features include:

- · all-new tooling
- Code 100 nickel silver rail
- American-style finescale black ABS plastic wood-grained ties
- low-profile ties with tie plates and spike heads
- conforms to NMRA standards



### 36" CODE 100 NICKEL SILVER FLEX TRACK

(25 pieces per box) (\$7.96 per individual piece of track)



### E-Z TRACK® PIER SETS



14-PIECE GRADUATED PIER SET (33/8" vertical clearance under the tallest pier) Item No. 44471 • Suggested price: \$30.00



18-PIECE GRADUATED PIER SET

(appropriate for higher HO elevations and On30 clearances; 3%" vertical clearance under the tallest pier) Item No. 44595 • Suggested price: \$41.00

8-PIECE TALL PIER SET (33/8" vertical clearance) Item No. 44472 • Suggested price: \$24.00

### E-Z® RAILER

Item No. 44492 • Suggested price: \$3.75

Lets you simply slide your HO and On30 trains onto the track. Compatible with all track brands.



### HO/On30 E-Z RIDERS™ with BALL-BEARING ROLLERS (4 per pack)

Item No. 42901 • Suggested price: \$83.00

· full electrical pick-up



### E-Z TRACK® CROSSING GATE

Item No. 44579 • Suggested price: \$48.00



### E-Z TRACK® TRUSS BRIDGE with BLINKING LIGHT

Item No. 44473 • Suggested price: \$25.00



### WHEEL SETS

Suggested price: \$20.00 each



### 36" FLAT BACK WHEEL SETS

(12 per card) Item No. 42903



33" FLAT BACK WHEEL SETS (12 per card) Item No. 42904



**RAIL JOINERS** (36 per card) Item No. 44499 Suggested price: \$9.00

Greatest



### WORLD'S GREATEST HOBBY® FIRST RAILROAD TRACK PACK

It's never been easier to get started in model railroading! Our World's Greatest Hobby® First Railroad Track Pack contains all the track you need to build the 4' x 8' layout (shown below) featured in the included DVD, Building Your First Model Railroad. Hosted by actor and model railroad enthusiast Michael Gross, the easy-to-follow video will quickly get you on track for fun with the World's Greatest Hobby!

### 45-piece World's Greatest Hobby® Your First Railroad Track Pack includes:

- World's Greatest Hobby Building Your First Model Railroad DVD, hosted by actor and model railroad enthusiast Michael Gross
- nine 9" straights
- one 9" terminal/rerailer
- one 9" rerailer
- twenty 18" radius curves
- two 3" straights
- two remote turnouts left
- two remote turnouts right
- two Hayes bumpers
- four switch wires (green)
- one terminal wire (red)

### Bachmann HO scale E-Z Track® features:

- · clear tie spacing
- · low-profile spike heads
- modeled from AAR track engineering dimensions





with STEEL ALLOY HO SCALE E-Z TRACK® Item No. 44497 • Suggested price: \$195.00




with NICKEL SILVER HO SCALE E-Z TRACK® Item No. 44596 • Suggested price: \$279.00

# E-Z® MODEL RAILROADS The E-Z Track® Planning Guide & Layout Book

Item No. 99978 • Suggested price: \$29.50

With E-Z® Model Railroads, beginning and advanced modelers can learn how to set up and run a railroad using Bachmann's snap-fit E-Z Track® system. From choosing a layout style to wiring and track planning techniques, readers are walked through virtually every step of the design and construction process.

- six in-depth layouts, plus 20 additional layout designs
- tips for beginning to advanced modelers, including weathering and scenery chapters
- 124 color pages





### STEEL ALLOY E-Z TRACK® OVER-UNDER FIGURE 8 TRACK PACK

Item No. 44475 • Price to be announced

Railroading fun gets bigger and better with our steel alloy E-Z Track® Over-Under Figure 8 Track Pack! Create a giant 78" x 36" over-under "Figure 8" with the 14-piece graduated pier set and 20 pieces of 18" radius curved E-Z Track® included in this track pack.

# (Train not included.

### Features include:

- 19 pieces 18" radius curved track
- 1 piece 18" radius curved terminal rerailer
- 14-piece graduated pier set (33/8" vertical clearance under the tallest pier)

### STEEL ALLOY E-Z TRACK® FIGURE 8 TRACK PACK

Item No. 44487 • Suggested price: \$76.00

Includes all the steel alloy E-Z Track® you need to create a complete 76" x 39" Figure 8.

### Set contains:

- 30 degree crossing track
- 21 pieces of 18" radius curved track
- 18" curved terminal rerailer

# BACHMANN E-Z TRACK" FIGURE 8 TRACK PA

### E-Z TRACK® LAYOUT EXPANDER SETS

With the E-Z Track® Expander Set, you can add to the track included with our train sets or create new configurations of turnouts, branchlines, and double-track mainlines on your existing railroad. Also, a handy track plan manual included with the Expander Set contains ideas to inspire railroad tycoons of all ages. Offered in steel alloy (with black roadbed) or nickel silver (with gray roadbed) versions.



STEEL ALLOY Item No. 44494 • Suggested price: \$87.00

12 pieces of snap-fit E-Z Track®, including 4 pieces of 9" straight, 4 pieces 18" radius curved track, 1 manual turnout-left, 1 manual turnout-right, and 2 Hayes bumpers

### Features include:

- quick, easy assembly on floors, tables, and carpets without the need for special tools or fasteners
- helpful track plan manual



NICKEL SILVER Item No. 44594 • Suggested price: \$121.00

12 pieces of snap-fit E-Z Track®, including 4 pieces of 9" straight, 4 pieces 18" radius curved track, 1 remote turnout-left, 1 remote turnout-right, and 2 Hayes bumpers



### MOTORIZED TURNTABLE

Item No. 46299 • Suggested price: \$205.00

This DCC-ready HO scale motorized turntable includes 16 indexed track positions, gear drive, and direction control switch for easy operation on your railroad.

### Features:

- 16 nickel silver track positions
- · gear drive
- · spring-loaded direction switch
- turntable indexed to each track section for accurate alignment
- DCC-ready with 8-pin dummy plug
- · painted maintenance building
- prototypical operator's cabin





(Note: Locomotive not included)

Use our 16 x 25 x 5mm E-Z Command® DCC Decoder with NMRA 8-Pin Plug (Item No. 44915) to add DCC control to this Motorized Turntable.







### Magnetically Operated Knuckle Couplers

E-Z Mate® couplers make use of precision molding techniques to allow the molding of springs as an integral part of the knuckle coupler; E-Z Mate® Mark II couplers include an integrated metal coil spring, E-Z Mate® and E-Z Mate® Mark II couplers eliminate the problems and expense associated with separate coil springs.

To install E-Z Mate® and E-Z Mate® Mark II couplers, just remove the coupler pocket cover, drop in the coupler, and replace the cover. Operation is simple as well. E-Z Mate® and E-Z Mate® Mark II couplers operate with a standard metal "glad hand" and under-track magnet, and they are completely compatible with all magnetically operated knuckle couplers currently on the market. (Our under-track magnet comes with a trackside brakeman figure to indicate the magnet's position.) Coupling, uncoupling, and other yard operations are all performed with ease.



### E-Z MATE® Magnetic Knuckle Couplers

12 coupler pairs per card • Suggested price: \$22.00 each card Item No. 78005 Center Shank - Medium

E-Z MATE® Magnetic Knuckle Couplers - Economy Pack 25 coupler pairs per card • Suggested price: \$38.00 each card Item No. 78105 Center Shank - Medium





### E-Z MATE® MARK II Magnetic Knuckle Couplers with Metal Coil Springs

12 coupler pairs per card • Suggested price: \$30.00 each card Item No. 78021 Over Shank - Long

Item No. 78022 Over Shank - Medium Item No. 78024 Center Shank - Long Item No. 78025 Center Shank - Medium Item No. 78026 Center Shank - Short Item No. 78027 Under Shank - Long Item No. 78028 Under Shank - Medium **Under Shank - Short** Item No. 78029



### E-Z MATE® MARK II Magnetic Knuckle Couplers with Metal Coil Springs - Economy Pack

25 coupler pairs per card • Suggested price: \$50.00 each card Item No. 78125 Center Shank - Medium

### NEM COUPLER (E-Z MATE® MARK II)

12 coupler pairs per card • Suggested price: \$30.00 each card

This NEM Mark II coupler fits into standard European coupler pockets for simple conversion to E-Z Mate® operation.

Item No. 78035 Center Shank - Medium



### MAGNET with BRAKEMAN (1 per card)

Item No. 78999 • Suggested price: \$5.75



### HOOK-AND-LOOP COUPLERS (3 pairs per pack)

Item No. 78979 • Suggested price: \$13.00

These couplers are compatible with most of our Thomas & Friends™ products and many European prototype models.



# Golden Spike® with Digital Control

an E-Z Track® set

Item No. 24131 Suggested price: \$475.00

Celebrate the freedom of digital control and the spirit of Western railroads with the Golden Spike?! With this dual-engine set you can create your own bustling freight railroad. Our exclusive E-Z Command® digital control system lets you independently control the speed, direction, and lighting of two decoderequipped locomotives.

# This digitally controlled train set features:

- DCC-equipped EMD NW-2 locomotive with operating headlight
- DCC-equipped GP7 locomotive with operating headlight
- box car
- three-dome tank car
- wide-vision caboose
- E-Z Command® Control Center with wall pack and plug-in wiring
- 34" x 24" oval and siding of nickel silver E-Z Track®, including 11 pieces curved track, 5 pieces straight track, and 1 curved plug-in terminal rerailer
- manual turnout-left
- Hayes bumper
- magnet with brakeman figure
- · illustrated instruction manual



# The Broadway Limited NEW

an E-Z Track® set

Item No. 24026 • Suggested price: \$339.00

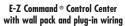
Pennsylvania Railroad's Broadway Limited carried passengers in style between New York City and Chicago for over 40 years, starting in 1912. Rather than New York City's famed thoroughfare, it was named for the railroad's "broad way," four-track mainline. With three elegant Tuscan red cars pulled by a classic 4-6-0 steam locomotive, Bachmann's Broadway Limited set is ready to carry on the Pennsylvania Railroad's grand tradition for your N scale passengers. This ready-to-run train set includes:

- 4-6-0 locomotive with operating headlight and tender
- combine
- coach
- · observation car
- 34" x 24" oval of nickel silver E-Z Track® including 11 pieces curved track, 4 pieces straight track, and 1 curved plug-in terminal rerailer
- · power pack and speed controller
- · illustrated instruction manual











Simultaneous control of speed, direction, and lighting for realistic ACTION and FUN!





# **Super Chief**

an E-Z Track® set

Item No. 24021 • Suggested price: \$159.00

ONLINE







With the pride and power of a born leader, the mighty *Super Chief* thunders along the rails. Spearheading the charge is an F7-A diesel locomotive with the Santa Fe's distinctive red and silver "war bonnet" paint scheme. The N scale *Super Chief* ready-to-run set comes complete with:

- F7-A locomotive with operating headlight
- box car
- steel gondola
- off-center caboose



- 24" circle of nickel silver E-Z Track®, including 11 pieces curved track and 1 curved plug-in terminal rerailer
- · power pack and speed controller
- · illustrated instruction manual





# **Thunder Valley**

an E-Z Track® set

Item No. 24013 Suggested price: \$159.00

The rails rumble and the engine roars as the mighty *Thunder Valley* rounds the bend, hauling freight to destinations far and wide. This train set comes complete with Bachmann's exclusive *E-Z Track*® snap-fit track and roadbed system, plus:

- an EMD GP40 diesel locomotive with operating headlight
- steel reefer
- three-dome tank car
- wide-vision caboose
- 24" circle of nickel silver E-Z Track®, including 11 pieces curved track and 1 curved plug-in terminal rerailer
- power pack and speed controller
- illustrated instruction manual





# McKinley Explorer

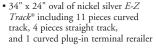
an E-Z Track® set

Item No. 24023 Suggested price: \$209.00

Treating passengers to breathtaking views of the Alaskan wilderness in special vista-dome cars is the *McKinley Explorer*. Operating today from Anchorage to Fairbanks, and running past Denali National Park, this train's

lucky riders might thrill to the sight of bear, moose, Dall sheep and bald eagles. Powered by a GP40 diesel, our N scale McKinley Explorer set comes complete with:

- EMD GP40 locomotive with operating headlight
- three full-dome passenger cars (the *Kenai*, *Knik* and *Deshka*, all named after Alaskan rivers)



- power pack and speed controller
- illustrated instruction manual



~~~~~~

# Spirit of Christmas

an E-Z Track® set

Item No. 24017 • Suggested price: \$225.00

Good things come in small packages. This is certainly true when it comes to the *Spirit of Christmas* N scale set. Perfect for under-the-tree in a small space and festively decorated for a very Merry Christmas, this ready-to-run set features:

- 0-6-0 steam locomotive and tender
- old-time combine
- two old-time coaches
- 34" x 24" oval of nickel silver E-Z Track® including 11 pieces curved track, 4 pieces straight track, and 1 curved plug-in terminal rerailer
- power pack and speed controller
- illustrated instruction manual



















# **Durango & Silverton**

an E-Z Track® set

Item No. 24020 • Suggested price: \$209.00

Built originally as a mining line, the scenic value of the Durango & Silverton was quickly recognized in passenger service. After surviving natural disasters, wars, and financial instability, a determined staff (and starring roles in several Hollywood movies) promoted the tourism that ensures the line's survival to this day. Now recognized as a National Historic Landmark and a National Historic Civil Engineering Landmark, the Durango & Silverton continues to provide year-round tourist service. Our N scale *Durango & Silverton* ready-to-run set comes complete with:





- 0-6-0 locomotive and tender
- old-time combine
- two old-time coaches
- 34" x 24" oval of nickel silver E-Z Track® including 11 pieces curved track, 4 pieces straight track, and 1 curved plug-in terminal rerailer

# **Empire Builder**

an E-Z Track® set

Item No. 24009 • Suggested price: \$335.00

American railroads helped build great fortunes and the wealth of the Nation. Doing its part, our *Empire Builder* train set comes complete with Bachmann's exclusive *E-Z Track*® snap-fit track and roadbed system, plus:

- a Northern 4-8-4 steam locomotive and tender with operating headlight
- · wood reefer



Piece Set

- single-dome tank car
- center-flow hopper
- plug-door box car
- wood stock car
- · wood braced gondola
- open quad offset hopper
- · off-center caboose

- 44" x 24" oval of nickel silver E-Z Track\* including 11 pieces curved track, 8 pieces straight track, and 1 curved plug-in terminal rerailer
- 12 telephone poles
- 24 railroad and street signs
- power pack and speed controller
- illustrated instruction manual

## The Yard Boss

an E-Z Track® set

Item No. 24014 • Suggested price: \$205.00

When there's freight to be moved, there's nothing like the raw power of a steam locomotive to get the job done. Our Yard Boss train set comes complete with Bachmann's exclusive E-Z Track® snap-fit track and roadbed system, plus:

- an 0-6-0 steam locomotive and tender
- box car
- quad hopper
- · wide-vision caboose



- 24" circle of nickel silver E-Z Track® including 11 pieces curved track and 1 curved plug-in terminal rerailer
- · power pack and speed controller
- · illustrated instruction manual









SOUTHERN





Piece Set

Piece Set

# Freightmaster

an E-Z Track® set

Item No. 24022 Suggested price: \$229.00

With a 3,000-horsepower engine and plenty of pulling muscle, the EMD GP40 diesel locomotive ensures that the Freightmaster delivers its goods on time. This 60-piece set includes a station, signs, and telephone poles to make you master of your own freight empire!

### This ready-to-run train set includes:

- EMD GP40 diesel locomotive with operating headlight
- · flat car with container load
- · gondola
- plug-door box car
- wide-vision caboose
- 34" x 24" oval of snap-fit E-Z Track®, including 11 pieces curved track, 4 pieces straight track, and 1 curved plug-in terminal rerailer
- · freight station
- 24 railroad and street signs
- 12 telephone poles
- power pack and speed controller
- · illustrated instruction manual





## Trailblazer

an E-Z Track® set

Item No. 24024 Suggested price: \$275.00

As the West developed from desolate wilderness to bustling cities, it was trains • 34" x 24" oval of snap fit E-Z Track® such as the Trailblazer that spearheaded America's explosive growth from coast to coast. Our 60-piece Trailblazer set with its 4-6-0 locomotive lets you experience all the excitement of the Iron Horse's journeys through the crossroads of railroading history!

### This ready-to-run train set includes:

- 4-6-0 steam locomotive and tender with operating headlight
- box car
- gondola
- · single-dome tank car
- old-time caboose
- including 11 pieces curved track, 4 pieces straight track, and 1 curved plug-in terminal rerailer
- train station
- · 24 railroad and street signs
- 12 telephone poles
- power pack
- and speed controller
- · illustrated instruction manual





# The Stallion

an E-Z Track® set

Item No. 24025 Suggested price: \$159.00

Galloping down the rails, The Stallion shows off its sleek lines as it races to the finish line. This spirited steed will be the • power pack and speed controller champion of your N scale stable!

### This ready-to-run train set includes:

- F7-A diesel locomotive with operating headlight
- gondola
- · single-dome tank car
- wide-vision caboose
- 24" circle of snap-fit E-Z Track® including 11 pieces curved track and 1 curved plug-in terminal rerailer
- · illustrated instruction manual

















Freight Station

FAR EAST Container Co.

FAR EAST Container Co.









SDUTHERN















Train Station









# BALDWIN 2-8-0 CONSOLIDATION LOCOMOTIVE (DCC SOUND VALUE-EQUIPPED)

Performs best on 11.25" radius curves or greater.

Suggested price: \$399.00 each

The 2-8-0 was created to haul heavy coal loads over the mountains of Western Pennsylvania. It went on to became a popular heavy freight locomotive across the country and the world. Now N scale modelers can enjoy the sounds of this workhorse with a new DCC sound-equipped Consolidation that includes our Sound Value Sound Traxx® steam package with authentic prototypical chuff, short and long whistles, bell, air pump, steam release, and blower—all in 16-bit polyphonic sound. Diecast construction.











UNION PACIFIC® #619 Item No. 51352

NORFOLK & WESTERN #722 Item No. 51353





Item No. 51354

\*\*\*\*\*\*\*\*\*

# 2-8-4 BERKSHIRE STEAM LOCOMOTIVE & TENDER (DCC SOUND VALUE-EQUIPPED)

Performs best on 11.25" radius curves or greater.

Suggested price: \$339.00 each

This DCC sound-equipped locomotive includes our Sound Value SoundTraxx® steam package that includes authentic prototypical chuff, short and long whistles, bell, air pump, steam release, and blower–all in 16-bit polyphonic sound. Coreless motor; die-cast chassis, boiler, and frame; details and tender style per prototype; brass-machined flywheel; metal handrails and stanchions; LED headlight and tender backup light; die-cast marker lights; see-through underframe; metal wheels; and E-Z Mate® Mark II couplers.







NICKEL PLATE #765 - RAILFAN VERSION Item No. 50951





NICKEL PLATE #759 - RAILFAN VERSION with MARS LIGHT Item No. 50952

CHESAPEAKE & OHIO® KANAWHA #2724 Item No. 50953





CHESAPEAKE & OHIO® KANAWHA #2760 Item No. 50954



ALL PRODUCTS ON THESE PAGES EQUIPPED WITH BODY-MOUNTED E-Z MATE® MARK II COUPLERS

PERE MARQUETTE #1225 Item No. 50955

# PRR K4s 4-6-2 PACIFIC STEAM LOCOMOTIVE (DCC SOUND VALUE-EQUIPPED)

Performs best on 11.25" radius curves or greater.

Suggested price: \$399.00 each

The K4 4-6-2 is DCC sound-equipped with our Sound Value SoundTraxx® steam package that includes authentic prototypical chuff, short and long whistles, bell, air pump, steam release, and blower—all in 16-bit polyphonic sound. This finescale engine also features a die-cast chassis, precision motor, and prototypical detailing. The Pre-War K4 models, based on a World War I-era prototype, feature distinctive "chicken coop" slat pilots, while the Post-War versions are equipped with modern pilots.







PRR #1361 – POST-WAR with MODERN PILOT Item No. 52851





PRR #3750 – POST-WAR with MODERN PILOT Item No. 52852

PRR #5448 – PRE-WAR with SLAT PILOT Item No. 52853



ALL PRODUCTS ON THESE PAGES EQUIPPED WITH BODY-MOUNTED E-Z MATE® MARK II COUPLERS



PRR #5440 – PRE-WAR with SLAT PILOT BRUNSWICK GREEN Item No. 52854

### **NORTHERN 4-8-4 & 52' TENDER** with OPERATING HEADLIGHT

Performs best on 11.25" radius curves or greater.

Suggested price: \$175.00

• E-Z Mate® Mark II coupler on tender



SANTA FE #2910 Item No. 58153

### **NORTHERN 4-8-4 & VANDY TENDER** with OPERATING HEADLIGHT

Performs best on 11.25" radius curves or greater.

Suggested price: \$175.00

• E-Z Mate® Mark II coupler on tender



GREAT NORTHERN #2571 Item No. 58154



### PRAIRIE 2-6-2 & TENDER

Performs best on 11.25" radius curves or greater.

Suggested price: \$119.00 each

• E-Z Mate® Mark II coupler on tender



**CANADIAN NATIONAL #613** Item No. 51563



UNION PACIFIC® #1838 Item No. 51571



PAINTED, UNLETTERED - BLACK with RED WINDOWS and WHITE TRIM Item No. 51598





PENNSYLVANIA RAILROAD #2761 Item No. 51564



SOUTHERN Item No. 51572

### BALDWIN 4-6-0 STEAM LOCOMOTIVE (DCC EQUIPPED)

Performs best on 11.25" radius curves or greater.

Suggested price: \$219.00 each

Adding another axle to the 4-4-0 design gave the Ten-Wheeler extra tractive power to haul heavy loads up mountainous terrain, making it a great all-around train for freight and passenger service. This DCC-equipped 4-6-0 with 63" drivers is ready to make the grade in N scale.

### Features include:

- DCC-equipped for speed, direction, and lighting
- dual-mode NMRA-compliant decoder
- precision can motor
- die-cast boiler and chassis
- separate domes and stack
- · finescale detailing including bell, whistle, and piping
- gear drive
- Walschaert valve gear
- · blackened metal wheels
- high-quality traction tires
- · detailed backhead
- NMRA wheel profile
- E-Z Mate® Mark II couplers





PAINTED, UNLETTERED - BLACK Item No. 51451



**SOUTHERN #1012** Item No. 51458



NICKEL PLATE #182 Item No. 51459



CHESAPEAKE & OHIO\* #387 Item No. 51460





BALTIMORE & OHIO® #2020 Item No. 51461

\*\*\*\*\*\*\*

### ALCO 2-6-0 STEAM LOCOMOTIVE (DCC EQUIPPED)

Performs best on 11.25" radius curves or greater.

Suggested price: \$199.00 each

DCC-equipped for speed, direction, and lighting; dual-mode NMRA-compliant decoder; die-cast chassis and boiler; metal valve gear and side rods; operating LED headlight; metal handrails and wheels; front and rear *E-Z Mate*® Mark II couplers.







PENNSYLVANIA #3234 Item No. 51751



NEW YORK CENTRAL® #1906 Item No. 51752



UNION PACIFIC® #41 Item No. 51755



ALL PRODUCTS ON THESE PAGES EQUIPPED WITH BODY-MOUNTED E-Z MATE® MARK II COUPLERS



BOSTON & MAINE #1363 Item No. 51756

### USRA 0-6-0 SWITCHER & TENDER

Performs best on 11.25" radius curves or greater.

Suggested price: \$99.00 each



UNION PACIFIC® #4425 Item No. 50561



NEW HAVEN #2333 Item No. 50563



JERSEY CENTRAL #106 Item No. 50565



SANTA FE #2039 Item No. 50566



PAINTED, UNLETTERED - BLACK Item No. 50598

### 4-4-0 AMERICAN & TENDER

Performs best on 11.25" radius curves or greater.

Suggested price: \$119.00 each



UNION PACIFIC® #119 Item No. 51151



CENTRAL PACIFIC "Jupiter" Item No. 51174



**SANTA FE #91** Item No. 51152



# GE DASH 8-40CW DIESEL LOCOMOTIVE (DCC SOUND VALUE-EQUIPPED)

Performs best on 11.25" radius curves or greater.

Suggested price: \$319.00 each



This wide-cab style locomotive was originally offered by General Electric as an option for the Dash 8-40C, later becoming the standard for their series of contemporary freight locomotives. Coming standard on this GE Dash 8-40CW is our Sound Value Sound Traxx<sup>®</sup> diesel sound package with prototypical prime mover, 3 air horns, and bell—all in polyphonic 16-bit sound.





Item No. 67352







CANADIAN NATIONAL #2162
(illustration shown)

(illustration shown) Item No. 67355





ALL PRODUCTS ON THESE PAGES EQUIPPED WITH BODY-MOUNTED *E-Z MATE*® MARK II COUPLERS

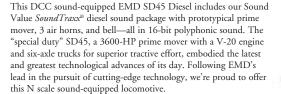
# EMD SD45 DIESEL LOCOMOTIVE (DCC SOUND VALUE-EQUIPPED)

Performs best on 11.25" radius curves or greater.

Suggested price: \$249.00 each









ERIE LACKAWANNA #3619 Item No. 66451



PENNSYLVANIA RAILROAD #6144 Item No. 66452




RIO GRANDE™ #5336 (large Flying Grande) Item No. 66453



**SANTA FE #5320** Item No. 66454



NORTHERN PACIFIC #3612 Item No. 66455



READING #7601 (HO model shown for illustrative purposes) Item No. 66456



(illustration shown)
Item No. 66457

BODY-MOUNTED E-Z MATE® MARK II COUPLERS

### ALCO RS-3 (DCC EQUIPPED)

Performs best on 11.25" radius curves or greater.

Suggested price: \$159.00 each



Introduced in 1950, the all-purpose, 1600-HSP RS-3 diesel locomotive had the stamina and strength for freight and passenger service yet was agile enough for yard work. With its rugged, dependable design, it's no wonder that many of these RS-3 locomotives are still working today on short lines, tourist lines, and hauling freight. Bachmann's DCC-equipped model adds digital control and versatility to your stable of locomotives.

### Features include:

- DCC-equipped for speed, direction, and lighting
- dual-mode NMRA-compliant decoder
- eight-wheel drive
- precision can motor
- dual, precision-balanced brass flywheels
- · die-cast chassis
- · finescale handrails
- · blackened nickel silver wheels
- detailed exhaust stack and fan
- prototype-specific headlights
- NMRA wheel profile
- E-Z Mate® Mark II couplers



BODY-MOUNTED E-Z MATE® MARK II COUPLERS





**D&RGW™ #5200 – EARLY** Item No. 64252



SOUTHERN #2137 Item No. 64254



PENNSYLVANIA #5604 Item No. 64255



BOSTON & MAINE #1505 Item No. 64257



SEABOARD® #1633 Item No. 64258



DELAWARE & HUDSON #4103 Item No. 64259

### EMD GP50 with OPERATING HEADLIGHTS

Performs best on 11.25" radius curves or greater.

Suggested price: \$75.00 each

· directional headlights



SOUTHERN Item No. 61254



SANTA FE #8766 (new roadnumber) Item No. 61255

### EMD GP40 with OPERATING HEADLIGHTS

Performs best on 11.25" radius curves or greater.

Suggested price: \$75.00 each

· directional headlights





UNION PACIFIC® Item No. 63551





SANTA FE Item No. 63552



CONRAIL Item No. 63556



ALASKA #3008 (new roadnumber) Item No. 63558



CSX® #4451 - HTM (HO model shown for illustrative purposes) Item No. 63560



MKT #245 (HO model shown for illustrative purposes) Item No. 63561

~~~~~~

#### EMD GP50 with OPERATING HEADLIGHTS (continued)



Item No. 61256

NORFOLK SOUTHERN #7064



#### EMD GP7 DIESEL (DCC EQUIPPED)

Performs best on 11.25" radius curves or greater.

Suggested price: \$149.00 each



Features include DCC-equipped for speed, direction, and lighting; dual-mode NMRA-compliant decoder; all-wheel drive; can motor; super-quiet drive train; die-cast chassis; finescale handrails; blackened metal wheels; directional LED lighting; NMRA wheel profile; and *E-Z Mate®* Mark II couplers.





UNION PACIFIC® #116 (with dynamic brakes) Item No. 62452



DENVER & RIO GRANDE WESTERN™ #5102 Item No. 62458



JERSEY CENTRAL #1523 Item No. 62459



Item No. 62460



ALL PRODUCTS ON THESE PAGES EQUIPPED WITH BODY-MOUNTED E-Z MATE® MARK II COUPLERS

#### EMD F7-A DIESEL LOCOMOTIVE (DCC-EQUIPPED)

Performs best on 11.25" radius curves or greater.

Suggested price: \$129.00 each





This "bulldog" is DCC-equipped for speed, direction, and lighting; updated drivetrain; precision motor; operating LED headlight in A unit; teardrop windows; die-cast chassis; all-wheel pickup; and *E-Z Mate*® Mark II couplers.



BALTIMORE & OHIO® Item No. 63751



**GREAT NORTHERN** Item No. 63752



NORFOLK SOUTHERN Item No. 63753



ERIE LACKAWANNA Item No. 63754



SANTA FE (War Bonnet) Item No. 63755



BODY-MOUNTED E-Z MATE<sup>®</sup> MARK II COUPLERS

#### EMD F7-B DIESEL LOCOMOTIVE (DCC-EQUIPPED)

Performs best on 11.25" radius curves or greater.

Suggested price: \$129.00 each



This "bulldog" is DCC-equipped for speed and direction; updated drivetrain; precision motor; die-cast chassis; all-wheel pickup; and *E-Z Mate*<sup>®</sup> Mark II couplers.



BALTIMORE & OHIO® Item No. 63851



GREAT NORTHERN Item No. 63852



BODY-MOUNTED E-Z MATE® MARK II COUPLERS



NORFOLK SOUTHERN Item No. 63853



ERIE LACKAWANNA Item No. 63854

#### GE 44-TON SWITCHER (DCC-EQUIPPED)

Performs best on 9" radius curves or greater.

Suggested price: \$136.00 each



~~~~~~

First built in 1940, nearly 400 of these sturdy diesels were produced by General Electric for sale around the world. At 88,000 pounds, the 44-Ton Switcher was designed specifically for one-man operation. Our exceptionally detailed DCC-equipped N scale model is able to perform on 9" radius curves, which makes it a great locomotive for tighter layouts.

#### Features include:

- DCC-equipped for speed, direction, and lighting
- dual-mode NMRA-compliant decoder
- eight-wheel drive
- · precision motor
- LED headlights
- scale 33" wheels with NMRA wheel profile
- E-Z Mate® Mark II couplers





BODY-MOUNTED E-Z MATE MARK II COUPLERS



PAINTED, UNLETTERED - RED & YELLOW Item No. 81852



NEW HAVEN Item No. 81855

#### MDT PLYMOUTH

Performs best on 11.25" radius curves or greater.

Suggested price: \$63.00 each



E-Z MATE® MARK II COUPLERS







INDUSTRIAL - YELLOW Item No. 60089



INDUSTRIAL - RED with WHITE STRIPES Item No. 60091

#### S4 DIESEL LOCOMOTIVE (DCC EQUIPPED)

Performs best on 11.25" radius curves or greater.

Suggested price: \$149.00 each

DCC-equipped for speed, direction, and lighting; operating dual directional headlights; die-cast frame; and E-Z Mate® Mark II couplers.









WESTERN MARYLAND® #145 (speed lettering) Item No. 63151

SOUTHERN PACIFIC™ #1466 Item No. 63152

NEW YORK CENTRAL SYSTEM P&LE #8662 Item No. 63153







UNION PACIFIC® #1156 (Dependable Transportation) Item No. 63155

#### EMD NW-2 SWITCHER (DCC-EQUIPPED)

Performs best on 11.25" radius curves or greater.

Suggested price: \$165.00 each



DCC-equipped for speed, direction, and lighting; double-shafted coreless motor; die-cast frame; prototype-specific headlight; and E-Z Mate® Mark II couplers.





NEW YORK CENTRAL® #8769 Item No. 61654



PAINTED, UNLETTERED YELLOW & BLACK Item No. 61655

#### GE 70-TON DIESEL (DCC EQUIPPED)

Performs best on 7" radius curves or greater.

Suggested price: \$149.00 each

Promoted as "middleweight power with a heavyweight punch," the *GE 70-Ton Diesel* was an economical and efficient choice for branchline, short line, and industrial switching duties. This champ has all its power packed into an N scale version.

#### Features include:

- DCC-equipped for speed, direction, and lighting
- dual-mode NMRA-compliant decoder
- 8-wheel drive
- · precision can motor
- die-cast chassis
- front and rear metal cut levers
- NMRA wheel profile
- E-Z Mate® Mark II couplers



PAINTED, UNLETTERED - BLACK Item No. 82051











PAINTED, UNLETTERED - YELLOW & BLACK Item No. 82054



BETHLEHEM STEEL Item No. 82057



ALL PRODUCTS ON THESE PAGES EQUIPPED WITH BODY-MOUNTED E-Z MATE® MARK II COUPLERS



PAINTED, UNLETTERED - ORANGE & CREAM Item No. 82058

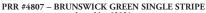
GG-1 ELECTRIC (DCC SOUND VALUE-EQUIPPED)

Performs best on 11.25" radius curves or greater.

Suggested price: \$399.00 each This DCC sound-equipped model with die-cast frame includes our Sound Value SoundTraxx® sound package with prototypical motors with blowers, pantograph











PRR #4913 - TUSCAN RED 5 STRIPE Item No. 65352



PRR #4872 - SILVER with RED STRIPE "CONGRESSIONAL" Item No. 65354

PENN CENTRAL #4853 - BLACK with WHITE LETTERING Item No. 65355

#### GG-1 ELECTRIC (DCC READY)

Performs best on 11.25" radius curves or greater.

Suggested price: \$349.00 each

This DCC-ready model with die-cast frame has space for DCC decoder installation of your choice.



PRR #4912 – BRUNSWICK GREEN SINGLE STRIPE Item No. 65251



PRR #4876 - TUSCAN RED 5 STRIPE Item No. 65252



PRR #4866 - SILVER with RED STRIPE "CONGRESSIONAL" Item No. 65254



PRR #4842 - BRUNSWICK GREEN 5 STRIPE Item No. 65253



PENN CENTRAL #4882 - BLACK with WHITE LETTERING Item No. 65255

#### EMC GAS ELECTIC DOODLEBUG with TRAILER COACH (DCC EQUIPPED)

Performs best on 11.25" radius curves or greater.

Suggested price: \$275.00 each

Becoming popular during the Great Depression, this self-propelled passenger car with an extra baggage section was nicknamed the "Doodlebug." It provided extremely economical commuter and branchline service well into the 1960s.



#### EMC Gas Electric features include:

- · DCC-equipped for speed, direction, and lighting
- dual-mode NMRA-compliant decoder
- precision can motor with flywheel drive
- · die-cast gear box
- one-piece die-cast chassis
- · die-cast gear tower with bronze bearings
- · directional headlight
- · constant interior lighting
- · Brill trucks
- blackened metal NMRA wheel profile
- E-Z Mate® Mark II couplers

#### Trailer coach features include:

~~~~~~

- 72' coach with finescale details and interior
- LED constant lighting (analog and DCC operation)
- · die-cast four-wheel Pullman trucks with all-wheel electrical pickup





ALL PRODUCTS ON THESE PAGES EQUIPPED WITH BODY-MOUNTED E-Z MATE® MARK II COUPLERS





#### BALTIMORE & OHIO®

Item No. 81466



#### MARYLAND & PENNSYLVANIA #62

Item No. 81468



SEABOARD® Item No. 81469



NEW YORK CENTRAL® Item No. 81470

#### PETER WITT STREETCAR (DCC-EQUIPPED)

Performs best on 9" radius curves or greater.

Suggested price: \$185.00 each

This distinctive streetcar with its innovative exit-only center door boasts superfine detailing with realistic LED headlight and stop light.

#### Features include:

- DCC-equipped for speed, direction, and lighting
- dual-mode NMRA-compliant decoder
- eight-wheel drive
- precision can motor
- LED headlight and stop light
- hidden drive train and electronics
- photo-etched brass safety screen per prototype





CHICAGO SURFACE LINES Item No. 84652



BALTIMORE TRANSIT CO. Item No. 84654



ST. LOUIS RAILWAYS Item No. 84656



BROOKLYN & QUEENS TRANSIT Item No. 84653



LOS ANGELES RAILWAY Item No. 84655

\*\*\*\*\*\*\*\*\*\*

#### PCC STREETCAR with OPERATING **HEADLIGHT and 8 WHEEL DRIVE**

Performs best on 11.25" radius curves or greater.

Suggested price: \$65.00 each





ST. LOUIS RAILWAYS

Item No. 62994

PTC® - GREEN & CREAM Item No. 62995





PHILADELPHIA - SEPTA® Item No. 62997

PTC® - SILVER & CREAM Item No. 62999

#### BRILL TROLLEY with OPERATING HEADLIGHT and 8 WHEEL DRIVE

Performs best on 11.25" radius curves or greater.

Suggested price: \$65.00 each





CHRISTMAS Item No. 61085



CHICAGO Item No. 61091



NEW ORLEANS (Desire St.) Item No. 61086



NEW YORK 3RD AVENUE Item No. 61092



UNITED TRACTION Item No. 61087



GREEN Item No. 61093

#### 72' SMOOTH-SIDE BAGGAGE CAR

Suggested price: \$49.00 each

All new tooling.



Item No. 14451



**B&O**® Item No. 14453



NEW YORK CENTRAL® Item No. 14455



NORFOLK & WESTERN Item No. 14452



UNION PACIFIC® Item No. 14454

#### 85' SMOOTH-SIDE COACH with INTERIOR LIGHTING

Suggested price: \$59.00 each All new tooling. Lighted interior.



PRR Item No. 14251



NORFOLK & WESTERN Item No. 14252



**B&O**® Item No. 14253

\*\*\*\*\*\*\*\*\*\*\*\*\*



#### 85' SMOOTH-SIDE OBSERVATION CAR with INTERIOR LIGHTING

Suggested price: \$59.00 each

All new tooling. Lighted interior.



PRR Item No. 14351



NORFOLK & WESTERN

Item No. 14352



Item No. 14353



UNION PACIFIC® Item No. 14354



NEW YORK CENTRAL® Item No. 14355



#### 85' SMOOTH-SIDE COACH with INTERIOR LIGHTING (continued)



Item No. 14254



ALL PRODUCTS ON THESE PAGES EQUIPPED WITH BODY-MOUNTED *E-Z MATE*® MARK II COUPLERS



W YORK CENTRAL® Item No. 14255

#### 72' STREAMLINE FLUTED 2-DOOR BAGGAGE CAR

Suggested price: \$49.00 each



PRR Item No. 14652



SANTA FE Item No. 14651



UNLETTERED ALUMINUM Item No. 14654



**B&O**® Item No. 14653

## 85' STREAMLINE FLUTED COACH with LIGHTED INTERIOR

Suggested price: \$59.00 each



MANTA PLANTS OF THE PARTY OF TH

SANTA FE Item No. 14751



PRR Item No. 14752



**B&O**<sup>®</sup> Item No. 14753



UNLETTERED ALUMINUM Item No. 14754



ALL PRODUCTS ON THESE PAGES EQUIPPED WITH BODY-MOUNTED  $E\!-\!Z$  MATE $^\circ$  MARK II COUPLERS

\*\*\*\*\*\*\*\*\*\*\*\*

### 85' STREAMLINE FLUTED OBSERVATION CAR with LIGHTED INTERIOR

Suggested price: \$59.00 each



SANTA FE Item No. 14551



PRR Item No. 14552



**B&O**® Item No. 14553



UNLETTERED ALUMINUM Item No. 14554

#### 72' HEAVYWEIGHT COACH with LIGHTED INTERIOR

Suggested price: \$79.00 each



SANTA FE Item No. 13751



**B&O**® Item No. 13753



UNION PACIFIC® Item No. 13755



The same with the state of the same of the

PRR Item No. 13752



NYC® Item No. 13754

#### JACKSON SHARP OPEN-SIDED EXCURSION CAR

Suggested price: \$47.00 each



PAINTED, UNLETTERED GREEN & RED Item No. 19396



PAINTED, UNLETTERED YELLOW & SILVER Item No. 19398





PAINTED, UNLETTERED BURGUNDY & BLACK Item No. 19397



PAINTED, UNLETTERED RED & BROWN Item No. 19399

#### ACF 40' LOG CAR (diecast)

Suggested price: \$35.00 each





ALL PRODUCTS ON THESE PAGES EQUIPPED WITH BODY-MOUNTED E-Z MATE® MARK II COUPLERS



**1906 - 1935 VERSION** Item No. 18351



**1935 - 1960 VERSION** Item No. 18352



#### PS-2 THREE-BAY COVERED HOPPER

Suggested price: \$35.00 each

New & existing tooling.





Item No. 73851



SOUTHERN PACIFIC

Item No. 73853



Item No. 73855



NEW YORK CENTRAL® Item No. 73856



UNION PACIFIC® (silver with red lettering) Item No. 73857

#### ACF 56' 4-BAY CENTER-FLOW HOPPER

Suggested price: \$29.00 each



SANTA FE Item No. 17551



NYC® Item No. 17552



KCS Item No. 17553



**CSX**® Item No. 17554



CP RAIL Item No. 17555



#### CANADIAN 4-BAY CYLINDRICAL GRAIN HOPPER

Suggested price: \$26.00 each



CANADIAN NATIONAL - DEMONSTRATOR Item No. 19151



SASKATCHEWAN WHEAT HERALD Item No. 19153



ALBERTA Item No. 19155



POTACAN Item No. 19157



CP RAIL Item No. 19177



GOVERNMENT OF CANADA Item No. 19184





SANTA FE Item No. 19152



GOVERNMENT OF CANADA - RED Item No. 19154



POTASH Item No. 19156



CANADIAN NATIONAL Item No. 19163



CANADA GRAIN Item No. 19181



HERITAGE FUND Item No. 19189

\*\*\*\*\*\*\*

#### **USRA 55-TON 2-BAY HOPPER**

Suggested price: \$33.00 each





PENNSYLVANIA (Tuscan red) Item No. 19551



WESTERN MARYLAND® (speed lettering) Item No. 19552



CLINCHFIELD Item No. 19554



CHESAPEAKE & OHIO® Item No. 19555



BALTIMORE & OHIO® #723046 (new roadnumber) Item No. 19556



**WADDELL COAL #101** (O gauge shown for illustrative purposes) Item No. 19557

#### 50' PLUG DOOR BOX CAR

Suggested price: \$34.00 each





SANTA FE Item No. 71052



PENNSYLVANIA RAILROAD Item No. 71064



NEW YORK CENTRAL® Item No. 71070



**CP RAIL** Item No. 71077



NEW HAVEN Item No. 71083



ALL PRODUCTS ON THESE PAGES EQUIPPED WITH BODY-MOUNTED E-Z MATE® MARK II COUPLERS

### ACF 50'6" OUTSIDE BRACED SLIDING DOOR BOX CAR

Suggested price: \$31.00 each

Operating sliding doors, 100-ton roller-bearing trucks, metal wheels, prototypical graphics, detailed underframe and optional tack boards included.



RAIL BOX Item No. 19651





MIDDLETOWN & NEW JERSEY Item No. 19653



BURLINGTON NORTHERN Item No. 19656



MONTANA RAIL LINK Item No. 19657



NORFOLK SOUTHERN Item No. 19658



McCLOUD RIVER Item No. 19660



MAINE CENTRAL Item No. 19661



BODY-MOUNTED E-Z MATE® MARK II COUPLERS



PENN CENTRAL Item No. 19662

#### 50' SLIDING DOOR BOX CAR

Suggested price: \$35.00 each

Operating sliding doors, metal wheels, and detailed underframe with separate brake rigging.



\*\*\*\*\*\*\*\*\*\*\*

BODY-MOUNTED E-Z MATE® MARK II COUPLERS



CENTRAL OF GEORGIA

(football scheme; with roof walk) Item No. 19451



SANTA FE

(with roof walk) Item No. 19454



RIO GRANDE™

(with roof walk) Item No. 19456



ATLANTIC COAST

(with roof walk) Item No. 19458



WESTERN MARYLAND

(with roof walk; speed lettering) Item No. 19460



UNION PACIFIC®

(without roof walk) Item No. 19455



PRR - MERCHANDISE SERVICE

(with roof walk) Item No. 19457



#### PENNSYLVANIA

(with roof walk) Item No. 19459



### READING

(with roof walk) Item No. 19461



#### AAR 40' STEEL BOX CAR

Suggested price: \$27.00 each



PRR - MERCHANDISE SERVICE Item No. 17052



TORONTO, HAMILTON & BUFFALO Item No. 17055



BALTIMORE & OHIO® TIMESAVER Item No. 17057



GREAT NORTHERN Item No. 17059





UP - AUTOMATED RAILWAY Item No. 17053



BANGOR & AROOSTOOK Item No. 17056



NEW YORK, SUSQUEHANNA & WESTERN (Suzy Q)
Item No. 17058



MISSOURI PACIFIC "Herbie" Item No. 17060



\*\*\*\*\*\*\*\*\*\*

#### 40' WOOD-SIDE REEFER

Suggested price: \$37.00 each

New and existing tooling.



UNION/SOO LINE Item No. 19851



PACIFIC FRUIT EXPRESS Item No. 19852



MERCHANT'S DESPATCH Item No. 19853



AMERICAN REFRIGERATOR TRANSIT COMPANY
Item No. 19854



PURE CARBONIC COMPANY Item No. 19855

#### **ACF 50' STEEL REEFER**

Suggested price: \$32.00 each



TROPICANA
PURE
DRAWGE DUCE

TROPICANA - WHITE & GREEN Item No. 17954



AMERICAN REFRIGERATOR TRANSIT CO. Item No. 17955



TROPICANA - ORANGE Item No. 17956



RAILWAY EXPRESS (HO model shown for illustrative purposes) Item No. 17957



CHICAGO & NORTHWESTERN (HO model shown for illustrative purposes) Item No. 17958



CANADIAN PACIFIC (HO model shown for illustrative purposes) Item No. 17959

#### ACF 36'6" 10,000-GALLON SINGLE-DOME TANK CAR

Suggested price: \$27.00 each

#### Features include:

- separate handrails and ladders
- detailed brake rigging, air cylinders, and brake wheel







TEXACO Item No. 17854



CLARK Item No. 17857



C. F. SIMONIN'S SONS Item No. 17856



QUAKER STATE Item No. 17858



ALLEGHENY REFINING Item No. 17861



ATLANTIC COAST LINE (HO model shown for illustrative purposes) Item No. 17863



SPARTON OIL #8757 (new roadnumber) Item No. 17862



UNION PACIFIC\* - POTABLE WATER (HO model shown for illustrative purposes) Item No. 17864

\*\*\*\*\*\*\*\*\*\*\*\*

#### 3-DOME TANK CAR

Suggested price: \$29.00 each







PHILADELPHIA QUARTZ CO. Item No. 17151



CHEMCELL Item No. 17152



NORTHERN CALIFORNIA WINERIES Item No. 17153



TRANSCONTINENTAL OIL CO. Item No. 17154



CARBIDE AND CARBON CHEMICALS Item No. 17155



COOK PAINT & VARNISH CO. Item No. 17156

#### 52'6" FLAT CAR with 35' RIBBED PIGGYBACK TRAILER

Suggested price: \$52.00 each

The 52'6" Flat Car has ramps that you can lift up and down and body-mounted *E-Z Mate*® Mark II couplers. The removable 35' Piggyback Trailer features graphics to correspond with the prototype. Optional set of Rapido couplers included.



SANTA FE with NAVAJO FREIGHT LINES TRAILER Item No. 16751



NEW YORK CENTRAL® with NYC® TRAILER
Item No. 16753



ATLANTIC COAST LINE with YALE TRAILER Item No. 16755





BALTIMORE & OHIO® with REA TRAILER Item No. 16752



READING with READING TRAILER Item No. 16754



WESTERN MARYLAND\* with WESTERN MARYLAND\* TRAILER Item No. 16756

#### 52' CENTER-DEPRESSED FLAT CAR



with MISSILE Item No. 71391 • Suggested price: \$29.00



**DESERT MILITARY with MISSILE** Item No. 71397 • Suggested price: \$29.00



with BOILER Item No. 71395 • Suggested price: \$26.00



with NO LOAD Item No. 71399 • Suggested price: \$22.00



**OLIVE DRAB MILITARY with MISSILE** Item No. 71396 • Suggested price: \$29.00



\*\*\*\*\*\*\*

#### NORTHEAST STEEL CABOOSE

Suggested price: \$29.00 each



NORFOLK and WESTERN - RED Item No. 16855



LEHIGH VALLEY #95004 Item No. 16858



DELAWARE & HUDSON Item No. 16861



PAINTED, UNLETTERED - CABOOSE RED Item No. 16856



WESTERN MARYLAND® #1863



NORFOLK and WESTERN - BLUE #500838 Item No. 16863



**READING #94070** Item No. 16857



BOSTON & MAINE Item No. 16860



NEW HAVEN #C-543 Item No. 16864

#### 36' WIDE-VISION CABOOSE

Suggested price: \$20.00 each



ALL PRODUCTS ON THESE PAGES EQUIPPED WITH BODY-MOUNTED E-Z MATE® MARK II COUPLERS



CSX\* #3180 (new roadnumber) Item No. 70755



SANTA FE #999771 (new roadnumber) Item No. 70754



NORFOLK SOUTHERN #X501

(illustration shown) Item No. 70756 191





NORFOLK and WESTERN Item No. 70792

PLUG-IN 10' POWER **EXTENSION WIRE - RED** Item No. 44498

Suggested price: \$12.00 (1/card)



PLUG-IN 10' REMOTE SWITCH EXTENSION WIRE - GREEN

Item No. 44598 Suggested price: \$16.00



QUARTER SECTION 11.25" RADIUS CURVED TRACK

Item No. 44831 Suggested price: \$10.00 (6/card)



HALF SECTION 11.25" RADIUS CURVED TRACK

Item No. 44821 Suggested price: \$14.50 (6/card)



11.25" RADIUS CURVED TRACK

Item No. 44801 Suggested price: \$14.50 (6/card)



6 pieces of track make up one half (180°) of an 11.25" radius circle.

11.25" RADIUS TERMINAL RERAILER with WIRE

Item No. 44802 Suggested price: \$10.00 (1/card)



QUARTER SECTION 12.50" RADIUS CURVED TRACK

Item No. 44832 Suggested price: \$11.00



HALF SECTION 12.50" RADIUS CURVED TRACK

Item No. 44822 Suggested price: \$15.00 (6/card)



12.50" RADIUS CURVED TRACK

Item No. 44852 Suggested price: \$19.00 (6/card)



#### QUARTER SECTION 14" RADIUS CURVED TRACK

Item No. 44833 Suggested price: \$14.50 (6/card)



HALF SECTION 14" RADIUS CURVED TRACK Item No. 44823 Suggested price: \$15.00



14" RADIUS CURVED TRACK Item No. 44853 Suggested price: \$20.50



QUARTER SECTION 15.50" RADIUS CURVED TRACK Item No. 44834

Suggested price: \$14.50 (6/card)



HALF SECTION 15.50" RADIUS CURVED TRACK

Item No. 44824 Suggested price: \$17.00 (6/card)



15.50" RADIUS CURVED TRACK Item No. 44854 Suggested price: \$20.50 (6/card)

~~~~~~

QUARTER SECTION 17.50" RADIUS CURVED TRACK Item No. 44835 Suggested price: \$13.75 (6/card)



HALF SECTION 17.50" RADIUS CURVED TRACK Item No. 44825 Suggested price: \$15.00 (6/card)



17.50" RADIUS CURVED TRACK Item No. 44855 Suggested price: \$17.50 (6/card)



QUARTER SECTION 19" RADIUS CURVED TRACK Item No. 44836 Suggested price: \$10.00



HALF SECTION 19" RADIUS CURVED TRACK Item No. 44856 Suggested price: \$13.75 (6/card)



19" RADIUS CURVED TRACK Item No. 44804 Suggested price: \$21.00 (6/card)



6 pieces of track make up one quarter (90°) of a 19" radius circle.

#### ASSORTED SHORT CONNECTOR SECTIONS

(two each .75", .875", 1.125", and 1.5" per card) Item No. 44899 Suggested price: \$17.00



ASSORTED SECTIONS STRAIGHT TRACK

(two each 4.50", 2.25", and 1.125" per card) Item No. 44829 Suggested price: \$26.50



5" STRAIGHT TRACK Item No. 44811 Suggested price: \$14.50 (6/card)



10" STRAIGHT TRACK Item No. 44815

Suggested price: \$24.00 (6/card)



10" STRAIGHT TERMINAL RERAILER with WIRE Item No. 44820 Suggested price: \$11.00



10" STRAIGHT with UNDER-TRACK TERMINAL

Item No. 44897 Suggested price: \$12.00 (1/card)



30 DEGREE CROSSING

Item No. 44840 Suggested price: \$23.00 (1/card)

This 30 Degree Crossing is the centerpiece of a basic "Figure 8" track configuration.



To make a 46.5" x 24" Figure 8 you also need: 21 pieces of 11.25" Radius

Curved Track, 1 piece 11.25" Radius Curved Rerailer and 4 pieces 2.25" Straight Track.

45 DEGREE CROSSING

Item No. 44843 Suggested price: \$23.00 (1/card)



**60 DEGREE CROSSING** 

Item No. 44842 Suggested price: \$23.00 (1/card)



All analog turnouts (non-DCC) require AC accessory power supply for operation.

#### 90 DEGREE CROSSING Item No. 44841 Suggested price: \$23.00 (1/card)



This 90 Degree Crossing has many useful applications in railroad design. However, if your goal is to make a "Figure 8" layout, you should start with a 30 Degree

Crossing.

#### REMOTE TURNOUT - LEFT Item No. 44861 Suggested price: \$39.00 (1/card)



REMOTE TURNOUT - RIGHT Item No. 44862 Suggested price: \$39.00 (1/card)



#4 TURNOUT - LEFT Item No. 44863 Suggested price: \$52.00 (1/card)



#4 TURNOUT - RIGHT Item No. 44864 Suggested price: \$52.00 (1/card)



#6 TURNOUT – LEFT Item No. 44859 Suggested price: \$58.00 (1/card)



#6 TURNOUT - RIGHT Item No. 44860 Suggested price: \$58.00



#6 SINGLE CROSSOVER TURNOUT - LEFT





- -

#6 SINGLE CROSSOVER **TURNOUT - RIGHT** 

Item No. 44876 Suggested price: \$110.00 (1/card)



HAYES BUMPERS Item No. 44891 Suggested price: \$18.00 (2/card)





BULK NICKEL SILVER/GRAY ROADBED E-Z TRACK® (BY THE CARTON)

Item No. 44880

Item No. 44881

Item No. 44881

Item No. 44882

Item No. 44882

Item No. 44883

Item No. 44884

It

Item No. 44887 30" STRAIGHT TRACK - BULK (25 pieces per carton) Suggested price: \$108.00 \$108.00 \$170.00

Price to be announced \$115.00

\$380.00

### NICKEL SILVER E-Z TRACK® EXPANDER TRACK PACK


Item No. 44893 • Price to be announced



With the *E-Z Track*\* Expander Set, you can add to the track included with our train sets or create new configurations of turnouts, branchlines, and double-track mainlines on your existing railroad. *E-Z Track*\* lets you enjoy quick, easy assembly on floors, tables, and carpets without the need for special tools or fasteners.

#### Set contains:

- 4 pieces 11.25" radius curved track
- 4 pieces of 5" straight track
- 1 remote turnout-left
- 1 remote turnout-right
- 2 Hayes bumpers



#### NICKEL SILVER E-Z TRACK® FIGURE 8 TRACK PACK



Item No. 44878 • Price to be announced

Includes all the *E-Z Track* $^{\circ}$  you need to create a complete 54" x 23.5" Figure 8.

#### Set contains:

- 17 pieces of 11.25" radius curved track
- 1 piece 11.25" radius curved terminal rerailer
- 4 pieces 10" straight track
- 90 degree crossing





16-PIECE E-Z TRACK\* GRADUATED PIER SET (17/8" vertical clearance under the tallest pier)
Item No. 44871 • Suggested price: \$26.00



8-PIECE E-Z TRACK® TALL PIER SET (11/8" vertical clearance)
Item No. 44872 • Suggested price: \$22.50

### NICKEL SILVER WORLD'S GREATEST HOBBY® FIRST RAILROAD TRACK PACK

Item No. 44896 • Suggested price: \$250.00

It's never been easier to get started in model railroading! Our World's Greatest Hobby® First Railroad Track Pack contains all the track you need to build a 56" x 28" N scale track layout (shown at right). Also included is a copy of the DVD, Building Your First Model Railroad. Hosted by actor and model railroad enthusiast Michael Gross, this video features the construction of an HO scale model railroad with hints and tips that apply to every scale. Get on track for fun with the World's Greatest Hobby!

#### This 47-piece First Railroad Track Pack includes:

- Building Your First Model Railroad DVD, hosted by actor and model railroad enthusiast Michael Gross. (This video features the construction of an HO model railroad with hints and tips that apply to every scale.)
- twenty 11.25" curves
- nine 5" straights
- one 10" straight terminal rerailer
- four turnout controllers
- · two Hayes bumpers
- two remote turnouts left
- two remote turnouts right
- · four switch extension wires
- one red 10' extension wire
- · two red power connection wires









MAGNET with BRAKEMAN FIGURE Item No. 78998 • Suggested price: \$7.25

#### E-Z ® RAILER

Item No. 44892 • Suggested price: \$3.00

Lets you simply slide your N scale trains onto the track. Compatible with all N scale track systems.





#### NICKEL SILVER E-Z TRACK® AUTO-REVERSING SYSTEM

Item No. 44847 • Suggested price: \$183.00

Featuring our electronic auto-reversing E-Z  $Track^{\otimes}$ , this track set is the perfect solution for point-to-point passenger and freight transit on your layout. With a variable speed controller, you can determine the rate of travel and bring your town or city to life! Add-on track sections are also available separately (Item Nos. 44848 & 44849).

### The Nickel Silver E-Z Track® Auto-Reversing Track System includes:

- 4 pieces of 5" straight auto-reversing E-Z Track®
- 4 pieces of 11.25" radius curved auto-reversing E-Z Track®
- 2 pieces of 5" straight E-Z Track®
- · 2 Hayes bumpers
- power pack and variable speed controller
- illustrated instructions



#### ELECTRONIC AUTO-REVERSING NICKEL SILVER E-Z TRACK®

You can expand your point-to-point rail system with Electronic Auto-Reversing Nickel Silver *E-Z Track®*. Available in 5" straight sections and 11.25" radius curved sections, this electronically equipped track is specifically designed for the open-end track configuration of our auto-reversing track system, allowing you to go virtually anywhere in your layout.



#### AUTO-REVERSING 5" STRAIGHT

(6 per card) Item No. 44848 • Suggested price: \$44.00



#### AUTO-REVERSING 11.25" RADIUS CURVED

(6 per card) Item No. 44849 • Suggested price: \$44.00

Note: this track will not operate as reversing track unless it is used in conjunction with our N scale auto-reversing track system, Item No. 44847

#### E-Z TRACK® CROSSING GATE

Item No. 44879 • Suggested price: \$41.00



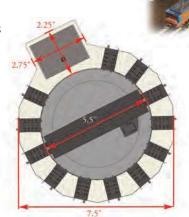
#### MOTORIZED TURNTABLE

Item No. 46799 • Suggested price: \$169.00

This DCC-ready N scale motorized turntable includes 12 indexed track positions, slow-speed gear drive, and direction control switch for easy operation on your railroad.

#### Features:

- 12 nickel silver track positions
- DCC-ready with 8-pin dummy plug
- slow-speed gear drive
- · spring-loaded direction switch
- turntable indexed to each track section for accurate alignment
- painted maintenance building
- prototypical operator's cabin
- designed for use with Bachmann's E-Z Track®
- easily adaptable to other popular track systems





Use our 16 x 25 x 5mm *E-Z Command*\* DCC Decoder with NMRA 8-Pin Plug (Item No. 44915) to add DCC control to this Motorized Turntable.



(Note: Locomotive not included)

~~~~

#### USRA SLOPE BACK TENDER

Suggested price: \$49.00 each

#### Features include:

- · die-cast frame
- drawbar compatible with many popular brands
- NMRA wheel profile





NEW YORK CENTRAL® Item No. 89652



PENNSYLVANIA Item No. 89653



BALTIMORE & OHIO® Item No. 89654



FRICTION BEARING FREIGHT TRUCKS

(without wheels)
12 truck pairs per card
Item No. 42534 • Suggested price: \$50.00



ROLLER BEARING FREIGHT TRUCKS

(without wheels)
12 truck pairs per card
Item No. 42535 • Suggested price: \$50.00

### MAGNETICALLY OPERATED E-Z MATE\* MARK II COUPLERS with METAL COIL SPRINGS



### MAGNETICALLY OPERATED E-Z MATE® MARK II COUPLERS – LONG

(12 coupler pairs per card) Item No. 78501 • Suggested price: \$30.00

#### MAGNETICALLY OPERATED E-Z MATE® MARK II COUPLERS – MEDIUM (12 coupler pairs per card)

(12 coupler pairs per card)
Item No. 78502 • Suggested price: \$30.00

### MAGNETICALLY OPERATED E-Z MATE® MARK II COUPLERS – SHORT

(12 coupler pairs per card) Item No. 78503 • Suggested price: \$30.00







# 0030

### Norman Rockwell's American Christmas

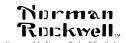
an E-Z Track® set with E-Z Mate® couplers

Item No. 25023 • Price to be announced

and illustrated instruction manual.

A festive tribute to America's beloved artist, Norman Rockwell's American Christmas train displays four classic Rockwell holiday illustrations. From Santa fulfilling a child's wish to a father and son bringing home the tree, each heart-warming scene is charmingly detailed. An instant classic for around the tree, the ready-to-run Norman Rockwell's American Christmas is sure to delight the whole family this year...and for many Christmases to come. This ready-to-run train set includes a 2-6-0 steam locomotive with operating headlight and coal tender, lighted combine, lighted observation car, 56" x 38" oval of snap-fit nickel silver E-Z Track®, magnetically operated E-Z Mate® couplers on all cars, power pack and speed controller,







Auto-Reversing, Battery-Operated +



**x**4

Requires four AA batteries for operation (not included).

### Norman Rockwell's Main Street Christmas Streetcar Set

with electronic auto-reversing nickel silver E-Z Track®

Item No. 25100 • Suggested price: \$275.00

Norman Rockwell's Main Street Christmas boasts a festively decorated Streetcar with a classic Rockwell holiday illustration. This point-to-point set with auto-reversing track will merrily transport passengers back and forth through your Christmas Village scene. Snap-fit track and battery operation make set-up quick and easy on a table, shelf, or mantelpiece. With its festive decorations, headlights, and lighted interior, Norman Rockwell's Main Street Christmas is now boarding to wish one and all a very merry Christmas!

#### Features includes:

- Streetcar with Norman Rockwell illustration, Norman Rockwell passenger image, headlights, and lighted interior
- battery operated for easy table, shelf or mantlepiece set-up (4 AA batteries required for operation; batteries not included)
- 4 pieces of 18" radius curved, auto-reversing E-Z Track®
- 6 pieces of 9" straight, auto-reversing E-Z Track®
- 2 Hayes bumpers
- illustrated instruction manual






















On30 — O scale narrow gauge trains that run on HO track



### Yuletide Special Delivery

an E-Z Track® set with E-Z Mate® couplers

Item No. 25022 • Suggested price: \$439.00

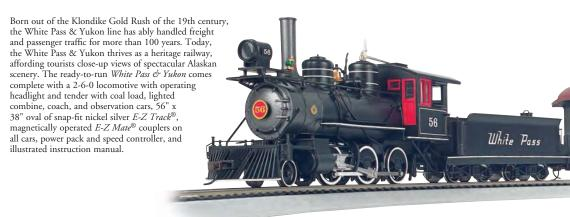
Making an express run direct from the North Pole, the Yuletide Special Delivery is racing to transport its important cargo in time for the holiday festivities. With its load of Yule logs and fresh milk from the North Pole Dairy to keep the eggnog flowing, this merry train will also deliver loads of Christmas cheer. The ready-to-run Yuletide Special Delivery comes complete with a 2-6-0 steam locomotive (with operating headlight) and coal tender, tank car, high-sided gondola with wood load, caboose, 56" x 38" oval of nickel silver E-Z Track®, magnetically operated E-Z Mate® couplers on all cars, power pack and speed controller, and illustrated instruction manual.



### White Pass & Yukon

an E-Z Track® set with E-Z Mate® couplers

Item No. 25024 • Price to be announced

























#### Village Streetcar Set - Christmas

with electronic auto-reversing nickel silver E-Z Track® Performs best on 15" radius curves or greater.

Item No. 25017 • Suggested price: \$275.00

Our Village Streetcar Set features an electronic auto-reversing E-Z Track® system that's the perfect solution for point-to-point passenger transit on your layout. With a variable speed controller to determine the rate of travel, you can enjoy the ride while your town or city comes to life!

#### Features include:

- streetcar with headlights and lighted interior
- variable speed control
- 4 pieces of 18" radius curved, auto-reversing E-Z Track®
- 3 pieces of 9" straight, auto-reversing *E-Z Track*®
- 1 piece of straight *E-Z Track*® with attached station house





>>>>>>



#### ELECTRONIC AUTO-REVERSING NICKEL SILVER *E-Z TRACK*®

Suggested price: See *E-Z Track*® listings in the HO section of this catalog.

You can expand your auto-reversing train set or track system with Electronic Auto-Reversing Nickel Silver E-Z Track® sections. Available in 9-inch straight or 18-inch radius curved sections, this electronically equipped track is specifically designed for the open-end track configuration of our auto-reversing track system, allowing you to go virtually anywhere in your layout.



Note: this track will not operate as reversing track unless it is used in conjunction with train set numbers 00401, 00402, 25016, 25017, 25100, or with our auto-reversing track system, Item No. 44547

or with
co-reversing
stem, Item
647

AUTO-REVERSING 18" RADIUS CURVED

AUTO-REVERSING 9" STRAIGHT
(4 per card)
Item No. 44548

#### Item No. 44548 Item No. 44549

#### CLOSED STREETCAR

(with headlights and lighted interior)
Performs best on 15" radius curves or greater.

Suggested price: \$109.00 each





CHRISTMAS Item No. 25127



(4 per card)



UNITED TRACTION Item No. 25128



#### **BALDWIN 4-6-0 STEAM LOCOMOTIVE** (DCC EOUIPPED)

Performs best on 18" radius curves or greater.

Suggested price: \$429.00 each

Along with its 4-4-0 cousin, the 4-6-0 configuration was one of the most common wheel arrangements offered by locomotive manufacturers. The combination of speed and traction made 4-6-0s suitable for both freight and passenger service, and nearly every railroad used them. Our On30 locomotives are based on stock models from Baldwin's narrow gauge catalog.

#### Features include:

- · DCC-equipped for speed, direction, and lighting
- · dual-mode NMRA-compliant decoder with 8-pin plug
- · flywheel drive
- · idler gear box
- · die-cast frame, boiler, and cab
- · machined, blackened wheels
- · wood cab and steel cab versions • additional die-cast detail parts
- · easy-to-install options, including three headlight/ backup light styles (oil, acetylene, electric), three stack styles (cap, Rushton, tapered), and three fuel loads (wood, coal, oil) included with each model
- E-Z Mate® Mark II couplers





GREENBRIER & BIG RUN LUMBER CO. #31 with STEEL CAB Item No. 28657




ET&WNC #12 with STEEL CAB GREEN with GOLD LINING & RED WINDOWS Item No. 28670



PAINTED, UNLETTERED with STEEL CAB - BLACK Item No. 28696



PAINTED, UNLETTERED with STEEL CAB - BLACK with RED WINDOWS & WHITE TRIM Item No. 28698





Item No. 28671

PAINTED, UNLETTERED with WOOD CAB and FLUTED DOMES - BLACK Item No. 28697

#### STEAM LOCOMOTIVES

#### 2-6-0 STEAM LOCOMOTIVE with METAL GEARS and TENDER

(DCC EQUIPPED AND SOUND READY)

Performs best on 18" radius curves or greater.

Suggested price: \$349.00 each

New and existing tooling. This DCC-equipped 2-6-0 features metal gears and is ready for the addition of 16-bit SoundTraxx® Tsunami® plug-and-play prototypical sound. (Separate-sale Item No. 44957, On30 2-6-0 Plug-and-Play Sound Module, required for sound-on-board performance.)









#### On30 2-6-0 PLUG-AND-PLAY SOUND MODULE

Item No. 44957 • Suggested price: \$129.00 Provides 16-bit prototypical SoundTraxx® Tsunami® sound when plugged into the decoder inside our sound-ready On30 2-6-0.



DENVER & RIO GRANDE WESTERN™ #138 (green boiler)

Item No. 29301







Item No. 29303



ALL PRODUCTS ON THESE PAGES EQUIPPED WITH BODY-MOUNTED E-Z MATE® MARK II COUPLERS



PAINTED, UNLETTERED - BLACK Item No. 29304



#### 2-6-0 STEAM LOCOMOTIVE and TENDER

Performs best on 18" radius curves or greater.

Suggested price: \$199.00 each

#### Features include:

- · operating headlight
- completely hidden drive train
- see-through clearance under boiler
- · precision motor
- (with hardened carbon brushes) • numerous metal detail parts
- finescale pilot
- sprung center axle for superior tracking performance and electrical pickup
- · short-coupled tender with coal load
- E-Z Mate® Mark II couplers



**CHRISTMAS** Item No. 25227



DENVER & RIO GRANDE WESTERN™#136 Item No. 25242



Item No. 25249



WHITE PASS & YUKON #56 Item No. 25250



COLORADO MINING CO. #8 Item No. 25262



#### 2-6-6-2 ARTICULATED LOCOMOTIVE with TENDER (DCC EQUIPPED)

Performs best on 18" radius curves or greater.

Suggested price: \$460.00 each

Our On30 2-6-6-2 was the first accurately scaled and detailed model of an articulated engine in this scale. It is based on a 30-inch Baldwin Locomotive Works design and includes many optional parts so you can customize the locomotive to suit your own layout.

#### Locomotive features include:

- DCC-equipped for speed, direction and lighting
- dual-mode NMRA-compliant decoder with 8-pin plug
- · dual flywheel drive
- · die-cast twin idler gear boxes
- · detailed cab with sliding windows
- detailed backhead with seat boxes
- E-Z Mate® Mark II couplers

#### Tender features include:

- operating LED backup light
- easy access to decoder
- · die-cast underframe
- · accurate long wheel base per prototype









Item No. 28760



MIDWEST QUARRY & MINING CO. #43 Item No. 28761



PAINTED, UNLETTERED - BLACK with RED & WHITE TRIM  $$\operatorname{Item}$$  No. 28798



#### **BALDWIN 2-4-4-2 ARTICULATED** LOCOMOTIVE with TENDER (DCC EQUIPPED AND SOUND READY)

Performs best on 18" radius curves or greater.

Suggested price: \$565.00 each

Bachmann presents a classic Baldwin design, the 2-4-4-2 articulated, in a DCC-equipped model ready for the addition of 16-bit Tsunami® plugand-play prototypical sound. (Separate-sale Item No. 44952, 2-4-4-2 Plug-and-Play Sound Module, required for sound-on-board performance.)

#### Features include:

- · sound ready with factory-installed speaker
- · DCC-equipped for speed, direction and lighting
- · dual-mode NMRA-compliant decoder
- · all-gear, dual flywheel drive
- constant LED lighting
- · detailed backhead
- · choice of three smokestack styles included
- · choice of three headlight styles included
- choice of two pilots included
- · optional oil bunker included
- · Walschaert valve gear
- E-Z Mate® Mark II couplers







#### 2-4-4-2 PLUG-AND-PLAY SOUND MODULE

Item No. 44952 • Suggested price: \$129.00 Provides prototypical 16-bit SoundTraxx® Tsunami® sound when plugged inside Bachmann On30 2-4-4-2.



PAINTED, UNLETTERED with STEEL CAB - BLACK Item No. 29001





PAINTED, UNLETTERED with STEEL CAB BLACK with RED WINDOWS & WHITE STRIPES Item No. 29002

ALL PRODUCTS ON THESE PAGES EQUIPPED WITH BODY-MOUNTED E-Z MATE® MARK II COUPLERS







PAINTED, UNLETTERED with WOOD CAB BLACK with RED WINDOWS & WHITE STRIPES Item No. 29004

#### PORTER 0-4-2 STEAM LOCOMOTIVE (DCC EQUIPPED)

Performs best on 18" radius curves or greater.

Suggested price: \$189.00 each





The 0-4-2's larger fuel bunker and trailing truck allowed it to travel longer distances than its "little brother," the Porter 0-4-0. They were put to work on plantation, logging, and construction roads. Bachmann is pleased to offer this popular narrow gauge steam locomotive with many premium features, including an NMRA-compliant decoder.

#### Features include:

- · DCC-equipped for speed, direction, and lighting
- dual-mode NMRA-compliant decoder
- · precision motor
- operating LED headlight
- · die-cast boiler and frame
- · completely hidden drive train
- · choice of three smokestacks
- separate metal detail parts, including bell, whistle, and handrail
- separate Porter Company builder's plate
- · detailed cab interior
- · die-cast finescale drivers
- · metal valve guides
- · main axles with ball bearings
- E-Z Mate® Mark II couplers



GREENBRIER & BIG RUN LUMBER CO. Item No. 28257



TIOGA LUMBER CO. #2 Item No. 28259



PAINTED, UNLETTERED - MAROON Item No. 28260



PAINTED, UNLETTERED – BLACK with MAROON & GOLD Item No. 28261



PAINTED, UNLETTERED - BLACK Item No. 28299



#### PORTER 0-4-0 STEAM LOCOMOTIVE (DCC EQUIPPED)

Performs best on 18" radius curves or greater.

Suggested price: \$189.00 each





With a simple, compact design perfectly suited for sharp curves and rough track, the prototype of this 8-ton "teapot with character" hissed and puffed its way through the light branchlines and industrial railroads of the steam era. Bachmann is pleased to offer this popular narrow gauge locomotive with many premium features, including an NMRA-compliant decoder.

#### Features include:

- DCC-equipped for speed, direction, and lighting
- dual-mode NMRA-compliant decoder
- · precision motor
- constant lighting LED headlight
- operating cab windows
- · die-cast boiler and frame
- completely hidden drive train · choice of three smokestacks
- · separate metal detail parts, including bell, whistle, and handrail
- separate Porter Company builder's plate
- · detailed cab interior with coal bunker
- die-cast finescale drivers
- metal valve guides
- · main axles with ball bearings
- E-Z Mate® Mark II couplers



ALL PRODUCTS ON THESE PAGES EQUIPPED WITH BODY-MOUNTED E-Z MATE® MARK II COUPLERS





PAINTED, UNLETTERED - BLACK with VERTICAL CAB PANEL Item No. 28098



PAINTED, UNLETTERED - BLACK with HORIZONTAL CAB PANEL Item No. 28099



Have a question? You can "Ask the Bach-Man" on our message board at www. bachmanntrains.com!

#### 14-TON TWO-TRUCK STEARNS-HEISLER (DCC EQUIPPED AND SOUND READY)

Performs best on 15" radius curves or greater.

Suggested price: \$450.00 each

This 14-ton two-truck model represents an early Heisler, manufactured in the late 1890s. It is DCC-equipped and features all the fine detailing you expect from our Spectrum® line, along with 16-bit *Tsunami*® plug-and-play sound capability. (Separate-sale Item No. 44953, Stearns-Heisler Plug-and-Play Sound Module, required for soundon-board performance.)

#### Features include:

- DCC-equipped for speed, direction, and lighting control
- · sound ready with factory-installed speaker
- · dual-mode NMRA-compliant decoder
- · die-cast construction
- · coreless motor
- · all-gear drive
- enclosed gearbox
- · heavy-duty universals
- · prototypical trucks · constant soft white LED lighting
- · choice of three stacks and optional oil bunker included
- contoured wheel spokes per prototype
- · blackened brass railings
- E-Z Mate® Mark II couplers











>>>>>>>

COLORADO MINING CO. #4 Item No. 28801



PAINTED, UNLETTERED -BLACK with WHITE PINSTRIPES and RUNNING BOARD STRIPES Item No. 28803



PAINTED, UNLETTERED -BLACK with RED WINDOWS, WHITE RUNNING BOARD STRIPES, and WHITE TIRES

Item No. 28804



**GREENBRIER & BIG RUN #5** Item No. 28805



MIDWEST QUARRY & MINING CO. #4







#### STEARNS-HEISLER PLUG-AND-PLAY SOUND MODULE

Item No. 44953 Suggested price: \$129.00

Provides prototypical 16-bit SoundTraxx® Tsunami® sound when plugged into decoder inside Bachmann On30 Stearns-Heisler.

## 

#### WHITCOMB 50-TON CENTER-CAB DIESEL (DCC EQUIPPED AND SOUND READY)

Performs best on 15" radius curves or greater.

Suggested price: \$449.00 each

Bachmann is excited to offer the 50-Ton Center-Cab Whitcomb On30 diesel locomotive. These hard workers handled duties everywhere from industrial rail yards to sugar plantations. It is a DCC-equipped model ready for the addition of 16-bit Tsunami® plug-and-play prototypical sound. (Separate-sale Item No. 44955, Whitcomb Plug-and-Play Sound Module, required for sound-on-board performance.)

#### Features include:

- · DCC-equipped for speed, direction, and lighting
- sound ready with factory-installed speakers
- dual-mode NMRA-compliant decoder
- · die-cast construction
- soft white LED directional headlights
- · precision motor
- · eight-wheel drive
- · dual balanced brass flywheels
- · metal handrails
- photo-etched brass grilles
- · metal cut levers
- · detailed cab with engineer
- · optional die-cast bell and horn included
- E-Z Mate® Mark II couplers







MIDWEST QUARRY Item No. 29201



PAINTED, UNLETTERED ORANGE and CREAM Item No. 29202



PAINTED, UNLETTERED YELLOW with BLACK STRIPES Item No. 29203



#### WHITCOMB PLUG-AND-PLAY SOUND MODULE

Item No. 44955 • Suggested price: \$129.00 Provides prototypical 16-bit SoundTraxx® Tsunami® sound when plugged inside Bachmann On30 Whitcomb Diesel.



PAINTED, UNLETTERED RED with YELLOW Item No. 29204

#### OPEN EXCURSION CAR

Suggested price: \$69.00 each





GREEN with RED ROOF

Item No. 26001



YELLOW with SILVER ROOF

Item No. 26003



H. LEE RILEY - GREEN with BLACK ROOF

(in memoriam of Lee Riley) Item No. 26005

#### BOX CAR

Suggested price: \$59.00 each





WHITE PASS & YUKON

(illustration shown) Item No. 27001



OXIDE RED - DATA ONLY Item No. 27097





RED with TAN ROOF Item No. 26002



#### BURGUNDY with BLACK ROOF Item No. 26004

550

In Memorium

The CASII cat was exacted to home the
memory of Bachman Drain's bleved Veer
Freschent of Ponduct Development. HalfBilley, Leewis a distinguished memory of Stateman Front National ConBilley, Leewis a distinguished memory of
the bodyle industry for meanly 50 years and
a longstime active member of the NAMA.

At Lee in the beloped in popularite CASII and
at Lee in the beloped in popularite CASII and
at inclused memorial Exaction Car was
designed on match the Casa Securite Radional
in West Virginia, a state path Lee activity
and the case of the case of





#### SOUTH PACIFIC COAST

(Sunset logo; illustration shown) Item No. 27002



MINERAL RED - DATA ONLY Item No. 27098



#### CONVERTIBLE COACH/OBSERVATION CAR (with lighted interior)

Suggested price: \$73.00 each

Observation railing is included with each car so you can easily convert from Coach to Observation, if desired.







PAINTED, UNLETTERED BURGUNDY with GOLD LINING Item No. 26201



PAINTED, UNLETTERED OLIVE with GOLD LINING Item No. 26202



PAINTED, UNLETTERED YELLOW and RED Item No. 26203



PAINTED, UNLETTERED **BUFF** and TAN Item No. 26204

#### GONDOLA

Suggested price: \$49.00 each






ALL PRODUCTS ON THESE PAGES EQUIPPED WITH BODY-MOUNTED E-Z MATE® MARK II COUPLERS



OXIDE RED - DATA ONLY (illustration shown) Item No. 27201



MOW GRAY - DATA ONLY (illustration shown) Item No. 27202



WHITE PASS & YUKON (illustration shown) Item No. 27203



BLACK - DATA ONLY Item No. 27298



#### BILLBOARD REEFER

Suggested price: \$82.00 each





DAIRYMEN'S LEAGUE



PIONEER VALLEY HAM & BACON Item No. 27403





A. C. DOLE & SON DAIRY Item No. 27402



RIVERSIDE MILK DAIRY Item No. 27404





STANDARD OIL Item No. 27131

PAINTED, UNLETTERED - SILVER Item No. 27198



#### 18' FREIGHT CARS (2 per box)

Finely detailed from the proportioned brake wheel to the individual handrails, Bachmann is proud to offer this line of shorter, 18' Freight Cars. They also feature brake shoes, E-Z Mate® Mark II couplers, and metal wheels. Packed two to the box, these 18' cars will go a long way to adding new interest to your On30 freight line.





FLAT CAR - OXIDE RED, DATA ONLY (two cars per box)
Item No. 26511 • Suggested price: \$86.00



TANK CAR - SILVER, DATA ONLY (two cars per box) Item No. 26521 • Suggested price: \$119.00



BOX CAR - OXIDE RED, DATA ONLY (two cars per box; includes second set of doors) Item No. 26501 • Suggested price: \$119.00



BOX CAR with MURPHY ROOF - GRAY, DATA ONLY (two cars per box; includes second set of doors and 2 optional roofwalk extensions) Item No. 26553 • Suggested price: \$119.00





FLAT CAR - BLACK, DATA ONLY (two cars per box) Item No. 26512 • Suggested price: \$86.00



TANK CAR - BLACK, DATA ONLY (two cars per box) Item No. 26522 • Suggested price: \$119.00



#### BOX CAR with MURPHY ROOF and BLACK TRUCKS OXIDE RED, DATA ONLY

(two cars per box; includes second set of doors and 2 optional roofwalk extensions) Item No. 26552 • Suggested price: \$119.00



Box Car second door style



Box Car roofwalk extensions

(Murphy Roof version only)

18' FREIGHT CARS (2 per box; continued)







LOW-SIDE GONDOLA – OXIDE RED, DATA ONLY (two cars per box)

Item No. 26531 • Suggested price: \$86.00



HIGH-SIDE GONDOLA – OXIDE RED, DATA ONLY (two cars per box)

Item No. 26541 • Suggested price: \$99.00

#### LOGGING AND MINING CARS (three cars per box)

These cars feature die-cast frames and are packed three to a box.





SKELETON LOG CARS with RESIN LOGS (three cars per box) Item No. 27391 • Suggested price: \$136.00





OXIDE RED
(three cars per box)

Item No. 29801 • Suggested price: \$109.00



V-DUMP CARS (three cars per box) Item No. 29802 • Suggested price: \$109.00



WOOD SIDE-DUMP CARS GREEN (three cars per box) Item No. 29804 • Suggested price: \$109.00



#### COMPLETE TRUCKS WITH WHEELS











ARCH BAR FREIGHT TRUCKS Item No. 29901 Suggested price: \$19.50 per pair

DIE-CAST PASSENGER TRUCKS Item No. 29902 Suggested price: \$19.50 per pair

LONG WHEELBASE ARCH BAR FREIGHT TRUCKS Item No. 29903 Suggested price: \$23.00 per pair







LOW FRAME 4'1"
ARCH BAR FREIGHT TRUCKS

Item No. 29904 Suggested price: \$23.00 per pair

VULCAN FREIGHT TRUCKS

Item No. 29905 Suggested price: \$19.50 per pair





(non-operating; 1 per box) Item No. 27301 • Suggested price: \$43.00

LOG SKIDDER



FREIGHT CAR UNDERFRAME - BLACK (3 per pack) Item No. 29906 • Suggested price: \$28.00



FREIGHT CAR UNDERFRAME - OXIDE RED (3 per pack) Item No. 29907 • Suggested price: \$28.00



2-6-0 PILOTS with OPERATING MAGNETIC COUPLERS (2 per pack) Item No. 29908 • Suggested price: \$17.50




## Thomas' Christmas Delivery

with international-style hook and loop couplers

Item No. 90087 • Suggested price: \$539.00

Wearing a familiar cap and armed with his trusty snowplow, Thomas hauls two festively decorated cars to bring BIG holiday cheer to one and all. The *Thomas' Christmas Delivery* ready-to-run electric train set includes Thomas the Tank Engine" (with hat, snowplow and moving eyes), open wagon with presents, coach, 5'4" x 4'3" oval of track (14 pieces), wall pack and speed controller, illustrated instruction manual, and DVD-format video instructions.











Thomas' Eyes Move Side to Side







## Thomas with Annie & Clarabel

with international-style hook and loop couplers

Item No. 90068 • Suggested price: \$509.00

Thomas and his loyal coaches Annie and Clarabel are carrying a number of very important passengers and you're invited to join in their adventures! A great way to begin your Large Scale *Thomas & Friends™* collection, this ready-to-run electric train set



comes complete with Thomas the Tank Engine™ (with moving eyes), Annie coach, Clarabel coach, 5'4" x 4'3" oval of track (14 pieces), wall pack and speed controller, illustrated instruction manual, and DVD-format video instructions.



## Percy and the Troublesome Trucks

with international-style book and loop couplers

Item No. 90069 • Suggested price: \$509.00

The Troublesome Trucks are needed for a hauling job, and Percy is there to make sure the work gets done without the trucks causing too much mischief! This ready-to-run electric train set comes complete with Percy the Small Engine (with moving eyes), Troublesome Truck #1, Troublesome Truck #2, a 5'4" x 4'3" oval of track (14 pieces), wall pack and speed controller, illustrated instruction manual, and DVD format video instructions.



Percy's Eyes Move Side to Side



#### LARGE SCALE THOMAS & FRIENDS™ MOTIVE POWER (DCC SOUND-EQUIPPED)

Performs best on 4' diameter curves or greater.

These DCC Sound-Equipped locomotives feature a sound system with whistle, chuff, and cylinder blow down; moving eyes; and international-style hook and loop couplers. Bring the sounds of Sodor to life with DCC Sound-Equipped *Thomas & Friends*\*\* engines!

#### Features include:

- DCC sound-equipped
- · dual-mode decoder for DCC or analog operation
- · whistle, chuff, and cylinder blow down
- DCC and/or manual volume control with on/off switch
- DC-mode polarity switch for operation according to NMRA or Large Scale model railroading practices
- additional character sound suites available through DCC CV selection only. Character sound suites include Thomas, Percy, James, Edward, Henry, Gordon, Emily, Spencer, and Toby. Whistle or bell per prototype.





THOMAS the TANK ENGINE™ with DCC SOUND (with moving eyes)

Item No. 91421 • Suggested price: \$399.00





#### LARGE SCALE THOMAS & FRIENDS™ MOTIVE POWER (DCC SOUND-EQUIPPED; continued)



PERCY the SMALL ENGINE with DCC SOUND

(with moving eyes)
Item No. 91422 • Suggested price: \$399.00



LARGE SCALE THOMAS & FRIENDS™ DCC SOUND MODULE Item No. 44958 • Suggested price: \$169.00

Bring the sounds of Sodor to life with this separate-sale Sound Module to install in your Large Scale Thomas & Friends engines! Solder pad installation and customer-supplied speaker required. Dual-mode DCC/DC operation. Sound package includes whistle or bell per prototype, chuff, and cylinder blow down. Also controls customer-installed headlamp(s) if desired. Character sound suites available through DCC CV selection only. Character sound suites include Thomas, Percy, James, Edward, Henry, Gordon, Emily, Spencer, and Toby. Factory pre-set for Thomas. Approximate board dimensions: 60mm x 30mm x 15mm. Designed for Large Scale use only.





#### LARGE SCALE THOMAS & FRIENDS™ MOTIVE POWER

The locomotives in this section are equipped with moving eyes and international-style hook and loop couplers as shown. Perform best on 4' diameter curves or greater.



PERCY the SMALL ENGINE

(with moving eyes)
Item No. 91402 • Suggested price: \$319.00



JAMES the RED ENGINE
(with moving eyes)
Item No. 91403 • Suggested price: \$389.00





#### LARGE SCALE THOMAS & FRIENDS™ MOTIVE POWER (continued)



TOBY the TRAM ENGINE

(with moving eyes)
Item No. 91405 • Suggested price: \$319.00



WINSTON

Item No. 91406 • Suggested price: \$179.00



(with moving eyes; illustration shown)
Item No. 91407 • Price to be announced

#### LARGE SCALE THOMAS & FRIENDS™ ROLLING STOCK

The rolling stock in this section is equipped with international-style hook and loop couplers. Performs best on 4' diameter curves or greater.



ANNIE COACH
Item No. 97001 • Suggested price: \$105.00



EMILY'S COACH
Item No. 97003 • Suggested price: \$112.00



CLARABEL COACH
Item No. 97002 • Suggested price: \$105.00



EMILY'S BRAKE COACH
Item No. 97004 • Suggested price: \$112.00



#### LARGE SCALE THOMAS & FRIENDS™ ROLLING STOCK (continued)



TROUBLESOME TRUCK #1
Item No. 98001 • Suggested price: \$105.00



TROUBLESOME TRUCK #2
Item No. 98002 • Suggested price: \$105.00



SODOR FUEL TANK Item No. 98004 • Suggested price: \$99.00



CARGO CAR Item No. 98006 • Suggested price: \$99.00



TAR TANK Item No. 98009 • Suggested price: \$99.00



S.C. RUFFEY
Item No. 98010 • Suggested price: \$99.00



OPEN WAGON - BLUE Item No. 98012 • Suggested price: \$99.00



OPEN WAGON - RED
Item No. 98013 • Suggested price: \$99.00



#### LARGE SCALE THOMAS & FRIENDS™ ROLLING STOCK (continued)



CREAM TANKER
Item No. 98014 • Suggested price: \$99.00



ICE CREAM WAGON Item No. 98015 • Suggested price: \$99.00



BOX VAN - SODOR FRUIT & VEGETABLE CO. Item No. 98016 • Suggested price: \$99.00



BOX VAN - EXPLOSIVES
Item No. 98017 • Suggested price: \$99.00



BOX VAN - GREAT WESTERN Item No. 98018 • Suggested price: \$99.00



(illustration shown)
Item No. 98021 • Suggested price: \$99.00

#### THOMAS & FRIENDS™ ACCESSORIES



SIR TOPHAM HATT (3" H) Item No. 42443 • Suggested price: \$15.00



CONDUCTOR (3<sup>1</sup>/<sub>4</sub>" H) Item No. 42445 • Suggested price: \$18.00



FARMER McCOLL (3¾" H) Item No. 42448 • Suggested price: \$17.00

#### Ringling Bros. and Barnum & Bailey™

Item No. 90083 • Suggested price: \$629.00

While many circuses were able to expand in the 1900s because of the efficiency of rail transportation, it was only the merger of Ringling Brothers and Barnum & Bailey in 1919 that created a colossal train of over 90 cars! The world-famous Ringling Bros. and Barnum & Bailey Circus® has joined with Bachmann to let you experience all the excitement of The Greatest Show On Earth® as it travels by rail. This ready-torun electric train set comes complete with a 4-6-0 steam locomotive (with operating headlight, smoke, and speed-synchronized sound), coal tender, performers' car, elephant stock car, flat car with vintage wagons, circus lion and tiger, 8'2" x 4'3" oval of track (20 pieces), power pack and speed controller, illustrated "Bach Man" instruction manual, and DVD-format video instructions.



Note: Sound system requires one 9V battery for operation. Battery is not included.

#### Li'l Big Top

Item No. 90194 • Suggested price: \$319.00

Ladies and gentlemen and children of all ages will enjoy BIG circus fun with Li'l Big Top! Featuring vintage Ringling Bros. & Barnum & Bailey™ graphics, the Li'l Big Top ready-to-run train set comes complete with an 0-4-0 steam locomotive with operating headlight and coal tender, colorful gondola and caboose circus cars, hook-and-loop couplers on locomotive and cars, 4'3" circle of steel alloy track (12 pieces), power pack and speed controller, and illustrated instruction manual.



















Includes one each circus lion and tiger.









© Feld Entertainment. RINGLING BROS. AND BARNUM & BAILEY and THE GREATEST SHOW ON EARTH are trademarks of and are used under license from Ringling Bros.-Barnum & Bailey Combined Shows, Inc. All rights reserved. www.Ringling.com

#### RINGLING BROS. AND BARNUM & BAILEY AND ELECTRIC TRAIN SET

RINGLING BROS. and BARNUM & BAILEY™ ROLLING STOCK



JACKSON SHARP COACH #73 Item No. 92711 • Suggested price: \$162.00



"PERFORMING ELEPHANTS"
TABLEAU WAGON on FLAT CAR #107
Item No. 92713 • Suggested price: \$149.00





WATER TANK CAR
Item No. 92712 • Suggested price: \$129.00



"LADY ARTISTS"
TABLEAU WAGON on FLAT CAR #108
Item No. 92714 • Suggested price: \$149.00

#### Night Before Christmas<sup>™</sup>

Item No. 90037 • Suggested price: \$499.00

Perhaps there is no other gift more fun to find under the Christmas tree than a brand new train. Delivering its promise of magic and delight is the Night Before Christmas™ train set.

The Night Before Christmas™ complete with a 4-6-0 steam locomotive (with operating headlight, smoke, and speed-synchronized sound), tender with coal load, gondola, bobber caboose, and Santa figure. Also included are a 5'4" x 4'3" oval of track (14 pieces), power pack and speed controller, illustrated "Bach Man" instruction manual, and DVD-format video instructions.

Note: Sound system requires one 9V battery for operation. Battery is not included.



#### RINGLING BROS. AND BARNUM & BAILEY" AND ELECTRIC TRAIN SET



#### RINGLING BROS. and BARNUM & BAILEYTM ROLLING STOCK (continued)





TIGER BOX CAR #32 Item No. 92715 • Suggested price: \$109.00

Speed Controller with Plug-In Wiring



**BOBBER CABOOSE #4** Item No. 92717 • Suggested price: \$99.00

© Feld Entertainment. RINGLING BROS. AND BARNUM & BAILEY and THE GREATEST SHOW ON EARTH are trademarks of and are used under license from Ringling Bros.-Barnum & Bailey Combined Shows, Inc. All rights reserved. www. Ringling.com



BACHMANN 5'4" x 4'3" **Oval of Track** 



## White Christmas® Express

Item No. 90076 • Suggested price: \$569.00

Create a festive scene under your tree with this colorful Yuletide set. With a full head of steam in the boiler, your passengers will be transported on a magical holiday adventure aboard the White Christmas® Express. The White Christmas® Express comes complete with a 4-6-0 steam locomotive (with operating headlight, smoke, and speed-synchronized sound), tender with wood load, combine with operating door and lighted interior, coach car with lighted interior, 8'2" x 4'3" oval of track (20 pieces), power pack and speed controller, illustrated "Bach Man" instruction manual, and DVD-format video instructions.





#### North Woods Logger

Item No. 90122 • Suggested price: \$599.00

Hauling a load of fresh-cut timber from deep in the Northern woods to the blades of a waiting sawmill is the *North Woods Logger*. The pride of the North Woods Lumber Company, our Logger features an industrial 2-6-0 Mogul with prototypical detailing. The *North Woods Logger* comes complete with a 2-6-0 Mogul steam locomotive (with operating headlight, smoke and speed-synchronized sound), tender with wood load, 20' flat car with logs, logging caboose, 5'4" x 4'3" oval of track (14 pieces), power pack with speed controller, illustrated "Bach Man" instruction manual, and DVD-format video instructions.














#### SPEEDER

Suggested price: \$139.00 each

Flashing strobe roof light and operating headlight. Includes two detailed figures.





UNION PACIFIC® Item No. 96250



PRR MAINTENANCE OF WAY Item No. 96251



SANTA FE Item No. 96252



MAINTENANCE OF WAY - ORANGE Item No. 96253




#### EGGLINER MOTIVE POWER

**LADYBUG** (illustration shown) Item No. 96280

Suggested price: \$219.00 each

These whimsical, colorful "Eggliners" are ready to celebrate the holidays and brighten your Large Scale railroad. Features operating headlights and marker lights.



### LARGE

CALE

With a compact size, Bachmann's electric Li'l Big Haulers® products are the perfect introduction to Large Scale model railroading. There's a full selection of colorful Li'l Big Haulers® for you to get started on BIG railroading fun today!





0-4-0 LOCOMOTIVE with OPERATING HEADLIGHT and TENDER - SHORT LINE RAILROAD Item No. 91498 • Suggested price: \$143.00

#### BAGGAGE CAR

Suggested price: \$53.00 each







SHORT LINE RAILROAD RED with BLACK ROOF Item No. 97088

COACH

Suggested price: \$53.00 each



SHORT LINE RAILROAD GREEN with BLACK ROOF Item No. 97092

SHORT LINE RAILROAD YELLOW with SILVER ROOF Item No. 97096



BACHMANN SA HAULERS

SHORT LINE RAILROAD RED with BLACK ROOF Item No. 97089

SHORT LINE RAILROAD GREEN with BLACK ROOF



SHORT LINE RAILROAD YELLOW with SILVER ROOF Item No. 97097



TANK CAR

Suggested price: \$53.00 each



**BUD'S CHOCOLATE SAUCE** Item No. 98088

SPECTRUM® PAINTS Item No. 98089

NORTH STAR Item No. 98098

#### HOPPER CAR

Suggested price: \$42.00 each





JUMPIN' JACK'S JELLY BEANS

Item No. 98090

KING COAL



Item No. 98091



Item No. 98097

MINING COMPANY

#### CABOOSE

Suggested price: \$53.00 each





SHORT LINE RAILROAD BLUE with SILVER ROOF Item No. 98086



SHORT LINE RAILROAD YELLOW with BLACK ROOF Item No. 98087 236





#### The "Annie" is Equipped with Metal Gears Anniversary Edition 4-6-0 Steam Locomotive

Performs best on 4' diameter curves or greater.

Suggested price: 489.00 each

Since introducing the Big Haulers® line in 1987, we have continued to offer advancements and new directions for Large Scale model railroading. With many improvements over the years and its operating headlight, smoke, and speed-synchronized sound (9v battery required for sound operation; not included), the 4-6-0 has helped bring the hobby of model railroading to people around the world. Now with over 25 years of service and with more than 1 million sold, the 4-6-0 is the backbone of our Large Scale line, providing motive power to Bachmann Big Haulers® sets. Nicknamed the "Annie" by posters on the "Ask the Bach Man" message board at www.bachmanntrains.com, this anniversary edition of the 4-6-0 Steam Locomotive boasts metal gears and an updated lead truck. Combining these features with metal siderods, separate piping, and all metal handrails, this 4-6-0 is a locomotive that Mr. Baldwin & Company would be proud to call their own.





RIO GRANDE SOUTHERN™ #25 Item No. 91603



**SOUTH PACIFIC COAST #22** Item No. 91604

# SPECTRIM

#### 1:20.3 2-6-0 Locomotive (DCC and Sound Ready)

Performs best on 5' diameter curves or greater.

Suggested price: \$1250.00 each

## Spectrum

#### Features include:

- advanced nonproprietary plug-and-play electronic printed circuit board to accommodate the control system of your choice, including conventional DC power, NMRA/NEM DCC, and/or RC operation
- powerful precision-balanced can motor connected to an all-metal gearbox and gears with appropriate gear reduction for a six-wheel drive system with superior performance at realistic speeds
- fully operating Stephenson valve gear with operating piston valves, crosshead pumps with piping (per prototype), Johnson bar, and linkage
- fully equalized locomotive suspension system to provide super-smooth operation on uneven track
- · electrical pickup from all drive wheels and both tender trucks
- two optical sensors, one in each cylinder, give you the option of adjusting the timing and count of steam chuffs
- factory-installed speaker with wire pigtail to allow easy installation of optional aftermarket sound
- two switches behind the smoke box door allow you to choose whether the headlight/firebox flicker and smoke generator are turned off or controlled by the device in the nonproprietary plug-and-play socket
- easy access to switches in the tender for motor power on/ off and choice of track pickup or battery power operation according to NMRA or Large Scale railroading practices
- realistic coal or wood load in the tender per prototype
- · strap or wood pilot per prototype

- option for either body-mounted or truck-mounted coupler height
- metal frame, drivers, hangers, driver leaf springs, siderods, piston rods, valve guides, guide rods, handrails, and piping
- · brass-plated metal whistle
- · machined brass pop valves and bell with metal clapper
- separate sanding lines
- cab details
- · LED headlight
- · load-synchronized LEDs in firebox for realistic fire glow
- complete backhead detail including steam gauge with piping, throttle, sight glass fittings, and operating firebox door
- engineer and fireman figures





GLENBROOK Item No. 81486







EUREKA & PALISADE "Reveille" Item No. 81487



DENVER & RIO GRANDE™ "Raton" Item No. 81488



GRIZZLY FLATS "Emma Nevada" Item No. 81489

Create your own Eureka & Palisade, D&RG™, or Grizzly Flats passenger railroad with matching Jackson Sharp Passenger Cars with Track-Powered Lighting. See Rolling Stock pages for details.

| Item No. 97103 | COMBINE - PAINTED, UNLETTERED - OLIVE with GOLD LINING |
|----------------|--|
| Item No. 89399 | COACH - PAINTED, UNLETTERED - OLIVE with GOLD LINING   |
| Item No. 97105 | COMBINE - GRIZZLY FLATS                                |
| Item No. 97205 | COACH - GRIZZLY FLATS                                  |
| Item No. 97106 | COMBINE - DENVER & RIO GRANDE™                         |
| Item No. 97206 | COACH - DENVER & RIO GRANDE™                           |
| Item No. 97107 | COMBINE - EUREKA & PALISADE                            |
| Item No. 97207 | COACH - EUREKA & PALISADE                              |

# SPECTRIM

### 1:20.3 C-19 Steam Locomotive

### (DCC and Sound Ready)

Performs best on 5' diameter curves or greater.

Suggested price: \$1699.00 each

This groundbreaking Large Scale C-19 2-8-0 model has many advanced features including:

- powerful precision-balanced can motor connected to an all-metal gearbox and gears with appropriate gear reduction combine to create an eight-wheel drive system with superior performance at realistic speeds
- equalized locomotive suspension system to provide super-smooth operation on uneven track
- electrical pickup from all drive wheels and both tender trucks
- advanced nonproprietary plug-and-play electronic printed circuit board to accommodate the control systems of your choice, including DC power, NMRA/ NEM DCC, and/or RC operation
- choose track or battery power pickup, operation according to NMRA or Large Scale railroading practices, and motor power on/off
- choose either DCC or DC operation of the smoke unit, cab lights, realistic firebox flicker and ash pan glow, and classification lights



- two optical sensors, one in each cylinder, give you the option of adjusting the timing and count of steam chuffs
- factory-installed speaker, with wire pigtail, for easy installation of optional aftermarket sound system
- constant lighting of the LED headlight, classification lights, and cab light using soft white LED technology
- Johnson bar is connected to the fully adjustable inside Stephenson valve gear by a scale reach bar for reversing linkage that operates per prototype
- accurately reflects all the details found on the prototype road number modeled



D&RGW™ #345 - FLYING GRANDE with SHORT TENDER

Item No. 83194



D&RGW™ #345 - BUMBLE BEE with SHORT TENDER
Item No. 83195

### 1:20.3 C-19 Steam Locomotive (DCC and Sound Ready; continued)



RGS #40 - SUNRISE HERALD with SHORT TENDER Item No. 83197



PAINTED, UNLETTERED - BLACK with SHORT TENDER Item No. 83198



PAINTED UNLETTERED - BLACK with RED & WHITE TRIM with LONG TENDER Item No. 83199

### 1:20.3 Two-Truck Climax (Sound Equipped)

Performs best on 4' diameter curves or greater.

Suggested price: \$1599.00 each



The Class "B" two-truck locomotive, introduced by Climax in 1893, featured a horizontal boiler with slanted cylinders. The new design was an instant success and quickly became Climax's most popular model, remaining so throughout the company's history. Bachmann is proud to present this Climax model with SoundTraxx® Tsunami® sound technology that allows you to enjoy every authentic whistle, bell, chuff, and much more in realistic high-quality 16-bit sound.

#### Features include:

- DCC sound-equipped
- nonproprietary plug-and-play electronics interface to accommodate the control system of your choice, including DC, NMRA DCC, and radio control/battery operation
- · choose track or battery power pickup, operation according to NMRA or Large Scale railroading practices, motor power on/off, and DCC or DC operation of cab lights, firebox flicker, and ash pan glow with a center "off" position
- switch behind the smoke box door with center "off" position to choose either DCC or DC operation of the smoke unit
- · optical sensors in the locomotive that give you the option of adjusting the timing and count of steam chuffs
- · realistic firebox flicker and ash pan glow
- · electrical pickup on all wheels
- · precision-balanced can motor

- · super-detailed power trucks with accurate sideframes, brake beams, brake hangers, brake shoes, and distinctive Climax spoked drivers
- · die-cast metal I beam frames and motor mounts
- prototypically correct operating Johnson bar and inside Stephenson valve gear
- · constant lighting of the LED headlight and cab light
- · numerous prototype details including blackened metal handrails and coupler lift bars; air pump; accurately scaled sand lines and additional piping; brass bell, pop valves, and whistle; electric generator; and scale rivet detail
- · choice of three smokestack styles
- · locomotive cab with operating doors, windows and roof hatch, authentically detailed with globe valves, water sight glass, gauges, throttle, air brake stand, reversing (Johnson) bar, and piping
- · choice of coal or oil fuel load





CLEAR LAKE LUMBER CO. #7 Item No. 86093

#### Decoder features include:

- · authentic sound effects uniquely appropriate to each model
- · three whistles to choose from in each model
- · real-time whistle for creating authentic signals
- high-quality 16-bit digital sound
- · advanced motor control features, including load compensation and silent drive to provide smooth, quiet operation
- supports all recognized programming methods



ELK RIVER COAL & LUMBER CO. #4 Item No. 86094

### 1:20.3 Two-Truck Climax (Sound Equipped; continued)







CLIMAX #3 (demonstrator) Item No. 86095



BAYSIDE LUMBER CO. #4 Item No. 86096



PAINTED, UNLETTERED – BLACK with WHITE RUNNING BOARD STRIPING Item No. 86097



PAINTED, UNLETTERED - BLACK with RED & WHITE TRIM Item No. 86098

### 1:20.3 Two-Truck Climax Locomotive

Performs best on 4' diameter curves or greater.

Suggested price: \$1465.00 each

The Class "B" two-truck locomotive, introduced by Climax in 1893, featured a horizontal boiler with slanted cylinders. The new design was an instant success and quickly became Climax's most popular model, remaining so throughout the company's history.

### Features include:

- · ready for decoder installation of your choice
- nonproprietary plug-and-play electronics interface to accommodate the control system of your choice, including DC, NMRA DCC, and radio control/battery operation
- choose track or battery power pickup, operation according to NMRA or Large Scale railroading practices, motor power on/off, and DCC or DC operation of cab lights, firebox flicker, and ash pan glow with a center "off" position
- switch behind the smoke box door with center "off" position to choose either DCC or DC operation of the smoke unit
- optical sensors in the locomotive that give you the option of adjusting the timing and count of steam chuffs
- · realistic firebox flicker and ash pan glow
- · electrical pickup on all wheels
- · precision-balanced can motor

- super-detailed power trucks with accurate sideframes, brake beams, brake hangers, brake shoes, and distinctive Climax spoked drivers
- die-cast metal I beam frames and motor mounts
- prototypically correct operating Johnson bar and inside Stephenson valve gear
- constant lighting of the LED headlight and cab light
- numerous prototype details including blackened metal handrails and coupler lift bars; air pump; accurately scaled sand lines and additional piping; brass bell, pop valves, and whistle; electric generator; and scale rivet detail
- · choice of three smokestack styles
- locomotive cab with operating doors, windows and roof hatch, authentically detailed with globe valves, water sight glass, gauges, throttle, air brake stand, reversing (Johnson) bar, and piping
- · choice of coal or oil fuel load





CLEAR LAKE LUMBER CO. #6 Item No. 85093




ELK RIVER COAL & LUMBER CO. #3 Item No. 85094

### 1:20.3 Two-Truck Climax Locomotive (continued)



CLIMAX #2 (demonstrator) Item No. 85095







PAINTED, UNLETTERED - BLACK with WHITE RUNNING BOARD STRIPING Item No. 85097



PAINTED, UNLETTERED - BLACK with RED and WHITE TRIM Item No. 85098

### 1:20.3 2-4-2 Steam Locomotive

Performs best on 4' diameter curves or greater.

Suggested price: \$419.00 each

Baldwin built the 2-4-2 for domestic use as well as export around the world. Our DCC-ready model has a socket and factoryinstalled speaker to let you add the plug-in 8-pin DCC decoder and sound module of your choice.

### Features include:

- · ready for decoder installation of your choice
- sound ready with factory-installed speaker
- · operating headlight per prototype
- metal gearbox
- metal bearings
- all-metal wheels





PAINTED, UNLETTERED - BLACK Item No. 91197



PAINTED, UNLETTERED - BLACK with RED WINDOWS and WHITE PINSTRIPES Item No. 91198



PAINTED, UNLETTERED - GREEN & BLACK with WHITE PINSTRIPES

Item No. 91199



### 1:29 Peter Witt Streetcar (DCC Ready)

Performs best on 4' diameter curves or greater.

Suggested price: \$429.00 each

### Features include:

- DCC ready with factory-installed 21-pin and 8-pin sockets for DCC decoder installation of your choice
- · can be operated on track power or overhead wire (trolley wheel compatible with LGB overhead wire)
- · sound ready with factory-installed speaker
- two precision can motors
- · LED headlight and rear stop light
- interior lighting
- manually operated front and rear bi-fold doors
- · painted interior with seats
- photo-etched brass safety screen per prototype







CHICAGO SURFACE LINES Item No. 91704

### Streetcar

Performs best on 4' diameter curves or greater.

Item No. 93938 • Suggested price: \$205.00



#### OPEN STREETCAR **UNITED TRACTION #504**

With motorman and conductor figures, interior lighting, diode directional headlights, and flip-over seats.

LARGE

### 1:20.3 Narrow Gauge Rolling Stock

### Box Car with Murphy Roof

Performs best on 8' diameter curves or greater.

Suggested price: \$250.00 each





COLORADO & SOUTHERN Item No. 88695





FLORENCE & CRIPPLE CREEK Item No. 88697



PAINTED, DATA ONLY - OXIDE BROWN Item No. 88699



PAINTED, DATA ONLY - OXIDE RED Item No. 88698



1:20.3 FINESCALE 32.5mm WHEEL SETS (4 per card)
Item No. 88071 • Suggested price: \$36.00



### 1:20.3 Narrow Gauge Rolling Stock (continued)

### Frameless Tank Car

Performs best on 8' diameter curves or greater.

Suggested price: \$279.00 each



GRAMPS #88174 Item No. 88493



GRAMPS #88169 Item No. 88494



PAINTED, UNLETTERED - SILVER Item No. 88498





PAINTED, UNLETTERED - BLACK Item No. 88497



PAINTED, UNLETTERED - OXIDE RED Item No. 88499



### JACKSON SHARP PASSENGER CAR with TRACK-POWERED LIGHTING

Suggested price: \$139.00 each

Ride in style! These classic passenger cars feature track-powered interior lighting and metal handrails.



COMBINE - PAINTED, UNLETTERED OLIVE with GOLD LINING Item No. 97103



COACH
PAINTED, UNLETTERED - OLIVE with GOLD LINING
Item No. 89399



COMBINE - GRIZZLY FLATS Item No. 97105



COACH - GRIZZLY FLATS Item No. 97205



COMBINE - DENVER & RIO GRANDE™ Item No. 97106



COACH - DENVER & RIO GRANDE™ Item No. 97206



COMBINE - EUREKA & PALISADE Item No. 97107



COACH - EUREKA & PALISADE Item No. 97207



#### BOX CAR

Suggested price: \$105.00 each





 $D\&RGW^{\scriptscriptstyle\mathsf{TM}}$ Item No. 93301



MINERAL RED - DATA ONLY Item No. 93302

### HOPPER

Suggested price: \$105.00 each



EAST BROAD TOP #845 Item No. 98203



OXIDE RED - DATA ONLY Item No. 98206




### REEFER

Suggested price: \$109.00 each



GOLDEN EAGLE ORANGES



BERKSHIRE BREWING COMPANY - GOLDEN SPIKE Item No. 93265



HANDCRAFTED ALIS
AND LAGERS

B. B. R. N.
1014

ROHRBACH BREWING Item No. 93204



DAIRYMEN'S LEAGUE Item No. 93266

### ANIMATED STOCK CAR

Suggested price: \$135.00 each

Enjoy the fun action as four horse, cow or reindeer heads peek back and forth through windows as car moves around the track.



D&RG<sup>TM</sup> with HORSES Item No. 98701





CB&Q with CATTLE Item No. 98702



NP&S® with REINDEER (North Pole & Southern Reindeer Transport) Item No. 98704



#### TANK CAR

Suggested price: \$115.00 each



ZEROLENE Item No. 93401



CONOCO Item No. 93402

TEXACO Item No. 93432



GRAMPS Item No. 93445



DURANGO & SILVERTON #0474 "FIRE SUPPRESSION" Item No. 93471



All Bachmann Large Scale rolling stock is equipped with metal wheels



### 1:20.3 LARGE SCALE LOG SKIDDERS



**NON-OPERATING LOG SKIDDER** Item No. 92699 • Suggested price: \$79.00



NON-OPERATING LOG SKIDDER and CRATE on 20' LOG CAR Item No. 95699 • Suggested price: \$149.00

#### LOG CARS

Suggested price: \$99.00 each



FLAT CAR with LOGS (painted, unlettered) Item No. 98470



SKELETON LOG CAR with LOGS (painted, unlettered) Item No. 98490

### 1:20.3 SCALE ORE CARS

Suggested price: \$83.00 each

These side-dump cars feature metal underframes and are packed one to a box.



SIDE-DUMP CAR - BROWN Item No. 92502



SIDE-DUMP CAR - BLACK Item No. 92503



V-DUMP CAR Item No. 92504



### UNIVERSAL BRASS TRACK (for indoor and outdoor use)


Code 332. Plastic ties made with ultraviolet stabilizer to preserve them in heat and sunlight.



(12 per box) Item No. 94651 • Suggested price: \$169.00



3' STRAIGHT (12 per box) Item No. 94652 • Suggested price: \$429.00



**5' STRAIGHT** (6 per box)
Item No. 94660 • Suggested price: \$355.00



4' DIAMETER CURVE (12 per box; makes a 4' diameter circle) Item No. 94653 • Suggested price: \$169.00



**5' DIAMETER CURVE** (12 per box; makes a 5' diameter circle) Item No. 94654 • Suggested price: \$229.00



8' DIAMETER CURVE (16 per box; makes an 8' diameter circle) Item No. 94655 • Suggested price: \$345.00



**30 DEGREE 4' DIAMETER TURNOUT - RIGHT**Item No. 94658 • Suggested price: \$59.00



**30 DEGREE 4' DIAMETER TURNOUT - LEFT**Item No. 94659 • Suggested price: \$59.00



MANUAL TURNOUT SWITCH STAND Item No. 94648 • Suggested price: \$18.00

### STAINLESS STEEL HEX SCREWS (25 per bag)

(25 per bag) Item No. 94656 Suggested price: \$9.50



BRASS RAIL JOINERS (24 per bag) Item No. 94657 Suggested price: \$19.00




### POWER CONNECTOR

Item No. 94662 • Suggested price: \$15.75

- connects power to all Code 332 track with screw clamps
- for indoor and outdoor use
- 20 gauge wire





1' STRAIGHT TIES (without rails; 50 per pack) Item No. 94647 Suggested price: \$79.00



### STEEL ALLOY TRACK (for indoor use only)



MANUAL TURNOUT - LEFT Item No. 94351 Suggested price: \$55.00



MANUAL TURNOUT - RIGHT Item No. 94352 Suggested price: \$55.00



90 DEGREE CROSSING Item No. 94358 • Suggested price: \$65.00

To build a "figure 8" using the 90 degree crossing shown above, the following track sections are required:
4 straight sections - Item No. 94511, and 18 curved sections - Item No. 94501.



### TRACK BY THE BOX

Suggested price:

### TRACK BY THE CARTON

Suggested price:

 Item No. 94501
 4' DIAMETER CURVE (4 pieces per box)
 \$44.00

 Item No. 94511
 1' STRAIGHT (4 pieces per box)
 \$44.00

 Item No. 94601
 4' DIAMETER CURVE (50 pieces per carton)
 \$355.00

 Item No. 94611
 1' STRAIGHT (50 pieces per carton)
 \$355.00

#### OPERATING CROSSING GATE

Item No. 96214 • Suggested price: \$79.00





### METAL WHEEL SETS

(4 per card)

Suggested price: \$29.00 each



**LARGE** 31.0 mm Item No. 92421



**SMALL** 24.5 mm Item No. 92422

### LARGE SCALE E-Z RIDERSTM



with BALL-BEARING ROLLERS (full electrical pick-up; 4 per pack) Item No. 92423 Suggested price: \$84.00



without ball-bearing rollers (full electrical pick-up; 4 per pack) Item No. 92424 Suggested price: \$44.00

### **FIGURES**

Suggested price: \$11.50 each



CONDUCTOR
STATION AGENT with HAT & COAT
FIREMAN with SHOVEL
CONDUCTOR with BLUE UNIFORM



Item No. 92311 Item No. 92313 Item No. 92316 Item No. 92333



ONE PAIR • Item No. 92419 • Suggested price: \$9.75 SIX PAIRS • Item No. 92420 • Suggested price: \$33.00



BUMPERS
(2 per box)
Item No. 94690 • Suggested price: \$28.00





Suggested price: \$11.50 each

TWO CHICKEN CRATES FOUR BARRELS

Item No. 92412 Item No. 92416

# Shay Power Trucks with Die-Cast Power Blocks



Suggested price: \$369.00

We're happy to offer updated technology for an old favorite in the *Spectrum*® line with backward-compatible *Shay Power Trucks*. Die-cast power blocks and improved pickup make this a "must have" item for Large Scale Shay modelers and kitbashers.



### (with die-cast power blocks) Item No. 88999

### 1:20.3 Scale Accessories





K-27 SWITCHER PILOT Item No. 88015 • Suggested price: \$26.00



K-27 ROAD PILOT Item No. 88016 • Suggested price: \$26.00



### SCENESCAPES® GRASS MATS

SceneScapes® Grass Mats roll out to create an instant base for landscaping and scenery. Reusable and non-shedding with heavy-duty paper backing, these mats are for use with train layouts, model scenes, dioramas, and craft projects.



GRASS MAT - 100" x 50" (covers 4' x 8' sheet of plywood)



GREEN Item No. 32901 Suggested price: \$29.00



(green with natural brown accents) Item No. 32903 Suggested price: \$29.00



GRASS MAT - 50" x 34" (covers 4' x 2.5' sheet of plywood)



GREEN Item No. 32902 Suggested price: \$14.00



(green with natural brown accents)
Item No. 32904 Suggested price: \$14.00

### SCENESCAPES® TUFTED GRASS MAT (one 11.75" x 7.5" sheet)

Suggested price: \$28.95 each

Super detail your layout in any scale with a wild grass landscape. These ready-to-use Tufted Grass Mats start with a lush covering of 5mm static grass on a flexible foam base. Depending on the mat style, various layers of foliage, turf mounds, leaves, and grass tufts are added for an incredibly lifelike appearance. Use whole for large areas or cut into patches to create random areas of groundcover. Simply apply with white glue or spray adhesive to your base platform or wherever you want grass to grow.



LIGHT GREEN Item No. 32921



WESTERN RANGE Item No. 32924



MEDIUM GREEN Item No. 32922



DRY GRASS Item No. 32925





### SCENE SCAPES

#### SCENESCAPES® TREES

Bring your urban or countryside railroad to life with realistic *SceneScapes®* trees by Bachmann. Create your own grove or blanket a hillside in dense forest with deciduous and coniferous trees offered in a variety of sizes. Though suitable for all scales, the most common size/scale association is denoted in parentheses after each description (N, HO, or O). Please note the number of trees per box may vary from the photos as shown. The number of trees contained in each box is also indicated in parentheses.

- for use with all train layouts
- realistic colors
- · size assortment for added realism





## **3"- 4" PINE TREES (N)**(9 per box) Item No. 32101 Suggested price: \$16.50

# **5"- 6" PINE TREES (HO)**(6 per box) Item No. 32001 Suggested price: \$16.00

# **8"-10" PINE TREES (O)**(3 per box) Item No. 32201 Suggested price: \$21.50



3"- 4" PINE TREES with SNOW (N)
(9 per box)
Item No. 32102
Suggested price: \$16.50

# 5"- 6" PINE TREES with SNOW (HO) (6 per box) Item No. 32002 Suggested price: \$16.00

8"-10" PINE TREES with SNOW (O)
(3 per box)
Item No. 32202
Suggested price: \$21.50



**3"- 4" CONIFER TREES (N)**(9 per box)
Item No. 32103
Suggested price: \$16.50

# 5"- 6" CONIFER TREES (HO) (6 per box) Item No. 32003 Suggested price: \$16.00

**8"-10" CONIFER TREES (O)**(3 per box)
Item No. 32203
Suggested price: \$21.50



**3"- 4" SPRUCE TREES (N)**(9 per box)
Item No. 32104
Suggested price: \$16.50

5"- 6" SPRUCE TREES (HO)
(6 per box)
Item No. 32004
Suggested price: \$16.00

8"-10" SPRUCE TREES (O)
(3 per box)
Item No. 32204
Suggested price: \$21.50



**3"- 4" CEDAR TREES (N)**(9 per box)
Item No. 32105
Suggested price: \$16.50

**5"- 6" CEDAR TREES (HO)**(6 per box)
Item No. 32005

Suggested price: \$16.00

# **8"-10" CEDAR TREES (O)**(3 per box) Item No. 32205 Suggested price: \$21.50



2"- 3" DECIDUOUS TREES (N)

(4 per box)

Item No. 32106

Suggested price: \$16.50

**3"- 4" DECIDUOUS TREES (HO)**(3 per box)
Item No. 32006
Suggested price: \$16.50

5.5"- 6.5" DECIDUOUS TREES (O)
(2 per box)
Item No. 32206
Suggested price: \$21.50



2"- 2.25" WALNUT TREES (N) (4 per box) Item No. 32107 Suggested price: \$16.50

2.5"- 3.5" WALNUT TREES (HO) (3 per box) Item No. 32007 Suggested price: \$16.50

5" WALNUT TREES (O) (2 per box) Item No. 32207 Suggested price: \$24.50



2.5"- 2.75" ELM TREES (N) (4 per box) Item No. 32108 Suggested price: \$16.50

3"- 4" ELM TREES (HO) (3 per box) Item No. 32008 Suggested price: \$16.50

5.5" ELM TREES (O) (2 per box) Item No. 32208 Suggested price: \$24.50



2.5" - 2.75" SYCAMORE TREES (N)

(4 per box) Item No. 32109 Suggested price: \$16.50

### 3"- 4" SYCAMORE TREES (HO)

(3 per box) Item No. 32009 Suggested price: \$16.50

### 8" SYCAMORE TREES (O)

(2 per box) Item No. 32209 Suggested price: \$24.50



2.5"- 2.75" ASPEN TREES (N)

(4 per box) Item No. 32110 Suggested price: \$16.50

### 3"- 4" ASPEN TREES (HO)

(3 per box)
Item No. 32010
Suggested price: \$16.50

### 8" ASPEN TREES (O)

(2 per box) Item No. 32210 Suggested price: \$24.50



2.5"- 2.75" MAPLE TREES (N) (4 per box) Item No. 32111

Suggested price: \$16.50 3"- 4" MAPLE TREES (HO)

(3 per box) Item No. 32011 Suggested price: \$16.50

#### 8" MAPLE TREES (O)

(2 per box) Item No. 32211 Suggested price: \$24.50



### 3"- 4" BLUE SPRUCE TREES (N)

(9 per box) Item No. 32112 Suggested price: \$16.50

### 5"- 6" BLUE SPRUCE TREES (HO)

(6 per box) Item No. 32012 Suggested price: \$16.00

### 8"-10" BLUE SPRUCE TREES (O)

(3 per box) Item No. 32212 Suggested price: \$21.50



### 2.25" - 2.5" OAK TREES (N)

(4 per box) Item No. 32113 Suggested price: \$16.50

### 3"- 3.5" OAK TREES (HO) (3 per box) Item No. 32013

Suggested price: \$16.50

### 4.5"-5" OAK TREES (O)

(2 per box) Item No. 32213 Suggested price: \$24.50



### 2.25"- 2.5" WILLOW TREES (N)

(4 per box) Item No. 32114 Suggested price: \$16.50

### 3"- 3.5" WILLOW TREES (HO)

(3 per box) Item No. 32014 Suggested price: \$16.50



#### SCENESCAPES® BULK TREES

2"- 4" PINE TREES with SNOW (N) (36 per bag)
4"-6" PINE TREES with SNOW (HO) (24 per bag)
2"-4" CONIFER TREES (N) (36 per bag)
4"-6" CONIFER TREES (HO) (24 per bag)
2"-4" SPRUCE TREES (N) (36 per bag)
4"-6" SPRUCE TREES (HO) (24 per bag)
2"-4" CEDAR TREES (N) (36 per bag)
4"-6" CEDAR TREES (N) (36 per bag) Item No. 32153 Item No. 32154 Item No. 32155 Item No. 32156 Item No. 32157 Item No. 32158 Item No. 32159 Item No. 32160

Suggested price: \$43.00 \$43.00 \$43.00 \$43.00 \$43.00 \$43.00 \$43.00 \$43.00



### SCENESCAPES® WIRE FOLIAGE BRANCHES

(60 branches, 1" - 3" inches in length)

Suggested price: \$12.50 each



MEDIUM GREEN Item No. 32644



LIGHT GREEN Item No. 32645



DARK GREEN Item No. 32646







### SCENESCAPES® FOLIAGE FIBER

(approximately one square foot)

Suggested price: \$4.95 each



LIGHT GREEN Item No. 32631



MEDIUM GREEN Item No. 32632



DARK GREEN Item No. 32633













### SCENESCAPES® FOLIAGE

(approximately 30 cubic inches)

Suggested price: \$4.95 each



LIGHT GREEN - MEDIUM Item No. 32602



MEDIUM GREEN - MEDIUM Item No. 32605



DARK GREEN - MEDIUM Item No. 32608







EARLY FALL - MEDIUM Item No. 32611



LATE FALL - MEDIUM Item No. 32614



### SCENESCAPES® 6MM PULL-APART STATIC GRASS

(one 11" x 5.5" expandable sheet)

Suggested price: \$16.95 each

With this 6mm pull-apart static grass sheet, you can add texture in any scale. Simply pull apart to desired density and place over a new or existing scenery base.



WILD GRASS (medium green with gold highlights) Item No. 31001



DARK GREEN (dark green with subtle gold highlights) Item No. 31002







ALPINE GREEN (dark green with subtle gold highlights and blown leaves) Item No. 31003

### SCENESCAPES® 2MM PULL-APART STATIC GRASS

(one 11" x 5.5" expandable sheet)

Suggested price: \$16.95 each

With this 2mm pull-apart static grass sheet, you can add texture in any scale. Simply pull apart to desired density and place over a new or existing scenery base.



LIGHT GREEN Item No. 31011



**DRY GRASS** Item No. 31014



MEDIUM GREEN Item No. 31012



GOLD Item No. 31015







### SCENESCAPES® 10MM TUFTS (50 pieces)

Suggested price: \$12.95 each

With these 10mm tufts, you can add distinctive details in any scale. Simply apply white glue to the invisible base and place wherever you want grass or flower tufts to grow. Place in random clusters for a more natural appearance.





LIGHT GREEN Item No. 31041



TAN Item No. 31044





MEDIUM GREEN Item No. 31042



YELLOW and RED Item No. 31045

### SCENESCAPES® 6MM TUFTS (100 pieces)

Suggested price: \$10.95 each

With these 6mm tufts, you can add distinctive details in any scale. Simply apply white glue to the invisible base and place wherever you want grass or flower tufts to grow. Place in random clusters for a more natural appearance.







MEDIUM GREEN Item No. 31031



DARK GREEN Item No. 31032



TAN Item No. 31033



YELLOW and RED Item No. 31034



WHITE and BURGUNDY Item No. 31035



### HO ROADSIDE U.S.A.® BUILDINGS

Take a fun trip along America's back roads with Roadside U.S.A.® buildings! Resin construction.



(Scenery elements not included.)



HO SCALE AIRPLANE GAS STATION (6\%" W x 63\4" D x 2" H) Item No. 35201 • Suggested price: \$83.00



HO SCALE SOMBRERO RESTAURANT (5%" W x 5%" D x 4" H) Item No. 35204 • Suggested price: \$52.00



HO SCALE HOT DOG STAND (43/8" W x 2" D x 17/8" H) Item No. 35206 • Suggested price: \$60.00



HO SCALE FAST FOTO DRIVE-THROUGH (41/8" W x 2" D x 21/2" H) Item No. 35207 • Suggested price: \$66.00



HO SCALE TUT HUT SOUVENIRS (6" W x 51/4" D x 33/4" H) Item No. 35208 • Suggested price: \$72.00



HO SCALE SHOE HOUSE (5½" W x 21/8" D x 43/8" H) Item No. 35209 • Suggested price: \$72.00



HO SCALE CASTLE CAR WASH (5¼"  $W \times 3$ "  $D \times 4$ " H; not including flag) Item No. 35210 • Suggested price: \$80.00



HO SCALE ICE CREAM STAND - CHOCOLATE (2½" W x 4" D x 3" H) Item No. 35211 • Suggested price: \$54.00

### HO SCALE



HO SCALE MIXING HOPPER (41/4" W x 21/2" D x 8" H) Item No. 35101 Suggested price: \$55.00



HO SCALE INDUSTRIAL SILO (2" W x 11/2" D x 8" H) Item No. 35104 Suggested price: \$56.00



HO SCALE SITE OFFICE (5½" W x 2½" D x 1¾" H) Item No. 35107 • Suggested price: \$47.00

### HO SCALE BUILDINGS

Add a realistic dimension to your layout with these metal or resin buildings.



HO SCALE MATERIAL CONVEYOR (12" W x 8" D x 5½" H) Item No. 35103 • Suggested price: \$66.00



HO SCALE RESIDENTIAL BUILDING SITE Includes roof trusses, ladders, cinder blocks, and bricks (534" W x 41/2" D x 33/4" H)Item No. 35105 • Suggested price: \$93.00



HO SCALE PORTABLE OFFICE (4¾" W x 1¼" D x 1½" H) Item No. 35108 • Suggested price: \$41.00

Note: Unless otherwise noted, accessories shown on these pages are not included with buildings.

#### HO SCALE BUILDINGS (continued)



HO SCALE PUMP STATION (5¼" W x 3" D x 2" H) Item No. 35109 Suggested price: \$51.00



HO SCALE FUEL STORAGE TANK (4½" W x 3" D x 2½" H) Item No. 35110 Suggested price: \$61.00



HO SCALE ELECTRICAL SUBSTATION (8" W x 3" D x 3" H) Item No. 35111 Suggested price: \$70.00



HO SCALE BRANCH LINE WATER STOP (23/8" W x 3" D x 41/2" H, not including extended spout)
Item No. 35112 • Suggested price: \$99.00



HO SCALE FALLS JUNCTION **SWITCH TOWER** (4/8" W x 2½" D x 3¾" H) Item No. 35113 • Suggested price: \$109.00



HO SCALE CENTRAL JUNCTION **SWITCH TOWER** (5¾" W x 3¼" D x 4½" H) Item No. 35114 • Suggested price: \$99.00



HO SCALE SINGLE STALL SHED (113/8" W x 4" D x 35/8" H) Item No. 35115 • Suggested price: \$159.00



HO SCALE DOUBLE STALL SHED (13" W x 6" D x 41/4" H) Item No. 35116 • Suggested price: \$199.00



#### OPERATING CARNIVAL RIDE KITS

Bring the carnival to your layout with these colorful, easy-to-build kits that actually move. Enjoy the fun action individually, or create your own midway with all three. Motor include. Power pack or battery operation.



**SPIDER RIDE with MOTOR**(8¼" W x 4" H x 8½" D)

Item No. 46240 • Suggested price: \$42.00



OCTOPUS RIDE with MOTOR
(81/4" W x 4" H x 81/4" D)
Item No. 46241 • Suggested price: \$42.00



KIDDIE BOAT RIDE with MOTOR (6¼" W x 4¼" H x 5¾" D) Item No. 46242 • Suggested price: \$36.00

#### OPERATING ACCESSORIES



DIESEL HORN in OIL STORAGE TANK
(2¾" H x 4¾" Diameter)

Item No. 46208

Suggested price: \$47.25



STORAGE BUILDING with STEAM WHISTLE SOUND (6½" W x 2¾" H x 6" D) Item No. 46209 Suggested price: \$47.25



ALLEGHENY OIL STORAGE TANK with BLINKING LED LIGHT (2¾" H x 4¾" Diameter) Item No. 46219 Suggested price: \$31.50



# Plastice

HO PLASTICVILLE® U.S.A. **BUILDINGS (CLASSIC KITS)** 



CAPE COD HOUSE Item No. 45131 • Suggested price: \$19.50



SCHOOL HOUSE Item No. 45133 • Suggested price: \$19.50



SUPERMARKET Item No. 45141 • Suggested price: \$19.50



5 & 10 STORE Item No. 45142 • Suggested price: \$19.50



HARDWARE STORE Item No. 45143 • Suggested price: \$19.50



POST OFFICE Item No. 45144 • Suggested price: \$19.50



POLICE STATION Item No. 45145 • Suggested price: \$19.50



BARN Item No. 45151 • Suggested price: \$21.00



SIGNAL BRIDGE (4½" W x 4¾" H x 2" D) Item No. 45134 Suggested price: \$19.50



WATER TANK (6" H x 3½" Diameter) Item No. 45153 Suggested price: \$21.00



CATHEDRAL (5" W x 6½" H x 4½" D) Item No. 45192 Suggested price: \$25.00



COALING STATION (5½" W x 8¼" H x 3¼" D) Item No. 45211 Suggested price: \$27.50



FARM BUILDINGS with ANIMALS Item No. 45152 • Suggested price: \$21.00



RANCH HOUSE Item No. 45156 • Suggested price: \$21.00



MARSHAL'S OFFICE & RESTAURANT Item No. 45161 • Suggested price: \$22.00




SALOON & BARBER SHOP Item No. 45162 • Suggested price: \$25.00



FREIGHT STATION
Item No. 45171 • Suggested price: \$23.00




PEDESTRIAN BRIDGE Item No. 45172 • Suggested price: \$23.00



SUBURBAN STATION Item No. 45173 • \$23.00



**GAS STATION** Item No. 45174 • \$27.50



RAILROAD WORK SHEDS
(two per box)
Item No. 45175 • Suggested price: \$39.00



HOUSE UNDER CONSTRUCTION Item No. 45191 • Suggested price: \$25.00



PLATFORM STATION
Item No. 45194 • Suggested price: \$25.00



SPLIT-LEVEL HOUSE Item No. 45213 • Suggested price: \$27.50



MOTEL with POOL Item No. 45214 • Suggested price: \$27.50




**CONTEMPORARY HOUSE** Item No. 45432 • Suggested price: \$31.00



**DRIVE-IN BURGER STAND** Item No. 45434 • Suggested price: \$31.00






PICKET FENCE (24 pcs.) Item No. 42100 Suggested price: \$11.00



BLOCK SIGNALS Item No. 42101 Suggested price: \$11.50



TELEPHONE POLES (12 pcs.) Item No. 42102 Suggested price: \$11.00



LAYOUT ACCESSORIES ASSORTMENT (12 telephone poles, 24 signs, and 24 figures) Item No. 42104 Suggested price: \$15.00



CROSSING SIGNALS & GATES (12 pcs.) Item No. 42200 Suggested price: \$12.50



RAILROAD & STREET SIGNS (24 pcs.) Item No. 42204 Suggested price: \$11.00



ROAD CROSSING Item No. 42208 Suggested price: \$13.00



PLAYGROUND EQUIPMENT Item No. 42214 Suggested price: \$11.00



SWIMMING POOL and ACCESSORIES Item No. 42215 Suggested price: \$11.50



16v MINI WATER PUMP Item No. 42219 Suggested price: \$22.50



LED LIGHTING KIT Item No. 42240 Suggested price: \$11.50

#### N SCALE

### N SCALE ROADSIDE U.S.A.® RESINBUILDINGS

Take a fun trip along America's back roads with *Roadside U.S.A.* buildings! Resin construction.



(Scenery elements not included.)



N SCALE AIRPLANE GAS STATION (3¼" W x 3¾" D x 1" H)
Item No. 35251 • Suggested price: \$69.00



N SCALE COFFEE POT (1¾" W x 1¾" D x 1¾" H)
Item No. 35252 • Suggested price: \$32.00



N SCALE SOMBRERO RESTAURANT (31/8" W x 31/8" D x 21/8" H)
Item No. 35254 • Suggested price: \$52.00



N SCALE TEEPEE HOTEL (includes two Teepees and Arrow; Teepees each 134" W x 178" D x 2" H; Arrow %" W x 2" D x 33%" H) Item No. 35255 • Suggested price: \$43.00



N SCALE ICE CREAM STAND - CHOCOLATE (1½" W x 2½" D x 1½" H) Item No. 35256 • Suggested price: \$34.00

#### N SCALE FALSE-FRONT RESIN BUILDINGS

SceneScapes® N scale False-Front Resin Buildings have realistic details and colors to let you add space-saving buildings to your railroad.



N SCALE THREE-STORY WAREHOUSE (41/4" W x 1" D x 31/4" H) Item No. 35051 • Suggested price: \$41.00



N SCALE FARMFRESH DAIRY
(3½" W x ½" D x 1¾" H)
Item No. 35052 • Suggested price: \$41.00



N SCALE FOUR-STORY PARKING GARAGE (64" W x 11%" D x 31%" H)

Item No. 35053 • Suggested price: \$82.00



N SCALE REGAL CINEMA (3" W x 1" D x 3½" H) Item No. 35054 • Suggested price: \$49.00



N SCALE HOBBY STORE Includes photo background of shop interior (3¾" W x ¾" D x 1½" H) Item No. 35055 • Suggested price: \$44.00



**N SCALE MERCHANTS HALL**(4¾" W x ½" D x 2¾" H)
Item No. 35056 • Suggested price: \$39.00







Instant buildings for your railroad! These already-assembled models will add interest and realism to any N scale layout.



**AUTO BODY SHOP** Item No. 45708 • Suggested price: \$27.00



**DRIVE-IN BURGER STAND** Item No. 45709 • Suggested price: \$27.00




DRIVE-IN BANK Item No. 45804 • Suggested price: \$27.00



SCHOOL HOUSE with PLAYGROUND EQUIPMENT Item No. 45807 • Suggested price: \$27.00



**COALING STATION**Item No. 45811 • Suggested price: \$27.00



COUNTRY CHURCH Item No. 45815 • Suggested price: \$27.00



**FACTORY** Item No. 45902 • Suggested price: \$29.00



GAS STATION
Item No. 45904 • Suggested price: \$29.00



FREIGHT STATION
Item No. 45907 • Suggested price: \$29.00



PASSENGER STATION
Item No. 45908 • Suggested price: \$29.00




BLINKING OIL TANK Item No. 46903 • Suggested price: \$29.00



BLINKING BRIDGE (not compatible with E-Z Track\*) Item No. 46904 • Suggested price: \$26.00



BRIDGE (not compatible with E-Z Track®) Item No. 46905 • Suggested price: \$22.00



**TELEPHONE POLES**(12 pieces)
Item No. 42506 • Suggested price: \$11.00



**26-PIECE GRADUATED TRESTLE SET**(not compatible with E-Z Track\*\*)
Item No. 42523 • Suggested price: \$22.00



RAILROAD and STREET SIGNS (24 pieces)
Item No. 42513 • Suggested price: \$11.00



**DUAL CROSSING GATES** Item No. 46720 • Suggested price: \$16.00



Since 1947, hobbyists and collectors have made Plasticville® U.S.A. products their structures of choice. Plasticville® pieces add character and dimension to your O scale layout. Many buildings and accessories have been added to the Plasticville® line throughout its history, and many are still produced from their original molds. As a fun challenge to collectors, you can collect hundreds of product, color, and packaging variations that have occurred over the years (you can even join the independent Plasticville Collectors Association at plasticvilleusa.org). Whether you're new in town or an established civic leader, Bachmann builds Plasticville® U.S.A. for you. City growth is limited only by your imagination!





TURNPIKE INTERCHANGE (10" W x 4½" H x 11" D) Item No. 45601 • Suggested price: \$34.00



WINDMILL with FARM MACHINERY (10½" H x 2¾" W x 2¾" D) Item No. 45603 • Suggested price: \$27.50



DAIRY BARN (5½" H x 8½" W x 4½" D) Item No. 45602 • Suggested price: \$27.50



FARM OUTBUILDINGS with ANIMALS (Corn Crib 2 1/8" W x 21/4" H x 21/4" D, Chicken Coop 31/4" W x 2" H x 21/2" D, Storage Shed 6 3/8" W x 21/4" H x 3" D) Item No. 45604 • Suggested price: \$23.00



**DINER**(9" W x 2¾" H x 3¼" D)
Item No. 45605 • Suggested price: \$27.50



**SPLIT-LEVEL HOUSE**(10" W x 6½" H x 4½" D)
Item No. 45607 • Suggested price: \$34.00



POLICE STATION with POLICE CAR (6½" W x 5" H x 6½" D)
Item No. 45609 • Suggested price: \$27.50



SCHOOL HOUSE with PLAYGROUND EQUIPMENT (9" W x 6" H x 3½" D)

Item No. 45611 • Suggested price: \$30.50



FROSTY BAR (5" W x 3½" H x 4½" D) Item No. 45606 • Suggested price: \$23.00



CAPE COD HOUSES (Each house is 5" W x 4" H x 4" D; 2 per box) Item No. 45608 • Suggested price: \$27.50



FIRE HOUSE with PUMPER TRUCK, LADDER TRUCK & FIRE CHIEF CAR (6½" W x 5" H x 6½" D)

Item No. 45610 • Suggested price: \$34.00



TRAILER PARK with 3 TRAILERS & FLAG POLE with FLAG (8" W x 3" H x 4" D each)

Item No. 45612 • Suggested price: \$28.00



GREENHOUSE with FLOWERS (4" W x 2½" H x 2%" D) Item No. 45615 • Suggested price: \$30.50



(9½" W x 2¼" H x 5" D) Item No. 45616 • Suggested price: \$27.50



**ROADSIDE STAND**(7" W x 4" H x 3¼" D)
Item No. 45621 • Suggested price: \$27.50



**TWO-STORY HOUSE**(9¾" W x 6" H x 5" D)
Item No. 45622 • Suggested price: \$30.50



TRESTLE BRIDGE (17¼" W x 6¼" H x 4½" D) Item No. 45975 • Suggested price: \$27.50



LOADING PLATFORM & CROSSING SHANTY (Loading Platform 8" W x 4" H x 3½" D, Crossing Shanty 6" W x 4" H x 2¼" D) Item No. 45977 • Suggested price: \$30.50




**TOWN HALL**(10" W x 6½" D x 12" H)
Item No. 45614 • Suggested price: \$34.00



**SIGNAL BRIDGE** (9¼" W x 9" H x 4½" D)
Item No. 45623 • Suggested price: \$27.50



**WATER TOWER**(7" H x 4" Diameter)
Item No. 45978 • Suggested price: \$23.00



**COALING STATION**(8" W x 13" H x 6" D)
Item No. 45979 • Suggested price: \$30.50



**CATHEDRAL**(7½" W x 10½" H x 6" D)
Item No. 45981 • Suggested price: \$27.50



UNION STATION (20" W x 5" H x 7" D) Item No. 45976 • Suggested price: \$27.50




**APARTMENT BUILDING**(9¼" W x 5" H x 5½" D)
Item No. 45980 • Suggested price: \$30.50

### O SCALE PLASTICVILLE® U.S.A. KITS AND RESIN BUILDING



LOG CABIN with RUSTIC FENCE  $(5\frac{1}{2}" W x 3" H x 3\frac{1}{2}" D)$ Item No. 45982 • Suggested price: \$27.50



HOBO JUNGLE with BOXCAR, TWO SHACKS and OUTHOUSE (Box Car 7" W x 3" H x 3½" D, Shacks 3" W x 3" H x 3¼" D, Outhouse 3¼" W x 2½" H x 2½" D) Item No. 45983 • Suggested price: \$27.50



RUSTIC FENCE (12 sections, each 6" W x 1½" H) Item No. 45984 • Suggested price: \$22.00



COVERED BRIDGE (11" W x 4" H x 4" D) Item No. 45992 • Suggested price: \$30.50

### O SCALE ROADSIDE USA® RESIN BUILDING

Take a fun trip along America's back roads with our new O scale Roadside U.S.A.® building! Resin construction.







O SCALE ICE CREAM STAND (HO scale model shown for illustrative purposes) Item No. 35303 • Suggested price: \$89.00



### HO FIGURE SETS

Suggested price: \$12.00 each



WAITING PASSENGERS Item No. 42330



TRAIN CREW Item No. 42333



OLD WEST FIGURES Item No. 42335



PEOPLE AT LEISURE Item No. 42339



TRAIN WORK CREW Item No. 42341



SITTING PASSENGERS Item No. 42342

### HO and O MINIATURE FIGURES



CITY PEOPLE with MOTORCYCLE

HO Scale • Item No. 33101 • Suggested price: \$12.00 O Scale • Item No. 33151 • Suggested price: \$16.50



COWS - BLACK & WHITE

HO Scale • Item No. 33103 • Suggested price: \$12.00

O Scale • Item No. 33153 • Suggested price: \$16.50





COWS - BROWN & WHITE

HO Scale • Item No. 33102 • Suggested price: \$12.00

O Scale • Item No. 33152 • Suggested price: \$16.50



POLICE SQUAD

HO Scale • Item No. 33104 • Suggested price: \$12.00

O Scale • Item No. 33154 • Suggested price: \$16.50



### HO and O MINIATURE FIGURES (continued)



CONSTRUCTION WORKERS

HO Scale • Item No. 33105 • Suggested price: \$12.00 O Scale • Item No. 33155 • Suggested price: \$16.50



CATS with GARBAGE CAN

HO Scale • Item No. 33107 • Suggested price: \$12.00 O Scale • Item No. 33157 • Suggested price: \$16.50



STROLLING PEOPLE

HO Scale • Item No. 33109 • Suggested price: \$12.00 O Scale • Item No. 33159 • Suggested price: \$16.50



SEATED PLATFORM PASSENGERS

HO Scale • Item No. 33111 • Suggested price: \$12.00 O Scale • Item No. 33161 • Suggested price: \$16.50



MAINTENANCE WORKERS

HO Scale • Item No. 33106 • Suggested price: \$12.00 O Scale • Item No. 33156 • Suggested price: \$16.50



DOGS with FIRE HYDRANT

HO Scale • Item No. 33108 • Suggested price: \$12.00 O Scale • Item No. 33158 • Suggested price: \$16.50



STANDING PLATFORM PASSENGERS

HO Scale • Item No. 33110 • Suggested price: \$12.00 O Scale • Item No. 33160 • Suggested price: \$16.50



BUSINESSMEN

HO Scale • Item No. 33112 • Suggested price: \$12.00 O Scale • Item No. 33162 • Suggested price: \$16.50



### no and o

### HO and O MINIATURE FIGURES (continued)



**MECHANICS** 

HO Scale • Item No. 33113 • Suggested price: \$12.00 O Scale • Item No. 33163 • Suggested price: \$16.50



WAIST-UP SEATED PASSENGERS

HO Scale • Item No. 33115 • Price to be announced

O Scale • Item No. 33165 • Price to be announced



SIDEWALK PEOPLE

HO Scale • Item No. 33117 • Price to be announced
O Scale • Item No. 33167 • Price to be announced



**BUILDING SITE ACCESSORIES** 

HO Scale • Item No. 33114 • Suggested price: \$12.00 O Scale • Item No. 33164 • Suggested price: \$16.50



CIVIL ENGINEERS

HO Scale • Item No. 33116 • Price to be announced O Scale • Item No. 33166 • Price to be announced



**PIGS** 

HO Scale • Item No. 33118 • Price to be announced
O Scale • Item No. 33168 • Price to be announced



HORSES

HO Scale • Item No. 33119 • Price to be announced
O Scale • Item No. 33169 • Price to be announced



### ACCESSORIES

Handy products for HO, N, On30, O, and Large Scale modelers from Proses.





HO SCALE BALLAST SPREADER Item No. 39001 • Suggested price: \$25.00



N SCALE BALLAST SPREADER Item No. 39002 • Suggested price: \$25.00



O SCALE 2-RAIL BALLAST SPREADER Item No. 39003 • Suggested price: \$39.00



O SCALE 3-RAIL BALLAST SPREADER Item No. 39004 • Suggested price: \$39.00



**G SCALE BALLAST SPREADER** Item No. 39005 • Suggested price: \$59.00



HO BALLAST GLUER/FIXER
Item No. 39006 • Suggested price: \$49.00



AUTHENTIC HO SCALE LIMESTONE BALLAST (gray blend) Item No. 39007 • Suggested price: \$22.00



BALLAST GLUE (250 ml)
Item No. 39008 • Suggested price: \$26.00



MAGNETIC SNAP & GLUE SET (4 magnetic clamps with 16 magnets; suggested use shown, glue not included)
Item No. 39009 • Suggested price: \$65.00



RIGHT ANGLE HOLD & GLUE SET (2 right angle holders; suggested use shown, glue not included) Item No. 39010 • Suggested price: \$26.00



MAGNETIC ADJUSTABLE SNAP & GLUE SET (2 adjustable-angle magnetic clamps; suggested use shown, glue not included) Item No. 39011 • Suggested price: \$42.00



TRACK VOLTAGE TESTER (N, HO & On30)
Item No. 39012 • Suggested price: \$26.00

### ACCESSORIES

Handy products for HO, N, On30, O, and Large Scale modelers from Proses.





HAND-HELD TRACK CLEANER (N, HO & On30) Item No. 39013 • Suggested price: \$13.00




HAND-HELD TRACK CLEANER REPLACEMENT PADS (5 pieces) Item No. 39014 • Suggested price: \$4.00



HO SCALE BALLAST SPREADER with SHUTOFF Item No. 39015 • Suggested price: \$35.00



HO SCALE BALLAST SPREADER CAR with SHUTOFF & HEIGHT ADJUSTMENT Item No. 39016 • Suggested price: \$59.00



HO SCALE ADJUSTABLE PARALLEL TRACK TOOL (2 per pack) Item No. 39017 • Suggested price: \$35.00



MULTI-ANGLE ROTATING LOCOMOTIVE CRADLE Item No. 39018 • Suggested price: \$99.00



N SCALE BALLAST GLUE FIXER Item No. 39019 • Suggested price: \$49.00



N SCALE ADJUSTABLE PARALLEL TRACK TOOL (2 per pack) Item No. 39021 • Suggested price: \$35.00



TRACK and METAL ROD CUTTER Item No. 39022 • Suggested price: \$149.00



HO ROLLERS and DRIVE WHEEL CLEANERS (includes 4 rollers & 4 cleaners)

Item No. 39023 • Suggested price: \$99.00



HO ROLLING ROAD with ROLLERS and DRIVE WHEEL CLEANERS

(includes roller base, 6 rollers & 4 cleaners) Item No. 39024 • Suggested price: \$199.00



### ACCESSORIES

Handy products for HO, N, On30, O, and Large Scale modelers from Proses.





HO LASER-CUT COTTAGE KIT (2 per pack) Item No. 39101 • Suggested price: \$23.00



\*\*\*\*\*\*\*\*\*

HO LASER-CUT CAR SHED KIT (cars not included) Item No. 39102 • Suggested price: \$25.00



HO LASER-CUT OUTDOOR BILLBOARD KIT (4 per pack) Item No. 39103 • Suggested price: \$25.00



HO CONCRETE SIDEWALK (48" of sidewalk) Item No. 39104 • Suggested price: \$20.00



HO HEXAGON SIDEWALK (48" of sidewalk) Item No. 39105 • Suggested price: \$27.00



HO SCALE MACHINERY PARTS (2 per pack; assembly required) Item No. 39106 • Suggested price: \$15.00



HO SCALE TIMBER LOADS (2 per pack; assembly required) Item No. 39107 • Suggested price: \$15.00



HO SCALE CABLE DRUMS



HO SCALE MACHINERY CRATES (2 per pack; assembly required)
Item No. 39110 • Suggested price: \$16.00



O SCALE BILLBOARD KIT

(2 per pack)
Item No. 39111 • Suggested price: \$25.00

### HO SCALE OIL DRUMS (turned aluminum, 24 per pack; 2 wooden pallets) Item No. 39109 • Suggested price: \$26.00



# E-Z Command® Digital Command Control System

E-Z COMMAND® CONTROL CENTER

Item No. 44932 • Suggested price: \$195.00

Enjoy the fastest way to get going in DCC with our E-Z Command® Digital Command Control System. In partnership with Lenz Elektronik GmbH, Bachmann brings you a DCC system that is both easy to use and affordable for novice and experienced hobbyists alike. E-Z Command® allows modelers to digitally control speed, direction, lighting, and sound of multiple locomotives. E-Z Command® also streamlines the programming process with simple, main-track programming.

### Features include:

- digital control of multiple locomotives in all scales (E-Z Command<sup>®</sup> 5 Amp Power Booster, Item No. 44910, required for O scale and Large Scale operation)
- plug-and-play compatibility with all DC and DCC systems
- digitally control speed, direction, lighting, and sound



- simple, on-track programming
- 28 speed step control
- 1 amp wall pack power supply
- · plug-in wiring
- · printed instructions



### E-Z COMMAND® 1 AMP LOCOMOTIVE DECODERS



Introduce your locomotives to the digital age with our basic 1 amp decoders, offered in two wiring configurations.

- dual-mode decoder (automatic analog or DCC operation)
- compatible with NMRA-compliant DCC systems
- control speed, direction, and lighting functions (including headlight dimming)
- service mode decoder lock for changing the address on the layout
- · ops mode programming
- two- or four-digit addresses
- 14, 27, 28, 128 speed steps
- basic and advanced consisting
- acceleration, deceleration, and start voltage adjustment
- · instructions included



16 x 25 x 5mm F-Z COMMAND® DCC DECODER with WIRE HARNESS Item No. 44913 (1 per card) • Suggested price: \$44.00 Item No. 44914 (3 per card) • Suggested price: \$125.00



16 x 25 x 5mm E-Z COMMAND® DCC DECODER with NMRA 8-PIN PLUG Item No. 44915 (1 per card) • Suggested price: \$50.00 Item No. 44916 (3 per card) • Suggested price: \$136.00



9.5 x 25 x 5mm

E-Z COMMAND® DCC DECODER
with WIRE HARNESS
(1 per card)

Item No. 44925 • Suggested price: \$51.00



### E-Z COMMAND® DIGITAL COMMAND CONTROL SYSTEM (continued)

### DECODER-EQUIPPED HO SCALE NICKEL SILVER E-Z TRACK® TURNOUTS

These turnouts include an addressable DCC decoder compatiable with all NMRA-compliant DCC controllers such as the E-Z Command® DCC System. See the HO E-Z Track® section of this catalog for more information.

| Item No. 44130 | E-Z COMMAND® DCC TURNOUT - LEFT (1/box)     |
|----------------|---|
| Item No. 44131 | E-Z COMMAND® DCC TURNOUT - RIGHT (1/box)    |
| Item No. 44132 | E-Z COMMAND® DCC #5 TURNOUT - LEFT (1/box)  |
| Item No. 44133 | E-Z COMMAND® DCC #5 TURNOUT - RIGHT (1/box) |
| Item No. 44134 | E-Z COMMAND® DCC #5 WYE TURNOUT (1/box)     |
| Item No. 44135 | E-Z COMMAND® DCC #6 TURNOUT - LEFT (1/box)  |
| Item No. 44136 | E-Z COMMAND® DCC #6 TURNOUT - RIGHT (1/box) |
| Item No. 44137 | E-Z COMMAND® DCC #6 SINGLE CROSSOVER        |
|                | TURNOUT - LEFT (1/box)                      |
| Item No. 44138 | E-Z COMMAND® DČC #6 SINGLE CROSSOVER        |
|                | TURNOUT - RIGHT (1/box)                     |
| Item No. 44139 | E-Z COMMAND® DCC #4 TURNOUT - LEFT (1/box)  |
| Item No. 44140 | E-Z COMMAND® DCC #4 TURNOUT - RIGHT (1/box) |



### F-Z COMMAND® WALK-AROUND COMPANION

CONNECTOR PANEL (with Connector Wire)

Item No. 44908 • Suggested price: \$60.00

Used in conjunction with the E-Z Command® Walk-Around Companion (Item No. 44907), multiple connector panels let you establish a series of control points virtually anywhere on the perimeter of your layout.

- plug-in ports
- · oversee railroad operations from convenient locations around your layout



### E-Z COMMAND® 5 AMP POWER BOOSTER

Item No. 44910 • Suggested price: \$429.00

The E-Z Command® 5 Amp Power Booster provides extra current to the track for an increased number of DCC locomotives on your HO, N, O, or Large Scale layout. Compatible with any NMRA-compliant DCC system.



### E-Z COMMAND® AUTOMATIC REVERSE LOOP MODULE

Item No. 44912 • Suggested price: \$99.00

This E-Z Command® accessory eliminates the complicated wiring previously needed to operate analog reverse-loop track layouts.

 module senses train as it moves along the loop, automatically switching polarity to allow reverse loop travel







### E-Z COMMAND® DYNAMIS® WIRELESS INFRARED DCC SYSTEM

Item No. 36505 • Suggested price: \$369.00

E-Z Command® Dynamis® allows the operator total freedom by integrating two-way wireless technology into an advanced digital command control system.

### Features include:

- two-way wireless infrared operation
- constant digital information updates of handset commands to locomotive, and of locomotive performance back to handset
- · joystick control for locomotive selection and speed
- ten function buttons for one-touch operation of sound and lighting features
- · programming on the main
- 9,999 locomotive addresses
- supports 14, 28 or 128 speed steps
- · full CV programming
- backlit LCD screen with graphic interface and easy-to-use menu buttons
- control of up to 40 locomotives at any one time (up to 21 functions per locomotive)
- allows 40 consists of up to five locomotives each
- · turnout and accessory decoder control
- · universally compatible track connection





- expandable modular design
- · four AAA batteries included
- · suitable for all layouts, from train sets to sophisticated railroads
- 2.3 amp power supply
- · conforms to all applicable NMRA standards



### E-Z COMMAND® DYNAMIS® HANDSET

Item No. 36507 • Suggested price: \$179.00

The use of additional handsets provides multiple-person operation of your railroad. Use the *E-Z Command*® *Dynamis*® handset with the *Dynamis*® Pro Box (Item No. 36508) to increase the number of operators on your layout. Four handsets can be used simultaneously with the *Dynamis*® Pro system.



### E-Z COMMAND® DYNAMIS® PRO BOX

Item No. 36508 • Suggested price: \$509.00

Spectrum

Adding the *E-Z Command*® Pro Box to your *Dynamis*® DCC system delivers more versatility to your railroad. The *Dynamis*® Pro Box allows the use of three additional wireless controllers (limit 4), additional wireless receivers and the use of programming tracks to read and write CV values. All of this will transform your *Dynamis*® system into a *Dynamis*® "Pro" system.



### E-Z COMMAND® DYNAMIS® WIRELESS RECEIVER

Item No. 36509 • Suggested price: \$54.00

Additional infrared receiver for use with Bachmann E-Z Command® Dynamis® Pro Box. Provides extended receiver coverage.





### INDIVIDUALLY PACKAGED LUBRICANTS

Suggested price: \$17.00 each



CONDUCTIVE CONTACT LUBE (1 fl oz.) Item No. 99981



GREASE (0.5 oz.)







HEAVY GEAR OIL (1 fl oz.) Item No. 99983



LIGHT GEAR OIL (1 fl oz.) Item No. 99984

### Lubricants for Model Railroading Professionals

\*\*\*\*\*\*\*\*\*\*

For the best care and maintenance of metal-to-metal and other moving parts on motive power, rolling stock, and track, Bachmann has a full line of premiumgrade lubricants. Four E-Z Lube® products are offered:

- · light gear oil
- · heavy duty grease
- · heavy gear oil
- conductive contact lubricant

Each of the lubricants has a specific purpose. We recommend Bachmann's Light Gear Oil (Item No. 99984) for use on all gears, bearings, valve gears, and side rods. Our Heavy Gear Oil (Item No. 99983) lubricates for extended periods of time and should be used for larger locomotive gears only. For applications requiring heavier viscosity products, such as Large Scale trains, it is best to use heavy-duty Grease (Item No. 99982). And for superior electrical pickup, contact maintenance, and track cleaning, your choice is Conductive Contact Lube (99981).

With proper maintenance, you can extend the life and enjoyment of your railroad equipment for many, many years. We urge you to establish a sensible maintenance schedule and to use our E-Z Lube® products for professional care.



SMOKE FLUID (4.5 fl oz.) Item No. 00251 Suggested price: \$15.00



RAIL & ROAD TRACK CLEANER (6 fl oz.) Item No. 99992 Suggested price: \$13.00

### POWER PACKS



POWER PACK and SPEED CONTROLLER (appropriate for N, HO, and On30 scale trains; not DCC compatible) Item No. 44211 • Suggested price: \$89.00



LARGE SCALE POWER PACK and SPEED CONTROLLER (appropriate for Large Scale trains; not DCC compatible) Item No. 44217 • Suggested price: \$99.00











## **F59PHI IS ELECTRIFYING NEWS FOR 2017**

Our new *EMD F59PHI* with *True Blast Plus* will keep O Gauge 3-Rail modelers current with modern passenger engines. It features 16-bit polyphonic sound including prime mover, horn, and bell. This fine-quality model includes operating ditch lights, fully-sprung opening cab doors, dual vertical motors with flywheels, and a detailed rear platform. The F59PHI is offered in three authentic Amtrak paint schemes.



Joining our line of rolling stock is the 70-Ton Ore Car with removable ore load. We are also introducing a colorful convoy of late 1930s-style Delivery Vans for the *E-Z Street* track system. Whether you model steam, diesel, or electric, are looking for the protypically exact or enjoy a bit of whimsy, Williams by Bachmann has just what you want in 2017!

# **Table of Contents**

| RINGLING BROS. AND BARNUM & BAILEY™  | W2  |
|--------------------------------------|-----|
| E-Z STREET®                          | W4  |
| DIESEL-ELECTRIC LOCOMOTIVES          | W9  |
| ELECTRIC LOCOMOTIVES                 | W10 |
| STEAM LOCOMOTIVES                    | W11 |
| DIESEL LOCOMOTIVES                   | W13 |
| HANDCARS                             | W22 |
| FREIGHT CARS                         | W24 |
| ACCESSORIES                          |     |
|                                      |     |
| E-Z TRACK®                           | W38 |
| TRACK AND ACCESSORIES                | W39 |
| OPERATING AND ADDITIONAL ACCESSORIES | W40 |
| SOUND SYSTEMS AND ACCESSORIES        | W42 |



# Ringling Bros. and Barnum & Bailey<sup>TM</sup>

Imagine living in a rural town in the early 1900s and seeing a circus train arrive at your railroad station. A powerful steam engine would be pulling car after colorful car, some filled with exotic animals you'd never seen, such as lions, tigers, and elephants! While many circuses were able to expand because of the efficiency of rail transportation, it was only the merger of Ringling Brothers and Barnum & Bailey in 1919 that created a colossal train of over 90 cars! Even today, the circus travels by rail, bringing The Greatest Show on Earth<sup>to to</sup> to thrill millions of circus-goers all across the country. Bachmann is delighted to bring you these vintage Ringling Bros. and Barnum & Bailey<sup>to to to the total the excitement of the Ringling Bros.\* train coming to town!</sup>





### BALDWIN 4-6-0 STEAM LOCOMOTIVE #19

(with operating headlight)
Item No. 40606 • Suggested price: \$429.95



3-DOME WATER CAR #103 Item No. 47120 • Suggested price: \$69.95



TIGER BOX CAR #33 Item No. 47080 • Suggested price: \$79.95



Item No. 47212 • Suggested price: \$74.95

© Feld Entertainment. RINGLING BROS. AND BARNUM & BAILEY and THE GREATEST SHOW ON EARTH are trademarks of and are used under license from Ringling Bros.-Barnum & Bailey Combined Shows, Inc. All rights reserved. www.Ringling.com



# Ringling Bros. and Barnum & Bailey™ (continued)



ELEPHANT STOCK CAR Item No. 47411 • Suggested price: \$79.95





HORSE STOCK CAR Item No. 47412 • Suggested price: \$79.95



FLAT CAR with CRATES #119 Item No. 47556 • Suggested price: \$79.95



N5c PORTHOLE CABOOSE #2 Item No. 47756 • Suggested price: \$89.95



RINGLING BROS. and BARNUM & BAILEY™ CLOWN CAR

Item No. 42730 • Suggested price: \$89.95 (See *E-Z Street*® Vehicles section for additional information.)

© Feld Entertainment. RINGLING BROS. AND BARNUM & BAILEY and THE GREATEST SHOW ON EARTH are trademarks of and are used under license from Ringling Bros.-Barnum & Bailey Combined Shows, Inc. All rights reserved. www.Ringling.com



# E-Z Street® Expressway

Ready-to-Run Set

Item No. 00341 • Suggested price: \$269.00



Drive the fast lane to fun on the E-Z Street® Expressway. Featuring a vintage-style E-Z Street® sedan, classic Plasticville® U.S.A. Turnpike Interchange building, and 36.5" x 21.5" oval of E-Z Street® track, this ready-to-run set puts you in the driver's seat for your next O Gauge road trip.

### This complete and ready-to-run E-Z Street® set includes:

- E-Z Street® sedan (forward operation only)
- Plasticville® U.S.A. Turnpike Interchange building (with 4 traffic cones)
- 36.5" x 21.5" oval of E-Z Street® track (14 pieces) including 8 pieces 21" diameter curved track, 4 pieces 2.5" straight to curve track, and 2 pieces 10" straight track
- · wall pack with speed controller







Speed Controller with Plug-In Wiring (forward operation only)



### E-Z STREET® VEHICLES



Now your model town or city can get moving with the E-Z Street® track system and E-Z Street® vehicles. The E-Z Street® modular system snaps together to create realistic one-lane or two-lane roads and intersections. Some suggested configurations include using four sections of 90 Degree Crossover Track (Item No. 00268) to form a two-lane four-way intersection. The 16" diameter curves (Item No. 00261) nest inside the 21" diameter curves (Item No. 00262) for realistic two-lane roads. When planning your track layout, note that you need to use 2.5" Straight to Curve Track (Item No. 00264) anytime you want to connect straight track (5" Straight, Item No. 00266 or 10" Straight, Item No. 00267) to a curved section.

To add power to your E-Z Street® system, you must connect Power Wires (Item No. 00270) to the underside of a section of 10" Straight Track (Item No. 00267). If you would like to create an urban siding off of your track mainline, use our "To Track" Connector Pins (Item No. 00272) to connect to our O Gauge or O-27 tubular track system.

From open rural highways to busy city downtowns, E-Z Street® offers limitless possibilities for fun!



### E-Z STREET® DELIVERY VAN

Navigates 16" diameter curves • Length 7.25"

Price to be announced

If you want to add a fun touch to your E-Z Street® system layout, these late 1930s-style vans will really deliver the goods.

### Features include:

- forward operation only on O Gauge E-Z Street® track system and straight or curved three-rail track
- may also operate on some three-rail turnouts and crossovers



### PASTURE PURE DAIRY

(illustration shown) Item No. 42738



### KENSINGTON HARDWARE

(illustration shown) Item No. 42740





### DAISY FRESH DIAPER SERVICE

(illustration shown) Item No. 42739



### E-Z STREET® CAR

Navigates 16" diameter curves • Length 4.5" • Height 1.5"

Suggested price: \$89.95 each

Get behind the wheel of these cars designed for the E-Z Street™ track system.

- forward operation only on O Gauge E-Z Street® track system and straight or curved three-rail track
- may also operate on some three-rail turnouts and crossovers










SEDAN - SEAMIST GREEN Item No. 42726







TAXI Item No. 42728



SEDAN - BLUE Item No. 42729



RINGLING BROS. and BARNUM & BAILEY™ CLOWN CAR Item No. 42730



FIRE CHIEF CAR Item No. 42736

### E-Z STREET® VEHICLES



### E-Z STREET® TRUCKS

Navigates 16" diameter curves • Length 4.5" • Height varies by model

Suggested price: \$99.95 each

Make your city scene come alive with this fleet of trucks available for the E-Z Street® track system.

### Features include:

- forward operation only on O Gauge E-Z Street® track system and straight or curved three-rail track
- may also operate on some three-rail turnouts and crossovers





TOW TRUCK Item No. 42731



PICKUP TRUCK - BEIGE Item No. 42732



ICE CREAM TRUCK Item No. 42733



FOOD TRUCK Item No. 42734



PICKUP TRUCK - GREEN Item No. 42735



Have a question? You can "Ask the Bach Man" on our message board at www.bachmanntrains.com!



### E-Z STREET® TRACK

### 16" DIAMETER CURVED TRACK Item No. 00261 Suggested price: \$26.95 (4/card)



5" STRAIGHT TRACK

Item No. 00266 Suggested price: \$29.95

### 21" DIAMETER CURVED TRACK Item No. 00262 Suggested price: \$28.95



10" STRAIGHT TRACK Item No. 00267 Suggested price: \$33.95



Item No. 00272 Suggested price: \$8.95 \* Required for power connection

(4/card) (4/card)



2.5" STRAIGHT TO STRAIGHT TRACK Item No. 00263 Suggested price: \$23.95

**>>>>>** 



2.5" STRAIGHT TO CURVE TRACK Item No. 00264

Suggested price: \$24.95 (4/card)



### 2.5" CURVE TO CURVE TRACK

Item No. 00265 Suggested price: \$23.95 (4/card)



90 DEGREE CROSSOVER TRACK

Item No. 00268 Suggested price: \$12.95 (1/card)



### CONNECTOR PINS

(8 outside & 4 center) Item No. 00269 Suggested price: \$8.95



### POWER CONNECTION WIRES

Item No. 00270 Suggested price: \$8.95



### 21" DIAMETER REMOTE TURNOUTS

Suggested price: \$69.95 each

The 21" Diameter Remote Turnout - Left and 21" Diameter Remote Turnout -Right are the newest additions to our E-Z Street® modular system. The Turnouts can be operated manually or remotely and feature non-derailing sprung switches.



21" DIAMETER REMOTE TURNOUT - LEFT Item No. 00273



21" DIAMETER REMOTE TURNOUT - RIGHT Item No. 00274



(8 outside & 4 center)

### DIESEL-ELECTRIC LOCOMOTIVES



### EMD F59PHI LOCOMOTIVE

Navigates O-31 curves • Length 15.75" • Width 2.5" • Height 3.875"

Suggested price: \$529.95 each

The EMD F59PHI is a diesel-electric locomotive still hard at work on passenger trains in the United States and Canada. It was first built in 1994 by General Motors' Electro-Motive Division (EMD) and later by EMD's successor company, Electro-Motive Diesel. With its sleek streamlined design and distinctive detailing, our F59PHI is the perfect addition to your modern passenger railroad.





- True Blast® Plus 16-bit polyphonic sound including prime mover, horn, and bell
- · dual vertical motors with flywheels
- · headlights with prototypical reversing lighting effects
- · operating ditch lights
- 8-wheel drive with traction tires
- · die-cast trucks, fuel tank, pilot, and wheels
- · operating die-cast metal couplers
- illuminated number boards and marker lights
- · roof vent detail and lift rings
- · etched brass screens on sides

- · separate fan covers with freely rotating fans
- separate metal steps
- · rear platform detail
- fully-sprung opening cab doors
- · two engineer figures
- separate windshield wipers
- · metal chassis
- · prototypical reproduction with authentic paint schemes



AMTRAK CALIFORNIASM #2001 (Prototype photograph shown for illustrative purpose.) Item No. 23402



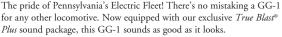
AMTRAK CASCADES® #470 (Prototype photograph shown for illustrative purpose.) Item No. 23403



### **GG-1 SCALE ELECTRIC**

Navigates O-42 curves • Length 20.25" • Height 4"

Suggested price: \$699.95 each



### Features include:

- True Blast® Plus 16-bit polyphonic sound including electric locomotive sounds, horn, and bell
- 6 wheel power trucks with traction tires
- powered by dual motors with flywheel coasting action
- all metal gears
- electronic 6-amp reverse board with directional lock-out
- durable ABS plastic shell
- · die-cast trucks, truck sides, and pilots
- · dual headlights
- twin operating pantographs
- add-on stamped metal ladders
- add-on grabrails and window bars





PENNSYLVANIA RAILROAD #4859 - GREEN 5 STRIPE Item No. 41850



PENNSYLVANIA RAILROAD #4909 - TUSCAN 5 STRIPE

Item No. 41851



PENNSYLVANIA RAILROAD #4885 - GREEN SINGLE STRIPE Item No. 41852



PENNSYLVANIA RAILROAD #4866 "CONGRESSIONAL" - SILVER SINGLE STRIPE Item No. 41853

### STEAM LOCOMOTIVES



### 4-6-2 SEMI-SCALE PACIFIC

Navigates O-31 curves • Length 19.75" • Height 4"

Suggested price: \$599.95 each

The advent of heavier, longer passenger trains in the early 20th century called for a new type of steam locomotive. The 4-6-2 (or Pacific class as it came to be known) answered that call in 1901. It went on to become the predominant express passenger engine through the 1930s. The 4-6-2 is our first O Gauge steam engine to feature the True Blast® Plus 16-bit polyphonic sound system with whistle, bell, chuff, and idle steam sounds.

### Features include:

- True Blast® Plus 16-bit polyphonic sound system with whistle, bell, chuff, and idle steam sounds
- · die-cast boiler and chassis
- powerful motor with flywheel coasting action
- · traction tires
- · operating headlight and back-up light on tender
- · operating rear coupler
- · operating smoke unit





NEW YORK CENTRAL® #6467 Item No. 40801



SOUTHERN #1409 Item No. 40802



SANTA FE #3430 Item No. 40803



WABASH #696 Item No. 40804





### **BALDWIN 4-6-0 SCALE STEAMER**

Navigates O-27 curves • Length 18.50" • Height 4"

Suggested price: \$429.95 each

- die-cast boiler and chassis
- · powerful motor with flywheel coasting action
- traction tires
- operating headlight
- operating rear coupler
  operating smoke unit
- True Blast II® digital whistle and bell







CHESAPEAKE & OHIO® Item No. 40602



BALTIMORE & OHIO® #1357 Item No. 40607



**SOUTHERN PACIFIC #2374** Item No. 40608

### DIESEL LOCOMOTIVES



### GENERAL ELECTRIC GENESIS SCALE DIESEL

Navigates O-31 curves • Length 17" • Height 4"

Suggested price: \$429.95 each



General Electric designed this sleek locomotive for Amtrak's specific needs. You will see it pulling many types of passenger cars all over the United States. They are available in three authentic paint schemes and ready to work on your layout today!

### Features include:

- 4 wheel power trucks with traction tires
- · powered by dual motors
- · flywheel coasting action
- all metal gears
- electronic 6-amp reverse board with directional lock-out
- True Blast® Plus 16-bit polyphonic sound including prime mover, horn, and bell
- durable ABS plastic shell
- · die-cast trucks, truck sides, pilots, and fuel tanks





PHASE V #63 Item No. 23301



PHASE I ANNIVERSARY #156 Item No. 23302



Have a question? You can "Ask the Bach Man" on our message board at www.bachmanntrains.com!



Item No. 23303



### NORFOLK SOUTHERN HERITAGE SERIES SD90 DIESEL

Navigates O-31 curves • Length 17.75" • Height 3.875"

Suggested price: \$429.95 each

Join us in commemorating Norfolk Southern's 30th anniversary milestone with these SD90 locomotives in heritage paint schemes. Created on July 1, 1982, out of the merger of Southern Railway Company and Norfolk and Western Railway Company, Norfolk Southern has grown to become one of America's premier railroads. These Heritage engines help acknowledge that success while celebrating Norfolk Southern's storied past.

- 6 wheel power trucks with traction tires
- · powered by dual motors
- flywheel coasting action
- all metal gears
- electronic 6-amp reverse board with directional lock-out
- True Blast® Plus 16-bit polyphonic sound including prime mover, horn, and bell
- durable ABS plastic shell
- · die-cast trucks, truck sides, and pilots
- · die-cast operating couplers
- dual lights
- sturdy stamped metal handrails







NEW YORK CENTRAL® Item No. 21831



ERSEY CENTRAL LINES Item No. 21832



Item No. 21833



READING Item No. 21834

### DIESEL LOCOMOTIVES



### GE DASH 9 SCALE DIESEL

Navigates O-31 curves • Length 17.75" • Height 3.875"

Suggested price: \$499.95 each

C44-9W was General Electric's official designation of this locomotive, but it is commonly referred to as the Dash-9. Now available in five Norfolk Southern heritage paint schemes, it is equipped with our exclusive True Blast® Plus sound package and added details such as windshield wipers.

- True Blast® Plus 16-bit polyphonic sound including prime mover, horn, and bell
- · windshield wipers and upgraded window tooling
- 6 wheel power trucks with traction tires
- · powered by dual motors with flywheel coasting action
- all metal gears
- electronic 6-amp reverse board with directional lock-out
- durable ABS plastic shell
- · die-cast trucks, truck sides, and pilots
- · dual headlights
- sturdy stamped metal handrails







CENTRAL OF GEORGIA #8101 Item No. 20430



SOUTHERN #8099 Item No. 20431



LEHIGH VALLEY #8104 Item No. 20432



PENNSYLVANIA RAILROAD #8102 Item No. 20433



NICKEL PLATE #8100 Item No. 20434



### GENERAL MOTORS GP38 SCALE DIESEL

Navigates O-27 curves • Length 14" • Height 4"

Suggested price: \$429.95 each



The 2,000-HP GP38 was introduced in 1966 to satisfy railroads' need for an intermediate-horsepower road switcher. The GP38 and later GP38-2 models were both extremely successful, with a combined total of 3,000 units sold.

- 4 wheel power trucks with traction tires
- powered by dual motors
- flywheel coasting action
- all metal gears
- metal wheels
- electronic 6-amp reverse board with directional lock-out
- True Blast® Plus 16-bit polyphonic sound including prime mover, horn, and bell
- durable ABS plastic shell
- die-cast trucks, truck sides, pilots, and fuel tank
- die-cast operating couplers
- dual headlights
- sturdy stamped metal handrails



UNION PACIFIC® #2019 Item No. 21222



CANADIAN NATIONAL #4700 Item No. 21224



CSX® #2814 (Dark Future) Item No. 21223



**SANTA FE #2372** Item No. 21225

### DIESEL LOCOMOTIVES



### GENERAL MOTORS GP30 SCALE DIESEL

Navigates O-27 curves • Length 14" • Height 4"

Suggested price: \$449.95 each



Built between 1961 and 1963, the GP30 design reflected the latest engineering of the early 1960s. It owes its distinctive "hump," which spans the entire top of the locomotive, to General Motors' automotive stylists. Among its design innovations, the GP30 could be equipped with dynamic braking and an airtight hood to protect the air intake of its electrical cooling system. We continue the GP30's innovative tradition by including True Blast® Plus with 16-bit polyphonic sound.

### Features include:

- · directional LED lighting
- · separately applied grabirons, drop-down steps, and windshield wipers
- wire-formed handrails
- 6-amp reverse board with directional lock-out
- prototypically correct details for dynamic or non-dynamic brake models
- · dual motors with flywheel coasting action
- traction tires
- durable ABS plastic shell
- True Blast® Plus 16-bit polyphonic sound including prime mover, horn, and bell





**BURLINGTON #974** (with dynamic brake) Item No. 22905



### CHESAPEAKE & OHIO® #3003

(with dynamic brake) Item No. 22906



Have a question? You can "Ask the Bach Man" on our message board at www.bachmanntrains.com!





### **GENERAL MOTORS F3 DIESEL**

Navigates O-27 curves • AA Length 27" • B Length 13" • Height 3.875"

### Features include:

- 6-amp reverse board
- · dual motors with flywheels
- 4 wheel trucks
- True Blast II® digital horn and bell
- headlight
- operating front couplers
- · die-cast trucks, pilots, and frame







# NORFOLK SOUTHERN POWERED A / DUMMY A SET EXECUTIVE TRAIN

Item No. 20105 • Suggested price: \$519.95



BOSTON & MAINE POWERED A / DUMMY A SET Item No. 20107 • Suggested price: \$519.95



BOSTON & MAINE DUMMY B
Item No. 20207 • Suggested price: \$219.95



ERIE POWERED A / DUMMY A SET Item No. 20108 • Suggested price: \$519.95



ERIE DUMMY B
Item No. 20208 • Suggested price: \$219.95

### DIESEL LOCOMOTIVES



### AMERICAN LOCOMOTIVE COMPANY POWERED FA-1/DUMMY FB-1 SCALE DIESEL SET

Navigates O-27 curves • AB Length 27.25" • Height 4"

Suggested price: \$599.95 each set

Struggling to compete with GM's dominance, Alco introduced its first diesel locomotive, the FA-1, in 1945. Alco realized that there was a tremendous demand to satisfy from the railroads phasing out steam power. The unit was designed as a dual purpose locomotive suitable for freight and passenger service. Alco produced almost 700 units from 1945 - 1950 for railroads all over the country.



### Features include:

- 4 wheel power trucks with traction tires
- dual motors
- · flywheel coasting action
- · all metal gears
- · electronic 6-amp reverse board with directional lock-out
- True Blast® Plus 16-bit polyphonic sound including prime mover, horn, and bell
- · molded windows
- · separately applied windshield wipers
- · durable ABS plastic shell
- · die-cast trucks, truck sides, and pilots
- · 20 individually installed grabrails
- · front headlights
- · etched metal grilles covering side vents and roof fan
- · die-cast operating front couplers



UNION PACIFIC® POWERED FA-1 #1501 / DUMMY FB-1 #1525 SET



CANADIAN PACIFIC POWERED FA-1 #4001 / DUMMY FB-1 #4403 SET Item No. 23202



### **GULF MOBILE & OHIO** POWERED FA-1 #728 / DUMMY FB-1 #B4 SET Item No. 23203



POWERED FA-1 #725 / DUMMY FB-1 #725 SET Item No. 23204



# GOLDEN MEMORIES DIESEL LOCOMOTIVES

### ALCO FA-2 POWERED & DUMMY A-A SET

Navigates O-27 curves • A-A Length 22" • Height 3.5"

Suggested price: \$549.95 each set

### Locomotive Features:

- 4 wheel trucks with traction tires
- · dual can motors on powered unit
- flywheel coasting action
- · electronic 6-amp reverse board with directional lockout
- True Blast® Plus 16-bit polyphonic sound including prime mover, horn, and bell
- die-cast frame, trucks, and truck sides
- · die-cast operating front coupler
- front headlight





# Classic Reproduction Series



TEXAS SPECIAL #210 Item No. 20091



NEW HAVEN #209 Item No. 20092



SANTA FE #208 - BLUE and YELLOW Item No. 20093

# DIESEL LOCOMOTIVES



#### RS-3 SCALE DIESEL

Navigates O-31 curves • Length 14.5" • Height 4.25"

Suggested price: \$479.95 each

Introduced in 1950, the all-purpose, 1600-horsepower RS-3 diesel locomotive had the stamina and strength for freight and passenger service yet was agile enough for yard work. With its rugged, dependable design, it's no wonder that many of these versatile RS-3 locomotives are still working today on short lines, tourist lines, and freight lines. Our model comes ready to go to work with True Blast® Plus 16-bit polyphonic sound including prime mover, horn, and bell.





- · durable ABS plastic shell
- electronic 6-amp reverse board with directional lockout
- · dual motors with flywheel coasting action
- · directional LED lighting

- · separately applied grabirons, drop-down steps, and windshield wipers
- · wire-formed handrails
- · traction tires
- True Blast® Plus 16-bit polyphonic sound including prime mover, horn, and bell







#### **NW-2 SCALE DIESEL**

Navigates O-27 curves • Length 12" • Height 4"

Suggested price: \$449.95 each



In 1939, GM's EMD division introduced two locomotives: the NW-2 and its smaller sibling, the SW-1. The NW-2 was equipped with a 1000-HP twelve-cylinder engine. It was GM's most popular switcher of all time, with over 1100 units sold. The last unit was manufactured in December 1949. Many railroads and shortlines have rebuilt these units due to their flexibility and reliability. Willams by Bachmann has equipped this dependable switcher with our exclusive *True Blast® Plus* sound package.

#### Features include:

- True Blast® Plus 16-bit polyphonic sound including prime mover, horn, and bell
- 4 wheel trucks with traction tires
- · powered by dual motors with flywheel coasting action
- all metal gears and wheels
- electronic 6-amp reverse board with directional lock-out
- durable ABS plastic shell
- die-cast trucks, truck sides, and frame
- dual headlights
- die-cast operating couplers
- wire handrails



UNION PACIFIC® #1011 - BLACK Item No. 21652





BOSTON & MAINE #1206 - BLUE Item No. 21650



PENNSYLVANIA RAILROAD #9250 Item No. 21651



WESTERN PACIFIC™ #608 Item No. 21653

# OPERATING HANDCAR

Navigates O-16 curves • Length 3.75" • Height 3.25"

Suggested price: \$89.95 each

- gandy dancer pumping action
- two crew figures included





OPERATING HANDCAR – BROWN Item No. 23802



OPERATING HANDCAR – CHRISTMAS SANTA & ELF Item No. 23803

# DIESEL LOCOMOTIVES



#### GENERAL ELECTRIC 44-TON CENTER-CAB SCALE SWITCHER

Navigates O-27 curves • Length 9" • Height 3.25"

Suggested price: \$429.95 each



First built in 1940, nearly 400 of these sturdy diesels were produced by General Electric for sale around the world. At 88,000 pounds, the 44-Tonner was designed specifically for one-man operation to get around the "90,000 Pound Rule" that would have required a fireman. Featuring dual motors with flywheel and the True Blast® Plus sound system, our scale version is ready for smooth operation on your O Gauge railroad.

- die-cast frame
- · die-cast trucks
- dual motors with flywheel
- prototypical scale dimensions
- electronic reverse board with directional lock-out
- LED lighting

- True Blast® Plus 16-bit polyphonic sound including prime mover, horn, and bell
- engineer cab figure
- flush-mounted windshield with separate wipers



SANTA FE #465 Item No. 23102



DENVER & RIO GRANDE WESTERN™ #42 Item No. 23104



CANADIAN NATIONAL #1 Item No. 23106



SOUTHERN #1951 Item No. 23103



PENNSYLVANIA RAILROAD #9331 Item No. 23105



UNION PACIFIC® #1399 Item No. 23107



## OPERATING LOG DUMP CAR

Navigates O-31 curves • Length 11.5" • Height 2.5"

Suggested price: \$159.95 each

#### Features include:

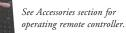
- bin lifts and dumps logs
- · operates on all O Gauge track
- requires O-27 Uncoupling Section (Item No. 00207),
   O Gauge Uncoupling Section (Item No. 00217),
   or our Operating Car Remote Control (Item No. 47999)
- also operates on uncoupling track from other manufacturers



· fast angle wheels

**>>>**>>>

- all metal trucks
- · die-cast sideframes and operating couplers





PICKERING LUMBER COMPANY



YELLOW PINE LUMBER COMPANY Item No. 47928



WEST SIDE LUMBER COMPANY Item No. 47927



LITTLE RIVER LOGGING COMPANY Item No. 47929

#### OPERATING COAL DUMP CAR

Navigates O-31 curves • Length 11.5" • Height 2.5"

Suggested price: \$159.95 each

- bin lifts and dumps coal
- · operates on all O Gauge track
- requires O-27 Uncoupling Section (Item No. 00207),
   O Gauge Uncoupling Section (Item No. 00217), or
   our Operating Car Remote Control (Item No. 47999)
- · also operates on uncoupling track from other manufacturers
- fast angle wheels
- · all metal trucks
- · die-cast sideframes and operating couplers





See Accessories section for operating remote controller.

# **OPERATING FREIGHT CARS**



#### OPERATING BOX CAR

Navigates O-27 curves • Length 11.5" • Height 2.5"

Suggested price: \$159.95 each

#### Features include:

- · door opens and man throws boxes from car when action is activated by O-27 Uncoupling Track (Item No. 00207), O Gauge Uncoupling Track (Item No. 00217), or our Operating Car Remote Control (Item No. 47999)
- also operates on uncoupling track from other manufacturers
- · fast angle wheels
- all metal trucks
- die-cast sideframes and operating couplers



See Accessories section for operating remote controller.



NEW YORK CENTRAL Item No. 47976



MILWAUKEE ROAD Item No. 47978



SANTA FE Item No. 47977



SOUTHERN Item No. 47979

## OPERATING COAL DUMP CAR (continued)



Item No. 47953



Item No. 47954



## 70-TON ORE CAR

Navigates 16" diameter curves • Length 7.25"

Price to be announced

#### Features include:

- · die-cast metal trucks
- all metal operating couplers
- removable ore load




DULUTH, MISSABE & IRON RANGE RAILWAY Item No. 48501



#### BESSEMER & LAKE ERIE RAILROAD

(illustration shown) Item No. 48502



CP RAIL (illustration shown) Item No. 48503



Item No. 48504



## 55-TON 2-BAY USRA OUTSIDE BRACED HOPPER with REMOVABLE COAL LOAD

Navigates O-27 curves • Length 9" • Height 3.25"

Suggested price: \$79.95 each

- durable ABS plastic shell
- die-cast trucks
- metal wheels
- · operating couplers
- · prototypical graphics





WESTERN MARYLAND® Item No. 48203



NEW YORK CENTRAL® - BIG FOUR Item No. 48205



BURLINGTON Item No. 48207



BALTIMORE & OHIO® Item No. 48201



Item No. 48204



NICKEL PLATE ROAD Item No. 48206



WADDELL COAL Item No. 48208



# QUAD HOPPER CAR

Navigates O-27 curves • Length 10" • Height 3.5"

Suggested price: \$69.95 each

- durable ABS plastic shell
- die-cast trucks
- · metal wheels
- operating couplers
- · prototypical graphics
- metal floor and brake wheel
- includes coal load and lid roof





Item No. 47622



SOUTHERN PACIFIC Item No. 47623



IEW YORK CENTRAL® Item No. 47624



PLASTICVILLE® SAND & CEMENT CO. Item No. 47626





## GONDOLA with BARRELS

Navigates O-27 curves • Length 10" • Height 2"

Suggested price: \$69.95 each

- durable ABS plastic shell
- die-cast trucks
- metal wheels
- · operating couplers
- · prototypical graphics
- includes 6 wooden barrels





ALASKA Item No. 47201





CHESAPEAKE & OHIO® Item No. 47202



PENNSYLVANIA RR Item No. 47204



PATAPSCO & BACK RIVERS Item No. 47205





CANADIAN NATIONAL Item No. 47209



## 40' SCALE BOX CAR

Navigates O-27 curves • Length 10" • Height 3.5"

Suggested price: \$76.95 each

- durable ABS plastic shell
- die-cast trucks
- metal wheels
- operating couplers
- prototypical graphics
- metal floor, door guides, and brake wheel





SOO LINE Item No. 47025



BANGOR & AROOSTOOK Item No. 47049



BOSTON & MAINE Item No. 47051



TOLEDO, PEORIA & WESTERN Item No. 47073



MISSOURI PACIFIC "Herbie" Item No. 47078



NEW YORK, SUSQUEHANNA & WESTERN "Suzy Q"
Item No. 47079



LEHIGH VALLEY Item No. 47081



SOUTHERN Item No. 47082



MARYLAND & PENNSYLVANIA Item No. 47083



## 40' SCALE REFRIGERATOR CAR

Navigates O-27 curves • Length 10" • Height 3.5"

Suggested price: \$76.95 each

- durable ABS plastic shell
- die-cast trucks
- · metal wheels
- · operating couplers
- · prototypical graphics
- metal floor and brake wheel





BERKSHIRE BREWING COMPANY Item No. 47463



AMHERST BREWING COMPANY Item No. 47464



KENNEBEC BREWERY Item No. 47465



MARIPOSA APPLES Item No. 47466



GOLDEN EAGLE ORANGES Item No. 47467



TROPICANA Item No. 47468



# SINGLE-DOME TANK CAR

Navigates O-27 curves • Length 10" • Height 3.5"

Suggested price: \$69.95 each

- durable ABS plastic shell
- die-cast trucks
- metal wheels
- operating couplers
- prototypical graphics







# 3-DOME TANK CAR

Navigates O-27 curves • Length 10" • Height 3.5"

Suggested price: \$69.95 each

- durable ABS plastic shell
- die-cast trucks
- metal wheels
- operating couplers
- prototypical graphics





SANTA FE Item No. 47105



Item No. 47108



CARBIDE AND CARBON CHEMICALS Item No. 47114



TRANSCONTINENTAL OIL CO. Item No. 47115



CHEMCELL Item No. 47118



COOK PAINT & VARNISH CO. Item No. 47119



## FRONT RUNNER INTERMODAL CAR with TRAILER

Navigates O-42 curves • Car length 15"; Car height 4.75" with trailer, 2" high without trailer

Suggested price: \$139.95 each

In the late 1950s, the intermodal car changed the way railways transported freight by piggybacking trailers on railcars. Our model is based on the lightweight Front Runner Intermodal Car produced by TTX, beginning in 1984. It was able to carry a fully loaded 40' to 48' trailer due to its single-spine construction. This realistically detailed Front Runner with removable Trailer is ready to deliver product straight from the rails to the road.

- · die-cast body with plastic detail parts
- · die-cast operating trucks
- · removable trailer with operating door
- · operating couplers





FRONT RUNNER with UNION PACIFIC® TRAILER Item No. 48401



FRONT RUNNER with CONRAIL TRAILER Item No. 48402



FRONT RUNNER with CSX® TRAILER Item No. 48403



FRONT RUNNER with SANTA FE TRAILER Item No. 48404



# FLAT CAR with BULKHEAD ENDS

Navigates O-27 curves • Length 10" • Height 3.25"

Suggested price: \$69.95 each

- durable ABS plastic shell
- die-cast trucks
- metal wheels
- operating couplers
- prototypical graphics





**CSX**® Item No. 47509



NORFOLK SOUTHERN Item No. 47510



LACKAWANNA Item No. 47511



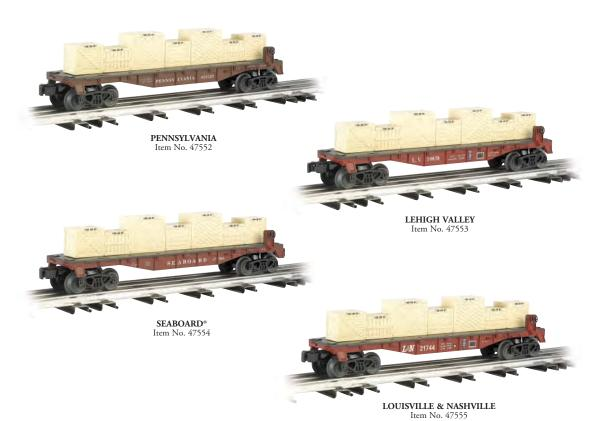
## FLAT CAR with CRATE LOAD

Navigates O-27 curves • Length 10" • Height 2.5"

Suggested price: \$76.95 each

- durable ABS plastic shell
- die-cast trucks
- metal wheels
- operating couplers
- prototypical graphics







# N5c PORTHOLE CABOOSE

Navigates O-27 curves • Length 8.5" • Height 3.5"

Suggested price: \$89.95 each

- durable ABS plastic shell
- needle point axles
- die-cast operating couplers
- interior lighting





CONRAIL Item No. 47708



NEW HAVEN Item No. 47714



PENN CENTRAL Item No. 47717



(yellow cupola) Item No. 47719



# O Gauge E-Z Track®

Bachmann's exclusive *E-Z Track*® has long been one of the world's most popular track systems in HO and N scale because it makes set-up quick, easy and fun! Just snap it together and it stays together on floors, tables, and carpets. This O Gauge version features tin-plated steel track and gray roadbed. You can use the Transition Track (Item No. 00283) to connect to our or other manufacturers' O Gauge track to expand your current layout.





10" STRAIGHT
(4 per card)
Item No. 00280 • Suggested price: \$29.95



**36" DIAMETER CURVED** (4 per card; 12 pieces make a circle) Item No. 00281 • Suggested price: \$29.95



TERMINAL TRACK
(1 per card)
Item No. 00282 • Suggested price: \$15.95



TRANSITION TRACK
(Connects to O Gauge Track Items 00211, 00212, and 00221) (1 per card)
Item No. 00283 • Suggested price: \$12.95



**10" STRAIGHT - BULK** (24 pieces per carton) Item No. 00284 • Suggested price: \$159.95



**36" DIAMETER CURVED - BULK** (24 pieces per carton)
Item No. 00285 • Suggested price: \$159.95



# **Tubular Steel Track**

## O-27 PROFILE TRACK (.27" rail height, .15" tie height, .43" total height)

|                |  | Suggested price: |
|----------------|--|------------------|
| Item No. 00201 | O-27 PROFILE 27" DIAMETER CURVED TRACK PACK                |                  |
|                | (8 pieces per box)   | \$36.95          |
| Item No. 00202 | O-27 PROFILE 27" DIAMETER CURVED TRACK BULK                |                  |
|                | (50 pieces per box)  | \$179.95         |
| Item No. 00204 | O-27 PROFILE 8.75" STRAIGHT TRACK BULK (50 pieces per box) | \$179.95         |
| Item No. 00206 | O-27 PROFILE INSULATOR PINS (12 per pack)                  | \$2.75           |
| Item No. 00207 | O-27 PROFILE UNCOUPLING/OPERATING TRACK                    | \$17.95          |
|                |  |                  |







Suggested price:

# O GAUGE PROFILE TRACK (.37" rail height, .27" tie height, .64" total height)

| Item No. 00211 | O GAUGE PROFILE 31" DIAMETER CURVED TRACK PACK | - | •        |
|----------------|--|---|----------|
|                | (8 pieces per box)                             |   | \$42.95  |
| Item No. 00213 | O GAUGE PROFILE 31" DIAMETER CURVED TRACK BULK |   |          |
|                | (50 pieces per box)                            |   | \$229.95 |
| Item No. 00216 | O GAUGE PROFILE INSULATOR PINS (12 per pack)   |   | \$2.75   |
| Item No. 00217 | O GAUGE PROFILE UNCOUPLING/OPERATING TRACK     |   | \$19.95  |





#### OPERATING CROSSING GATE

Item No. 42701 • Suggested price: \$36.95

- gate raises and lowers
- requires standard 8-16V AC railroad accessory connection or track connection for operation
- operation can be triggered by a push-button, insulated track section, or other sensors
- length 7.75"
- track and locomotive not included





## ILLUMINATED VENDING MACHINES

Height 1.75" • Depth 0.75" • Width 0.75"

Suggested price: \$19.95 each

In your choice of "Cold Drink" or "Quick Snacks," these models offer a refreshing way to brighten your O scale layout.



ILLUMINATED BEVERAGE MACHINE Item No. 42621



ILLUMINATED SNACK MACHINE Item No. 42622

## OPERATING BILLBOARDS

Length 9"; Height 7"

Suggested price: \$134.95 each

- animated figure installs ad sheet
- illuminated
- operates on 8-14V AC transformer

• includes on/off switch and connection wires



SOLAREX® SUNGLASSES Item No. 42601



PLASTICVILLE® U.S.A. SCHOOL ZONE Item No. 42602





BUY WAR BONDS Item No. 42603

# **OPERATING AND** ADDITIONAL ACCESSORIES



#### ROADSIDE USA® RESIN BUILDING





Take a fun trip along America's back roads with our new O scale Roadside U.S.A.® building! Resin construction.



ICE CREAM STAND (HO scale model shown for illustrative purposes) Item No. 35303 • Suggested price: \$89.00

#### LIGHTED TRACK BUMPERS

(2 per package)

Item No. 00228 • Suggested price: \$17.95

- lighted bumper shows when track has power
- works with most O Gauge track
- · great for switchyards and sidings on your layout



#### OPERATING CAR REMOTE CONTROL

Item No. 47999 • Suggested price: \$69.95

Wirelessly control up to 24 of our Operating Cars (Log Dump, Coal Dump, or Box Car) anywhere on your layout. Requires 9 volt battery (not included).



#### BLINKING HAZARD BARRICADES

(2 per package)

Item No. 42702 • Suggested price: \$32.95

- requires standard 12-14V AC railroad accessory power connection for operation
- · can also operate from track power with our Track Lock-On Power Connector (Item No. 00229)



SMOKE FLUID (4.5 fl oz) Item No. 00251 Suggested price: \$15.00



RAIL & ROAD TRACK CLEANER (6 fl oz)

Item No. 99992 Suggested price: \$13.00







#### TRUE BLAST® PLUS SOUND SYSTEMS

Suggested price: \$109.95 each



You can add realistic sounds to older Williams locomotives with these *True Blast® Plus* sound systems.



#### GP30 TRUE BLAST® PLUS

EMD 567 prime mover with Wabco E2 horn and bell. Item No. 00252



## RS-3 TRUE BLAST® PLUS

Alco 244 prime mover with Leslie A200/A125 Combo horn and bell. Item No. 00253



## SD70/SD90 TRUE BLAST® PLUS

EMD 710 prime mover with Nathan K5LLA horn and bell. Item No. 00254

#### TRUE BLAST II® DIGITAL SOUND

# STEAM LOCOMOTIVE SOUND SYSTEM

(whistle and ringing bell)
Item No. 00246
Suggested price: \$69.95



 $1\frac{1}{2}$ " L x  $1\frac{3}{16}$ " W x  $1\frac{1}{8}$ " H Speaker with Sound Enhancer Dimensions: 2" D x  $1\frac{1}{8}$ " H



**Board Dimensions:** 

#### REVERSE BOARD with LOCKOUT

Item No. 00249 • Suggested price: \$79.95

- 6 amp
- electronic sequence reversing unit for all locomotives
- · directional lockout switch
- board dimensions: 3" L x 15%" W x 114" H
- lead included to power single- or double-motored locomotives
- can be mounted flat or upright on chassis





Installation instructions included.

## POWER UPGRADE KITS

Suggested price: \$219.95

- · easily convert your dummy units into powered units
- comes with simple self-install instructions
- · no soldering required



Have a question? You can "Ask the Bach Man" on our message board at www.bachmanntrains.com!





#### SIX WHEEL REAR BLIND UPGRADE KIT

Item No. 00242

#### Compatible with:

- SD45
- DASH 9
- FM TrainMaster
- U33C
- SD90 • FP45
- EF-4 Rectifier





We strive to provide accurate information, but production issues sometimes occur that may alter the features of a particular item. Therefore, final product or pricing may vary from the information presented on these pages.

# SHOPPING OPTIONS

We encourage you to visit your local hobby shop to compare pricing and to tap into that store's valuable knowledge and support. Or, if you choose, you can enjoy the convenience of ordering directly from Bachmann Trains' own Web Store at http://shop.bachmanntrains.com.

Whether you choose to visit your local retailer or shop online with Bachmann, we thank you for your continued support!

# Thousands of Parts, in All Scales, Available Online

To order Bachmann parts from our Online Parts Catalog, visit the Parts & Service section of www.bachmanntrains.com and click on the "Order Parts" image. You can also contact the Parts Team at parts@bachmanntrains.com or call 1-800-356-3910 (toll-free within the U.S. and Canada) for more information.

If you need assistance or if your Bachmann train product should need service, please contact our customer service department:

service@bachmanntrains.com.

# SERVICE DEPARTMENT

Bachmann Industries, Inc. 1400 East Erie Avenue Philadelphia, Pennsylvania 19124

1-800-356-3910 service@bachmanntrains.com

Have a question? You can "Ask the Bach Man" on our message board at www.bachmanntrains.com!

# 2017

You can connect to Bachmann anytime at www.bachmanntrains.com to review the online catalog, shop the web store, order parts, contact Customer Service, sign up for our free newsletter, and get full product information.

Come visit us on your favorite social networking sites: Like us on Facebook, Follow us on Twitter, Watch our helpful videos on YouTube, and Check us out on Instagram.

# NATIONAL SALES OFFICE

1400 East Erie Avenue Philadelphia, PA 19124 USA Telephone: 215-533-1600 Fax: 215-744-4699 www.bachmanntrains.com

# UNITED KINGDOM

Bachmann Europe PLC.
Moat Way, Barwell
Leicestershire LE9 8EY
United Kingdom
Telephone: 44-1455-841787
www.bachmann.co.uk

# GERMANY

Bachmann Europe PLC.
Niederlassung Deutschland
Am Umspannwerk 5
D-90518 Altdorf Bei Nürnberg
Germany
Telephone: 49-9187-9722-0
Fax: 49-9187-9722-22
www.liliput.de





Copyright ©2017, Bachmann Industries, Inc. All rights reserved. Printed in U.S.A.

Now That's the Way to Run a Railroad!®