Effects of colchicine solution and LEDs treatment on survival rate and morphological characters of *Bulbophyllum auricomum* Lindl. *in vitro*

Yin Yin Sint¹, Myat Myat Moe²

Abstract

The purpose of this research was to investigate the effect of colchicines with duration time and LEDs treatment on plant regeneration of Bulbophyllum *auricomum*. Thazin orchid were treated with 2mg/l colchicines and MS liquid medium for 6, 12, 24 and 48 hours. And then, transfer to MS solid medium supplement with charcoal 2g/l, BAP 3mg/l and NAA 2mg/l and under LEDs treatment such as white, blue and red for plant regeneration. Among of them, the highest number of shoot regeneration and root regeneration was obtained from the colchicine treatments duration time 6, 12 and 24 hours with white LEDs treatment.

Key words: colchicine, LEDs

Introduction

Orchidaceae family has more than 1000 genera and approximately 22,000 species (Dodson, 2016). Orchids occur throughout the world, they are abundant in tropical regions of America, Africa and Asia, as these are the main regions where orchids are cultivated on large scale. Orchids are most remarkable due to their diversity and floral structure. Most of orchid varieties are epiphytic, they use rocks objects for support and derive their nutrients and water from the atmosphere and debris, however some species grow in the ground, under forest or grassland areas (Robert & Calaway, 1960). The genus Bulbophyllum belonging to the subfamily Epidendroideae, is the second largest genera of flowering plants with more than 2000 species (Smidt et al., 2007, Govaerts et al., 2017). These species spread throughout the tropics, and the subtropics, especially most of them are found in Asia. The pseudobulbs or thickened stem is a very useful storage organ for food and water and function like bulbs. Bulbophyllum species have many medicinal uses in Africa and Asia (Lawler, 1984). In China, some species are used to treat primary tuberculosis and stomach cancer (Pridgeon et al., 2014). The pseudobulbs are used as a tonic for rejuvenation (Jonathan & Raju 2005, Teoh 2016). Bulbophyllum auricomum LindI.,

¹ Dr., Lecturer, Department of Botany, Dagon University

² Dr., Professor and Head, Department of Botany, Dagon University

the royal flower of Myanmar, is an epiphytic and deciduous orchid. It is found in Myanmar, Thailand, Sumatra and Java. It flowers once a year and the blooms have an attractive perfume and has high horticultural value in local market.

Conventional propagation of *Bulbophyllum auricomum* by asexual method using pseudobulbs has become limited by habitat destruction and over-exploitation.*In vitro* propagation is one of the best conservation and rapid multiplication of the important endangered species. Colchicine treatment has become a common tool use for polyploid induction in many plants. The process can occur naturally or through human manipulation.

In general, polyploid plants exhibit superior phenotypes to those of diploids such as stronger stems, and thicker and larger leaves, flowers, fruits, and seeds. Polyploid induction can be used as a means to create and select new and better breeds for further use. In order to produce polyploidy plants, the chemical colchicine is widely used because of its effectiveness and availability but it is toxic to cells. Commercial micropropagation laboratories, light source are one of the most important factors controlling plant development. In this experiment, three light-emitting diodes (LEDs) are used such as White, Red and Blue. In the past decade, considerable progress has been made on the application of light-emitting diodes (LEDs) as a potential alternative light source for *in vitro* plant growth and morphogenesis. However, *Bulbophyllum auricomum*orchids are effect of different LEDs wavelength in the morphogenesis induction and growth of this species *in vitro* has not been evaluated. Therefore, in this study, the experiments was carried out to find the ways for efficient plant regeneration of *B. auricomum* through clochicine effect with duration time and LEDs treatment.

Materials and Methods

Source of plant material


Plantlet of Thazin orchids were obtained from Myanmar Floral and Biotech Co. Ltd. The plantlets were subculture on MS solid medium at pH 5.4.

Colchicine treatment and LEDs treatment


Plantlet were treated with 2mg/l colchicines and incubated on a rotary shaker for 6, 12, 24 and 48 h. After the end period of treatment, then transferred to MS medium supplemented with BAP 3 mg/l, NAA 2mg/land placed into different with LEDs treatment such as white, red and yellow. The survival rate, morphological, physiological were recorded at the 21 days after the culture. All experiments are carried out in Chonbuk National University, Korea.



MS liquid media prepared (1L)



Mixed MS liquid mediumand colchincine



Measure pH 5.4



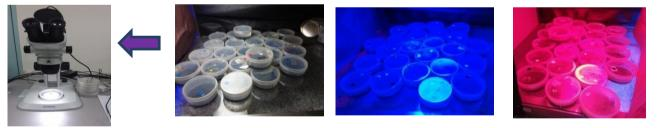


Figure (1) Procedure of Experiment

Result

Diagnostic characters of Bulbophyllum auricomum Lindl.

Bulbophyllum auricomum Lindl., the royal flower of Myanmar, is an endangered, epiphytic and deciduous orchid. Thin leaves that are often not present at blooming which is on an arching. The inflorescence consists of a many-flowered nodding raceme. Early winter and has fragrant flower.



Figure (1) Habit of Bulbophyllum auricomum Lindl

Bulbophyllum auricomum L.					
LED treatment	Colchicine treatment time	Shoot regeneration	Root regeneration		
White	6hours	none	present		
	12hours	present	present		
	24hours	present	present		
	48hours	none	none		
Red	6hours	none	present		
	12hours	present	present		
	24hours	none	none		
	48hours	none	none		
Blue	6hours	present	present		
	12hours	present	none		
	24hours	none	none		
	48hours	none	none		

Table	(1)	Effect	of	colchicine	solution	and	LED	treatment	of
		Bulboph	vllun	n auricomum	<i>i</i> L.				

This result showed after three weeks culture

	leave number	leave length(cm)	root number	root length(cm)
1	2	1.5	1	1.5
2	2	1	1	0.5
3	1	0.5	1	0.5
4	3	1.3	2	1

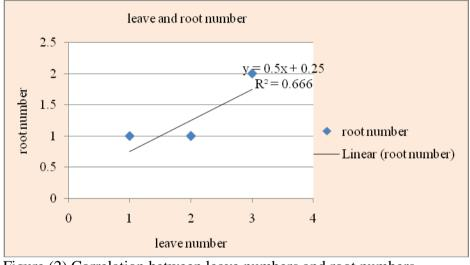
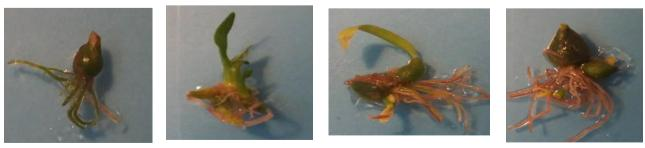


Figure (2) Correlation between leave numbers and root numbers




12 hours





6 hours

48 hours



6 hours

12 hours24 hoursFigure (3) root and shoot regeneration in LEDs treatment

Effect of colchicine solution and LEDs treatments on % survival rate in B. auricomum LindI.

LED treatment	Colchicine treatment time	Survival rate%
White	6hours	70
	12hours	90
	24hours	90
	48hours	50
Blue	6hours	70
	12hours	90
	24hours	60
	48hours	50
Red	6hours	80
	12hours	70
	24hours	60
	48hours	50

Discussion and Conclusion

As there are still a very few studies, it can be seen that *in vitro* regeneration of *Bulbophyllum auricomum* L. using tissue culture. In the present study, the different soaking duration in 2mg/l of colchicine for 6, 12, 24 and 48 hours had significant

48 hours

influence on plantlet growth after three weeks of treatment. Lower duration (6h) and higher duration (48h) of colchicine showed 90% and 50% survivability respectively. The interaction between concentration and the duration of the colchicine treatments found that longer duration reduced survival of plantlet. Using longer duration, chlorophyll contents were decreased and plantlets were died after treated. (Thao et al., 2003; Atichart and Bunnag, 2007). Similar results were also reported by Ngyuyeb et al., 2003 and Pincherio et al., 2000. For long time period, the survival rates were reduced to be zero because plantlets accumulate toxicity from colchicine which causing to cell destruction. The shoot proliferation and growth of B. auricomum L. were significantly affected by different light treatments in vitro. The result indicated a significant increase in the number of shoots and root per explants white LED. White light is the major source for the plant growth but certain plants needs its component light rays of variable wavelength for their growth and development. It is concluded that, the efficiency of polyploid induction, base on the in vitro application of colchicines to *B. auricomum* L., plantlets of this study will multiply and observation about plant growth, plant morphology such as the number of leaves and flower per plant, plant size and flower size and determine chlorophyll content for the further experiment. The use of a White LED sources was good at promoting the shoot proliferation and growth. White LED may be used for *in vitro* growth. The result demonstrated the effectiveness of a radiation system using LEDs for micro propagation.

References

- Atichart, P. and S. Bunnag. 2007. Polyploid Induction in *Dendrobium secundum* (Bl.) Lindl. by *in vitro* Techniques. Thai Journal of Agricultural Science 40: 91-95. CostichDodson, C.H. 2016.Orchid plants. Encyclopaedia Britannica. http://www.britannica.com/plant/orchid.
- Govaerts, R., Bernet, P., Kratochvil, K., Gerlach, G., Carr, G., Alrich, P., Pridgeon, A. M., Pfahl, J., Campacci, M. A., Holland Baptista, D., Tigges, H., Shaw, J., Cribb, P., George, A., Kreuz, K. & Wood, J. (2017). World Checklist of Orchidaceae. Facilitated by the Royal Botanic Gardens, Kew. http://apps.kew.org/wcsp/ (accessed 01 June 2017).
- Jonathan, K. H. & Raju, A. J. S. (2005). Terrestrial and epiphytic orchids of Eastern Ghats. EPTRI ENVIS Newsletter 11(3), 2–4.
- Lawler, L. J. (1984). Ethnobotany of the Orchidaceae. In: Arditti, J. (Ed.), Orchid biology reviews and prespectives, Vol. 3 (pp. 27–149), Cornell University Press, Ithaca.

- Nguyen, T.P.T., Kenji, U., Ikuo, M., Yukio, O. and Hiroshi, O. (2003). Induction of tetraploids in ornamental Alocasia thought colchicines and oryzalin treatments. Plant Cell, Tissue and Organ Culture 72: 19-25. Pridgeon, A. M., Cribb, P. J., Chase, M. W. & Rasmussen, F. N. (2014). Genera Orchidacearum Volume 6: Epidendroideae, Part 3. OUP Oxford, U.K.
- Pinheiro, A.A., Pozzobon, M.T., Valle, C.B., Pentedo, M.I.O. and Carneiro, V.T.C. (2000). Duplication of the chromosome number of diploid Brachiaria brizantha plants using colchicines. Plant Cell Report 19: 274-278.
- Robert, L.D. and D. Calaway. 1960. Classification and phylogeny in the Orchidaceae. Annals of the Missouri Botanical Garden, 47(1): 25-68.
- Smidt, E. C., Silva-Pereira, V., Borba, E. L. & Van den Berg, C. (2007). Richness, distribution and important areas to preserve Bulbophyllum in the Neotropics. Lankesteriana, 7(1-2), 107– 113. DOI: 10.15517/lank. v7i1-2.18448.
- Teoh, E. S. (2016). Medicinal orchids of Asia. Springer International Publishing, Switzerland
- Thao, N.T.P., K. Ureshino, I. Miyajima, Y. Ozaki and H. Okubo. 2003. Induction of tetraploids in ornamental Alocasia through colchicine and oryzalin treatments. Plant Cell, Tissue and Organ Culture 72: 19-25. Reuveni M, Evenor D (2007). On the effect of light on shoot regeneration in petunia. Plant Cell Tissue Organ Cult. 89(1):49-54.