# FOSSIL NEWTONIA (FABACEAE: MIMOSEAE) SEEDS FROM THE EARLY MIOCENE (22–21 MA) MUSH VALLEY IN ETHIOPIA

Aaron D. Pan,<sup>1,\*,†</sup> Ellen D. Currano,‡ Bonnie F. Jacobs,§ Mulugeta Feseha,∥ Neil Tabor,§ and Patrick S. Herendeen#

\*Fort Worth Museum of Science and History, 1600 Gendy Street, Fort Worth, Texas 76107-4062, U.S.A.; †Botanical Research Institute of Texas,

1700 North University Drive, Fort Worth, Texas 76107-3400, U.S.A.; ‡Department of Geology and Environmental Earth Science,

Miami University, 250 South Patterson Avenue, Oxford, Ohio 45056, U.S.A.; §Roy M. Huffington Department

of Earth Sciences, Southern Methodist University, P.O. Box 750395, Dallas, Texas 75275-0395, U.S.A.;

Institute of Development Studies and Department of Earth Sciences, Addis Ababa University,

P.O. Box 1176, Ethiopia; and #Chicago Botanic Garden, 1000 Lake

Cook Road, Glencoe, Illinois 60022, U.S.A.

Numerous fossil winged seeds from the early Miocene (22–21 Ma) of Ethiopia represent the earliest and only definitive record of the ecologically and economically important legume genus *Newtonia* (Fabaceae: "Mimoseae"). These fossils represent a new species and provide evidence that tropical moist forest persisted on the Ethiopian Plateau into the early Miocene.

Keywords: Fabaceae, Fillaeopsis, funiculus, Mimoseae, Miocene, Newtonia.

### Introduction

Recent paleobotanical and palynological discoveries in eastern and northern Africa and the Arabian Peninsula have contributed significantly to our understanding of the composition and extent of Afro-Arabian tropical moist forests from the late Eocene through the early Miocene (Privé-Gill et al. 1999; Herendeen and Jacobs 2000; Morley 2000; Jacobs 2004; Jacobs et al. 2005, 2010; Pan et al. 2006, 2010; Vincens et al. 2006; Eisawi and Schrank 2008; Pan and Jacobs 2009; Bonnefille 2010; García Massini et al. 2010; Pan 2010), a time interval when Afro-Arabia's humid tropical and subtropical forests were likely at an acme in terms of plant diversity and spatial extent (or at least compared to modern African forests; Salard-Cheboldaeff 1979, 1981; Jacobs 2004; Morley 2007). Within these assemblages, the legume family (Fabaceae or Leguminosae) is well represented in terms of prominence and diversity, patterns that continue among contemporary African tropical forest communities (Gentry 1988; Jacobs 2004). Interestingly, while the African paleobotanical record documents some of the earliest definitive and purported records of the family (Adegoke et al. 1978; Crawley 1988; Giraud and Lejal-Nicol 1989) and evidence of its early importance in African communities (Herendeen and Jacobs 2000), the record also documents shifting generic distributions and extirpation of some ecologically important moist forest genera from large tracts of northern and northeastern Africa after this period of forest expansion (Pan et al. 2010). Many legume taxa are likely to have had a more extensive distribution during the Paleogene and early Miocene than today, including Afzelia Sm., Brachystegia Benth., Cynometra L., Isoberlinia Craib & Stapf, Pentaclethra Benth., and Sindora Miq. (Privé-Gill et al. 1999;

<sup>1</sup> Author for correspondence; current address: Don Harrington Discovery Center, 1200 Streit Drive, Amarillo, Texas 79106, U.S.A.; e-mail: apan@dhdc.org.

Herndeen and Jacobs 2000; Vincens et al. 2006; Danehy 2010; Pan et al. 2010). Newly discovered fossil seeds from early Miocene (22–21 Ma) sediments in the Mush Valley of Ethiopia provide another example: *Newtonia* (Mimoseae), an ecologically and economically important African endemic forest genus that is not present in Ethiopia today (fig. 1). These fossils represent the earliest definitive record of *Newtonia* and document, along with associated sediments, fauna, and flora, the continued presence of tropical moist forest on the Ethiopian Plateau into the early Miocene. In this article we describe the fossils and discuss the fossil record, evolutionary history, paleobiogeography, and paleoecology of *Newtonia*.

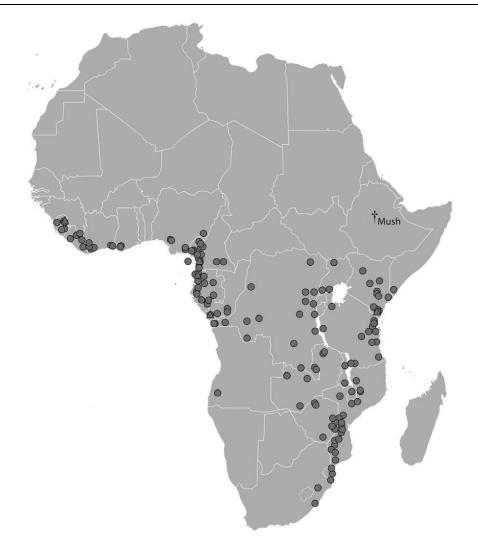
#### Material and Methods

The Mush Valley deposits are located approximately 160 km northeast of Addis Ababa in a region located between the towns of Debre Birhan and Debre Sina on the Ethiopian Northwestern Plateau. The geology of the area includes volcanic, volcaniclastic, and clastic sediments including extensive beds of porphyritic basalt, ignimbrites, tuffs, and lacustrine carbonaceous shales commonly interbedded with lignites, mudstones, and fluvial sandstones. The lacustrine carbonaceous shales preserve fossils of mammals, anurans, teleost fish, insects, pollen, and leaf, wood, fruit, and seed compressions. The fossil winged seed compressions described here occur in several fissile carbonaceous shale horizons within a 7-m vertical sequence.

Depositional age of the strata in which the fossils occur is constrained by <sup>239</sup>U/<sup>206</sup>Pb dates on zircons within volcanic ashes stratigraphically associated with the fossils. The age of an ash layer interbedded with the fossiliferous carbonaceous shales and immediately above the uppermost horizon reported here is  $21.73 \pm 0.01$ Ma, and an ash that occurs 9 m beneath the *Newtonia*-producing fossiliferous layers provides an age of  $22.63 \pm 0.03$  Ma.

Images of herbarium specimens from the Botanical Research Institute of Texas (BRIT) and the fossils were taken using

Manuscript received July 2011; revised manuscript received October 2011.



**Fig. 1** Distribution map of the genus *Newtonia* based on Villiers (1990), Holmgren et al. (2004), Coates Palgrave (2005), Estrella et al. (2005), Lovett et al. (2006), and Lebrun and Stork (2008). Geometric shapes correspond to the number of species that occur (or co-occur) within an area: circles, 1 or 2 species; triangles, 3 species. The dagger denotes *Newtonia mushensis* sp. nov. and the location of the Mush Valley deposits.

a Canon EOS 20 digital SLR camera. The fossil seed compressions are permanently housed at the National Museum of Ethiopia in Addis Ababa.

## **Results: Systematic Paleobotany**


Fabaceae Lindley 1836 Mimosoideae Linnaeus 1753 Mimoseae Bronn 1822 Newtonia Baillon 1888

Newtonia mushensis Pan, Currano, Jacobs, Feseha, Tabor et Herendeen sp. nov.

*Etymology.* The species is named for the Mush Valley where the fossil material and associated paleoflora and paleoflauna were collected.

*Diagnosis.* Flat, elongate tapering seeds bearing a membranous wing that is markedly curved and notched at the attachment of the funiculus. The new taxon is distinguished from extant species of *Newtonia* by a combination of seed size parameters and degree of curvature near the funiculus attachment.

Description. Large, flat elongate seeds surrounded by a chartaceous or membranous wing (fig. 2A, 2B). Complete or nearly complete specimens (including the wing) range in size from 65 to 119 mm in length and 14.6 to 21 mm in width. The embryonic axis runs parallel to the seed length (fig. 2A, 2B). Seed size ranges from 62 to 115 mm in length and 10 to 19 mm maximum width, and seeds are obovate in shape, widest near the rounded apices, and narrowing slightly for much of their length toward the base (fig. 2A, 2B). Near the base, the seed tapers and curves strongly toward the lateral margin, terminating at a notch in the wing (fig. 2C, 2D). The filamentous funiculus attaches to the seed through this notch (fig. 2D). The seed testa is relatively smooth with fine diagonal striations present (fig. 2B, 2D).



**Fig. 2** Newtonia seeds. A–D, Fossil Newtonia mushensis sp. nov. A, Holotype MU17-31. B, MU18-10. C, D, Seed bases with notched wings. D, Funiculus entering the seed base. E–G, Extant Newtonia. E, Newtonia buchananii, JA Mlangwa & T Kaniki 1092 (BRIT). F, G, Newtonia leucocarpa, JM Reitsma & B Reitsma (BRIT). G, Seed base with notched wing and funiculus. A–G, Scale bars = 10 mm.

The membranous wing surrounds the seed, extending outward 3–4 mm, and lacks reticulate or dividing vasculature. Randomly spaced radial wrinkle impressions are visible on the wing (fig. 2A, 2D).

Holotype. MU17-31

Additional specimens. MU13-29, MU17-4, MU17-31, MU18-10, and MU31-11

*Remarks.* The following characteristics demonstrate the fossil material represents winged seeds as opposed to winged fruits: (1) no evidence of stigmatic or pedicel structures, (2) lack of vasculature (reticulate or dividing) on the disseminule, (3) the wing and the structure it surrounds are more membranous than those structures found in samaras or fruits, and (4) the presence of a filamentous functures.

Elongate, flat seeds fully surrounded by a wing occur in several angiosperm families including (but certainly not limited to) Apocynaceae, Bignoniaceae, Cucurbitaceae, Fabaceae, Lecythidaceae, Lythraceae, Proteaceae, and Rutaceae. However, the presence of a notched wing and filamentous funiculus allows the fossils to be identified readily as winged seeds of the legume tribe Mimoseae (fig. 2C, 2G). Although the hilum and lens are not discernible in the fossils, these structures are typically occluded, and thus obscured, by the membranous wing in the winged-seeded Mimoseae (Gunn 1984).

Eight genera of Mimoseae possess flat elongate seeds entirely surrounded by a wing: the African endemic genera Cylicodiscus Harms, Fillaeopsis Harms, Newtonia, and Piptadeniastrum Brenan; Indopiptadenia Brenan from Nepal and northern India; Lemurodendron Villiers from Madgascar; and the Neotropical genera Parapiptadenia Brenan and Pseudopiptadenia Rauschert. However, characteristics of the fossils allow for their definitive placement within Newtonia. Fillaeopsis, Indopiptadenia, Lemurodendron, Parapiptadenia, Piptadeniastrum, and some species of Pseudopiptadenia differ markedly from Newtonia and the fossils in possessing seeds where the embryonic axis is perpendicular to the seed length and the funiculus enters the medial portion of the winged seed, not asymmetrically near the base (Gunn 1984). Cylicodiscus and the remaining Pseudopiptadenia species possess seeds where the embryonic axis runs parallel to the seed length, as in Newtonia (fig. 2E, 2F; Gunn 1984), but differ in the shape of the seed, which does not curve and greatly narrows toward the base as it meets the winged margin. Additionally, Pseudopiptadenia seeds are small, typically less than 30 mm (and do not exceed 50 mm) in length (Gunn 1984; Cornejo and Janovec 2010). Faint diagonally oriented striations on the fossil seeds and wrinkle impressions on the membranous wings are similar to striations and wrinkle impressions on extant winged seeds of Newtonia.

Winged seeds of several extant species of *Newtonia* are much smaller, overall and in their maximum size limits, compared to the fossil, particularly *N. buchananii* (length [l]: 40– 70 mm, width [w]: 10–20 mm), *N. camerunensis* (l: 40–80 mm, w: 15–20 mm), *N. duncanthomassii* (l: 50–65 mm, w: 16–18 mm), *N. erlangeri* (l: 40–60 mm, w: 12–20 mm), *N. hildebrandtii* (l:  $\leq$ 60 mm, w: 12–20 mm), and *N. scandens* (l: 50 mm, w: 15 mm; Hutchinson and Dalziel 1958; Villiers 1990; Mackinder and Cheek 2003; Coates Palgrave 2005). In addition, the apex of the seed in *N. buchananii* can be noticeably forked (fig. 2*E*) or rounded, but the seed apices of *N. mushensis* are always rounded (fig. 2*A*). Some congeners, *N. aubrevillei*, *N. duparquetiana*, and *N. leucocarpa*, have winged seeds that fall within the size range of the fossil, but these species differ from the fossil *Newtonia* in having a seed with straight or indistinctly curved tapering end at the funiculus attachment (fig. 2*G*; Hutchinson and Dalziel 1958; Holmgren et al. 2004). The seed of the fossil *Newtonia* tapers and strongly curves at the funicular end of the seed (fig. 2*C*, 2*D*). Thus, these distinctions and the age and geographic location of the material suggest a new, extinct species, *Newtonia mushensis* sp. nov. is warranted.

## Discussion

## Phylogenetic Placement of Newtonia within the Mimosoideae

Recent molecular phylogenetic analyses of the Mimosoideae by Luckow et al. (2003), Luckow (2005), and Bouchenak-Khelladi et al. (2010) differ somewhat in tree topologies but show congruence in the relationship of Newtonia to other African mimosoid genera with large (>50 mm), entire-winged seeds: Cylicodiscus, Fillaeopsis, and Piptadeniastrum. Based on these studies, the tribe Mimoseae is clearly paraphyletic. Fillaeopsis was consistently found to be sister to Newtonia with reasonably strong support. Both Newtonia and Fillaeopsis comprise the sister group to a clade that includes Cylicodiscus, the paraphyletic "Acaceieae" and "Ingeae," and members of the Prosopis, Leucaena, Dichrostachys, and Piptadenia groups (fig. 3; Luckow et al. 2003; Luckow 2005; Bouchenak-Khelladi et al. 2010). Two additional taxa, Lemurodendron and Indopiptadenia, have been hypothesized to be closely related to Newtonia and Fillaeopsis; however, no phylogenetic studies have included these two monotypic taxa (Lewis and Elias 1981; Villiers and Guinet 1989; Luckow 2005). The close sister relationship between Newtonia and Fillaeopsis is interesting because of differences in the embryonic axis mentioned earlier and the closer similarity of Newtonia to Cylicodiscus based on this character.

#### Fossil Record and Evolutionary History

Newtonia mushensis seeds represent the earliest and only definitive record of the genus. Early Miocene fossil wood of the form genus Mimosaceoxylon Lakhanpal & Prakash has been compared to both Newtonia and Albizia Durazz. (Lakhanpal and Prakash 1970; Gros 1992; Herendeen et al. 1992), but definitive placement within either genus is not possible and the fossil could represent a number of other legume taxa. A fossil fruit of Newtonia is reported from the late Miocene (6-5.5 Ma) Nkondo Formation in Uganda (Dechamps et al. 1992; Bonnefille 2010). However, the sediment horizon from which it was recovered is not known, and Bonnefille (2010) questioned whether it (and associated remains) may represent modern material. Fillaeopsis is represented in the fossil record by pollen tetrads of Fillaeopsidites (Fillaeopsis) reticulatus (Guinet et Salard) Salard-Cheboldaeff, which are reported from Oligocene, and possibly late Eocene, sections of the Kwa Kwa drill core from Cameroon (Guinet

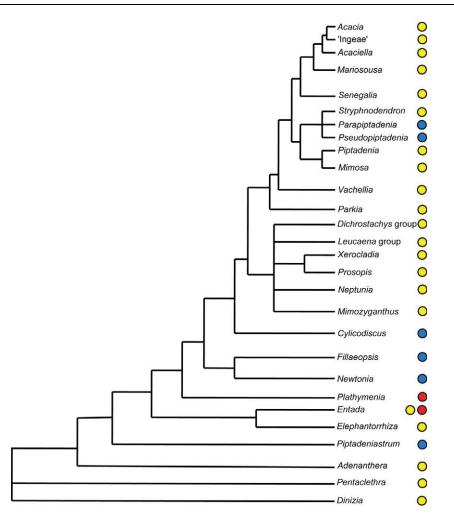


Fig. 3 General relationships within the "Mimoseae" based on Luckow et al. (2003), Luckow (2005), and Bouchenak-Khelladi et al. (2010). Circles correspond to seed types: yellow, seeds not winged; blue, winged seeds; red, seeds not winged, but disseminule is winged.

and Salard-Cheboldaeff 1975; Salard-Cheboldaeff 1979; Muller 1981). No other records of *Newtonia* and *Fillaeopsis* are known.

Recent investigations of the evolutionary relationships within the mimosoids using molecular phylogenetic analyses (and constrained by the fossil record) provide additional methods to interpret the evolutionary history and radiation of this group. Bayesian matK analyses conducted by Lavin et al. (2005) on the entire Fabaceae estimated the family to be 59.0  $\pm$  0.2 Ma in age, with the Mimosoideae crown clade age estimated to be  $42.4 \pm 2.6$  Ma. Bouchenak-Khelladi et al. (2010), using a relaxed Bayesian clock, derived estimates for the Mimosoideae ranging from 61.8 to 58.0 Ma (95% confidence interval). This latter study also estimated an early Eocene divergence between Fillaeopsis and Newtonia, and their chronogram shows a likely Oligocene divergence within Newtonia (Bouchenak-Khelladi et al. 2010). The known fossil record of Fillaeopsis and Newtonia is younger than the Bayesian clock estimates but does not contradict Bouchenak-Khelladi et al.'s (2010) results.

The development of entirely winged flat seeds within the mimosoid legumes appears to have occurred several times in the evolutionary history of the subfamily (fig. 3; Luckow et al. 2003; Luckow 2005; Bouchenak-Khelladi et al. 2010). Large winged-seeded "Mimoseae" taxa (Cylicodiscus, Fillaeopsis, Newtonia, Piptadeniastrum) are all endemic to Africa but do not represent a monophyletic group. However, all of these taxa have growth habits almost entirely composed of medium to large canopy or emergent tree species (excluding the lianescent Newtonia scandens; Villiers 1990), whose legume fruits split along the ventral suture and whose seeds dangle from the pods on funicles. When released the seeds drop and flutter away from the parent tree, a dispersal adaptation that may be beneficial within forests, particularly for large trees (Gunn 1984; Villiers 1990). An independent group of derived Neotropical "Mimoseae," Parapiptadenia and Pseudopiptadenia, have also developed winged seeds and are also mainly confined to forests, although the seeds of these taxa are much smaller (mainly 9-30 mm in length; Gunn 1984).

## Paleobiogeography

The fossil record and recent phylogenetic analyses of the "Mimoseae" mimosoids tentatively support an African origin of the *Newtonia* group (sensu Luckow 2005), although the

sister relationship of the South American genus *Plathymenia* Benth. to *Newtonia* and *Fillaeopsis* and more derived mimosoids (fig. 3; Luckow et al. 2003; Luckow 2005) suggest that a South American origin of the *Newtonia* group is not implausible. The Ethiopian fossil record of *Newtonia* also indicates that the genus had a more extensive distribution in the geologic past.

## Paleoecological and Paleoenvironmental Significance

Extant species of Newtonia are largely moist tropical forest denizens often found in areas characterized by high water tables (swamp, groundwater, riverine, and lakeside forest formations) or upland forests (Villiers 1990; Mackinder and Cheek 2003; Coates Palgrave 2005; Lovett et al. 2006; Lebrun and Stork 2008). Some species (Newtonia erlageri and Newtonia *hildebrandtii*) can be found in both forest and open bushland habitats with high water tables (Coates Palgrave 2005; Lebrun and Stork 2008). The center of distribution of the genus is the Guineo-Congolian region; particularly the forests of Equatorial Guinea, southwestern Cameroon, and Sierra Leone, although a number of species occur in close geographic proximity in the coastal forests of southern Kenya (fig. 1). In some forests, Newtonia is widespread and ecologically important. For example, Newtonia buchananii is one of the most commonly encountered trees in the East Usambara Mountains (Tanzania), Bwindi forest (Uganda), and swamp and moist forests on Mount Kenya and the Taita Hills (Macharia 1989; Marchant and Taylor 1997; Cordeiro and Howe 2001; Eilu and Obua 2005).

The presence of *Newtonia* seeds in the early Miocene sediments of the Mush Valley and their co-occurrence with a large number of macro- and mesophyllous leaf compressions, a high percentage with entire margins and drip tips, provide evidence that the vegetation of this area represented a tropical moist forest. The clastic sediments, particularly the laminated carbonaceous shales and mudstones, and the presence of aquatic plants (e.g., Araceae, Nymphaceae, and Salviniaceae), teleost fish, and anurans are indicative of a lacustrine depositional environment, likely representing a forest-fringed, hydrologically open pond or lake. The *Newtonia* seeds are a common component in the paleoflora and are found at multiple sublocalities and in numerous strata, suggesting that *Newtonia mushensis* was a common canopy tree constituent of the early Miocene Mush forest.

#### Acknowledgments

We would like to thank the Ministry of Culture and Tourism and the Authority for Research and Conservation of Cultural Heritage, Ethiopia. This project was funded with grants from Miami University, the Roy M. Huffington Department of Earth Sciences (Southern Methodist University), the National Geographic Society, and the National Science Foundation (EAR-0617306, EAR-0001259, and EAR-1053315). We thank Dr. Getachew Senishaw, director of the Collection and Laboratory Directorate, National Museum of Ethiopia, and his staff for their support in Addis Ababa and the Debre Birhan ARCCH and Ministry of Culture and Tourism for permission and logistical support in the field. The Botanical Research Institute of Texas kindly provided access to herbarium specimens. We would also like to thank Dr. Martin Cheek and Dr. Bruce Tiffney for their helpful suggestions and advice. We would like to express gratitude to two anonymous reviewers for helpful comments that improved this article. We are grateful to the people of Upper and Lower Mush for their kindness and hospitality.

### Literature Cited

- Adegoke OS, J du Chêne, AE Agumanu, PO Ajayi 1978 Palynology and age of the Kerri-Kerri Formation, Nigeria. Rev Esp Micropaleontol 10:267–283.
- Bonnefille R 2010 Cenozoic vegetation, climate changes and hominid evolution in tropical Africa. Global Planet Change 72:390–411.
- Bouchenak-Khelladi Y, O Maurin, J Hurter, M van der Bank 2010 The evolutionary history and biogeography of Mimosoideae (Leguminosae); an emphasis on African acacias. Mol Phylogenet Evol 57:495–508.
- Coates Palgrave M 2005 Keith Coates Palgrave trees of southern Africa. 3rd ed. Struik, Cape Town.
- Cordeiro NJ, HF Howe 2001 Low recruitment of trees dispersed by animals in African forest fragments. Conserv Biol 15:1733–1741.
- Cornejo F, J Janovec 2010 Seeds of Amazonian plants. Princeton University Press, Princeton, NJ.
- Crawley M 1988 Palaeocene wood from the Republic of Mali. Bull Br Mus (Nat Hist) Geol 44:3–14.
- Danehy DR 2010 Terrestrial vegetation reconstructions spanning the Paleogene-Neogene boundary in the Ethiopian highlands. MS thesis. Southern Methodist University, Dallas.
- Dechamps R, B Senut, M Pickford 1992 Fruits fossiles pliocènes et pléistocènes du Rift Occidental ougandais. C R Acad Sci II 314: 325–331.
- Eilu G, J Obua 2005 Tree condition and natural regeneration in

disturbed sites of Bwindi Impenetrable Forest National Park, southwestern Uganda. Trop Ecol 46:99–111.

- Eisawi A, E Schrank 2008 Upper Cretaceous to Neogene palynology of the Melut Basin, southeast Sudan. Palynology 32:101–129.
- Estrella M, F Cabezas, C Aedo, M Velayos 2005 Checklist of the Mimosoideae (Leguminosae) of Equatorial Guinea (Annobón, Bioko, Río Muni). Belg J Bot 138:11–23.
- García Massini JL, BF Jacobs, NJ Tabor 2010 Paleobotany and sedimentology of Late Oligocene terrestrial strata from the northwestern Ethiopian plateau. Palaeontol Electron 13.1.6A, http://palaeo-electronica.org/2010\_1/184/index.html.
- Gentry AH 1988 Changes in plant community diversity and floristic composition on environmental and geographic gradients. Ann Mo Bot Gard 75:1–34.
- Giurad B, A Lejal-Nicol 1989 *Cassinium dongolense* n. sp. bois fossile de Caesalpiniaceae du Nubien du Soudan Septentrional. Rev Palaeobot Palynol 59:37–50.
- Gros JP 1992 A synopsis of the fossil record of mimosoid legume wood. Pages 69–83 *in* PS Herendeen, DL Dilcher, eds. Advances in legume systematics. Pt 4. The fossil record. Royal Botanic Gardens, Kew.
- Guinet P, M Salard-Cheboldaeff 1975 Grains de pollen du Tertiaire du Cameroun pouvant être rapportés aux Mimosacées. Bossiera 24: 21–28.
- Gunn CR 1984 Fruits and seeds of genera in the subfamily Mimosoideae (Fabaceae). USDA Tech Bull 1681. Washington, DC.

- Herendeen PS, WL Crepet, DL Dilcher 1992 The fossil history of the Leguminosae: phylogenetic and biogeographic implications. Pages 303–316 *in* PS Herendeen, DL Dilcher, eds. Advances in legume systematics. Pt 4. The fossil record. Royal Botanic Gardens, Kew.
- Herendeen PS, BF Jacobs 2000 Fossil legumes from the middle Eocene (46.0 Ma) Mahenge flora of Singida, Tanzania. Am J Bot 87:1358–1366.
- Holmgren M, L Poorter, A Siepel, F Bongers, M Buitelaar, C Chatelain, L Gautier, et al, eds 2004 Biodiversity of West African forests: an ecological atlas of woody plant species. CABI, Oxford.
- Hutchinson J, JM Dalziel 1958 Flora of west tropical Africa. Crown Royal Agents for Overseas Governments and Administrations, Millbank.
- Jacobs BF 2004 Palaeobotanical studies from tropical Africa: relevance to the evolution of forest, woodland and savannah biomes. Philos Trans R Soc B 359:1573–1583.
- Jacobs BF, AD Pan, CR Scotese 2010 A review of the Cenozoic vegetation history of Africa. Pages 57–72 *in* L Werdelin, WJ Sanders, eds. Cenozoic mammals of Africa. University of California Press, Berkeley.
- Jacobs BF, N Tabor, M Feseha, A Pan, J Kappelman, T Rasmussen, W Sanders, M Wiemann, J Crabaugh, JL Garcia Massini 2005 Oligocene terrestrial strata of northwestern Ethiopia: a preliminary report on paleoenvironments and paleontology. Palaeontol Electron 8.1.25A, http://palaeo-electronica.org/2005\_1/jacobs25/jacobs25.pdf.
- Lakhanpal RN, U Prakash 1970 Cenozoic plants from Congo. Pt 1. Fossil woods from the Miocene of Lake Albert. Mus R Afr Cent Tervuren Ann Ser Octavo Sci Geol 64:1–20.
- Lavin M, PS Herendeen, MF Wojciechowski 2005 Evolutionary rates analysis of Leguminosae implicates a rapid diversification of lineages during the Tertiary. Syst Biol 54:575–594.
- Lebrun J-P, AL Stork 2008 Tropical African flowering plants: ecology and distributions. Vol 3. Mimosaceae-Fabaceae (incl. *Derris*). Conservatoire et Jardin botaniques de la Ville de Geneva, Geneva.
- Lewis GP, TS Elias 1981 Mimoseae. Pages 155–168 *in* RM Polhill, PH Raven, eds. Advances in legume systematics. Royal Botanic Gardens, Kew.
- Lovett JC, CK Ruffo, RE Gereau, JRD Taplin 2006 Field guide to the moist forest trees of Tanzania. York, York.
- Luckow M 2005 Tribe Mimoseae. Pages 163–183 *in* G Lewis, B Schrire, B Mackinder, M Lock, eds. Legumes of the world. Royal Botanic Gardens, Kew.
- Luckow M, JT Miller, DJ Murphy, T Livshultz 2003 A phylogenetic analysis of the Mimosoideae (Leguminosae) based on chloroplast DNA sequence data. Pages 197–220 *in* BB Klitgaard, A Bruneau, eds. Advances in legume systematics. Pt 10. Higher level systematics. Royal Botanic Gardens, Kew.

- Macharia PN 1989 Vegetation and present land use of the Chuka-Nkubu area (Meru District). Kenya Soil Survey Misc Rep M38, Nairobi.
- Mackinder B, M Cheek 2003 A new species of *Newtonia* (Leguminosae-Mimosoideae) from Cameroon. Kew Bull 58:447– 452.
- Marchant R, D Taylor 1997 Late Pleistocene and Holocene history at Mubwindi Swamp, southwest Uganda. Quat Res 47:316–328.
- Morley RJ 2000 Origin and evolution of tropical rain forests. Wiley, Chichester.
- 2007 Cretaceous and Tertiary climate change and the past distribution of megathermal rainforests. Pages 1–31 *in* M Bush, J Flenley, eds. Tropical rainforest responses to climatic change. Springer, Berlin.
- Muller J 1981 Fossil pollen records of extant angiosperms. Bot Rev 47:1–145.
- Pan AD 2010 Rutaceae leaf fossils from the Late Oligocene (27.23 Ma) Guang River flora of northwestern Ethiopia. Rev Palaeobot Palynol 159:188–194.
- Pan AD, BF Jacobs 2009 The earliest record of the genus *Cola* (Malvaceae *sensu lato* : Sterculioideae) from the Late Oligocene (28–27 Ma) of Ethiopia and leaf characteristics within the genus. Plant Syst Evol 283:247–262.
- Pan AD, BF Jacobs, J Dransfield, WJ Baker 2006 The fossil history of palms (Arecaceae) in Africa and new records from the Late Oligocene (28–27 Mya) of north-western Ethiopia. Bot J Linn Soc 151: 69–81.
- Pan AD, BF Jacobs, PS Herendeen 2010 Detarieae *sensu lato* (Fabaceae) from the Late Oligocene (27.23 Ma) Guang River flora of north-western Ethiopia. Bot J Linn Soc 163:44–54.
- Privé-Gill C, H Thomas, P Lebret 1999 Fossil wood of Sindora (Leguminosae, Caesalpiniaceae) from the Oligo-Miocene of Saudi Arabia: paleobiogeographical considerations. Rev Palaeobot Palynol 107:191–199.
- Salard-Cheboldaeff M 1979 Palynologie Maestrichtienne et Tertiaire du Cameroun. Étude qualitative et repartition verticale des principales espèces. Rev Palaeobot Palynol 28:365–388.
- 1981 Palynologie Maestrichtienne et Tertiaire du Cameroun: resultats botaniques. Rev Palaeobot Palynol 32:401–439.
- Villiers J-F 1990 Contribution à l'etude du genre *Newtonia* Baillon (Leguminosae-Mimosoideae) en Afrique. Bull Jard Bot Nat Belg 60: 119–138.
- Villiers J-F, P Guinet 1989 Lemurodendron Villiers et Guinet, genre nouveau de Leguminosae Mimosoideae de Madagascar. Adansonia 11:3–10.
- Vincens A, J-J Tiercelin, G Buchet 2006 New Oligocene-early Miocene microflora from the southwestern Turkana Basin, palaeoenvironmental implications in the northern Kenya Rift. Palaeogeogr Palaeoclimatol Palaeoecol 239:470–486.