### RESTORING MISSING SCANNER FREQUENCIES

# Poular Electronics The Graph of the Graph o

# Exploring the

# Internet

Discover an online world of information, conversation, and fun

# **Build a Scanner Converter**


Tune in the frequencies between 800 and 950 MHz on any scanner

# Build a Sound-Level Meter

Find out just how loud that music really is

# Build a Flash-Battery Tester

See how batteries perform under actual conditions









#BXBDCCH\*\*\*\*\* 5-D1G1T 95014 #95014DRK654MR003# MAR97 P05

LLOYD DARKHELL

RESP

6540 MYRTLEWOOD DR CUPERTING CA

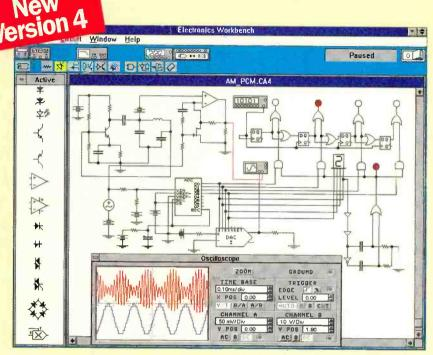
95014

\$3.50 U.S. \$3.95 CAN.

A GERNSBACK

# **MIXED-MODE SIMULATION**

Design & Verify Faster with Electronics Workbench®



True mixed-mode simulation: Simultaneous AM transmission, digitization and pulse-code modulation of a signal.

#### Analog, Digital & **Mixed Circuits**

Electronics Workbench® Version 4 is a fully integrated schematic capture, simulator and graphical waveform generator. It is simple to mix analog and digital parts in any combination.

#### Design and Verify Circuits... Fast!

Electronics Workbench's simple, direct interface helps you build circuits in a fraction of the time. Try what if scenarios and fine tune your designs painlessly.

Electronics Workbench delivers the power you need to design and verify analog, digital and true mixed mode circuits. Over 20,000 customers have already put Electronics Workbench to the test. The result: Better designs... Faster. And over 90% would recommend it to their colleagues.

Electronics Workbench will save you time and money. We guarantee it.\*

## Call Now: 800-263-5552

\*30 day money-back guarantee Free unlimited technical support








+ 15 S/H

**S599** 



#### **Electronics Workbench**

· Schematic capture

- Simulator
- Graphical waveform generator
- · 350 models

#### **Engineer's Pack**

+ 15 S/H· Electronics Workbench

Includes:

Includes:

- 2,000 Extra Models
- Export/Import to/from SPICE
- Export to PCB packages

Yes, I'm interested in	
Electronics Workbench	
Name;	
Title:	_
Organization	_
Address:	
Phone:	
I prefer to be contacted by e-mail/fix at,	
9EA1F	P4-
INTERACTIVE IMAGE	
TECHNOLOGIES LTD.	
908 Niagara Falls Blvd. #068,	
North Tonawanda, NY 14120-2060	
Telephone: 416-977-5550	
FAX: 416-977-1818	
E-mail: ewb@interactiv.com	E.
CompuServe: 71333,3435	0
BBS: 416-977-3540 INTERACTI	VE

Trademarks are property of their respective holders. Offer is in U.S. dollars and valid only in the United States and Canada,

Australia: 25199993 • Brazil: 11-4535588 • Cyprus: 262-1068 • Czech Rephilisi: 1922-808 • Denmark: 33-250109 • Finland: 0.2975033 • France: 149089000 • Germany: 711-62-7740 • Greece: 1524-9981 • Hungary: 1-2150082 • India: 11-544-1343 Indonesia: 21-72-1730 • Israel: 3697-5613 • Italy: 11-853-559 • Japan: 3-3882-3136 • Malaysla: 3-74-2189 • Mexico: 5593-5260 • Netherlands: 18031-7666 • New Zealand: 9-267-176 • Norway: 22-1670-45 • Portugal: 181-66009 Simgapore: 77-2302 • Novenia: 61-317-830 • South Africa: 331-68309 • South Korea: 2-2222-3431 • Spain: 1-553-2334 • Sri Ianke: 1865970 • Sweden: 87405500 • Taiwan: 8862-3660080 • Theilank: 66-2386652 • UAE: 4453505 • UK: 203-21-321

# November 1995, Popular Electronics

# Popular Electronics

#### COVER STORY

#### 46 Exploring the Internet

Learn why the "Net" is generating so much excitement and news, and see how you can get into that online realm of information and fun—Karl T. Thurber

#### CONSTRUCTION

#### 39 Build a Scanner Converter

Hear the signals you've been missing when you build this accessory that restores 800- to 950-MHz coverage to any scanner—Marc Spiwak

#### 43 Build the Poor-Man's Transmitter

A great project for the first-time builder—James Cicon

#### 56 Build a Sound-Level Meter

Learn just how loud your surroundings are, and protect your hearing in the process—*Richard Panosh* 

#### 60 A Simple Antenna for 800 MHz

A low-cost, easy-to-build antenna that's optimized for that band— James A. Williams

#### 64 Build a Flash-Battery Tester

See how your batteries will perform under actual conditions— James Bailey

#### FEATURES

#### 67 Make your own RF Transformers

Wind your own BALUN, matching, and other broadband RF transformers—Joseph J. Carr

#### **NOVEMBER 1995**

Vol. 12, No. 11





Page **39** 



Page **46** 



Page 56

POPULAR ELECTRONICS (ISSN 1042-170-X) Published monthly by Gernsback Publications. Inc. 500 Bi-County Boulevard, Farmingdale. NY 11735-3931. Second-Class postage paid at Farmingdale. NY and at additional mailing offices. One-year, twelve issues, subscription rate U.S. and possessions \$21.95. Canada \$28.84 (includes G.S.T. Canadian Goods and Services Tax Registration No. R125166280), all other countries \$29.45. Subscription orders payable in U.S. funds only. International Postal Money Order or check drawn on a U.S. bank. U.S. single copy price \$3.50. Copyright 1995 by Gernsback Publications, Inc. All rights reserved. Hands-on Electronics and Gizmo trademarks are registered in U.S. and Canada by Gernsback Publications, Inc. Popular Electronics trademark is registered in U.S. and Canada by Electronics Technology Today. Inc. and is licensed to Gernsback Publications, Inc. Printed in U.S.A.

Postmaster: Please send address changes to Popular Electronics. Subscription Dept., P.O. Box 338, Mount Morris, IL 61054-9932

A stamped self-addressed envelope must accompany all submitted manuscripts and/or artwork or photographs if their return is desired should they be rejected. We disclaim any responsibility for the loss or damage of manuscripts and/or artwork or photographs while in our possession or otherwise.

As a service to readers, Popular Electronics publishes available plans or information relating to newsworthy products, techniques, and scientific and technological developments. Because of possible variances in the quality and condition of materials and workmanship used by readers, Popular Electronics disclaims any responsibility for the safe and proper functioning of reader-built projects based upon or from plans or information published in this magazine.

#### NOVEMBER 1995

#### PRODUCT REVIEWS

#### 9 Gizmo

StarSight Interactive On-Screen Program Guide, ADS Radio Rock-It RBDS Board, and more

#### 30 Hands-On-Report

Extech Indoor/Outdoor Temperature Alarm

#### **32 Product Test Report**

NEC 17-Inch MultiSync PC Monitor

#### COLUMNS

#### 23 Multimedia Watch

A game with a mission—Marc Spiwak

#### 28 Net Watch

Our Internet column debuts—Dan Karagiannis

#### 70 Antique Radio

Scrounging parts—Marc Ellis

#### 74 Computer Bits

Command your telephone system—Jeff Holtzman

#### 76 Think Tank

High-voltage projects—John Yacono

#### 79 Circuit Circus

Some ham-radio circuits—Charles D. Rakes

#### 82 DX Listening

The club of clubs—Don lensen

#### 84 Ham Radio

A DC power supply—Joseph J. Carr

#### **86 Scanner Scene**

Tuning in to GMRS—Marc Saxon

#### DEPARTMENTS

- 3 Editorial
- 4 Letters
- 6 New Products
- 88 Electronics Library
- 95 Popular Electronics Market Center
- 126 Advertiser's Index
- 127 Free Information Card

### Popular Electronics

Larry Steckler, EHF, CET, editor-in-chief and publisher

#### **EDITORIAL DEPARTMENT**

Carl Laron, editor

Dan Karagiannis, associate editor

Teri Scaduto, assistant editor

Evelyn Rose, editorial assistant

Marc Spiwak, editorial associate

Stephen A. Booth, contributing editor

Joseph J. Carr, K4IPV,

contributing editor

Marc Ellis, contributing editor

Jeffrey K. Holtzman, contributing editor

Don Jensen, contributing editor Charles D. Rakes,

contributing editor

Marc Saxon, contributing editor

John Yacono, contributing editor

#### PRODUCTION DEPARTMENT

Ruby M. Yee, production director

Karen S. Brown, production manager

Kathy Campbell

Kathy Campbell, production assistant

#### ART DEPARTMENT

Andre Duzant, art director Russell C. Truelson, illustrator

Jacqueline P. Cheeseboro, circulation director

Michele Torrillo,

#### POPULAR ELECTRONICS bookstore

## BUSINESS AND EDITORIAL OFFICES Gernsback Publications, Inc.

500 Bi-County Blvd. Farmingdale, NY 11735-3931 1-516-293-3000 FAX: 1-516-293-3115 President: Larry Steckler

#### SUBSCRIPTION CUSTOMER SERVICE/ ORDER ENTRY

1-800-827-0383 7:30 AM - 8:30 PM EST

Advertising Sales Offices listed on page 126

Composition by Mates Graphics

Cover by Loewy Design Cover Illustration by Chris Gould



Since some of the equipment and circuitry described in POPULAR ELECTRONICS may relate to or be covered by U.S. patents. POPULAR ELECTRONICS disclaims any liability for the infringement of such patents by the making, using, or selling of such equipment or circuitry, and suggests that anyone interested in such projects consult a patent attorney.

# November 1995, Popular Electronics

# **EDITORIAL**

#### WATCHING THE NET

A few months back, I promised that **Popular Electronics** would soon be providing Internet coverage that would be of special interest to electronics hobbyists. Well, this month we keep that promise in a couple of ways.

First of all, there's our article *Exploring the Internet*, which helps you untangle some of the mystique surrounding the Net, sorts out the hype from the reality, and shows you how the Net can benefit you both personally and professionally. That article will be of special interest to "newbies" (those who are new to the Internet), as it explains some of the Net's history and covers topics such as "Netiquette," finding an Internet provider, and more. The story begins on page 46.

This month also marks the debut of *Net Watch*, our monthly guide to what's happening on the Internet, with a special emphasis on resources for the electronics hobbyist. Each month, that column will present timely tips on making the most of your time online. It will provide pointers to manufacturers and other electronics-related home pages, tell you what's going on in the electronics-related Usenet discussion groups, and offer a wide variety of other news and information that electronics hobbyists will find useful.

Of course, we have not forgotten that the Internet is fun, too. That's why every month you will also find news and information about the Net in general, as well as pointers to all sorts of interesting and fun sites and discussion groups. The premier installment of *Net Watch* begins on page 28.

And no, we have not gone completely Internet crazy. There is a full complement of all of the columns and features you've come to always expect in every issue of **Popular Electronics**, including an add-on for scanners that restores the missing frequencies in the 800- to 950-MHz range. That story begins on page 39.

Carl Laron Editor

# EARN YOUR B.S. DEGREE IN COMPUTERS OR ELECTRONICS



#### By Studying at Home

Grantham College of Engineering, now in our 45th year, is highly experienced in "distance education"—teaching by correspondence—through printed materials, computer materials, fax, modem, and phone.

No commuting to class. Study at your own pace, while continuing on your present job. Learn from easy-to-understand but complete and thorough lesson materials, with additional help from our instructors.

Grantham offers three separate distanceeducation programs, leading to the following accredited degrees;

- (1) The B.S.E.T. with Major Emphasis in Electronics.
- (2) The B.S.E.T. with Major Emphasis in Computers.
- (3) The B.S.C.S. the Bachelor of Science in Computer Science.

An important part of being prepared to *move up* is holding the right college degree, and the absolutely necessary part is knowing your field. Grantham can help you both ways—to learn more and to earn your degree in the process.

Write or phone for our free catalog. Toll free, 1-800-955-2527, or see mailing address below.

Accredited by the Accrediting Commission of the Distance Education and Training Council

#### GRANTHAM College of Engineering

Grantham College Road Slidell, LA 70460

# **LETTERS**

### SHORTWAVE CONVERTER SOURCE

It has come to my attention that readers have been unable to contact the kit supplier mentioned in my article "Build a Shortwave Converter for your Car" (Popular Electronics, September 1995). Fortunately, there are alternate sources for all of the parts for that project.

**Our Readers** 

Write

All parts except the PC board, enclosure, air-variable capacitor (C21), the ferrite bead. and the toroid cores for L2-L4 are available from Circuit Specialists (P. O. Box 3047, Scottsdale, AZ 85271-3047; Tel. 800-528-1417). The toroid cores and the ferrite bead are available from Amidon Associates (3122 Alpine Ave., Santa Clara, CA 92704; Tel. 714-850-4660). The air-variable capacitor, C21. is available from Ocean State Electronics (P. O. Box 1458, 6 Industrial Drive, Westerly, RI 02891); order part APC 50B, which costs \$11.00. That's a 50pF-unit, so add a 75-pF silver mica capacitor in series to attain the desired 30-pF value. PC boards are available from Far Circuits (18N640 Field Court. Dundee, IL 60118; Tel. 708-836-9148) at a cost of \$7.50 each, plus \$1.50 shipping and handling for 1-4 boards. Illinois residents must also add appropriate sales tax. The enclosure is available from Radio Shack, as detailed in the article.

I hope that helps anyone interested in building the project, and I am sorry for any confusion or inconvenience that this might have caused. If you have problems with those sources, you can e-mail me at Irwilliams@nopc.org.—Lyle Russell Williams

### MESSAGE-STOPPER PARTS

For those readers having difficulty obtaining the Teltone M-949-01 Telephone Line-Sense Relay and the CM8870 DTMF Receiver IC used in the

article "Answering Machine Message Stopper" (Popular Electronics, September 1995), a partial kit consisting of one M-949-01 and one CM8870 is currently available as item AMMS-PK for \$15 postpaid from Pliler Electronics, (Dept. AMMS, R# 2, Box# 482, Baxter Springs, KS 66173).

—Brian Pliler

### IN SEARCH OF TRUE RANDOMNESS

Concerning the "random number generator" shown in Circuit Circuits in the September 1995 issue of Popular Electronics, I think you might mention to your readers that no mathematician or physicist has ever discovered what true "randomness" is. Now, with investigations of chaos theory and other complex systems, it is becoming clear that true randomness might not exist at all.

I first discovered that as a young man when a job required me to generate random numbers. You might suppose that we could have just guessed a number off the top of our heads to do the job, because everyone would necessarily not mention the number they guessed to anyone else. Well, it was soon discovered that different people would guess the same numbers. Real random number generation with computers would fail as well.

In fact, if you have a "fair" coin (no one can define perfect fairness, either) with two sides, you'd expect it to land on its head 50% of the time. Yet classical probability shows that a fair coin can come down on heads all the time, forever in fact, and then maybe offer up one tails, and then go on throughout infinite time being heads again. Gamblers don't often come upon this result, but it happened enough long ago for individuals to break the bank at casinos.

6666666666, then 6666666666, then 6666666, could occur, and did occur, when computers generated random numbers, those non-random results had to be weeded out. Of course, what rule do you use to make a truly random number more random by interfering with their randomness? And who would write them? And what would their interpretation be? For theoreticians?

Even static space, and star distribution, and other natural phenomena really obey complex rules, equatable in equations, and aren't truly random—assuming we could define randomness in the first place.

It's very likely that randomness is really a large and complex pattern, not non-patterned noise. So the little repeating sequence device shown in Circuit Circus is a form of true randomness, even though it repeats eventually, a subset of randomness. However, computers use another. more complex pattern that also is not random in the ordinary sense of the term. It, too, repeats, only in far, far more complex patterns. But even the largest computer in the world cannot totally avoid sequences in generating random numbers. W.A.K.

Clearwater, FL

#### **HAVES & NEEDS**

I recently bought a used
Tektronix model 465 oscilloscope with a unit labeled
DM 44 on top of the cabinet.
The 465's channel one doesn't
work, and I don't know what the
DM 44 is.

Does anyone have a service manual and operator's manual for the scope? I've found sources for this scope, but the prices were outrageous. Can anyone help?

Thanks. CHUCK HALL 20853 Jones Road Florence, MT 59833

# CircuitMaker

## **The Ultimate Circuit Design Tool** But don't take our word for it

"BRAVO! Incredible graphics, flexibility and selection of components. I regret having wasted time and money on your competitors product." Owen Bordelon, Lunar Technology Corp.

"I have played with CircuitMaker all weekend and haven't found a single problem. I was able to produce usable work I hour after setup!" Joseph Bouche, Amherst College

Mike Grover, STS Production

"This is an incredible product." Michael Boberski, Vanderbilt Univ.

"CircuitMaker really shines in the simulation phase ... "



Macworld Computer Magazine

# Xa:-920.0m Nb:-1,500 n-b; 780.0g Yaz 12,12 Yb 7,016 n-b: 6,106

#### Comprehensive **Device Library**

Version 3 features a new, state-of-the-art device browser which greatly simplifies the task of organizing and selecting devices. With its newly expanded device library, CircuitMaker now ships with more devices (at no additional cost) than any competing product. If you need a device that isn't provided, CircuitMaker provides industry standard SPICE import and a powerful Macro capability to enable you to create new devices. CircuitMaker provides you with the tools to get the job done right.

#### **Printed Circuit Board Netlist Output**

The new PCB output capability helps you complete your design cycle, by generating a netlist that can be imported into any compatible PCB program. This is not a costly "add-on" product. It comes standard with every copy of CircuitMaker.

#### **Professional Schematic Layout**

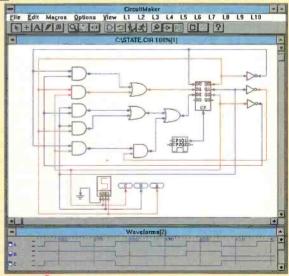
This easy to use layout tool is unmatched. It includes many advanced schematic editing features not found in similar programs. These powerful features minimize the time and task associated with drawing a schematic and insure a professional looking final product. Printout and export options are numerous and results are of the highest quality. But that's what people have come to expect from CircuitMaker.

# MicroCode Engineering

573 W. 1830 N. Suite 4 Orem, UT 84057 USA Phone (801) 226-4470 FAX (801) 226-6532

#### **Analog, Digital** and Mixed-Mode **Simulation**

CircuitMaker's SPICE3 based analog simulator provides fast and accurate simulation. New SPICE sub circuits allow mixed-mode simulation with all base level digital devices. Digital simulation is live and highly interactive. This powerful simulation trio is tightly integrated into one package and will confirm your circuit designs with accuracy and ease.



To order or request additional information call 800-419-4242








CIRCLE 42 ON FREE INFORMATION CARD

A demo version is available on major on-line services or for \$10 direct. Competitive upgrades are available for \$149. Call for details. CircuitMaker is a registered trademark of MicroCode

# **NEW PRODUCTS**

# All-in-One Multimedia PCs

Tatung Company's TMP9000 line of 486 and Pentium IBM-compatible "All-in-One" PCs are based on an innovative design in which the monitor and CPU of the system are in a single case. Aimed at the home user, the PCs offer a simple setup that exceeds "plug-and-play" expectations and a robust set of multimedia functions including built-in TV.



With the monitor pre-connected to the system within the same case, users don't have to configure the monitor. Five-watt integrated amplified stereo speakers are built into the bezel at the side of the display, directing sound at the user and eliminating another connection. A sound chip built onto the Riser card saves an expansion slot and provides true stereo playback compatible with Sound Blaster Pro, Ad Lib, and Microsoft Windows Sound Systems. The TMP9000 can serve as a television, fax machine, CDplayer, or radio.

The PCs come with built-in dual- or quad-speed CD-ROM drives and TV cards, both of which can be used without entering DOS or Windows. A remote control provides easy

access to TV and CD functions, and a PC/TV button (duplicated on the computer's front panel) makes it easy to switch between TV and PC operations. With Windows drivers, the TMP9000 also supports other television video functions, including capture, pause, scalable Windows sizing, full-screen viewing, and channel scan. It can be upgraded to an MPEG compatible system by inserting an MPEG module card to play video CD programs.

The 486 model comes with a built-in 14-inch color monitor, and the Pentium model has a 15-inch color monitor. Both are high-resolution, anti-glare, Super-VGA monitors. In compliance with energy-saving standards, the monitors power down when not in use for an extended period of time.

The TMP9000, with 8 MB of RAM (updgradable to a maximum of 64 MB) and 540 MB of hard-disk space, is available in five different configurations: 486DX2, 486DX4, Pentium 75 MHz, Pentium 90 MHz, and Pentium 100 MHz. List prices start at \$1800. For more information, contact Tatung Company of America, Inc., 2850 El Presidio Street, Long Beach, CA 90810; Tel. 415-703-0400;

Fax: 415-703-0469; e-mail: tsai@pri.com.

CIRCLE 101 ON FREE INFORMATION CARD

#### LITHIUM CAMERA/ COMPUTER BATTERIES

Three high-energy lithium batteries from *Ultralife* are targeted at the consumer photographic and computer markets. *Models UB123A*, *UB223A*, and *UB2CR5* fit most automatic cameras and flash units, and are also used for memory back-up power in a large number of personal computers.

The lithium batteries are said to deliver exceptionally high energy and maintain stable voltage over a wide range of temperatures. They are well



suited to provide power for equipment used outdoors. The batteries have a shelf life of up to 10 years. They are environmentally friendly, containing no toxic compounds or heavy metals.

The lithium photo/computer batteries are available in 3-volt and 6-volt models and have suggested retail prices of \$9.95 and \$14.95, respectively. For further information, contact Ultralife Batteries, Inc., 1350 Route 88 South, Newark, NY 14513; Tel. 315-332-7100; Fax: 315-331-7800.

CIRCLE 102 ON FREE INFORMATION CARD

#### DOLBY PRO LOGIC PROCESSOR

By adding AudioSource's SS-Five Dolby Pro Logic surround-sound processor, you can turn your existing TV, VCR, and stereo setup into an exciting home theater. Easy to install and easy to use, the SS-Five features "set-it and forget-it operation" and a special "instant on" function that automatically turns the system on and off with your TV and VCR. Built-in amplifiers supply your center and rear



surround speakers with enough power to capture all the action of any surround-encoded program or movie. A sophisticated 18-bit Pro Logic chip provides increased dynamic range (to 105 dB), heightened channel separation (better than 55 dB), significantly lower noise, and proper placement of every sound. All functions can be set and adjusted using the inte-

(Continued on page 87)



and trade secrets of PC servicing with the Heathkit® Master Course for Personal Computers. You get everything with first shipment, including a fully assembled, fully loaded 486 computer. A bargain at only ......\$2,495

Learn theory, skills,

#### Your fast track to a new career.

Choose a career and we'll help you learn more, faster, in the comfort of your own home.

Master Electronics Course\$999
Builds a solid foundation for any electronics-related job.
Camcorder Servicing Course\$1,295
Comes with RCA-VHS-HQ camcorder.
TV Servicing Course\$699.95
Course includes 20" stereo color TV with remote.
VCR Servicing Course (shown below)\$799
Learn to clean, repair, service a feature-packed VCR.



#### Become a fully qualified PC Technician at home, at your own pace.

Over 100 million PCs

Millions of PC owners need, and are willing to pay, someone to service their computers. That someone could be you with the Heathkit® Master Course for Personal Computers.

Learn computer subsystems operation and the trade secrets of troubleshooting. Also learn how to repair, configure, and optimize any PC in the market.

Work at your own pace in the comfort of your home. With this course, you're fully qualified for more responsibility (and a bigger paycheck) at your current job and be eligible for high-paying computer technology jobs anywhere in the world! Also you can save hundreds of dollars servicing your own PC.

#### Enhance your career immediately.

Everything you need comes with the first shipment: a fully assembled, 486 Zenith Data Systems PC; exclusive, computer-aided electronics course; diagnostic software and tools; upgrades, manuals and more. Open the package and start learning on day one.

#### Prepares you for A+ certification, too.

As a leading supplier of electronic and computer hardware training tools for almost 70 years, Heathkit® not only knows how to help you learn, but what the industry wants you to learn. This course is excellent preparation for the CompTIA A+ Certification\* exams — the "journeyman's card" for computer service technicians that practically guarantees you a job in the industry.

#### The computer industry needs you now! Order your course today!

For a complete course description or to order your Heathkit® Master Course for Personal Computers, EHS-6002, contact:



P.O. Box 1288 Benton Harbor, MI 49023 1-800-253-0570

Heathkit $^{\otimes}$  Educational Systems is licensed as a school by the Michigan Department of Education. All Heathkit $^{\otimes}$  Individual Learning Courses are accredited by the International Association of Continuing Education and Training (IACET)

Heath and Heathkit are registered trademarks. Heath Company reserves the right to alter product availability, price, and/or specifications without notice.

\*The Computing Technology Industry Association and A+ are registered trademarks. All rights reserved. A+ Certification Program is an industry-wide, vendor-neutral program developed and sponsored by The Computing Technology Industry Association.

> Please mention this code when calling: 107-036 CIRCLE 173 ON FREE INFORMATION CARD

# Vovember 1995, Popular Electronics

# Take this GIANT CIRCUIT LIBRARY for only \$14.95

when you join the Electronics Engineers' Book Club®

#### THE ENCYCLOPEDIA OF ELECTRONIC CIRCUITS


-Vols. 1-4 by Rudolf F. Graf

Hundreds of circuit ideas alphabetically arranged — from Alarm circuits to Zero crossing detector circuits!

"...includes schematics for the latest electronics circuits from industry leaders..."

—Popular Electronics

Turn to this comprehensive circuit library for hundreds of project ideas ... valuable troubleshooting and repair tips ... and concise pinout diagrams and schematics. In each volume you'll find more than 700 electronic and integrated circuits and 100 + circuit categories right at your fingertips to give you ideas you can use on the job or at your workbench.



3,088 total pages 4,490 total illustrations

#### Book No. 5861488 Hardcover

If coupon is missing, write to: Electronics Engineers' Book Club A Division of The McGaaw-Hill Companies, P.O. Box 549, Blacklick, OH 43004-9918

# As a member of the Electronics Engineers' Book Club . . .

... you'll enjoy receiving Club bulletins every 3-4 weeks containing exciting offers on the latest books in the field at savings of up to 50% off of regular publishers' prices. If you want the Main Selection, do nothing and it will be shipped automatically. If you want another book, or no book at all, simply return the reply form to us by the date specified. You'll have at least 10 days to decide. If you ever receive a book you don't want due to late delivery of the bulletin, you can return it at our expense. And you'll be eligible for FREE BOOKS through the Bonus Book Plan. Your only obligation is to purchase 3 more books during the next 2 years, after which you may cancel your membership at any time.

Publisher's price shown. ©1995 EEBC

#### ELECTRONICS ENGINEERS'

A Division of The McGraw-Hill Companies, P.O. Box 549, Blacklick, OH 43004-9918

**YES!** Please send me *The Encyclopedia of Electronic Circuits—Vols.* 1–4 (5861488), billing me \$14.95 plus shipping/handling & tax. Enroll me as a member of the **Electronics Engineers' Book Club** according to the terms outlined in this ad. If not satisfied, I may return the books within 10 days and have my membership cancelled.

Name		
Address / Apt. #		
City		
State		
Zip	Phone	

Valid for new members only, subject to acceptance by EEBC. Canada must remit in U.S. funds drawn on U.S. banks. Applicants outside the U.S. and Canada will receive special ordering instructions. A shipping/handling charge & sales tax will be added to all orders.

PPIF1195

# GIZMO)

#### A Star is Born

STARSIGHT INTERACTIVE ON-SCREEN PROGRAM GUIDE. From Star-Sight Telecast Inc., 39650 Liberty Street, Third Floor, Fremont, CA 94538; Tel. 800-643-STAR. Price: \$15 activation fee; \$25.99 for 6 months service; \$46.99/12 months; \$84.99/24 months.


If you doubt for a minute that men and women approach life differently, just look at the way a "typical" married couple watches television:

The woman tends to scan through the TV listings in a newspaper or magazine to find the shows she'd like to watch. She'll use the remote control to turn on the TV, tune the channel, adjust the volume, and then, perhaps, to hit the mute button during commercials—only changing the channel when the show is over.

It's a whole different ball game when her husband gets his hands on the remote. Forget the TV Guide—he'll find something good to watch by flipping through the channels. (Somehow, he can tell if it's good in the split second he allots to each channel.) Occasionally, he'll settle on one program and watch the whole thing. More often, he'll watch it until the first commercial break arrives, and then start flipping again.

In a bestselling self-help book, it is postulated that such gender-related viewing differences stem from our ancestral pasts as hunters and gatherers. Men still relish the thrill of the hunt, chasing down elusive programming as they would stalk herds of migrating beasts. Women prefer to know exactly where and when they can find the shows they want, just as they would memorize the location of a stand of blackberry bushes or chestnut trees so that they could gather the fruit or nuts there every year.

We think that theory is more than a bit silly—but, hey, the book sold millions of copies. And, for whatever the reason, our experience verifies that those viewing differences are real, and so are the arguments they generate.

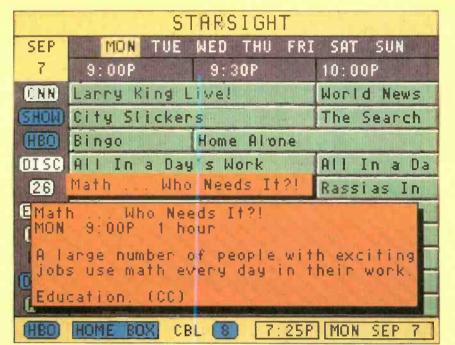


Both the "hunting" and the "gathering" methods of watching TV leave much to be desired. If you depend on printed TV listings, it's easy to miss out on something. Last-minute schedule changes won't be reflected, particularly in weekly guides. And space constraints limit the type and amount of descriptive information provided. Flipping through the channels is also iffy. How do you know what program is on if there's a commercial showing as you reach that channel? And how long are you willing to linger on each channel to determine if the program is actually worth watching? The only other option-the scrolling on-screen guide offered by many cable companies—is generally despised by both types of viewers for being excruciatingly slow and too limited.

The situation just keeps getting worse as the world of television becomes ever more complex and still more programming choices are offered. It becomes increasingly tedious to wade through printed TV listings, and flipping through all the available channels can take up a whole evening's viewing time.

Now there's a better way. StarSight is an on-screen, interactive program guide with something to appeal to both types of viewers. Arranged like a printed television schedule, it provides complete, continually updated program information for the next seven days. It also provides one-touch VCR recording of any program appearing on the grid. (That's a major bonus for all of those folks who are so busy hunting and gathering that they've never learned the valuable art of storing programs for future consumption!)

StarSight lets you plan in advance your viewing and recording for the upcoming week. Or you can use your remote control to scan through the on-screen guide at each viewing session. If you still insist on flipping through the channels, you can take advantage of StarSight's on-screen program descriptions to learn what's on each channel, even when a commercial is airing. And you can "flip" without completely interrupting the show your spouse is watching—with the TV remaining on one channel, it's possible to flip through the program descriptions of what's on all



The StarSight program grid gives viewers the ability to see up to seven days of up-to-date television schedule information.

the other channels. If there are some channels that no one in the house ever watches, you can eliminate them from the lineup completely, reducing the time spent hunting for that perfect program. The remaining channels can even be rearranged on the grid, prioritized to match your viewing preferences.

Fifty-seven channels and nothing on? Who cares! You can simply spend the whole evening flipping through StarSight, and never have to watch anything at all!

#### RECEIVING STARSIGHT

To receive the StarSight on-screen program guide, you must buy StarSight-capable hardware and must subscribe to the service. The requisite hardware is available in a stand-alone unit, and is being built into some TVs, VCRs, cable boxes, and satellite receivers. So far, Daewoo, Goldstar, Matsushita, Mitsubishi, Philips, Samsung, Sharp, Sony,

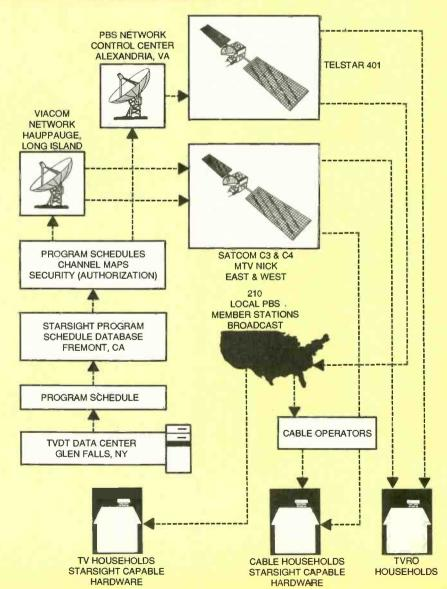
FIG. 1 StarSight's Transmission Network. Program schedules, along with StarSight format data, security codes, and channel maps, are sent via satellites to local PBS stations and cable operators across the country. The StarSight signal is being delivered to 98% of U.S. TV-owning households via the Public Broadcasting Systems vertical blanking interval (VBI).

Gizmo is published by Gernsback Fublications, Inc., 500-B Bi-County Blvd., Farmingdale, NY 11735. Senior Writers: Chris F. O'Brian and Teri Scaduto. Copyright 1995 by Gernsback Publications, Inc. Gizmo is a registered trademark. All rights reserved.

Toshiba, and Zenith—whose combined products comprise almost 75% of the TVs and VCRs sold in the U.S.—have announced plans to incorporate StarSight circuitry into some models of televisions and VCRs. (Later in this issue, we'll be reviewing the first StarSight-equipped VCR and a stand-alone unit.) The programming data is available on a subscription basis either directly from StarSight Telecast Inc. or, in some areas, through the local cable-television provider. It costs between \$3.50 and \$4.50 a month.

At the heart of StarSight's circuitry is a receiver that picks up a variety of data transmitted in the vertical blanking interval (VBI) of the local PBS station's TV signal. Along with the program schedule information, that data includes authorization messages, region commands, category information, additional program information, and special services such as closed captioning.

The circuitry also includes an on-screen



display, 256K to 512K of RAM, a ROM chip that contains StarSight firmware, a security chip, and a specialized universal infrared code transmitter. The length of the schedule and the amount of program information provided depends upon the amount of RAM; a 512K system provides seven days of schedules with full descriptions on 70 channels.

Program data is provided by TV Data Technology (TVDT), based in Glen Falls, New York. TVDT, which is one of the major providers of program schedule information to the print media in the U.S., arranges the data according to StarSight specifications, adding the data needed to allow viewers to access the information the way they want to see it.

Continuously updated program schedules are forwarded at a rate of 56 kilobits per second over a dedicated data line to Fremont, California. There, the schedules are formatted and security algorithms added. The completed schedules are then sent to the Public Broadcasting Network Control Center in Alexandria, Virginia, where StarSight's uplink VBI data inserter network node is located, and to Viacom's uplink facilities in Long Island, New York.

From Virginia, the data is inserted into

the outgoing PBS VBI, uplinked via the Telstar 401 satellite at a rate of 17 kilobits per second, and then sent back down to approximately 200 PBS member stations across the country. Viacom inserts the data on the VBIs of Nickelodeon and MTV and uplinks it to the SATCOM C3 and SATCOM C4 satellites, which downlink it directly to cable operators and TVRO households.

Each local PBS affiliate or cable operator is equipped with the StarSight hardware needed to filter out all schedule information that does not apply to the immediate broadcast area. The extracted data is then converted to a data rate of 960 bits per second and rebroadcast to the StarSight subscriber units in the area. To prevent the signal from being pirated, StarSight can activate or deactivate the receiving circuitry by matching the component's unique serial number with a code that is transmitted in the data stream.

The StarSight signal is available to virtually all American households. Of course, not every home receives the same television programming. To customize the program guide, the data downloaded to each subscriber includes a "channel map" that StarSight uses to determine which

channels should be displayed in the grid. The correct channel map depends on where the subscriber lives and whether he or she receives a television signal via cable, satellite, or broadcast. A StarSight operator asks those questions during the initial setup, and then downloads the proper channel map to the viewer's StarSight-equipped TV, VCR, cable box, satellite decoder, or stand-alone receiver.

#### SETUP AND OPERATION

The installation and subscription processes vary slightly depending upon which type of StarSight-equipped device you purchase. For instance, if you're using a StarSight-equipped VCR, there's no need for the StarSight operator to ask if you're using a TV and a VCR; if it's a cable box, you won't be asked if you receive cable TV. There are also some minor differences in the layout and labeling of the remote-control buttons.

For simplicity's sake, we'll describe how to install, subscribe to, and operate StarSight using the stand-alone receiver. In the subsequent review of Samsung's VCR, we'll point out some of the differences that arise when the circuitry is included in a VCR.


### Stand-Alone StarSight

STARSIGHT MODEL CB1500 RE-CEIVER. From StarSight Telecast, Inc., 39650 Liberty Street, 3rd Floor, Fremont, CA 94538; Tel. 800-643-STAR; Price: \$149.99.

If you're happy with the video gear you already own, but want to add StarSight, your best bet is the *Model CB1500* standalone receiver from *Starsight Telecast Inc.* It won't break the bank, and it won't take up too much space in your already crowded entertainment center.

The CB1500, manufactured by Magnavox, is a slim unit (14×11×1.5 inches) that can perch atop your VCR. The front panel sports only the infrared receiver and the StarSight logo; all functions are accessed via the remote control and all connections are made via rear-panel jacks.

The receiver comes with a StarSight power transformer, two remote infrared emitters, and one RF cable, and that's all you'll need for hook-up if your setup includes only a TV. You'll need to buy extra RF cables for the more common setups: TV, VCR, and cable box (Fig. 2), TV and VCR, and TV and cable box. Of course, if your setup doesn't include a VCR, you can't take advantage of StarSight's one-



touch recording feature. The remote emitters, which relay remote commands from the StarSight receiver, are placed so that they sit one inch in front of the VCR and/or cable box.

#### **GETTING STARTED**

Once you've hooked up your StarSightequipped component, you're ready to subscribe to the service. By selecting "Star-Sight setup" from the main menu, you are presented with step-by-step on-screen instructions, in which you are asked a series of questions about your TV source, your PBS station (if you're not sure what channel your local PBS broadcasts are on, you can check the state-by-state listings included in the owner's manual), and your particular video setup (Do you have cable TV? With or without a cable box? TV only or TV and VCR?).

Armed with that information, the CBI500 searches for schedule information on your PBS station. When it is found, you are issued a Star# and an ID#, and are instructed to call StarSight's toll-free number. An operator asks for those numbers, your address and phone number, and some additional information about the equipment you'll be using with StarSight.

Part of the setup procedure involves programming the StarSight universal remote

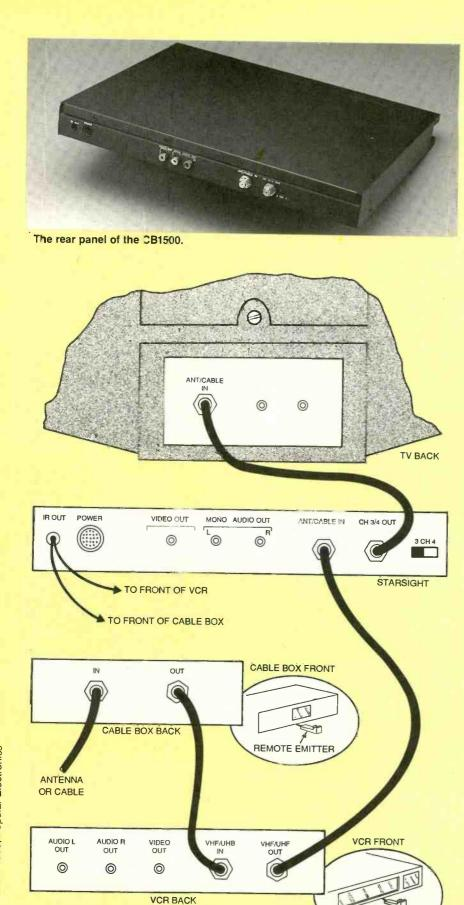


FIG. 2. The typical StarSight setup in volves a TV, VCR, and cable box.

to operate all your video gear works. The manual includes codes for each major manufacturer and brand, and on-screen directions guide you through the process of inputting those codes and testing to see that each component responds properly.

When everything is working as it should, you'll receive on-screen congratulations for becoming an authorized subscriber. Actually, you're not quite set yet. It takes between 4 and 12 hours for all the program data to be collected, and you must either turn off your TV and VCR, or leave them tuned to PBS, during that time. The downloading time is factory preset for between 2 AM and 8 AM, but you can use an on-screen menu to select the time frame most convenient to you. (That same time period will be used each time StarSight needs to update program information. If you are watching TV at the time, an onscreen prompt advises you to press the EXIT button if you do not want to be interrupted at that time.)

#### SURFING WITH STARSIGHT

Now the fun begins—and fun is the best way to describe using StarSight. It requires very little effort on the part of the user, and makes viewing more enjoyable. And virtually all primary TV, VCR, and cable-box functions are accessed through the StarSight remote, eliminating some of the clutter that plagues media rooms.

The remote control is somewhat longer than most, with well-defined, protruding buttons. The buttons at the top of the remote labeled TV, VCR and CABLE serve as power switches for those devices. Just below them are the buttons used to control the TV, VCR, and cable—channel and volume up and down, MUTE, PLAY, FF, REW, PAUSE, STOP, and REC. Toward the bottom of the remote is a numeric keypad.

The buttons used to operate StarSight are centrally located. A round button emblazoned with a star is surrounded by up, down, left, and right arrow keys. Arranged in an arc above those are four buttons labeled TUNE, THEME, GUIDE, and EXIT. Below the STAR button are DAY and PAGE up and down toggle switches, and a row of buttons labeled TO DO, CANCEL, and LAST CH.

When you turn on the TV, a press of the STAR button lets you know what you're watching. A pale yellow bar that pops up at the bottom of the screen contains the channel number and call letters, network affiliation, time, and date. A brighter yellow box just above the bar contains the program title and time remaining. The popups remain on screen for five seconds.

We learned that our set was still tuned to the local PBS station, Channel 13, WNET, and that there was one hour and 28 minutes left to the current program "Congressional Hearings on Whitewater." A second press

REMOTE ÉMITTER

## **Computerized collar** creates world's first sonic-controlled dog?

Small U.S. company develops technology that uses some waves and a microprocessor on your dog's collar to replace expensive fencing cruel chains and leashes...keeping your dog safe and free!

by Charles Anton

One of the hottest ideas in recent years has been electronic pet containment. Unfortunately, these systems require wires that have to be buried in

your yard to create a boundary and communicate with the dog's collar. Although effective for some, they can cause an installation nightmare!

Elexis Corporation, one of the major players in the industry, asked its team of engineers, "How can we eliminate the wires?"

A smart collar. This simple question led to the development of a "smart collar." The computerized collar actually senses your dog nearing the sonic boundary by monitoring the strength and modulation of an ultrasonic signal emitted by the Sonic Fence emitters. Many months and thousands of dollars later, the world's first totally wireless pet containment system was born!

Unlimited range. Sonic Fence is the latest in pet containment technology-a true breakthrough for pet owners. Sonic Fence creates a barrier that gives your

dog freedom to roam within your yard and keeps him safe at the same time.

The system is simple: it consists of a computerized collar and sonic emitters. A sonic emitter sends a signal of up to 75 feet. The containment area is expandable to an unlimited

your yard.

Computerized collar

interacts with the

sonic emitters in

range. The computerized collar interacts with the sonic signal of the emitter, sensing when your dog nears the boundary. The strength of the signal is evaluated as your dog nears the perimeter that you have defined. He will first receive an audible beep. If he continues, a mild correction will be administered.

> The humane solution. Sonic Fence will work with virtually any size or breed of dog. The correction is similar to a static electricity charge, and it won't harm your pet in any way.

> Patented design. The Sonic Fence system operates with a computerized collar and sonic emitters, so you get the advantages of pet containment without digging up your yard to bury wires. Installation is complete within minutes by simply defining

the boundaries with the sonic emitters. Sonic Fence creates a boundary 20 feet thick

TOTAL FLEXIBILITY

and 10 feet high to create the only safe zone in your yard for your pet.



The humane alternative to fencing.

Sonic Fence is totally portable-no more leaving your dog at home while you're on vacation or chaining him up at a campsite. Now he can freely interact with your family within the temporary barrier you establish.

As the signal intensifies, the collar will beep your dog.

If you dog enters,

the boundary area,

The system resets

when your dog

returns to the

safe zone.

the collar will administer a correction.

Easy training. By spending as little as 15 minutes a day working with your dog, your pet could be fully trained in about three weeks. Plus, you can train as many dogs as you like on the same system—as long as they're each wearing a computerized collar.

Risk-free. Sonic Fence is made in the USA and is backed by our exclusive risk-free home trial. Try it, and if you're not satisfied, return it within 90 days for a full "No Questions Asked" refund. It's also backed by a one-year manufacturer's warranty. Most orders are processed within 72 hours and shipped UPS.

Not available in stores! For a limited time, Sonic Fence

is available at the factory-direct price of just \$199! The system in-

cludes: one sonic emitter, one computerized collar, 24 training flags, batteries for the emitter and coller, an installation planning diagram and an instructional video.

Free emitter! To help you create your perfect customized yard, we will give you a free emitter for every two emitters you purchase!

Sonic Fence.....\$199 \$16 S&H Extra computerized collar......\$119 \$9 S&H Extra emitter\* (and training flags)...\$89 \$8 S&H Buy two additional emitters, get a third emitter free!

Please mention promotional code 624-PL-6637. For fastest service, call toll-free 24 hours a day

800-992-2966









To order by mail, send check or money order for the total amount including S&H (VA residents add 4.5% sales tax). Or just charge it to your credit card, enclosing your account number and exp. date.



2820 Waterford Lake Drive, Suite 106 Midlothian, Virginia 23113

Wireless pet containment system breakthroughs...

Affordable. Costs much less than installing an unsightly chain-link fence.

Easy installation. No more digging up your yard to bury wires. Just place the emitters six inches into the ground.




■ Security. Sonic Fence keeps your dog within your yard...safe and out of trouble.

Hidden barrier. Without fences or wires, Sonic Fence creates a hidden ultrasonic boundary that only your dog knows is there.







Design the perfect layout for your yard and your pet with Sonic Fence. The four-post layouts are perfect for typical back yards. And the two-post and one-post layouts are ideal for city lots or lots with partial fencing. Each emitter protects 75 feet of perimeter. Add as many emitters as you like for umlimited coverage! Each X repre-

sents one emitter. Each Sonic Fence emitter broadcasts an ultrasonic signal. The Sonic Fence computerized collar constantly checks for the perimeter signal acting like a security system to keep your pet within the protected area.



The CB1500's remote control allows the user to navigate through interactive onscreen television listings, activate one-touch recording, and control a TV, VCR, and cable box.

of the STAR button called up a brief program description— "Coverage of hearings conducted by the committee investigating Whitewater"—and the theme—Public Affairs/Government. The more detailed pop-up information stays on screen for 30 seconds, or until you press STAR again to remove it.

When you flip through the channels using the channel up and down toggle switch, the first pop-up screen appears

briefly with each new channel. If the more detailed pop-up was on screen when you began flipping, you'd get the full program descriptions for each channel. StarSight refers to that as "grazing."

You can also do what StarSight calls "browsing" to learn what's on other channels while staying tuned to one. The up and down arrow keys found above and below the STAR button are used to browse. The program you're watching remains on screen; only the pop-ups change as you scroll through the channels. To get full program information on one of the popups, you press the STAR button. To tune to the program being described, press the TUNE button.

For the most extensive programming information, a press of the GUIDE button will call up the StarSight program grid. Arranged like the grids found in many printed schedule guides, programs are arranged vertically by channel and horizontally by time. The four arrow keys are used to scroll up and down, moving the highlight bar through the channels and across through half-hour time segments. To expedite matters, the DAY and PAGE keys move the grid directly to the next screen in each direction.

Pressing the STAR button reveals more information about the highlighted show. Should you decide to watch that show, pressing the TUNE button switches to the correct channel. If you have a favorite channel, you can position the highlight bar on that channel and press GUIDE to see what's playing on that channel for an entire week.

From anywhere within the StarSight

program guides—the grid, the theme list, or the favorite channel guide—you can go directly to a current show that interests you by simply pressing the TUNE button.

#### **CUSTOMIZING THE GRID**

You might find yourself spending an awful lot of time navigating through the guide, especially if you receive a lot of cable channels. StarSight offers a few ways to help you find the programs you like, quickly and easily.

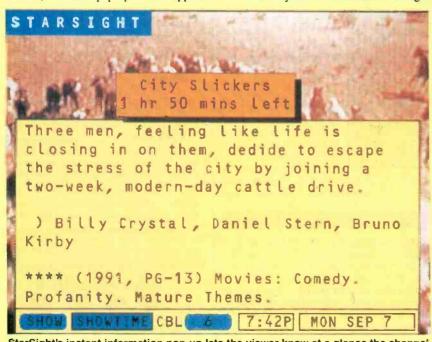
First, you can select programs by category, using StarSight's theme guide. Pressing THEME brings up an on-screen list of 11 themes: movies, specials/mini-series, sports, children's programming, health/science/education, news/talk/magazine, entertainment/variety, comedy, action/mystery/horror, drama/romance, and miscellaneous. Each of those themes is further divided into categories that can be viewed by pressing the STAR button. Movie categories, for instance, include action/adventure, comedy, drama, western, horror, fantasy/science fiction, musical/ dance, historical/biographical, and miscellaneous. By highlighting any of those categories and pressing STAR, you can view a list of one specific type of movie.

By the way, within every theme there is a closed caption category. StarSight allows hearing-impaired viewers to easily locate all the programming within a category that provides captioning.


The second way to make program selection easier is to customize the StarSight grid guide to reflect your viewing tastes. Most of us have certain channels that we watch most often and others that we rarely, if ever, tune in. Choosing "select guide channels" from the StarSight Setup Menu displays your complete channel lineup. You can "deselect" channels by scrolling through the list and using the STAR button to highlight those that you never watch. The next time you call up your grid guide, those channels no longer appear. Nor will they appear when you flip through the channels.

Even if it doesn't bother you to see all those superfluous channels on your grid or while flipping, it's a good idea to remove them from the lineup. StarSight has a finite amount of memory. By removing those channels from the lineup, you increase the amount of information that will be shown for the remaining channels.

Finally, you can further customize the StarSight grid by changing the channel order to reflect your viewing preferences. That is done using the "change channel order" option on the StarSight Setup menu. The STAR and arrow buttons are used to "click and drag" the channels shown on screen to a new location in the lineup, placing the most frequently watched channels at the top.



StarSight's instant information pop-up lets the viewer know at a glance the channel, time, date, title, and time remaining, and provides information about the show's content, theme, actors, etc.



The viewer can select a show by theme, using the StarSight Theme Selection Menu.

	STARSIGHT	
SEP	MON TUE WED THU FRI	SAT SUN
7	8:00P 8:30P	9:00P
CININ	Primenews	Larry King
SHOW	City Slickers	
HBO	Primenews	
DISC	1 hour long	
26	ONCE Press RECORD	again 🎴
ESPN	DAILY (M-F) to confirm r	ecording.
FAM	MEEKLY	
4	Presi Principi dissoni	In the sest
DISN	Avonlea	Casablanca
(REQ)	The Prince of Tides	Juice
(HBO)	HOME BOX CBL (8) 7:30P	MON SEP 7

With the touch of a button on the remote control, StarSight allows viewers to record a current or future television program or a daily or weekly series by simply selecting the program title to be recorded.

#### **ONE-TOUCH RECORDING**

StarSight has a lot to offer even if you don't have a VCR in your video setup. One-touch recording is the icing on the cake.

When you are scrolling through the grid guide, a theme guide, or a favorite-channel guide, you can record any program by highlighting it and pressing the REC button. A recording prompt pops up, asking you to select once, daily (M-F), or weekly, and to confirm recording by pressing REC again.

There's no need to enter start or end

times, channel, or date—everything is done by program title alone. The only things you need to remember are to keep your VCR turned off (StarSight turns it on when it's time to begin recording) and to insert a tape.

If you want to record the program that you're currently watching, a press of the REC button calls up the same on-screen prompt, and a second press confirms and starts the recording. The manual recommends that if the show you watch is likely to run over its allotted time slot (a baseball game that goes into extra innings, for in-

stance), you go to the grid to highlight and also record the show scheduled to immediately follow the game.

If you want to watch one channel while recording another, you must dig out your VCR remote control (or get off the sofa to use its front-panel controls) and use the TV/VCR to select "TV." If your setup includes a cable box, however, you will not be able to watch one channel while recording another (that's not StarSight's fault—blame the cable company for that one).

With recording made so simple, you might find yourself using StarSight to record everything in sight. If so, you'll need some way to keep track of all those shows you plan to tape.

StarSight provides two on-screen lists, one for one-time recordings, the other for series recordings. Both are accessed by pressing the TO DO button. The individual recordings lists keeps track of 25 scheduled recordings, including the four most recently completed ones, which appear shaded in gray. The series list keeps track of five daily or weekly series recordings. You can cancel a recording in either list by highlighting the show to be recorded, pressing CANCEL, and then pressing STAR.

#### **PUTTING IT TO THE TEST**

We are one of the few cable-free homes in our area, depending instead upon a satellite dish for our programming. Unfortunately, the CB1500 is not intended to handle satellite programming—neither traditional TVRO nor the two small-dish DBS systems, Primestar and DSS. Uniden manufactures a StarSight-equipped IRD, which we'll be reviewing in our January issue. Satellite, with its hundreds of program choices, is the ideal video environment for StarSight.

Before we began using the CB1500, we were afraid we wouldn't be able to fairly review the StarSight service. After all, who needs a fancy program guide to get through the eight stations we receive clearly on channels 2 through 21? But we were pleasantly surprised at the difference StarSight made in our viewing experience, even with such a limited program selection.

Before we "deselected" any channels, our grid consisted of 17 stations, half of which were too weak for us to tune in clearly. One of the first things we did after hooking up the CB1500 was to remove those channels from our lineup. Then we rearranged the remaining channels so that the ones we watched most frequently appeared at the top of the grid.

The streamlined, personalized grid was incredibly easy to use—a hundred percent easier than wading through all the channels we don't receive (or just don't watch) listed in the daily newspaper's TV sched-

(Continued on page 18)

#### StarSight-Equipped VCR


VR8905 4-HEAD HI-FI VCR WITH STARSIGHT CAPABILITY. From Samsung Electronics America, Inc., 105 Challenger Road, Ridgefield Park, NJ 07660-0511; Tel. 201-229-4000; Price: \$549.

The first StarSight-equipped VCR to hit the market is Samsung's VR8905. The 4-head, hi-fi VCR has all the functions and convenience features you'd expect from a top-of-the-line model, including the "Diamond Head" video head system, said to reduce wear and significantly increase head life; narrow-width video head (26-micron head gap) for improved playback in SPL mode; a closed-caption decoder; and a dubbing mode for optimum quality tape-to-tape editing. All that, and StarSight, too.

Let's take a look at its StarSight capabilities, all accessed via the remote control, first. You wouldn't suspect that the remote control was StarSight compatible if not for its prominently displayed StarSight logo. The StarSight controls blend in with all the others—and there are quite a few buttons on this remote control, even without opening the door to its hidden compartment. Several buttons perform double duty, having a StarSight function as well as a standard VCR function.

Although the buttons are labeled and arranged differently on the VR8905 remote than on the stand-alone receiver's remote, for the most part they function exactly the same way on both StarSight units. A small INFO button is used to call up the pop-up screens, and a button labeled GUIDE calls up the StarSight program grid. When you change channels using the channel up and down keys, the pop-up information message appears automatically for each channel. To browse through the pop-up messages without changing the channel being watched, use the up and down arrows on the large jog/ shuttle dial. Those are also used, along with the left and right arrows on the dial, to move around the grid guide. Below the dial are the page up and down and day up and down keys, used to move more quickly through the grid. The EXIT, PROG LIST, CENTER, and THEME buttons are all located within the remote control's compartment.

We would have preferred to see a distinct set of StarSight controls on the Samsung remote. Both the CB1500 and the VR8905 are easy to use, but the standalone unit is more intuitive. We occasionally found ourselves searching for the right button when using the VCR remote, something that never happened with the CB1500.



Besides the remote control layout, the main differences between using a Star-Sight-equipped VCR and a stand-alone unit are in the initial hookup and in recording programs. Instead of the double infrared remote emitter supplied with the stand-alone unit, the VR8905 comes with a "cable box mouse"—a fancy name for a mouse-shaped infrared remote emitter used to transmit remote signals from the VCR to the cable box.

When doing one-touch StarSight recording using the VR8905, you are offered a couple of extra options. You can extend or reduce the length of a recording by using arrow keys to change the end time; there's no need to record the following show to catch those extra innings. The onscreen prompt that appears when you hit the REC button also offers you the chance to change the tape speed (using the SP/SLP button) before confirming the recording.

When recording a program using Star-Sight, you can still watch a show on another channel by pressing the TV/VCR button (but not if you have a cable box—unless you add an A/B switch and want to watch an unscrambled channel.) Either way, you will not receive the StarSight data on the channel you are now watching.

You don't have to subscribe to StarSight to be able to record programs on the VR8905. You can still record the old-fashioned way, although if a schedule conflict appears, the StarSight programming will take precedence. A nice feature of the VCR's timer programming screen is its calendar display. The four arrow keys are used to highlight the right date (and you're much less likely to input the wrong date when you're actually looking at a calendar). The arrow keys are also used to highlight the day of the week for one-time

recordings, or the "Mon-Fri" icon for recording at the same time each week day.

Even though many of the features offered by the VCR are not needed when StarSight is activated, it's nice to know they are available. For instance, on-screen programming makes it easy to set the time and date manually, although you won't have to do so if you subscribe to StarSight, which keeps the time and date current automatically, even taking into account Daylight Savings. (Actually, you won't have to manually set the time and date even if you don't subscribe to StarSight, because the VCR has its own auto-set clock feature.) Similarly, the VR8905 provides its own timer recording list—a nice feature that you're not likely to use if you do all your timer recording via StarSight. The VCR also allows you to use on-screen menus to select antenna or cable input; program it to control your cable decoder box; and add or delete channels.

It is a pleasure to use the VR8905 to watch video tapes. Playback quality is excellent, and the picture is smooth and clear. Even in still/pause mode, the picture remains steady and undistorted, with any blurring or jitters easily corrected using the manual tracking buttons.

The VR8905 also offers a host of convenient search and playback options. The FF and REW buttons can be used in either the stop or the play mode. If you hold them down while in stop mode, you can see the high-speed picture search on screen. If you hold them down while in play mode, the VCR goes into "jet search," in which the searching speed is increased nine times for tapes recorded at SP speed and 27 times for tapes recorded at SLP speed.

The jog dial/shuttle ring on the VCR's front panel and the pseudo-jog/shuttle (it's



## World's quietest and most effective air purification system finally available to the public!

Breakthrough air purification system uses negative ions to actively remove contaminants better than any other filter and operate in total silence.

by Vicky S. Hindelang

o you have a problem with the air in your home? Is it musty and stale? Do you sneeze the second you walk in the

door? Are you bothered by tobacco smoke, dust, dander or odors? Trust me...you are not alone.

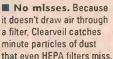
But, because you don't want a bulky, noisy air filter, you just live with the problem. A remarkable new product is now available that ends this compromise: Clearveil 250's compact design rids your home of airborne contaminants and operates in total silence.

#### Proven technology.

Clearveil 250, a fanless electronic air purifier, uses patented microprocessorcontrolled ionization and collection technology for contaminate removal. This method has been proven superior to other air filters, including High Efficiency Particulate Arresting (HEPA) filters. Clearveil is Japan's market leader in air purification devices, selling over 350,000 units since 1988.

The best method. In the past, the HEPA filter was considered to be the most HECLEARVEIL ADVANTAGE

No noise. Because it doesn't rely on a fan, Clearveil operates in perfect silence, 24 hours a day.



No mess. Clearveil uses a positively-charged collection sheet to draw the negative ions back into the unit once they have collected dust.

After 168 hours of use, the Clearveil filter (A) has collected much more dust than the HEPA filter (B).

> Clearveil releases negative lons.

The negative lons combine with positively-charged dust particles and

Then a collection plate with a positive charge attracts those negatively charged units, your air and home.

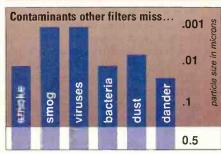
form a negativelycharged unit. removing them from

day long. And since it only uses about four watts of electricity, you can! One Clearveil unit, running 24 hours a day, will only cost about \$4 a year! Just one Clearveil unit will purify a 250-square-

foot area. Additional units can be purchased to purify the air in larger homes or office buildings.

The success of Clearveil ... is directly attributed to the design of a sleek, silent unit that removes smoke, microbacteria, dust and viruses while replenishing negative ions to levels found in clean, mountain air."

-Gary Jones, Marketing Director, Clearveil Corp.



You'll feel healthier.

Negative ions do more than just remove the harmful contaminants from the air that you breathe. They can actually improve your environment, making it healthier and more envigorating. Studies have shown these ions can help increase alertness and ease tension.

**HEPA** filters are rated to remove contaminants as small as .3 micron. But many contaminants, including dander, smoke and viruses, consist of smaller particles. Clearveil's superior collection system will remove particles as small as .001 micron.

Try it risk-free. Clearveil is backed by Comtrad's exclusive risk-free home trial. Try it, and if you're not totally satisfied, return it within 30 days for a full refund, "No Questions Asked." It also comes with a one-year manufacturer's limited warranty. Most orders are processed within 72 hours and shipped UPS.

Guaranteed performance. We're so sure you'll love what Clearveil does for your environment that for a limited time we're offering it at the special introductory price





of \$199. We guarantee that you'll notice a difference in the air you breathe. We also guarantee that Clearveil will operate in total silence. If you don't agree, return it for a full refund, "No Ouestions Asked."

Clearveil is so compact you can put it just about anywhere!

Clearveil 250... \$199 \$16 S&H Replacement sheets (12) . . . ..... \$20 \$2 S&H For optimum results, replace the sheet once a month.

Please mention promotional code 891-PL-6636. For fastest service call toll-free 24 hours a day









To order by mail, send check or money order for the total amount including S&H (VA residents add 4.5% sales tax). Or charge it to your credit card by enclosing your account number and expiration date.

2820 Waterford Lake Drive, Suite 106 Midlothian, Virginia 23113

effective air purification method. But the tech-

nology behind Clearveil is significantly more advanced. Scientific studies have shown

Clearveil to be more effec-

tive in capturing a higher

percentage of even the

tain level of permeability

because they must allow air

to pass through them. This

means that small dust par-

ticles including bacteria,

viruses, smog and tobacco

smoke are also free to pass.

But Clearveil's non-per-

meable sheet doesn't allow

those particles to escape.

This makes a big difference

to anyone concerned with

Energy efficient. Because

Clearveil is so unobtrusive

you will want to run it all

pure, pollutant-free air.

HEPA filters have a cer-

smallest contaminants.

actually a four-way toggle) on the remote both allow one-touch playback at speeds ranging from still picture to plus or minus nine times normal play speed. Turning the front-panel jog dial clockwise (to advance the tape) or counterclockwise (to reverse) while in pause mode creates frame-byframe, slow-motion, or normal playback effects, depending upon how far the dial is moved. The front-panel shuttle ring is used during playback to change the speed. The right and left arrows on the remote-control shuttle also change the playback speed, and can be used for slow-motion viewing. The remote's up and down arrows duplicate the front-panel jog-dial's functions when in pause/still mode.

In playback mode, the up arrow doubles as a skip button, fast-forwarding through 30 seconds of recorded material per press (six presses fast forwards through three minutes) to skip past commercials—a valuable playback feature. The down arrow, when pressed during playback, either repeats the last five seconds of the tape (which comes in handy if you've overshot your mark with the skip button) or returns the tape to the 00:00:00 position and restarts playback from there. You can select either option using the VCR Function Menu.

The VR8905 offers the VHS Index Search System (VISS), which automatically inserts a mark on the videotape at the beginning of each recording session. Index marks can be located directly by pressing the INDEX button and inputting the number of the mark. If you don't know the number, the index scan and play function lets you fast forward or reverse the tape, searching out all the index marks. Each time a mark is found, the VCR goes into play mode for a few seconds. The index search is continued until the PLAY button is pressed.

If you tape a block of programming, you must record each show as a separate entity if you want an index mark inserted at its start. (That's not a problem, of course, if you use StarSight instead of traditional recording methods.) But even without the index marks, it's easy to locate a specific show within the recorded block using the VR8905's on-screen display.

Intended to help you monitor recordings, the display appears as a bar across the bottom of the screen. In it is found a counter showing time elapsed; the tape speed; and the "tape histogram," a graphical representation of the current position of the tape. A second press of the DISP button changes the display to show the time remaining.

Say you've recorded NBC's entire Thursday night lineup—beginning at 8 PM with "Mad About You" and ending at 11 PM, when "ER" is over—to watch without interruption over the weekend.

When you start to watch, you realize the first two shows are repeats. You can fast forward directly to "Seinfeld" by watching the counter to see when an hour has elapsed—no hit-or-miss blind searching. (The elapsed time also appears on the front-panel display, but that's hard to see from across the room.)

Several features facilitate editing and dubbing. The VR8905 offers front-panel jacks for connecting a camcorder or another VCR. And selecting the tape-dubbing mode from the VCR Function menu makes copying a tape from another VCR a one-step procedure: You simply press PLAY on the playback VCR and REC on the VR8905 at the same time. In dubbing mode, you can press the VR8905's P/STILL button to edit out unwanted material. The excellent picture quality in pause/still mode, and frame-by-frame capabilities of the jog/shuttle controls make it easy to do precise edits.

The VR8905 is an excellent recording, playback, and editing machine in its own right. With the addition of StarSight circuitry, it would make a welcome addition in any home video setup.

#### STARSIGHT WRAP-UP

StarSight is an idea whose time has clearly come. And StarSight Telecast has managed to bring that idea to fruition in a timely, attractive, intelligent manner.

The statistics speak for themselves: More than 59.3 million U.S. households subscribe to a cable system offering at least 30 channels and 7000 program choices each week. The numbers of channels and program choices just keep expanding. And while more than 75% of households own at least one VCR, more than 70% of all consumers still use their VCRs just to play back rented movies—they haven't learned to program their VCRs to record.

StarSight promised an interactive product that would make television viewing and recording easier, and they delivered precisely as promised. It simplifies viewing choices, and makes recording a breeze. It requires virtually no effort on the part of the user, who never has to leave the couch once the unit is connected. And it is reasonably priced.

From a business standpoint, StarSight Telecast made some smart moves—beginning with patenting almost every aspect of the system, including one-touch recording, tuning to a show by title, pop-up menus, and pop-up show synopses. (In fact, DirecTv had to license some StarSight technologies for use in the DSS onscreen program guide and recording feature.) The fledgling company also managed to garner support—and financing—from many of the biggest names in the consumer-electronics, cable, and broad-

casting industries.

It has been projected that by 1998, thanks to licensing arrangements with consumer-electronics giants and major cable operators, StarSight will be actively reaching almost a quarter of all television-owning households in the U.S. After using StarSight, we think that estimate might be too conservative.

#### STAND-ALONE STARSIGHT

(Continued from page 15)

ule grid. And we're sure that the benefits of using StarSight multiplies in direct proportion to the number of channels received.

Interacting with the StarSight guides required very little effort on our part. The controls are largely intuitive, intelligently arranged and labeled, and backed up by on-screen prompts. We never found ourselves wondering which button to push to accomplish a certain task.

The StarSight CB1500 reduced some of the arguing between the "hunters" and the "gatherers" in our household. The hunters could flip through the channels more quickly and efficiently, the gatherers could continue watching their program as the hunters "browsed" through pop-up descriptions of the other channels offerings, and both factions enjoyed scanning through the grid and theme guides.

More important, StarSight gave us a sense of total control over our video environment. Control is sorely lacking in most American households, where up to 70% of viewers use their VCRs solely to watch rented movies, never having mastered the art of time-shifted recording. Although we don't have that problem, we must admit that, with StarSight, we never experienced that twinge of worry (Did I set it to start at 8:00 or 9:00?) that sometimes accompanies standard recording techniques. We also had the feeling, for the first time, that we knew exactly what our viewing choices were, and could make an informed decision about the best show to watch at any given time.



# This Is Radio PC Calling

RADIO ROCK-IT RDS. From ADS (Advanced Digital Systems) 13909 Bettencourt Street, Cerritos, CA 90703. Tel. 310-926-1928. Price: about \$199.

So you think you have a multimedia computer just because you have a CD-ROM drive and sound card? Well, think again. With *Radio Rock-It* installed, our multimedia PC is now equipped with yet another medium—a smart radio.

Like many workers these days, we spend a lot of time in front of our computers. Not only at the 9-to-5 day job, but in our home offices as well. To keep from going absolutely crazy, we normally have some music playing in the background whenever we're at our PC. Sometimes, it's a CD playing in our CD-ROM drive—that is, if we're not running any CD-ROM-based application. Usually, however, it's the radio. Now, it's Radio Rock-It, a new plug-in "smart radio" card from Advanced Digital Systems or ADS.

#### **RBDS TECHNOLOGY**

Just what is a smart radio? It's one that has support built in for the Radio Broadcast Data System (RBDS) standard. Although you might not have ever heard of RBDS, it is not really new. In Europe, a similar system called RDS has been used since the mid 1980s to provide such services as alerting car radios to broadcast traffic reports, or to assist in seeking stations by program format.

In the U.S., the RBDS standard was announced in January 1993 at the Consumer Electronics Show, sponsored by the Electronic Industries Association's Consumer Electronics Group (EIA/CEG). The standard was developed by the National Radio Systems Committee (NRSC), which includes representatives from the EIA and the National Association of Broadcasters (NAB). The service is broadcast on the 57-kHz subcarrier of an FM station's signal.

RBDS is seen as a benefit for broad-casters, manufacturers, retailers, and consumers. RBDS benefits broadcasters by allowing them to better identify themselves to listeners by displaying their call letters and logos on RBDS-equipped radios. For manufacturers and retailers, the new features should translate to improved sales as consumers upgrade their equipment. For consumers, RBDS means improved convenience—you never have to stop at a country station again as you search for top-40 hits when you're traveling out of town.



Up until now, RBDS has not become a common, well-known, or sought-after feature on new receivers. Home RBDS receivers are available from Denon and Onkyo, and mobile receivers are available from about a dozen manufacturers, though mostly only in European models or those at the high end of the product line. Radio Rock-It is the first such receiver available for the PC.

The number of stations broadcasting the RBDS information has grown steadily, and now numbers about 250 stations and translators across the country. (See the accompanying table for a list as provided to us by the EIA.)

Unfortunately, as became evident during our tests of Radio Rock-It, 250 stations is only a drop in the bucket. Although we live in a major metropolitan area, we were in the reception range of only five potential RBDS stations. That's somewhat surprising, considering that a station can acquire RBDS capability for as low as about \$2500

However, the number of RBDS stations will at least triple under a program underway by the EIA, which is planning to jumpstart the industry by spending up to \$1 million to equip 500 FM radio stations in the 25 largest metropolitan areas with RBDS capability. About 85 percent of the population will then be able to receive at least one RBDS station. Delco, Denon, and Pioneer are working with the EIA to fund the project, and other companies are expected to join the effort. Radio stations that receive the equipment will provide air time that will be used to run advertisements and educational messages to inform listeners about RBDS

RBDS allows a variety of information to be sent to compatible receivers. For exam-

ple, a station's call letters and logo or nickname could be sent, along with the program type or format. For network programming, the receivers could receive information to re-tune to stations broadcasting the same programming with better reception. Right now in the U.S., we would find the feature most valuable for listening to National Public Radio's "All Things Considered" daily news broadcast because many of NPR's affiliates are lowpowered educational stations, and it is easy to drive out of range of a broadcast. RBDS-equipped receivers would potentially be able to re-tune to a stronger station, or a station's translator, as you drove into its range. As more stations create regional and even national networks, travelers will be able to appreciate the retuning feature even more.

Another powerful feature of RBDS is that radios could be commanded to automatically tune to emergency broadcasts or even traffic reports. In-car CD and cassette players could be automatically muted so that traffic or emergency alerts could be heard. In addition, RBDS might be incorporated into the Emergency Broadcast System, which the FCC is currently in the process of updating. One of the potential benefits is that RBDS could allow an emergency broadcast to actually turn a radio on in the middle of the night to sound an alert about, for example, an approaching tornado.

Users could easily scan for programs by format type. The system supports 20 program types: Top 40, Jazz, Religious Talk, Soft Rock, Classical, News, R&B, Soft R&B, Nostalgia, Classic Rock, Oldies, Rock, Sports, Adult Hits, Country, Religious Music, Soft, Talk, Information, and Any Type. Broadcasters could send

information not only about their format, but about recording artists, song titles, or album titles.

Broadcasters could also potentially send clock-synchronization signals, paging information, or other data, or even advertisements to make RBDS more than pay for itself.

#### ID LOGIC

When RBDS was originally proposed, it had a couple of potential drawbacks. First, of course, is that an RBDS receiver would be useful only when a great majority of stations—if not all—encoded their signals with RBDS data. Second is the problem of AM broadcasters—RBDS, being an FM subcarrier, is not compatible with AM.

A solution to both problems, called ID Logic RDS, was developed by PRS Corporation. It was adopted as part of the RBDS standard in the U.S. ID Logic is basically a database of the more than 13,000 radio stations, both AM and FM in the U.S. and Canada. The database contains the call sign, frequency, format, and location of each.

In every market, radio stations change format, call signs, and sometimes even frequencies rather often. To combat that problem, ID Logic contains the ability to update its database. One station in each market must be available to supply that update information.

For ID Logic to work, you must have a way of telling the receiver where it is. The ID Logic database ROM contains a description of almost 7000 cities, so it should be easy to find one near you. In addition, it contains descriptions based on latitude and longitude. The updatable database RAM uses such information to supersede the data in its ROM.

The RBDS standard allows five updating modes that manufacturers of RBDS receivers can incorporate in their products. One potential mode would be to automatically update the receiver when it is turned off, but before going to sleep. It would then tune to the local station providing updates, and load the relevant data. The same procedure could be done at power up instead, or at a predetermined schedule time, or when a receiver entered a new territory. Manufacturers could also provide a manual update key. Of course, the data can update the AM band as well as the FM band. In operation, a user would not necessarily be aware of whether the information was originating from the tuned station or from the radio's database.

#### **RADIO ROCK-IT**

Radio Rock-It is the first RBDS receiver for the PC. Although it provided a glimpse of the power of RBDS, it also proved to be extremely frustrating because of a plethora of software bugs that plagued the first release. During our review, the software was being revised. We tested a couple of updates. Unfortunately, while they fixed some problems, they created others. Worse yet, the program consistently chewed up system resources for no apparent reason, leaving us with insufficient memory to complete basic tasks-seemingly regardless of how much memory we had installed in a machine, and regardless of whether we ran it on a 90-MHz Pentium or a 40-MHz 386. Normally, we would choose not to review an item that presented as many problems as Radio Rock-It did. However, we are covering it here because of the importance of RBDS technology, and because Radio Rock-It has tremendous potential-once ADS works out some of the bugs in its software.

The Radio Rock-It card is rather easy to install. The half-length card plugs into any slot in your PC. There is only one jumper on the board, which is used to select a range of port addresses. No interrupts or DMA settings are required. The jumper has only two possible settings; the installation software configures everything else.

The rear panel of the card has five input and output jacks: A mini phone jack is provided for antenna input. Stereo mini phone jacks are provided for processed stereo out, unprocessed line audio out, and line audio in jacks. A stereo mini phone

jack is also provided for RS232 data out.

A standard FM dipole "T" antenna, terminated in a mini phone jack, is provided with the card. For the most part, that antenna was useless. Because, by default, it had to be positioned only a few feet from the computer, it was easily swamped by spurious signals radiated from the PC, especially on the lower end of the FM band. (We tested the card in three mainstream computers. Although each emitted different levels of interference, the dipole antenna was unacceptable with each.)

An outdoor, roof-mounted antenna performed better, although we still have some complaints. First, we had to supply an Fto-mini phone jack adapter. One should have been included with the board. Second, using an outdoor antenna didn't completely eliminate interference. Some showed up during disk writes and some screen re-writes. It was audible on all but the strongest stations. On some frequencies, the interference was silent, but completely swamped the receiver. Of course, the inside of a computer case is an extremely hostile environment for a radio receiver. However, our experience leads us to believe that ADS could have done a better job of shielding the tuner.

The stereo-out jack feeds processed audio to your speakers. If you desire, the output of your sound card can be fed through the Radio Rock-It to take advan-



The main Radio Rock-It display—when it works—shows an abundance of information including the call sign, frequency, format, signal strength, and volume level. The station can also choose to send a 64-character message. Many receivers will show such messages as scrolling displays. As you can see here, the ADS attempt to break the message into two lines creates awkward word wraps, and the loss of characters.

# November 1995, Popular Electronics

#### U.S. RBDS RADIO STATIONS

U.S. RBDS RADIO STATIONS											
ALABAMA			INDIANA			KNPR-FM*	88.1	Scotty's Junction	PENNSYLVA	NIA	
WZYP-FM 104	4.3	Athens	WSHW-FM	99.7	Frankfort	KNPR-FM*	105.1	Searchlight	WRTI-FM*	97.1	Allentown/
WRJM-FM 93.		Geneva	WENS-FM	97.1	Indianapolis	KLUC-FM*	98.5	Las Vegas			Bethlehem
			WZPL-FM	99.5	Indianapolis	KFMS-FM	101.9	Las Vegas	WITF-FM	89.5	Harrisburg
ARIZONA KKFR-FM 92.	0	Dhanair	WITZ-FM	104.7 92.7	Jasper Kokomo	KWNR-FM KEYV-FM	95.5 93.1	Las Vegas Las Vegas	WRVV-FM WROZ-FM	97.3 101.3	Harrisburg Lancaster
KKFR-FM 92. KSLX-FM 100		Phoenix Scottsdale	WZWZ-FM WWKI-FM	100.5	Kokomo	KRRI-FM	105.5	Las Vegas Las Vegas	WDAS-FM	105.3	Philadelphia
KOLX-TWI TO	0.1	Ocottadaic	WMRI-FM	106.9	Marion	KOMP-FM	92.3	Las Vegas	WFLN-FM	95.7	Philadelphia
CALIFORNIA			WLEZ-FM	102.7	Terre Haute	KEDG-FM	103.5	Las Vegas	WHYY-FM	90.9	Philadelphia
KSIQ-FM 96.		Brawley	WXKE-FM	103.9	Ft. Wayne	KFBI-FM	107.5	Las Vegas	WIOQ-FM	102.1	Philadelphia
KLON-FM 88.		Long Beach	10144			KYRK-FM KLNR-FM*	97.1 91.7	Las Vegas Panaca	WMGK-FM WMMR-FM	102.9	Philadelphia Philadelphia
KKGO 10: KPCC-FM 89.		Los Angeles Los Angeles	IOWA KRVR-FM	106.5	Davenport	KTPH-FM*	91.7	Tonopah	WPLY-FM	100.3	Philadelphia
KTWV-FM 94.		Los Angeles	KMFG-FM	103.3	Des Moines	KEYV-FM*		Laughlin	WRTI-FM	90.1	Philadelphia
KCRW-FM 89.		Los Angeles	WMT-FM	96.5	Cedar Rapids			•	WUSL-FM	98.9	Philadelphia
KATM-FM 103		Modesto	KOEL-FM	92.3	Oelwein	WFPG-FM	96.9	Atlantia City	WWDB-FM	96.5	Philadelphia
KHOP-FM 104		Modesto	KU00-FM	103.9 101.5	Spirit Lake	WKDN-FM	106.9	Atlantic City Camden	WXPN-FM WXTU-FM	88.5 92.5	Philadelphia Philadelphia
KNPR-FM* 88. KSFM-FM 102		Ridgecrest Sacramento	KAYL-FM	101.5	Storm Lake	WBGO-FM	88.3	Newark	WDUQ-FM	90.5	Pittsburgh
KPBS-FM 89.		San Diego	LOUISIANA			WFME-FM	94.7	Newark	WRTI-FM*	97.7	Reading
KPLM-FM 106		Palm Springs	WGGZ-FM	98.1	Baton Rouge	WNNJ-FM	103.7	Newton			
KYXY-FM 96.		San Diego	KFXY-FM	96.7	Morgan City	WPAT-FM WADB-FM	93.1 95.9	Patterson Point Pleasant	RHODE ISLA		Decidence
KKHI-FM 95.		San Francisco	WLMG-FM	101.9 95.7	New Orleans New Orleans	WCHR-FM	94.5	Trenton	WWBB-FM WHJY-FM	101.5 94.1	Providence Providence
KDFC-FM 102 KEAR-FM 100		San Francisco San Francisco	WMYZ-FM KCIL-FM	107.5	Houma	WBSS-FM	97.3	Millville	441101-1141	34.1	11041001100
KECG-FM 88.		San Francisco	KMJJ-FM	100.1	Shreveport				TENNESSEE		
KALW-FM 91.		San Francisco			•	NEW MEXIC		Albuquagau	WYPL-FM	89.3	Memphis
KKSF-FM 103		San Francisco	MASSACHU			KKOB-FM KKSS-FM	93.3 97.3	Albuquerque Santa Fe	TEVAR		
KCBX-FM 90.	.1	San Luis Obispo		107.3 90.9	Boston Boston	KKOO-I WI	31.0	oania i c	TEXAS KEAN-FM	105.1	Abilene
COLORADO			WBUR-FM WGBH-FM	89.7	Boston	NEW YORK			KNLE-FM	88.1	Austin
KMUI-FM 100	0.3	Denver	WBCN-FM	104.1	Boston	WAMC-FM		Albany	KTTX-FM	106.1	Brenhane
KCFR-FM 90.		Denver	WMUX-FM	106.7	Boston	WGY-FM WZRQ-FM	99.5 102.3	Albany Albany	KTEX-FM	100.3	Brownsville
			WBOQ-FM	104.9	Gloucester	WSKG-FM	89.3	Elmira	KKYS-FM	104.7	Bryan
CONNECTICUT	4	Fairfield	WBCS-FM	96.9	Newton	WHTZ-FM	100.1	New York	KORA-FM KTEX-FM	98.3 106.9	Bryan Bryan
WSHU-FM 91. WPKT-FM 90.		Fairfield Hartford	MARYLANO	ı		WNEW-FM	102.7	New York	KAYD-FM	97.5	Beaumont
WHCN-FM 10		Hartford	WHFS-FM	99.1	Annapolis	WNYC-FM	93.9	New York	KQXY-FM	94.1	Beaumont
			WEAA-FM	88.9	Baltimore	WBEE-FM	92.5	Rochester	KYKR-FM	95.1	Beaumont
DISTRICT OF CO			WIYY-FM	97.9	Baltimore	NORTH CAL	ROLINA		KCBI-FM	90.9	Dallas
WAMU-FM 88		Washington	WXYV-FM	102.7	Baltimore	WUNC-FM	91.5	Chapel Hill	KERA-FM KBNA-FM	90.1 97.5	Dallas El Paso
WETA-FM 90. WDCU-FM 90.		Washington Washington	WETH-FM*	89.1	Hagerstown	WCXL-FM	104.1	Kill Devil Hills	KILT-FM	100.3	Houston
WGAY-FM 99		Washington	MICHIGAN			NORTH DA	KUTA		KUHF-FM	88.7	Houston
			WIOG-FM	102.5	Bay City	KSSS-FM	101.5	Bismark	KJMZ-FM	100.3	Irving
FLORIDA	_	De terre Desert	WLLZ-FM	98.7	Detroit	KDVL-FM	102.5	Devil's Lake	KOOI-FM KYKX-FM	106.5 104.5	Jacksonville Orange
WAPN-FM 91 WSFP-FM 90		Daytona Beach Ft. Myers	WKQI-FM WJLB-FM	95.5 97.9	Detroit Detroit	KFNW-FM	97.9	Fargo	KCRN-FM	93.9	San Angelo
WSFP-FM 90 WAOA-FM 10		Melbourne	WQRS-FM	105.1	Detroit	KNOX-FM	94.7	Grand Forks	KXTN-FM	107.5	San Antonio
WLRN-FM 90		Miami	WDBM-FM	88.9	East Lansing	OHIO			WACO-FM	99.9	Waco
WTMI-FM 93		Miami	WKAR-FM	90.5	East Lansing	WOUB-FM	91.3	Athens	UTAH		
WMFE-FM 90	).7 )5.9	Orlando	WLAV-FM WKLQ-FM	96.9 94.5	Grand Rapids Holland	WGUC-FM	90.9	Cincinnati	KSOS-FM	106.9	Ogden
WOCL-FM 10 WUFT-FM 89		Orlando Gainesville		107.7	Portage	WVXU-FM WWNK-FM	91.7 94.1	Cincinnati Cincinnati		92.1	Salt Lake City
WOWW-FM 10		Pensacola				WCLV-FM	95.5	Cleveland	KSOS-FM*	96.7	Salt Lake City
WFLZ-FM 93	3.3	Tampa	MINNESOT			WCPN-FM	90.3	Cleveland	KISN-FM	97.1	Salt Lake City
0500014			KBEM-FM KNOW-FM	88.5 91.1	Minneapolis St. Paul	WGAR-FM	99.5	Cleveland	KSOS-FM*	98.3	Utah County
GEORGIA WDMG-FM 99	1.5	Douglas	KSJN-FM	99.5	St. Paul	WENZ-FM WKSU-FM	107.9 89.7	Cleveland Cleveland	VIRGINIA		
WSTR-FM 94		Smyrna	KSTP-FM	94.5	Minneapolis	WLTF-FM	106.5	Cleveland	WLTY-FM*	95.7	Norfolk
WABE-FM 90		Atlanta	KTIS-FM	98.5	Minneapolis	WLVQ-FM	96.3	Columbus	WNVZ-FM	104.5	Norfolk
WCLK-FM 91		Atlanta	MICCOLLDI			WDFM-FM		Defiance	WESR-FM WKOC-FM	103.3 93.7	Onley Virginia Beach
WKLS-FM 96	0.1	Atlanta	MISSOURI KYYS-FM	102.1	Kansas City	WKRJ-FM*	91.5 90.7	New Philadelphia Toledo	WCDX-FM	92.7	Richmond
ILLINOIS			KITOTIM	102.1	italioas oity	WGLE-FM WKKO-FM	99.9	Toledo	***************************************		
	1.5	Carbondale	NEBRASKA			WGTE-FM	91.3	Toledo	WASHINGT		
WLRW-FM 94		Champaign	KESY-FM	104.5	Omaha	WKRW-FM		Wooster	KFAE-FM	89.1	Richland
WBEZ-FM 91		Chicago	MEVADA			WHIZ-FM	102.5	Zanesville	KISW-FM KUOW-FM	99.9 94.9	Seattle Seattle
WKKD-FM OR WXRT-FM 93		Chicago Chicago	<b>NEVADA</b> KKLZ-FM	96.3	Las Vegas	WOUZ-FM WGLE-FM	90.1 90.7	Zanesville Lima	KMPS-FM	94.1	Seattle
WLS-FM 94		Chicago	KNPR-FM	89.5	Las Vegas	WOLL-IN	30.1	LIIIIa	KVTI-FM	90.9	Seattle-Tacoma
WNUA-FM 95	5.5	Chicago	KNPR-FM*	88.7	Boulder City	OKLAHOM			KDRK-FM	93.7	Spokane
WNU-FM 90		DeKalb	KNPR-FM*	91.7	Beatty	KSYE-FM	91.5	Frederick	KEZE-FM KRPM-FM	105.7 106.1	Spokane Tacoma
WLLR-FM 10 WAAG-FM 94	)1.3 . 9	East Moines Galesburg	KOMP-FM KNPR-FM*	99.3 88.7	Henderson Indian Springs	KIRQ-FM	98.1	Lawton	LZTAT TAT-T TAT	100.1	iacoma
	)6.9	Peoria	KNPR-FM*		Laughlin	OREGON			WISCONSII		
WDBR-FM 10	3.7	Springfield	KNPR-FM*	88.7	Moapa Valley	KYTE-FM	102.7	Newport	WIZM-FM	93.3	LaCrosse
WGFA-FM 94	1.1	Watseka	KNPR-FM*	88.7	Pahrump	KOPB-FM	91.5	Portland	WERN-FM		Madison Milwaukee
WPGU-FM 10	)/,1	Urbana	KBUL-FM KNEV-FM	98.1 95.5	Reno Reno	KKRZ-FM KMCQ-FM	100.3 104.5	Portland The Dalles	WUWM-FM WMYX-FM		Milwaukee Milwaukee
*Translator			MINE A.LIAI	33.3	HOTO	I (WIOGET IVI	107.5	. no Danos	WMSE-FM		Milwaukee
Source: EIA											

tage of its five-band graphic equalizer and its built-in SRS (Sound Retrieval System) processing. If all sound is routed through the receiver, only one set of speakers is required.

The audio-out jacks send unprocessed stereo audio out to either your sound card or to another device such as a cassette deck for recording, while the line-in jack accepts input from a sound card or other external audio source for processing.

The RS-232 jack is provided for commercial uses of the card. It allows data to be sent to an external device such as a printer, or an electronic sign. The feature is not available without special software. However, ADS plans to enhance the software to provide such features as the control of multiple-disc CD players.

The software is installed in the traditional Windows style. The resulting program group contains three applications: Radio Rock-It, SoundStation, and ID Radio. The Radio Rock-It application provides a user interface to the tuner board that includes a radio control panel, an equalizer/enhancement module, and a CD-player controller. Each can be "turned off" so that it is not displayed. Optionally, a small "remote control" lets you control the system.

The main radio display looks like a sophisticated receiver. It has such buttons as MUTE, TUNING, SCAN, SEEK, BALANCE VOLUME, and a set of eight memory-preset buttons that can be used to store 16 stations in memory. They operate just as you would expect them to on a standard receiver. There are also a couple of buttons that you might not be familiar with.

First is PTY SEL, which selects the program type that you want to search for. Second is TA, which lets you search for traffic announcements, and, if you want, automatically record them to your hard disk.

Searching for program type is convenient. If you want, for example, to bypass all stations except for those that normally play classic rock, you can simply set the program type to CLAS ROCK. Press one of the SEEK keys, and the radio will stop at the next station up or down the dial that plays classic rock. Unfortunately, there is a room for error here-when an RBDS station doesn't send the right program type data, for example. For most of the stations in our area, that wasn't much of a problem. WNEW-FM rarely plays anything other than what fits into the ROCK program type. However, WNYC, another RBDS station, broadcasts a variety of programming. During the day, it's programming schedule is largely classical music, which is what showed up in our display. However, CLASSICAL also showed up during "Fresh Air," a show of interviews, or during the NPR newscasts.

Along with format, call sign, and logo, stations are free to transmit up to 32 characters. WNYC, for example, sends: WNYC-FM NEW YORK PUBLIC RADIO CLASSICAL MUSIC AND NPR NEWS. At least that's what we assume that the station was sending. The software didn't quite get it right, and an awkward line break repeated some letters, and dropped others.

The SoundStation application is designed to control the mixing levels of the sound devices in your PC, and also to control the CD player. Although some users will undoubtedly find it useful, others who have become familiar with their existing audio mixer will probably want to simply ignore SoundStation.

The third application, ID Radio, not only controls the ADS tuner module, but also demonstrates the power of the ID Logic portion of the RBDS standard. In fact, the software contains a complete database of all AM and FM stations in the U.S. and Canada. As mentioned earlier, ID Logic works for both AM and FM stations. However, when ID Radio is switched to the AM simulation mode, the tuner board is silenced.

The first task is to set your home location by choosing your state or province, and the closest city. (That is similar to what should be done with the Radio Rock-It software, except that in this application, it works.)

In the FM mode, the software works to control the Radio Rock-It board completely. You can tune a frequency directly from a normally hidden keyboard (something that the Radio Rock-It software doesn't allow), tune up and down one step at a time or scan through the band. You can scan by format, and even search for a station by call sign. Once you find that location, you can instantly "skip" there to find other stations in that location.

Okay, most people probably don't have any use for that. But readers of Popular Electronics probably do. Every summer, when the door to FM skip opens up, it is possible to receive stations from hundreds of miles away. From our location on Long Island, NY, we've received stations from as far away as Virginia and Florida. Because those "doorways" normally open up to a particular area at any given time, we could use the travel feature of the ID Logic receiver to scan through the band and log other stations that might be receivable here.

The ID Logic receiver also lets you probe some of the technical areas of the ID Logic technology. For example, by clicking on the dot of the "i" in the ID Logic logo, you can get information about the grid in which your city is located. For geographical reference, the continent is divided into a matrix of rectangles of ½ degree latitude by ½ degree longitude.

That grid location tailors the database to determine which stations will be displayed at any given location.

Here is where we found ID Logic to be something less than perfect. From our Long Island location, we could tune into a station and be presented with the wrong call letters. By setting the "tuning sensitivity" to DX or DX<sup>2</sup>, we could be presented with a variety of choices, of which we could select one. For example, we often listen to WKCR, 89.9 MHz, which originates from Columbia University and offers an eclectic programming lineup (called "variety" by ID Logic) that includes perhaps the nation's finest jazz programming.

Based on our location, the station that ID Logic thought we should receive was WWEB, from Wallingford, Connecticut—a station we've never received. Only in the DX<sup>2</sup> setting did we get other choices: WQTQ in Hartford, WRLI in South Hampton, Long Island, WSUF in Noyack, Long Island, and, finally, WKCR in New York. From our real-world experience, Grid 5052 needs a little fine tuning to correspond to actual reception conditions.

If the previous example was an isolated case, we wouldn't mention it. But once we moved outside the power-house stations, identification became a little too much of a hit-or-miss situation for our tastes. Of course, as more stations incorporate RBDS subcarriers to their signals, the potential for errors will decrease, and ID Logic will do what it was intended to excel at: filling in the gaps.

On the other hand, we were impressed by the great database of station data made available by ID logic. Readers with Internet access who have an interest in such data might want to browse the home page of PRS Corporation, the company responsible for ID Logic. The URL is: http://www.hk.net/prs

The one big drawback of the ID Logic receiver is that the data is static—unless you manually edit it. The Radio Rock-It software is supposed to combine the benefits of ID Logic with the automatic updating made possible by RBDS. Perhaps by the time you read this, ADS will have worked out the problems with the software supplied with the tuner. We hope so.

We were impressed enough with the ADS Radio Rock-It package to consider it worthy of coverage despite its numerous bugs. Although the package was apparently rushed to market without adequate testing, we know that the company is hard at work trying to get things patched up. However, if we bought the unit (an evaluation sample was provided to us) we would definitely have sent it back for a refund. If you buy Radio Rock-It, make sure that you have that option.

# November 1995, Popular Electronics

# MULTIMEDIA **WATCH**

By Marc Spiwak

#### **A Game With A Mission**


ne of the nice things about multimedia is that it can take you away from your office, away from your PC, and off to distant places. It does that through realistic animation, sound effects, and more. It's true that video games in general have always tried to simulate different experiences. For example, flight simulators have allowed game players to "take flight" for years. And driving games have turned plenty

you get to try again. Shooting games have come a long way from the old hit-the-clown-in-theface-with-water setups. To-

it's not such a big deal and

day games such as Doom and other similar titles put the player in the center of the action with excellent (or, depending on your point of view, disgusting!) graphics and realistic killing noises. Those games simply could not be without the power of today's PCs; you need a fairly powerful CPU to run the games at optimum speed.

Games don't have to be high-tech to be fun. The old Pong game certainly was entertaining for its time, even though there were no fancy graphics. And action games hold their own as long as they deliver fast action. You don't need ultra-realistic graphics in a fast-moving game because the action distracts the player's attention from the screen details. Driving games can be fun as long as there's a fast-moving black line to follow and some screeching noises here and there.



ECO East Africa transports players thousands of miles around the world to preserve wildlife on the brink of destruction.

of kids into skilled race-car drivers well before they could ever drive a real car. Outer space isn't even off limits to PC users.

Shoot-em-up games have been around since the advent of arcades. Those games let someone handle a "weapon" without putting themselves or anyone else in danger. Also, if you should end up getting "killed" instead of the creature you were shooting at,

#### **ANOTHER LAND**

While action games can be fun without fancy graphics, a game that purports to take one to another land had better do a good job of simulating that land, especially if fast-moving screen action is not a priority. What's interesting is that a game intended to immerse a player in realtime video or animation re-

quires a lot more computing horsepower than does a game with high-speed action and lowresolution graphics.

Take, for example, ECO East Africa from M Publishing. That game transports players thousands of miles around the world to East Africa, where the mission is to preserve wildlife on the brink of destruction. While the game does not require what would today be considered a state-of-the-art machine; it does require a minimum of a 486/25 or better, 4 megabytes of RAM, and 256-color VGA graphics.

FCO East Africa is an environmental-simulation CD-ROM that produces realistic images of East Africa. Players experience how beautiful and fragile life can be in a wildlife preserve. The game starts with the player arriving in a fictional game park called Ethemba, which is modeled after the Serenaetti in East

Players can choose the tourist mode where they can simply view Ethemba's beautiful grasslands, mountain ranges, animals, and more, and see how changing seasons and food supplies affect the wildlife. Someone who wants to do more for the wildlife can choose to play in the game-warden mode, where they must actively manage the park.

The game warden has important decisions to make, and his own back to watch as well. One imme-

diately learns that the previous warden was killed by poachers who have also dangerously depleted the animal population. With limited financial resources. the warden must hire park personnel; make improvements; and purchase food, weapons, and other necessities. Changing seasons bring poachers, government interference, and unpredictable weather. Those factors make it difficult to balance Ethemba's delicate ecosystem.

The warden is given an 8page journal, in which travel, budget, staff, supplies, park improvements, and population must be documented. A running count of animals and tourists is also kept in the journal. The warden makes decisions based on information from newspapers, radio transmissions. letters, and the previous warden's diary.

The game combines elements of photography and hand-drawn animation to create 12 species of animals and their habitats. Also seen are lightning storms, sunsets, star-filled nights, and sunrises. Authentic African music featuring the Nigerian Talking Drum Ensemble completes the picture of East Africa.

The more money the warden can raise by increasing global awareness of Ethemba, the easier it is to contain poachers, build improvements, and keep everyone happy. But funds can dry up quickly. The warden is doing a good job when animals start to appear in the park. Even if animals do return, however, poachers can come in and ruin your day and the park. The warden's job is not an easy one.

ECO East Africa has a street price of about \$45. That's a lot less than what a real safari trip through Af-



Enjoy a game of golf almost anywhere in the world with one of Access Software's ultra-realistic, computer golf-simulation games.

rica costs. If you'd like to see East Africa, and maybe even try your hand at saving the wildlife there, then I urge you to visit ECO East Africa today,

#### **LET'S PLAY GOLF**

Speaking of travel, let's go off somewhere and play golf. The question is, where would you like to play? Access Software is big into golf-simulation games with its Links 386 CD game in particular. Links does an excellent job of simulating the golfing experience by letting players play on two different courses: Harbour Town Golf Links on Hilton Head Island, South Carolina, and Banff Springs Resort Course in Alberta. Canada, It's almost as though you were watching golf on television, except that you're the guy swinging the club.

Links 386 CD features a digital sound track that includes music and commentary. The talents of comedian Bobcat Goldthwait are heard as your personal golf caddie; there are two soundtracks to choose from depending on how much ridicule you can stand—or deserve.

The best thing about the

CD-ROM version of the game, though, is the simulated aerial fly-by's of each course. The fly-by's are each over 200 megabytes in size, so they only fit on the CD. Fly-by's are at an altitude of about 50 feet and give "helicopter views" of the courses. All for only \$49.95.

Another nice thing about the Links line of computer golf games is that you can buy new courses to play on when you get tired of Harbour Town Golf Links and Banff Springs Resort Course or just want to try some fresh ground. The add-on courses are being released on CD-ROM now, and each CD includes a fly-by of the course. Devil's Island Fantasy Course rises from crystal blue waters in the middle of the Bermuda Triangle. It's a tough course but the scenery makes it all worthwhile. Prairie Dunes Country Club duplicates the actual course in Hutchinson, Kansas, which is ranked among the top 20 golf courses in America. The add-on courses are \$29.95 each.

#### **NEW STUFF**

Let's continue on our topic of sports as we check out this month's line-up of the

#### **VENDOR INFORMATION**

Access Sof-ware 4910 W. Amelia Earhart Drive Salt Lake City, UT 84116 CIRCLÉ 60 ON FREE INFORMATION CARD

**Edmark Corporation** 6727 185th Ave. NE. PO Box 3218 Redmond, WA 98073 CIRCLE 61 ON FREE INFORMATION CARD

**Hearst Business Publishing** 645 Stewart Avenue Garden City, NY 11530 CIRCLE 62 ON FREE INFORMATION CARD

**IVI Publishing** 7500 Flying Cloud Drive Minneapolis, MN 55344 **CIRCLE 63 ON FREE** INFORMATION CARD

**Microsoft Corporation** One Redmond Way Redmond, WA 98052 **CIRCLE 64 ON FREE** INFORMATION CARD

**MySoftware Company** 1259 El Camino Real Suite 167 Menlo Park, CA 94025 **CIRCLE 65 ON FREE** INFORMATION CARD

Stormfront Studios 4000 Civic Center Drive Suite 450 San Rafael, CA 94903 CIRCLE 66 ON FREE INFORMATION CARD

new and interesting. Baseball fans will want to check out Stormfront Studios' Tony La Russa Baseball 3 on CD-ROM. The disc integrates high-resolution graphics, 3D models, photographs, digitized speech, music, video, and, of course, baseball. The game features TV-style graphics and accurate representations of all 28 majorleague stadiums, which have been rendered from 3D models. With digitized play-by-play commentary. this is very close to real baseball, and you'll never get rained out. Tony La Russa Baseball 3 is priced at \$59.95.

Geared toward children (Continued on page 90)

#### WHEN YOU Electronics Book Club

VALUES TO \$201.80

### The leading source of information for electronics hobbyists for over 30 years!



0376514-XX \$44.95 Counts as 2/Hardcover



4199P \$17.95



0156778 \$44.95 Hardcover



41129 \$34.95 Hardcover




3258P \$19.95



4139P \$16.95

McGraw-HIII CIRCUIT ENCYCLOPEDIA & Troubleshooting Guide,



2880P \$15.95



0487375 \$24.95



0376034-XX \$59.50



4491P \$24.95



4394P-XX \$27.95 Counts as 2



3795P \$19.95



0673764-XX \$54.95 Counts as 2/Hardcover



3627P \$19.95



0156751 \$55.00



036432X \$27.95



0156700 \$24.95




4227P \$15.95



3700H \$36.95 Hardcaver



3711P \$19.95



0708223-XX \$44.95 Counts as 2/Hardcover



0404348-XX \$49.50 Caunts as 2/Hardcover

As a member of the ELECTRONICS BOOK CLUB... you'll enjoy receiving Club bulletins every 3-4 weeks containing exciting offers on the latest books in the field at savings of up to 50% off the regular publishers' prices. If you want the Main Selection, do nothing and it will be shipped automatically. If you want another book, or no book at all, simply return the reply form to us by the date specified. You'll have at least 10 days to decide. If you ever receive a book you don't want due to late delivery of the bulletin, you can return it at our expense. Your only obligation is to purchase 3 more books during the next 12 months, after which you may cancel your membership at any time. And you'll be delibed between the support of the supp

A shipping/handling charge and sales tax will be added to all orders. All books are softcover unless otherwise noted. If you select a book that counts as 2 choices, write the book number in one box and XX in the next. (Publishers' Prices Shown) @1995 EBC

PE 1 195

November 1995, Popular Electronics

# **NET WATCH**

dium for that transfer.

Now, what few people

the Net has been hyped in

know is that even though

the press only recently, it

actually has been around

for quite a while. It all start-

By Dan Karagiannis

# A World of Information

elcome to a new monthly column! From this issue on, Popular Electronics will be bringing you information on some of the hottest sites (both electronics-related and general-interest) on the Internet, and what the best ways to get to them are. If you're connected to the "Net" and have access to the World-Wide Web, get ready for some fun. If you're not online yet, what are you waiting for? (Check out the "Investigating the Internet" article, found elsewhere in this issue, if you need some

ed in the late 1960s as a government networking experiment to link together military and university computers. The tiny network that resulted in 1972 was called ARPAnet, and consisted of approximately 50 computers when it was functional. (For a closer look at the history of the Internet, see the "Investigating the Internet" article.) Several developmental steps later, the Internet has become a network of networks, connecting millions of computers/servers, with about 30-million users log-

ternet?
Perhaps a better question would be "what aren't they accomplishing?" The Internet grows in leaps and bounds each day, and more and more types of transactions are being performed there. People shop, do research, play games, and even meet each other on the Net.

ging in around the world

through providers. But what

are all those machines and

their users accomplishing

when connected to the in-

So, as you might imagine, as a result of the world being brought together online, there's bound to be something of interest for everyone on the Net, including hobbyists. Let's get to some of those goodies.

#### **ELECTRONICS SITES**

One of the greatest things about the internet is

all the free stuff you can download. This month, we'll take a look at a couple of places on the Web where electronics enthusiasts can find both useful software and data.

Note: Those who wish to visit the Web sites described in this column each month can look at the "Hot Links" box for URL (Uniform Resource Locator) addresses. Just enter the URL of a site you'd like to visit in the URL command line in your Web browser and you're on your way.

First up is Ivex Design International's Web site: Ivex is the company that manufactures the popular WinBoard PCB Layout and WinDraft Schematic Capture software. The Ivex site was created to give its customers a way to access information about new products and software revisions (including bug fixes), but best of all, it also provides an FTP (File Transfer Protocol) link for downloading shareware versions of the programs just mentioned. Those are fully functional versions with a 100 pin/pad limitation. (Unlimited versions of the software are available for a registration fee; more information on registration is available at the site as well.)

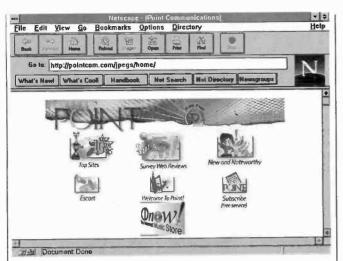
What I also liked about the Ivex site was the fact that they provide links to some of their competitor's Web sites. Even though there were only a couple of other links at the time of this writing, Ivex claims that they will add any that they are made aware of. That way, cybernauts can see what electronics-design software



The Search feature of the Harris Semiconductor home page lets you find data sheets for that elusive part you've been looking for.

tips on getting onto the Net.)

But what is the Internet? We've all been hearing more and more about it lately. Within the past year, a (literally) virtual revolution has swept the globe. Each day, more and more computer users are entering the world of cyberspace to find and exchange information on a variety of topics ranging from astrology to zoology. The Net is the me-



Point Communications has found a way to make surfing the Net easy for the beginner. Read some reviews of sites or let them take you by the hand on a tour of the Web.

they like for themselves, without having to spend time searching for other vendors.

If you want another place to go for software links, try the Electronic Design Software page. You can download such programs as PADS Logic and PADS PCB, as well as link to other sites for math software. Let's face it, no hobbyist likes doing electronics math!

So, let's say you want to use the software just mentioned to design a project. In keeping with the spirit of electronic design, flipping through piles of paper data books to find information on a particular semiconductor is simply not acceptable. Wouldn't it be much easier to be able to enter a part number and get a manufacturer's data sheet on your computer's screen?

Now you can, without using expensive CD-ROMs that must be updated (for even more money) at least once a year. Just visit the Harris Semiconductor site on the Web. It has the best search engine that I've found so far for ICs and other semiconductors.

The Harris Semiconductor Search feature works like this: Just enter a part number, like "4093," and you'll be presented with information on which Harris part matches up. You'll also be presented with a link to a downloadable Adobe Acrobat file of the actual data sheets from the Harrls book containing the part. Information on all parts might not be available, but you should be able to solve most design problems with the information you find here.

Speaking of problems, if you don't have Acrobat you obviously can't view the data sheets. Well, no need to worry, you can download a shareware version using a link at that site as well.

Once you have selected a part according to its description on your computer screen, you'll most likely want to buy the actual unit itself. The Harris page makes that easy, too. Just click on the Contact Us button on the screen and you'll be presented with a few options for getting in touch with the company (including, of course, e-mail).

Just be warned, you might find yourself spending some time at that site. There really is a lot of useful

information there to aid in electronic design, including a Design Support link that lets you access application notes, tech briefs, design software, and even a lexicon or compendium of electronics-related terms and their definitions.

#### **HOT SITES**

First up in our coverage of non-electronics oriented sites is the Point Communications page. Actually, it's a site that helps you find other sites. By logging on, you can see what the most popular Web pages are, read reviews of them, and even read what their Point

good links and clips? Is the information accurate and complete?

The second factor is Presentation. Is the page attractive, colorful, and easy to use? "Does it lead visitors through the information nicely? Does it use multiple media? Is it unique?"

Finally, pages are rated on Experience. In fact, this is what Point considers to be its key rating. Is the page fun? Is it worth the time spent on line? "All things considered, does the site deliver the goods?"

Also, if you enter the Point Escort home area, you can



The Sci-Fi Channel's Dominion site will link you to a world of information dealing with almost every techie's favorite type of fiction.

Survey ratings are on a scale of 0 to 50 (those ratings are compiled from surveys that you can participate in).

According to Point Communications, "a score of 50 would indicate perfection, but it's really only a theoretical score; we don't expect anyone to score 50 unless God Himself starts up a Web site. And He's probably having trouble getting phone lines installed."

The 0 to 50 scale applies to three areas: The first is Content—"just how broad, deep, and thorough is the information?" Does it have


take a guided tour of the Web, from one great site to another. And if you stray too far away, there is a "safety line" that will allow you to quickly get back to Point's home page. "Newbies," or those new to the Internet, should definitely visit this site to get a feel for Web surfing. There's also information and downloadable software that can help you develop your own Web page.

Now, let's look at something a bit different. For fans of science fiction, fantasy, and horror, the Dominion,

(Continued on page 89)



# Extech Indoor/ Outdoor Temperature Alarm



It warns you when the temperature is not just right.

ffer the time and date, the one thing everyone always wants to know is the temperature. But taking temperature readings one step further, wouldn't it be great if an alarm could sound when the temperature is not exactly where you would like it to be?

That's exactly what Extech's *Model* 401012 indoor/outdoor temperature alarm does. It's a solid-state, dual-display thermometer with a programmable alarm that can work in four modes. The device costs only \$19.

The unit has a built-in indoor temperature sensor, and another sensor on a 10-foot cable that can be placed outdoors or wherever else you need to know the temperature. A large 1.5-inch LCD normally displays the two temperatures, which can range from -58 to +158 degrees Fahrenheit (Extech also offers a unit that displays temperature in degrees Celsius). The unit is powered from a single "AAA" battery, supplied, that can last up to two years depending on how often the alarm is used. The correct temperature is factory calibrated.

The indoor/outdoor thermometer measures only about 3 by 3 inches, and is only slightly thicker than the "AAA" battery that powers it. A snapdown stand on the back of the unit allows it to rest at a comfortable viewing angle on any flat surface. Also included is a mounting plate that has double-sided tape already attached to it and holes for two screws. The plate can be mounted permanently on any vertical surface with the tape or screws. You can then either hang the thermometer on the plate or take it with you wherever you go.

**Temperature Alert.** Four buttons and one switch located out on the right side of the unit are used to set the temperature alarm. The alarm works for the outdoor sensor only. That probe's 10-foot cable should be long enough for most applications, but readers of this magazine should have no trouble lengthening the two-conductor cable, if necessary (just make sure the splice is made waterproof).

The switch sets the unit into the program mode. An ALERT SELECT pushbutton scrolls through four alarm modes, Any

alarm point can be set anywhere within the thermometer's full range (-58 to +158 degrees F). Two of the alarm modes have one-point settings. The "High-Temp Alert" mode sounds an alarm and flashes two LEDs for five seconds every minute if the temperature of the outdoor probe rises above a preset temperature. The "Low-Temp Alert" mode sounds the alarm when the temperature falls below a user-set point.

The other two alarm modes have two-point settings. The "Inside-Temp Alert" mode sounds the alarm when the temperature falls within any two temperature points set by the user. The "Outside-Temp Alert" mode sounds the alarm when the temperature falls outside a two-point range. The unit retains the most recently entered settings whenever it is turned off.

**Good For A Project.** Readers often call and write asking us how to turn some device on and off according to temperature. The indoor/outdoor temperature alarm is a good starting point for those projects. And at a price of only \$19, you won't be afraid to

Although the unit does not have any kind of output jack to control external devices, it does open up quite easily by removing only four screws. Inside, a piezoelectric disc buzzer is connected to a small PC board with wire leads. The transistors that drive the transducer are also easily accessible. It would be very easy to connect another circuit to the alarm output.

It would be up to the builder to devise a circuit that could convert the 5-second series of pulses that drive the thermometer's buzzer into a signal that could activate a relay or solid-state driver. The relay could power some other device, the most logical being heating, cooling, or ventilation equipment. In effect, the thermometer could be used as a thermostat. We know that this is easy work for a lot of our readers. Those kinds of applications came to mind when we learned of this device.

Those applications aside, the inexpensive digital thermometer is a neat gadget to have on hand. The outdoor-probe lead is thin enough to allow a window to close over it for a quick and permanent enough installation. However It is a good idea to protect the probe lead with some kind of sleeving or tape if that's how it will be installed.

The thermometer's most basic use will be to satisfy general curiosity about temperature and weather conditions. But other concerns might be in a baby's room, where you would certainly want to know when the temperature is not between, say, 65 and 75 degrees. Or perhaps you're concerned about the temperature in your attic, where you would like to turn an exhaust fan on when the temperature exceeds 120 degrees.

In a crawl space one might be concerned about pipes freezing. Many people have to heat crawl spaces to prevent that. The heat is a small price to pay to not have to deal with frozen pipes, but why heat the pipes unless it's necessary. The temperature alarm can indicate when it's time to turn on the heat.

A greenhouse is another place where temperature is critical. If you have an outdoor greenhouse, the unit provides an easy way to monitor its temperature. You don't even have to

monitor it when you can be warned that the temperature is not right.

Perhaps there's a classic car in your garage that you don't want to expose to temperatures below 50 degrees. On camping trips you might want to be warned when the temperature in the tent falls below 30 degrees. As you can see, possible applications for the device are almost limitless.

We're sure that a lot of people will find the indoor/outdoor temperature alarm to be useful. And at a price of only \$19, it's a good thing to buy now and keep around for when you really need it. It also might make a great starting point for that next big project.

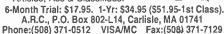
For more information on the Extech Model 401012 indoor/outdoor temperature alarm, contact the manufacturer directly at the address given in the box below, or circle no. 119 on the Free Information Card.

#### **VENDOR INFORMATION**


Extech Instruments Corporation 335 Bear Hill Road Waltham, MA 02154

## ANTIQUE RADIO CLASSIFIED Free Sample!

Antique Radio's Largest Circulation Monthly. Articles, Ads & Classifieds.



Cable Test
Orders only Aids Information
1-800-452-7090 Aids (310)902-0841
Test Chips that fully activate Jerrold, Tocom, Zenith,
SA, Pioneer and more. Easy Quick-Board installation!
Prices from \$5 to \$49,95 ca. C&C SPECIALTES
1 Year Warnuty!
No C. Siles Not for use in cable on owned equip. For use or requir caly.



## Get your copy of the CRYSTAL SET HANDBOOK



Go back to antiquity and build the radios that your grandfather built. Build the "Quaker Oats" type rig, wind coils that work and make it look like the 1920's! Only \$10.95 plus \$4.00 for shipping and handling. Claggik Inc., P.O. Box 4099, Farmingdale, NY 11735. USA Funds ONLY! USA and Canada—no foreign orders. Allow 6-8 weeks for delivery. MAO1

# ELECTRONIC COMPONENTS

Whether you order 1 part or all 54,123...MOUSER stocks and...ships same day!!

CALL... (800) 992-9943



for your FREE CATALOG

958 North Main St. Mansfield, TX 76063

#### **MOUSER** ELECTRONICS

Sales & Stocking Locations Nationwide

CIRCLE 174 ON FREE INFORMATION CARD

## Earn \$1000

A Week While You Learn High Paying VCR Repair.

Earn While You Learn . . . Secrets Revealed . . .



Check VCR

or another

Train at Home

If you are able to work with small hand tools and possess average mechanical ability, you could earn top dollar part time or full

time. Our learn by doing method teaches you how to work on VCR's without boring unnecessary electronic basics.

For Free Information Package Send Coupon to:
Foley-Belsaw Institute, 6301 Equitable Road,
Kansas City, MO 64120

Charle MOR (Check One Box Only)

VCR Repair, Dept. 62393

High Paying	Computer Repair, Dept. 64290
Career	TV/Satellite Dish, Dept. 31169
Field	Advance VCR Repair, Dept. 65054
	Camcorder Repair, Dept. 66064
REP 2 UM	Fax Repair, Dept. 67064
HELISHU	Printer Repair, Dept. 68063
	=
Since 1926	Computer Programming, Dept. 635117
Since 1925 Name	Computer Programming, Dept. 635117
	Computer Programming, Dept. 635117
Name	Computer Programming, Dept. 635117

CIRCLE 172 ON FREE INFORMATION CARD

Zip

31

# PRODUCT TEST REPORTS

By Stephen A. Booth

### NEC MultiSync XV17 Computer Monitor

hough it is well-known for its desktop and portable computers, NEC Technologies doesn't nearly have the brand-recognition of Panasonic, Sony, Thomson, Zenith, or other names in the video-display business. That's despite the fact that NEC has been building broadcast and data-grade monitors for quite a long time. The company tried to parlay that expertise to gain entry into the U.S. consumer market a decade ago, and briefly marketed high-end video gear here before limiting its offerings to PC monitors. Judging by

in the specmanship and jargon of multimedia computers, but no matter what's under the hood, the component you'll confront day in and day out is the display monitor. A high-quality display won't necessarily increase your satisfaction with the PC—at least not consciously. But a poor monitor will surely detract from the experience, even if subconsciously.

Many computers come with a monitor of the same brand, usually a 14- or 15-inch model, but you almost always have the option to buy a monitor of your choosing. One popular option is to step up to a larger unit.

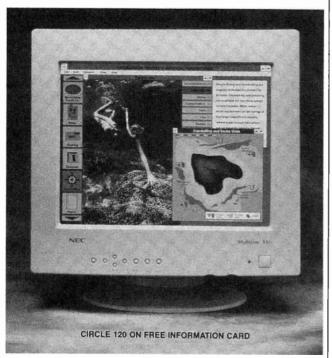
One impetus in the move to larger displays is the sophisticated imagery of multimedia software, for reference works or blast-emup games. Other inducements include the availability of full-motion video via MPEG cards and CDs, tuner-boards for broadcast and cable TV. and desktop video applications. Desktop is a key word here: a 17-inch monitor still fits manageably, and its display area isn't overwhelming at arms' length from the keyboard, mouse, or game controller.

If you're thinking of upgrading your PC's current display, or if you're shopping for a whole new setup, you ought to take more than a peek at the 17-inch MultiSync XV17. It'll work with PC-compatibles or Apple Macintosh computers, Set-

up and operation's easy, thanks to some very thoughtful features including on-screen menus (you can put away the owner's manual). Performance-wise, the MultiSync XV17 was on the money in APEL's bench tests (more on that in a moment). While at \$799 It is far from inexpensive, it's in the ballpark with 17-inchers from other brands.

On that note, we strongly recommend you spend an extra \$49 on the optional MultiSync Monitor Lens. That snap-in screen enhances contrast while further reducing reflected glare—an important consideration if you'll spend long hours at the PC.

The accessory lens also makes the MultiSvnc XV17 compliant with Sweden's strict TCO '92 guidelines for magnetic field, alternatina electric-field, and electrostatic emissions. Out of the box, the monitor already conforms to Sweden's tough SWEDAC specs (formerly called MPR II). Speaking of specs, it meets U.S. Environmental Protection Agency "Energy Star" requirements by consuming fewer than 30 watts in its power-down mode. That is automatic when connected to an Energy Starcompliant PC (or a video card) that incorporates the Display Power Management System approved by the Video Electronics Standard Association (VESA).



NEC Technologies' MultiSync XV17 17-inch computer monitor.

the MultiSync XV17, it's a shame NEC doesn't sell TVs in the U.S. anymore. You might get caught up

#### **FEATURES**

Probably the first thing

you'll notice about the MultiSvnc XV17 is the virtual flatness of its CRT. What little curvature there is to the alass is mostly in the vertical plane, from top to bottom.

That pays off in the excellent test-measurements for aeometric distortion-and it's what you pay for in a computer monitor. (You could spend as much on a 27-inch or larger TV, but you'd accept the fishbowl curvature in a TV display). Behind the scenes there's an Invar shadow mask, and the dot-pitch (or spacing) of the phosphors is just 0.28mm. The Invar alloy keeps heat-induced warpage to a minimum when the mask's bombarded by the electron guns. That, in turn, keeps colors true, especially at the corners of the display. You'd expect tight 0.28mm dot-pitch in a good 14- or 15-inch monitor (0.39mm in a cheaper unit), but it's exceptional in a larger CRT (0.31mm would have been good).

Once you turn on the power, color is the next thing you'll notice about the MultiSync XV17---or, more accurately, colors. The monitor offers five settings for color temperature. Those are preset at the factory but could be customized and stored in memory with NEC's Accu-Color controls, available through the On Screen Manager (OSM) menu. The factory settings can be restored at any time.

As opposed to brightness and contrast (there are separate, recessed knobs for those) color temperature has to do with tint, or hue. In a camcorder, it would be called White Balance. It's measured in degrees Kelvin, and the MultiSync's presets range from 3900 through 9300 dearees.

Incidentally, contrary to

what you might expect, the lower the temperature the "warmer" the image—that is, the more it tends to the red scale of the spectrum. Higher readings induce a cooler look, with more blue in the mix. In color video displays, the most neutral setting (yielding ideallypure white) occurs at 6500 Kelvin. That is the NTSC standard for color TVs (5400 Kelvin for black-and-white), though it's seldom encountered right out of the box in home TVs. To compete on brightly lit showroom floors (and because few consumers view TV in cinema-like darkness) manufacturers pump up the color temper-

With the MultiSync, at least, you'll have a choice. The third factory preset (6500 Kelvin) is almost perfect NTSC color, so you might want to retain it if you'll watch TV or video on the monitor. As with the other presets it was determined by consumer focusgroups, but the presets are all yours to change.

You might be wondering why you would want to bother? Well, for one thing, you might want to vary color balances according to software, ambient lighting, or even the time of day. More important, perhaps, would be to match onscreen color to the capabilities of a color printer-either your own, or that of a printing service you might use. To that end, NEC offers the Colorific software package (\$49) for critical calibration between the monitor and specific printers.

Adjustments are made through the monitor's Accu-Color Controls, accessed from the OSM. That onscreen window has cursorcontrolled color bars to let you manipulate red, green, and blue separately. As you

do so, you'll see the change in color balance in the background. You can't enter a new temperature numerically, nor will the OSM tell you the temperature of your revised colorbalance in dearees. In place of the Preset temperature, it simply reads "Custom."

Besides color, the Multi-Sync's OSM lets you control virtually every aspect of the display's operation, includina position, size, aeometry, resolution, the location of the OSM (it's centered in the factory default), and the language it speaks (the menu is in English from the factory, but French, German, Italian, Spanish, and Swedish are selectable).

Finally, although APEL found set-up easy, the monitor supports the Plua and Play protocols of Microsoft's new Windows '95 operating system for automatic configuration.

#### **TEST RESULTS**

The MultiSync XV17 underwent electrical testina and visual exams at the Advanced Product Evaluation Laboratory (APEL), an independent testing facility located in Bethel, Connecticut. The electrical measurements for aeometric distortion and color appear in the accompanyina chart, and indicate that the monitor is as good as they come. After viewing computer-generated images and patterns, three different pairs of eyes agree. But all concur that unless you intend to use the monitor when shaving, the optional lens-screen is a must to reduce reflections and glare. For the record,



the test results published here were derived at the 1024 × 768 resolution mode—but performance was similar at the 640 × 480 and 800 × 600 modes. Regarding color temper-

Regarding color temperature, the stated values of NEC's factory presets are almost exact. At 6635-degrees Kelvin, Preset 3 is so close to the NTSC color TV standard (6500-degrees Kelvin) that you ought to use it for any video applications—it's the closest most people will ever get to seeing TV like it is intended.

Among the screen-distortion measurements, it's worth noting that APFL measured the visible display image at 15.2 inches, diagonally. The total diagonal of the glass picture-tube is 17 inches—and that is the measurement that NEC and all other brands use in advertising (for example, socalled 14-inch monitors typically deliver an image that's Just under 13 inches). There's legislation afoot to force monitor makers to state the actual image size of their CRTs-just as TV marketers must do. For the record, product literature for the MultiSync XV17 does cite the visible display as 15.2 inches.

Aspect ratio is another bit of TV jargon, referring to the width-to-height ratio of the display area. It's commonly expressed as 4:3 (1.33:1). The factory-preset 1.34-to-1 here is close enough, and can be adjusted through



#### TABLE 1—TEST RESULTS

Color Temperature Measurements	
Factory Presets	APEL Tests
9300 degrees Kelvin	9260 degrees Kelvin
7500 degrees Kelvin	7704 degrees Kelvin
6500 degrees Kelvin	6635 degrees Kelvin
5000 degrees Kelvin	5104 degrees Kelvin
3900 degrees Kelvin	3972 degrees Kelvin
Screen Distortion Measurements	
Display Image Height:	9.04 in.
Display Image Width:	12.10 in.
Display Image Diagonal:	15.20 in.
Aspect Ratio:	1.24
Aspect Ratio Error:	1.34
Squareness Error:	0.4%
	0.5%
Horizontal Keystone Error:	-0.2%
Vertical Keystone Error:	-0.4%
Horizontal Pincushion Error:	0.4%
Vertical Barrel Error:	0.2%
Horizontal Bow Error:	0.7%
Vertical Bow Error:	-0.8%

#### **TABLE 2—FEATURES**

Dot Pitch: Scanning: Refresh Rate:	0.28mm Non-interlaced Up to 100 Hz, depending on video card scanning frequency.		
Resolutions Supported:			
VESA	640 x 480		
VESA	800 x 600		
VESA	1024 x 768		
VESA	1280 x 1084		
Mac	640 x 480		
Mac	832 x 624	Con Miles	
Mac	1024 x 768		

- •Color-temperature presets (5), user adjustable
- •On-Screen Manager display- and color controls
- •User-selectable language menus (6)
- •Front, bezel-mounted controls

Horizontal Linearity Error:

Vertical Linearity Error:

Screen Distortion Index:

- •Degauss button
- •Tilt/Swivel base
- •EPA Energy Star, Swedac (MPR II) compliant
- ·Microsoft Windows '95 Plug and Play Compatible

the OSM menu.

Like any of the other screen-distortion measurements, the squareness error is negligible. That represents deviations from perfection—in this case, perfect 90-degree angles at each corner of the display.

Keystone, pincushion, and barrel distortion would look just like the objects they describe. Keystone distortion creates a parallelogram, wider either at the top or the base. Pincushioning gives the display the appearance of being pinched inward from the sides, while Barrel distortion makes the borders appear to bellow outwards.

0.5%

0.9%

0.5%

With bow distortion, think of archery. Opposite borders of the display—top and bottom, or left and right sides—might appear concave and convex. Another way to look at it: One side seems pincushioned, its opposite barreled, but the remaining opposite sides are parallel.

Linearity error looks for

any variation from straight lines on any side of a square—waviness, for example. It's a pretty exacting exam that puts a variety of square patterns across the screen, from large to minute, and looks for non-linearities in any size and at any point on the display.

#### CONCLUSION

So, what's the result of all of those exacting tests? Simply put, the MultiSync XV17 was an outstanding performer. For example, its overall screen distortion index of just 0.5 percent is more like a high-fidelity audio spec than most video ratings.

As for the 24 visual, or subjective, exams performed on the MultiSync XV17, those are "pass/fail" tests—you either see a problem or you don't. The only truly objectionable artifacts we saw were ourselves, reflected in the monitor's faceplate under just about any ambient lighting condition. White or light-colored shirts, as one would typically wear in an office, also showed up far too well.

When you pay \$800 or so for a monitor, you shouldn't get wash-out on your screen. We think NEC ought to throw in the optional glare-screen, but then that would simply be a big improvement over near-perfection!

For more information on the NEC MultiSync XV17 monitor, circle no. 120 on the Free Information Box, or contact the manufacturer directly at the address given in the "For More Information" box below.

#### FOR MORE INFORMATION

NEC Technologies, Inc. 1414 Massachusetts Ave. Boxborough, MA 01719

#### Graduate with an Associate Just like these **Fully Trained** egree from CIE! **Electronics Professionals** career skills. Each lesson is CIE is the best educational



"Thanks to CIE I have tripled my previous salary, and I am now in a challenging and rewarding new field where only the sky is

Daniel Wade Reynolds Industrial Electrician Ore-Ida Foods



"CIE was recommended to me by my boss. It was appealing since I could study at my own pace at home and during business travel.

Dan Parks Marketing Manager/Consumer Products Analog Devices, Inc.



"I loved the flexibility CIE offered. It was the only way I could continue both school and my demanding job." Britt A. Hanks

Director of Engineering Petroleum Helicopters, Inc.



"I liked the way the school was set up with laboratory assignments to enforce conceptual learning. The thing which impressed me the most about CIE's curriculum is the way they show application for all the theory that is presented. Daniel N. Parkman Missile Electro-Mechanical Technician



"Completing the course gave me the ability to efficiently troubleshoot modern microprocessor based audio and video systems and enjoy a sense of job security." Tony Reynolds

Service Manager/Technician Threshold Audio & Video

value you can receive if you want to learn about electronics, and earn a good income with that knowledge. CIE's reputation as the world leader in home study electronics is based solely on the success of our graduates. And we've earned our reputation with an unconditional commitment to provide our students with the very best electronics training.

Just ask any of the 150,000-plus graduates of the Cleveland Institute of Electronics who are working in high-paying positions with aerospace, computer, medical, automotive and communications firms throughout the world. They'll tell you success didn't come easy...but it did come...thanks to their CIE training. And today, a career in electronics offers more rewards than ever-

CIE'S COMMITTED TO BEING THE BEST...IN ONE AREA...ELECTRONICS.

CIE isn't another beeverything-to-everyone school. CIE teaches only one subject and we believe we're the best at what we do. Also, CIE is accredited by the National Home Study Council. And with more than 1,000 graduates each year, we're the largest home study school specializing exclusively in electronics. CIE has been training career-minded students for nearly sixty years and we're the best at our subject.. ELECTRONICS..

IT'S THE ONLY SUBJECT WE TEACH!


**CIE PROVIDES A LEARNING METHOD SO** GOOD IT'S PATENTED.

CIE's AUTO-PRO-GRAMMED® lessons are a proven learning method for building valuable electronics designed to take you stepby-step and principle-byprinciple. And while all of CIE's lessons are designed for independent study, CIE's instructors are personally available to assist you with just a toll free call. The result is practical training... the kind of experience you can put to work in today's marketplace.

LEARN BY DOING...WITH STATE-OF-THE-ART **EQUIPMENT AND** 

CIE pioneered the first Electronics Laboratory

electronics. And every CIE Course earns credit towards the completion of your Associate in Applied Science Degree. So you can work toward your degree in stages or as fast as you wish. In fact, CIE is the only school that actually rewards you for fast study, which can save you money.



Course and the first Microprocessor • Course. Today, no other home study school can match CIE's state-of-the-art equipment and training. And all your laboratory equipment, books and lessons are included in your tuition. It's all yours to use while you study and for on-the-job after you graduate.

**PERSONALIZED** TRAINING....TO MATCH YOUR BACKGROUND.

While some of our students have a working knowledge of electronics others are just starting out. That's why CIE has developed twelve career courses and an A.A.S. Degree program to choose from. So, even if you're not sure which electronics career is best for you, CIE can get you started with core lessons applicable to all areas in

Send for CIE's FREE Course Catalog and See How We Can Help Your Career Too!

YES! I want to get started. Send me my CIE course catalog including details about the Associate Degree Program. (For your convenience, CIE will have a representative contact you - there is no obligation.) Please Print Clearly

Name	

Address

\_ Zip \_\_

Phone No.

Check box for G.I. Bill Benefits. 1 Veteran

**AH71** Active Duty Cleveland Institute of Electronics, Inc.

1776 East 17th Street Cleveland, OH 44114 A School of Thousands. A Class of One, Since 1934.

## RETAILERS THAT SELL OUR MAGAZINE MONTHLY

#### Alaska

Frigid North Co. 1207 W. 36th Avenue Anchorage, AK 99503

#### Alabama

Radio Distribuiting Supply 121 East Broad Street Gadsden, AL 35903

#### Arizona

Dalis Electronics 2829 E. McDowell Road Phoenix, AZ 85008

#### California

California Electronics 221 N. Johnson Ave. El Cajon, CA 90202

Signal Electronics 22307 Ocean Avenue Torrance, CA 90505

Ford Electronics 8431 Commonwealth Avenue Buena Park, CA 90621

All Electronics 14928 Oxnard Street Van Nuys, CA 91411

Gateway Electronics of CA 9222 Chesapeake Drive San Diego, CA 92123

Mac's Electronics 191 South "E" Street San Bernardino, CA 92401

Electronics Warehouse 2691 Main Street Riverside, CA 92501

Orvac Electronics 1645 E Orangethorpe Ave. Fullerton, CA 92631

Sav-On Electronics 13225 Harbor Blvd. Garden Grove, CA 92643

Marvac Dow Electronics 980 S. A Street Oxnard, CA 93030 Kandarian Electronics 1101 19th Street Bakersfield, CA 93301

Whitcomm Electronics 105 W. Dakota #106 Clovia, CA 93612

Marvac Dow Electronics 265-B Reservation Road Marina, CA 93933

Minuteman Electronics 37111 Post St., Suite 1 Fremont, CA 94536

HCS Electronics 6819 S. Redwood Drive Cotati, CA 94931

Halted Specialties Co. 3500 Ryder Street Santa Clara, CA 95051

JDR Micro Devices 2233 Branham Lane San Jose, CA 95124

Metro Electronics 1831 J Street Sacramento, CA 95814

The Radio Place, Inc. 5675-A Power Inn Road Sacramento, CA 95824

HSC Electronics 4837 Amber Lane Sacramento, CA 95841

#### Colorado

Gateway Electronics of CO 2525 Federal Blvd. Denver, CO 80211

Centennial Electronics 2324 E. Bijou Colorado Sps., CO 80909

#### Connecticut

Signal Electronics Supply 589 New Park Avenue W. Hartford, CT 06110

Electronic Service Prod. 437 Washington Avenue North Haven, CT 06473

#### Georgia

Norman's Electronics, Inc. 3653 Clairmont Road Chamblee, GA 30341

#### Idaho

The Current Source 5159 Glenwood Boise, ID 83714

#### Illinois

Tri State Elex 200 W. Northwest Hwy. Mt. Prospect, IL 60056

#### Maryland

Mark Elec. Supply Inc. 5015 Herzel Place Beltsville, MD 20705

#### Massachusetts

U-Do-It Electronics 40 Franklin Street Needham, MA 02194

#### Michigan

Purchase Radio Supply 327 East Hoover Avenue Ann Arbor, MI 48104

The Elec. Connection 37387 Ford Road Westland, MI 48185

#### Minnesota

Acme Electronics 224 Washington Avenue N. Minneapolis, MN 55401

#### Missouri

Gateway Electronics Of MO 8123-25 Page Blvd. St. Louis, MO 63130

#### New Jersey

Lashen Electronics Inc. 21 Broadway Denville, NJ 07834

#### New York

Sylvan Wellington Co. 269 Canal Street New York, NY 10013

Unicom Electronics Valley Plaza Johnson City, NY 13790

#### Ohio

Philcap Electronic Suppliers 275 E. Market Street Akron, OH 44308

#### Oregon

Norvac Electronics 7940 SW Nimbus Avenue Beaverton, OR 97005

Portland Radio Supply 234 S.E. Grand Avenue Portland, OR 97214

#### **Texas**

Tanner Electronics 1301 W. Beltine Carrollton, TX 75006

Mouser Electronics 2401 Hwy. 287 N Mansfield, TX 76063

Electronic Parts Outlet 17318 Highway 3 Webster, TX 77598

#### Virginia

Elec. Equipment Bank 323 Mill Street, N.E. Vienna, VA 22180

#### Washington

Amateur Radio Supply Co. 5963 Corson Ave., Ste 140 Seattle, WA 98108

#### Wyoming

Chris Supply 2007 S. Douglas Hwy., Ste. C Gillette, WY 82716

If you'd like to sell our magazine in your store, please circle 180 on Free Information Card.



very day we are bombarded with communications signals on numerous different frequencies. And many people take advantage of those signals—some people use them to communicate with others, while other people simply listen to the signals as a form of entertainment.

The common scanner can receive many different frequencies, but some frequencies, specifically from 800 to 950 MHz, are out-of-reach for most scanners. Police, fire, and other services communicate within that band. Sometimes certain signals are out of a scanner's reach because of physical limitations of the electronics, and other times the signals are deliberately "blocked," or the scanner is programmed not to receive them. One reason for that could be that certain signals are not supposed to be accessible. For example, it is illegal to tap into cellular telephone transmissions which also happen to exist between 800 and 950 MHz.

The Scanner Converter presented in this article down-converts signals between 800 and 950 MHz by 400 MHz, so that ordinary scanners can receive them between 400 and 550 MHz. You can get all the parts needed to build the Converter as a kit (see the Parts List for supplier information), or you can build the circuit from scratch. We don't recommend the latter, however, and we'll say more about why later.

But no matter where you get the parts to build the circuit, the best thing about the Converter is that there are no calibration or alignment procedures whatsoever. Power it up and it should work.

#### BY MARC SPIWAK

Basic Theory. When signals approach 1 GHz (gigahertz, or one-billion hertz), special considerations must be taken into account in the design and construction of a circuit that will receive them. Fortunately for us, the most critical part of the Converter circuit is the PC board itself, and if the right parts are soldered onto it, it should then work properly right off the bat.

As shown in Fig. 1, the basic theory behind the Scanner Converter circuit is to mix input signals (A) with a 400-MHz local-oscillator frequency (B). The output of the mixer is then the sum (A+B) and difference (A-B) frequencies. With a 400-MHz local oscillator, the difference frequencies of signals

#### WARNING!

Please note that unauthorized wire and electronic communications interception and interception of oral communications is illegal under Federal and State Law. In addition Federal law renders illegal the intentional manufacturing, assembling, possessing or selling any electronic, mechanical or other device, knowing or having reason to know that the design of such device renders it primarily useful for the purpose of surreptitious interception of wire oral or electronic communications. Federal law imposes both civil and criminal penalties for violations of the applicable statutes. Thus, the use of the Scanner Converter described in this article is intended for and should be restricted to educational, scientific and/or informational purposes. This is not intended to constitute legal advice and readers are advised to obtain independent advice as to the propriety of their use thereof based upon their individual circumstances and jurisdictions.

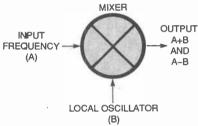


Fig. 1. The basic theory behind the Scanner Converter circuit is to mix incoming signals (A) with a 400-MHz local-oscillator frequency (B). The output is the sum (A+B) and difference (A-B) frequencies.

between 800 and 950 MHz end up being between 400 and 550 MHz. That allows the frequencies to be received with just an ordinary scanner.

**Circuit Description.** Figure 2 is the schematic of the Converter. The circuit can be powered from any 9- to 12-volt DC source, including a good alkaline 9-volt battery. Switch \$1 either puts the unit into its bypass mode, where a scanner connected to J3 will receive its normal signals, or it applies power to the circuit and down-converts all 800- to 950-MHz signals as follows:

At the heart of the circuit is OSC1, a 40-MHz oscillator module. Transistor Q1 amplifies the oscillator's output, which is then bandpass filtered four times so that only the tenth harmonic at 400 MHz is presented to the input of U1, a Mini Circuits MAR1 wideband UHF/VHF amplifier.

Signals from an antenna connected to J2 are high-pass filtered by capacitors C4–C7 in conjunction with inductors L2–L4. Those inductors are etched into the tracings on the PC board, making the exact PC board

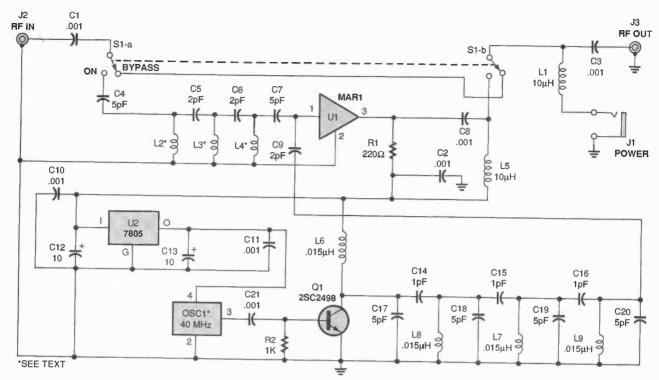


Fig. 2. At the heart of the Converter circuit is OSCI, a 40-MHz oscillator module. Only the 10th harmonic at 400 MHz is presented to the input of UI.

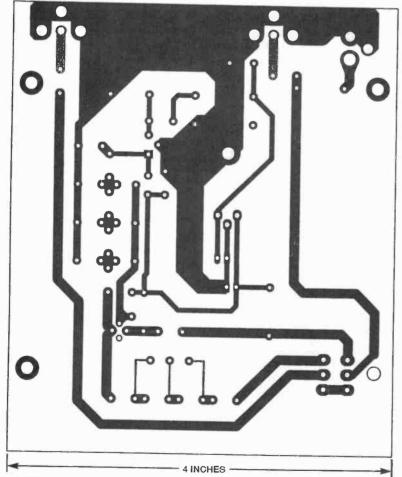


Fig. 3. This is the solder side of the double-sided board. Three of the components, L2–L4, are stripline parts that are etched into the board.

layout a necessary part in order for the circuit to function (in other words, as we will deal with later, the circuit cannot be wire wrapped). Mixer U1 amplifies and mixes the two inputs—signals between 800 and 950 MHz and the 400-MHz local oscillator—and passes the 400- to 550-MHz output to J3.

Construction. The main thing to consider when building this project is the PC board. In order to design a circuit to operate at such high frequencies, and require nothing in the way of alignment, certain components, namely inductors etched onto the PC board itself, must be of exact values. That is known as stripline construction, and it is the only suitable method for building this project. For that reason, the circuit cannot be made using point-to-point wiring or wire-wrapping.

If you are skilled at making your own PC boards, then you can probably make the double-sided one for this project as we have provided the foil pattern for the solder side of the board in Fig. 3 and the one for the component side in Fig. 4. The component side is plated and acts as a ground plane.

Note the size of the circular white areas in the Fig. 4 pattern. While some





Fig. 4. Here's the component side of the board; it's really just a ground plane with circular etched areas.



Here's a view of the board showing that the entire top surface is a ground plane. The board also contains, on its other side, three stripline inductors, which makes the use of a PC board for this project mandatory.

#### PARTS LIST FOR THE SCANNER CONVERTER

#### **SEMICONDUCTORS**

U1-MAR1 wideband MMIC amplifier (Mini Circuits, see text) U2-7805 5-volt regulator Q1-2SC2498 NPN transistor

#### CAPACITORS

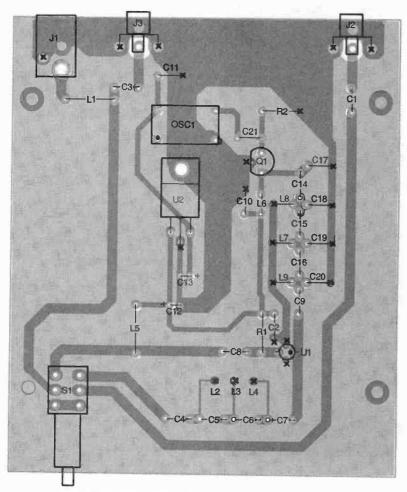
C1-C3, C8, C10, C11, C21-0.001-µF, ceramic-disc C4, C7, C17-C20-5-pF, ceramic-C5. C6, C9-2-pF, ceramic-disc C12, C13-10-µF, 25-WVDC, electrolytic C14-C16-1-pF, ceramic-disc

### **ADDITIONAL PARTS AND**

MATERIALS R1-220-ohm, 1/4-watt, 5% resistor R2-1000-ohm, 1/4-watt, 5% resistor L1, L5-10-µH axial inductor L2-L4—Stripline inductor, see text  $L6-L9-0.015-\mu H$  (see text) OSC1-40-MHz oscillator module (Digi-Key part number CTX-120-ND or equivalent) J1-2.5-mm power jack J2, J3-PC-mount RCA jack S1-DPDT pushbutton switch Printed-circuit materials, project enclosure, 9- to 12-volt DC supply, wire, solder, hardware, etc. Note: The following items are available from Ramsey Electronics, Inc. (793 Canning Parkway, Victor, NY 14564, Tel. 716-924-4560): SCN-1 Scanner Converter kit-\$49.95; matching case set-\$14.95; assembled and tested SCN-1 with matching case-\$89.95. Shipping and handling is \$4.95. New York residents please add appropriate sales tax.

of the component leads must be soldered on both sides of the board, any lead that does not get soldered to both sides must not make contact with the top ground plane; the large white areas are what make that possible. Therefore, if you are making your own board, you will have to make sure that the holes you drill through the solder side fall into the center of the circular etched areas on the component side.

Leads that must be soldered on both sides of the board are indicated by an "X" in the parts-placement diagram shown in Fig. 5. Any leads not marked with an "X" in Fig. 5 must to be kept from touching the ground plane as just described. If making sure that



■ = SOLDER ON BOTH SIDES, SEE TEXT

Fig. 5. Use this parts-placement diagram to make assembling the unit much easier. Leads that must be soldered on both sides of the board are marked with an "X." Note the three feedthroughs that go through the board at L2, L3, and L4; those are made from scrap component leads and are soldered on both sides of the board.

the holes are drilled that way sounds like more trouble than it's worth, and it might just be, then you might want to consider buying the kit described in the Parts List. It will definitely save you a lot of trouble and you are assured of having a good printed-circuit board to work with.

Once you have a board, begin by installing the capacitors and resistors. Be sure to double-check the orientation of all the polarized capacitors. Then install transistor Q1, making sure that component is oriented properly as well.

Oscillator OSC1 will have a dot on one corner, or a notch, or one corner that's more pointed (less rounded) than the other three, to indicate pin 1. Be sure to match that with the orientation in the parts-placement diagram. The 7805 voltage regulator, U2, must be mounted flat on the board as

shown; bend its leads to fit the board before soldering.

You will have to install three feedthroughs at the ends of stripline inductors L2, L3, and L4, and solder them on both sides. Those feedthroughs connect the stripline inductors to the ground plane on the top side. You can use trimmed resistor leads to make your own feedthroughs.

The MAR1 amplifier, available from its manufacturer, Mini Circuits (RO. Box 350166, Brooklyn, NY 11235-0003; Tel. 718-934-4500); other distributors; and as part of the kit described in the Parts List, is a tiny part with four leads. An even tinier dot indicates pin one; if you can't see the dot, use a magnifying glass—it's that small. Mount the part with pin 1 oriented as shown in Fig. 5 and with the dot visible on the top side and solder all four leads.

If you don't buy the kit, you will have to wind your own inductors for L6–L9. They are each made of 2 turns of 26-gauge enameled wire and should have a diameter of 1/8-inch each. Mount those and the other inductors on the board.

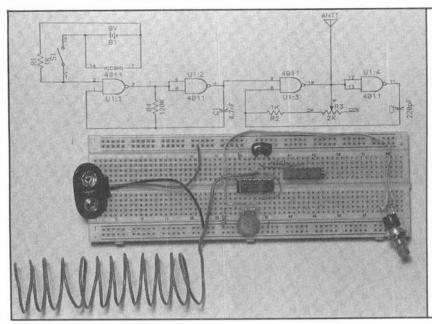
When all parts are installed, inspectthe board for proper soldering, and also double-check that any leads that should be soldered on both sides of the board actually are. If you purchased the matching case for the Scanner Converter from the Supplier, or are using a similar enclosure, now is a good time to install the board in it. That will prevent the bottom traces from shorting against anything. Otherwise take precautions to prevent shorts during testing (i.e. don't let the board rest on a surface that is conductive).

Testing and Use. To test the board, make sure \$1 is in the bypass position, and apply a 9- to 12-volt regulated DC supply to power jack J1 (the center pin of J1 is positive). Locate or make a shielded cable with an RCA plug on one end and a connector on the other end that matches the antenna input on your scanner. Connect the RCA end of that cable to J3 on the Converter, and the other end to the scanner's antenna input. Also connect an antenna to J2 on the Converter. If you don't have a suitable antenna, see the article elsewhere in this issue that shows you how to make

Turn on the Converter by pressing \$1 and tune your scanner to receive any multiple of 40 MHz—40, 80, 120, etc. Background noise on the scanner should cease at those frequencies and the signal-strength meter on the scanner should show an increase. That is due to the scanner receiving the output of the Converter's oscillator or its harmonics.

Now tune your scanner to receive a signal between 400 and 550 MHz. As a result, you will actually tune in signals that are 400 MHz higher. For example, want to hear 800 MHz? Just tune in 400 MHz. Pressing S1 on the Converter should return the scanner to normal operation.

With your scanner converter complete, you are now ready to experience hours of listening pleasure, Enjoy your added reception!



# Build the Poor-Man's Transmitter

It's a simple, inexpensive transmitter that demonstrates the basic principles of amplitude modulation.

BY JAMES CICON

ou are shipwrecked on a deserted tropical island. All you have are oranges (there are lots of them on a tropical island), and your Nintendo *Gameboy*. At first you think your situation is heaven, but then the batteries go dead in the Gameboy, and you start thinking that if you only had a phone, maybe you could get some pizza delivered. What to do?

Well, they didn't call you "kid McGyver" for nothing in high school, so you take out half a dozen oranges and make a battery. You then rip open your Gameboy and use the guts to make an emergency radio beacon. In no time at all, you are back at home telling every one about wrestling great-white sharks and battling with marauding cannibals.

Now, this article isn't going to tell you how to make batteries out of oranges (if you are really interested, see the article "Experiments in Galvanism" in the November 1991 issue of **Popular Electronics** for information on how to do that). Nor will it recommend that you take your Gameboy apart. But it is going to show you how to build a *Poor-Man's Transmitter* that makes for a great little radio beacon. Best of all, it can be built for just a few dollars.

The project is a simple AM transmitter that you can use to transmit tones into your AM or FM Radio, TV set, CB radio, police scanner, ham radio, or anything else that you happen to have lying around that picks up radio

waves (later in the article, we'll get to why the AM transmissions can be picked up by so many different types of devices). To avoid annoying your neighbors, the range on the Transmitter as shown is just about enough to reach across an average-size room, provided no one is standing in the way.

AM-Transmitter Basics. The Poor-Man's Transmitter is basically a simple amplitude-modulated (AM) radio transmitter. The dictionary defines modulation as "an inflection of the tone or pitch of the voice" (to convey meaning). It also defines modulate: "to vary the amplitude, frequency, or phase of a carrier wave for the transmission of intelligence."

Amplitude modulation, as the name implies, changes the loudness or amplitude of a carrier to transmit intelligence. In order to build an AM

transmitter, three things are needed: a carrier wave, another wave to modulate it, and some way of transferring an intelligent message into the system. The Poor-Man's Transmitter works by supplying all three of those.

**Circuit Description.** The schematic diagram for the Transmitter is shown in Fig. 1. Power for the circuit is supplied by B1, a 9-volt battery.

Two sections of a 4011 NAND gate, U1-c and U1-d, are used as part of a radio-frequency (RF) oscillator (carrier). The other two sections, U1-a and U1-b, are used in an audio frequency (AF) oscillator (modulator). Switch S1 enables and disables the modulation to allow the transfer of an intelligent message with the Transmitter.

When you press \$1, the AF oscillator composed of U1-a, U1-b, R4, and C1 starts generating an audio signal (see Fig. 2). That signal gates the RF os-

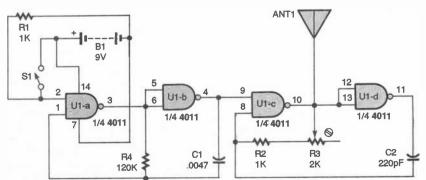


Fig. 1. This is the schematic for the Poor-Man's Transmitter. The circuit gets its name because of the extremely low parts count (and the low prices of those parts).

cillator composed of U1-c, U1-d, R2. R3, and C2 on and off. When on, the RF oscillator runs at 1 MHz, The resulting output is sent out ANT1 as an AM signal (see Fig. 3). Note that except for R3. the AF and RF circuits are laid out exactly the same. The purpose of R3 is to tune the RF oscillator.

When momentary-contact, pushbutton-switch S1 is released, the AF oscillator is turned off. Resistor R1 pulls the voltage on pin 2 of U1-a low, disabling the circuit. When \$1 is pressed again. pin 2 goes high. That causes the circuit to once again start flipping between its two stable states. The first of those states is when the output of U1-a is high and the output of U1-b is low. The second state is when the output of U1-a is low and the output of U1-b is high.

Capacitor C1 is included in the circuit to control the speed of the transitions between the two states. If the capacitor weren't used, the circuit would oscillate at an unpredictable, and extremely rapid rate. The frequency would be affected by the temperature of the room, the shape of the wires connecting the circuit together, and even the nearness of your hand to the IC. Here's how C1 controls the frequency of the changing states:

When U1-a flips and tries to change the circuit from the first state to the second one, C1 keeps the circuit in the first state for a little while, thereby slowing down the frequency. The capacitor does that because it is connected to the input of U1-a, just as R4 is. As long as C1 is charged up, it can "overpower" R4, preventing it from changing the input of U1-a. Gradually. C1 loses enough charge through R4 and allows U1-a to flip to the second state.

Figure 4 shows the waveform of the voltage appearing across C1; the curving sloping region occurs when C1 is keeping the circuit from flipping to the next state. Figure 5 shows the waveform of the voltage at the output of U1-c; remember, U1-c is part of the RF oscillator. Notice the bumps on the leading edge of the squarewave in Fig. 5 and on both edges of the sawtooth wave in Fig. 4. The bumps are there because the electrical circuit is behaving in a similar manner to a mechanical switch. When the circuit switches rapidly from off to on, it bounces a bit.

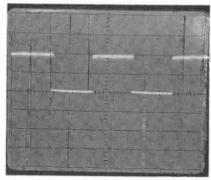


Fig. 2. When you press S1, the AF oscillator in the Transmitter generates an audio signal; here's the waveform.




Fig. 3. Shown here is the waveform of the Transmitter's output AM signal.




Fig. 4. Here's the waveform of the voltage appearing across capacitor C1. The curving sloping region occurs when CI is keeping gates UI-a and UI-b from switching between two states (see text).




Fig. 5. This shot shows the waveform of the voltage at the output of gate U1-c. which is part of the Transmitter's RF oscillator.

#### PARTS LIST FOR THE **POOR-MAN'S TRANSMITTER**

#### RESISTORS

(All fixed resistors are 1/4-watt. 5% units.)

R1, R2-1000-ohm

R3-2000-ohm, 15-turn trimmer potentiometer

R4-120,000-ohm

#### ADDITIONAL PARTS AND MATERIALS

U1-4011 quad 2-input NAND gate, integrated circuit

C1-0.0047-µF, ceramic-disc capacitor

C2-220-pF, ceramic-disc capacitor ANTI-Four feet of stiff, 22-gauge

wire (see text) S1-SPST, momentary-contact,

normally open pushbutton switch B1-9-volt alkaline battery

Modular IC breadboard (Radio Shack 276-175 or equivalent), 22-gauge solid wire, 24-gauge stranded cable (2-conductor), battery snap with leads, solder, hardware, etc.

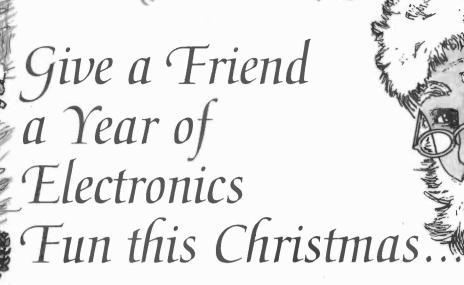
Construction. Building the Transmitter is a very simple task. As you can see in the photo at the beginning of this article, the author's prototype was built on a breadboard. The components were simply pressed directly onto the breadboard, and small jumper wires were used to make connections between components.

If you want a more permanent circuit, you can assemble the circuit on a perforated board. If you decide to go that route, use an IC socket for U1 to make sure that it doesn't get damaged. Also, install the resistors, the potentiometer, and the capacitors before you insert the IC into its socket.

Solder long leads of stranded, small-gauge wire to switch \$1. That will allow you to hold it in your hand when keying the Transmitter on and off. Stranded wire is flexible, so you can move the switch easily.

Next install the battery-snap leads. Both the snap and the switch have stranded-wire leads. If you are using a breadboard to build the project, you will have to first tin the ends of the wire to stiffen them. That makes it easier to insert the wires into their holes.

For those who don't know, tinning a wire is pretty simple. Strip the insulation of the wires back about 1/4 inch and twist the strands together. Then



Does fighting the crowds at Christmas short-circuit your holiday fun? Don't blow a fuse this year...for the friend who shares your love of project-oriented electronics — or a youngster who may need only a spark to ignite a life-long interest — give a gift subscription to Popular Electronics.

Popular Electronics readers get the know how they need to build exciting, educational, and useful projects like these...a professional-quality home-security system...an autoranging frequency counter...a nine-band shortwave receiver...a radio-controlled car...a telephone scrambler...an aviation receiver...and even a robot!

PLUS...Gizmo, our honest and straight-shooting review of the latest consumer-electronics gear...Market Center, featuring mail-order merchants that are ready to help you in all your hobby activities...articles and columns covering every aspect of the electronics hobby — including antique radio, shortwave listening, ham radio, computers, scanners, circuit design, and more!

SAVE MONEY...A great gift to receive, Popular Electronics is also a great gift for *you* to give! The Special Holiday Rate saves you \$25.05\* off the newsstand price on each gift. You can save another \$25.05\* when you start or extend your own subscription at the same time. It's our "thank-you" for sharing Popular Electronics with a friend at Christmas.

Send no money, unless you prefer. We'll be glad to bill you in January, 1996. Just take a brief moment to go over your gift list and make sure you haven't forgotten anyone who might appreciate the many benefits of Popular Electronics. Then write the names on the attached Gift Certificate and mail it back in the postage-paid reply envelope...we'll take it from there!

Your friends will receive a handsome gift announcement card signed with your name just before Christmas. And all through the new year they'll remember and appreciate your thoughtful gift! So don't blow a fuse...take it easy and enjoy the holidays. Give Christmas gifts of Popular Electronics!

# Popular Electronics

\*Basic sub rate—1 vr/\$21.9

s the turn of the century bearing down on you, even though you've yet to venture out onto the "Information Superhighway?" That cyberturnpike is on almost everyone's mind, and for good reason: it heralds a new age of information exchange that's revolutionizing the way we all live, work, and play. And the good news is that today you don't have to be a computer genius to hop on board the Internet.

For those who don't know, cyberspace—the catchword for the interactive computing and communications available on the Internet—is the "space" you enter when you go online. It's the virtual arena where computer-mediated communications occur. And, until something better comes along to absorb or replace it, the Internet is cyberspace. It might not reach everywhere, as the writer who coined the term in 1984, William Gibson, imagined it would, but it comes very, very close to doing so.

Part of the curiosity arising about the Internet has built on Vice President Gore's promotion of a National Information Infrastructure, the NII. The NII is intended to be a web of communications networks, computers, consumer electronics, and databases that will put vast amounts of information at everyone's fingertips. Also, the NII will help foster an information revolution that will change forever the way we work and interact with one another.

**But What is The Internet?** While the Internet seemingly is practically everywhere today, you might be puzzled about what it is and what it means to you. So, then, just what is this thing called the Internet?

The Internet is the world's largest computer network—one that serves about four times the number of people as do all of the commercial online services like CompuServe, America Online, Prodigy, and Delphi combined. But the Internet is more than just a network: It's also a mailbox, business tool, library, newspaper, shopping mall, and much more.

The Internet is the world's largest computer network—one that serves about four times the number of people as do all of the commercial online communications utility services like CompuServe, America Online, Prodigy, and Delphi combined. But the

Internet is more than just a network: It's also a mailbox, business tool, library, newspaper, shopping mall, and much more, as we'll see.

Technically speaking, the Internet is a set of protocols, or communications rules, that govern basic interactions between interconnected computers. Those protocols allow every make and model of computer—from the home-based microcomputer to the hulking mainframe—to swap e-mail and files. It really doesn't matter what kinds of chips, software, or languages are used.

other restrictions. Also, even with new, point-and-click graphical user interface (GUI)-based Internet software such as Netscape and Mosaic, it's still difficult to smoothly navigate ("surf") the Net. And, because it requires access to both a computer and a modem or other communications link, the Internet is beyond the reach of millions of people.

Security on the Internet seems to be another problem. Companies that engage in "electronic commerce" are concerned with Net security, and have to use various schemes to keep

# EXPLORING THE INTERNET

BY KARL T. THURBER, JR.

If you're not surfing the Net, or not sure what it is, then these basics can help you get started. Prepare to learn how best to access, cruise, work with, communicate over, and explore the Internet.

Pile Edit Option
Open Hotist

Document Title:

Document URL:

A person sitting at a personal computer or terminal equipped with the proper software communicates across the Internet by placing data in an Internet Protocol (IP) packet—an electronic envelope—and "addressing" the packet to a particular Internet destination.

Even though it might sound simple so far, the Internet is does present some problems. For one, the Net is largely an uncensored free-for-all, and its content often is tasteless, foolish, or misleading—and there are no warnings, movie-like ratings, or

financial transactions private. Security issues have prompted them to keep sensitive information systems off the Internet, even setting up computer "firewalls" that prevent outsiders from gaining access to protected data through the Net.

Another problem is pratection of copyrighted material. It's a thorny one because anyone can easily download text and other data through the Internet. Some companies encrypt valuable data they sell over the Net, providing decoding keys only to bona fide buyers.

A Little Cyber-History. We'll examine further, later on, what the Internet is today. But first, let's take a look at how it all got started in the 1960s. The Internet has its roots in a 1969 cold-war research project conducted by an arm of the U. S. Department of Defense, the Defense Advanced Research Projects Agency (DARPA). Military planners, scientists, and engineers wanted a computer network that would interconnect information resources and researchers and that also could withstand partial destruction, as would surely occur during a

possible route, not a single fixed path.

Under that "robust interconnection" arrangement, if a part of the network were destroyed, the surviving parts would automatically reroute communications through different pathways. That solution also was attractive to potential users outside the military, and effectively set up the infrastructure for what we know today as the Internet. The original ARPAnet initially consisted of just four computers, but by 1972, about 50 universities and military research sites were on the network.

The "DARPA Internet" escaped from

information is communicated over the network. They developed a communications protocol known as Transmission Control Protocol/Internet Protocol (TCP/IP). TCP/IP became the major protocol used by ARPANet (now the Internet) beginning in 1983.

Also in the 1980s, the National Science Foundation (NSF) developed a network, NSFNET, which was a nationwide "computer backbone." In the late 1980s NSF built five supercomputer centers to give researchers access to computers previously available only to military contractors. The NSF's networks, based on TCP/IP technology, interconnected the five regional centers and hundreds of university networks. Soon the network connections were used for other purposes, such as e-mail.


Eventually, all of those networks, public and private, were interconnected to enable any computer on any one of the sub-networks to access computers anywhere in the entire network. Some date the birth of the Internet as we know it today to be March 1986, when the old ARPAnet was dismantled.

How Big is the Internet? Today the Internet combines multiple networks of the academic, military, government, business, and industrial sectors. No one really knows how big the Internet is: size estimates vary widely. But some of the statistics are telling.

Looking back 14 years to the dawn of the PC era, in 1981 there were only about 200 directly connected host computers on the Internet. But the number of computers connected to it grew dramatically: by 1991, there were more than 300,000 of them. By late 1993, about 2.2 million computers were reachable via the Internet, with over 25 million users. One recent estimate put the number of host computers alone on the Internet at some 5 million!

In the mid-1990s, 40 to 50 million people in more than 160 countries have indirect or at least e-mail access to the Internet, and more than 30,000 computer networks in over 75 countries have full access. In Japan and some parts of Europe the number of users has grown more than 1000 percent in the past 3 years.

Regardless of how you figure it, the Net is growing at a dizzying pace. By



nuclear attack, yet still function as a viable network.

One theme of the network planners was fault tolerance and reliability. The planners reasoned that centralized data flow through just a few "hub" computers would leave the system too open to disruption. And they wanted every computer on the network to be able to communicate, peer-topeer, with all other computers on the network. ARPAnet created many redundant routes among the computers so that messages and data could arrive at their destinations using any

the Pentagon and its university contractors in the early 1980s, when it split into two networks, ARPANet and Milnet, a military network. The Internet spread like wildfire during the early years of the PC boom, doubling in size each year. A combination of technological advances in software, hardware, and communications made Internet connections very economical by the late 1980s.

Designers had to develop a means by which the interconnected computers would have a standard language and set of rules by which

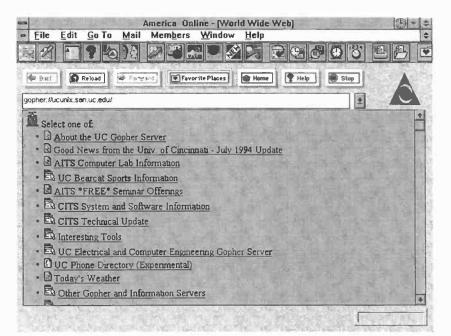


Fig. 1. Shown here is a Gopher menu graphically displayed by AOL's Web browser. While Gopher is a menu-based approach to browsing the Internet, the Web browser offers you a graphic, easy-to-use alternative. It makes it easy to find information and move among non-Web Internet resources such as Gophers, FTP files, USENET newsgroups, and more.

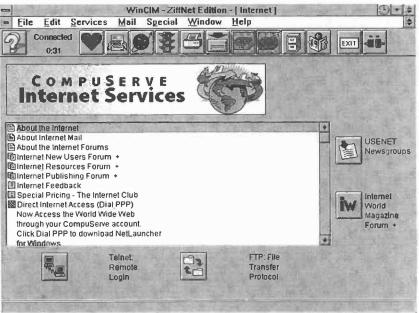


Fig. 2. Here's CompuServe's Internet Services welcome screen as viewed by their WinCIM software; it offers access to all the service's Internet features except the Web. Presently, you access the Web separately using the CompuServe edition of the SPRY Mosaic browser, called NetLauncher.

some estimates, the Internet population grows by an estimated 10 percent or more each month; the World-Wide Web alone reportedly is doubling in size every 53 days or so. By the year 2000 the Internet might have as many as 100 million servers (central computers that store volumes of information and serve it out to so-called

"clients"), which are mostly PCs like your own rather than room-filling mainframes.

Who Owns the Internet? One factor fueling the Internet's remarkable growth is its grassroots structure. Most conventional computer systems are closed, hierarchical, undemocratic,

and proprietary; they run on copyrighted software in a tight, pyramid-like structure that empowers the system operators (SYSOPS) at the top of the pyramid.

The Internet, by contrast, is open, non-proprietary, and democratic; it crosses national boundaries and answers to no government. No one owns the Internet and no single organization controls it, although the National Science Foundation (NSF) has provided a good deal of the money and computing infrastructure to make the Internet possible. (Recently, NSF has reduced its funding contributions and management of the central computer networks or backbones, with connectivity becoming the responsibility of other providers, including commercial ones.)

Besides the NSF, the Internet is overseen loosely by The Internet Society, a group of individual and corporate volunteers. But they don't own it. Neither does the Electronic Frontier Foundation (EFF), which is concerned with policies that maintain and enhance First Amendment, privacy, and other democratic values.

The great flexibility of that decentralization is what enables the Internet to grow rapidly, with very little central management or blueprints for the future. In some respects, the Internet represents a partial return to the so-called "hacker ethic" of free and open information flow that characterized the early, "wild and woolly" computing of the 1960s and 1970s.

**Computer-Industry Implications.**Many observers have likened the Internet to an already launched rocket

or a missile: no one can stop it, even if they wanted to. Some even consider that the future of computing is defined by the Internet, and it's not hard to see why.

Thanks to a powerful software scheme called the World-Wide Web, or simply "the Web," the Internet is beginning to eclipse, or even embrace, the PC. Eventually, the Internet and the NII will be so widespread and transparent that we'll simply take them for granted, as we now give little thought to electrical power, cable, telephone, and other utility systems.

In fact, the Internet, with its low-cost, open technology could very well be the modern equivalent of the "PC rev-

olution." Like the IBM PC of 1981, the Internet of today might reshape the whole computer industry; and also like the PC, the impact will be felt on individual users like you and me as well as on business and industry.

The Information Superhighway—the NII—is supposed to meld a wide variety of technologies into a single, digital data stream. But while it remains a work in progress, the Internet is a real-world, working prototype of the future, and it offers a solid test bed for advanced communications. Already, the Internet is absorbing practically every improvement in computer hardware and software performance that reaches the market-place.

The industry vision is that within the next few years all major software programs will be Internet-aware and will depend on it for a continuous stream of new data and even software updates. Ultimately, you might not even have to make a conscious decision to access the Internet, as you must today.

In particular, software makers will adapt to the World-Wide Web so that most word-processing programs, spreadsheets, databases, and operating systems will work seamlessly across the Web. Eventually, your software applications will simply reach into the Web for a piece of data, a movie clip, a new program, or whatever else you might need at the moment—and retrieve it.

Most likely, the Internet era won't be marked by the kind of dominance that Microsoft now has in software or IBM has enjoyed with mainframes. Rather, the Internet is open to any brand or type of computer, to any software, to almost infinite geographical expansion, and to practically any use that can possibly be conceived.

The Internet has already grown so large that industry giants like Microsoft, IBM, Intel, and others couldn't dominate or fight it if they wanted to. Rather, they're figuring out how to best capitalize on the Internet. IBM, for example, has made Internet access an integral feature of its OS/2 Warp operating system and Microsoft has done the same with Windows 95.

**Using the Internet.** Designed by and for research and technical users, the Internet admittedly isn't very friendly. It's basically a creature of the

mainframe era and was designed by academics and techies for their own purposes. Until very recently, to effectively use the Internet you needed a "frontier mentality"—if a neat and orderly universe is important to you, you probably haven't enjoyed any encounter you might have had with the Net. The Internet can be chaotic, hap-

hazard, and seemingly random, and it's still best learned by those familiar with the main-frame-based, UNIX computer-operating system.

Just going online with the Internet, learning where to look for information, finding what you want, and retrieving it, can be highly frustrating. But that fact hasn't kept thousands of edu-

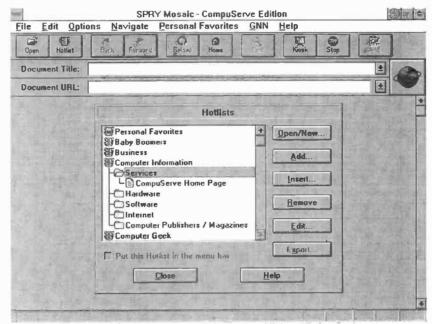


Fig. 3. CompuServe users can acess the Web using a special edition of SPRY Mosaic. One of the software's strongest features is its ability to organize the information you find on the Web. You can use SPRY Mosaic's "hotlists" and its user-customizable document folders, subfolders, and documents to remember Web-site locations so you can easily access and use them again and again.



Fig. 4. Here's America Online's Internet preview area, which offers you free Webaccess-software downloading and a multimedia sampler. AOL offers considerable Internet access, including USENET newsgroups, e-mail, Gopher, and the Web; Telnet, MUD, and IRC are planned. Unlike CompuServe, Web browsing is integrated in the AOL software.



Fig. 5. America Online offers Web access and has integrated a Web browser in its main access software. The new all-in-one AOL software includes a Personal Filing Cabinet in which you can store e-mail messages and Favorite Places. Shown here is a portion of AOL's own home page.

cators, scientists, professionals, computer geeks, activists, and "just plain folks" from putting the Internet to good use.

Happily, things slowly are changing as more casual users seek convenient, uncomplicated access. Today, you might be able to hook up to the Internet through an existing direct connection at work or at school, or you might gain access through a commercial online service, a bulletin-board system (BBS), or a public-access service provider.

The really compelling characteristic of the Internet is that it lets you interact with the whole world. That enables communication among millions of people and organizations who are "plugged in" through Internet-connected computers. Today, anyone with a PC, a modem, and a little online knowledge can benefit from Internet resources, including communication throughout the world, tapping into robust research databases, and downloading articles from online archives.

The Internet puts a world of information at your fingertips for as little as a \$10—\$25 per-month access fee to a provider (there's no charge to use the Internet itself). While you're online, you can send and receive e-mail, do research and browse for information, transfer or download files, and even

view and hear multimedia files and hold video conferences, if you're so equipped. As the Internet evolves, it's likely to become intimately involved with, or even take over, your telephone, FAX machine, home-entertainment console, and other electronics and communications systems as it ultimately merges into the NII as envisioned by Vice President Gore.

The Internet is a huge repository of information for individuals and businesses. For many professional, business, educational, and governmental users today, the Net truly is an indispensable tool.

The U.S. government, especially, posts more and more information, such as Commerce Department data and patent fillings, on the Internet—information that could be very difficult and sometimes expensive to obtain. Also, many universities are converting large libraries of data, including their card catalogs, to electronic form for browsing and distribution on the Internet.

As we've hinted, the Internet represents a new marketing opportunity that's arguably even more exciting and revolutionary than was the original IBM PC. There's hardly any product or service that isn't getting developed for or actually being delivered over the Internet. The only limit seems to be one's imagination. The economics of

communication via the Net shortly will be too compelling to ignore.

Today, companies are scrambling to get aboard one of the newest Internet facilities, the World-Wide Web. Most computer companies, publishers, and communications firms, as well as many banks, insurance companies, government agencies, and mail-order and retail firms, are setting up Web sites or "home pages." They sense, with good reason, that the Internet in particular, and cyberspace in general, will be one of the driving forces for economic growth as we move toward the next century.

The Web will cause many changes in the industry—for example, how PC software is sold and delivered. Instead of shipping floppies or CD-ROMs, software publishers likely will advertise, take orders and payments, ship program code, and provide technical support over the Net. They'll use the Web and its increasingly sophisticated browsers as the "universal portal" into the Internet's vast resources (more on the Web later).

Basic Internet Features and Services. While there's no comprehensive directory of everything you'll find on the Internet, you can access government documents (including library catalogs and databases), White House press releases, weather maps and forecasts, sports schedules, ZIP codes, and much, much more.

Some of the more popular Internet features and services include information browsing using Gopher and the World-Wide Web; automatic information delivery via distribution lists; information-searching with WAIS, Archie, and Veronica; real-time written interactions using Internet Relay Chat (IRC); file transfers; directory lookups to discover network addresses; and even multicasts of audio and video programs.

So, by now you have a general understanding of the Internet. But we still need to explore further some of the unique terms, features, services, and other resources of the Net:

e-mail, you can transmit a variety of communications and correspondence such as letters, memos, graphics, and spreadsheets over a network to other users. Not only can you send simple messages, but you can attach files to them, get receipt acknowledgment, and send information copies of your messages to others.

To use e-mail, you must be electronically accessible to others. You need an e-mail address, which is the set of commands used to route messages through gateways until they reach a recipient. Each electronic service or organization offering e-mall has its own address format. Using it, e-mail can be sent from users on one interconnected service to users on another service.

It helps to have an e-mail program on your PC to check for mail waiting, read the mail, reply to and forward messages, and compose and send new messages. Several commercial and shareware programs to handle those tasks are available. One of the best shareware products is Eudora, which has a graphical interface for the Apple Macintosh or Windowsbased PC; look online for EUDORA14.EXE for Windows or Eudora 1.4.2 for the Mac.

LISTSERV Mailing Lists: Internet mailing lists are topic-oriented discussion groups that use e-mail for communications. The mailing lists consist of people who have signed up to receive mail on a specific topic. If the process is automated so that a computer adds an individual to a list after that person sends in a specially formatted e-mail request to subscribe to the list, it's called a LISTSERV mailing list, or simply a LISTSERV.

In that case, instead of mail being sent to a specific individual on the list, messages are sent to an automated LISTSERV address for mass distribution via e-mail to everyone who subscribes to the list. (The term LISTSERV also refers to the UNIX software used to manage much of the process.)

**USENET Newsgroups:** USENET newsgroups are a series of discussion groups that focus on a specific subject; they're the Internet's equivalent of forums on the online services and BBSs. There are over 10,000 such discussion groups distributed over the Internet and devoted to practically every concelvable subject.

It's useful to have a program to help with the mechanics: locating newsgroups, searching through and reading messages, and composing and posting messages. One such inexpensive shareware newsreader program is Trumpet News Reader.

It's a good idea to read the newsgroup traffic before jumping in. Make sure you have a good idea as to what type of messages are posted to a group before you post a message as well. That will keep you from immediately being spotted as a "newbie" and possibly being attacked ("flamed") by members of the newsgroup because of your manners.

**FTP:** There are several ways of copying files from other computers on the Internet to your own PC, such as by saving newsgroup messages or email messages that have files attached to them, or by logging onto remote computers that allow downloading using Telnet. But the most flexi-

#### INTERNET BOOKS AND BOOK/DISK PACKAGES

As the Internet continues to grow at a phenomenal rate, you might find yourself scrambling to uncover how to best use its immense resources for your benefit. The following sampling of books and book/disk software packages should get you started on the Internet and the World-Wide Web.

#### Books

The Complete Idiot's Guide to the World-Wide Web, by Peter Kent, Alpha Books (Macmillan, 201 West 103rd Street, Indianapolis, IN 46290; Tel. 800-428-5331), 1995, \$21.99.

Creating Successful World-Wide Web Sites with Mosaic, by John R. Vacca, Addison-Wesley (1 Jacob Way, Reading, MA 01867; Tel. 800-358-4566), 1995, \$28.95.

Curious About the Internet?, by Ned Snell, Sams (Macmillan), 1995, \$14.99.

The Instant Internet Guide, by Brent Heslop and David Angell, Addison-Wesley, 1994, \$14.95.

The Internet Companion: A Beginner's Guide to Global Networking, Second Edition, by Tracy LaQuey, Addison-Wesley, 1994, \$12.95.

The Internet Yellow Pages, Second Edition, by Harley Hahn and Rick Stout, Osborne McGraw-Hill (260 Tenth Street, Berkeley, CA 94710; Tel. 800-227-0900), 1995, \$29.95.

Netscape Quick Tour, by Stuart Harris and Gayle Kidder, Ventana Press (P.O. Box 13964, Research Triangle Park, NC 27709-3964; Tel. 800-743-5369), 1995, \$14.00 (Mac or Windows edition).

Student's Guide to the Internet, by David Clark, Alpha Books (Macmillan), 1995, \$14.99

Teach Yourself HTML Web Publishing in a Week, by Laura Lemay, Sams (Macmillan), 1994, \$25.00.

The Whole Internet User's Guide & Catalog, Second Edition, by Ed Krol, O'Reilly & Associates (103 Morris St., Suite A, Sebastopol, CA 95472; Tel. 800-998-9938), 1994, \$24.95.

#### **Book/Disk Packages**

Interret in a Box: The Complete Internet Solution, produced by SPRY, Inc., O'Reilly & Associates, 1994, \$149. The software package includes three guidebooks.

Internet Starter Kit for Windows, Second Edition, by Adam C. Engst, Corwin S. Low, and Michael A. Simon, Hayden Books (Macmillan), 1995, \$30.00. The kit includes three disks of Internet software and tools.

Mosaic Quick Tour, Second Edition, by Gareth Branwyn and Sean Carton, Ventana Press, 1995, \$19.95 (Mac version) or \$24.95 (Windows version). The package includes a diskette with Ventana Mosaic software.

Phoenix Internet, Phoenix Technologies, Ltd. (Three First National Plaza, Suite 1616, Chicago, IL 60602; Tel. 312-541-0260), 1994, \$39.95. The package includes Internal Windows software, The Official Delphi Internet Guide, and the What to Do on the Internet tour guide.

Special Edition Using the World-Wide Web with Mosaic, by Bill Eager and Mary Ann Pike, Que (Macmillan), 1995, \$45.00. It includes a CD-ROM with SuperMosaic software and utilities.

The Windows Internet Tour Guide, Second Edition, Ventana Press, 1995, \$29.95. The Guide includes a diskette with Ventana Mosaic software. A Macintosh version also is available.

Note: In addition to the above resources, there are several online Internet tutorials and reference guides you can download from the commercial online communications utility services, some BBSs, and various Internet resources. Some of the more interesting tutorials and guides you can download include Brendan P. Kehoe's book, Zen and the Art of the Internet (look for ZEN10.ZIP); Clyde Grotophorst's IntoPop (IPWIN121.ZIP for Windows and INFPOP27.ZIP for DOS); and the Merit Network's Internet Tutorial (MERIT.ZIP). Also, you can find most of the Internet shareware software programs and files we mentioned in the text of this article in the same online places.

ble downloading is by File Transfer Protocol, or FTP.

FTP is a standardized method of transferring files between computers on the Internet. "Remote host" computers known as FTP sites let you download from on-screen lists of files that are available for download. Anonymous FTP sites are especially good in that they let you access the remote computer without already having an account established at that site. A good Windows shareware FTP program is WS—FTP, found online as WS—FTPZIP; it even comes with a starter selection of popular FTP sites.

**Archie:** A disadvantage of FTP is that it's hard to use unless you know what you're looking for and where to look among the millions of available files on the net; Archie can help. Archie is a file-finding, FTP-indexing aid

that helps you locate and copy files on the Internet, something like the software file finders on the online services.

You can call up an Archie server to try to locate a given file using all or part of the filename and other information you specify, by searching groups of lists of files at various FTP sites. If the search is successful, Archie shows you where to go.

Gopher: Figuring out how to find a resource, accessing it, and learning the quirks of that resource's menu and command system is challenging. Gophers can help you with that problem.

Named for the mascot at the University of Minnesota where it was developed, Gopher is a tool that enables you to browse more than 25,000 Internet sites by creating a sys-

tem of easy-to-use menus in an environment popularly known as "gopherspace." You can navigate the Internet using Gopher by selecting the desired item from a series of lists or layered menus.

You can continue in a series of lists or menus until you locate the information you're seeking, and you even can insert an "electronic bookmark" to tag places of interest. Many Internet public-access service providers and online utilities set up their own Gophers to assist you in burrowing or tunneling for information. If your connection supports graphics, you can use one of the many graphical Gopher programs, such as Win-Gopher.

**Veronica:** What would Archie be without Veronica? Veronica is to Gopher as Archie is to FTP. Veronica, which means "Very Easy Rodent-Oriented Netwide Index to Computerized Archives" (really!) helps you search for and locate information and Gopher-accessible resources; it's a built-in Gopher tool to help you find the Gopher server(s) with the information you need.

Veronica lets you specify a search term to find Gopher menus and items on a subject. After finding matching menu items, it creates a custom menu that lists the terms that match; you choose an item from that menu and burrow to it using Gopher. You can browse a Veronica menu as you would a Gopher menu.

**Telnet:** Telnet is a facility used to access other Internet computers. It's a tool that lets you log onto remote computers, access files, and even execute commands and run applications on the remote host as though logged in locally.

In effect, you can—within limits, of course—legitimately use your computer to drop in on selected computer systems and run them much as though they were your own. That procedure is known as a remote login, and it often requires that you be registered with the computer system and obtain a username and password.

But many systems allow limited access after you fill in an online questionnaire; such guest logins typically restrict the types of actions you can take at that site. There's also another use for Telnet: it's possible to log into your own computer from a remote

#### NAMES AND NUMBERS

## Public-Access Internet Providers and Online Services

America Online

8619 Westwood Center Drive Suite 200 Vienna, VA 22182 Tel. 800-827-6364

California Education and Research Federation Network (CERFNet)

P.O. Box 85608 San Diego, CA 92186-9784 Tel. 800-876-2373

## Internet Organizations and Groups

Computer Professionals for Social Responsibility (CPSR) P.O. Box 717 Palo Alto, CA 94302-0717

Palo Alto, CA 94302-0717 Tel. 415-322-3778

Electronic Frontier Foundation (EFF) 1667 K St., NW Suite 801 Washington, DC 20006-1605 Tel. 202-861-7700

#### Federation of Academic and Research Networks (FARNET)

114 Waltham Street Suite 12 Lexington, MA 02173 Tel. 670-890-9445

The Internet Society 12020 Sunrise Valley Drive Suite 270 Reston, VA 22091 Tel. 703-648-9888

#### National Public Telecommunication Network (NPTN)

P.O. Box 1987 Cleveland, OH 44106-0187 Tel. 216-498-4050

#### CompuServe

5000 Arlington Centre Blvd. P.O. Box 20212 Columbus, OH 43220-0212 Tel. 800-848-8199

**Delphi Internet Services** 1030 Massachusetts Ave. Cambridge, MA 02138 Tel. 800-695-4005

#### **GEnie Services**

401 N. Washington Street Rockville, MD 20850 Tel, 800-638-9636

## Netcom On-Line Communications Services, Inc.

3031 Tisch Way San Jose, CA 95128 Tel. 800-353-6600

#### **NetManage**

10725 North De Anza Blvd. Cupertino, CA 95014 Tel. 408-973-7171

#### Netscape Communications Corp.

501 E. Middlefield Road Mountain View, CA 94043 Tel. 415-528-2555

## Performance Systems International, Inc. (PSI Net)

510 Huntmar Park Drive Herndon, VA 22070 Tel. 800-827-7482

#### The Pipeline

150 Broadway Suite 1710 New York, NY 10038 Tel. 212-267-3636

#### Prodigy

P.O. Box 791 White Plains, NY 10601 Tel. 800-284-5933 location, using your own username and password.

Telnet is limited in that it remains in the text-based realm, and when you're hooked up to another computer system, its commands are the commands you need to use. Telnet slowly is going out of favor as other access methods—FTP, Gopher, and the Web—eclipse it in popularity.

**Wide Area Information Server** (WAIS): WAIS (pronounced "ways") is an Internet-based research system. WAIS lets you search more than 500 Internet databases by what's actually in the documents, rather than by just the document name. You can do a keyword search using WAIS to retrieve all matching documents and then read them. After typing in a few keywords from the document you're looking for, WAIS will find all the documents on those computers that contain those words within their text. You can access WAIS servers using Gopher, Telnet, or the Web.

**Internet Relay Chat:** This is a CB-like Internet feature in which people meet and chat in real time with one another. But instead of using a microphone, you use a computer keyboard and monitor screen to engage in conversations online.

Using IRC, you can chat with people in America and around the world; it's similar to CompuServe's CB Simulator and comparable features on other online services. One caution when chatting: don't assume anyone you meet online is who or what they say they are—you can assume any identity you want online.

MUDs, MUSHes, and MOOs: These are simulated online environments comparable to the role-playing games many people play on their PCs. There are MUDs (Multi-User Dimensions), MUSHes (Multi-User Shared Hallucinations), and MOOs (MUD Object Oriented). In them, the essential idea is that you create characters and do battle with dragons or spaceships, save princesses, or whatever. The difference with computer role-playing of the past is that there are other live players gaming online, and you can interact with those cyberplayers.

The World-Wide Web: Recently, the red-hot place to be on the Internet for both individuals and businesses has been the World-Wide Web, which seemingly came out of nowhere in



Here's a Computer Peripherals Viva 14.4/FAXp Pocket Modem that features automatic speed negotiation. Some commercial services still limit their access to 14,400 bps.



Shown here is a Practical Peripherals 28,800 bps PM288LCD stand-alone modem, which makes use of the fastest speed available over conventional telephone lines.

1994 to stand the Internet on its ear. Based on a new set of protocols, the Web is helping the Internet deliver the multimedia features that PCs are capable of: classy typography, multicolor graphics, convenient radio-button interactivity, and sound and video.

While Gopher is a menu-based, textual approach to browsing the Internet, the Web offers you a graphic alternative that can become a globe-traveling experience. As a preestablished system of links that simplifies the task of navigating among the resources of the Net, it's hooked into the rest of the Net in such a way—through a series of home pages—that lets you treat it as an interactive window on the whole Internet.

The Web has become an organizing system that makes it easy to find information and move among various Internet resources such as Gophers, FTP files, Telnet sites, USENET newsgroups, and more (see Fig. 1). It adds structure to the confusing reality of the Internet to help you navigate its fragmented resources.

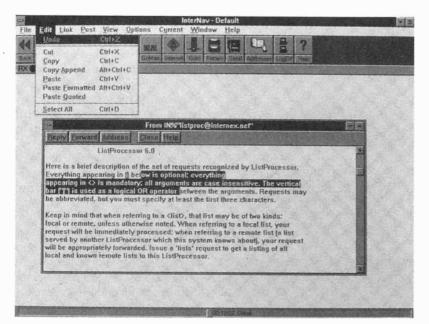
How does it do all that? The Web lets you browse the Internet by using hypertext links, created using a special protocol, HTML, or HyperText Markup Language, something like a Windows help file. When you a select a hypertext link by clicking on color-coded highlighted words or buttons, you can jump to another place in the same location or to another computer to browse that information or topic. As a user you don't need to know where any of the documents or other information are physically stored. (The Web also uses another special protocal, HyperText Transfer Protocal, HTTP, which supports fast network file trans-

Browsing in Style. The hypertext, hypermedia, and multimedia services offered by the Web are best utilized through a software tool known as a Web browser. It's a computer program used to find and display the hypermedia resources of the Web. It presents Web information in a visually attractive format familiar to Windows, Macintosh, and other graphical user interface (GUI) users.

What you see when you load most browsers looks like a magazine page. There are bullet-style lists of places and things, icons and images, upon which you can click. Clicking on highlighted words sends you to another page. That subsequent page could be local or found on a server halfway around the world. You can then download images or text.

A bonus you get with a browser is that you can use it for more than just browsing the Web. You also can download files, access Gopher sites, read USENET newsgroups, do Archielike keyword searches, and much more using its GUI capabilities.

The original Web browser, Mosaic, was developed at the National Center for Supercomputing Applications (NCSA) at the University of Illinois in Champaign-Urbana. Because the NCSA Mosaic program was de-



This screen shot shows the InterNaV Windows software from Phoenix Technologies, Ltd. The software comes as part of a book/disk package called the Phoenix Internet, which includes 10 free hours on the Delphi Internet Service.

veloped with government funds, it was placed in the public domain and spread like wildfire over the Internet, where it was posted everywhere for free downloading. (The latest version of Mosaic is available online; look for MOS20B1.EXE.)

Various proprietary NCSA Mosaic offshoots have been developed. Those include SPRY Mosaic, Cello, Netcom NetCruiser, Netscape Navigator, Pipeline, Spyglass Enhanced Mosaic, MacWeb, NetManage Chameleon/WebSurfer, and others. Often NCSA Mosaic or a derivative browser is distributed free or at low cost when you open an account with an Internet public-access service provider. (There's also a text-only hypertext browser called Lynx that you can use if you can't use graphics on your system.)

How difficult is it to create Web pages? Hypertext electronic publishing is easily within the capability of most anyone who can use a word processor (Microsoft and WordPerfect offer HTML editors as free add-ons to their word-processing software). And a number of excellent home page how-to books are available from a variety of publishers (see the "Internet Books and Book/Disk Packages" box). The Prodigy online service also has developed a feature, known as Home Page Creator, that lets members create their own Internet home

pages without even knowing the HTML programming language.

Connecting to the Net. As the computer world regroups around the internet, access is being taken for granted. IBM's OS/2 Warp operating system offers a built-in connection via the company's own Advantis network, while Microsoff's Windows 95 offers an Internet connection through the newly launched Microsoff Network. Just about any fast, modem-equipped, Windows-based PC or any Mac offers all the horsepower you need for Internet browsing.

As little as a year ago, if you were on the Internet at all you might have had to settle for a tenuous telephone connection that reduced your PC to little more than an old-style, text-only, "dumb" terminal. You could log onto someone else's computer, send email, and read text files, but not much more. An explosion of new Internet software has changed that, putting a full-fledged Internet connection within reach of practically anyone.

Internet access now is available via a variety of media paths, from simple telephone dial-up to high-speed fiber-optical connections. Direct connection using permanent, high-speed links still is the most practical and desirable for businesses, universities, and government organizations. If you can use such direct connec-

tions, great. But you also can surf the Internet and its Web yourself, from your own home. All you need is your own PC, a modem, an ordinary telephone line, the right software, and a provider.

For most individual users, the simplest and best route to Internet access probably is through commercial online services and through publicaccess service providers. We'll take a look at both.

**Commercial Services.** There are around 8 million people who subscribe to commercial online services. Those services have been around for about 15 years and offer a great deal for the money, which now typically runs about \$10 per month for basic service. They're like large "pay BBSs" and offer their own news, weather, and sports; e-mail; shopping; travel; bulletin boards and forums; games; chatting; educational services; information and reference databases; files; and now, an Internet connection.

The majors, like America Online, CompuServe, Prodigy, and Delphi offer you varying degrees of Internet access; they're all aiming for complete access in the near future. Most online services are limited to 9600 or 14,400 bits-per second (bps)—9600 bps is about the slowest you can use on the Web-but are beginning to offer 28,800 bps service. There also are plans to offer high-speed Integrated Services Digital Network (ISDN) access at up to 128,000 bps, but those fast-lane telephone line upgrades are months away, at least, and ISDN access is expensive.

Let's briefly examine the major online services that have varying types and degrees of Internet connectivity:

CompuServe: This sprawling H&R Block subsidiary's wide variety of services and databases makes it a first choice among many researchers, PC power users, businessmen, and professionals. It gives you access to an immense array of travel services, financial information, software, online shopping, and more. CompuServe also has several hundred online forums.

CompuServe offers a high level of Internet access, including USENET newsgroups, FTP, Telnet, e-mail, Gopher, and now the Web (see Figs. 2 and 3), Both the Mac and IBM PC are supported. CompuServe's basic rate is \$9.95 a month, which gives you unlimited access to about 100 basic services and three free hours of Internet access a month.

America Online: AOL is a rapidly expanding online service that challenges industry leader CompuServe in many areas, especially with its very attractive GUI. New services are added regularly, and there's almost complete access to the Internet.

The AOL software supports the Mac, DOS, and Windows, and the service recently integrated a derivative of BookLink Technologies' Interworks in its access software. AOL's base rate is \$9.95 per month, which includes 5 hours of access time. It offers unlimited e-mail privileges and considerable Internet access, similar to that offered by CompuServe (see Figs. 4 and 5).

**Prodigy:** The Prodigy Information Service is a joint IBM-Sears online venture. It's become one of the largest services, mainly due to the colorful, easy-to-use access software. The software is available in Mac, DOS, and Windows versions.

Prodigy features full Internet access and was the first to offer a Web browser. With a click of your mouse, you can jump from the regular Prodigy service to the Web. Prodigy's basic service costs \$9.95 per month; that includes unlimited access to "core services" and 2 hours of "plus services." Prodigy also offers a novel feature that lets you easily create your own Web home page. Non-Prodigy members can access those homemade Web pages using a list searchable by member name and state.

**Delphi:** Delphi Internet Services was the first major online service with a full-featured Internet connection. It offers text-based access to all major Internet resources, but a new graphical interface should be available for Web browsing by the time you read this

There are two access options. One includes 4 hours of non-prime-time connect time for a \$10 basic monthly service charge; prime time hours are \$9. A second plan is the 20/20 plan; \$20 per month gives you 20 hours of non-prime connect time. Both plans charge \$3 a month extra for Internet access.

**Major Public-Access Providers.** If you want Internet dial-up access without the trappings of an online service, you often can get more hours—sometimes even unlimited access—for less money with this type of service provider.

There are two distinctly different types of service you can sign up for, although often a single provider can offer both types of service as alternatives. Typical basic account charges range from about \$10 to \$50 per month, depending on the plan.

The more robust access option is a direct dial-up account. That type of account offers TCP/IP access, either through a SLIP (Serial Line Internet Protocol) or PPP (Point-to-Point Protocol) account. Those types of service include a dial-up connection, and thus let you connect your computer to the Internet using an ordinary telephone line and modem, the next best thing to a direct Internet connection. Both SLIP and PPP, a newer and some say better form of connection than SLIP, let your computer use the industry-standard TCP/IP protocol.

To use such a dial-up connection, you must run a TCP/IP program unless TCP/IP support is built into your operating system. Thus, you'll probably need to have a shareware program called Trumpet WinSock, short for "Windows Sockets" (look for TWSK20B.ZIP online), or other "TCP stack" connectivity software that tells your PC how to talk to a dial-up connection.

Such connectivity software effectively makes your PC a temporary part of the Internet. That means that you can take advantage of all Internet services, including transferring files directly to your own PC and using advanced software tools like the Web browser. You also might need a dialer program to connect.

A second type of account is a basic dial-up terminal account known as a command line or "shell" account. Such accounts are simple to set up but don't give you the flexibility or the ability to run Internet tool software (such as a Web browser) on your PC—you're limited to what your service provider offers on its system. Command line or shell interfaces are relatively "dumb" and non-graphical, and so might be harder for beginners to use productively. However, those with somewhat less powerful PCs and

modems have no choice but to use those more limited Internet access accounts.

Until recently, SLIP/PPP connections have been a pain for you to set up and configure. But a number of new, easy-to-set-up software and service packages are offered by national providers and by a host of local and regional providers. Both can offer you the essential software you need to start, along with any needed set-up and technical support. Here are a few examples:

**Netcom:** Netcom On-Line Communications Services offers you custom software that gives convenient access to major Internet features, including the Web. There's a \$25 setup fee plus \$19.95 per month. That includes 40 hours of primetime use, and 380 hours of non-primetime and weekend hours. The software for Netcom's NetCruiser provides a full range of Internet access.

**Pipeline:** User-friendliness is promised by the Pipeline, a provider with slick Windows point-and-click software. The service costs \$15 a month with five free hours and \$2 for each additional hour, \$20 a month for 20 hours, and \$35 for unlimited access.

**Performance Systems International:** Another popular service provider is Performance Systems International, with its PSI Net. PSI Net offers full-featured dial-up connections and the Instant InterRamp access software, which includes access to the Web and other Internet features. Costs are \$9 setup, \$9 per month for 9 hours, and \$1.50 per hour over 9 hours.

Local Access Providers and Free-Nets: With most service providers, you have to dial a long-distance number, a local access number, or an 800 number that results in a long-distance toll or communications surcharge. Those charges are in addition to the provider's basic fees, and they can add up fast.

If you're lucky enough to live in an area where there are local service providers who offer the type and level of service you need, check them out. You might even find their service to be as good as the nationals. Of course, the advantage of using a local provider is that you don't have long-distance telephone tolls or communications surcharges to contend with.

(Continued on page 91)

hile still in the womb, we are first exposed to the sounds of our mothers' breathing as well as the pounding of their hearts. From that point, through birth and on, we are constantly surrounded with sound. But not all of the sounds we are exposed to each day are completely safe for our hearing.


It is common today, for example, to see people jogging while immersed in sound from a set of headphones connected to a portable CD player. However, chances are you will also be able to hear their music selection as they pass by, which is a good indication that they might be damaging their hearing. Similarly, while car manufacturers have tried to reduce road noise and wind noise, they have also surrounded drivers and passengers with multi-speaker stereo systems that can achieve levels dangerous to hearing.

What can you do to make sure your surroundings are safe for your ears? Well, you can either walk around with earplugs on, just in case, or build the practical *Sound-Level Meter* described in this article. The unit provides a visual readout of just how many decibels (dB) you're absorbing, using a solid-state LED bar graph with a dynamic range from 30 to 120 dB. It is shirt-pocket sized and highly portable, so you can take it with you to work, to a club, or even to the theater.

**Sound and Hearing.** Just about everything that moves through the air produces vibrations that we perceive as sound. In nature, the loudest sounds are produced by hurricanes, volcanic eruptions, and of course, thunder. Sounds made by humans are the most intense as well as the most persistent, though. Anyone who listens to a jack hammer for half an hour or who goes to a rock concert can attest to that.

At frequencies below 500 hertz, almost any part of the body can detect vibrations; the fingertips are especially sensitive to such vibrations. But the vibration required to stimulate the hearing threshold is still far more sensitive. At the human-hearing threshold, the vibration of the eardrum causes a displacement of one-billionth of a centimeter, less than the diameter of a single hydrogen atom.

The sensitivity of a high-impedance



BY RICHARD PANOSH

Use it to find out just how safe your surroundings are for your hearing.

microphone is generally expressed as so many dB down from a reference. Usually that reference is:

 $0 dB = 1V_{rms}/\mu Bar$ 

where 1 atmosphere of air pressure = 1 Bar at 1 kHz. The Panasonic WM-52BM microphone used in the Sound-Level Meter has a rated sensitivity of  $-64\pm2$  dB, and will provide 631  $\pm$  147  $\mu V_{rms}/\mu Bar$ . Today the proper unit for that microphone is  $-44\pm2$  dB where the reference is 0 dB =  $1V_{rms}/Pa$  (pascal) at 1 kHz. Pascal units increase the older  $\mu Bar$  units by exactly +20 dB.

A human ear operates exactly like a microphone to detect sound-pressure waves and convert them to electrical signals that are sent to the brain for processing. The intensity of those pressure waves is interpreted as loudness while the frequency of the wave produces the tone of the sound. Now,

the sound intensity perceived by the ear cannot be directly measured, but it has been related to a sound-pressure level (SPL) through careful measurements.

The threshold at which we can perceive a 1-kHz tone is taken as the 0-dB SPL that corresponds to  $0.0002~\mu Bars$ . That is a remarkably small pressure change that indicates the extreme sensitivity of human hearing.

Table 1 illustrates the SPL levels of typical sounds and environments. Ordinary breathing at 10 dB corresponds to a pressure change of  $0.0006~\mu Bar$ . At the other extreme, a space launch produces a pressure vibration of 140 dB, over three million times larger, or 0.002 Bar. Sounds above 100 dB are disagreeable to most people, and prolonged exposure to intensities above 80-90 dB can produce noise-induced hearing loss. Those losses begin with the higher frequencies and progress downward to lower frequencies. A person might recover from such noise-induced hearing loss after a period of rest in a quiet environment, but routine ex-

TABLE 1

Perceived	Sound and the Decibel Scale
	1
Decibel	Description
0	Threshold of hearing
10	Ordinary breathing (barely audible)
20	Rustling leaves in a gentle breeze
30	Country house (quiet)
40	City house
50	Classroom, quiet restaurant (moderate)
60	Large store, ordinary conversation
70	Factory, inside car in heavy traffic (noisy)
80	Downtown street at rush hour, vacuum cleaner
90	Large truck that is 45 feet away (very noisy)
100	Subway train
110	Construction site (nearly intolerable)
120	Jet plane taking off from 180 feet away
130	Machine gun fire at close range (intolerable)
140	Space launch, thunder with nearby lightning stroke (painful)

posure to that condition over a prolonged duration will lead to permanent hearing damage.

At an SPL level of 100 dB, the pressure changes become 100,000 times larger (20 µBars). It is not surprising, then, that sound pressures of extreme intensity can damage our hearing. The level at which damage is sustained is also a function of duration. Federal, state, and local agencies have established standards on acceptable levels and duration. Table 2 presents one standard from the U.S. Department of Labor for noise regulation. Amplified rock music can easily exceed those limits at just 100 dB(A) for a couple hours.

Note that in Table 2 and in several places in this article the dB measurements are given in terms of dB(A). Here's what that term refers to: The greatest sensitivity of human hearing occurs just above 1 kHz; that sensitivity decreases as frequencies go lower or higher. A device designed to follow the response of the human ear works on a weighted curve—an A-weighted curve. Therefore, the unit is dB(A).

Because sound waves generally radiate spherically outward in all directions, the SPL decreases as the square of the distance. The distance between the source of sound and the point of measurement is, therefore, very important. Table 3 gives the dB attenuation for several convenient measuring distances. Notice that when the distance increases ten times, the dB attenuation is just -20dB (that relationship only holds for spherical waves in a large room without reflections). The 10-dB-per-segment display of the Sound-Level Meter and its large dynamic range can be easily used to demonstrate that relationship.

**Logarithmic Amplifiers.** The design of the Sound-Level Meter is based upon the successive log-detection amplifier used in the Signetics NE614 high-frequency IF amplifier. That IC was originally designed for cellular-telephone applications. It belongs to a family of related devices, one of which also includes an NE602-type mixer on a single die to make a complete, low-power, single-chip, high-performance receiver.

The successive log amplifier provides a detected output signal, re-

TABLE 2

	Acceptable Noise Levels (U.S. Department of Labor)		
Sound level (dB(A))	Duration per day (Hours)		
90	8		
92	6		
95	4		
97	3		
100	2		
102	1,5		
105			
110	0.5		
115	0.25 or less		

TABLE 3

Increase in distance	Sound pressure reduction (dB)
2 times	-6.02
3 times	-9.54
4 times	-12.04
5 times	-13.98
6 times	-15.56
7 times	-16.90
8 times	-18.06
9 times	-19.08
10 times	→20.00

ferred to as the RSSI (Received Signal Strength Indicator), which is proportional to the received signal strength over about a 90-dB dynamic range. In cellular telephones, that feature is valuable to indicate the operating extremes of the communications channel and to indicate the proper times to exchange cells to maintain a solid signal-to-noise ratio.

Logarithmic amplifiers fall into a category between linear amplifiers that can handle perhaps a 20-dB dynamic range and limiting amplifiers, where most of the amplitude information is lost through clipping action. What also makes a logarithmic amplifier ideal for this project is that it offers instantaneous signal compression with fast response as compared to an automatic gain-control stage or a range-changing amplifier.

**Circuit Description.** Figure 1 shows the schematic diagram of the Sound-Level Meter. Power for the circuit is provided by B1, a 9-volt battery. Total battery current is 14.5 mA, so an al-

kaline battery should last about 250 hours.

Audio signals are picked up by microphone MIC1. The output of MIC1 is buffered by Q1 to maintain the 3000-ohm load of resistor R2. The input impedance at pin 16 of the NE614 (U1) is 1600 ohms; R4 provides an additional 1600 ohms of resistance to reduce the gain on the high end and preserve the RSSI linearity. Capacitors C2 and C3 provide low- and high-frequency roll-off, respectively (that allows the unit to follow an A-weighted curve).

Capacitors C4 and C7–C9 are used as filters to bypass internal bias voltages within U1. An external coupling scheme is used between pins 14 and 12 of U1 to couple the first, internal, IF-amplifier stage to the second-stage limiter amplifier.

The RSSI signal is a current source that flows through R6 to establish a voltage at pin 5 of U1; the RSSI output voltage is a function of the input SPL. Capacitor C10 filters that voltage to remove high-frequency components. The slope of the RSSI line is nominally 0.084 V<sub>cc</sub>/10 dB. Op-amp U2-b is configured as a non-inverting voltage buffer with a gain of 1.2; that gain, multiplied by the RSSI slope, produces a slope of 0.1V<sub>cc</sub>/10 dB to the remaining circuitry, which includes the display and the power supply.

The components connected between U2-b and U2-a make up a lowpass filter to give the meter a slow response. A slow response is desirable so that the unit responds to an average of the noise and not the peak.

The display, DISP1, is a ten-bar LED that is used to indicate sound level in 10-dB increments from 30 to 120 dB(A). The display is driven by an LM3914 linear bar-graph driver, U5. The internal voltage regulator of U5 functions by establishing a constant current through R15, because the voltage between pins 7 and 8 is maintained at 1.25 volts. The resulting voltage at the emitter of Q2 is about 5 volts, which powers U1, U3, and the internal voltage-divider string of U5 at pin 6.

While the divider string is temperature dependent, the division ratio is very stable and accurate. When powered from Q2 at a constant voltage ( $V_{cc}$ ), U5's voltage steps remain stable at a slope of  $V_{cc}$  divided by the ten steps. The resulting slope is therefore 0.1  $V_{cc}$ /step, which compares nic-



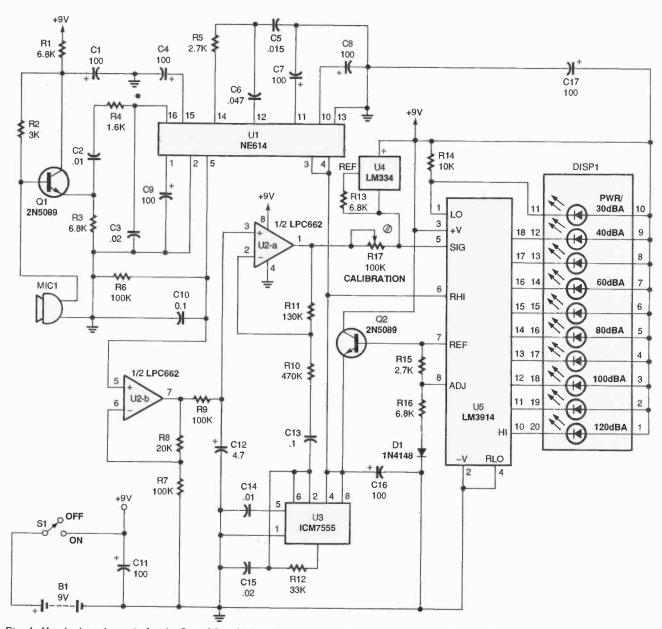



Fig. 1. Here's the schematic for the Sound-Level Meter. It uses an electret condenser microphone, MIC1, to pick up noise in a room. The unit then measures the level of that noise and displays it on DISP1, an LED bar-graph disply.

ely with the RSSI signal slope of 0.1  $V_{cc}/10$  dB. Therefore, each segment of the display will increase by 10 dB, independent of the exact magnitude of

While the slopes of the display driver and the RSSI signal are the same, they might not have the same offset. For that reason, an LM334, U4, is used to source a constant 10-microamp current through R17 to generate a fixed offset voltage on top of the composite RSSI voltage at the output of U2a. By adjusting the value of potentiometer R17, differences in microphone sensitivity can be accommodated so that the display reads properly from 30 to 120 dB(A). The

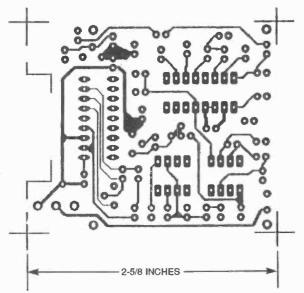


This board shot shows how DISPI looks when mounted properly.

proper readout of the display is also ensured by an ICM7555 timer, U4, which is configured as a self-excited. squarewave oscillator; the resulting peak-to-peak, 1-kHz signal of the timer is almost one step size of DISP1 (that's the equivalent of an LED bar).

Construction. The author's prototype for the Sound-Level Meter was built on a double-sided printed-circuit board. Building the Meter on a PC board with a good ground is strongly recommended because the NE614 is a high-frequency IC. If you would like to make your own PC board, you can use the solder- and component-side templates shown in Figs. 2 and 3, respectively. An etched and drilled board is also available from the source mentioned in the Parts List.

A parts-placement diagram is shown in Fig. 4. Cut the pins of the LED display to a length of approximately 3/16-inch. Mount the LED display sideways with pins 11 through 20 lined up



2-5/8 INCHES

Fig. 2. This is the full-size foil pattern for the solder side of the double-sided PC board.

Fig. 3. Here's the component side of the board.

#### PARTS LIST FOR THE SOUND-LEVEL METER

#### SEMICONDUCTORS

U1—NE614 high-frequency IF amplifier, integrated circuit U2—LPC662 dual operational

amplifier, integrated circuit U3—ICM7555 timer, integrated

U4—LM334 constant-current source, integrated circuit

U5—LM3914 linear bar-graph driver,

integrated circuit
O1, O2—2N5089 NPN transistor

D1-1N4148 silicon diode

DISPI—Ten-LED bar graph

#### RESISTORS

(All fixed resistors are 1/4-watt, 5% units.)

R1, R3, R13, R16-6800-ohm

R2-3000-ohm

R4-1600-ohm

R5, R15-2700-ohm

R6. R7. R9-100,000-ohm

R8-20,000-ohm

R10-470,000-ohm

R11--130,000-ohm

R12-33,000-ohm

R14—10,000-ohm

R17—100,000-ohm trimmer

potentiometer

#### CAPACITORS

C1, C4, C7, C8, C9, C11, C16, C17—100-μF, 10-WVDC, electrolytic

C2, C10, C13-0.1-µF ceramic-disc

C3, C15-0.02-µF ceramic-disc

C5-0.015-µF ceramic-disc

C6-0.047-µF ceramic-disc

C12—4.7-µF, 10-WVDC, electrolytic C14—0.01-µF ceramic-disc

### ADDITIONAL PARTS AND MATERIALS

MIC1—Electret condenser element (Digi-Key part no. P9970-ND or equivalent)

S1—SPST slide switch

B1—9-volt battery

Printed-circuit materials, project enclosure, battery snap with leads, IC sockets, wire, solder, hardware, etc.

Note: The following items are available from Vista (P.O. Box 1425, Bolingbrook, IL 60440; Tel. 708-378-5534): NE614 IF Amplifier—\$4.50 (plus \$3.00 shipping and handling); pre-etched PC board (NOISE-BRD)-\$10.00 (plus \$3.00 shipping and handling); kit of all parts including prepunched case with silk screen and battery (NOISE-KIT)-\$48.00 (plus \$5.00 shipping and handling); a fully assembled version is available with battery (NOISE-ASSEM)-\$59.00 (plus \$5.00 shipping and handling). Illinois residents please add 7.5% sales tax. Check, money order, and credit cards are accepted. For fast check verification, please provide street address (no P.O. boxes), telephone number, and driver'slicense number and state of issue.

free pins together with a wire and connect that wire to the solder pad closest to pin 20 of the LED display (see Fig. 4).

Next mount sockets for the U1–U4, making sure to observe proper orien-

should be located above the compo-

nent side of the board. Solder those

Next mount sockets for the U1–U4, making sure to observe proper orientation for each. The smaller, monolithic capacitors should be mounted next. Do not substitute other values for the capacitors, as most of the values tailor the bandwidth. Next, vertically mount the fixed resistors.

Mount the trimmer potentiometer, diodes, transistors, and the constant current source (U4). The electrolytic capacitors should be mounted next; make sure to match the proper polarity as shown in Fig. 4. Next install slideswitch \$1 so that about ½ inch of the leads protrude through the PC board. That will give the switch the proper height and clearance for the SerPac M6 case that comes with the Sound-Level Meter kit.

Trim the battery-snap leads to approximately 2½ inches, and solder them to the board, using the partsplacement diagram as a guide. You might want to apply silicone rubber to where the leads attach to the board to reduce the strain on the joint.

Clean the board of residual flux before installing the microphone (make sure that the component doesn't make contact with any cleaning solvents). The microphone used is a Panasonic WM-52BM (Digi-Key part

(Continued on page 94)

play should be pointing away from the board, and pins 1 through 10

with the pads along the component side of the board. The face of the dis-



he great day has come—you have just built the Scanner Converter described elsewhere in this issue, or have built or purchased a similar unit. You hook it up, thinking about all of the new frequencies you are going to be able to listen to, only to be disappointed in the apparent performance. All seems to be working

Then it hits you—it's the antennal Your old antenna is not optimized for your new frequencies. Not to worry; you have a couple of alternatives. One is to buy a commercial 800-MHz antenna. Those are great; commercial antennas are well made, durable,

properly, so what went wrona?

and have excellent performance. But they do have one disadvantage, they're expensive.

BY JAMES A. WILLIAMS

The second alternative is to build your own. The 800- to 900-MHz Scanner Antenna described here can be built in a couple of hours, or less, and costs around \$5.00. While it is tweaked for the range of 800–900 MHz, it also does a great job for local reception on the other VHF/UHF bands. Building your own antenna also gives you the

opportunity to get more involved with your radio/scanner hobby.

you've been missing on the

800-MHz band.

### A Quarter-Wave Ground Plane.

The antenna described here and shown in Fig. 1 is a quarter-wave ground plane. That simple and popular design is sometimes called an omnidirectional or non-directional antenna because it can receive RF signals from all compass directions.

The antenna consists of a radiator element that is 1/4-wavelength long and has four radials that are also 1/4-wavelength long. The radials at the bottom of a vertical antenna act as a ground under the antenna. That is the reason those antennas are called ground-plane antennas.

The required lengths for the radiator element and the radials can be found from the simple equation:

L(feet) = 234/f(MHz)

Assuming a center frequency of 850 MHz, the radiator and radial lengths should be about 3.5 inches. Because this is a receiving antenna, not a transmitting one, an approximate length is sufficient, making measuring and cutting the elements a lot easier.

**Building an Antenna.** Enough of the technical talk; lets make an antennal First you will need the Items given in the Parts and Materials List. Be sure to use a silver-plated SO-239 connector as specified; the less expensive and commonly available nickel-plated ones will not work. Once you have gathered all the Items, start by cutting (Continued on page 94)

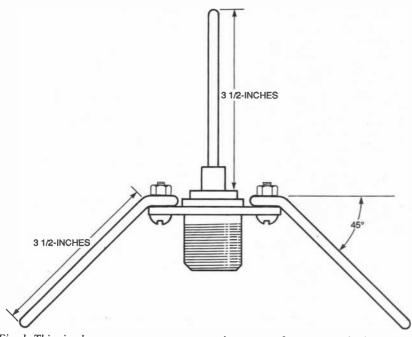


Fig. 1. This simple quarter-wave antenna can improve performance on the 800-MHz band and can be built in just a couple of hours.



Only NRI at-home training gives you in-demand programming skills in three of today's hottest computer languages: OBasic, C, and Visual Basic.

Plus, you now train with and keep state-of-the-art programming tools: a powerful 486DX2/66 MHz multimedia computer system featuring 8 meg RAM, 420 meg hard drive, color monitor,

CD-ROM drive, and Windows 95!

#### Prepare for today's newest programming opportunities

The Bureau of Labor Statistics forecasts that job opportunities for computer programmers will increase much faster than the average over the next 10 years, with as many as 40,000 new jobs opening up by 2005.

Now, with NRI, you can get the new skills you need to build a top-paying career — even a full- or part-time business of your own — in this high-growth field.

#### No experience needed — NRI's Discovery Learning Method builds your programming skills step by step

With NRI's unique Discovery Learning Method, you get hands-on programming experience as you master today's most

popular languages and programming environments. Step by step, you learn to create the kinds of full-featured, powerful programs today's employers and clients demand:

95!

- You start with OBasic, learning to develop programs in a DOS-based environment as you actually create and modify several programs of your own.
- You move on to master C, a sophisticated language that's become the programming tool of choice for a variety of applications.
- You're then ready to explore Visual Basic, a high-level, object-oriented language designed specifically for creating programs in a Windows environment.

Best of all, you master these important languages as you train with and keep the most powerful computer system available from any school!

#### Send for your FREE catalog today!

See how NRI can give you the programming skills, the full-featured computer system, and the state-of-the-art software you need to get started in this top-paying field. Call or send for your free catalog today!

If the coupon is missing, write to us at NRI Schools, McGraw-Hill Continuing Education Center, 4401 Connecticut Avenue, NW, Washington, DC 20008.

CALL 1-800-321-4634 pvt 1205



powerful 486DX2/66 MHz multimedia computer system with all these state-of-the-art features:


- 486DX2 microprocessor
- 8 meg RAM installed
- 420 meg hard drive
- 3.5" floppy drive
- Super VGA color monitor with .28mm
- Pentium Overdrive-ready socket
- Math coprocessor
- Double-speed CD-ROM drive
- · Sound Blaster-compatible sound card and speakers
- 9600/2400 baud fax modem
- Windows 95 the very latest version of this popular graphical interface

CALL 1-000-321-4034,6x1. 129.
SEND TODAY FOR FREE NRI CATALOG
Schools  McGraw-Hill Continuing Education Center 4401 Connecticut Avenue, NW, Washington, DC 20008
Check one FREE catalog only COMPUTER PROGRAMMING PC Applications Specialist LAN Specialist Microcomputer Servicing Desktop Publishing with PageMaker Bookkeeping & Accounting Multimedia Programming NEW! Associate Degree in Accounting
NameAge
Address
City
State/Zip

Accredited Member, National Home Study Council

5413-1195





# BY JAMES BAILEY **Flash-Battery Tester**

Just how good are the batteries you're using in your flash? Use this project and your PC to find out.

ant to know exactly how a particular brand or type of battery performs in your electronic flash? Well, if you have a PC, you can use it and the Flash-Battery Tester described in this article to evaluate different batteries in your flash and get a permanent record of how well they did.

With the Tester, there's no need to invest in or build an expensive analog-to-digital converter or data-acquisition system. Neither will you need to write several pages of complex code to do the testing. Just enter into your PC the short BASIC program listed within this article, plug the Tester into the computer's serial port, and you're all set.

Battery Differences? We'll get to how the Tester works in a moment. But first, let's just take a brief look at how different types of batteries behave in different ways when used with a camera flash.

Figure 1 contains a graph showing how one brand of "AA" alkaline batteries compares with "AA" lithium ones. As you can see, lithium batteries maintain a shorter recycle time for a greater number of flashes. After 150 flashes, an alkaline battery takes almost 29 seconds to recycle the flash, while a lithium battery only takes 10 seconds to recycle after the same number of flashes.

But the differences don't end with types of batteries. Different brands of the same type of battery can perform significantly better or worse than each other as well. So, as you can see, there are lots of tests to perform with the Flash-Battery Tester.

Circuit Description. The schematic for the Flash-Battery Tester is shown in Fig. 2. Power from a 9-volt battery, B1, is fed to a 78L05 regulator, U3. The IC then produces a regulated 5 volts to power the rest of the circuit.

A cadmium-sulfide photocell, PC1, conducts when a connected flash's ready light comes on and illuminates it. When current flows through PC1, U1a and U1-b, two sections of a 74HC132 quad Schmitt trigger NAND gate, produce a sharp-edged TTL high. A MAX232, U2, converts the high to an RS232 low that is compatible with the PC's serial port. The MAX232 also takes an incoming serial-port pulse and converts it to TTL levels to fire the flash via SCR1, a C106D2 silicon-controlled rectifier.

As mentioned earlier, the circuit works with a BASIC program (see Listing 1). That program fires the flash by sending a brief pulse through plug PL1 to the serial port's DTR pin. The program then starts timing how long it takes for the flash to recycle. In other words, the program "looks" at the CTS pin over and over until it sees that it went low. That happens when the photocell is lit by the flash's ready light. The program records the elapsed time and then continues counting until one minute elapses.

At that time the DTR pin is cycled again to fire the flash and the process is repeated. The test concludes when the recycle time exceeds 45 seconds.

Construction. There is nothing critical about the layout of the Tester, so any project-building method can be used. For those who would like to etch a PC board, however, a full-size template is shown in Fig. 3.

If you use a PC board, refer to the parts-placement diagram in Fig. 4 when installing the components. Begin by mounting IC sockets for U1 and U2. Make sure they are oriented properly. Then, go on to install the resistors and capacitors, making sure to match the polarity of the latter with what's shown in Fig. 4.

Next go on to soider U3 and SCR1 to the board. Make sure to follow the orientation shown for the components in the parts-placement di-

Now we get to a slightly more tricky part, the photocell assembly. Cut an elastic strap to a length of approximately 7 inches. Sew the strap so that it makes a band or loop, and then cut a hole in it.

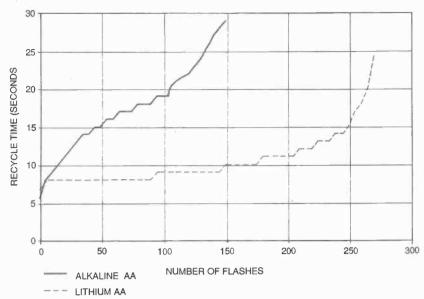


Fig. 1. As this comparison chart shows, typical lithium batteries keep shorter flash recycle times for a greater number of flashes than do alkaline ones.

using a large center punch.

Solder two-conductor wire to the photocell's leads. Unless the photocell's leads are very short, insulate the connections with shrink tubing. Center the photocell in the eyelet so that the sensor points into the band, and epoxy the photocell in place. When the epoxy is cured, you might want to reinforce the leads with more epoxy or silicone caulk.

When the photocell assembly is ready, take the loose ends of the wire and attach the conductors to their appropriate points on the board (see the parts-placement diagram). The elastic band should easily slip over your flash.

Use one end of a flash sync cord to connect the Tester to your flash (sync cords are available at any photo

#### LISTING 1 390 20 KEY OFF 400 ' 30 C\$=" 405 LOCATE 1.1:PRINT C\$:LOCATE 1.1:PRINT 80 90 ' "FLASH IS CHARGING" 410 T%=(INP(&H3FE)AND &HFF) 415 IF T%>5 THEN GOTO 420 105 1 417 LOCATE 1,1:PRINT C\$:LOCATE 1,1:PRINT"READY 110' LIGHT IS ON' 115 CLS: LOCATE 1,1:INPUT"ENTER DATA FILENAME ":FILENAME\$ 420 LOCATE 2,1:PRINT C\$:LOCATE 2,1:PRINT USING 120 FILENAME\$="A:"+ FILENAME\$+".PRN" "##.##";TIMER-F 130 OPEN FILENAMES FOR APPEND AS #1 430 IF T%>5 THEN GOTO 405 440 B=TIMER-F 140 N%=0 150 INPUT "ENTER SAMPLE DESCRIPTION 450 N%=N%+1 460 GOSUB 1000: \*\*\*\*\*\*\*\*\*\* SAVE READING TO ':SAMPLE\$ 160 PRINT #1, SAMPLE\$ 465 ' \*\*\*\*\*\* IF RECYCLE TIME IS >45 SEC, THEN 170 PRINT #1,"FLASH #";",";"SECONDS" TERMINATE TEST \*\*\*\* 470 IF B>=45 THEN GOTO 9000 190 500 ' \*\*\*\*\*\*\*\*\* NEXT CYCLE 205 ' 515 LOCATE 5,1:PRINT"ELAPSED TIME= " 210' 215 CLS:LOCATE 1,1:PRINT "PRESS ANY KEY TO 520 LOCATE 5,17:PRINT USING "##";TIMER-F 530 IF TIMER-F>=60 THEN GOTO 550 START TEST 220 A\$=INKEY\$:IF A\$="" THEN GOTO 220 540 GOTO 520 230 CLS 550 CLS:GOTO 310 240 995 270 1005 280 ' 1010 PRINT #1,N%;",";B 310 F=TIMER 1020 RETURN 320 OUT &H3FC,(&H1 OR INP(&H3FC)) 8990 330 FOR 1%=1 TO 10:NEXT 1% 8900 ' \*\*\*\*\*\*\*\* CLOSE DISK FILE AND END TEST 340 OUT &H3FC,(&HFE AND INP(&H3FC)) 350 FOR 1%=1 TO 1000; NEXT 1% 8910' 360 9000 CLOSE #1 370 10000 END

Pass one half of a brass eyelet through the hole in the band, and put a few drops of white glue around the edges of the hole to keep the edges from fraying. Slip the other half of the eyelet through the first half's opening. Secure the halves together using a swagging tool or by hammering them

store). Cut off the end that doesn't go to the flash, strlp the exposed leads, and solder them across SCR1 as shown in Fig. 4.

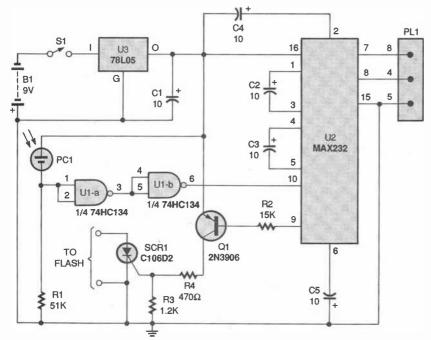


Fig. 2. This is the schematic for the Flash-Battery Tester. A MAX232 (U2) and a 9-pin D plug (PLI) provide a simple interface to a PC.

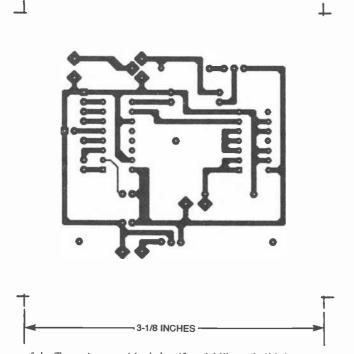


Fig. 3. Layout of the Tester is not critical, but if you'd like to build the project on a PC board, use this template to etch your own.

Mount the board in a suitable project enclosure. Using the parts-placement diagram as a guide, attach a battery snap and leads for switch \$1 to the appropriate points. Mount the switch to the enclosure and connect that component to the leads you just mounted.

The last step is to attach the proper pins of PL1, the 9-pin D plug and shell,

to their proper points on the board. Use a four-conductor wire to accomplish that.

**Checkout.** Install a 9-volt battery and turn \$1 on. Connect a voltmeter between pins 5 and 8 of PL1. Be sure that the photocell is somehow kept dark. The voltmeter should read between 8 and 10 volts, and pin 8 should

#### PARTS LIST FOR THE FLASH-BATTERY TESTER

#### SEMICONDUCTORS

U1—74HC134 quad Schmitt trigger NAND gate U2—MAX232 RS232 interface U3—LM78L05 5-volt regulator Q1—2N3906 PNP transistor SCR1—C106D2 silicon-controlled rectifier

#### RESISTORS

(All resistors are ¼-watt, 5% units.) R1—51,000-ohm R2—15,000-ohm R3—1200-ohm R4—470-ohm

#### ADDITIONAL PARTS AND MATERIALS

CI-C5-10-µF, 16-WVDC. electrolytic capacitor PCI—Cadmium-sulfide photocell SI-SPST miniature toggle switch PL1-9-pin D plug and shell Printed-circuit materials, project enclosure (Radio Shack 270-222 or equivalent), electronic flash-sync cord (should fit your flash), IC sockets, 9-volt battery and connector, two-conductor wire (such as speaker wire) for photocell, four-conductor wire (such as telephone wire) for D plug, elastic strap, brass eyelet, epoxy, wire, solder, hardware, etc.


be positive. Shine a flashlight at the photocell; the voltmeter should now read the same voltage, but pin 8 should be negative.

Strap the photocell around your flash so the photocell sits directly over the ready light. Turn on the flash. When the ready light comes on, pin 8 of PL1 should again switch from positive to negative.

Temporarily connect pin 8 of PL1 to pin 4. Keep the photocell dark. Connect your flash to the sync cord, and turn on the flash. Measure the voltage across SCR1; it will be between 5 and 250 volts, depending on the type of synchronizing interface the flash has, but the actual voltage is not important. What is important is that the anode of SCR1 must be positive with respect to its cathode. If not, disconnect the flash, turn off S1, and reverse the wires from the sync cord to SCR1.

Reconnect the flash, if necessary, and turn on \$1 and the flash. After the flash's ready light comes on, shine the

(Continued on page 93)



Here's how to make your own BALUN, matching, and other broadband RF transformers.

#### BY JOSEPH J. CARR

roadband radio-frequency (RF) transformers are used extensively by SWLs and ham operators to match the impedance of antennas to the 50-ohm system impedance that is standard on most receivers and transmitters. In some cases, those transformers also convert a balanced load to an unbalanced one consistent with coaxial-cable use. Such transformers are called BAL-UNs (for BALanced UNbalanced). Not all RF broadband transformers are BALUNs, however, even though it is common among both SWLs and hams to use the term "BALUN" universally. There are also balanced-to-balanced (BAL-BAL) devices and unbalanced-to-unbalanced (UN-UN) devices.

For those who are not familiar with the concept, a "balanced" device means that the signal voltage is not referenced to ground or any common point. An example is the feedpoint of a half-wavelength dipole. Conversely, in "unbalanced" devices the signal voltage is referenced to ground. An example is the coaxial antenna input of a receiver.

While one can buy RF transformers, especially BALUNs, in certain standard versions (e.g. 1:1 and 4:1 impedance ratios), odd versions are harder to find. In addition, receiver owners might not like the bulky transformers used by ham operators. Those transmitting transformers are large because they have to handle high RF-power levels. A receiver can make do with much smaller transformers.

**Transformer Basics.** A transformer is an electronic component consisting of at least two magnetically coupled windings of wire wound over a common core (see Fig. 1). The winding connected to a source of electrical current is the primary winding, while the winding connected to the load (resistor  $R_{\rm L}$  in the figure) is the secondary winding.

In a radio-receiver antenna system, the antenna is the "signal generator" and the receiver is the load, but otherwise the setup is conceptually very similar to Fig. 1. When a primary current ( $I_p$ ) flows, it sets up a magnetic field around the winding. That field induces current  $I_s$  into the secondary winding, and that current flows in the load resistor.

Transformers come in a wide variety of types and uses, but for this article the class that we will concern ourselves with are broadband RF transformers. Those transformers are wound over a variety of different core types, including: air, powdered iron, and ferrite. Those materials are efficient at RF, but not at lower frequencies.

There is a very definite relationship between the voltages and currents found in the primary and secondary windings. The voltage across the secondary winding is directly proportional to both the voltage applied to the primary winding, and the turns ratio between primary and secondary windings; i.e. the ratio between the number of turns in the primary (N<sub>P</sub>) and secondary (N<sub>c</sub>):

$$V_D/V_S=N_D/N_S$$

The currents in the two windings are inversely proportional to the turns ratio, or:

$$N_P/N_S = I_S/I_P$$

If you combine those two equations, you will find that  $V_P|_P = V_S|_S$ , which is a constant.

Impedance-Matching Transformers. Transformers not only change voltages and currents, but they also can transform impedances. When you find yourself dealing with a 12-ohm impedance at the feedpoint of a quarter-wavelength vertical antenna, and need to match it to a 50-ohm receiver input or transmitter output, then an impedance transformation of 50/12, or about 4:1, is needed. As in our earlier discussion, the impedance transformation is a function of the turns ratio:

$$N_p/N_s = \sqrt{Z_p/Z_s}$$

Suppose we need to match a 500-ohm long-wire antenna to a 50-ohm receiver input (a 10:1 impedance transformation), working the above equation shows us that the primary to secondary turns ratio needs to be about 3.2:1.

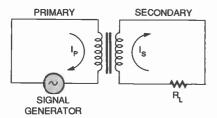


Fig. 1 The circuit of a basic transformer consists of two (or more) windings of wire over a common, magnetically coupled, core.

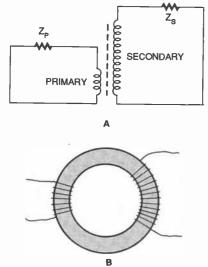


Fig. 2. A basic step-up (or step-down if reversed) transformer is shown in A, while B shows how such a transformer could be wound on a toroidal form.

We sometimes speak of the load impedance being "reflected" into the primary circuit. That term refers to the apparent impedance seen looking into the transformer primary when a given impedance is connected across the secondary. Consider Fig. 2a in which an impedance, Z<sub>S</sub>, is connected across the secondary of the transformer; the primary has fewer turns than the secondary, so the impedance reflected is less than the load impedance.

Figure 2b shows one way such a transformer can be wound on a toroidal coil form. The primary and secondary windings are wound separately, and are magnetically coupled through the form. They could also be wound over one another, or in a bifilar fashion; that is, two parallel windings wound together over the core.

**BALUN Transformers.** The purpose of a BALUN transformer is to convert a balanced load impedance, such as a

dipole or a push-pull RF amplifier, to an unbalanced load such as a receiver antenna input, transmitter antenna output, or a single-ended amplifier. Those transformers are bilateral, so one can also turn them around backwards and match an unbalanced load to a balanced output circuit.

A popular use for BALUN transformers is to connect the center feedpoint of a dipole to a coaxial transmission line. Tests in antenna chambers and in the field demonstrate clearly that practical dipoleantenna patterns approach the ideal "figure-8" only when connected to a BALUN transformer. When the coaxial cable is connected directly to the feedpoint, the currents flowing in the shield radiate signal, and that distorts the antenna pattern.

BALUN transformers are typically specified according to the impedance ratio that they will convert. The two most common varieties are 1:1 and 4:1. A 1:1 BALUN transformer reflects the same impedance into the primary circuit as is connected to the secondary circuit. Thus, a dipole's 75-ohm, balanced, center impedance

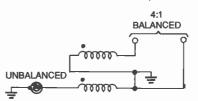


Fig. 3 Here's the circuit diagram for a typical 4:1 BALUN transformer. It is called a BALUN because it converts a balanced load to an unbalanced one.

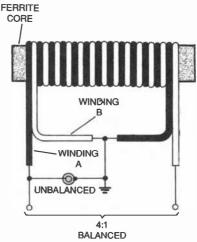


Fig. 4. Here's a 4:1 BALUN wound over a ferrite solenoid core. Note that the unit is bifilar wound.

will be reflected as a 75-ohm unbalanced impedance for connection to the coaxial cable. The 4:1 BALUN transformer, on the other hand, reduces the reflected impedance by four. A folded dipole, which has a balanced feedpoint impedance of about 300 ohms, will, when connected to a 4:1 BALUN, reflect a 75-ohm unbalanced impedance for coaxial cables.

The circuit for a 4:1 BALUN transformer is shown in Fig. 3. It consists of two bifilar wound coils of wire. The dots on each coil indicate the same ends. To make BALUN transformers for the high-frequency (HF) shortwave bands, wind ten bifilar turns of wire around a ferrite or powdered-iron coll form. The actual number is not terribly critical. If the antenna is for the upper end of the HF spectrum (higher than 18 MHz), then you can use as few as five turns, and if it is only for the lower end (less than 7 MHz) use eighteen turns.

There are a few different methods for winding 4:1 BALUN transformers. A solenoid-wound transformer wound on a powdered iron or ferrite core is shown in Fig. 4. It is called a solenoid-wound transformer because the length of the unit is greater than its diameter. A 4:1 BALUN wound on a toroid is shown in Fig. 5. Note that both of the BALUNs are wound in a bifilar fashion. Also, as indicated in the figures, it is a good idea to use two different-colored wires in order to keep them identified when winding the coil.

A 1:1 BALUN-transformer circuit is shown in Fig. 6. That transformer can

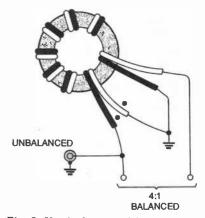


Fig. 5. Here's the same 4:1 BALUN wound over a toroid core. Use different-colored wire to make it easier to keep track of the windings.

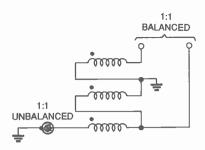


Fig. 6. A 1:1 BALUN requires a trifilar winding; that is, three coils wound together in parallel.

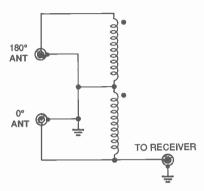


Fig. 7. This phase-shift transformer, based on the 4:1 BALUN circuit, overcomes the transmission-line problems associated with feeding two antennas out-of-phase.

be wound using the same methods as the 4:1 BALUN, but requires trifilar windings; that is, three parallel wires wound on the same form. Those windings can be either parallel, or twisted, as you prefer. One practical use for a 1:1 BAL-UN is at the center feed point of a standard half-wavelength dipole.

Phase Reversal Transformers. A number of shortwave listeners and ham-radio operators sometimes build phased antennas to enhance, or vary, directional characteristics. A common version of that theme is to place vertical antennas a half-wavelength apart. When those antennas are fed in-phase with each other, the reception and radiation pattern occurs at right angles to the line between the verticals. But if the antennas are fed 180 degrees out of phase with each other, the direction of radiation or reception flips 90 degrees and appears along the line between the antennas.

There are several ways to feed the two antennas, but nearly all of them pose problems that the authors of books and articles somehow fail to mention. For example, to feed the an-

tennas 180-degrees out-of-phase with each other, the recommendation is to connect the coaxial cable from the receiver or transmitter to one antenna, and then connect that junction to the other antenna through a half-wavelength piece of coaxial cable. Unfortunately, that recommendation fails to account for the coax's velocity factor, which tends to be something on the order of 0.66 or 0.80. That means under the best of circumstances that a half-wavelength piece of coax will only be 80 percent of the required length.

Another popular suggestion is to use three half wavelengths. The problem there is that such a scheme distorts the current distribution in the antenna—because of coax losses—and the antenna patterns are valid only for equal currents.

Of course, there is a better way! Run equal lengths of identical coax (that is important) from each antenna to the receiver, and then combine the signals in a 180-degree phase-shift transformer. There are a couple of different ways to accomplish that. A simple version is shown in Fig. 7. There, a bifilarwound RF transformer, identical to the 4:1 BALUN transformer, is used, but it is turned around backwards. One an-

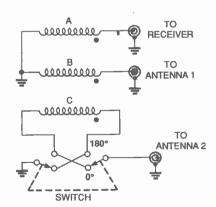


Fig. 8. This trifilar phase-shift transformer allows two antennas to be fed either in phase or 180-degrees out-of-phase.

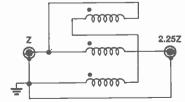


Fig. 9. This transformer is useful when working with certain half-wavelength dipole antennas. Note that it is a BAL-BAL unit.

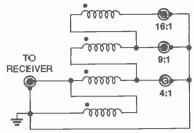


Fig. 10. This BAL-BAL transformer could be used to match multiple impedances. It can be made even more versatile by adding taps and a switch to the top (fourth) winding.

tenna is connected to the 180-degree port, while the other antenna is connected to the 0-degree port.

Another scheme is shown in Fig. 8. In that circuit, the phase-shift transformer consists of three trifilar windings similar to the way a 1:1 BALUN is wound. Winding "A" is connected between ground and the antenna input of the receiver (or antenna output of the transmitter); winding "B" is connected to one antenna ("antenna 1"); and winding "C" is connected to a double-pole double-throw (DPDT) switch and 'the other antenna ("antenna 2").

When the DPDT switch is in the position shown, the dotted end of winding C is grounded, so antenna 2 is 180-degrees out-of-phase with antenna 1. Alternatively, when the DPDT switch is In the other position, the undotted end of winding C is grounded, so it has the same phase sense as winding B.

Other Impedance-Ratio Transformers. The 1:1 and 4:1 BALUN transformers are probably the most commonly used, but are by no means the only ones required. There are a number of practical situations where the impedance ratio is other than 1:1 or 4:1, and for those cases a different transformer is needed. Examples include vertical antennas other than quarter wavelength, some quarterwavelength verticals (the feedpoint impedance is determined by the particular installation), dipoles that are mounted close to the ground, beverage and long-wire antennas, some random-length wire antennas, and some loop antennas. Solid-state RF amplifiers might also require some unusual impedance transformations.


(Continued on page 93)

# ANTIQUE RADIO

By Marc Ellis

## **Scrounging Parts For the** 1930 Ham Receiver

ast month, we introduced our latest Antique Radio project: the construction of a starter ham receiver as recommended by the Amateur Radio Relay League circa 1930. Appropriately designed for the limited experience of the prospective builders and the leanness of depression-era family budgets, this was a simple radio. It required only a handful of parts. most of which could be salvaged from one of the battery-operated broadcast sets then being made obsolete by the new ACoperated receivers.



The "midget" 23-plate tuning capacitor with 10-1 vernier dial is ready for installation on the front panel.

Yet, such was the state of the electronic art back in those simpler times, that this "beginner's set" could really be quite competitive on the bands. In the introduction to the construction article, the ARRL stated "... It may surprise you to know that this tuner, with occasional slight modification, is used in probably 90% of the amateur stations in this

I set about getting to-

materials for this radio just as the original builders did-by scrounging. Of course, the battery sets that those folks took apart with such abandon are now valuable antiques; no one would dream of cannibalizing one now unless it was a total junker.

Like most of us in the hobby, though, I've gradually acquired a fair collection of fragments of vintage sets—both commercial and home-builtover the years. I was reasonably sure that my "junk box" would yield virtually all of the needed components. Not only was that indeed the case, but the scrounging process and associated detective work turned out to be quite a lot of fun!

#### THE "CHASSIS"

As discussed last month. the radio is intended to be built "breadboard" style that is, with most of the parts surface-mounted on a flat wooden board. The  $10- \times 14$ -inch board used for the project constituted half of a standard "breadboard" (used to roll out dough for baking projects) of the era.

Such boards were smooth, attractive, knotfree—and probably inexpensive. But I couldn't find an affordable one on today's market. I settled for a length of 1- × 10-inch common pine.

Lumber being what it is today, I had to buy a fourfoot piece to obtain a relatively knot-free 14-inch section. As it turned out, I could have used narrower lumber. After placing the

parts on the board to check for spacing, I decided that the 10-inch width was much too generous and ripped it down to 7 inches.

The original construction article suggested that the controls could be mounted on brackets attached to the breadboard, but I decided that it would be classier (and easier!) to have a front panel. Antique Electronic Supply turned out to be out of stock on the black lucite panels they sell as "Bakelite look-alike" material. So I cut a 6-  $\times$  14inch panel from a scrap of 1/4-inch plywood and plan to spray-paint it with aloss enamel. After all, aren't we supposed to be building with scrounged materials?

#### **TUNING CAPACITOR** AND DIAL

I really lucked out on the tuning capacitor, It was specified as a "23-plate 100 mmFd *midget* condenser (equivalent to a 5-plate condenser of standard size." I decided to check out a small owner-installed variable capacitor that I had removed from a Pilot Super Wasp while restoring it for this column a few years ago.

The capacitor was a nice little Hammarlund unit. It certainly looked like a midget compared with the standard variable capacitors of the era; it had 23 plates, and, wonder of wonders, my Sprague Tel-Ohmike confirmed that it had a capacity of 100 µF with plates fully closed!

In the original model of this set, the funing "dial" was simply a large gradu-

gether the parts and ated knob as used on the old "3-dialers." But knowing how touchy regenerative sets can be to tune, I thought it would be a good idea to install a vernier dial. That would be quite easy to do in view of the fact that I was going to have a front panel, and it would also provide more reliable frequency calibration.

The "junk box" coughed up a usable and interesting vernier unit. It has a 10-to-1 reduction, which means that you turn the knob through five revolutions to move the variable capacitor through its half-revolution of travel.

At first, I couldn't figure out how the dial was to be installed. It has a set screw for securing its drive hub to the capacitor-control shaft, but there is no provision for securing the body of the dial to the front panel.

It finally dawned on me that the dial must have been designed as a quickconversion unit for sets with direct-drive knobs. All one had to do was to remove the old knob and install a small screw (or possibly a special "stop" supplied with the dial and designed to be installed from the front of the panel) 3/4-inch below the control shaft. The drive hub of the new dia! was then slipped over the control shaft and the dial pressed flat against the front panel, whereupon the head of the newly installed "stop" would be captured in a socket that I found molded into the back of the dial.

Tightening the set screw on the drive hub completed the installation. The dial was now secured against the set's front panel solely through its attachment to the capacitor's control shaft. But it was prevented from turning with the shaft by the panel-

mounted "stop" captured in its socket.

# REGENERATION AND FILAMENT-VOLTAGE CONTROLS


The variable resistance used for the regeneration control (R3 in the schematic printed last month) was specified as a "volume-control Clarostat" (no value given). I thought that was rather an ingenuous way to specify a component, but later came across some period Clarostat advertising

my hands on a dual 50,000-ohm unit (from a slightly later period than the receiver, but not too anachronistic looking).

A proprietary device called a "Lynch Equalizer" was specified as a filament voltage control (R2 on the schematic). But I'll substitute a conventional 20-ohm rheostat found in that invaluable junk box.

## REMAINING COMPONENTS

The audio transformer



The old 1-µF capacitor (bottom center) as removed from its case (bottom left) and paraffin embedment. A new orange drop capacitor (above) will be installed in the case and wired to the original terminal board (bottom right).

that explained things. It seems that the Clarostat controls covered such a wide resistance range that a value didn't have to be specified. You could get whatever you wanted at the twist of a knob!

So instead of specifying Clarostats by value, one had only to specify them by function! Special models were made to serve as grid leaks, volume controls, B voltage controls, etc.

Not having a Clarostat available to me, I checked specifications for this receiver published in other sources and found that the typical value for a regeneration control was 50,000 ohms. Diving into the junk box, I was able to put

could be "any ratio" according to this construction article, but other ARRL publications of the time specified unusually high turns ratios (from 1:9 to 1:20) for transformers used in similar circuits. I'll go with a 1:15 FADA unit I had on hand.

The capacitor (C3 on the schematic) bypassing the regeneration control was specified as 1 µE I found a 1-µE capacitor of the era housed in the typical flat rectangular can. However, it tested at only 0.1 µE on the Tel-Ohmikel Opening the can, I saw that I could easily slip out the old capacitor—which was embedded in a paraffin block. A Sprague "Orange Drop" unit of the proper value will be in-

stalled in its place.

A grid capacitor (C2) of the correct 0.00025 value was located, complete with clips to hold the 2-megohm grid leak resistor (R1), which I also found in the junk box. Finally, I was able to put my hands on a couple of 4-pin sockets (for the 01-A tubes) designed for breadboard mounting, as well as Fahnestock clips for connections to power, phones, antenna, and ground.

That's about everything we'll need except for the coil "makings"—which will be covered next month.

#### NEW REVISION OF CLASSIC RADIO PRICE GUIDE

Sonoran Publishing, Inc., a new firm founded by Antique Electronic Supply cofounder and former coowner George Fathquer, Jr., has recently released the Second Edition of a 1986 classic: The Radio Collector's Directory and Price Guide. Written by university professor and 50-year veteran radio ham Robert E. Grinder, it shares inslahts gained from years of experience in vintage-radio collecting and restoring.

The original 1986 guide listed 8500 radios, with about 600 trade names, manufactured between 1921 and 1941. The current edition covers radios from 1921 to 1965, and includes data on over 20,000 models representing over 1400 trade names.

The guide is divided into three broad categories: "Radio in America, 1921-1965" is a six-chapter overview of technical developments, regulations involving radio, and the effects of broadcasting on people's lives; "The Radio Directory and Price Guide," which comprises most of the book, provides basic data on all listed models:

# NEW BOOKS for the Project Builder




BP350—ELECTRONIC BOARD GAMES ......\$6.00

Twenty novel electronic board games that you can build from the plans in this book. Whether you are interested in motor racing, searching for buried treasure on a desert island or for gold in Fort Knox, spinning the wheel of fortune, or doing a musical quiz—there is something for you to build and enjoy!



Save cash by building the MIDI gadgets you need. Want a MIDI THRU box, program change pedal, Metronome, analog echo unit, MIDI patchbay or switcher? Over 16 practical and very useful music and MIDI projects—all in this book! The projects are explained in detail with full instructions on assembly.





BP301—ANTENNAS FOR VHF AND UHF.....\$6.00

From installing a TV or FM antenna to setting up a multi-antenna array for shortwave listening or amateur radio, this book explains the basics of VHF and UHF antenna operation and installation. The text describes in easy-to-understand terms the essential information about how antennas works, the advantages of different antenna types, and how to get the best performance from an antenna.

# Mail to: Electronic Technology Today, Inc. P.O. Box 240 • Massapequa Park, NY 11762-0240

#### Shipping Charges in USA & Canada

Please allow 6-8 weeks for delivery.


\$0.01 to \$5.00\$2.	00 \$30.01	to \$40.00\$6.00
\$5.01 to \$10.00\$3.	00 \$40.01	to \$50.00\$7.00
\$10.01 to \$20.00\$4.	00 \$50.01	and above\$8.50
\$20.01 to \$30.00\$5.	00	

Sorry, no orders accepted outside of USA and Canada. All payments must be in U.S. funds only.

	Number	of books	ordered.
--	--------	----------	----------

Total price of books\$	
Shipping (see chart) \$\$	
Subtotal\$	
Sales Tax (NYS only)\$	
Total enclosed\$	
Name	_

Address \_\_\_\_\_\_City State ZIP



The basic parts were placed on a "breadboard" to check the layout. The board has been ripped down to a 7-inch width (10 inches had been specified) for a more compact parts arrangement.

and the "Trade Name Directory" is a very useful index listing manufacturers by trade name and trade names by manufacturer.

The directory section is the reason that collectors will want to carry this book to swap meets, flea markets, and auctions. It is organized into five columns listing models by manufacturer, year of introduction, power source, style, and price range. The "style" listings indicate the set's cabinet style (table model, console, portable, breadboard, mantle, etc.). "Midget," radio-phono combination, and clock radios are specifically identified in that list, as is the cabinet material of table model and portable sets (plastic, wood, leatherette, etc.).

The all-important price column offers a six-step set of "value ranges" on which to base a judgment. That is a sensible approach because the pricing of antique radios is far from an exact science. Unlike rare coins or stamps, whose values depend on easily catalogued attributes, the going price of an antique radio depends on a number of intangible factors. Perceived condition of

ET04

the radio, rarity, the buyer's emotional response to that particular model or style of set, and the would-be seller's desire to get rid of it all play a part.

The Radio Collector's Directory and Price Guide will be a valuable addition to the library of any serious radio collector. It is also of great value to beginning collectors because of the orientation it provides to the antique-radio hobby. The 5½ × 8½-inch, 530-page Guide is softbound and sells for \$26.95.

#### FREE RADIO COLLECTOR INFO SHEET

Readers who would like a free information sheet on my antique-radio newsletter, The Radio Collector, can request it by either mail or "snail-mail." The email address is ellis@interaccess.com. Send conventional mail to The Radio Collector, P.O. Box 1306, Evanston, IL 60204-1306. But please don't use either address for comments or inquiries regarding this column! Those should be addressed, as always, c/o Antique Radio, Popular Electronics, 500 Bi-County Blvd., Farmingdale, NY 11735.

November 1995, Popular Electronics

# A Shocking Offer!

Now you don't have to be enrolled at CIE to receive our introductory Electronic and Electricity Lesson Modules. This program is available for a limited time to nonstudents for the shockingly low price of only \$99.50.

With CIE's patented AUTO-PROGRAMMED method of learning you will quickly learn and then master the basics of electronics and electricity and then move on to... DC/AC circuit theories, fundamentals of bi-polar junction transistors (BJT), field effect transistors (FET), wiring, diagram and schematic readings, component identification, soldering techniques... and much, much,

more. This introductory offer includes the first 39 lessons in CIE's Associate in Applied Science in Electronic Engineering Technology Degree.

Your commitment to CIE ends with your payment, but CIE's commitment to your success just begins when you receive your lessons, exams, binder and equip-

ment. This special introductory price includes all the benefits and assistance CIE normally extends to its full time students. You'll be entitled to unlimited access to CIE's faculty and staff to assist you in your studies via a toll free 800 number six days a week, 24-hour turnaround on grading your submitted exams, CIE bookstore privileges, a patented learning method, reference library, access to CIE's electronic bulletin board and a free issue of CIE's school newspaper The Electron.

And best of all, when you decide to continue your electronics education in any of CIE's programs

you'll receive full academic credit for successful lessons submitted and a \$100.00 **Tuition Credit Certificate.** 

All this knowledge and support will put you on the road to understanding digital electronics, automotive and industrial electronics, microprocessing principals, computer systems, telecommunications and much, much, more.



All This For Only!

 \$100.00 Tuition Credit Academic Credit

- Free issue of The Electron
- · Build your personal burglar alarm
- Toll Free Instructor Assistance
- 24-hour grading
- CIE bookstore privileges

- 39 theory and hands-on training lessons and exams.
- · Patented learning method
- CIE electronic bulletin board privileges

1-800-321-2155 ext. 7334

Yes! Send me CIE's Intro	ductory
Electronic and Electricity	Lessons
and Equipment.	A7334

\_\_ Zip: \_\_

Phone: (\_



#### BOOKSTORE

1776 East 17th Street Cleveland, Ohio 44114

Total Merchandise:	\$99.50
Ohio Residents add 7% Sales Tax:	
California Residents add 6 1/2% Sales Tax:	
Total This Order:	
Shipping and Handling Charge:	\$5.00
Method of Payment/Amount Enclosed:	\$
Personal Check or Money Order	
Master Card Visa Discover	
Card Expiration Date:	
Signature:	
CHARC	GE BY PHONE!

November 1995, Popular Electronics

# **COMPUTER BITS**

By Jeff Holtzman

# Command your Telephone System

Telephone-line management has been a pain for years. If you had one line and multiple devices (telephone, answering machine, modem, and fax), sharing that line among those devices in a convenient and reliable manner has been almost impossible. However, a new breed of intelligent yet low-cost (under \$100) line switches

Command Communications, for the past several weeks, and am extremely impressed with its operation.

Physically, the ComShare 750 is a little smaller than

Physically, the ComShare 750 is a little smaller than an external modern. It has four status LEDs on the front panel, and five RJ-11 jacks on the back. (The telephone and answering machine jacks are simply wired in parallel.) Also, there is a 12-VAC power jack on the back.

To use it, you connect your phone line and as many as four devices to the labeled lacks on the back of the unit. Apply power, and you have instant line sharina. When the C750 detects an incoming call, it answers, but continues to supply a ring signal to the calling line. Meanwhile it listens for modem or fax tones. If it detects one or the other, it routes the call to the appropriate jack, and simultaneously lights the appropriate status LED.

So far so good; that's pretty standard stuff. The C750 also helps manage outgoing calls. For example, if you start a modem transmission and then pick up a telephone line, you get a busy signal. Without the C750, you'd probably kill your modem connection and have to restart. That feature alone has saved me both time and money.

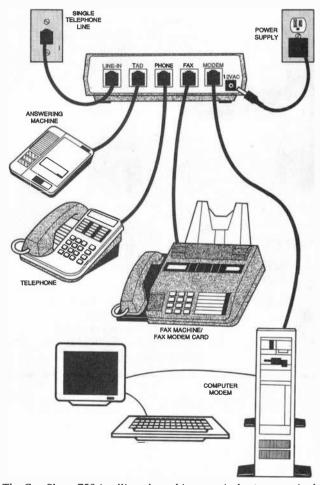
The C750 has several additional features. For example, it can respond to Distinctive Ring Service (DRS) calls. DRS is a service offered by the phone company that allows one physical telephone line to respond to several different

telephone numbers. At any one time, only one number can be active because there is only one physical line; while one line is active, incoming calls on another line would ring busy. At the user's end, DRS provides different ring-signal patterns to distinguish the different telephone lines. Typically, there is a single ring for the main line, and a double ring (beep-beep, beepbeep) and a triple ring (beep-beep-beep, beepbeep-beep) for the subsidiary lines. The C750 can detect those ring patterns and route each to a different port.

Another interesting feature is Remote Message Notification (RMN), which allows the C750 to dial a remote number after it receives a call on a particular port. You could use RMN to notify you via cellular phone when a telephone, fax, or modem call had been received.

What really distinguishes the C750 is its programmability. Using an attached touch-tone telephone, you can set numerous characteristics of the device. For example, if you were using DRS, you could program which ring pattern corresponds to which port.

Returning to our modem example above, using another feature called Open-Line Notification, you could program the C750 to provide a short ring to the telephone device after the modem transmission is completed. A related feature is reverse modem detection. Using regular modem protocols, the answering modem "speaks"



The ComShare 750 intelligently and inexpensively shares a single telephone line among a telephone, answering machine, fax, and modem.

has recently come to market; those devices do a really impressive job. For example, I've been using the ComShare 750, made by first. In reverse mode, the originating modem speaks first. That could be useful as a security measure. For example, if you wanted to use the C750 to provide remote access to your computer system, by putting both calling and answering modems (and the C750) in reverse mode, it would be more difficult to "hack" your

Other functions allow you to transfer a call to a given port. For example, in the default configuration, if the C750 receives a DTMF "11" during an active call, it will transfer that call to the fax port. If it receives a DTMF "22" during an active call, the call goes to the modem port. Both transfer numbers are programmable, both locally and remotely. In addition, you can program a security code that must be entered

before any changes can be made remotely.

#### LASER FAX

Another useful telephone-type gadget I recently picked up is the Fax-Me cartridge (typically about \$70) made by Practical Peripherals. It simply plugs into a slot on an old LaserJet (most models from the Series 2 and 3 lines), and subsequently allows the laser printer to function as a receive-only Fax.

The primary advantage of the Fax-Me is, of course, the ability to print faxes directly on plain paper. The cartridge has three modes of operation: Printer, Fax. and Automatic, In the Automatic mode, the cartridge automatically switches the LaserJet from Printer to Fax mode whenever an incoming call is received.

There are a few nice extras as well. For example, Fax-Me can optionally print a status box at the top (or bottom) of each received fax page, showing current time and date, page number, sending fax number, etc. The cartridge has a built-in clock, so you only have to set time and date once. Fax-Me can also print a status page, showing the status of all settings. Together, Fax-Me and ComShare 750 have substantially improved my small-office environment. highly recommend both.

#### VENDOR INFORMATION

**Command Communications** 10800 East Bethany Drive Aurora, CO 80014

**Practical Peripherals** P.O. Box 921789 Norcross, GA 30092

NotWorking

NETWORKING



One tree can make 3,000,000 matches.





# From Not-Working to Networking!

Troubleshooting Local-Area Networks!

Now, complete for the first time in one detailed booklet!

Gain a fuller knowledge of network fundamentals and how they developed from the early days of main frames, from XNS to Ethernet technology, the OSI stack for interconnecting different computers.

basic and specialized test instruments, etc. Several tough LAN case histories brings you from theory to thepractical side of troubleshooting.

**CLAGGK Inc., Reprint Bookstore** P.O. Box 4099, Farmingdale, NY 11735

City

Please rush my copy of "From Not-Working to Networking." I enclosed payment of \$5.50 which includes shipping charges.

Name Address State

Sorry, no orders accepted outside of United States and Canada. All Payments must be in U.S. funds. Send check or money order payable to CLAGGK Inc.—do not send cash or stamps. New York State residents RBS02 add applicable sales tax. Allow 6 to 8 weeks for delivery.

ed Electronics Technics ----

# **Your Ticket To**

Over 28,000 technicians have gained admittance worldwide as certified professionals. Let your ticket start opening doors for you.

ISCET offers Journeyman certification in Consumer Electronics, Industrial, Medical Communications, Radar, Computer and Video. For more information, contact the International Society of Certified Electronics Technicians, 2708 West Berry Street,

TOIL WORLIN,	17 70100,	(017)	52 1-5 TO 1
Name			
Address			
City			
State		Zip	

Send material about ISCET and becoming certified.

Send one "Study Guide for the Associate Level CET Test. closed is \$10 (inc. postage).

75

ZIP

# THINK TANK

By John J. Yacono Technical Editor Windows Magazine

## **High-Voltage Projects**

hile this column, with its tutorial and letters, will be the same as always. I'd like to propose something new for an upcoming column or two: a contest! There are a few really industrious hobbyists out there who send me multiple circuits in a given month, but up to now I've only presented one or two circuits per month from each. What I propose is that if I get enough really good circuits (say, four or five) from an individual in one letter, I'll devote a column to his/her work. That month's participant will receive a free kit and the bizarre (but individually wrapped) MCL1010 chip in addition to a book

What if you don't have enough stuff for an entire column? Keep sending do tribute columns when a if only three of your four or

from our Think Tank library.

those areat ideas in, I'll only submission warrants it. What five circuits are really cool? I'll break up your letter across multiple columns and you'll get a book for each circuit I publish. What if you think my idea stinks? Please let me know; this is your column, I prepare it for you, so what the majority savs goes.

In our last tutorial, I mentioned that capacitors can only be charged so much—they have a limited charge "capacity." That

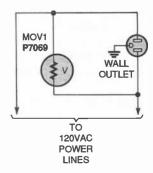


Fig. 2. Placing an MOV across an electrical outlet's terminals is a good way to protect any device you plug

raises the auestion "what determines a capacitor's capacity, or more correctly, its capacitance?" Mostly it's geometry. The larger the plates, the more electrons they can accommodate. The closer the plates, the more alluring the charge across the gap is.

From an engineering standpoint, there's only so much benefit to be derived from playing with the geometry of the plates to gain capacitance. You could make the plates out of foil so you can roll them up in a tight bundle like an old newspaper, but a high-capacitance unit built that way would still occupy significant volume.

Fortunately, the material between the plates also plays a role in determining a capacitor's value. Up to now, I've presented capacitors as though they had a vacuum or just air between their plates, but a large number of capacitors feature an "electrolytic" material in the gap. An electrolytic enhances capacitance. Some common electrolytic materials are

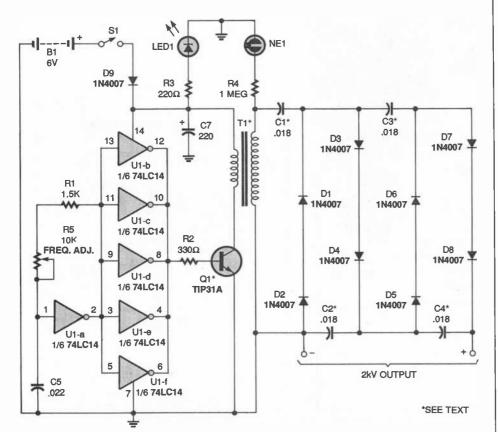


Fig. 1. This circuit uses a transformer to generate a high-voltage output (up to 20,000 volts) from iust four C-cells.

SCR1

276-1020

paper, oil, paper/oil, Mylar, and polyester. Some of those materials (for example, oil) carry the added benefit of allowing a capacitor to be charged to higher voltages—voltages that would cause sparks to shoot across the gap of a simple air-filled capacitor.

Speaking of high voltages, before we get to this month's circuits, a word of caution is in order. Don't build high-voltage circuits unless you know what precautions to take. If you don't know how to handle high voltages, check your local library or school for books on the subject before proceeding.

#### **OZONE FOR EVERYONE**

Included herein are plans for a 2000-volt inverter that operates from four 1.5-volt "C" batteries, or any equivalent 6-volt source (see Fig. 1). The circuit operates at frequencies from 2–20 kHz. For best performance, adjust R5 until just past the point where NE1 ignites. That sets the circuit's operating frequency to about 15 kHz.

If transistor Q1 gets hot, you might want to heatsink it. **Caution:** This circuit will induce a painful shock if the output is touched.

Transformer T1 is available from Images Company (RO. Box 140742, Staten Island, NY 10314; Tel. 718-698-8305) as part No. COR-6B for \$1. The 3000-volt capacitors, C1 through C4, are available from The Electronic Goldmine (RO. Box 5408, Scottsdale, AZ 85261; Tel. 602-451-7454) as part No. G5374 (that's six of them for \$1).

—Alex Belenky, Brooklyn, NY

Great! To explain a little more, C5, R1, R5, and U1-a form an oscillator. The oscillator's signal is passed on to U1-b through U1-f, which

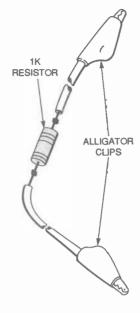


Fig. 3. You should always discharge electrolytic capacitors before fiddling with a circuit. This little tool allows you to do that quickly and safely for moderate-sized units.

drive Q1 in parallel. Transistor Q1 pulls current through T1 and shuts off abruptly, causing high-voltage spikes to appear at T1's secondary. The high-voltage is sent to a voltage quadrupler before it is output.

#### THE SPIKE STOPS HERE

Those who have microwaves, computers, TV sets, VCRs, and other equipment they wish to protect against power-line surges usually wind up buying expensive power strips with built-in surge-protection devices. My solution for that: Turn off the power to the 120-volt outlet you wish to use for protection. Remove the faceplate and the outlet itself. Connect an MOV directly across the two outlet terminals that power the equipment you wish to protect (see Fig. 2). Keep the leads as short as possible.

Replace the socket and faceplate. When re-install-

ing the outlet, be careful to avoid shorting or grounding any of the leads. Tum on the power. The MOV that I used was a P7069. That unit has an operating voltage rated at 140-volts AC and 180-volts DC at 6500 amps. It offers a bit more surge protection than normally offered in power strips. You can get the MOV from Digi-Key (P.O. Box 677, Thief River Falls, MN 56701).

Is this simple idea worth one of your Think Tank books?

—William B. Hopf, Jr., Knoxville, TN

I don't judge circuits by simplicity, just usefulness or uniqueness. Yours certainly rates. A word of caution to users: Follow Mr. Hopf's advice about shutting down power. Also, be sure to insulate the MOV's leads with slip-on insulation. By the way, I like to place MOVs in wall cubes to provide protection I can take with me.

#### **DISCHARGER**

I just read an issue of

Popular Electronics magazine for the first time and I
was so fascinated with it
that I ran down to the library and got a few back
issues. I really enjoy your
magazine except for the
fact that most of it is over
my head. Could you please
tell me some names of
more-elementary electronics magazines? Myself
and other electronics hobbyist-wanna-bes would

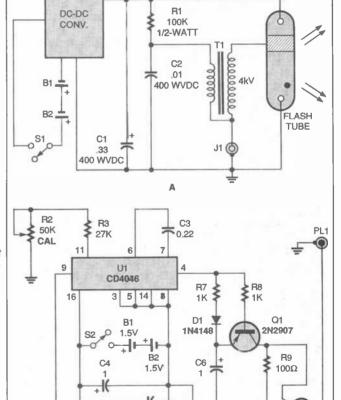


Fig. 4. If you retrofit a flash unit as described in A, it can accept signals from the circuit in B to operate as a precision stroboscope.

R6

1.5K

R5 C5

5K FREQ.

R4

1.5K

greatly appreciate it.

The tool that I made is for discharging capacitors. From personal experience I can say that discharging high-voltage capacitors can be real shocking, and can sometimes destroy the capacitor leads. My tool is fairly simple (see Fig. 3), just take two pieces of insulated wire and soider them to each end of a 1000-ohm resistor and then put any type of contact on the end of the wires like alligator clips.

Thanks for the great magazine.

—Chad Heim, Green Bay, WI

Frankly, I recommend books rather than magazines for beginners. Unless they run a series just for beginners, the other magazines seem to concentrate on the experienced builder. If my tutorials aren't what you're looking for, try your local library for more basic fare.

By the way, for heavyduty capacitors, don't use light-duty alligator clips. They'll just melt away after a few uses. Try using the kind that look like small jumpercable clips instead.

#### POCKET STROBOSCOPE

If you happen to have an electronic camera flash handy (those are available for peanuts at garage sales), you can easily convert it into a precision stroboscope capable of measuring from 0 to 6000 RPM. Also, it could be used for some interesting multi-image photographyl

Refer to Fig. 4A and carefully open up your flash unit, after first removing the batteries. Discharge all of the capacitors—they might still hold a 300- to 400-vott charge. Don't touch the flash tube or the reflector—fingerprints can cause high-

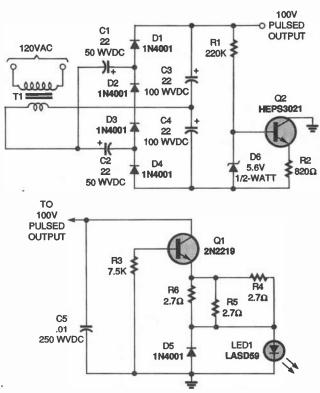


Fig. 5. This laser pulser consists of two main circuits: a voltage booster and a driver.

voltage leakage problems. Trace back from the flash tube and locate the parts that correspond with T1, R1, C2, and C1, which will be off the PC board.

Replace C1 with a 0.33- $\mu$ F, 400-WVDC Mylar or similar capacitor, and replace R1 with a 100,000-ohm,  $\frac{1}{2}$ -watt resistor, so that the circuit matches Fig. 4A. Those modifications reduce flash output and duration by approximately a factor of 1000, and allow the flash to fire at high speeds, up to 100 flashes per second.

Refer to Fig. 4B to build a timing circuit for the driver. Use a circuit board smail enough to fit in the area vacated by the original capacitor used for C1. Mount R5 on an external bracket if needed. Batteries B1 and B2 can be 1.5-volt coin cells or replaced by a single 3-volt lithium cell. Capacitor C3 should be Mylar, and C4 and C6 should be Tantalum. Integrated circuit U1 is a CD4046 chip in which

we use the VCO only. The VCO rate of 0 to 6000 FPM (0 to 100 Hz) is set by R5, and is linear with R5's rotation. Capacitor C6 is alternately charged by the VCO and then discharged through Q1 to trigger SCR1. That 400-volt SCR fires the flash tube.

To calibrate the driver, turn on \$2 only, set R5 to maximum (6000 FPM), and set trimmer potentiometer R2 for 100 Hz at pin 4 of U1. If you have a ten-turn potentiometer of at least 5 kilohms (scale R4 and R6 to match), replace C3 with a 0.1-µF capacitor, and calibrate the circuit at 6000 FPM, as above. Above all, be extremely careful around the high voltages in this circuit!

—Skip Campisi, S Bound Brook, NJ 08880

Nice retrofft. I've got lots of gutted flash units lying around. You might have helped me breathe new usefulness into them.

Now we'll shift gears, turn-

ing from high-voltage circuits to something just as hazardous: lasers. Again, educate yourself in proper handling procedures before dealing with lasers.

#### **LASER DRIVE**

The "old-style," singlehetero-structure, pulsed, injection-laser diode has always been a trial to fire up. However, the simple circult in Fig. 5 is easy to build and use. The diode I used was an LASD59 with a threshold current of 10 amps (40 amps maximum) and an output of 5 to 9 watts at 904 nM, which is an invisible, infrared beam. The maximum allowabie pulse width is 200 nS at a 0.1percent duty cycle.

As shown in the schematic, T1, a 24-volt-AC wall transformer, drives a full-wave quadrupling rectifier, which produces an output of 120-volts DC. Components R1, R2, D6, and Q2 form a 5.7-mA constant-current sink. Use a heat sink on Q2, which can be any 1-watt or higher transistor with a V<sub>CF</sub> of 150 volts or more.

Components C5, R3—R6, D5, LED1, and Q1 form an avalanche oscillator that runs at 4 to 5 kHz. Transistor Q1 must be selected for a breakdown voltage of between 90- and 110-volts DC.

Build the power-supply section on a separate circuit board using standard methods. Resistors R4—R6 must be carbon, ½-watt units, or can all be replaced by a single 1-watt, 1-ohm, carbon unit. Use short leads throughout on this assembly to avoid current undershoot. Use a socket to mount Q1, and a female pin for the anode of LED1. (Note: the LASD59's cathode is it's case.)

Before installing LED1, Q1 must be selected: short the female pin to ground, install

(Continued on page 90)

### CIRCUIT CIRCUS

By Charles D. Rakes

### Ham-Radio Circuits

very so often, I like to share a few simple ham-related circuits with you, and that's Just what we're going to do for this visit. Even if you are not now an amateur-radio operator, or even thinking about becoming one, these circuits might just spark an interest in that direction.

#### A SIMPLE ANTENNA TUNER

Antennas and tuners remain one of the areas of this high-tech hobby where we can still "build it ourselves" and obtain excellent results. The simplest antenna of all Is the long-wire antenna. Unfortunately, for a length of wire to qualify as a true long-wire antenna, it must be longer than the wavelength at which it

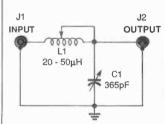


Fig. 1. This simple tuner can properly match anything from a bedspring to a long-wire antenna. Be sure to use a voltage transmitting-type unit for C1 if more than 5-watts of output power is to be used.

is to be used; for highfrequency work, that can be unwieldy in many typical situations. Of course, if you have enough room, you should make your antenna as long as necessary, but if you do not, and you must do with a much shorter antenna, all is not lost.

The antenna tuner shown

in Fig. 1 is especially suited for tuning random lengths of wire to match the output impedance of most modern solid-state transceivers. Anything from a bed spring to a 300-foot length of wire can be tuned with that simple "L"-network tuner.

The inductor, L1, can be a rotary inductor or a barewire, space-wound, fixed inductor with taps. In any event, L1 should have a minimum inductance of 20  $\mu$ H. Larger inductors will allow broader frequency coverage.

For QRP (low power, fivewatts or less) operation, the tuning capacitor can be a 365-pF unit removed from an old broadcast receiver. When operating at higher output powers, such as the 100 watts or so of a typical solid-state ria, a special high-voltage tuning capacitor must be used. The best place to locate such a capacitor is at a hamfest or local ham store; that's alsoa good place to get a rotary inductor.

#### A 40-METER LOOP

If you live in an apartment building, the compact, 40-meter, 30-inch diameter mini-loop shown in Fig. 2 could be your magic conduit to the world. The loop is formed from a 95-inch length of 1/4-inch

copper tubing; the finished loop should have a 1-inch gap at the bottom end. The loop can be mounted to a wooden "T" with the vertical leg extending three to four feet below the bottom of the loop. Add a simple support to the leg so the loop will stand vertically.

The matching transformer, T1, is wound on an Amidon Associates (3122 Alpine Ave., Santa Ana, CA 92704) T50-2 toroid core. The primary consists of 4 turns of 18-gauge enameled copper wire, while the secondary consists of 12 turns of 20-gauge enameled copper wire. Close wind the secondary and the primary, and make sure that the two windings do not overlap.

The matching transformer and tuning capacitor must be located as close to the loop's gap as possible. Solder one end of the primary (4-turn) winding directly to one end of the loop and keep the leads between T1 and C1, and C1 and the other end of the loop as short as possible, and, under any circumstances, no longer than 3 inches. Use an SO-239 connector for J1

The best way to tune the loop is with your transceiver in the receive mode. Set C1 to mid position and tune the receiver to the middle

#### PARTS LIST FOR THE ANTENNA TUNER (Fig. 1)

Cl—365-pF, air-variable tuning capacitor, see text Ll—20- to 50- $\mu H$  rotary inductor or fixed inductor with taps, see text

J1, J2—SO-239 chassis-mount coaxial connector Wire, solder, enclosure, etc.

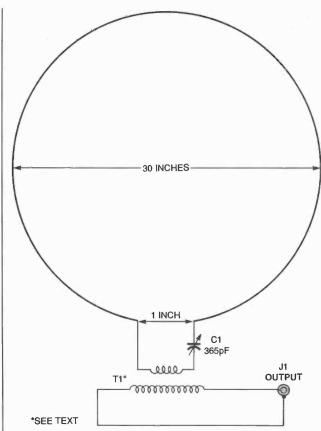


Fig. 2. A cliff-dweller's dream, this 40-meter loop can get apartment-based hams on the air. It also makes a great receiving antenna.

### PARTS LIST FOR THE LOOP ANTENNA (Fig. 2)

C1—365-pF, air-variable tuning capacitor, see text

J1 —SO-239 chassis-mount coaxial connector Copper tubing (see text), wood support, wire, solder etc.

of the 40-meter band and to a spot where no stations are heard. Slowly tune C1 for the maximum receiver noise output. The tuning will be very sharp, so go slow as you adjust C1.

The loop when built as shown will handle power levels up to about 25 watts if you use a high-voltage tuning unit for C1. If a broadcast tuning capacitor is used, don't operate at power levels over 5 watts or the capacitor will likely arc over.

The mini-loop is an excellent receive-only antenna. Its high "Q" factor reduces

adjacent-frequency interference and out-of-band noise. Also, in some cases, rotating the loop can help in reducing interference from another station on or near the same frequency, or interference coming from a specific location or direction.

#### FIELD-STRENGTH METER

Our next entry, shown in Fig. 3, is a field-strength meter that can be useful in tuning an antenna or transmitter. A 24-inch pull-up rod antenna, ANT1, picks up the transmitted RF and the

1N34 germanium diode, D1, rectifies the signal, which is then indicated on the 50  $\mu$ A meter, M1. Sensitivity is

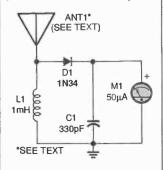


Fig. 3. This simple fieldstrength meter is great for tuning transmitters or antennas. It's a tool no ham should be without.

controlled by varying the length of the antenna.

#### **QRP TUNING MONITOR**

Our next circuit, see Fig. 4, is designed to be used as a tuning monitor for very-low-powered stations (QRP). It is based on the field-strength meter of Fig. 3.

If you compare the two circuits, you will note that two transistors have been added to the original circuit, and the meter has been replaced with a piezo sounder, BZ1. A 24-inch telescoping antenna is again used for the pick-up antenna (ANT1).

#### PARTS LIST FOR THE FIELD-STRENGTH METER (Fig. 3)

D1—1N34 germanium diode L1—1-mH choke coil M1—50-µA meter ANT1—24-inch telescoping antenna Wire, solder, enclosure, etc.

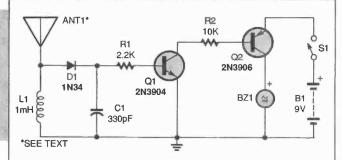


Fig. 4. With the modifications shown here, the field-strength meter makes a great tuning monitor for QRP (low-power) use.

### PARTS LIST FOR THE QRP TUNING MONITOR (Fig. 4)

D1-1N34 germanium diode

Q1-2N3904 NPN transistor

Q2-2N3906 PNP transistor

R1-2200-ohm, 1/4-watt, 5% resistor

R2-10,000-ohm, 1/4-watt, 5% resistor

C1-330-pF ceramic-disc capacitor

L1—1-mH choke coil

BZ1—Piezo sounder

S1—SPST switch

B1-9-volt battery

ANT1-24-inch telescoping antenna

Wire, solder, enclosure, etc.

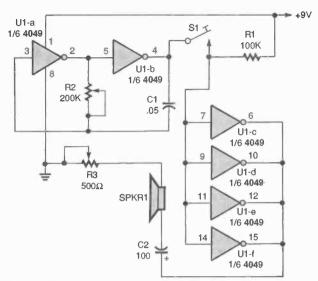


Fig. 5. This versatile code-practice oscillator is great for use by individuals or small groups wishing to learn Morse code. Note that switch SI is a telegraph-type Morse-code key.

#### CODE-PRACTICE OSCILLATOR

Our last entry this time around is a versatile code practice oscillator that has a variable frequency and

volume control. The unit is especially suitable for use by small groups that we are interested in learning and practicing the code.

A single 4049 CMOS hex

### PARTS LIST FOR THE CODE-PRACTICE OSCILLATOR (Fig. 5)

U1-4049 hex inverting buffer, integrated circuit

C1-0.05-µF, Mylar capacitor

C2-100-µF, 16-WVDC, electrolytic capacitor

R1-100,000-ohm, 1/4-watt, 5% resistor

R2-200,000-ohm potentiometer

R3—500-ohm potentiometer

SPKR1-8-ohm speaker

S1—CW key


9-volt battery or power source, wire, solder, enclosure,

hardware, etc.

inverting buffer is the heart of the oscillator, with inverters U1-a and U1-b making up the variable audio-oscillator circuit. The oscillator's output is coupled to the speaker-driver circuit through the CW (Morse code) key, S1. The audio frequency of the oscillator, and hence its tone, is varied by potentiometer R2, while potentiometer R3 is

used to vary the speaker's volume.

Well, it's time to close for now. If you are not one atready, maybe these circuits could inspire you to become a radio amateur. Ham radio is a fun and fascinating hobby through which you could make many life-long friends. In any event, good circuitry until next time.



# AN IMPORTANT PART OF YOUR PHOTOCOPIER ISN'T PART OF YOUR PHOTOCOPIER

Having a machine may not permit you to photocopy books, journals, newsletters and magazines.

The Copyright Clearance Center CAN.

Contact us to find out
how you too can COPY RIGHT!

#### **COPYRIGHT CLEARANCE CENTER**

222 Rosewood Drive, Danvers, MA 01923 
Tel. (508) 744-3350 
Fax (508) 741-2318

© 1993 Copyright Clearance Center

Coll Design and Construction Manual

3

#### YOU CAN WIND YOUR OWN COILS?

There's no trick to it except knowing what you are doing. In a unique, 106-page book you can become expert in winding RF, IF, audio and power coils, chokes and transformers. Practically every type of coil is discussed and necessary calculations are given

with the mathematical data simplified for use by anyone. Get your copy today!

Mail coupon to	Mail	cou	pon	to
----------------	------	-----	-----	----

Electronics Technology Today, Inc. P.O. Box 240 • Massapequa Park, NY 11762-0240

Please send me my copy of *Coil Design and Construction Manual* (BP160). I enclose a check or money order for \$8.45 to cover the book's cost and shipping-and-handling expenses. NY state residents must add local sales tax.

Name			
Address			
City	State	7IP	

All orders must be paid in U.S. funds only. Sorry, no orders accepted outside of USA and Canada. Please allow 6-8 weeks for delivery.

81

### DX LISTENING

By Don Jensen

### The Club of Clubs

ore years ago than I like to admit, a new radio-hobby organization was born. Its full name? The Association of North American Radio Clubs, which usually is abbreviated to just its initials, ANARC.

Because this author served as that organization's first executive director, it's not surprising that I've had more than a passing interest in ANARC over the years. The club's current chief executive is Richard D'Angelo, of Wyomissing, PA. ANARC encourages listening hobbyists to join one or more of its affiliated clubs. Those clubs cover various aspects of the radio hobby, whether one's interest is tuning shortwave, medium-wave, longwave, or VHF/UHF scanner frequencies.

If you've thought about becoming a member of one of these international, national, or regional radio clubs, you can get a list of them, their addresses, membership fees, the type of listening activities covered, and how you can get sample copies of their newsletters to look over before you decide to join. A copy of that list is available for just a stamped; self-addressed envelope from the Association of North American Radio Clubs, 2216 Burkey Drive, Wyomissing, PA 19610.



### 🕟 МОСКВА ∙РАДИО

In Russia's Cyrillic alphabet, this vintage QSL card reads "Radio Moscow."

ANARC is not just another shortwave-listening club. Rather it is a club of clubs, an umbrella organization affiliating most of the listeners' clubs in the United States and Canada, Now in its 31st year, ANARC continues to promote close Ilnks between the various hobby-listening clubs of North America, and to serve as spokesman for the listening hobby to broadcasters, equipment manufacturers, the news media, and the public.

#### IN THE MAIL

The first letter this month is from Raji Lakshman who lives in Anchorage, Alaska. Raji writes:

"I came to the U.S. last vear from India, where I did quite a bit of shortwave listening. Now that I'm here, though, I haven't been able to make contact with anvone else interested in DXina on the shortwave bands, I read your column in Popular Electronics and decided to write. I would be happy if you could give me the names of any DXing clubs up here in Alaska, or if there are none, then some clubs in the lower 48."

Unfortunately, there are no Alaskan listener clubs, Raji, as far as I am: aware. However, one of the AN- ARC-affiliated regional clubs that you might find of special interest is the Pacific Northwest, British Columbia DX Club. The PNBCDXC was founded in 1982 to encourage fellowship and information exchange among DXers. It publishes a newsletter 10-12 times a vear. Annual membership dues are \$9 for U.S. members, and \$10 for Canadians. The club's address is 9705 Mary NW, Seattle, WA 98117.

Next, Rex Blasingame, Carbondale, IL, has a question about Iranian shortwave:

"I've been interested in SW radio for a number of months now. But so far, I haven't been able to hear any programming from Iran. Are they on shortwave? If so, when and where should I tune?"

Indeed, the Voice of the Islamic Republic of Iran, as the shortwave service is called, broadcasts from Teheran and even has an English-language North-American service. Look for VIRI from 0030 to 0130 UTC on 7,260, 9,022, and 9,670 kHz.

#### **MORE ABOUT MOSCOW**

Albert Samuelson, New York City, writes: "I've been paying more attention to Radio Moscow International's air schedules after reading the August column. I think there have been even further cutbacks in shortwave broadcasting for Russia."

Yes, Albert, you're right. Radio Moscow International/Voice of Russia Is down to 30 foreign languages in its overseas

services. Gone are proarams in two African languages (Swahili and Hausa), and five Asian tongues (Tamil, Sinhalese, Nepalese, Indonesian, and Khmer). Also gone from the Russian broadcaster's SW schedule is Swedish. In addition, there have been reductions in the broadcasting hours for 17 other lanauaaes.

Still, most North-American SWLs will be primarily interested in the Voice of Russia's English-language World Service. As of this writina, here are some times and frequencies where you might find that programming:

- 0000 to 0100 UTC—5,940, 9,530, 9,720, 11,750, 15,180, and 15.425 kHz.
- 0100 to 0200 UTC—9,530, 12,050, 15,180, 15,425, and 15.580 kHz.
- 0400 to 0500 UTC— 12.050 kHz.
- 1000 to 100 UTC—9.835. 11,800, 12,050, 17,765, and 17,870 kHz.

William Reilly, Daytona Beach, FL, writes to observe that he's been hearing the Voice of Vietnam with good signals recently. "That's not a station I've tuned before," he says.

You didn't mention the frequency, Bill, but I'd hazard a guess that you're listening to Hanoi's English programming on 7,360 kHz sometime after 0400 UTC. The reason for the good signal at that hour seems to be that Vietnam, like many other countries, is renting air time on powerful transmitters located in what not-so-Iona-aao was the Soviet Union. In that case, according to reports, the Voice of Vietnam's English program-

\*CREDITS: Jerry Berg, MA; Richard D'Angelo, PA; Marie Lamb, NY; Harold Levison, PA; North American SW Association, 45 Wildflower Road, Levittown, PA 19057.

mina is being relayed by Russian facilities at Krasnodar

#### **DECISIONS, DECISIONS**

Next we have a letter from Canadian listener. John Banks, who writes from Kinaston, Nova Scotia:

"Please advise," he says, "on a good make and model receiver for the SWL. I'm not out to save money by purchasing a cheap radio but I am interested in eliminating all the frills and getting the best for the money. Your opinion would be areativ appreciated."

Well, John, your question is typical of many I receive from DX Listening readers asking for advice on which SW receiver to buy. It sounds like an easy one to answer. but it's not.

Simply put, there is no one best receiver. Which set you ultimately select depends on a number of personal factors. I can no more advise you which radio to buy than I could tell you which tie to wear, what car to buy, or who you should marry! To help you along, however, here are a few questions you should ask yourself:

How much signal sensitivity do I need? How important is it to be able to separate weak stations in a really crowded SW band? Is good audio auglity important to me? What about ease of tuning? Do I want a top-of-the-line table-top model or a lightweight portable? And, of course, how much can I spend for a shortwave radio?

Every receiver on the market—and there are many—represents a different compromise amona often conflicting design elements. To give you some idea what's out there, the new Universal Radio Inc. (6830 Americana Parkway, Reynoldsburg, OH 43068)

mail-order cataloa lists some 15 pages of SW receivers, ranging from SONY's ICF-SW10 at just under \$50. to the Watkins-Johnson HF-1000, with preselector, at nearly \$4,400.

As you can see, you've got some homework to do before you decide which is the right set for you. For that, I recommend the easy-to-understand but detailed and candid receiver reviews in the just-published 1996 Passport To World **Band Radio** (International Broadcasting Services Ltd., Box 300, Penn's Park, PA 18943).

#### **DOWN THE DIAL**

Here are some SWLina targets to try:

AUSTRALIA-5.955 kHz. Radio Australia is noted here at 1200 UTC with world news and feature programs.

ETHIOPIA-9,335 kHz. Radio Fana has been logged at 0326 UTC with a music-box interval signal. then identifications and news in the Amharic Ianauaae.

UKRAINE---17,655 kHz. Radio Kiev has been noted with decent signals here at 2320 UTC with English proarammina.

VANUATU-3,945 kHz. Radio Vanuatu is a rare and exotic Pacific-region SW station to try. It has been logged in east-coast North America at 1055 UTC identifvina in both Enalish and Pidgin languages.



"Here comes the stuff you asked for on the Internet."



Tiny Telephone FM Transmitter

(3 ml) - automatically operates when phone is used. Crystal clear clarity with fine tune and range control. TELX-1 Kit and Plans....

Both Easy-to-Build Kits Above only \$49.501

#### **Extended Play** Telephone



- Automatic - Crystal Clear - Easy to Use -Connects to Any Phone - Automatically controls and records both sides of the conversation on our extended play recorder. Caution - check local laws as some states require an alerting beeper. TAP20X Ready-to-Use System ...... only \$129.50



INFORMATION MC, VISA, Check, Cash or C.O.D.

Send or Fax Orders to: Dept pe16 PO Box 719, Amherst, NH 03031 Orders: 800-221-1705 FAX 603-672-5406 Tel 603-673-4730

### **HAM RADIO**

substitute a "known good"

bench power supply, if the

problem is in its power-sup-

Among the DC power

supplies that I own are a

dual polarity ± 12-volt DC,

1-ampere unit (nice for op-

ria works on the alternate

power source, then the

ply section.

By Joseph J. Carr, K4IPV

#### A DC Power Supply For Hams

Very few workbenches would be complete without a low-voltage DC power supply. I've got several on my bench, all but one of them homebrewed (indeed, some have appeared in various Popular Electronics articles over the years). DC power supplies are essential for building new circuits, doing projects, and in some cases building kits. They also can be used for troubleshooting

amps). I've also built a big power supply that produces a fixed voltage of 5-volts DC at 3 amperes; fixed voltages of 6-, 8-, 9-, 12-volts DC (times two), all at 1 ampere; and 1.26- to 30volts DC variable voltage (times two) at 1 ampere. All of those sources are independent and separately switched, and all are housed inside a large Hammond cabinet intended for mounting in a 19-inch rack. There are also a pair of ± 12-volt DC, 100-mA, power supplies mounted inside my Heath and Ace breadboards.


For general hobbyist work you need ± 12-volts DC, +5-volts DC, and a few other DC power supplies. Typically, those are designed for 100-mA, 500-mA, or 1-A current levels. However, have you ever tried to power a small hand-held transceiver from one of those DC supplies? It won't work, because they need

more than 1 ampere of current. That's why I built the 1.26 to 30-volt, 5-ampere supply I am about to describe. I modestly call it *The Crusher*!



The circuit for the Crusher is shown in Fig. 1. The unit is powered from a 25.6-volt AC, 5-ampere transformer (T1). The bridge rectifier (BR1) is a 50-volt PIV 6ampere unit. It has two AC inputs that are connected to the secondary winding of transformer T1, and two outputs (designated - and +). The negative output (-) is connected to chassis, although some people prefer to leave it floating and only ground it when needed.

The output of the rectifier is pulsating DC, which is almost as useless for powering electronic devices as AC. It must be filtered and regulated before it is useful. The ripple filter capacitor is C1. The general rule for the main pre-regulator filter capacitor is to select one that is at least 1,000 µF/ampere. For standard 1-ampere power supplies, use either 1000-μF or 2000-μF units, but for a 5-ampere DC power supply like this one, at least 5000 µF should be



Here's "The Crusher," a variable voltage, high-current supply that can come in handy when testing or using ham gear.

gear. It's obvious that a bench DC supply is needed when working on lowpowered mobile rigs and accessories, and hand-held or other portable rigs, that normally operate from either internal batteries or a vehicle power system.

Not so obvious is the fact that a DC supply can be used to replace the DC supply in a rig as a troubleshooting ploy. Many problems could be traced to DC power-supply problems, so it's fairly standard practice to disconnect a piece of equipment's internal power supply and then

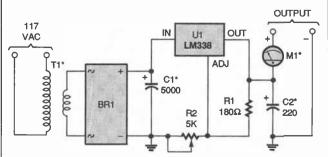


Fig. 1. Here's the schematic for The Crusher DC power supply. The outputs are front-panel-mounted banana jacks.

84

used, as shown.

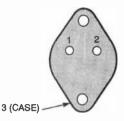
The voltage regulator for this power supply is an LM338. It will produce output voltages from 1.26 to 32 volts, although here the output voltage "top end" is limited by the transformer secondary voltage; its current rating is 5 amperes. The LM338 is easily available from local dealers. and from many Popular Electronics mail-order advertisers, so you shouldn't have any problems finding one. If for some strange reason you can't locate one, and have access to the ECG/NTE line of industry-standard replacement parts, a direct substitute is the NTE-935/ECG-935. If you are planning to build just a 3-ampere supply, you can use the NTE-970 or ECG-970 instead.

The output voltage for the LM-338 is:

$$V_{OUt} = 1.26 + (R2/R1 + 1) \text{ volts}$$

In standard practice, R1 is either 180 or 240 ohms, and R2 is a 5000-ohm, lineartaper potentiometer. To help make setting the supply output precisely easier, I mounted a 0-100 vernier dial on the potentiometer shaft; alternatively, a 10- or 15-turn precision potentiometer could be used with good results.

The LM-338 device comes in the TO-3 power diamond-shaped transistor package (see Fig. 2). The output terminal in that package type is the case itself, so that case must be insulated from ground. Also, even though the device is rated at 5 amperes, if you try to run it consistently at anything close to 5 amperes it will run more than a trifle hot, which is never good for electronic devices. To help reliability, it is a really good idea to use a finned heatsink, One way to



- 1. ADJ
- 2. V<sub>IN</sub>
- 3. VOLT (CASE)

Fig. 2. The LM338 voltage regulator used in the circuit comes in a TO-3 package. In that package, the case itself is the output terminal.

accomplish both the insulation requirement and the heat sinking is to mount the heatsink on insulated stand offs. A small fan miaht also be in order, although I didn't use one on this project.

The output metering is not really up to par on this project. I used a 0- to 5ampere DC meter. What would be more useful is an output voltmeter (0- to 30volts DC). Because that is missing, I use a digital multimeter to set the output voltage. The outputs for the supply are two standard, front-panel-mounted banana jacks.

The Crusher is an easy power supply to build and use; I used perfboard construction when I built mine. Plan to use 14-gauge wire, rather than the normal 22gauge hook-up wire for all 5-ampere circuits; 22gauge wire could be used for the control circuits (R1 and R2) if you wish.

That's all there is to it, except for a brief cautionary note. Remember that this device is powered from the 117-volt AC-power lines, which can be lethal if contacted. As with all 117-volt AC projects, be very cautious when working on this circuit. After all, we want all of you to be with us when we meet here again next month.

### You can Build Gadgets! Here are 3 reasons why!



**BP345—GETTING STARTED IN** PRACTICAL ELECTRONICS .\$5.95

If you are looking into launching an exciting hobby activity, this text provides minimum essentials for the builder and 30 easy-to-build fun projects every experimenter should toy with. Printed-circuit designs are included to give your project the professional touch.

**BP349—PRACTICAL OPTO-ELECTRONIC PROJECTS....\$5.95** 

If you shun opto-electronic projects for lack of knowledge, this is the book for you. A bit of introductory theory comes first and then a number of practical projects which utilize a range of opto devices, from a filament bulb to modern infrared sensors and emitters.



Practical Electronic Music Projects

**BP363—PRACTICAL ELECTRONIC MUSIC** PROJECTS .....\$5.95

The text contains a goodly number of practical music projects most often requested by musicians. All the projects are relatively low-in-cost to build and all use standard, readily-available components. The project categories are guitar, general music and MIDI.

#### Mail to: Electronic Technology Today, Inc. P.O. Box 240 • Massapegua Park, NY 11762-0240

#### Shipping Charges in USA & Canada

\$0.01 to \$5.00\$2.00 \$5.01 to \$10.00\$3.00	\$30.01 to \$40.00\$6.00 \$40.01 to \$50.00\$7.00
\$10.01 to \$20.00\$4.00	\$50.01 and above\$8.50
\$20.01 to \$30.00\$5.00	

Sorry, no orders accented outside of USA and Canada, All.

corry, no cracio accepina can		
payments must be in U.S. fund	ds only.	
Number	of books ordered.	
Total price of books	\$	
Shipping (see chart)	\$	
Subtotal	\$	
Sales Tax (NYS only)	\$	
Total enclosed	\$_	
Name		
Address		
City	State	ZIP
Please allow 6-8 weeks for del	livery.	ET02

November 1995, Popular Electronics

### SCANNER SCENE

By Marc Saxon

### Tuning in to GMRS

mong the groups of stations that have recently captured the monitoring imaginations of scannists are GMRS (General Mobile Radio Service) stations. So this month, let's take a look at them.

GMRS is a two-way UHF radio service that has been

Radio Shack's entry into the GMRS market has given that sleeping giant new life. Tune those scanners to 462 MHz, gang!

around for a while, but has been allowed to remain rather dormant, Yet, within the past year or so, GMRS has unexpectedly become a fabulous "overnight" success. We can thank companies such as Radio Shack, Maxon, and other giants, who have decided to market GMRS radios to the public. Let's also thank the public, which is snapping up GMRS equipment and bringing lots of new activity to the formerly quiet communications frequencies. Heh-heh! All the more stations for you and I to monitor!

Essentially, GMRS is a personal communications service. Years ago, it originally had been called (by the FCC) "Class A CB Radio," but the government probably decided to ditch the CB appellation when they saw the antics on the 27-MHz Class D CB channels. The FCC's hope has always been that GMRS (established with FM, and in the 460-MHz band) would bring to reality the agency's dream of a really useful, inexpensive, two-way personal radio service with simple license procedures for the general public.

Unfortunately, that dream couldn't happen until the public forgot the chaos, noise, anarchy, and cacophony of the FCC's first personal communications experiment—CB on 27 MHz. Only hobbyists, truckers, and motorists seem to find ways to enjoy 27-MHz CB. While they do it with austo,

many others seeking to meet personal two-way needs receive a long-lasting sour taste for those communications. Justifiably so, perhaps.

But now GMRS has renewed and recaptured the public's interest. Things are perking. Time to start monitoring the GMRS. There are repeater frequencies, as well as simplex frequencies for your listening pleasure.

Repeater frequencies (also available for simplex) are 462.55, 462.575, 462.60, 462.65, 462.675, 462.70, and 462.725 MHz. Frequency 462.675 MHz has been selected, unofficially, as the national travelers' assistance, emergency, and safety channel. It's used and monitored by the many REACT and rescue teams, and other volunteer groups. That channel is available for use by all individual licensees in need of emergency assistance. Repeater inputs are 5-MHz higher (i.e. 467.55, 467.574 MHz, etc.).

Simplex-only channels are reserved for direct unitto-unit communications. Operations on those freauencies are restricted to handheld units, which normally operate with 2 watts, or (maximum) 5 watts. Those frequencies are 462.5625, 462.5875, 462.6125, 462.6375, 462.6625, 462.6875, and 462,7125 MHz. The very popular Radio Shack GMRS handheld units are sold equipped to operate on

GMRS stations are required to have FCC licenses, although the FCC has been considering allowing the stations to be used without licensing, or perhaps requiring licenses only for repeaters.

Meanwhile, Radio Shack has asked the FCC to create a new radio service, similar to GMRS, to be known as the Family Radio Service. Radio Shack suggests that it would use the frequencies 467.5625, 467.5875, 467.6125, 467.6375, and 467.7125 MHz. The proposal has not been approved nor rejected by the FCC at this point.

There's a lot here to monitor, and more to come as the service continues its rapid growth. Punch up those GMRS channels and see what they have to offer! Certainly, the 462.675-MHz national emergency channel is, at the very least, an immediate winner.

### ABOUT THOSE MODIFIABLE SCANNERS

There's been a neverending stream of questions regarding which specific scanners can be modified to unblock the two 800-MHz cell-phone bands that were factory locked out during the manufacturing process. As we all know, there are many high-end scanners that can be easily unlocked. Nevertheless, other less-sophisticated scanner models never could. Certainly not any of the latest scanners can be unlocked. That's because the FCC ruled that all scanners manufactured or imported after April 1994 could not be easily user-modified to receive cellular frequencies.

The result of that rule has been an overwhelming amount of confusion and misinformation circulating in the hobby regarding which scanners can, and which cannot, be unlocked.

Please allow me to unravel the mess and clarify things.

The following Radio Shack scanners are known to be able to be unlocked with no problem: PRO-34. PRO-37, PRO-39, PRO-2004, PRO-2005, PRO-2006, PRO-2027, PRO-2030, and PRO-2032. The following scanners can be unlocked only if the label on the back contains the identification 1A4, 2A4, #A2, or #A3: PRO-23, PRO-46, PRO-51, PRO-2026, PRO-2030, and PRO-2032. Other Radio Shack scanners are not able to be unlocked, as far as we now know.

The following Uniden Bearcat scanners can be unlocked with no problems: BC-200XLT, BC-205XLT, and BC-950XLT. The BC-2500XLT scanner can be unlocked if the manufacturing code on the unit does not end in the letters "OBID," although other endings with the code letter "D" should work out OK. The following scanners cannot be unlocked if the manufacturing code on the set contains the letter "D": BC-700A, BC-700XLTA, BC-760XLT, BC-855XLT, and BC-890XLT. No other Uniden Bearcat sets are known to be able to be unlocked at this time.

The Regency 1600 and 4030 can be unlocked without problems.

The standard modification guides for easily unlocking scanners are CRB Research's popular books by Bill Cheek: Scanner Modification Handbook, Volumes 1 and 2 (\$18.95 each, plus shipping and handling). Cheek's newly

published 242-page The Ultimate Scanner, Volume 3 (\$29.95, plus shipping and handling) picks up where his first two books ended. All three are available from CRB Research Books, Inc., P.O. Box 56, Commack, NY 11725-0056; Tel. 516-543-9169; Fax: 516-543-7486. Write or call for a catalog, or order by phone with a Visa or MasterCard.

#### **LET'S HEAR FROM YOU**

We hope you'll send us your questions, ideas, and local frequencies. This column is as good as you help us make it, and we want to keep it tops! We continue to seek your valued assistance.

Write to us at Scanner Scene, Popular Electronics, 500-B Bi-County Blvd., Farmingdale, NY 11735.

#### **NEW PRODUCTS**

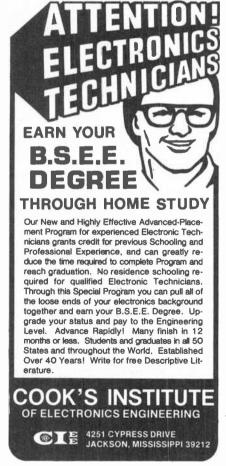
(Continued from page 6)

grated wireless remote control. A built-in test mode offers quick and easy adjustment of speaker volume and balance. Additional features include three surround mode choices (Pro Logic, hall, or matrix), a subwoofer output with built-in crossover, and line level outputs for each channel.

The SS-Five surround-sound processor has a suggested retail price of \$349.95. For further information, contact AudioSource, Inc., 1327 North Carolan Avenue, Burlingame, CA 94010; Tel. 415-348-8114; Fax: 415-348-8083.

CIRCLE 103 ON FREE INFORMATION CARD

#### BUY BONDS



CIRCLE 175 ON FREE INFORMATION CARD

87

### ELECTRONICS LIBRARY

# The Unofficial Macintosh Guide to America Online

by Charles E. Flynn

Mac users can stop wasting valuable time and expensive online hours using trial-and-error to find their way around America Online. This book, written by the "answer man" on AOL's Members Helping Members bulletin board, is packed with undocumented tricks, moneysaving hints, and troubleshooting tips, all intended to streamline the Mac user's journey through AOL.

Informative and often irreverent, the book provides working solutions to the problems Mac users are likely to face with their AOL accounts, with pointers on everything from

and save e-mail messages; adjust modem settings to hook up at the highest speed; find interesting departments and forums; set up AOL sessions to do work off-line; and download files and transfer files with non-AOL subscribers.

The Unofficial Macintosh Guide to America Online costs \$19.95 and is published by John Wiley & Sons, Inc., 605 Third Avenue, New York, NY 10158-0012; Tel. 800-CALL-WILEY.


CIRCLE 90 ON FREE INFORMATION CARD



edited by Steve Ford, WB8IMY

Amateur-radio enthusiasts will find this book an invaluable resource. Newcomers to the hobby will refer to it often as they begin their explorations, and veteran hams will find it opens the door to new experiences. Its more than 550 pages are packed with information on shortwave listening, basic operating techniques, antenna orientation, DXing, contesting, operating awards, HF digital modes, packet radio, FM and repeaters. VHF and UHF operating, satellites, emergency communications, traffic handling, amateur TV, and more.

The fifth edition has been updated to reflect the many changes that have occurred in amateur radio in the last five years. For instance, VHF and UHF operating have become more popular, as have amateur satellites and new HF digital communication modes. Most chapters have been revised, but some, such as the chapter on shortwave listening, have been completely rewritten. A new chapter called "HF Digital Communications" covers everything



from RTTY to G-TOR.

The ARRL Operating Manual: Fifth Edition costs \$22 and is published by The American Radio Relay League, 225 Main Street, Newington, CT 06111; Tel. 203-666-1541; Fax: 203-665-7531.


CIRCLE 91 ON FREE INFORMATION CARD

#### **DOOM GAME EDITOR**

by Joe Pantuso

Written by the creator of the Doom Editor software, this book/CD-ROM set gives you all the information and software you need to create new levels for Doom I and Doom II—even if you have no programming experience. The package lets you breathe new life into the game by creating new Doom levels, graphics, and sound, right from Windows.

The book shows you how to build complex mazes and devious traps, create new sound effects and wall textures, and populate the game with nasty demons and monsters. It also provides a complete reference to every element of a Doom game—from developing monsters and creating ominous lighting and atmosphere to adding new music and inventing a powerful arsenal of weapons and ammunition. It offers a be-



installing their AOL accounts to navigating the Internet using AOL. It explains how to address, send, unsend, receive,

hind-the-scenes look at how Doom was invented, and gives you plenty of ideas for creating your own fun and challenging mazes.

The CD-ROM features a collection of software to help you build your levels. Doom Editor is the Windows program that allows you to create your own Doom mazes with a point-andclick interface. Doom Audio Editor lets you add your own music and sound effects. The disc also contains the Graphics Inserter and more than 1000 .WAD data files.


The Doom Game Editor book/CD-ROM package costs \$24.95 and is published by John Wiley & Sons, Inc., 605 Third Avenue, New York, NY 10158-0012; Tel. 800-CALL-WILEY

> CIRCLE 92 ON ERFE INFORMATION CARD

#### **EASY PC MAINTENANCE AND REPAIR: Second Edition**

by Phillip Laplante

This information-packed book was designed to take the fear out of computer repairs. Using step-by-step instructions, it teaches even technical novices to perform routine maintenance. complete upgrades, and troubleshoot and repair their systems, without using any fan-



cy equipment or tools. The book covers virtually every element of a PC, including keyboards. memory, mice, monitors, floppy and hard drives, power supplies, controllers, modems. ports, batteries, clocks, and the DOS operating system.

The new edition covers everything from XTs to Pentiumbased PCs. It has been updated

with new material on CD-ROM drives, tape backups, "floptical" disks, multimedia, sound cards, scanners, LANs, and ISA and EISA technologies. Using this manual and the documentation that came with their PCs, users will be able to save money. minimize downtime, and prolong the life of their systems.

Easy PC Maintenance and Repair: Second Edition costs \$17.95 and is published by Tab Books Inc., Blue Ridge Summit, PA 17294-0850:


Tel. 800-233-1128: Fax: 800-932-0183.

> CIRCLE 98 ON FREE INFORMATION CARD

#### INDUSTRIAL **ELECTRONIC** COMPONENTS CATALOG

from Mouser Electronics

More than 53,000 in-stock, factory-authorized product selections from over 100 qualityconscious manufacturers are featured in this 316-page catalog. It offers semiconductors. passive components, elec-



tromechanical devices, resistors, capacitors, switches. transformers, inductors, wire and cable, connectors, publications, equipment, and supplies. Intended as a guide for buyers, engineers, and manufacturing managers, the catalog provides specification drawings, a Quick Index on the front cover, and a comprehensive index.

The Industrial Electronic Components Catalog (Purchasing Manual 582) is free upon request from Mouser Electronics, 958 North Main Street. Mansfield, TX 76063; Tel. 800-992-9943.

CIRCLE 99 ON FREE INFORMATION CARD

#### **NET WATCH**

(Continued from page 29)

#### **HOT LINKS**

**Electronic Design Software** http://engr-www.unl.edu/ee/eeshop/cad.html

Harris Semiconductor http://www.semi.harris.com/

**Ivex Communications** http://www.ivex.com/

Point Communications http://www.pointcom.com/

Science Fiction Channel: Dominion http://www.scifi.com/cgi-bin/rbox/incgif.prl/

part of the Sci-Fi Channel On-Line, is an absolute must. It contains eight zones, each of which is satisfying in its own particular

The Edge is where you'll find information about upcoming specials and feature series on the Sci-FI Channel, It's also where you can access the channel's on-air programming grid. Sci-Fi Originals is another zone that's loaded with information about the channel's original programming series, In addition, facts about many special events are located there. If you are not familiar with the channel, those first two zones will change that.

But if your true love of science fiction and the bizarre comes from books you've read (as is the case with me), then you have to check out the Pulp zone. You'll find more articles, reviews, and excerpts from print relating to the world of science fiction, fantasy, and horror than you can handle.

If you'd like to choose from an assortment of downloadable images, and audio and video clips, then click on the FreeZone. Just make sure you have some free hard-disk space and plenty of time—it's addictive collecting all of those

digital freebies.

Moving on, you'll find Bboard—a bulletin board where you can contact likeminded people. If you'd like, you can send comments regarding the Dominion by entering the Feedback zone. Also, there's a neat Trader zone where you can shop for tons of Sci-Fi goodies.

One of the best zones, however, is Orbit. There vou'll find a collection of locations relating to imaginative fiction in all its forms, and items of interest to cybernauts. Choose from several site links under the following categories: Gothic/Horror (my favorite), Interactive Sites, Internet News, Literature, Movies, Other Science Fiction Resources, Paranormal, Science Fact, Television, and Internet Search Engines.

And that's it for this month. But be sure to join us here each month for a look at the best of the Net. If you have any questions, comments, or suggestions for what you'd like to see covered, you can s-mail (that's snail mail) them to me at Net Watch, Popular Electronics, 500 Bi-County Blvd., Farmingdale, NY 11735-3931. We'll be publishing an e-mail address soon; watch for it!

#### **MULTIMEDIA WATCH** (Continued from page 24)

ages 6 to 12, Edmark's Thinkin' Things Collection 2 on CD-ROM helps build thinking skills. Kids can learn how to read and make rhythms, strengthen auditory and visual memory, build visual perception and spatial awareness, and more, all in a colorful, animated presentation.

Also geared toward children is Simon the Sorcerer from Activision. The game features fully digitized audio that lets you engage Simon, the 13-year-old hero, in witty conversation with friends and enemies in his quest of becoming a sorcerer. You can explore over 100 illustrated scenes, solve puzzles, and interact with a variety of characters. Simon the Sorcerer is priced at \$29.95. | the latest update to this

So far this month we've been concentrating on entertainment software. To keep things in perspective, let's finish up with some business/productivity titles.

The 1995 IC Master Plus on CD-ROM from Hearst Business Publishing is one of the best sources of information on ICs that you can find anywhere. The disc includes information on 108,000 integrated circuits. It runs in DOS or Windows so you can take your pick. The disc's powerful search capabilities allow for quick device selection, Also included on the disc is the 1995 Directory of IC Manufacturer's Data Pages and the 1995 Alternate Source Directory. The 1995 IC Master Plus on CD-ROM can be purchased for an introductory price of \$395.

Microsoft's Bookshelf '95 is

versatile reference disc. The disc includes updated versions of The American Heritage Dictionary, The Original Roaet's Thesaurus, The Columbia Dictionary of Quotations, The Concise Columbia Encyclopedia, Hammond Intermediate World Atlas, The People's Chronology, The World Almanac and Book of Facts 1995 Edition, and the National Five-Digit Zip Code and Post Office Directory, All very useful stuff, and convenient to have right at your

Last this month is MyProfessionalBusiness-Cards from MvSoftware Company. This neat little \$49.95 package lets you design and print your own business cards on laser or ink-jet printers. You can customize a card any way you want, use dozens of professionally designed

lavouts, view colorful designs on-screen, select from a library of logos, or import your own graphics. The software works with businesscard stock from Avery, Paper Direct, Beaver Prints. Imageplus, and others. Included in the package are 200 ready-to-print business card samples so you can get to work immediately printing your own custom cards.

#### THINK TANK (Continued from page 78)


Q1 (2N2219, 2N3053, etc.) and apply power. With your DC voltmeter between ground and the collector of Q1, the reading will be ½ of Q1's breakdown voltage. You want a reading of 45to 55-volts DC; that will give you pulses of 50 nS at 20-25 amps. If you have a scope, the job is that much easier.

After you have selected Q1, clip on a heatsink; also install LED1 on a heatsink. Use extreme caution around the laser beam and also the high-voltage supply! Use a Radio Shack (no. 276-0099) infrared-sensor card to locate the beam, and to aim optics.

-Skip Campisi, S Bound Brook, NJ 08880

Wow, another really neat circuit! In case some regular readers haven't figured it out. Skip is one of those devoted contributors with more submissions than I can put in a given column.

Now remember if you've got a number of plausible circuits for Think Tank, you could walk away with a kit as well as a book. At the very least, you might get a bunch of books. I only have 13 kits, so don't wait too long. Send your work in to: Think Tank, Popular Electronics, 500 Bi-County Blvd., Farmingdale, NY 11735.



**ELECTRONICS TECHNOLOGY TODAY INC.** 

Whether you wish to save money, boldly go where no guitarist has gone before or simply have fun building electronic gadgets designed for your musical pleasure, then read

#### **Electronic Projects for** GUITAR

Some of the add-on guitar gadgets you can build are:

City \_\_\_\_\_ State \_\_\_\_

American Radio History, Com

Preamplifier 

Headphone Amplifier 

Soft Distortion Effects Unit Compressor • Auto-waa • Waa-waa Pedal • Phaser • Dual Tracking Effects • Distortion Unit • Expander • Dynamic Treble Booster • **Direct Injection Box ● Dynamic Tremelo ● Thin Distortion Unit ●** and Guitar Tuner.

Anyone with some previous electronic project building experience should have no problem assembling the projects.

P.O. Box 240, Massapequa Park, NY 11762-0240								
Yes, send my copy of ELECTRONIC PROJ-	Please charge my  Uisa [	☐ MasterCard						
ECTS FOR GUITAR by RA Penfold to the address at right. I am enclosing \$12.95 plus	Signature							
\$4.00 for shipping charges in USA and Can- ada. All payments must be made in US	Account No	_ Expir. Date						
funds. Sorry, no orders accepted outside of USA and Canada. New York State residents	Name							
add local sales tax. Allow 6-8 weeks for delivery.	Address							
Check or International Money enclosed.	City State _	ZIP						

90

#### **EXLORING THE INTERNET**

(Continued from page 55)

There also are some providers who charge no fee at all, being supported by equipment donations by computer and communications companies and relying on volunteers. Those "FreeNets" might not offer all the support and features of the commercial providers, and you might often encounter your share of busy signals, but it's worthwhile to see if there's one of those FreeNets in your local dialing area.

To find out, check with your local computer stores and computer user groups to see if there's a nearby Free-Net. Or contact the National Public Telecomputing Network (NPTN) for a list of FreeNet providers; their e-mail address is info@nptn.org. Three popular FreeNets are the Cleveland, OH, FreeNet at 216-368-3888; the Mobile, AL. Area FreeNet at 334-405-4636; and the Tallahassee, FL, FreeNet at 904-488-5056; all those are modem numbers. There are dozens more FreeNets around the country, located in at least 42 states. Furthermore, there are about ten countries have FreeNets.

Where Do We Go from Here? The Internet is changing rapidly, and much recent development has focused on the consumer-oriented "home pages" of the World-Wide Web. To some, the Internet is turning into a gigantic cyberspace version of a shopping mall. But unless conveniently accessing and using the Internet proves to be a total bust for both individuals and business, that commercialization is quite likely to continue.

Today, you'll find that practically every conceivable non-profit and for-profit use for the Internet is either underway or being envisioned. There's hardly any product or service that isn't getting developed for or actually being delivered over the Internet. Many businesses operate exclusively within cyberspace, being in the business of creating, supplying, selling, receiving, or manipulating electronic data, rather than something that's physical.

Tomorrow, who knows? The existing Internet is far from being a be-all and

end-all. Already, some far-out Internet-based applications are in development. For example, connecting multiple, three-dimensional virtual reality environments, called multi-CAVEs (Cave Automatic Virtual Environments), has been tested by the Argonne National Laboratory and others. That project, dubbed I-WAY (the Information Wide Area Year) involves connecting two or more supercomputers at different locations, but it requires wide-area networks that can handle very-high-intensity communications, and those aren't quite ready lust vet.

MCI is working on high-intensity communications, and has developed a network known as vBNS, which hooks up five supercomputer sites for scientific applications. Those might be used to handle multi-CAVEs and could become the basis for a muchimproved Internet. But we'll just have to wait and see if that's the case.

It might be that as we drive further down the Information Superhighway, or to use the formal term, the National Information Infrastructure (NII), the Internet as we know it today might no longer exist. In fact, as we unify our communications networks, we might even replace our familiar telephone lines and cable TV connections with a single, very fast, high-capacity communications network that would subsume and supplant our present-day cable TV systems, telephone systems, and the Internet itself. Only time will tell what ultimately will emerge from the realm of virtual cyberspace into the "real world."

So, as you can see, the Internet is currently ushering in a new sub-era in the computer era's short but colorful history. Both global and universal, the Internet offers a way to the best of the past and a nearly limitless, futuristic window on cyberspace. But to take advantage of the Internet, you need to hop aboard, and you should do it now!



#### POOR-MAN'S TRANSMITTER

(Continued from page 44)

apply solder to the twisted strands until the exposed wire is completely covered. It will appear silvery when that occurs (tin colored). Do not apply too much solder, because that will make the wire thicker, and more difficult to insert into the breadboard.

The antenna can be made out of 4 feet of stiff, 22-gauge wire. If you would like to have the antenna take up less space, wrap the wire around a 1-inch-diameter form, and remove the resulting coil. Attach the antenna to the proper point in the circuit.

**Tuning and Use.** Okay, so you got this thing assembled, now what? Well, like most transmitting devices, the Poor-Man's Transmitter has to be tuned.

Start out by turning on an AM/FM radio and tuning to a frequency on the AM band where there are no other signals. Place your Transmitter near the radio and attach the battery. Then, while holding down \$1 with one hand, start turning potentiometer R3 with the other. You will hear an audio tone come in and out of tune as you adjust R3.

Now try this: Set the radio to FM and tune R3. You'll find that you can pick up the signal in the FM band as well, in fact It seems to be all over the place in the FM band, while it just came through on one setting in the AM band. Try turning on a CB, it will come through that as well. It will also come through the VHF stations of your TV, causing horizontal bands in the picture and odd tones in the sound.

Why can you pick up the signals from this 1-MHz AM transmitter on every communications device in your house? Because it is transmitting a squarewave that is, electronically speaking, very dirty. A squarewave is made up of an infinite number of sinewaves, in different proportions. A sinewave is very clean, and is the type of wave that most radio transmitters send.

So, although you might have R3 set to transmit at 1 MHz, you are also generating harmonics (component sinewaves) at 2 MHz, 3 MHz, and so on up to 100 MHz. That covers the FM radio band, the CB band (27 MHz), and the TV VHF band (54–88 MHz).

# ECCCONICS TOM PANEL-METER FACES WITH YOUR PC DETTONICS NO 1922 NO 1922



### Electronics Now gives you exciting articles like:

- Buyer's Guide to Digital Oscilloscopes
- Build A Scanner Converter
- Single-Chip Voice Recorder
- Build A MIDI Interface for your PC
- Troubleshoot Microprocessor Circuits
- Build A High-Power Amplifier for your Car
- Add Music On Hold to your Phone
- All About Binaural Recording
- VGA-to-NTSC Converter

#### **ENJOY THE WORLD OF ELECTRONICS EACH MONTH!**

Subscribe to the best informed electronics magazine—the one that brings you the latest high-tech construction projects, feature articles on new technology, practical troubleshooting techniques, circuit design fundamentals, and much more.

**Electronics Now** looks to the future and shows you what new video, audio and computer products are on the horizon. You'll find helpful, monthly departments such as Video News, Equipment Reports, Hardware Hacker, Audio Update, Drawing Board, Computer Connections, New Products, and more. All designed to give you instruction, tips, and fun.



**PL54** 

FOR FAST SERVICE CALL OUR TOLL-FREE NUMBER!

1-800-999-7139

### DON'T DELAY — SUBSCRIBE TODAY!

If you prefer, just fill out the order card in this magazine and mail it in today.

#### **RF TRANSFORMERS**

(Continued from page 69)

Figure 9 shows a modification of the trifilar wound 1:1 transformer that yields an impedance ratio of 2.25:1. That type of transformer can be used to match 50-ohm coaxial input, which is standard for most receivers, to impedances in the 120-ohm range. Impedances of that order are found in half-wavelength dipoles at some discrete heights (relative to wavelength) and in large loop antennas.

A tetrafilar wound (i.e. four separate windings wound parallel to each other) multiple-impedance transformer is shown in Fig. 10. As shown, that transformer can be used to match impedance ratios of 4:1, 9:1, and 16:1. If an impedance between 9:1 and 16:1 is needed, a tap could be added to the top winding at the appropriate point. If multiple impedances in that range are required, multiple taps and a switch could be added, making this circuit a variableimpedance transformer. When making the taps, be careful not to damage the insulation on the adjacent windings.

Note that the transformers shown in Figs. 9 and 10 are not BALUNs because they do not transform a balanced impedance to an unbalanced impedance. Rather, they work between two unbalanced (e.g. coax to coax) impedances.

**Conclusion.** Wideband RF transformers are very useful to anyone working with RF circuits or doing antenna work. While BALUN transformers can be bought, commercial units are most often intended for ham-transmitter operation, so are terribly bulky for receiver applications. Besides, it is easy to obtain some of the special sizes that you require when building them yourself.



#### FLASH-BATTERY TESTER


(Continued from page 66)

flashlight on the photocell. The flash should fire. If so, the Tester is ready to use.

**Testing the Batteries.** Put the batteries to be tested into your flash. Again, strap the photocell around your flash so that the photocell sits directly over the ready light. Then connect PL1 to your computer.

Enter the program in Listing 1 into your computer. If you have a modem, and don't feel like typing the program in yourself, you can download it instead from the Gernsback BBS (516-293-2283).

Load and run the program. Be sure that a formatted diskette is in drive A.



Here's what the elastic band looks like before the photocell is inserted into it.

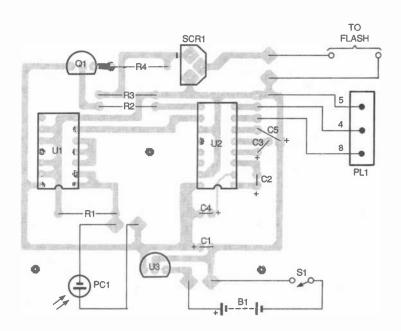


Fig. 4. If you're building the project on a PC board, use this parts-placement diagram as a guide.

All data collected by the program is stored on a disk in that drive in comma-delimited ASCII format. That makes the data easy to use with any spreadsheet program. At the prompts, name the disk file, enter the battery description, and then press RETURN.

Turn on the flash. Once the ready light comes on, press the spacebar as prompted on the screen. The test will

continue until the flash takes more than 45 seconds to recycle. That's because when the batteries get that weak, their useful life is over. The computer shuts off the test and closes the disk file.

When the program ends, you can shut off the flash. Then import the data file into Lotus 123, Microsoft Works, Excel, or some other spreadsheet for analysis. That's all there is to it.

#### **SOUND-LEVEL METER**

(Continued from page 59)

number P9970-ND) electret condenser element specified at -44 dB sensitivity into a 3000-ohm resistive load (the frequency response is flat within 3 dB to 16 kHz). It should be mounted with the leads just protruding through the board for maximum height. A small drop of silicone rubber can be mounted under the front edge of the microphone to support it more securely. Do not substitute any other electret microphone that might have a different sensitivity, load, or frequency response.

When the board is completed, mount it in its enclosure. The four internal mounting posts of the SerPac M6 case fit through the four larger outer corner holes. If you use a different case, you will have to come up with an alternative method.

**Testing and Calibration.** Measure the  $V_{cc}$  voltage; it should be approximately 5 volts. Under very quiet conditions, the RSSI voltage should be under 0.2 volts at pin 5 of U1. Sounds should drive the RSSI voltage upward and light the bar graph progressively. Note that the low end of the display is located closest to the switch, so that the display reads properly (left to right)

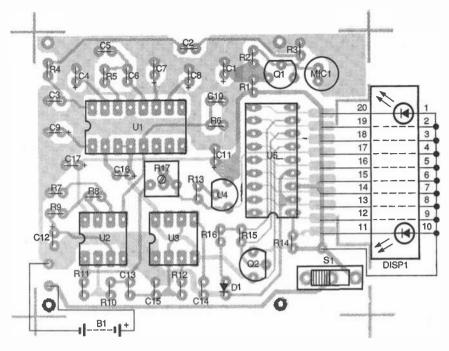


Fig. 4. When installing components to the PC board, use this parts-placement diagram as a guide. The LED display, DISP1, is mounted sideways, off board. The row of pins not connected to pads are connected together by a wire that is then soldered to the pad shown.

when the microphone is facing away from the user and towards the source.

Calibration is performed by adjusting R17, the offset potentiometer, so that a given signal level coincides with the proper bar display. Because the slope of the RSSI signal and the display are already equal, only one

point of the display need be calibrated. The lowest point (the first LED) is almost in the noise of the amplifier, so that merely adjusting R17 to just fully light the first bar in a very quiet room will generally be adequate. The voltage measured across R17 should be about 0.44 volts.

#### 800-MHz ANTENNA

(Continued from page 60)

the 36-inch, 36-inch brass rod into five 4-inch pieces. Those pieces are a little longer than you need, but give you some room for the next steps. Sand one end of each of the rods.

Form a small loop at the sanded ends of four of the rods using the needle-nose pliers; those four pieces will become the radials, and the loops will be used to fasten the radials to the SO-239 connector. Next, solder the sanded end of the remaining 4-inch brass rod to the center conductor of the SO-239 connector. You'll need to use a propane torch or high-wattage soldering gun for that.

Your SO-239 panel-mount connector should have four mounting holes, one at each corner. Attach the looped ends of the four radial ele-

#### MATERIALS LIST FOR THE 800-MHz ANTENNA

SO-239 panel-mount coax connector, silver plated (see text)
Brass rod, 36-inch length, 3/16-inch stock
Four (4) 4-40 × ½-inch machine screws
Four (4) 4-40 nuts
High-wattage soldering iron or propane torch, needle-nose pliers, rosin-core solder, ruler, hacksaw, sandpaper, connectors (as required, see text), etc.

ments to the SO-239 connector at those points with the 4-40 machine screws and nuts. After the four radials are attached, solder the radials and the mounting machine screws and nuts to the SO-239 connector, again using the propane torch or a highwattage iron. Once they have cooled, bend the radials at about a

45° angle, trim the radiator and the radials to 3.5 inches.

**Using your Antenna.** The way that you mount the antenna to your scanner is up to you. On a hand-held scanner, you can obtain the adapters needed, a double PL-259 and a PL-259-to-BNC adapter, and connect the antenna directly to your scanner's BNC connector.

On base stations or converters use a short piece of RG-8 coax with the proper connectors (PL-259) and hang the antenna by a piece of fishing line from the ceiling. You can also use a piece of PVC pipe and a compression-type hose clamp as a mast. If you will use the antenna outside, be sure to weatherproof it by using outdoor RF-connector sealant. Use the sealant where you soldered the radiator to the center conductor of the SO-239 connector.


# Popular Electronics November 1995

### **Paperback Books**

**GREAT BOOKS AT BUDGET PRICES** 

#### □ 100 RADIO HOOKUPS **--#7--\$3.00**

First published in May, 1923 this popular booklet went into reprint editions nine times. It is packed with circuits, theory, antenna installation and tips on consumer radio receivers that were popular in the early 1920's. Antique radio buffs and those inquisitive about the early days of radio will find this booklet an exciting, invaluable and excellent reference into the minds of earlyday radio listeners. Sorry, we cannot honor the original 25-cent cover price.



#### □ INTERNATIONAL RADIO **STATIONS GUIDE—BP255** -\$9.95

Provides the casual listener. amateur radio DXer and the professional radio monitor with an essential reference work designed as a guide for listening tothe complex radio bands. Includes coverage on Listening to Shortwave Radio, ITU Country Codes, Worldwide Radio Stations, European Long Wave and Medium Wave Stations, Broadcasts in English and more.



## **How to Use** Op Amps E.A. FARR

#### ☐ HOW TO USE OP AMPS -BP88-\$5.95

The engineer's best friend is the op amp. This basic building block is found in many circuits, analog and digital alike. The op amp finds many useful purposes such as: oscillators, inverters, isolators, high- and low-filters, notch and band-pass filters, noise generator, power supplies, audio, MIDI, and much more. Prepared as a designer's guide, some limited math is used, however engineers and hobbyists alike find it a useful text for their design needs.



#### ☐ WIRELESS & **ELECTRICAL CYCLOPEDIA** -ETT1-\$5.75

A slice of history. This early electronics catalog was issued in 1918. It consists of 176 pages that document the early history of electricity, radio and electronics. It was the "bible" of the electrical experimenter of the period. Take a lock at history and see how far we have come. And by the way, don't try to order any of the radio parts and receivers shown, it's very unlikely that it will be available.

ELE	CTRONIC	<b>TECHNOL</b>	OGY	TOD	AY IN	C.
PΛ	ROY 240	Massaner	nua	NY 1	1762-	02

Name			
Address			
City	State	Zip	
,			

#### SHIPPING CHARGES IN

<b>098 WUD CHUNDA</b>	
\$0.01 to \$5.00	.\$2.00
\$5.01 to \$10.00	.\$3.00
\$10.01 to 20.00	.\$4.00
\$20.01 to 30.00	.\$5.00
\$30.01 to 40.00	.\$6.00
\$40.01 to 50.00	.\$7.00
\$50.01 and above	.\$8.50

#### **SORRY No orders accepted** outsi

RY No orders accepted ide of USA & Canada	Number of books ordered
Total price of merchandise Shipping (see chart)	
Subtotal	\$
Sales Tax (NYS only)	\$
Total Enclosed.	\$
All navmente muet	ho in II S fundel From

November 1995, Popular Electronics

### BLACK FEATHER ELECTRONICS

#### **VIDEO CLARIFIER**

**FLIMINATES** ADVERSE EFFECTS OF VIDEO COPY-GUARDS




State-of-the-art circuitry restores original (master) quality to all video tapes. Allows for flawless viewing of all prerecorded video's whether rented, purchased or produced at home (even copy-protected tapes), for your personal home use. Unique auto Sync Boost feature eliminates horizontal instability and restores tapes to broadcast quality. Noise Reduction Circuit filters out the "snow" and other annoying interference. Compatible with all VCRs and T.V.s. Includes AC adapter

CAT #VC-1 \$59.95 each

#### STEPPER MOTOR CONTROLLER KIT

This kit allows you to adjust the speed and direction of a stepper motor. You can move the motor in one step increments or rotate it at a constant speed. There are a set of



visual indicators that show the sequence of motor, includes stepper motor, pc board, parts and instructions.

CAT #SMK-1 \$25.00 each

#### FM WIRELESS MIKE KIT

#### POWERFUL

2 stage, wireless mike kit transmits over .5 mile (up to 1 open) Tunable to the upper




part of FM broadcast band. Circuit does require the ability to "Tweak" RF circuits by stretching or compressing coils. With mike and 9V battery clip. Operates from 6-19V DC. 2.75" x .625" x .5" WT .06

CAT #FM-32 \$10.95 each

#### **ULTRA-MINI FM RADIO**

#### SOUNDS GREAT!

Fit an entire orchestra in the palm of your hand and still



CAT #FM-7 \$19.95 each

#### 3 1/2 DIGIT PANEL METER

This meter has many useful applications such as Voltmeter, Thermometer, Db Meter, Watt Meter, Current Meter, Capacitance Meter, Lux Meter and LCR



Meter. Features include: 200mV full scale input sensitivity, single 9VDC operation and decimal point selectable. In addition, it has 13mm figure height, automatic polarity indication, guaranteed zero reading for 0 volt input and high input impedance (>IOOM ohms). Specifications: Max input 199.9mV DC-Max. Display: 1999 counts (3-1/9 digits). Measuring method: Dual slope integration A-D converter system, plus many other CAT #PM-1 \$9.95 each

#### LASER POINTER

that comes out will make you think you have a jam box.

#### 5mW LASER POINTER!

Make a point with your laser pointer. 5" diameter x 5.75" L

CAT #LP-1 \$39.99 each

Pointers are the most effective way to demonstrate your drawings, schematics, presentation, and charts. Just press and point! The beam shoots out across the room and puts a red dot on the wall up to 350 feet away. Operates on SAAA batteries (Included). wt. 2.3oz, wavelength 670nm/5mW output. Measures:

#### TALKING MEMO RECORDER TALKING

#### MEMO RECORDER / KEY CHAIN

Records and plays messages up to 16 seconds (i.e. parking spaces.

things to do, etc.) 16 seconds is a long time to dictate! Measures 3" x 1.25". Battery operated (included).

CAT #TM-1 \$19.95 each

#### **9V DC FM TRANSMITTER KIT**

FM transmitter. Transmits over 100 meters in building and over 500 meters outside using .25 or .5 wavelength of wire.

Transmits to the

upper part of FM broadcast band (100-108MHz). Circuit requires the ability to "Tweak" RF circuits. Operates on 9V DC. 1.75" x .75" x .375" WT .05 CAT #5M-18 \$0.05 each

#### CAMCORDER VIDEO TAPES

#### HI-8 120 MINUTE VIDEO CASSETTE TAPES (used)

They were recorded on once and played only a few times. Made by a major brand name manufacturer. Professional series metal tapes. Includes plastic iewel box



NOTE: Other tapes available. CAT #CCT-1 \$3.00 each 10 or more - 9.80 each


#### **EMERGENCY LIGHT**

#### THE AMAZING EMERGENCY LIGHT!

Never ever needs batteries! This waterproof unit is powered by pumping the handle-this action moves a flywheel which activates a dynamo. The dynamo produces a DC voltage and current that powers the light. Great for the car, home and boat, Never be without a light when the power goes out due to earthquakes, floods or other disasters. Operates when completely submerged in water. The dynamo can be stripped out for experimenta-

CAT#





#### CAT #FM-16 \$9.95

#### TELEPHONE TRANSMITTER KIT


#### JUST LIFT THE HANDSET!

Phone line powered and activated when handset is lifted. Uses phone wires for antenna. Transmits over short distance (100ft) to the lower part of FM broadcast band (90-95MHz). Circuit does not

require the ability to "Tweak" RF circults. WT .06

#### STROBE KIT

This kit allows you to vary the rate of strobe flashes 60 to 120 flashes per minute. Operating voltage is adjustable depending on how you wire the kit. It will work on 4.5, 6 and 12 VDC. Includes pc board, parts and instructions.



CAT #SUK-1 \$7.50 each

#### Black Feather **ELECTRONICS** Electronic Components, Supplies, Parts & Kit

645 Temple Avenue #7 ▲ Long Beach ▲ CA 90814 Local Phone Number (310) 434-5641 Hours: Monday - Friday 9 a.m. to 5 p.m. (Pacific Time)

California residence must include sales tax by county: 7.25 or 7.5 or 7.75 or 8.25 or 8.5 Check, Money Order, VISA or MasterCard, Shipping in USA > \$4.00 NO C.O.D.S. - Do not send cash

PLEASE NOTE...We are Not Responsible For Printing Errors, Quantities Are Limited, Prices Are Subject to Change Without Notice, Some Pictures May Vary From the Actual Item, Storo Prices May Vary from Catalog Prices, Quantity Pricing is Subject to Freight Consideration.


TOLL FREE! 1-800-526-37

### YOU ASKED FOR IT WE'VE GOT IT SPECTRUM ANALYZER SCOPE ADAPTER



#### 100% FACTORY ASSEMBLED NOT A KIT

#### 1 MHz TO 500MHz **SPECTRUM ANALYZER**



AS SEEN ON YOUR SCOPE MADE IN THE USA

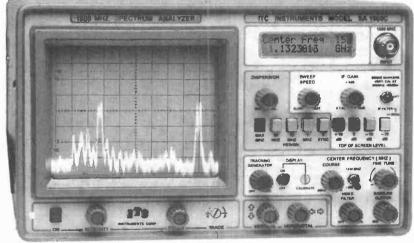
#### A MUST FOR EVERY SHOP:

The SA500ADP Spectrum Analyzer Scope Adapter works with any Scope Just one connection to the Vertical & Trigger Inputs and any scope becomes a full function Spectrum Analyzer. Tune H.T.'s Filters, Mixers, Check all RF based Systems. The SA500ADP Scope Adapter will compliment

any Ham Shack, Radio Service Shop or EMI Test Lab. MADE IN THE USA Not a kit. If you have been waiting for a low cost High performance Spectrum Analyzer at an affordable price, take Advantage of our special introductory offer. Add a 500MHz Tracking/Noise Generator for only \$100 and save a total of \$200.

\$399.00 SA500ADP ONLY \$100.00 Add Tracking Gen. Introductory offer only \$499.00

SAVE OVER \$200 Reg. price \$699



#### SETTING THE STANDARD

SA500A, SA1300B, SA1800C

SPECTRUM ANALYZERS

STARTING AT \$995.00

#### MADE IN THE USA

6" x 12"x 16" (H x W x D ) (only 16 LB)

SA1800C Shown \$2395.00

Model SA1300B 1-1300 MHz In One Sweep \$1995.00 Options 1.3.5.6

#### SPECTRUM DISPLAY MONITOR \$995.00

The SA500A easily attaches to any receiver IF output jack. Providing a panoramic signal display of your scanner or communication receiver. The SA500A is a Full Function Spectrum Analyzer with +/- 5KHz Narrow Band Filter, Center Freq. Display, 50 MHz Marker. SA500A The first affordable Professional Spectrum Monitor/Analyzer for all serious Ham Radio and Radio Monitoring Operators. With Opt. 1,3,5,6

#### TWO FULL FUNCTION ANALYZERS

Quality & Performance with 80dB on Screen, -100 dBm Sensitivity, Center Freq. Display, +/- 5KHz Narrow Band Filter 50 MHz Marker. DISPERSION ZOOM, Baseline Clipper, Adjustable Sweep Speed, Video Filter, and 40dB Input Attenuation. SA1300B 1-1300MHz

SA1800C 1-1300 & 850-1850MHz \$2395 With Opt. 1,3,5,6

#### ADVANTAGE INSTRUMENTS CORP. MC-VISA - DISCOVER call 800-566-1818

3579 Hwy. 50 East Carson City, Nevada 89701 702-885-0234 FAX 702-885-7600

PRICES & SPECIFICATIONS SUBJECT TO CHANGE WITHOUT NOTICE OR OBLIGATION. F.O.B. CARSON CITY NV. NV. RESIDENTS ADD SALES TAX.

CIRCLE 163 ON FREE INFORMATION CARD

97



Control 2 Lights and One Appliance From A Completely Wireless Remote You Can Carry Around Installs in Seconds... Just Plug In - No Wiring Required

It allows you to remotely control 2 lights and one appliance. Lights can be dimmed from the keypad. Appliance module (built into the wireless base unit) can be used to remotely control coffee makers, fans, radios or another light (without dimming).

HAS-1053 EZ Starter Pack #3 Only \$62.95

Retail Value of \$84.97

#### **Computer Serial Port** Interface Kit for X10



Write your own two way X10 control programs for your PC. It handles the complex timing of the X10 signals that are sent and received by the TW523 module and translates it into buffered ASCII code. Reading X10 activity of sending . an X10 command

becomes as simple as reading and writing ASCII codes to the serial port. Use virtually any programming language that provides access to the serial port to send and read X10 signals. Space is provided on the circuit board for your own experimental circuitry. A TW523 module (HAS-1135), a RJ11 cable, and a serial cable, (not included) are required to complete the system. Kit requires assembly. Full instructions and sample source code is provided.

HAS-1150 X10 Serial Port Interface Kit \$69.95 HAS-1152 X10 Serial Port Interface Kit

Fully Assembled \$139.95 HAS-1155 DB9 Serial & RJ11 Cable \$9.95 HAS-1135 X10 2 Way Interface Module (TW523) \$22.95 5 or more \$18.99

Wireless Infra-Red Remote Control of Lights/Appliances & Audio/Video



- Control 2 Lights, 1 Appliance, and Your TV/VCR/Stered With One Wireless Infra-Red Remote

Installs In Seconds... Just Plug in - No Wiring Required Up to 5 audio/video components (select from TV, VCR, Cable, LaserDisc. Satellite, Audio Receivers, CD Players) as well as X10 controlled lights and appliances are at your command by simply pointing the remote at the command console

HAS-1054 EZ Starter Pack #4 Only \$97.95 Retail Value of \$138.95

#### X10 Powerhouse Wall Switch



Easy 2 Wire Connection Can Be DIMMED From X10 Transmitter

Replace your existing wall switch with this unit and you will be able to turn the fight directly from the switch (Press once for ON, press again for OFF) as well as remotely from any X10 compatible transmitter, DIM/BRIGHT control is available when controlled from X10 transmitters which have DIM/BRIGHT buttons. This switch will also respond to the ALL LIGHTS ON and the ALL UNITS OFF commands. Handles up to 500 watts of incandescent lighting. Wall trim plate not included.

HAS-2031-1 X10 Powerhouse Wallswitch (Ivory) \$11.56 each (Retail \$15.99) Only \$9.95 each 4 or more

Protect Your Home & Family With A Top Rated Security System That Installs in Minutes!



Security System Sounds Siren, Flashes Lights & Calls 4 ne Numbers You Select (No Monthly Monitoring Fees)

- Installs Within Minutes With Just One Screwdriver (Sensors Are Radio Frequency (RF) Wireless)

Monitor Up to 16 Separate Zones (LED's show status)
Supervised Sensors Report Low Battery or Tampering

- AC Powered With Battery Backup

- Up to 8 Keychain/Handheld Remotes for Family Members

- Remotes Can Also Turn On House Lights

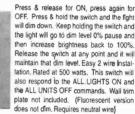
7 piece system Includes

Console, motion detector, 2 door/window sensors, remote, keychain remote, lamp module, batteries, phone cable, and security

HAS-7301 7 Piece Security System Set Only \$179.95 (Retail\$266)

#### X10 Compatible Dimmer Switch

- Can Be Dimmed at the Switch (press & hold to dim)
- Responds to X10 On/Off, Dim/Bright Signals



HAS-2201-AC X10 Dimmer Switch (White or Ivory) \$35.95 or \$31.99 ea. 5 or more \$28.99 ea. 10 or more HAS-2206-AC X10 Fluorescent Light Switch (Wh/Iv) \$43.99 or \$38.99 ea. 5 or more \$35.99 ea. 10 or more

PLATO For Windows Starter Pack Computer Control of Your **Lights & Appliances** 

- Control 2 Lights and One Appliance From Your Computer And Automatically (Expandable to 256 Lights/Appllances)

128 Timers - Computer Can Be Turned Off After Programming. Timers Will Continue To Function

Save Different Schedules for Different Days/Months

- Draw Floorplans of Your Home or Import Scanned Photos Overlay Icons Representing Lights Appliances Just Click

on Icon to Turn On/Off or dim. Puts a virtual representation of your home on your computer Click on icons in the familiar intuitive Windows interface to turn devices ON/OFF or to DIM/BRIGHT lights. Program lights and appliances to turn on & off automatically with its 128 built-in timers. Includes Plato for Windows Software, CP290 Home

Automation Interface, 2 Lamp & 1 Appliance Module. HAS-1055 EZ Starter Pack #5 Only \$127.95

Retail Value of \$168.87

#### X10 Compatible Stanley® Lamp Module

- Special Purchase Low Price!



Plug your incandescent lamp into the socket at the bottom of this module and then plug the module into any standard 110V wall outlet. Set the code you want that lamp to respond to, and you can then control that lamp from anywhere in

Use this tiny B & W camera to build

your own video camera at a very

reasonable price. Install them inside

everyday items such as smoke

detectors, clocks, speakers, books to

build your own covert video camera

Pinhole version sees through a hole

your house that you have a X10 compatible transmitter or timer. Gives you ON/OFF and DIM/BRIGHT control for incandescent lamps up to 300watts. Manual Override feature allows you to manually turn the lamp on at the lamp even if the module has been turned off. Ivory

1/2 Credit Card Video Camera

about the size of a pinhead. Regular lens version has slight-

HAS-7570 1/2 Credit Card Pinhole Video Camera \$189.95

HAS-7571 1/2 Credit Card Video Camera Std Lens \$189.95

ly better clarity and sensitivity than pinhole version.

HAS-7590 12VDC 500mA Power Supply \$7.95

HAS-2100 Stànley X10 Lamp Module \$11.20 (retail \$19.99) \$8.99 each for 4 or more

- pinhole and regular lens available

0.25lux, 384 TV lines

4 or more only \$159.95 each

4 or more only \$159.95 each

#### The Ultimate Wireless X10 Remote Mega-ThirtySix



#### X10 Remote

Control Thirty Two X10 Devices From One Remote!

The Only Wireless X10 Remote With All Lights ON/OFF

Control Up to 32 X10 Receivers or 26 X10 Receivers and 10 Relays With One Wireless Remote. Remote has 16 ON/OFF buttons, DIM/BRIGHT and ALL ON/ALL OFF. The button description panel on the left side flips open, revealing another description panel for another 16 functions and a toggle switch to switch to the 2nd bank of 16 functions. Five of the keys on the first

bank can be used for controlling the 10 relays. Uses 32 X10 addresses on 2 consecutive house codes. Requires Mega-36 Base/Repeater for X10 Functions, Mega-36 Relay Module for Relay Control. Will not work with other X10 wireless bases However, you can use the Mega 36 Remote/Base in coexistence with the other wireless X10 remotes & bases as long as they are on different house codes

HAS-4310 \$29.99 Only \$25.50 each 3 or more


#### Mega-36 Base/Repeater

Receives RF signals from Mega-36 remote and converts them into X10 commands. Plugs into any 110V wall receptacle. Can also be used as a repeater to extend the range in large homes. HAS-4320 \$29.99



#### New! X10 Controllable HVAC

- set temperatures 42 90 deg. F with X10 signals control heat, cool, auto and off functions
- manual override at thermostat itself



Set any temperature between 61 and 90 deg. F, a freeze protection setting of 42 deg. F, as well as control heat/cool, auto and off functions by X10.

X10	Co	íе	Temp.	X10	Cod	e.	Temp.	X10	Coc	le	Temp.	01X	Code	,	Temp.
1	Off		OFF	10	Off		65	3	On		74	12	On		83
2	Off		HEAT	11	Off		66	4	On		75	13	On		84
3	Off		COOL	12	Off		67	5	On		76	14	On		86
4	ÓΉ		AUTO	13	Off		68	-6	On	-	77	15	On		88
5	Off		42	14	Off		69	7	On		78	16	On		90
6	no	-	61	15	Off	-	70	8	On		79				
7	Off	ŀ	62	16	Off		71	9	Qn		80				
8	Off		63	1	Qn	*	72	10	On		81				
9	Off	,	64	2	On		73	- 11	On		82				

HAS-3035 X10 Controllable HVAC Sysfem (incl. thermostat, controller panel, TW523 Module & power supply) \$199.95

#### Scare Away Unwanted Visitors Stanley X10 Motion Detector Floodlights



- Turns' Floodlights On When Motion is Detected
- Sends Motion Activated Signals to 4 X10 Addresses
- Sends Dusk Activated Signals to 4 X10 Addresses
- Adjustable Sensitivity & On Duration
- Manually Activate Floodlights From X10 Transmitter
- Use With Chime Module As An Automatic Doorbell
- -Turn On Lights All Over Your Home When Motion is Detected in One Area

HAS-4080 Stanley X10 Motion Detector with floodlights \$42.95 (retail \$63.75) 3 or more Only \$35.95 each

Call for our 64 page color catalog of over 500 products!



For orders, information, or FREE color catalog contact us at:

HOME AUTOMATION Systems, Inc. 151 Kalmus Drive, Ste. L4, Costa Mesa, CA 92626 Questions: 714-708-0610 FAX 714-708-0614

LOWEST PRICES GUARANTEED!

800-FOR-XTEN 800-SMART-HOME



Order 24hrs 7 days a week on our secure internet web site

http://www.techmall.com/smarthome

# Check Out These Deals From

Ball Bearing 12V DC Fans











These High Quality Fans feature Ball Bearings and Brushless DC Motors, All of them are designed to meet UL, CSA & VDE Standards. Design these fans into power supplies, computers or other equipment requiring additional air flows for heat removal. These fans are regular Circuit Specialists stock items—they are not surplies.

Specialists stock flettis — files are the	ioi saipias,	INIOEE			
CATNO	1	10	25	100	. 4
CTK CSD 4010-12	2 \$ 9.88	\$ 6.38	\$5.48	\$4.87	o E M.
CSD 6025-12	9.38	5.91	5.41	4.71	O.E.M.
INDUSTRY CAT NO CSD 4010-12 CSD 6025-12 CSD 8025-12 CSD 9225-12 CSD 1225-12	8.88	5.85	5.19	4.49	PRICING!
CSD 9225-12	2 8.95	6.14	5.29	4.59 6.85	DDICINO.
BESING CSD 9225-12 CSD 1225-12	11.45	8.96	7.82	6.85	PKI -

OKI				Speciii	Callolis				
NV.		RATED	START	INPUT		STATIC			
	DIMENSIONS	VOLTAGE	VOLTAGE	CURRENT	AIR FLOW	PRESSURE	SPEED	NOISE LEVEL	
CAT NO	(MM)	(V)	(V)	(A)	(CFM)	(INCH-H,O)	(RPM)	(dB)	WEIGHT (g)
CSD 4010-12	40x40x10mm	12	7	0.06	5.1	0.19	5,500	26	20
CSD 6025-12	60x60x25mm	12	5	0.13	13.7	0.165	4,500	28	65
CSD 8025-12	80x80x25mm	12	5	0.16	37.8	0.177	3,000	31	80
CSD 9225-12	92x92x25mm	12	5	0.32	42	0.18	2,800	37	95
CSD 1225-12	120x120x25mm	12	5	0.35	62	0.180	2,500	42	135

#### Ball Bearing AC Fans



CSA8038AC

CSA1225AC

Size: 80 x 80 x 38.5mm (3.15 x 3.15 x 1.5") Weight: 370±10gm (0.82lb.) Frame/Housing: Aluminum

Impeller: Glass reinforced thermoplastic UL94V-O

Bearing Type: Ball Bearing

Dielectric Strength: 1 minute at 1,500VAC/50-60Hz Operating Temp: -20°~+85°C

Life Expectancy: 50,000 Hrs (at 25°C, 65%RH) Motor Protection: Impedance Protected

Safety Approvals: Meets UL, CSA, VDE Standards **PRICE EACH** 

110/120

110/120

Size: 120 x 120 x 25.5mm (4.71 x 4.71 x 1.00") Weight:390±10gm (0.86lb.) Frame/Housing: Aluminum Impeller: Glass reinforced thermoplastic UL94V-O

Bearing Type: Ball Bearing Dielectric Strength: 1 minute at 1,500VAC/50-60Hz Operating Temp: -20°~+85°C

4.6/4.8

Life Expectancy: 50,000 Hrs (at 25°C, 65%RH) Motor Piotection: Impedance protected Safety Approvals: Meets UL, CSA, VDE Standards PRICE EACH

10 25 CATNO 10 25 100 **CAT NO** CSA8038AC \$15.26 \$12.92 \$10.98 \$9.73 | CSA1225AC \$15.28 \$12.94 \$11.01 \$9.88 Specifications INPUT POWER STATIC PRESSURE DIMENSIONS NOMINAL AIR FLOW NOISE LEVEL (W) 9/7 (M3/MIN) (MM) 3.5/4.5 (dB) 31/34 (MM) VOLTAGE (V) FREQUENCY (HZ) SPEED (RPM) **CAT NO** 80x80x38.5 50/60 50/60 2300/2600 2000/2300

Cool your 486 or Pentium CPU's with one of these CPU Cooling Fans.

120x120x25.5



DESCRIPTION
Cooling Fan for 486 CPU's **CAT NO** СС-М3 Cooling Fan far Pentlum CPU's (WIII not fit Pentlum 60 or 66MHz) PENTIUM FAN

PRICE EACH 10 \$5.00 5 \$6.00 \$7.50 9.50 8.00 7.00

#### Plastic Fan Filter Assemblies

These fan filter packages consist of a guard, foam filter media and media retainer for tubeaxlal fans. The retainer is easy to install without removing the fan or guard while the foam filter is also simple to clean and change. Use these kits to protect your equipment from airborn contamination and reduce external fan noise.

		PRICE EACH			
CATIN	O DESCRIPTION	1	10	25	50
GRM (	50 Plastic Fan Filter Kit for 60mm Fans	\$1.76	\$1.42	\$1.20	\$ .98
GRM	30 Plastic Fan Filter Kit for 80mm Fans	2.20	1.75	1.48	1.28
GRM 1	Plastic Fan Filter Kit for 92mm Fans	2.60	2.05	1.74	1.40
GRM	120 Plastic Fan Filter Kit for 120mm Fans	2.92	2.19	1.84	1.56

Fan Power Cord

CAT NO C180

2' Length, SPT-1, AWG18 x 2C, UL/CSA

PRICE EACH 10 25 \$1.14 \$ .94 DESCRIPTION \$1.28 \$ .78 Fan Pawer Cord

#### Metal Fan Filter Assemblies

12/10

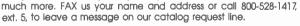
For use with tubeaxial fans. These wire formed fan guards provide extra safety. CAT NO FG40-2 Wire PRICE EACH 10 \$1.29 DESCRIPTION Wire Formed Fan Guard for 40mm Fans \$1.72 \$1.09 \$ .86 FG60-4 Wire Farmed Fan Guard for 60mm Fans 1.44 1.19 .96

1.50 2.00 FG80-5 Wire Farmed Fan Guard far 80mm Fans 1.24 Wire Formed Fan Guard for 92mm Fans 1 71 1.39 FG120-15A Wire Farmed Fan Guard for 120mm Fans 1.89

0.63/0.72

RECEIVE YOUR FREE COPY OF OUR LATEST 100+ PAGE CATALOG!

It's chock full of all types of electronic equipment and supplies. We've got I.C.'s. capacitors, resistors, pots, inductors, fest equipment, breadboarding supplies, PC supplies, industrial computers, data acquisition products, personal computers and computer parts, plus much,



CIRCUIT SPECIALISTS, SINCE 1971

WE ACCEPT:

VISA, Mastercard, Discover Card & American Express

99

1 14

1.26

Almost without exception and AFTER the fact, the victims make a statement something along the lines of "But, I never thought it could happen to ME!

### Counter-Surveillance Device



**ULTIMATE IN "BUG" DETECTION EQUIPMENT** "DEBUGS" ROOMS AND TELEPHONES!

If you require <u>GUARANTEED</u> <u>PROTECTION</u> against electronic telephone monitoring devices and <u>COMPLETE</u> <u>CONFIDENTIAL</u> PRIVACY in certain rooms and areas, we highly recommend the COUNTER-SURVEILLANCE DETECTOR CSD-18.

SEARCH...ANYTIME...ANYWHERE! Every newspaper and magazine article and every radio and TV story discussing some new episode involving Bugging\* devices, continues to increase the ever growing demand for electronic Counter-Surveillance sweeps\* and equipment. The very limited supply of competently trained and equipmed Counter-Surveillance specialists has created a situation where sweep rates exceeding \$250 per hour

CONDUCT A PROFESSIONAL

are now considered reasonable and appropriate.

This is an exciting, immensely interesting and profitable field that you can enter with a minimum investment. Two hours actual practice with the CSD-18 will have you reading and clearing telephones and rooms with professional ease and competence. The average fee for "debugging" a single telephone is over \$200,00 it requires about 45 minutes to complete the job and once it gets around that YOU can provide this service, you'll quickly have more clients than you can handle. Even if you choose to provide "sweeps" for only a small number of friends and associates, your initial investment will quickly be returned many times over.

#### EXTREME SENSITIVITY!

This is our finest plece of detection equipment! The CSD-18 quickly locates electronic eavesdropping devices in telephones, homes, offices, vehicles, boats, or concealed on the body. It will homes, offices, venicles, boats, or conceased on the body. It was actually pick up many eavesdropping transmitters at ranges up to 25 fit. Extreme sensitivity is obtained via ultra-efficient amplification circultry directly following the RF detection stages. Excellent quality dynamic headphones exclude all external sounds to further enhance detector output.

Encompassing an extremely wide-band frequency coverage of under 1 Mhz to over 3 Ghz, the CSD-18 quickly "homes-in" on any eavesdropping Iransmitter and immediately pinpoints its location. The closer you get to the "bug", the further the needle moves to the right. It's as simple as that.



**FULL RANGE** DYNAMIC HEADPHONES

#### "FLASHING" LED WARNS YOU INSTANTLY!



And, for maximum telephone security, the CSD-18 automatically analyzes a pre-programmed series of electronic measurements along the telephone line and converts the analysis Into an easy to follow, step by step, test procedure. No technical knowledge is required or necessary. A visual indication (via a flashing LED) immediately reveals the presence of the various types of telephone "taps" and the flashing sequence identifies the actual type of eavesdropping device.

#### **DETECTS THE LATEST "SUPER-BUGS"**

Exclusive GSS proprietary circuitry assures the utmost privacy protection possible today. The CSD-18 detects even the very latest utra-sophisticated eavesdropping devices specifically designed to defeat detection, including sophisticated "Frequency Hoppers" and "Burst Bugs". Also includes multi-line option for testing business phones.

#### FREE WITH ORDER!

#### SUBMINIATURE "BODY WIRE" **DETECTOR!**

If you fear the possibility of being overheard and/or recorded during private conversations and require "silent" notification water



up to 10 ft and alert you via a silent vibration.

BIG MONEY OPPORTUNITIES!

Also, complete information describing the fantastic opportunities now open to trained Counter-Surveillance technicians and how a number of individuals are reaping a Bonanza in this booming business! You'll learn exactly how the ever increasing use of Electronic Listening Devices by investigative agencies, government agencies, jealous suitors and unscrupulous business competitors, etc. has created huge demand for this service.

#### **FASCINATING HI-TECH**

FASCINATING HI-TECH
INFORMATION PACKAGE!
A detailed analysis of a variety of extremely
fascinating hi-tech devices and procedures
used for ultra-sophisticated audio and video
eavesdropping including micro-wave and
laser device monitoring; new methods for
listening thru walls; all about scramblers,
voice changers and exactly how neighbors
eavesdrop. How missing persons are found,
confidential data banks are broken into, lie detectors deceived and much morel

A comprehensive information package JAM-PACKED FULL of some of the most exciting and fascinating reading imaginable Reads like a James Bond novel, with one important exception...IT'S NOT FICTION!

#### THE ONE "BUG" TO FEAR MOST!

While most individuals are now somewhat guarded in their telephone conversations, they still rather naively feel secure in the "privacy" of their own home or office. However, the most common type of "tap" presently used by eavesdroppers now picks up ALL SOUNDS AND CONVERSATION WITHIN A picks up ALL SOUNDS AND CONVERSATION WITHIN ROOM ... WITH THE TELEPHONE STILL ON THE HOOK!

Due to this devastating capability, this "Infinity" tap (variously referred to as Infinity Transmitter, Hookswitch Bypass, 3rd Wire, Harmonica Bug, etc.) has become the "bug of choice".

In flagrant violation of federal law prohibiting their use and sale, these devices in various forms are openly advertised in many technical publications for as little as \$30. Literally thousands of these devices are now in the hands of unscrupulous individuais all over the country!

In response to this ever-growing threat, a uniquely engineered feature of the CSD-18 now also detects Infinity type devices anywhere "down the line".

in other words, if ANYONE ... ANYWHERE ... is utilizing the telephone tip and/or ring wires to monitor your private room conversations while your telephone is on the hook, you'll immediately be made aware of it via a flashing LEDI

#### 100% POSITIVE INDICATION

The CSD-18 also flawlessly detects "Series" and "Parallel" telephone transmitters and "Telephone Recording Devices". And, a separate feature silently indicates when extension phones are picked up or being used. The CSD-18 completely eliminates all doubt and guesswork.

#### **EXCLUSIVE "LISTEN-IN" FEATURE!**

The CSD-18 will even allow you to "listen-in" to exactly what the eavesdropper is surreptitiously monitoring. And, without the eavesdropper ever becoming aware that he has been detected. We are unaware of ANY other detection equipment having this combined capability AT ANY PRICEI

#### MAXIMUM PROTECTION

The CSD-18 detects and locates ALL major categories of surveillance equipment including:

BUMPER BEEPERS, "BODY" TRANSMITTERS TELEPHONE RECORDING DEVICES SERIES & PARALLEL PHONE TRANSMITTERS "INFINITY", MICRO-WAVE AND "LASER" BUGS & ALL TYPES OF CONCEALED TRANSMITTERS Including Video, Computer and Fax Transmitters

\$495 CSD-18 Complete

Includes headphones, antenna/probe, all plugs and adapters, batteries, the Free SBD-5 & Info Packages.

#### HOW TO ORDER

Order NOW by Mail or Telephone. 10 DAY MONEY BACK GUARANTEE if you're not 100% pleased and completely satisfied. We pay shipping charges on all prepaid & credit card orders. Add \$15 for CODs.

(C) 1985 Great Southern Security

FOR

513 Bankhead Highway Carrollton, GA 30117

FASTEST SERVICE | CALL TOLL FREE

ORDER G BY PHONE



VISA





### NATIONS LARGEST RECEIVER OUTLET

SUMMER SUPER SALE!!!

#### AOR

AR2700<sup>1-3</sup> \$399.95 AR8000<sup>1-3</sup> \$599.95 AR3000A<sup>1-3</sup> \$1029 SDU5000A/I \$997.95

#### GRUNDIG

YB305 NEW \$137.95 YB400 HOT \$179.95 SAT700 Special \$388.95

#### LOWE

HF150 Compact \$579.95 HF225E Europa \$999.95

#### SANGEAN

ATS202 \$99.95 ATS606P w/Ant60 \$169.95 ATS808 \$137.95 ATS818 \$147.95

#### REALISTIC

PRO62 (CALL) \$239.95 PRO2035 (CALL) \$359.95

#### Bearcat SALE!!!

BC3000XLT 25-550/760-1300MHz(1)

 Scan 100ch/sec, search 300ch/sec, 400 memory channels, 20 x 20 banks.

LIST \$499.95 EEB \$369.95

#### BC9000XLT 25-550/760-1300MHz(1)

 Alpha numeric LCD on all 500 memory ch. Scan 100 ch/sec, search 300 ch/sec, data skip, attenuator 15dB, COR recorder control.

LIST \$769.95 EEB \$389.95

#### BCT-7 All Band 26-956MHz(1)

• A must for the frequent highway travellers. 7135 pre-programmed chs., search by state & service. Police, HP, DOT, Fire, News, WX, CB, plus 100 User memories, scan 100 ch/sec.



#### LIST \$319.95 EEB \$169.95

#### Other BEARCAT Scanners...

 BC120XLT
 \$129.95
 BC760XLT<sup>(1-2)</sup>
 \$199.95

 SC150Y/B<sup>(1)</sup>
 \$169.95
 BC860XLT<sup>(1)</sup>
 \$169.95

 BC148XLT-1<sup>(1)</sup>
 \$99.95
 BC890XLT<sup>(1-2)</sup>
 \$229.95

 BC220XLT<sup>(1)</sup>
 \$224.95

- (1) Cellular Block (not restorable)
- (2) Cellular Block, but can be restored
- (3) Un-Blocked O.K. to qualified buyers (Govt., Export, etc.)

#### Check out EEB's NEW BBS!!!

Dial us up, Check us out!
Tech Info, Used-Demo Specials, MORE!

1 - 703 - 938 - 3781

#### JOIN THE OPTO/AOR REVOLUTION!!!

• OPTO Electronics and AOR are revolutionizing the scanner world. The new Scout 40 version 3.1 and the AOR AR2700/AR8000 scanners gives you the intercept power in your hands, that just a few years ago could only be a dream. Imagine having your scanner hop on

a signal the instant someone presses the mic button. The Scout will reaction tune your AOR scanner in a blink of an eye to any locally generated signal.

where is the Scout most effective? Sporting events, car races, air shows, NEWS gatherings, accident scenes, air ports, railroads, marinas, fast food drive-thrus, many more applications. Everywhere you turn today there's a walkie-talkie in use. Listen in, it's your world.

who needs the Scout/AOR System? NEWS service, local TV/Radio stations, Police, DEA, Air ports, anyone that wants to know what is being transmitted in the immediate area, plus thousands of scanner listeners, FBI, Law enforcement, SWAT team, and surveillance.

WHAT do you need? 1. Scout 40 version3.1

2. AOR AR2700/AR8000 3. Input jack, modification to scanner

4. Interconnect cable. 5. Scout 40 V3.0 requires CB-AR cable \$49.00 EEB SPECIAL PACKAGE DEAL

• AR2700, Scout 40 version 3.1, Mod to AR2700, cable, (regular discount price \$899 90)... Package Deal \$839.95

AR8000, Scout 40 version3.1, Mod to AR8000, cable, (regular discount price \$1090)...Package Deal \$1039.95

EEB will install jack and wire in scanner, assure that your AOR warranty is good for one year and completely check out your system on our lab prior to shipping.

FREE with system purchase.

## FREE XR2700/AR8000 Modification (\$50 value) • AR2700 list \$499.95 EEB \$399.95 • AR8000 list \$799.95 EEB \$599.95 • MODS EEB \$50.00 • Cable CB RT EEB \$20.00 • SCOUT 40 v3.1 list \$449.95

SAVE up to \$300

**OFF** list price

#### Special SONY Summer SALE!!!

#### • ICFSW55 •

"Among the best performers in compact portables, audio quality among the best, a superior performer in it's size class". (IBS Passport) • 150kHz - 30MHz, 76 - 108MHz • AM, FM, CW, LSB, USB

• 125 station memory preset • Factory preset name tuning provides easy access to popular SWL stations • Direct keyboardentry • Worldclock

rotary tuning dial for roaming the dial • Power 6VDC, or 4AA (notinel.) AC adaptor is included.

#### Other SONY's at Special

Summer Prices ICFSW7600G \$179.95 • ICFSW100 \$344.95

ICFSW77 \$459.95 • ICFSW30 \$104.95

ICF2010 \$344.95 · ICFSW33 \$159.95



Limited Time... \$319.95

3 year Extended Warranty \$39.95

#### WJ HF1000 World's Ultimate Receiver

\$3799 Opt. Preselector HE1000D \$649.00



#### GE SUPERADIO II

Puts the fun back into AM Radio!!! Everyone needs a good AM/FM
DX radio. Great audio, large
ferrite antenna, 4 I.F. stages.

\$59.95

#### DRAKE R8A

Improved and upgraded version of the world famous R8.

- Improved Ergonomics
   Dynamic range (+100dB)
   3rd OIP +20dBm
- 3rd OIP +20dBm Increase memory to 440 ch. Scan 40 ch/sec.
- 11

It's time to trade-in your R8, call for Quote.

R8A \$1085.00

95 Catalog...<u>FREE</u> 96 Pages, SWL, Scanners, Antennas, Books, Lots more.



FRITE in the U.S. 3rd class weeks) S2 1st class (1 week) S2 Can/alex S5 elsewhere

DIDIB

#### ELECTRONIC EQUIPMENT BANK

323 MH.I. Street NE Vienna, VA 22180

A STANLE OF THE STANLE OF THE

ORDERS: 800-368-3270 Local Tech: 703-938-3350

- Sorry, no COII's
- . Kass Catalog in LS
- a Daison Subject to the new
- Driver do not include tesialet
- · Returns subject to restock fee up to 20%

November 1995, Popular Electronics

# 5088

#### DMM 89 \$199.95

#### Most Advanced DMM

All Purpose & Communication -80.7 to 81.4 dBm with 4Ω -1200Ω 20 reference impedances True RMS

Frequency counter: 0.01Hz-10MHz Capacitance: 1pF-50,000µF Measure AC volt to 20kHz 5000 counts, 0.1% accuracy Auto/manual range, fast bar graph Min/Max/Ave/DH/Relative/Zoom

Auto power off

Input warning

Splash proof Volt, amp, ohm, logic, diode, continuity Ruggerdized case Rubber holster included

nnn14/1/4

#### **DMM 2360** \$119.95

#### DMM+LCR Meter Very Versatile DMM

Inductance: 1µH-40H Capacitance: 1pF-40µF Frequency: 1Hz - 4MHz Temperature: -40-302 TTL Logic Test: 20MHz Diode, Continuity Volt, Amp, Ohm 3999 count display Peak Hold Auto power off Ruggerdized case Temperature probe included Rubber Hoister \$8.00



#### **DMM 20** \$74.95

Inductance: 1µH-40H Capacitance: 1pF-200µF Frequency: 1Hz-20MHz Volt, amp, ohm, diode, 20 Amp AC/DC current Transistor HFE Continuity, duty % Peak hold/Max Ruggerdized case Rubber holster \$8.00

Full line of DMMs economy, compact, economy, compact, ruggerdized, solar cell, automotive, heavy duty, industrial, starts from \$15.95

Fluke Multimeter Fluke 12 \$84.95 Holster C-10 \$10 Fluke 70 II \$67.5 Fluke 73 II \$94 Fluke 75 II \$129 Holster C-70 \$16 Fluke 77 II \$149 Fluke 79 II \$169 Fluke 29 II \$169

Fluke 83 \$225 Fluke 85 \$259 Fluke 87 \$287 Fluke 97

Scope Meter\$1785



#### LCR Meter 131D \$229.95

#### Most Advanced LCR

Dual display:L/Q or C/D Inductance: 0.1µH-1000H Capacitance: 0.1pF-10,000µF Impedance:1mΩ-10MΩ 0.7% basic accuracy Auto/manual range Dissipation factor & Q factor Serial & parallel mode Relative mode for comparison and to remove parasitics Statistics, tolerance, Best for design, incoming testing & production SMD and chip component test probe \$25.00



#### LCR Meter 814 \$189.95

#### Best Resolution LCR

Inductance: 0.1µH-200H Capacitance: 0.1pF-20,000µF Resistance: 1mQ-20MΩ 1% basic accuracy

Dissipation factor indicates leakage in capacitor and Q factor in inductor adjustment to reduce parasitics Best for high frequency RF

SMD and chip component test probe \$25.00

LIMITED QUANTITY SPECIAL DIGITAL LCR METER \$74,95 0.1pF, 1μH, 10mΩ resolution



#### Frequency Counter FC-1200 \$129.95

Frequency:0.1Hz-1,25GHz Display: 8 digit LCD Penod: 0.1µs-0.1s Records Max/Min/Average Data hold, relative mode Telescoping antenna \$8.00 Deluxe case \$5.00

Deluxe case \$5.00

Also Available:
AC/DC clamp meter, Light meter,
Thermometer, pH meter, High
voltage probe, Digital caliper,
Anemometer, Electronic scale,
Force gauge, Tachometer
Stroboscope, Humidity & EMF
adapter, Sound level meter,
Frequency counter, SWR/field
strength/power meter, Dip meter




#### 20 MHz Oscilloscope with Delay Sweep PS-205 \$429.95

Dual Trace, Component test, 6" CRT, X-Y Operation, TV Sync, Z-Modulation, CH2 Output, Graticule Illum, 2 probes each has x1,x10 switch. Best price with delay sweep. PS-200 20 MHz DUAL TRACE \$339.95 PS-400 40 MHz DUAL TRACE \$494.95 PS-405 40 MHz DELAY SWEEP \$569.95 PS-605 60 MHz DELAY SWEEP \$769.95

Scope Probe: 60MHz x1, x10 \$15, 100MHz x1, x10 \$22 250MHz x1, x10 \$29, 250MHz x100 \$39



2 K word per channel storage 8 bit vertical resolution (25 Lerel/div) Expanded Timebase 10ms/div - 0.5 s/div Refresh, Roll, Save all , Save CH2, Pre-Trig Plotter control



#### **DC Power Supply**

PS-303 \$159.00


0-30 VDC , 0-3A output
Constant voltage & constant current mode
0.02% + 2mV line regulation 0.02% + 3mV load regulation

0.02% + Sinv load regulation I mi/mrs noise and ripple Short circuit and overload protected PS-8200 with dilptial voltmeter \$179.00 Also available: 30V/5A, 60V/5A, 60V/5A 16V/10A, 30V/10A



#### DC Power Supply Triple Output PS-8202 \$499.95

Two 0-30 VDC , 0-3A outputs One fixed 5VDC, 3A output Capable of independent or tracking operation Capable of interpertuent of vacuing open mode Constant voltage and constant current mode Four digital meters for volt and current display ent regulation and low ripple Short circuit and overload protected Also available: 30V/5A triple output \$549.9 Dual tracking 30V/3A, 30V/5A, 60V/3A, 60V/5A



#### **RF SIGNAL GENERATOR** SG-4160B \$119.00

100 kHz-150MHz sinewave in 6

ranges RF Output 100mVrms to 35 MHz Internal 1kHz, External 50Hz-20kHz AM modulation

Audio output 1 kHz 1 Vrms

#### **RF SIGNAL GEN./COUNTER** SG-4162 AD \$229.95

Generates RF signal same as SG-4160R

6 digit frequency counter 1Hz - 150 internal and source Sensitivity <50mV

#### **AUDIO GENERATOR** AG-2601A \$119.00

10Hz - 1MHz in 5 ranges Output 0-8Vrms sinewaye

0-10Vp-p squarewave Synchronization: +3% of oscillation frequency per Vrms Output distortion:

0.05% 500Hz - 50kHz 0.5 % 50Hz - 500kHz Output impedance: 600 ohm

#### AUDIO GEN./COUNTER

AG-2603AD \$229.95 Generates audio signal same as

AG-2601A digit frequency counter 1Hz-150MHz for internal and external sources Sensitivity <50mV

#### **FUNCTION GENERATOR** FG-2100A \$169.95

0.2 Hz -2 MHz in 7 ranges Sine, square, triangle, pulse and ramp Output 5mV-20Vp-p 1% distortion, DC offset + 10V VCF: 0-10V control frequency to 1000:1

#### **FUNCTION GEN/COUNTER** FG-2102AD \$229.95

Generates signal same as FG-2100A Frequency counter 4 digits Feature TTL and CMOS output

#### **SWEEP FUNCTION** GEN./COUNTER

\$329.95 0.5Hz to 5 MHz in 7 ranges Sweep: Linear 10:1/Log 10:1 20ms to 2s

AM Modulation Gated Burst, Voltage Control Generator Generator Control Voltage & 6 digit counter

1Hz-10MHz for internal & external sources

#### ALFA ELECTRONICS

741 Alexander Rd., Princeton, NJ 08540

(800) 526-2532/(609) 520-2002 15 DAY MONEY BACK GUARANTEE. 1 YEAR WARRANTY

FAX:(609) 520-2007

CALL OR WRITE FOR FREE CATALOG AND BEST OFFER.

Visa, Master Card, American Express, COD, Purchase Order Welcome

CIRCLE 26 ON FREE INFORMATION CARD

# Are Cable Companies Sucking You Dry?




All Major Brands!

FREE catalog!

Take a Bite out of High Rental Fees with your own

### **Converters & Descramblers**







Everquest • Panasonic • Jerrold • Zenith • Pioneer Scientific Atlanta • Oak • Eagle • Hamlin • Tocom



Order 1 800 624-1150

Call today for a FREE catalog!

MD Electronics



875 S. 72 Street • Omaha, NE 68114



CALL TOLL FREE 1-800-292-7711 1-800-445-3201 (Can)

#### **C&S SALES EXCELLENCE IN SERVICE**

Stereo Cassette Player

WRITE FOR FREE CATALOG



Line Tracker MV-963 \$52.95

(Infra-red Sensor) The robot follows a black line on white paper Preassembled PCB

Y-01

\$49.95

& releases.

lifts & lowers,

(Wired Control)



**Dual-Display** LCR Meter w/ Stat Functions B+K Model 878 \$239.95

Auto/manual range Many features with Q factor High Accuracy

Model

**TR-18K** 

\$16.95

Included

Headphones

#### **Electronic Tool Kit Model TK-1000**

A professional organizer tool kit at affordable prices. No student should be without this unique tool kit that holds all the tools you need. \$39.95 Including:

Diagonal Cutter Long Nose Pliers 6" Wire Stripper Solder 60/40 6" Screwdriver 6" Phillips Driver Safety Goggles IC Puller 3pc Nut Drivers Iron 25W Iron Stand Solder Wick Desoldering Pump 5 pc Solder Ease Kit 6pc Precision Screwdrivers



Robotic Arm Movement grabs plyots from side to side

Digital Multimeter EDM-83B \$175.00 Almost every feature available

Bargain of

the decade

Elenco LCR + DMM LCM-1950 \$79 12 Functions Freq to 4MHz Inductance Capacitance



Digital Capacitance Meter CM-1555 \$49.95 Measures capacitors


**LCR Meter** LCR-680 \$79.95 3-1/2 Digit LCD Display Inductance 1uH to  $20M\Omega$ 

Digital

Function Generator GF-8026 \$239 Int/Ext

Operation Sine, Square, Triangle, Pulse Ramp, .2 to 2MHz, Freq Ctr

3-3/4 Digit Multimeter **BK-390** \$139.00





**Digital** Multimeter Kit w/ Training Course M-2665K

\$49.95 Full function 34 ranges Ideal school project M-2661 (Assembled) \$55.00



F-1225 \$225.00 8 Digit LED display Wide meas range High sensitivity Data hold function

Input impedance  $1M\Omega$  or  $50\Omega$ 10:1 input attenuation function

Fluke Multimeters (All Models Available Call)

Scopemeters Model 97 \$1,795 10 Series Model 10 \$62.95 Model 12 \$84.95 20 Series Model 29II \$175

70 Series Model 70II \$69.95 Model 7311 \$97.50 Model 7711 \$149 Model 79II \$175 80 Series Model 87 \$289

**Triple Power** Supply XP-620 By Elenco

\$75.00 3 fully regulated supplies; 1.5-15V @ 1A, -1.5 to -15V @ 1A or 3-30V @ 1A & 5V @ 3A Kit XP-620K \$49.95



**Quad Power** Supply XP-581 By Elenco \$79.95

Four supplies in one unit; 2-20V @ 2.5A, 5V @ 3A, -5V @ .5A and 12V @ 1A. All regulated and short protected



**Power Supply** BK-1686 \$169.95 3 to 14 VDC Output 12A @ 13.8V For servicing high power car stereos, camcorders, ham radios, etc Connect 2 or more in parallel



Wide Band Signal Generators SG-9000 \$124.95

RF Frequency 100K-450MHz AM modulation of 1KHz Variable SG-9500 150MHz \$239.00

Telephone Kit PT-223K \$14.95

Avallable Assembled PT-223 \$15.95



AM/FM Transistor Radio Kit with Training Course Model AM/FM 108 \$29.95

14 Transistor, 5 Diodes Easy to build because schematic is printed on the PCB Makes a great school project Model AM-550 AM Only \$17.95 **Function Generator** Blox #9600 By



\$29.95

Kit \$28.95 Sine, Triangle, Square Wave Telephone Line



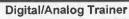
KIt TT-400K \$19.95 Assembled TT-400 \$26.95

Learn to Build & Program Computers with this Kit



MM-8000 By Elenco \$129.00

From scratch you build a complete system. Our Micro-Master trainer teaches you to write into RAMs, ROMs and run a 8085 microprocessor. which uses similar machine language as IBM PC



Complete Mini-Lab For Building, Testing, Prototyping Analog and Digital



By Elenco in U.S.A.

> XK-550 \$169.95 Kit XK-550K \$139.95

Designed for school projects, with 5 built-in power supplies. Includes a function generator with continuously variable, sine, triangular, square wave forms. All power supplies are regulated and protected against shorts.

WE WILL NOT BE UNDERSOLD

UPS SHIPPING: 48 STATES 5% IL RES 7.5% TAX (\$3 min \$10 max) OTHERS CALL

150 WEST CARPENTER AVENUE, WHEELING, IL 60090 FAX: 708-520-0085 (708) 541-0710




15 DAY MONEY BACK **GUARANTEE FULL FACTORY WARRANTY** 

PRICES SUBJECT TO CHANGE WITHOUT NOTICE

WRITE FOR FREE CATALOG

#### OUALITY - ELENCO OSCILLOSCOPES

2- YEAR WARRANTY



#### 60MHz

5-1360 \$775

**Delayed Sweep** 

5-1365 \$849

**Cursor Readout** 

- Voltage, Time
- Frequency differences displayed on CRT

#### 40MHz

\$495 5-1340

2- Channel

S-1345 \$575

**Delayed Sweep** 

- Beam Find
- Component Tester

\$325 S-1325

2- Channel

5-1330 \$449

**Delayed Sweep** 

- Beam Find
- Component Tester

Dependable Equipment at Affordable Prices

#### B+K 20MHz

2 Channel Model 2120 \$389.00



Delayed Sweep Model 2125 \$539.95

40MHz DUAL -TRACE

Model 15418

 1mV/div sensitivity · Video sync separators Z axis input

\$749.95

• Single sweep V mode-displays 2 signals unrelated in frequency

#### 60MHz DUAL-TRACE

Model 2160

\$949.95

- 1mV/div sensitivity · Sweep to 5ns/div
- · Dual time base
- · Signal delay line · Component tester
- V mode-displays 2 signals unrelated in frequency

#### 100MHz THREE-TRACE

Model 2190

\$1.379.95

 1mV/div sensitivity · Sweeps to 2ns/div · Dual time base

· Signal delay line

19kV accelaerating voltage

· Calibrated delay time multiplier 20MHz ANALOG with

FLUKE SCOPEMETERS

A handheld instrument that combines a

50MHz, 25MS/s dual channel digital storage

oscilloscope with feature-packed 3000 count

### DIGITAL STORAGE

Model 2522A . 2k memory per channel

\$869.95

digital multimeter.

 20MHz analog bandwidth · 20MS/s sampling rate

Model 93 - \$1,225

Model 95 - \$1,549

Model 97 - \$1,795

· Autoset, automatically

Multimeter display;

sets voltage, time & trigger

3-2/3 dlaits (>3000 counts)

. True RMS volts; AC or

- - 20MHz equivalent

time sampling

#### HITACHI POPULAR SERIES

[4/11 MISSELLEGED

V-212 - 20MHz, 2 Channel \$449.00 V-222 - 20MHz, DC Offset \$695.00 \$349.00 V-422 - 40MHz, Dual Trace V-522 - 50MHz, Dual Trace \$975.00 V-523 - 50MHz, Delayed Sweep \$995.00 V-525 - 50MHz, w/ Cursor \$1,069.00

#### HITACHI COMPACT SER ES SCOPES

V-660 - 60MHz, Dual Trace \$1,375.00 V-665A - 60MHz, DT, w/cursor \$1,449.00 V-1060 - 100MHz, Dual Trace \$1,549.00 V-1065A - 100MHz, DT, w/cursor \$1,695.00 V-1085 - 100MHz, QT, w/cursor \$2,125.00 VC-6045A - 100MHz, Digital Stor CALL VC-6025A - 50MHz, Digital Stor CALL

150 WEST CARPENTER AVENUE, WHEELING, IL 60090

FAX: 708-520-0085 (708) 541-0710

#### Elenco DS-203 20MHz, 10MS/s Digital Storage Oscilloscope



8 Bit Vert. Resolution • 2048 Pts Hor. Resolution . Much More ...

#### 2K Word Per Channel . Plotter Output

CALL TOLL FREE 1-800-292-7711 1-800-445-3201 (Can)



AC+DC up to 600V 15 DAY MONEY BACK GUARANTEE **FULL FACTORY WARRANTY** ALL PRODUCTS ARE FACTORY NEW

November 1995, Popular Electronics

105


### New and Pre-Owned Test Equipment

Substantial SAVINGS on New & Pre-Owned B+K Precision, Fluke, Hewlett-Packard, Goldstar, Leader, Tektronix, and more ...



GoldStar Precision

**New Oscilloscope Specials** 



FREE SHIPPING! ON ALL GOLDSTAR EQUIPMENT-ANYWHERE IN THE U.S. Excluding AK & HI

SUPER SALE!

Model OS-9100P > \$999,00 Full 100 MHz Bandwidth!

Model OS-904RD - 40 MHz Bandwidth On-Screen Measuring Cursors & Readout! 5699.00

- TV Synchronization Trigger
- · Dual-Channel, High Sensitivity
- Calibrated Delayed Sweep
- Two Probes Included
- 2 Year Warranty

**WE BUY SURPLUS EQUIPMENT!** 

#### Professional Quality Digital Storage Oscilloscopes at Affordable Prices!

#### Transmit and Receive Data with Standard RS-232C Interface

- Includes FREE Comprehensive Communication Software
- Waveform Save, Calculation, and Print
- Dual Channel. Delayed Sweep, TV Synchronization Trigger
- 20 MS/s Sampling Rate, Two Save Memories
- Switch Between Analog and Digital Modes
- CRT Readout Including Measurement Cursors
- Incudes Two Probes, 2 Year Warranty.

Bandwidth	20 MHz	40 MHz.	60 MHz
Model	OS-3020	OS-3040	OS-3060
SALE Price	\$1,199,00	\$1,599.00	\$1,899.00

#### **Pre-Owned Oscilloscope Specials**

Tektronix 465 100 MHz \$589.00 Tektronix 465B 100 MHz \$689.00 **Tektronix 475** 200 MHz \$749.00 Tektronix 475A 250 MHz \$849.00

- Professionally Refurbished
- Calibrated to Original Specifications
- Dual Channel, Calibrated Delayed Sweep
- 90 Day Warranty

#### NTSC Generator with RGB Model 1249A S569.00

- NTSC Color Bars ± 5° and ± 5 IEEE Units
- Ch. 3, 4, and IF Outputs Crystal Controlled
- Calibrated 1 Vp-p or Variable Composite Video Output
- RGB Outputs on BNC or 9-pin D Connector
- Composite, Vertical, and Horizontal Sync. Outputs
- Interlaced or Progressive Scan
- 1 Year Warranty

#### Hand-Held Parts Tester Model 815 \$99.00

- Large 0.8" digits, 26 User Ranges
- Tests Transistor hFE and Leakage Iceo
- · Checks SCR's, Diodes, LED's, Caps, and Resistors
- Tests Batteries Under Actual Load Conditions
- 1 Year Warranty

### Variable 1-150VAC Isolation Transformer

- Metered Display of Voltage or Current
- · 2 Amp. Continuous Output
- · Eliminate Shock Hazard while servicing "Hot-Chassis" Equipment

Full line of Oscilloscopes, RF, Video & Audio Test Equipment, Power Supplies, Meters, Probes and Accessories.

1-800-996-3837

FOTRONIC CORPORATION

P.O. BOX 708 Medford, MA 02155

(617) 665-1400 FAX (617) 665-0780

November 1995, Popular Electronics



Nearly complete case for SCSI device. Includes 40 watt power supply (5 Vdc @ 3 amps,

12 Vdc @ 2 amps)

with cooling fan, power switch, fuse holder, LED socket, power input receptacle, two standard 50 pin SCSI interface lacks, molex-type power connectors, interior cable with 50 pin socket connector and interior mounting rails. Front face plate is an aftermarket piece that doesn't quite go with the box but serves the purpose pretty well. Absent from the case is the switch in back which specifies the device's position in the chain. This can be easily bypassed with a few 0.1" shorting jumpers (our CAT# SJ-1). Also not included is a standard IEC power cord (our CAT# LCAC-60).

Off-white case is 14.25" X 7.38" X 3.26" and has a folding handle for easy carrying.

CAT# SCSI-1

GREAT

DEAL!

2 for \$36.00

Originally made to connect Digital Audio Tape machine to a remote controller, this "snake" cable con-

sists of four separate 9 conductor plus drain wire, foil-shielded cables in one jacket. The conductors are stranded 24 AWG wire. Each end of each smaller cable is terminated with DB-9P connectors. The cable is wellmade and quite flexible for its size. Snake cable nominal O.D. is 0.52". Interior cable O.D. is 0.15". The outer jacket can be slit and removed if only the 9 conductor cable is required. DB-9 connectors include thumbscrew holddowns. If you are using

multiconductor shielded cable this is a great deal. CAT# CBL-3

\$550 each

2 for \$10.00

#### SPDT PUSHBUTTON

Alcoswitch # MPS103D-R S.P.D.T. miniature pushbutton switch. Push-on/ push-off, snap-action switch. Unthreaded, 0.24" diameter X 0.33" long bushing. Green 0.4" dia. cap. Right-angle pins for PC board mounting. Contacts rated 3 amps @ 115vac.

CAT# MPB-22

25 for \$22.50

#### 720K 3.5" INTERNAL **FLOPPY DRIVE**

Sony # MP-F11W-2Z Brand new 720 KB floppy drives. Built for an OEM product, these are, in every way, compatible with PC/XT/AT computers except that the faceplate is slightly larger

than those on exact replacements. The faceplate size on these is 4.04" X 1.23". (Normal size is 4" X 1"). The faceplate is removable and can be trimmed if desired. In some cases it may work without trimming. Also, we have found that, when used in 5.25" bays with the adapter kit below, the adapter can easily be modified to accommodate the

unit. Because of this slight inconvenience, we are selling \$ these drives at an incredibly low price.

10 for \$120.00

each

CAT# MPF-11SF

#### **INSTALLATION KIT for MPF-11SF**

allows for installation into 5.25" drive bays. Simply cut and remove three plastic gussets to install. CAT# FDD-3.5 \$3.50 each

#### "HI-8" VIDEO **CASSETTE (USED)**

8 mm Video Camcorder Users!.

SONY Hi-8 Top quality, metal particle 120 minute video cassettes. Used for a short time, then bulk-erased. Each cassette has its own plastic storage box. Satisfaction Guaranteed!

CAT # VCU-8



each

10 for \$28.00 100 for \$250.00

#### INTERNET USERS!

Visit Our Web Site...

http://www.allcorp.com/allcorp/

#### 9 VOLT 60 MA SOLAR PANEL

These 6" X 6" glass enclosed photovoltaic panels produce 9 Vdc at 60 mA. Ideal for charging batteries and powering small devices. Put two or more together for more current and voltage. Includes metal connectors and instructions for soldering directly to panel.

\$525 each



**CAT # SPL-960** 

#### 9 FOOT DUAL **AUDIO CABLE**



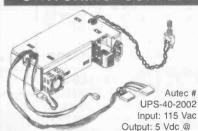


9' shielded dual audio cable with color coded (red and yellow) RCA style pin 00 plugs either end. Black cable. each

CAT# DCB-108

10 for \$8.50 • 100 for \$75.00 1000 for \$500.00

#### 40 WATT FAN COOLED SWITCHING SUPPLY



3 amps, 12 Vdc @ 2 amps (4.5 amps peak). 7" X 4.25" X 2.16" metal enclosure with cooling fan. EMI filtered input module, fuse holder, on/off switch, LED socket and two 4 pin power connectors.

UL and CSA listed. **CAT# PS-2002** 

MANUFACTURERS - We Purchase EXCESS INVENTORIES ... Call, Write or Fax YOUR LIST.

CALL, WRITE or FAX For A Free 64 Page CATALOG. Outside the U.S.A.

send \$2.00 postage.

ORDER TOLL FREE

MAIL ORDERS TO: ALL ELECTRONICS CORP. P.O. BOX 567 VAN NUYS, CA 91408-0567

E-MAIL alicorp@alicorp.com FAX (818) 781-2653 INFO (818) 904-0524

NO MINIMUM ORDER • All Orders Can Be Charged to Visa, Mastercard or Discover • Checks and Money Orders Accepted by Mall • Orders Delivered in the State of California must include California State Sales Tax • NO C.O.D • Shipping and Handling \$5.00 for the 48 Continental United States - ALL OTHERS including Alaska, Hawaii, P.R. and Canada Must Pay Full Shipping . Quantities Limited . Prices Subject to change without notice



CIRCLE 28 ON FREE INFORMATION CARD

107

## BAINBO



#### **FM STEREO** TRANSMITTER

Own your own FM radio station. Any stereo signal you plug into the FMST-100 will be transmitted to any FM radio tuneable from 76 to

108MHz FM. Transmit a wireless link through an auditorium, from your car to your camper, listen to your CD's while mowing the lawn, Play music on one channel sing on the other. Clarity is excellent, aprox. 40dB stereo separation. Length of antenna determines the distance of transmission. Complete with stereo input level controls & crystal for stereo separation. 9v battery operation. SIZE: 1.5" x 2.5" x 3"

**FMST-100** 

кп \$29.95 / Cabinet \$8.95



#### **PHONE** TRANSMITTER

Small but mighty, it fits anywhere. Phone line powered, never needs batteries. Transmits both sides of a phone conver-

sation loud and clear, wireless, to any FM radio at great distances. Variable tunes from 70MHz to 130MHz FM, You can also use it as a speaker phone. SIZE:1.25" x .6".

TEL-B1 KIT \$12.95

BUILT \$29.95



#### SUPER SNOOPER **BIG EAR**

Listen through walls, hear conversations across the room. Add a parabolic reflector and hear blocks away.

The BIG EAR can be hidden about anywhere. Makes an ultra sensitive intercom. Can be used as a 1.5W AMP. We supply a mini-electret mike in the kit.
Power requirement 6 to 12v DC SIZE:1.75"

AA-1 KIT \$10.95

**BUILT \$29.95** 



#### WIRELESS FM MICROPHONE

Small but mighty this little jewel will out perform most units many times It really its price. stomps out a signal.

The WM-1 kit is a buffered wireless mike that operates from 80MHz to 120MHz FM, the frequency of any broadcast FM radio. Includes a mini-electret mike, 6 to 12v DC. SIZE: 1.25" x 1"

WM-1

**KIT \$14.95** 



#### DC VOLTAGE MONITOR

If battery status is important, you need this kit. This kit uses 7 LEDs to monitor 12v DC in

1v, 1/2v, or 1/4v steps. Monitor 8v or 5v in 1/4v steps. Great for boats, motor homes, model planes or race car ni-cads. All parts and instructions are included. SIZE: 1,3" x 2.7"

VM-1

**KIT \$7.95** 



With it's new and improved design it will not only test your radar detector... BUT it's tuned to the amateur radio band.

· While your out on American highways personally test yours and your fellow travelers radar detectors.

The "ZAPPER II" is a 10,450 GHz to 10,550 CW oscillator. It has a code key jack installed for those who want to send Morse code.

KIT\$3995



NOTE: All TV Filter Kits are sold for educational purposes only. You must obtain permission from your local cable company before using these filters on your cable system.

DF-222

кіт \$14.95



This Manual contains schematics, parts lists & P.C. board layouts for many of the Rainbow Kits. Use your own parts to construct our kits.

#### KIT BOOK

\$14.95 \$9.95 with the purchase of any kit.

Please add sufficient postage First lb \$5.00 Canada \$7.00 Additional LB. Add \$1.00 US FUNDS ONLY We will accept telephone orders for Visa or Mastercard



To Order Call 317-291-7262



#### **ELECTRONIC RAINBOW E**

6254 LaPas Trail • Indianapolis, IN 46268 FAX 317-291-7269

#### **STROBE** LIGHT

Do you need an attention getter, warning light,or flashing light for model airplanes?

Then this kit is for you. Use it as an emergency light for your auto, radio tower, even use it on your bicycle. Has a variable flash rate. Power requirement 6 or 12v DC Size 3.5"x1.9"

ST-1

кіт \$9.95

#### **MICRO-LIGHT**

Visible Over 1 Mile. This is truly an indestructible flash light.

Comes in red or yellow

light.
- Bulb will not burn out. · Uses a 5

year shelf life lithium battery. · Case made of

Is so small you can cover most of it with a quarter SHOWN ACTUAL SIZE

This ligh

MLR (red light) MLY (yellow light) CHOICE \$9.95



#### 4.0 mW **Laser Diode**

Great for making a gun sight, use as a transit, makes a super experimenters project.

The beam is visible with a wavelength of 670 nm. Size of beam is 6mm at 5 meters. Power requirement 3 volts DC at 85mA. Size: 10.5mm x 18.5mm

LDM-5 New Low Price \$59.95



#### VOICE ACTIVATED **SWITCH**

This VOX circuit can be used to operate a tape recorder, ham radio, CB radio, or

turn on an alarm. The VOX-1 kit has 100MA of output that operates a relay, light, motor, ? What could you do with a sound activated switch? Power requirement 7.5 TO 18vDC. SIZE: .1.5" x 1.3"

VOX-1

кіт \$6.95



#### WIDE BAND **PREAMP**

The ideal preamp for scanners, hand held radios, frequency counters. Amplifies low level

(weak) signals. If the signal is extremely low 2 amps can be used in series. 1MHz to 2.5GHz @ 2.8dB NF. 1dB compression = +0 dBm. Gain: 1MHz=20dB to 2.5GHz=6dB. Power requirement 12v DC @ 6Ma. SIZE: 1.2" x .8"

WBA-6

кіт \$19.95

### There's No Easier Way to TROUBLESHOOT AND REPAIR **Your Electronics!**

It's easy, fast and rewarding to do it yourself with the Electronics Repair Manual!

 900-PAGE, MODULAR FORMAT MANUAL

- TROUBLE ANALYSIS **FLOWCHARTS**
- SCHEMATIC DIAGRAMS
- · HANDS-ON, DETAILED, TROUBLESHOOTING **INSTRUCTIONS**
- . "HOW TO" PRIMER FOR TEST EQUIPMENT SUCH AS OSCILLOSCOPES, **FREQUENCY** COUNTERS, AND VIDEO ANALYZERS
- SAFETY PRECAUTION CHECKLISTS
- COMPREHENSIVE REPLACEMENT PARTS
- PREVENTIVE MAINTENANCE TECHNIQUES
- DIRECTORY OF **MANUFACTURERS**



**30 Day Free Trial Order Form** 

Yes, Please rush me my copy of Electronics Repair Manual for only \$59.95 ( I may take \$10 off the price when I enclose my check or credit card authorization with my order within the next 30 days. Plus, I get free shipping and handling!) I understand that if I am not satisfied I may return the book within 30 days for a full 100% refund of the purchase price.

My payment of \$59.95 is enclosed (\$49.95 when ordering within the next 30 days.)

· Specific Repai Instructions Schematic Diagrams

MasterCard Check enclosed.

Optional express delivery (available in U.S. only). Enclose an additional \$10,00 and we'll guarantee delivery within 5 business days from receipt of your order (prepaid orders only).

1-800-222-WEKA

☐ Bill me later for \$59.95 plus \$6.50 shipping and handling, subject to credit approval Signature and phone number required to process your order. P.O. Box addresses must be prepaid.

Company

Address

FAX: 1-203-944-3663

Shipping and handling to Canada, \$10 (U.S. currency); Overseas, \$15 (foreign orders must be pro-CT residents add 6% salas tax. Supplements will be sent 4-5 times a year on a fully-guaranteed, 30-day al basis. They may be cancelled at any time.

MAIL TO: WEKA Publishing, Inc. 1077 Bridgeport Avenue, Shelton, Connecticut 06484

**Keep Your Skills Up-to-Date!** 

TVS VCRS

Hi-Fi Stereo

**Amplifiers** 

Turntables

Speakers

**Shortwave** 

**Radios** 

Camcorders

Tape Decks

CD Players

**Walkmans** AM & FM

Receivers

PC Systems

**Automobile** 

Sound Systems

PC Peripherals

Telephone Systems Fax Machines

Electronic Home

**Appliances** 

The Electronics Repair Manual will be a valuable reference for years to come. Supplements, each containing 140 pages, add new repair projects, valuable insights into new technologies, diagnostic and repair techniques, and more schematic diagrams into your manual. Just \$35 each plus shipping and handling. Supplements are sent 4-5 times a year and are fully guaranteed. Return any supplements you don't want within 30-days and owe nothing. Cancel anytime.

Vovember 1995, Popular Electronics

#### FREE ELECTRICITY

Our 150+ page Self-Reliance Catalog IS JUST LOADED WITH DC to AC ENERGY INDEPENDENCE ...

We offer:

Solar, Wind & Hydroelectric energy systems. True Sine Wave DC to AC Inverters. Electric Boat & Car kits. Portable power packs. Solar Lighting & Cooling systems. Solar Pool Heaters. Solar Battery chargers. Solar Books & Toys. DC Appliances. Active & Passive Solar Air & Water Heating Systems. Composting Toilets. Hydroponic, Fish-Farming, Solarium & Green-

house Systems. Water Testing, Treatment, & Pumping Systems. Emergency Food & H<sub>2</sub>O Kits. High Efficiency AC/DC Refrigeration + More...

A LOT OF INFORMTION FOR ONLY \$6.75 SEND CHECK or MO TO:

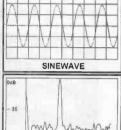
P.O. Box 306,

Self-Reliance Company Inc. Florisssant, MO 63032

### DIGITAL STORAGE OSCILLOSCOPE

The O-SCOPE is a pocket-size ' module that plugs into a PC's printer port and turns it into a DSO, Spectrum Analyzer, Freq. Counter, DVM and Data Logger. Accepts standard probes.





SPECTRUM

Includes software & instructions. Made in U.S.A. Inquiries and Orders Accepted at: 1-800-980-9806 Same-day shipping.

#### ALLISON TECHNOLOGY CORP.

WE ACCEPT VISA, MC, MO, COD

SHIPPING & HANDLING EXTRA

Technical Phone: 713-777-0401

FAX: 713-777-4746 BBS: 713-777-4753

8343 Carvel Houston, TX, 77036 U. S. A.

#### FM TRANSMITTERS ELECTRONIC KITS AND MORE!

- Tunes 88-108 MHz Powerful 2 stage audio amplifier. Sensitive, picks up sounds at the level of a whisper
- Up to 1 mile range.
- Requires 9V battery. (Not incl.)

SUPER-MINIATURE FM TRANSMITTER Super small FM transmitter. Use with any FM broadcast receiver. Easy to assemble, all chip (SMT) parts are pre-assembled to the circuit board.

XST500 (E-Z) Kit ....

Dial your phone from anywhere and listen to the sounds inside your home.

Two digit Touch Tone code

#### TELEPHONE SNOOP

The latest in home or office security. Call home from any where, enter a two digit security code, and hear the sounds n your home. Automatically tums on without ringing the whone, verifies code, then activates for one and a half minutes.

XPS-CASE KIT . \$13.95 XPS1000 (C) KIT .

Digital voice changing: male to female, female to male, adult

- to child, child to adult. Anonymity on any call.
- Button for normal operation.

 16 levels of voice masking. VOICE CHANGING TELEPHONE

STOP THOSE ANNOYING TELEPHONE CALLS! Sound older and tougher when you want to. Not a kit. Fully assembled. Single phone operation only.

TRANSITION 2000 ..

.... S89.95

- Miniature photo battery mounts right en circuit board. (Included
- Tunes 88-108 MHz
- Up to 1/2 mile range.
- Sensitive 2 stage audio amplifier, picks up sounds at the level of a whisper.

MICRO-MINIATURE FM TRANSMITTER Including the battery, this is the Worlds smallest FM

transmitter. Use with any FM broadcast receiver. Easy

to assemble, uses pre-assembled circuit board

XWB1000 E-Z KIT .......

Transmits a continuous beeping tone Adjustable from 88

- to 108 MHz Up to 1 mile range.
- Works with any FM

#### TRACKING TRANSMITTER

Only 0.7 by 2.4 inches, the XTR100 operates at voltages of 3 to 18 Volts and is ideal for use in locating lost model rockets bicycles, automobiles, games of hide and seek, and contests

XTR100 (C) Kit ....

- Digital voice changing: male to female, female to male, adult to child, child to adult.
- Use with any modular phone.
- 16 levels of voice masking.
- Connects between handset and phone.

VOICE CHANGING ACCESSORY STOP THOSE ANNOYING TELEPHONE CALLS! Sound older and tougher when you want to. Not a kit. Fully assembled. Use with single or multi-line phones.

TRANSITION 2001 .....

SUPER SENSITIVE BUG DETECTOR When the XBD200 Intercepts a signal in the 1 to 2,000 MHz range, it emits a growl that increases to a high pitched squeal as the signal strength increases. XBD200 (C) Kit ...

Miniature photo battery mounts

Amazing audio sensitivity, picks up sounds at the level of a whisper;

CRYSTAL CONTROLLED FM TRANSMITTER

including the battery, this is the Worlds smallest crystal con

trolled FM transmitter. Transmits to any scanner type re

ceiver. Easy to assemble, uses pre-assembled circuit board

right on circuit board

Transmits at 143 MHz.

XTL1000 E-Z KIT

Covers 1 to 2,000 MHz

Compact hand held unit

sistor amplifier

Uses sensitive microwave tran-

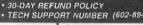
Includes miniature foud speaker for audio indication of detected signals

Uninterrupted coverage of 800 to 950 MHz.

Works with any scanner that can receive 400 to 550 MHz. 800-950 MHz SCANNER CONVERTER KIT

If your scanner can receive 400-550 MHz, just add the XLC900 for uninterrupted 800-950 MHz coverage. It converts all 800-950 MHz signals down to 400-550 MHz so your scanner can receive them! Add our custom case kit for that "Professional" look.

XLC-CASE KIT XLC900 (C) KIT



- BUY WITH CONFIDENCE FROM XANDI • TECH SUPPORT NUMBER (602-894-0992) Up to 1/2 mile range. Smallest Phone transmit
  - ter anywhere ●Tunes 88-108 MHz
    - No batteries required, powered by phone line.

      Up to 1/4 mile range.
      - Attach to phone lin anywhere in house

SUPER-MINIATURE PHONE TRANSMITTER Worlds smallest FM phone transmitter. Use with any FM broadcast receiver. Easy to assemble, all chip components are pre-assembled to the circuit board

XSP250 (E-Z) Kit .....

Use with any FM broadcast receiver.

- Hear every sound in an entire house!
- Up to 1 mile range
- Powerful 2 stage

audio amplifier



and transmitting them to any FM broadcast receiver.

XFM100 (C) Kit ..

Transmit high quality stereo to any FM stereo receiver. Built-in output level monitor

for quick and easy tuning.

 Ideal for use with personal CD player.

FM STEREO TRANSMITTER

ransmit full-bodied Hi Fi stereo to any FM stereo receiver. Separate left and right inputs and gain controls ncludes an output booster stage for greater range XFS-CASE KIT

S41.95

XFS108 (C) KIT

SEND MAIL **XANDI ELECTRONICS** ORDERS TO: BOX 25647 TEMPE. AZ 85285-5647

Serving the public since 1981 1270 E Broadway Rd. # 113, Tempe AZ 85282

TOLL FREE ORDER LINE 1-800-336-7389 ASK FOR FREE CATALOG OF OUR PRODUCTS

CIRCLE 134 ON FREE INFORMATION CARD

#### DC/CAD

introducing...

#### THE TERMINATOR

Super High Density Router (Complete with Schematic & PCB EDITOR)

DC/CAD - \$95

(available for students only)

normal price range \$295 - \$2500

Features the following powerful algorithm & capability:

- Rip up and Retry
- Pre-routing of SMT components
- Real-Time via minimization
- Real-Time clean up passes
- User defined strategies
- Window 3.0 capability as DOS Task
- 1-mil Autoplacer and Autopanning
- Two-way Gerber and DXF
- Automatic Ground Plane w/ Cross-Hatching
- Complete w/ Schematic & Dolly Libraries
- Optional simulation capability & protected mode for 386 users
- \* PCB LAYOUT SERVICE AT LOW COST \*

LEASE PROGRAM & SITE LICENSE AVAILABLE



Design Computation

1771 State Highway 34 Farmingdale, NJ 07727 (908) 681 - 7700 • (908) 681 - 8733 (FAX)

" DC/CAD . . . The focal point of future CAD market "



# Converters & Descramblers

Compatible with

Jerrold, Scientific Atlanta, Pioneer, Oak, & Hamlin

Equipment

**BRAND NEW!** 

6-MONTH GUARANTEE

LOWEST PRICES

Volume Control & Parental Lockout Available

**Greenleaf Electronics** 

1-800-742-2567

NO ILLINOIS SALES

It is not the intent of Greenleaf Electronics to defraud any pay television operator and we will not assist any company or individual in doing the same.



No costly school. No commuting to class. The Original Home-Study course prepares you for the "FCC Commercial Radiotelephone License." This valuable license is your professional "ticket" to thousands of exciting jobs in Communications, Radio-TV, Microwave, Maritime, Radar, Avionics and more...even start your own business! You don't need a college degree to qualify, but you do need an FCC License.

No Need to Quit Your Job or Go To School This proven course is easy, fast and low cost! GUARANTEED PASS—You get your FCC License or money refunded. Send for FREE facts now. MAIL COUPON TODAY!

Or. Call 1-800-932-4268 Ext. 240

FCC LICENSE TRAINING, Dept. 240 P.O. Box 2824, San Francisco, CA 94126 Please rush FREE details immediately!

NAME			_
ADDRESS			_
CITY	STATE	7IP	

Popular Electronics



Crescent Dr., P.O. Drawer 537 Alamogordo, NM 88310

Voice: (505) 439-1776, 439-8551; 8AM - 7PM MST, Mon - Sat Eax: (505) 434-0234, 434-1778 (orders only; if you get voice, enter "#11 #11" any time); 24-he Free Tech Support (relates directly to your order or prospective order): Tues, and Thurs. only.

10% Off on orders \$100+, 15% Off over \$200+ Add \$5 total SH (US, Canada). All items in stock, VISA, MCard OK. total SH (US, Canada), All Items in stock, VISA, MCard OK, No CODs or "bill me"s. New Catalog (200 - orlers) \$2 worder, \$5 wb (check or MO), No dealers, Since 1971. As seen on CBS "50 Minules," Forbiss, etc. By John Williams - former Lockheed Senior Engineer, RMSU CS Professor, DOD Electronic Wagnons Engineer, RIH Health Physicist. Wanted; 7 MAC Iliz, PC486, better - buy, trade.

\*All software supports all IBM-PC com patible x86 systems (8086 - Pentium)

patible x86 systems [8086 - Pentium]

OFF-THE-HELF HARDWARE
Van Eck Systems & Dala Card Readevertiers &
ATM2 & RIFEMRAdavilirasonic/R Defectors/Receivers/Xmilters/Jammers/Blasters & Security/Surveil-lance & EM Lab/Weaponry/Countermeasures & Neurophone-Rille/Heronymus/Resonant Crystal Radionics & Volce Disguisers & Phone Color Boxes & DTMF Decoders & Lineman's Handsets & Bug & Tap Detector/Blaster & Carjack/Klonap Foller & Hearing Assistor & Shriek Modula & TENS & 6th Sense Communicator & Subliminal Mixer/Amp & Levilator & Vortex Generator & Noise Cancelling System & Ultraensilive Sombly Light/REMF Detectors & Electronic Dowser & Laser & Bacleria Detection Kit - morel See our New Calalogi SPECIAL PROJECTS

We design build obtain repair modify maintain consult on any device system process project - electrical electronic phone computer mechanical optical automotive for business/personal/invention need. Confidentiality guaranteed. Describe and include \$30 pre-engineering fee (does not obligate you). Time and cost estimates in 7-10 days.

The HACKER FILES Compilation of 100s of the best articles written in ASCII) by top hackers & phreakers, Covers every major topic in hackerdomi 3 HD Dists\* \$59.

COMPUTER PHREAKING
Describes in detail how computers penetrate each other, and how VIRUSES, TROJAN HDRSES, WORMS, etc. are implemented. Dozens of computer crime and abuse Implemented. Octans of computer crime and abuse methods and countermeasures, includes disk filled with hacker text files and utilities, and the legendary FLU-SHOT+ protection system (Ed. Choice, PC Magazine), BBS advice, password deleats, glossary - much morel Manual + Diska\* \$39.

Beyond VAN ECK PHREAKING Eavesdropping on TV and computer video signals using an ordinary TV described in detail. Includes security industry reports. Range up to 1 KM. Plans include both the Consumertronics and the original Top Secret Van

See our Calalog for our Infamous cellphone modifica-tion guide (\$69) - detailed, comprehensive, covers all makes - 10 times more info than competitor's "guide", (Do Special Projects (above) for up-to-date hardware/

VOICE MAIL HACKING
How Voice Mail Box (YMB) systems are used and the
specific ways they are hacked, includes ASPEN, MESSAGE CENTER, BIX, GENESIS, EZ, SYDNEY, PHONE
MAIL, AUDIX, CINDY, CENTAGRAM, SPERRY LINK,
RSVP, etc. Absolutely required for all users, sysops and
security personnell \$29.

PEX HACKING

1,000s of PBXs are hacked to the tune or \$ Billions/yrl

While "VOICE MAIL HACKING" details how VMSs are
hacked for "phun" and profil - including VMS methods
for hacking "PBXs themselves - "PBX HACKING" addresses ALL issues relating to PBX hacking, including
countermeasurest Can your business or agency afford a
\$80,000 phone fraud loss (the average loss due to
hacked PBXs)? As described in Forbes Magazine. \$29

PHREAKING CALLER ID & ANI Details on how they work and dozens of effective ways of defeating Caller ID, ANI, \*59, \*57, and Call Blocking and \*67. ASO describes Caller ID, Orange, Beige, Cheese and CF Boxes, ESS, SS7, E-911, various CLASS Services, CMA, NON PUB DA, CAMA, DNR, 800-ECR, Diverters, Extenders, Centrex - more, \$29.

Beyond PHONE COLOR BOXES Dozens phone color boxes described - many circuits. Plus Call Forwarding, Conferencing, Phreak History, Glossary, Diverters, Extenders, Loops, REMOBS, Bridgling Heads & Cans, Optocom, 3rd Party and many other non-box methods - more. \$39.

order not-box memoos - more, 33%.

ROBOFONE AUTODIALER
Powerful, versalile, menu-driven "Wargames" autodialer lets you dial any quantity (up to 10K) or mix of local/long distance numbers in any order, over any length of lime, whether busy or answered (your choice) and log the times, commands and results to monitor, printer and-or disk. Duick-dial directory of up to 600 numbers.
BUSY redial options, Direct modern command and contact a little of the contact of the cont DOST FEORIA OPAGES, INCLUDING VOICE and RINGING.
Optional shelf to terminal program upon CONNECT. Extito menu or DOS (for batching). Manual + Disk\* \$29.

Sold for educational purposes only

STOPPING POWER METERS
As reported on CBS "60 Minutes": How certain de-vices can slow down - even stop - waithour meters -while loads draw full power! Device simply plugs into one outlet and normal loads into other outlets. Also deone outst and normal loads into other outsets. Also describes meter creep, overhoad droop, etc. Plans \$29.

LG. MANUAL: External magnetic ways (applied to the meter itself) to slow down and stop waithour meters while drawing full loads. Plans. \$19.

METERS: How waithour meters work, calibration, error modes (mary), ANSI Standards, etc. Demand and Polyphase Meters. Experimental results to slow and stop meters by others. \$19. Any 2, \$38. All 3, \$59.

AUTOMATIC TELLER MACHINES ATM crimes, abuses, vulnerabilities and defeate syposed 100+ methods detailed, include: Physical, Reg. E. cipher, PiN compromise, card counterfeiting, magnetic stripe, false front, TEMPEST, Van Eck, tapping, spooling, inside job, super-cool, vibration, pulse, high voltage - others. Case histories, law, countermeasures, detailed security checklist, labeled internal photos, figures. ATMs contain up to \$250,000 in cash! Recent \$350,000 ATM crime spree still unsolved! \$39.

CREDIT CARD SCAMS
Cardholders, merchants, banks suffer \$ Billions in losses annually because of credit card fraud. Describes every known means of credit card fraud and scams. Protect yourself \$29.

CONS, SCAMS & SWINDLES Cons & scams and related swindles fleece Americans of 5100 + Billion per year! The most comprehensive sur-vival manual on cons & scams of all kinds - from the classic to hi-tech. Details on 100s and their many varia-tions, and countermeasures. Protect yourself! \$39.

STEALTH TECHNOLOGY Police radar is tascinating it also has error rates of 10-20%! Every known error mode - steatth method and ma-terial used to minimize radar reflections - tactic and strategy to fight unjust radar tickets (that cost you \$100s in insurance and risk cancellation) - methods to - methods to detect and Jam signals - fully described \$29.

SECRET & SURVIVAL RADIO Optimum survival and security radio equipment, meth-ods, freq allocations and volcedtata scrambling-brood-ing, Includes small receivers/ansmitters, telemetry, an-tenna optimizations, remote monitoring and control, security, surveillance, and ultrasonic, fiber-optic and infra-red commo. 70+ circuit plans, tables. \$29.

HIGH VOLTAGE DEVICES
HV devices plans: Stun Gun, Taser, Prod, Cane,
Flasher, Blaster, Zapper, Audio-RF-Rader Jammer,
Jacob's Ladder, Plasma & Van de Graaff Gens., Fence Charger, Gelger Counter, Ozone Gen., Fish Stunner, Plant Stim., Kirlian, morel All plans for only \$29.

UNDER ATTACK! Electromagnetic interference and Electronic Weapon Attacks cause: Cancer, birth defects, and profound psychological, neurological, cardovascular and Immune system disordersi Destructive to people, animals, plants, equipmenti Includes ACTUAL CASES OF EM ATTACKS (we investigated) Includes how to verify and pinpoint EMI and electronic attack sources, and specific countermeasures. \$29. EM BRAINELASTER: Tutorial and plans for powerful ELECTROMAGNETIC WEAPONS and LAB DEVICES. Optimum circuits, freqs, waveforms, duty cycles, intensities. Thorough, \$29. Both \$49.

pay cycles, intensines, friorough, 249, 60th \$49.

Exciting electrical, electronic, electromagnetic therapeutic, diagnostic & preyentive devices (mostly experimental), History, descriptions, plans (dozens), availabilities of Radionics Devices from early to modem. While drugs cost \$ Hundreds, deciricity costs pennies! \$29. HEALTYSELFF Plans for 3 major electronic therapeutic devices of types approved by FDA. \$19. Both \$39.

CRYPTANALYSIS TECHNIQUES Five powerful menu-driven crypto programs (in .COM and .BAS source code) to analyze, decrypt "secure" cl-phertexts. Worked-out examples. Recommended by pre-tiglous "Computers & Security." Manual + Disk" \$29.

By an ORDER of the MAGNITUDE The most comprehensive, hard-hitting, hi-lich sur-vival book ever written! Topics include electronics, computers, energy, weapons, concealment, revenge, alarms, etc to survive today's dangerous world. We all face increasingly financially and physically brutal times! Field-expedient use of technology in various threat and conflict environments and scenarios. \$49.

contict environments and scenarios, \$49.

ROCKET'S RED GLARE

How to design and build solid-propellant amateur and survival rockets. Emphasis on formulation, manufacture, installation of propellants, motors, igniters, etc. includes list of commonly available materials, and the design of launch pads and lest beds and ther electronics, \$29.

FIREWORKS: How firecrackers (M-80s, blockbusters, cherry bombs), small rockets, volcanos, fountains, sparkfers and safety fuses are made and colored. Simple, cheap, common ingredients, \$9. 80th \$36.

SAVVY DRIVING
Detailed, comprehensive manual describes 100+ tacti-

cal and strategic driving tips. Includes how to avoid and evade criminals, avoid and evade head-on coilisions and other accidents, properly react to accidents, emergen-cies and police pullovers, avoid tickets, minimize insur-ance premiums and loss risk, prepare for trips and optimize routes and long-distance driving, optimize parking, more. For all drivers - beginners to pros. \$29.

parking, more. For all orivers - deginners to pros. 321.

\*\*ULTIMATE SUCCESS MANUAL\*\*

Underpald, overworked, harassed or abused? Victim of office politics? Stuck in a dead-end job? Can't find a good job? Expect to be laid off, lired or transferred soon? The ultimate no-holds-barred, looking-after-#1 Machia-vellan techniques to find, obtain, opimize and keep top jobs, pay and benefits. THE RULES OF THE GAME FOR A GAME WITHOUT RULES! From resume to CEO. \$29.



#### **CABLE TV**

Universal Descrambler **NEW PRODUCT** 



**UNIVERSAL 5000** 

\$199.95

Our fully assembled product is factory tested and GUARANTEED to work on your system.

MODEL 4000 KIT

\$ 79.95

The 4000 KIT comes with all the electronic parts and our Cad designed PC board. We provide parts list, full schmatic, wiring diagram and tutorial.

**MODEL 4000 A Enclosure** 

The 4000A Enc. Package will provide the hobbyist. who has our 4000 Kit, a custom enclosure, AC adaptor and finish accessories to enclose their kit.

#### **MODEL 4000 And 5000 Features**


- The latest in Video Amplification Technology.
- New clocking circuits to stabilize color and picture performance.
- The most advanced picture locking circuitry.
- Inverted Video Option is available.
- NO CONVERTER BOX is necessary.

The Halcyon Group 1-800-664-6999

#### Make your projects speak for themselves.. Ours do!

#### **DIGITAL VOICE RECORDERS**

- Record up to 218 seconds
- 1 to 8 messages
- High quality speech 12 bit
- Switch-closure actuation
- Sample rates up to 20Khz
- On-board backup
- Direct speaker output
- Wide operating range
- Small size 2.6" X 2.6"
- Made in U.S.A.



MODEL AudioQ -218

Call or write for more information OEM price and delivery available Custom designs and enclosures Single unit price \$149.00 plus s+h Quantity pricing as low as \$99.00

402 Riley Road, New Windsor, NY 12553 (914) 564-5347

Specifications and price subject to change.

#### AMREL Offers Lowest Prices & Best Warranties on DC Power Supplies ANYWHERE!



#### AMREL Offers Superior Analog Power Supplies Starting as Low as \$149.00

- Low Output noise rating less than 0.3mV.
- Line/load regulation rated at low 0.01% + 1mV.
- Transient response time of 50μ Sec.
- · Overload protection, and Output enable/disable.
- · Coarse and fine voltage/current adjustment.
- Auto series/parallel operations for triple output supplies.



#### AMREL Offers Features And Prices on Digital Power Supplies That The Competition Can't Beat!

- · Microprocessor controlled.
- · User friendly keypad data entry.
- · Low output noise rating less than 1mV.
- · Line/Load regulation rated less than 2mV.
- · Output enable/disable and Power off memory.
- · Optional RS-232 interface capability.

Model	LPS-101	LPS-102	LPS-103	LPS-104	LPS-105	LPS-106	LPS-301	LPS-302	LPS-303	LPS-304	LPS-305
Rating	50V/1A	30V/2A	30V/3A	+30V/1A -30V/1A 3-6 5V/3A	+30V/3A -30V/3A 3-6.5V/3A	60V/1A	15V/2A(H) 30V/1A(L)	15V/4A(H) 30V/2A(L)	30V/3A	+30V/1A -30V/1A 5V/2A	+30V/2.5A -30V/2.5A 3.3-5V/3A
List Price	\$195	\$225	\$295	\$395	\$495	\$245	\$249	\$299	\$369	\$399	\$599
Sale Price	\$149	\$179	\$199	\$375	\$469	\$219	\$199	\$285	\$350	\$379	\$569

Products International Inc.

Call 1-800-638-2020

B931 Brookville Road • Silver Spring, Maryland 20910 • Fax: 800-545-0058 •

VISA





CIRCLE 46 ON FREE INFORMATION CARD



Are you overpaying . . .

... your cable company?

You are if . . .




... you are leasing their equipment.

- Forest Electranics, Inc. offers a complete line of New Cable Decoders and Converters that are fully Compatible with your cable system.
- All systems come with: Remate Control, & Parental Guidance Feature. Volume Control is also available.
- All Equipment is fully guaranteed & comes with a 30 day money back aption.

For More Information Call Us 24 Hours a Day At:

800-332-1996

FAX: 708-860-9043



PHONE 608-643-8599 • FAX 608-643-6754

846 SEVENTEENTH STREET • PRAIRIE DU SAC, WISCONSIN 53578



#### Call 800-577-8775

For information regarding all of your BASIC cable needs.

- 5 GOOD REASONS TO BUY OUR FAR SUPERIOR PRODUCT
- **\* PRICE**
- **\* EFFICIENT SALES AND SERVICE**
- **\* WE SPECIALIZE IN 5, 10 LOT PRICING**
- \* ALL FUNCTIONS (COMPATIBLE WITH ALL MAJOR BRANDS)
- \* ANY SIZE ORDER FILLED WITH SAME DAY SHIPPING

ELECTRICAL
SUPPLY &
WAREHOUSING
CORPORATION

We handle NEW equipment ONLY - Don't trust last year's OBSOLETE and UNSOLD stock!

COMPETITIVE PRICING—DEALERS WELCOME

HOURS: Monday-Saturday 9-5 C.S.T.

It is not the intent of B.E.S.W. to defraud any pay television operator an we will not assist any company or individual in doring the same 'Refer to sales personnel for specifications.

P.O. Box 8180 Bartlett, IL 60103 800-577-8775

#### CABLE T.V. EQUIPMENT

Friendly, Knowledgeable Service



ORDERS CALL: 1-800-361-4586



- All Equipment New
- Convertors & Descramblers
- 30 Day Money Back Guarentee
  - 6 Month Warranty
  - · Visa, MC, C.O.D. Welcome

#### KDE ELECTRONICS, INC.

P.O. Box 1494 Addison, IL 60101

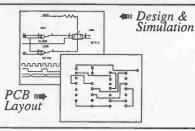
Info. 708-889-0281 HRS: Mon-Fri, 9-6 CST

Fax 708-889-0283

Sat. 9-3 CST

#### Low Cost CAD Software for the IBM PC and Compatibles

Now In Windows<sup>TM</sup>



 Easy to use schematic entry program (SuperCAD) for circuit diagrams, only \$149. Includes netlisting, bill of materials, extensive parts libraries, More parts, and automatic wiring available in enhanced CAD package (SuperCAD+) for only \$249.

(SuperCAD+) for only \$249.

• Powerful, event-driven digital simulator (SuperSIM) allows you to check logic circuitry quickly before actually wiring it up. Works directly within the SuperCAD editor from a pulldown menu and displays results in "logic analyzer" display window. Starting at \$149 this is the lowest cost simulator on the market. Support for PALs, a larger library, and a separate interactive logic viewer are available in full-featured SuperSIM+ for only \$399. Library parts include TTL, CMOS and ECL devices.

• Circuit board artwork editor and autorouter programs (SuperPCB), starting at

 Circuit board artwork editor and autorouter programs (SuperPCB), starting at \$149. Produce high quality artwork directly on dot matrix or laser printers. You can do boards up to 16 layers including surface mount. Includes Gerber and Excellon file output. Autorouter accepts netlists and placement data directly from the SuperCAD schematic editor.

Low cost combination packages with schematics and PCB design: 2-layer for \$399, 16-layer for \$649.

DOS version available.

Write or call for free demo disks:

5415 - 136th Place S.E. Bellevue, WA 98006 (206) 641-2141 BBS (206) 641-2846









Toll Free, 24 Hours! For orders, dial 800 445 7717. For Fax Facts Instant catalog sheet service, dial 317 849 8683. Computer BBS 317-579-2045. Fax: 317 849 8794. Email: ACESCANS@aol.com. Mastercard, Visa, Checks, Approved P.O.'s & COD (add \$5.50) & AMEX, Discover. Prices, specs and availability subject to change. Ground shipping and handling charge \$6.95. 10707 E. 106th St. Fishers, IN 46038 **ACE COMMUNICATIONS** 

CIRCLE 25 ON FREE INFORMATION CARD





#### PCB Artwork Made Easy!

PRINTED CIRCUIT DESIGN SOFTWARE

Layout-Autorouting-Schematic

- O Supports all Video Modes including Super VGA
- O Copper Flooding for Building Ground Areas
- O Gerber and Excellon Output
- O Create Negative & Positive Printouts
- O Autoroute Single & Double Sided Boards
- O Mirror Image Output for Laser & DeskJet tm
- O NEW DOS Pricing (Ask for New Price List)
- O NEW! DOS Ver. PCBoards 2.0/ PCRoute 5.1
- O Parts Library-Silk Layer-Includes All Ouput Drivers
- O Great for All Circuit Design Projects!

Download Demos from BBS (205)933-2954

PCBoards Layout Only \$99


Windows m Layout starts at \$149

Callor Write for Full Product Line, Prices & Demo Packages

**PCBoards** 

2110 14th Ave. South Birmingham, AL 35205 (800)473-7227

Fax (205)933-2954 Phone (205)933-1122





#### It started in America!

The creators are the masters in manufacturing the finest video products...

Y ou probably don't associate VCR's with American technology. Fact is, video recording has its origins in America and it was 3M that brought video recording out of the lab and into your living room. Today, 3M video tape is the choice of all the major networks. No other tape company has ever won an Oscar or an Emmy. 3M Black Watch tape follows in this tradition-service and quality go hand in hand. Here are three Black Watch products you should be using at home!

Clean up! With constant playing and using of degrading dry or wet cleaners, the output of your video tapes has slowly diminished to an unacceptable level and the VCR plays as if it has a head cold! The culprit is most likely clogged and dirty video and/or audio heads. The 3M Black Watch™ Head Cleaner Videocassette uses a patented magnetic tape-based cleaning formation to remove head clogging debris. No foreign substances such as cloth, plastics or messy liquids and no harsh abrasive materials are present. The cleaner's usable life is 400 cleanings or more!

It's easy to use. Place the 3M Black Watch™Head Cleaner Videocassette in the VCR and press the Play button. A pre-recorded message will appear clearly on your screen and an audible tone is heard, telling you that the cleaning process is now completed. No guess work; you never over clean! Priced at \$19.95.

For the VCR! Once your VCR's record and playback heads are cured, and the unit plays like new, consider using the finest videocassette you can buy-the 3M Black Watch™ T120 Hi Pro VHS 4410 Videocassette. The 4410 is the highest performing videocassette available today for use with all standard format VHS recording hardware!

Here's what you hear and see.... A sharp, clear picture-brightest ever colors-freedom from streaks, flashes and snow-outstanding high-fidelity audio reproduction-optimum camcorder performance-maintains recording integrity. 3M Black Watch™ video tape is 100% laser inspected to guarantee surface smoothness and drop-out free performance. Priced at \$8.00

You saw it here first! 3M Black Watch™ 0900 8mm video tape cassette loaded into your Hi Band camcorder delivers the finest picture and sound possible in the 8mm format. Extremely fine particles of pure iron alloyed with nickel and cobalt deliver a video performance exceeding 400 lines of horizontal resolution. You get the advantage of an exceptional video image with superior audio re-

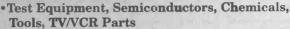


production. This means your Hi 8 format camcorder will produce the best video and audio definition possible. With the 3M Black Watch™ 8mm cassette, the recording capability and performance of your camcorder will be significantly enhanced. Priced at \$14.95.

	Claggk Inc. — 3M VHS Special Offer P.O. Box 4099, Farmingdale, New York 11735
	Yes, I like your offer and here is my order for 3M Black Watch <sup>™</sup> products!
	3M Black Watch™ 0900 Hi Band-120 8mm Cassette (\$14.95 each) \$
	3M Black Watch™ T120 Hi Pro VHS 4410 Videocassette (\$8.00 each) \$
	3M Black Watch <sup>TM</sup> Head Cleaner Videocassette (\$19.95 each) \$
į	Shipping and handling per order \$4:00
i	Total Amount in U.S. Funds only \$
	New York residents add local sales tax. Canadians add \$6.00 per order. No foreign orders. Do not send cash.
	Bill my
	Expire Date//
1	Signature Name (Please print)
١	Address
	CityStateZIP

## MCM Electronics is The Only Source You Need

MCM IS AN REAL PREMIÈR DISTRIBUTOR



- Over 21,000 Stocked and Ready To Ship Within 24 Hours
- Fast Shipping From Reno, NV and Dayton, OH
- •Two Day Delivery to Most of the U.S. at Ground Rates
- Customer Toll Free Technical Assistance Line

Simplify your business with MCM Electronics. Broad selection, competitive pricing and fast, low cost shipping have made us the #1 choice among repair technicians. Call today and you'll discover... MCM is the only source you need!

For Your Free Catalog, Call

1-800-543-4330



MCM ELECTRONICS®
650 CONGRESS PARK DR.
CENTERVILLE, OH 45459-4072

A PREMIER Company

CODE: POP24

Hours: M-F 7a.m.- 9p.m., Sat. 9a.m.- 6p.m. EST

CIRCLE 165 ON FREE INFORMATION CARD

## Learn MICROCONTROLLERS EMBEDDED SYSTEMS and PROGRAMMING with the New AES-10

The AES-10... a complete learning system, a complete embedded control system.

Extensive manuals guide you through your 8051 development project.

Assembly, BASIC, and C programmable.

All hardware details, complete schematics.

Learn to program the LCD, keypad, digital and analog I/Os. The entire board is software reconfigurable for your applications. Everything you need, nothing extra required.

#### 80C32 Computer/Microcontroller board with:

• 32K Byte ROM, 32K Byte RAM • 2 by 16 Liquid Crystal Display • 4 by 5 Keypad • Two serial ports • 5 interrupt sources • 3 timers • A/D, D/A, PWM and digital I/O • Built in Logic Probe • Power supply (can also be battery operated) • Extended Intel BASIC and AES Monitor in ROM • RS-232 cable to connect to PC for programming • 8051/52 DOS Cross Assembler • Program disks with well documented examples • User's Manual, Language Manual, and Text (over 400 pages).

AES-10 \$285 Complete Money Back Guarantee Free Info Pack, M/C Visa 714 - 550-8094 Fax 714 - 550-9941



CALL 1 - 800 - 730-3232

970 W. 17th St., Santa Ana, California, 92706 USA

## Electronic Training Videos



Learn electronics quickly and easily with UCANDO's computer-animated training videos. Students can learn at their own pace and professionals will find the UCANDO videos to be a valuable source of reference material. If these videos aren't the best learning tools you've ever seen, return them within 30 days for a

complete refund. These videos are being used by Tech-Schools, CET's, Military Branches, Ham Operators, Industries, and more, across the United States and around the world. Order today and see how UCANDO is ...

"Changing The Way The World Learns Electronics."

VCR Maintenance & Repair ... \$29.95 All others ... \$44.95 each 
\* Intro to VCR Repair \* Direct Current \* Alternating Current \* 
Sensiconductors \* Power Supplies \* Amplifiers \* Oscillators \* Digital 1 \* 
Digital 2 \* Digital 3 \* Digital 4 \* Digital 5 \* Digital 6 \* AM Radio \* FM 
Radio Parl 1 \* FM Radio Parl 2 \* TV Parl 1 "Intro to TV" \* TV Parl 2 
"The Front End" \* TV Parl 3 "Audio" \* Fiber Optics \* Laser Technology \*

SAVE!!! 6 videos for only \$240 or 12 videos for only \$450



1-800-678-6113

or mail check or money order to: UCANDO Videos P.O. Box 928 Greenville, OH 45331



FREE Shipping ... FREE Catalog

117

November 1995, Popular Electronics

#### **PUT YOUR PC TO WORK!**

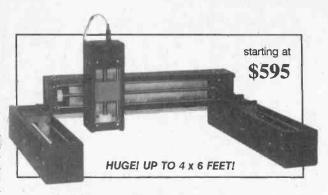
#### THIS IS THE MACHINE YOU'VE BEEN WAITING FOR!

Imagine using your computer to turn 3D CAD drawings into actual working parts! Machine and drill printed circuits directly from blank material. Fabricate intricate mechanical components from raw plastic or aluminum. Route wood to make signs or "digitally" carve three dimensional art objects AND MOREI Sound interesting? You bet it is and with your creativity the sky's the limit! The NEURACTOR CNC-4+,5 & 6 Desktop Manufacturing Systems may be just the edge you need! Utilizing patent pending technology the ROBOMAX and NEURACTOR CNC kits provide you with machining resolution of .001". All mechanical components are pre-fabricated, pre-machined, plated and painted. The CNC-

4+ machines an area approximately 18"x18"x4.6" and includes four 83 oz/in CY-MOTORs. The CNC-5 & 6 (42"x42"x4.6" and 66"x42"x4.6" respectively) include four 125 oz/in CY-MOTORS. Interface card, 5 amp power supply, 10 pitch steel lead screws, 4 proprietary Slide Block actuator mechanisms, 4 aluminum linear actuator channels,


A FREE, FULL-FEATURED 3D CAD/CAM SOFTWARE PACKAGE WITH EACH UNITI CNC-4+ is \$595 + 24.95 S/H, CNC-5 is \$895 + 57.95 S/H, CNC-6 is \$995 + 69.95 S/H. ROBOMAX(tm) Vertical MiniMill is \$695 + 49.95 S/H. Order now or call about our complete line of supplies & accessories! MICRO-DRILLS, FLEX-SHAFTS, MILLS & BITS, ETCHERS, CHEMICALS, BLANK BOARDS, ETC.I Allow 4 weeks min. for delivery. CALL NOW!

U.S. CYBERLAB, 14786 Slate Gap Rd., West Fork, AR 72774 (501) 839-8293



polished steel guide-rods, toolholder bracket, hardware, etc., are included with each unit. (You provide Dremel(tm) Tool or flex-shaft router and work surface.) It's a complete kit! All you do is put it together, calibrate it and TURN IT LOOSE! IF THAT'S NOT EXCITING ENOUGH, WE'RE THROWING IN





CHALLENGER SYSTEM ORDER LINE 33-Channel 52dB+ Gain Complete Grid \$265 Five Year Warranty FREE SHIPPING

Quality Microwave TV Systems **WIRELESS CABLE - ITFS - MMDS** ATV - INTERNATIONAL - S-BAND Amplifiers • Antennas • Books • Components Filters • Systems • Video Products

- RF Frequency 1990 2700 MHz
  Cable Ready VHF UHF Outputs
- SASE For "FREE" Catalog or Send \$1

PHILLIPS-TECH ELECTRONICS PO Box 8533 • Scottsdale, AZ 85252

800-880-MMDS

CATALOG / INFO 602-947-7700 FAX LINE 602-947-7799

Visa • M/C • Amx • Disc • COD's • Qty Pricing

CIRCLE 164 ON FREE INFORMATION CARD

#### TRANSISTOR **EQUIVALENTS GUIDE**

BP85-Designed to help the user find possible substitutes for a popular use-oriented selection of modern transistors. Includes devices produced by more than 100 manufacturers. Wherever possible, equivalents are sub-divided into European. American and Japanese types. Material type, polarity and manufacturer are also shown. To order



BP85 send \$9.95 (Includes shipping and handling) in the US and Canada to Electronic Technology Today Inc., P.O. Box 240, Massapequa Park, NY 11762-0240. US funds only. Use US bank check or International Money Order. Allow 6-8 weeks for delivery.

#### PROGRAMMING SYSTEM USES PARALLEL PORT

USES PARALLEL PORT

EPROMS (24,28,32 & 40 PIN\*)+27C AND 25XX
1702\*2708,TMS2716\*,32,32A,64,64A,128,128A
256,512,513,011,010,101,1001,1001,1024,210,020
2001,220,2048,4001/2,040,080,240,4096,68764/66
FLASH EPROMS 28F256, 28F512, 28F010
28F020,29C257,29C010,29C040,29F010,29F040
EEPROMS & NVRAMS (18,24 & 28 PIN\*CXX)
2210, 2212, 2804, 2816, 2816A, 2817, 2864, 2865
28256, 28C010, DS1220, DS1225, DS1230
SERIAL EPROMS\* (8 & 44 PIN PLUS CXX)
ER1400,M58657, 2401,02,04,08,16,32,65, 2444
59C11,80011A,9306,46,56,66,8572,82,92,168/9XX
BIPOLAR PROMS\* (16 THROUGH 24 PINS)
74SXXX AND 82SXXX FAMILY
MICROCONTROLLERS\* 8741, 42, 48, 49, 8751
C51,52, C52, 87C5XXX, 87C75X, 89C5X, 68705
68HC705, 68HC711E9, PIC16CXX, TMS7742
\*\*ADAPTER REQUIRED - DIAGRAMS INCLUDED

SOFTWARE - READ VERIFY PROGRAM COPY SOFT WARE - READ, VERTIY, PROGRAM, COPY DISK FILE LOAD, SAVE, CHECKSUM, FULL SCREEN BUFFER EDITOR W/20 COMMANDS READS HEX, S-RECORD AND BINARY FILES FAST-DEVICES PROGRAM IN UNDER 20 SEC RUGGED (9"X6"X3") ENCLOSURE WHANDLE MADE IN USA - 1 YEAR WARRANTY

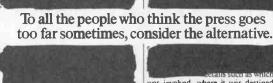
ADAPTER REQUIRED - DIAGRAMS INCLUDED



SYSTEM INCLUDES: PROGRAMMING UNIT PRINTER PORT CABLE POWER PACK, MANUAL AND SOFTWARE.

ADD \$5.00 SHIPPING \$5.00 C.O.D. VISA/MASTERCARD

ANDROMEDA RESEARCH, P.O. BOX 222, MILFORD, OH 45150 (513) 831-9708 FAX (513) 831-7562





was involved, where it was destined and where it was bound. It did concede in 1986 that the incident was classified as among its

> To learn more about the role of a Free Press and how it protects your rights, call the First Amendment Center at 1-800-542-1600.

> > If the press didn't tell us. who would?

A public service message of The Ad Council and The Society of Professional Journalists



#### **MISCELLANEOUS ELECTRONICS FOR SALE**

THE case Against Patents. Thoroughly tested and proven alternatives that work in the real world. \$28.50. SYNERGETICS PRESS, Box 809-C, Thatcher, AZ 85552. (520) 428-4073. Visa/MC.

**REMOTE** control miniature encoded transmitters and receivers. Send for free catalog to: INVEN-TIVE SOLUTIONS, PO Box 8, Stratford, NY 13470.

#### PLANS-KITS-SCHEMATICS

BUILD - five-digit, ohms, capacitance, frequency, pulse, multimeter. Board and instructions \$9.95. BAGNALL ELECTRONICS, 179 May, Fairfield, CT 06430.

ALL-in-one catalog. AM/FM/ham/spy, transmit-ALL-in-one catalog. Am/rm/nam/spy, transmitters, amplifiers, receivers. Voice scramblers/disguisers, audio, TV, Tesla coils, plans, "secret" books, kits, imports, exports and more. Start your own licensed or unlicensed radio station, 60 full pages for \$1.00. PAN-COM INTERNATIONAL, PO Box 130-H11, Paradise, CA 95967.

FIBER optic educational experiments kit. includes: Tutorial, w/experiments, 40ft fiber assortment, + cutting tool. \$19.95 + S/H (609) 468-1660.

HOBBYIST circuits — Remote room monitor, tone decoder, long distance circuit control. Simple unusual experiments for the novice. CATALOG \$2.00 — GARRETT PLANS, PO Box 155, Jamesburg, NJ 08831.

CRYSTAL Set Handbook - Visit antiquity by CRYSTAL Set Handbook — Visit antiquity by building the radios your grandfather built. Assemble a "Quaker Oats" rig, wind coils that work and make it look like the 1920's! Only \$10.95 plus \$4.00 for shipping and handling. CLAGGK Inc., PO Box 4099, Farmingdale, NY 11735. US funds only! USA and Canada — no foreign orders.

CIRCUITS! Circuits! The very best in plans, kits, schematics, and books. Too many to llst. Satisfaction guaranteed! Send for free listing. HOB-BYTECH, Dept. PE1, 1748 SE Alder, Hillsboro, OR 97123

**HEATH COMPANY** is selling photocopies of most Heathkit manuals. Only authorized source for copyright manuals. Phone: (616) 925-5899, 8-4


DIRECTIONAL microphone! Inexpensive to make but can professionally record the faintest sound from a distance. Send \$5.00: FREEDOM ENTERPRISE, PO Box 69059, Edmonton, Alberta T6U-1A0.

UNIVERSAL remote control systems infrared, RF, miniature transmitters, receivers. Items for novice, technician or educator. Combine your home and vehicle control. Automate anything. Free catalog. INVENTIVE SOLUTIONS, PO Box 8, Stratford, NY 13470.

THIS ad could save your life, combustible gas, CO2, EMI and other exotic sensors SMT (Surface Mount Tech) Kits w/ tools, manuals, & PCB's both analog and digital. For free catalog write/call pcSMT CO, 9018 Balboa BIVd. #574, Northridge, CA 91402 or call (818) 890-3211 7-5pm PST. Visa/MC.

#### TEST EQUIPMENT

MULTIMETER best price with one year warranty. \$14.95 DCV/A, ACV (200&750), OHM, HFE, Diode Test, 3.5 digit. \$24.95 add ACA, ACV (200m-700), 20m-ohm resistance. \$39.95 add capacitance (2nF-20uF). CA residents 8.25% tax. \$5/H 1-10 pieces \$4.00. Mail check to: ANC TECHNOLOGY, 1105 Flagler Lane, Redondo Beach, CA 00.276. CA 90278.



We Carry A Full Line of Premium Descramblers And Converters Compatible With:

- JERROLD<sup>™</sup> (Add-ons and Combos)
- GENERAL INSTRUMENTS™

SCIENTIFIC ATLANTA™

- PIONEER™
- TOCOM™
- ZENITH<sup>™</sup>
- HAMLIN™
- OAK<sup>™</sup> (all except Sigma)

JARANTEED TO WORK OR YOUR MONEY BACK! Please have the MAKE & MODEL # of your area's cable box ready when you call!

It is not the intent of Allstar Electronics to defraud any pay TV operator. Anyone implying theft of service will be denied assistance. All brand names are registered trademerks of their respective owners and are used for reference only. 110-64 Queens Blvd., 6465, Forest Hills, NY 11375. NO NYS SALES!

Prototype it......



Complete single board computer Up to 326' EPROM and 8K RAM

\$99.00 ....

\$0ftware \$clence 3750 Roundbottom Road Clastinatis, ON 45244 US (513) 561-2060

URVEILLANCE Electronic De

Hidden Video Cameras • Electronic Kits • Voice Changers Bug and Phone Tap Detectors • Shotgun Mics • Micro Recorders · Vehicle Tracking · Locksmithing · AND MORE!

Extra Long Play Telephone Recorders - Silently Tapes \$125,00 Incoming/Outgoing Phone calls automatically...

FOR CATALOG SEND \$5.00 TO ... P.O. Box 337,

DUTLET Buffalo, NY 14226 (716) 691-3476 - (716) 695-8660

#### CRYSTAL CONTROLLED URVEILLANC

VHF & UHF PROFESSIONAL ENCASED PARTIALLY Countersurveillance. Also Tunable 70 to 305 MHz Kits. We Design & Manufacture Our Equipment. Custom Design.

FOR CATALOG SEND \$2.00 TO: SHEFFIELD ELECTRONICS CO., P.O. Box 377940-8 Chicago, IL 60637-7940, Tel. (312) 324-2196

The model 1525 is a 75-410MHz RF amplifier that connects to mono or stereo FM transmitters and produces a *powerful* 15-20 watt signal which could broadcast up to 5 miles or morel Requires 75-250 mW drive. 

#### Test & Measuring Instruments

#### 20 MHZ, 2-Channel. OSCILLOSCOPE

- model #0S-622B
- △ 20MHz. Dual Channel
- △ High Sensitivity 1mV/DIV
- ⚠ TV Synchronization
- ALT Triggering Function
- △ Hold Off Function
- △ Trigger Level Lock Function
- △ CH 1 Output
- △ Includes Probes (x1, x10)
- △ 2 Year Warranty

Products International












Test Instruments, Equipment, Tools & Supplies For Electronic Production, Maintenance & Service 8931 Brookville Road, Silver Spring, MD, 20910 \* 800-638-2020 \* Fax 800-545-0058

CIRCLE 162 ON FREE INFORMATION CARD

#### UNIVERSAL SOFTWARE KEY EMULATOR

- Small size, low power, ISA bus
- Universal Keys emulating capability
- One board replaces many Software Keys
- No need to swap or install Software Keys switching from system to system
- Release Keys stacking problems
- Release Multiple Keys incompatibility
- Free up printer port. Keep Keys in Safe
- Stand alone operations
- Easy to use. Plug, Learn and Emulate

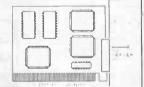


**USKEY - \$179** 

#### KEY SIGNATURE ANALYZER / EMULATOR

Included all USKEY functions plus:

- Client-Server Hookup Configuration
- Captures all Client Signatures and Processing done on a Server PC
- Dynamic Signatures Learn, Emulate, or Save while Client runs Applications
- · Large on-board 256K Data Pattern for multiple, large Signatures storage
- Signature Analyzer and Emulation
- Interactive Program Generation Advanced Software Key Developments **Engineering Aided Probing**



KSEA-7 \$279

#### E - TRACE INSTRUMENTS CORP.

**210 - 493 - 4546** 

Fax 210 - 349 - 8573

MAJOR CARDS - COD

Dealer Inquiry Welcome Many in use. Proven Technology. Happy Emulation Guarantee.

#### Fix Your Own VCR!

"Do It Yourself" with The VCR Preventative Maintenance, Head-Cleaning and Repair Kit.



#### It's Easy and SAVES \$\$\$\$

This kit includes: An instructional video tape step by step booklet which covers all makes and models supplies needed to repair 95% of all VCR problems; fuzzy picture, no play, eating tapes and more.

> **\$14.95** Plus S&H Kit without instructional tape \$7:95

#### Call 1-800-944-VCRS

ECP Electronics Inc.

30 day money back guarantee! VISA, MASTERCARD, AMX, DISCOVER

120

#### Universal-New Product

This Product includes all the Parts. PC Board, Complete Schematic with Functional Guide. Generates Sync for most Video Applications.

\$79.95

#### Tri-Mode Descrambler

This product includes all the parts This Product includes all PC Board and AC Adaptor. NO Enclosure included.

\$59.95

#### SB-3 Descrambler

the Parts, PC Board and AC Adaptor. Enclosure is not included.

\$44.95



#### Call Toll Free 1-800-886-8699

M & G Electronics, P.O. Box 3310, No. Attleboro Mass. 02761



Anyone implying theft of Cable service will be denied assistance.

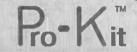
NO MASSACHUSETTS SALES!

#### Technologies

#### FREE

catalog and construction plans for any of these kits (limit two) Call 513-752-0279

P.O. Box 421, Batavia, OH 45103



Educational Kits for the Serious Hobbyist

#### Caller Block

Connects between your telephone and its wall jack, and prevents the phone from ringing unless the calling party is one which you've entered into memory using your touch-tone phone. Your answering machine can handle all other calls. Change between two separate directories of callers with a simple filp of a switch. \$48.00

#### Telephone Caller ID

Connects to telephone wall jack. Shows the telephone number of the calling party along with the time of day the call was received, on a 16x1 character LCD display. Stores the info from the last five calls in memory. Complete stand alone, no computer interface needed. \$52.50

#### Telephone Call Restrictor

Connects to telephone wall lack. Disables all phones on the line if attempting to either; dial a number that has been stored In memory 'Block Mode' or, dial a number that has not been stored in memory 'Allow Mode". Use touch-tone phone to enter telephone numbers into memory, and choose mode. Program from any phone on the line using your password. \$35.00

#### 50 MHz Frequency Counter

Reads frequency from 1Hz to 50MHz and displays it on a 16x1 character LCD display. Auto-range feature provides floating decimal point and automatically affixes the correct suffix (Hz, KHz, or MHz). Microcontroller based, very few additional components. \$48.50

#### Telephone Scrambler

Scrambles your voice before sending it over the telephone line, and descrambles it on the other end. Connects between your telephone and wall jack. No modifications are required to your telephone. Full duplex your telephone. operation. \$43.00

#### **IR Remote Control Receiver**

Learns and records the data patterns emitted by standard infrared remote controls used by TVs, VCRs, Stereos, etc. Lets you control all your electronic projects with your TV remote. Seven individual I/O plns can be assigned to any button on your remote, and can be configured for either toggle' or 'momentary' action, \$32.00

#### **Vocal Filter**

An audio device which can be used with a home component stereo system, to filter out the stereo system, to hiter out the main vocal sound track from standard stereo recordings (CD, tape, record or FM), leaving the background music to sing along with. Produce your own karaoke tapes. \$40.00

#### DTMF Decoder/Logger

Keep track of all numbers dialed or entered from any phone on your line. Connects to your telephone wall jack. Decodes all 16 touch-tones and displays them on an LCD display. Holds the last 240 digits in a nonvolitile memory. Scroli through and view all telephone numbers dialed, credit card numbers entered, etc. \$54.50

#### PF MARKET CENTER **CLASSIFIEDS**

#### SATELLITE EQUIPMENT

SATELLITE Radio Book And Gulde. New book covers all audio services, SCPC, subcarriers, FM squared, facsimile, press services, weather services. Simple how-to-receive instructions. \$16.95 plus \$3.00 Priority Mail. UNIVERSAL ELECTRONICS, 4555 Groves Road, #12, Columbus, OH 43232. (614) 866-4605.

VIDEOCYPHER II descrambling manual. Sche matics, video and audio. Explains DES, EPROM, matics, video and audio. Explains DES, EPHOM, CloneMaster, Pay-per-view (HBO, Cinemax, Showtime, Adult, etc.) \$16.95, \$2.00 postage. Schematics for Videocypher II Plus, \$20.00. Schematics for Videocypher II 032, \$15.00. Software to copy and alter EPROM codes, \$25.00. VCII Plus EPROM, binary and source code, \$30.00. CABLETRONICS, Box 30502PE, Bethouds MD 20824 esda, MD 20824

#### Satellite-TV FREE Buyer SAVE 40% - 60% 800-334-6455 Guide 218-739-5231 Int'l 218-739-4879 Fax Skyvision\* 1048 FRONTIER DRIVE • FERGUS FALLS, MAI



SA, Pioneer and more. Easy Quick-Board installation! Prices from \$5 to \$49.95 ea. C&C SPBCIALTIBS
1 Year Warranty!
No Ca. Salen Not for use in cable on owned equip For test or repair only.



#### CABLE TV DESCRAMBLERS

Never rent again! Save \$100's on premium Cable TV Descramblers & Converters compatible with Jerrold Scientific Atlanta, Zenith, Pioneer. Tocom and Morel Get your best prices and call us last! Please have the MAKE & MODEL # of your area's cable box ready.

GUARANTEED TO WORK IN YOUR AREA! 1 year warranty and 30 day money back-guarantee! Allstar Electronics 1-800-782-7214 November 1995, Popular Electronics

#### New!

Pocket Cube™ with Filter
Would you like to wireless
command a rental cable box
into FULL service?
Smallest cube on the market
just under 1"x 2"!
Simply clip it onto a 9V
battery for 10sec!
Works on DP5, DPV5, DP7, DPV7,
DPBB and most CFT models.

Only \$69.95!

(plus \$8 S&H)
30 Day Warranty!
Quantity discounts available.
Dealers Welcome!
Test chips available for
Jerrold and SA8600.

Order Toll Free 1-800-417-6689

Mon-Fri, 9AM-10PM et. If busy please keep trying. VISA, MC, MO & COD

IEC, P O Box 52347, Knoxville, TN 37950-2347
Pocket Cube is a test generator ONLY.

Do not use these devices without authorization from your local cable company.

No GA & TN sales.



#### PE MARKET CENTER CLASSIFIEDS

#### **COMPUTER SOFTWARE**

FREE software — 100's money making opportunities and sources on disk. \$49.00 value, plus free bonus disk, includes reproduction license, \$9.95 S&H, B.L. ANTHONY, Dept. PE1, Rt. 2, Box 211, East Palatka, FL 32131.

#### **COMPONENTS**

**RESISTORS** \$1.00 a dozen. Catalog \$1.00, foreign add \$1.00. **ZIPFAST**, Box 12238, Lexington, KY 40581-2238.

#### SECURITY

SURVEILLANCE/countersurveillance, bugging/ phone tapping detector, telephone/fax encryption, vehicle tracking, covert video, transmitter kit, and more...A.B. ELECTRONICS, 1 (800) U-ANTI-BUG.

HI-TECH. Electronics, The best for less, (spy, security, laser), catalog \$5.00 postage: F & P ENTERPRISES, Box 51272, Palo Alto, CA 94303-A.

SURVEILLANCE Privacy security protection. Catalog \$5.00. SPY EMPORIUM, 6065 Hillcroft 414, Houston, TX 77081. (713) 774-1000.

ELECTRONIC sales of security systems for home, apartment, or business, will send information, call (812) 295-4240.

#### **REPAIRS-SERVICES**

TEST equipment repair, repair of citizens band, scanners, two way radio, prefer dealer contracting, call (812) 295-4240.

#### **INVENTORS**

FREE Invention package: DAVISON & ASSO-CIATES offers customized development, patenting, and licensing of new product and ideas. Proven results: 1 (800) 677-6382.

#### CABLE TV

"BULLET Buster." Protect your cable box against the infamous cable "bullet." The "Bullet" Buster acts as an electronic shield. Installs in-line in seconds. Don't wait until it's too latel \$19.95 +\$3.00 S&H. Visa/MC/Amex. ELECTROMAN, Box 24474, New Orleans, LA 70184. (504) 482-3017.

CABLE — Safe Guarantee cable privacy. The one way valve for your cable TV signal. Cable signals come in, but they don't go out! \$29.95, + \$3.00 S&H. Visa/MC/Amex. ELECTROMAN, Box 24474, New Orleans, L'A 70184. (504) 482-3017.

CABLE unscrambled. Everything you want to know about cable, but are afraid to ask. \$10.00. Visa/MC/Amex. ELECTROMAN, Box 24474, New Orleans, LA 70184. (504) 482-3017.

"DESCRAMBLER schematics revealed." A powerful guide to descrambling schemes. \$10.00. Visa/MC/Amex. ELECTROMAN, Box 24474, New Orleans, LA 70184. (504) 482-3017.

UNIVERSAL descrambler. Unscramble signals using your VCR as the tuner. Works with virtually any system, this is the only one you need. Declare cable box independencel \$12.9.5 + \$5.00 S&H. Visa/MC/Amex. ELECTROMAN, Box 24474, New Orleans, LA 70184. (504) 482-3017.

"BASEBAND video explained." Discover what a Baseband Signal is and how it's constructed. Learn the advantages of doing things the "Baseband" Way. \$10.00. Visa/MC/Amex. ELECTROMAN, Box 24474, New Orleans, LA 70184. (504) 482-3017.

CABLE descramblers. Bargain headquarters, below wholesale prices. Absolutely the lowest prices! Money-back guarantee. Nobody beats us! RP ELECTRONICS, 1 (800) 304-3604.

ATTN. Cable box owners get your Bullet and ID stopper before its to late, send \$20.50 to R.R. ENTERPRISE, Box 3532, Easton, PA 18043.

T.V. notch filters, free brochure, MICROTHINC., Box 63/6025, Margate, FL 33063. (305) 752-9202.

DPV7 \$225.00, DPV5 \$195.00, 8580 \$225.00, 8600 \$275.00, and many others available. All with remotes and in full test mode. Test chips also available. DPV7 \$20.00, DPV5 \$15.00, Zenith \$20.00, all s/a Quick boards 8570-8600 \$25.00. Minimum order \$100.00. (312) 914-2763 or send check or money order to BATES, 5541 W. Quincy, Chicago, IL 60644. 3-day priority S&H included. No COD's.

CATV test chips as low as \$8.95 for testing converter boxes infull service modes. Jerrold, Tocom, Scientific Atlanta, Pioneer BASXXX — BA67XX cubes clears E2—E5. MICRO MASTERS, 1 (800) 360-7654.

CABLE test chips. Jerrold, Tocom, S.A., Zenith. Puts cable boxes into full service model \$29.95 to \$59.95.1 (800) 452-7090, (310) 902-0841.

SECRET Cable Descramblers! Build your own descrambler for less than \$12.00 in seven easy steps! Radio Shack parts list and free descrambling methods that cost nothing to try, included. Send \$10.00 to: INFORMATION FACTORY, PO Box 669, Seabrook, Texas 77586. For Visa/MC, COD's, (713) 922-3512 any time!

CABLE descrambling, New secret manual. Build your own descramblers for cable and subscription TV. Instructions, schematics for SSAVI, gated sync, sinewave, (HBO, Cinemax, Showtime, UHF, Adult) \$12.95, \$2.00 postage. CABLETRONICS, Box 30502PE, Bethesda, MD 20824.

CABLE Descramblers and test turn-on kits available for most makes and models. No catalog, no 800 number equals your lowest prices. Call others, then compare our prices! We pay cash for unwanted cable boxes. No Florida sales. (305) 425-0751.

DESCRAMBLE cable with simple circuit added to Radio Shack RF modulator and using VCR as tuner. Instructions \$10.00. TELCOM, PO Box 832P11, Brusly, LA 70719.

SCIENTIFIC Atlanta 8600 problems? We have solutions or alternatives for most hard to get systems and more. JV ELECTRONICS, (716) 342-7629 or 1 (800) 604-8777 orders only.

CABLE descramblers. Put together under \$10.00 with 7 Radio Shack components. Manual \$7.00. LIBERTY INDUSTRIES, 221 East 122 Street, Suite #3404, NYC, NY 10035-2017. Money order only.

CABLE TV equipment & accessories. Wholesalers welcome! 30 day moneyback guarantee! Free catalog! PERFORMANCE ELECTRONICS, INC., 1 (800) 815-1512.

#### MISCELLANEOUS ELECTRONICS WANTED

WANTED: Tube/transistor type European made tabletop or portable radios. Dead or alive. JOHN SARKIES, 75 Breakwater Shores Drive, Hyannis, MA 02601, USA.

#### **BUSINESS OPPORTUNITIES**

START your own technical venture! Don Lan-caster's newly updated incredible Secret Money Machine II tells how. We now have autographed copies of the Guru's underground classic for \$18.50. SYNERGETICS PRESS, Box 809-C, Thatcher, AZ 85552. (520) 428-4073. Visa/MC.

MAKE \$75,000 to \$250,000 Yearly. Repairing all kinds IBM monitors. Successful home based business, anywhere. Telephone required. Details: USA \$3.00 cash (no checks), Dealerships: Canada-all foreign countries: \$85.00 for applicationbrochure. RANDALL DISPLAY, Box 2168H, Van Nuys, CA 91404.

EASY work! Excellent pay! Assemble products at home. Call toll free 1 (800) 467-5566 ext. 5730.

GET serious! A wealth of information to make you wealthy. Money, PO Box 69059, Edmonton, Alberta T6V 1A0.

SAVE or make thousands. Detailed report shows how to use your IBM computer to program your own test chips. Anyone can do it. Most chips made for under \$5.00. Send \$19.95 to BATES, 5541 W. Quincy, Chicago, IL 60644.

SMALL Business "Government" loans available nationwide! It's easy when you know how — call NIC: 1 (800) 226-3601, BF7930.

GREAT extra income! Assemble craft products at home. Easy/fun! Program guaranteed! Call: 1 (800) 377-6000, ex7930.

IBM PC based home business. Easy to operate. Free information. Send SASLE. NETWORK MARKETING, Box 617-PE, Arcadia, SC 29320.

#### **EDUCATION**

LEARN IBM PC Assembly Language. Disk \$5.00, Book \$18.00. ZIPFAST, Box 12238, Lexington, KY 40581-2238.

BUILDING A Robot: A Straightforward Approach. 152 Pages. Fully illustrated book. \$19.95 plus \$3.00 S&H. HUMANFORM ROBOTICS, PO Box 158486, Nashville, TN 37215.

LEARN PC repair — troubleshooting, servicing. Home study. Free literature. P.C.D.I., Atlanta, Georgia. 1 (800) 362-7070 Dept. JJM341.

#### Invest a stamp



#### Save a bundle

For the price of a stamp, you can get the latest edition of the federal government's free Consumer Information Catalog, It lists more than 200 free or low-cost publications on federal benefits, jobs, health, housing, education, cars, and more, to help you save money, make money, and spend it a little more wisely. So stamp out ignorance with our latest free Catalog. Send your name and address to:

> **Consumer Information Center** Department SB Pueblo, Colorado 81009





Custom Overlays for Prototyping /

Projects.

Projects.

New, low cost process for silk-ecreen type vinyl overlays. C-TEK will provide these overlays with switch, LED, or other component provisions either above the overlay or behind it. Will make any device more professional looking without the high cost of silkscreening. Finished product supplied with easy peel adhesive backing. 8 X 10 Sheet \$36.00 with artwork provided, any size, all colors available. Uses: Equipment Faceplates; Overlays; Prototypes; Evacuation maps; Dispiays; Signage; Artwork. Contact us for semples and quotes. C-TEK P.O. Box 1413

Frisco, TX 75034 (214) 335-4964 TEK

E-Mail: 73544.2225@compuserve.com

#### CABLE TV EQUIPMENT

Ve carry a complete line of all mejor brands including test chips and all accessories OW WHOLESALE PRICES • QUANTITY DISCOUNTS O DAY MONEYBACK GUAR. • 1 YR. WARRANTY YEARS OF CUSTOMER SATISFACTION C & C ELECTRONICS CALL NOW 1-800-995-1749

#### Privacy • Communications Hobbyist

Experienced & Specialists in: countermeasures ·Scanners ·Frequency Counters ·Night Scopes ·Confidential Frequencies ·Codes ·Binoculars · Spy Scopes •Reports & Journals On Locating And Removing Electronic Evesdropping Devices • C.B.'s & Accessories •And Much More

We Guarantee Top Quality! Catalog \$5.00 (deductible with 1st order)

We Also Do "Sweeps" For Local Residents

#### Precision Electronics

78 -11 Roseda Blvd, Suite 223 Roseda CA 91335 (818) 344-5863 FAX (300) 555-7446 24 hr orderline Radiotelephone - Radiotelegraph

#### Commercial

#### Why Take Chances?

Discover how easy it is to pass the exams. Study with the most current materials available. Our Homestudy Guides, Audio, Video or PC "Q&A" pools make it so fast, easy and inexpensive. No college or experience needed. The new commercial FCC exams have been revised, covering updated Aviation, Marine, Radar, Microwave, New Rules & Regs, Digital Circuitry & more.We feature the Popular

1000's of satisfied customers Guarantee to pass or money back. Send for FREE DETAILS or call

"Complete Electronic Career Guide"

1-800-800-7588 WPT Publications 4701 N.E. 47th Street

Vancouver, WA 98661

Name Address\_

St. Zip 1-800-800-7588

#### **SURVEILLANCE**

FM TRANSMITTERS MINI (KITS)

3-VOLT FM XMTR, up to 300 ft. indoors, 1500 ft. outdoors
 PHONE XMTR, range to 500 ft., uses phone-line power
 Sound-Activated XMTR, range to 500 ft.

· 2-STAGE XMTR, 9-Volt, very powerful

All above require simple soldering at 2 to 4 places. \$29.95\*\* ea.

TELE FM WIRELESS MONITORING SYSTEM. (Kit) \$99.00°

TELE CALL FORWARDER. Transfers incoming calls. \$99.00\*

CALLER ID. Registers incoming number. \$99.001

TEL REGISTER WITH PRINTER. Records dialed number, duration, and prints record. \$139.00\*

12-HOUR LONG-PLAY RECORDER. Modified Panasonic. Records 6 hrs. on each side of 120 tape (supplied). Compatible with VOX and Tel Rec Adapter. \$119.00\*

VOX VOICE-ACTIVATED SWITCH. Makes recorder self-activating with voices or other sounds. \$28.50\*\*

TELE RECORDING ADAPTER. Records incoming and outgoing calls. \$28.50\*\*

TELEPHONE SCRAMBLERS. Over 4,000 separate codes. \$199.00\*

VOICE CHANGER. Changes man's voice to lady's and vice versa. \$49.00\*

For Shipping & Handling add \*\$5.00 and \*\*\$2.00 per item. Colo. residents add sales tax. Mail Order, VISA, M/C, COD's a.k. Inquire for dealer prices. Free catalog.

MUCH, MUCH MORE — OUR 25TH YEARI **TOLL FREE 1-800-926-2488** 

A.M.C. SALES, INC. 193 Vaquero Dr., Boulder, CO 80303 Tel: (303) 499-5405, Fax: (303) 494-4924 Mon.-Fri. 8 a.m.-5 p.m. Mtn. Time

CIRCLE 140 ON FREE INFORMATION CARD

123

## The Electronics Industry is looking for a lot of good people!

Associate CET. Is your job title "Electronics Service Technician?" Would you like to have that title? You can prove you qualify for the title with a CET Associate Certificate. It can be your career door-opener and begin your rapid advancement!

A technician or student of electronics with less than a total of four years of basic experience may take the Associate Level Exam. The exam is the basic electronics portion of the full-credit CET exam. The 75-question, multiple-choice test covers basic electronics, math, DC and AC circuits, transistors and semiconductors, instruments, measurements and troubleshooting. A successful Associate CET will receive a wall certificate valid for four years and is eligible to join ISCET as an Associate Member. ISCET is the International Society of Certified Electronics Technicians.

The ISCET Computer-Aided Associate-Level Study Guide prepares you for the Associate CET Certificate by randomly selecting sample questions with appropriate diagrams, provides multiple-choice answers, grades the test and provides a summary of your strong and weak points.

Diskette requires IBM computer or compatible with VGA color monitor, 3.5-in. drive and a hard-disk drive.

# CLAGGK INC. — CET Computer-Aided Study Guide Offer PO Box 4099, Farmingdale, New York 11735 YES, I want to step up to a career in servicing. Here is my order for the CET Computer-Aided Study Guide on a 3.5 diskette. I am enclosing \$39.95 (price includes shipping and handling changes) in U.S. funds. Bill my VISA MasterCard Expire Date J\_\_\_\_ USA Bank Check US or International Money Order Card No. Signature Name (Please Print) Address City State Zip New York residents add local sales taxes. Canadians add \$6.00 per order. No foreign orders. Do not send cash. Checks drawn on US Bank and International Money Orders in US funds

only. Credit card users may telephone or FAX orders. Telephone 516-293-3751 or FAX 516-

293-3115. Price subject to change. Allow 6 to 8 weeks for delivery.

#### Proof Positive that you are a Certified Electronics Technician



### Computer Software Program — ISCET Computer-Aided Associate-Level Study Guide

Prepare yourself for the 75-question CET Associate Examination. Model examinations provide the technician with a study program and introduction to the actual examinations. The model examinations are automatically graded in decimal numbers and bar graphs that can be outputted on your printer. The questions for each exam are selected randomly from a loaded data base—no two exams are exactly the same. When you answer a question, the correct answer is displayed and an explanation is given. From the printouts you will determine whether you need more practice and in which topic areas, or if you are ready to take the real test and continue to promote your electronics career today!

**1349 DATA I/O CHIPLABS 4800** 799 DATA I/O CHIPLABS 3200 **579 EETOOLS ALLMAX** 249 XELTEK SUPERPRO (R)

599 LOGICAL DEVICES 3000 **599 ADVANTECH PC-UPROG 269 SUNSHINE UNIVERSAL** 

449 TUP-300 HILO SYSTEMS 449 JDR MCT-EMUP

539 TUP-400 HILO 429 NEEDHAMS EMP-20

679 NEEDHAMS SA-20 139 EETOOLS 1 GANG 199 EETOOLS 4 GANG

49 SUNSHINE 1 GANG 99 SUNSHINE 4 GANG 169 SUNSHINE 8 GANG

349 SUNSHINE 16 GANG GENERAL DEVICE INSTRUMENTS (408) 241-7376 Fax 241-6375 BBS 983-1234



**Equipment Repairmen Electronics Technicians Hobbylsts & Modelers** 

AHot-Aero Miniature Heatgun

most adjustable flame lighters • Shrinks tubing in seconds; will not burn tubing nor components • Compact, shirt-pocket size for toolboxes . Safety-valve mouthpiece . Simple & easy to use Completely portable . No moving parts . Patented air-injector turbocharges the flame, producing a precise 1/2 inch dlameter, super-hot air-stream and no carbon soot mess
• Unbreakable & built to last a lifetime • Heats-up Instantly & cools-down in seconds . Made with precision & top-quality materials; Hardened stainless steel, Heat-resistant nylon, Polyurethane recoil tubing . Professional . Rugged . Limited lifetime warranty . Satisfaction guaranteed

Limited Time, introductory Price \$14.95

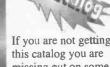
If you solder wire connections together, you will love this tool! Now using heat-shrink tubing with the *Hot-Aero* is faster, easier and more convenient than tape or big, loud electric heatguns.

Send check/money-order (\$3.00 S/H) to:

Rose Research & Development P.O. Box 12212 Santa Rosa, CA 95406

1-800-606-9044 Free Color Brochure

SVS



missing out on some of the best deals in

electronics today! We have thousands of items ranging from unique, hard-to-find parts to standard production components. Call, write, or fax today to start your free subscription to the most unique catalog in the industry, filled with super values on surplus electronic and hobbyist type items. If you have a friend who would like to receive our catalog, send us their name and address and we will gladly forward them a complementary 100 page catalog.

Why pay more? Call today.





340 Fast First Street Fax Order Line 1-800-344-6324 Dayton, Ohio 45404

Order Toll-Free 1-800-344-4465

CIRCLE 149 ON FREE INFORMATION CARD

#### NEW EASY PC

DESIGN

SCHEMATIC and PCB C.A.D

ONLY

\$195

· MGA, CGA, EGA & VGA compatible.

· Design large multi layer



· Dot matrix, laser, plotter, Gerber & N.C. drill output.

30 day Free Trial - NO RISKI

Unbeatable wholesale prices!

Affordable extended warranty

Electronics

1 Year Warranty on all products

• 6 Month Free update Free Demo

HIO UTOMATION

7840 ANGEL RIDGE ROAD ATHENS, OHIO 45701 (614) 592-1810 Visa & MasterCard Accepted

Free

Catalog

Prices starting

as low as \$99!

Save Big \$ and watch what you want!

Cable TV

Converters \* Filters \* Accessories

Credit Cards Welcome!

We'll beat anyone's price!

00-379-3976

#### \$139\* Laser LightShow

Draw with a laser beam! Animation. text, music & more! Includes galvos, servo amp, oscillators, software listing, analog & digital computer interfaces. Call for details



#### Computerized Motors \$39\*

Includes: 2 Stepper motors, computer interface, 32 page training manual. & software listing. Expandable system! Up to 12 motors, up to 3 amps per phase. Call for details

Add \$6 for shipping. Computer with parallel printer port, Assembly, Power supply, & Laser are required

Call or fax for FREE FLYER

Light & Motion in kit form 1273 Industrial Pky. West Bldg. 460 PO Box 55125 Hayward CA 94545-0125

Voice Fax

510-582-6602 510-582-6603

#### The Pocket Programmer



\$129.95 The portable programmer that uses the printer port of your PC instead of a internal card.

Easy to use software that programs E(E)prom, Flash & Dallas Ram. 27(C)/ 28(C)(F)/29(C)(F)/25 series from 16K to 8 Megabit with a 32 pin socket. Adapters available for MCU's 874X, 875X, Pic, 40-Pin X 16 & Serial Eprom's, PLCC, 5-Gang and Eprom Emulator to 32K X 8.

Same Name, Address & Phone # for 13 Years.... Isn't it Amazing?

Intronics, Inc.

Box 13723 / 612 Newton St. Edwardsville, KS 66113 Add \$4.75 COD Tel. (913) 422-2094 Add \$4.00 Shipping

Fax (913) 441-1623 Visa / Master Charge

NOW **AVAILABLE** 

USA ONLY

SHARPER PICTURE . CLEARER SOUND GREATER CHOICE

Introducing the RCA brand DSS™ (Digital Satellite System) the ulti-mate digital entertainment expe-rience. The advanced digital rience the advanced digital compression technology delivers broadcast pictures with laser disc precision accuracy and CD-quality sound clarity. All from a small 18" dish that can be easily installed on your home or property. RCA Brand DSS™. The future of television today...and beyond!

\$699.00 +S&H FREE USSB HEO CINEMAX SHOWTIME MOVIECHANNEL

TRI ★STAR SATELLITE 1-800-929-2485

#### Surveillance Devices!

MS • 25 Micro Speck Telephone Transmitter Kit

DE

THR-12

Tiny - 1/3 the size of a dimel Professional quality Crystal clear reception on any RM radio up to 1/4 mile. "SnapKit" technology for easy assembly!

Also available: Tiny room transmitter with the highest power available, and with the most sensitivity of any unit offered - MD250 \$44.95

Guaranteed to be smaller than any \$29.95 other transmitters offered anywherel

Teleptione Transmitter Kit hidden in dual modular adaptor Transmits both sides of conversation to any FM radio up to 1/4 mile. "Snapkit" technology. Uses phone line for power and antennal Goes completely unnoticed. MA-100 \$25.95

High quality cassette deck plugs directly into telephone jack! Records up to

12 hours of conversations on a single cassette Recording starts and stops automatically when one is used! Visa/MC (214) 255-7490

12 Hour \$99.95 free shipping!
Recorder Seymor-Radix Inc. Box Seymor-Radix Inc. Box 166055-E Irving, TX 75016

November 1995, Popular Electronics

## November 1995, Popular Electronics

126

#### **ADVERTISING INDEX**

POPULAR ELECTRONICS magazine does not assume any responsibility for errors that may appear in the index below.

Free Information No. Page		Fre	e Information No. Page
25	Ace Communications115	_	Information Unlimited83
163	Advantage Instruments 97	169	
26	Alfa Electronics 102	_	Intronics
28	All Electronics 107	_	KDE ELectronics
_	Allen Engineering117	_	M&G Electronics
_	Allison Technology 110	165	
_	Allstar Electronics 119, 121	_	MD Electronics
140	AMC Sales123	_	Mega Electronics
_	Andromeda Research118	149	
_	Antique Radio Classified 31	_	Mental Automation
_	Basic Electrical Supply 114	42	MicroCode Engineering5
_	Black Feather	_	Modern Electronics
_	C&C Electronics 123	174	Mouser Electronics31
_	C&C Specialties 31	16	Nat'l Electronic Wholesalers 33
132	C&S Sales	_	NRI Schools63
_	Circuit Specialties99	_	Ohio Automation
_	CLAGGK, Inc 31, 72, 75, 124	43	Optoelectronics
_	Cleveland Inst. of Electronics 37, 73	_	Orion Electronics
_	Command Productions 111	148	Parts Express
_	Comtrad Industries CV3, 13, 17	_	PC Boards115
_	Consumertronics	164	Phillips Tech
175	Cook's Institute of Elec. Eng 87	47	Prairie Digital Inc
_	Copyright Clearance Center81	_	Precision Awareness Pub 123
_	CTek123	46	Print113
162	Davis Instruments	130	<b>Print</b> 120
_	Design Computation111	_	Progressive Concepts
_	E-Trace Instruments120	_	Rose Research' & Development 125
_	ECP Electronics 120	_	The School of VCR Repair 31
_	<b>EDE Spy Outlet</b>	_	Self-Reliance Co. Inc 110
_	Electronic Equipment Bank 101	_	Seymor Radix 125
137	Electronic Rainbow 108	_	Sheffield Electronics119
_	Electronics Tech. Today 72, 81, 85	_	<b>Show Time</b>
_	Electronics Tech. Today 90, 118, 124	<del>.</del>	Silicon Valley Surplus 125
172	Foley-Belsaw Institute 31	1	Skyline121
_	Forest Electronics	_	Skyvision (Small) 121
_	Fotronic Corporation106	_	Software Science119
_	General Device Instruments 125	_	<b>Tab Books</b>
_	Get-Tech Inc	_	Tri Star Satellite Systems 125
_	Grantham College of Engineering . 3	136	UCANDO Videos 117
-	Great Southern Security 100	_	US Cyberlab
-	Greenleaf Electronics Inc 111	_	Vision Electronics116
_	Halcyon' Group 112	_ ,	Weeder Technologies 121
173	Heath Company	-	Weka Publishing109
_	Home Automation Systems98	_	WPT Publications123
_	I.E.C122	134	Xandi Electronics110

#### **ADVERTISING SALES OFFICE**

Gernsback Publications, Inc. 500 Bi-County Blvd. Farmingdale, NY 11735-3931 1-(516) 293-3000

Larry Steckler, EHF/CET President

Christina Estrada Assistant to the President

For Advertising ONLY 1-516-293-3000 Fax 1-516-293-3115

Larry Steckler publisher

**Arline Fishman** advertising director

**Denise Mullen** advertising assistant

**Adria Coren** credit manager

Subscription/ **Customer Service/ Order Entry** 1-800-827-0383 7:30 AM - 8:30 PM EST

#### **ADVERTISING SALES OFFICES**

#### **EAST/SOUTHEAST**


Stanley Levitan Eastern Salés 1 Overlook Ave. Great Neck, NY 11021-3750 1-516-487-9357, 1-516-293-3000 Fax 1-516-487-8402

MIDWEST/Texas/Arkansas/ Oklahoma, Colorado, Arizona

Ralph Bergen Midwest Sales One Northfield Plaza, Suite 300 Northfield, IL 60093-1214 1-708-446-1444 Fax 1-708-559-0562

#### **PACIFIC COAST/Mountain States**

Anita Bartman Hutch Looney & Assoc., Inc. 6310 San Vicente Blvd. Suite 360 Los Angeles, CA 90048-5426 1-213-931-3444 Fax 1-213-931-7309



It's 7 p.m. in your Chicago hotel room and you're catching up on the news from Radio Moscow

Whether you're home or travelling the globe, get up-to-the-

minute news, weather, sports or music from all over the world.

by Matthew Ziehl

eeping in touch with the news isn't easy. You can read the paper, but to get the latest news you have to wait until the next morning for the latest edition. TV news broadcasts are only truly up-to-date if they are live, otherwise the same information soon becomes "old news." The last way you'd keep

yourself informed is the radio. The only way you can hear the news is between music or on a good AM station-if you can find one and tune it in.

#### Radio revolution.

Now the new Grundig Yacht Boy 400 AM/FM/ shortwave radio will change the way you think about radio. The Grundig world travel radio keeps the most current news and financial information coming in from all over the world. It broadcasts directly to you whether you're in Paris, Texas or Paris, France

The Yacht Boy 400 is portable and small enough to fit into a jacket pocket or a purse and weighs only two pounds. You can take it with you absolutely anywhere. It operates on three AA batteries, but also has a port for an external power source.

Broadcasts from around the

world. The Yacht Boy 400 is truly a technological innovation. To receive broadcasts from around the world, the Yacht Boy 400 covers all shortwave bands (1.6-30 MHz) without gaps. To listen to your local radio station, simply switch to AM or FM tuning. Tune in sig-

> nals using the dial or the built-in keypad. Plus its 40 randomly programmable presets allow for quick access to favorite stations.

> Clock radio. The Yacht Boy 400 radio can be programmed to automatically turn on or sound an alarm by using the auto on feature. If you want to catch an early program or just wake up for work, simply set the alarm. Other features include sleep and snooze and dual alarm modes: radio and beeper. With the multi-function Liquid Crystal Display (LCD) you can easily check the time in the dark.

> Use it all day long. Imagine your typical day. It's 5 a.m. and you are awakened by the radio on your Yacht Boy. While you're getting ready in the bathroom you tune in to BBC London and listen

#### **HOW DOES SHORTWAVE RADIO WORK?**

nortwave signals depend on factors such as the sun, the ionosphere and even the earth itself to broadcast around the world. The ionosphere is a cloudlike layer surrounding the earth consisting of ions and electrons. The process by which these radio waves travel is called radio wave deflection and ionospheric propagation. In simple terms, radio waves travel the earth by bouncing around. Once

transmitted earth. the radio waves travel up, bounce off the ionosphere back down to earth and up again. This process repeats several times. Because this takes place at low angles, radio waves travel great distances with every bounce taken.

Many of the major countries use shortwave radio to transmit broadcasts for worldwide listening. There are international broadcasts that are specifically intended

ionosphere to be heard by North shortwave signals American audiences. to all the latest events before work. After your morning meetings you pick up some amateur radio. In the afternoon you have some time to catch a few minutes

Italy. On the way home you flip on the news again, but this time it's Radio Beijing. After dinner you tune in to an exotic music special coming directly to you from West Africa. Finally, before bed you set the Yacht Boy alarm.

of the soccer game between Spain and

Risk-free home trial. The Grundig Yacht Boy 400 World Radio & is backed by Comtrad's exclusive risk-free home trial. Try it. If you're not completely satisfied, return it within 30 days for a full "No Questions Asked" refund. The Yacht Boy 400 is

TV Handbook calls Yacht Boy 400 "the best value portable radio on the world mark#. 4

also backed by a one-year manufacturer's warranty. Most orders processed within 72 hours.

Special limited-time offer. If you order the Grundig Yacht Boy now you will receive it at the factory-direct price of only \$199. In addition, you'll receive FREE: a carrying case, telescoping antenna and advanced external compact reel antenna, three AA batteries and the Grundig Shortwave Listening Guide. Call today to take advantage of this limited-time offer.

Grundig Yacht Boy 400 . . . . . . . \$199 \$12 S&H Please mention promotional code 763-PL-6635.

For fastest service call toll-free 24 hours a day

800-992-2966









To order by mail, send check or money order for the total amount including S&H (VA residents add 4.5% sales tax.) Or charge it to your credit card by enclosing your account number and expiration date.

#### COMTRAD **INDUSTRIES**

2820 Waterford Lake Drive, Suite 106 Midlothian, Virginia 23113

#### TOP FIVE REASONS TO REPLACE YOUR **RADIO WITH THE YACHT BOY 400**

Legendary Sound Quality. Gruncig is farrous throughout the word for its sound quality. The Yacht Boy 400 has a Euilt-in telascoping antenna and an external reel autenna.

40 Programmable Presets. Forty programmable memory presets allow for quick Eccess to favorite stations. Plus PLL-syrthesized tuning de ivers solid frequency stability.

Ultra-wide Range. Continuous shortwave from 1.6 to 30 MHz (with no tuning gaps) covers all existing shortwave bands plus FM-stereo, AM and longwave. Shorter amateur, aeronautical and maritime two-wave communications can be heard.

Programmable Sleep Timer. LCD simultaneous y shows time, frequency band, automatic turn-on and sleep timer. Sleep

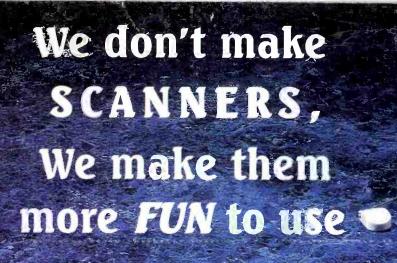
timer is programmable in 15-60-minute increments. It features dual a arm and dual clocks which show time n 24 hour format



5 News. Listen to news broadcasts, inclucing the BEC, live

World

from around the word without commercial interruption



Featuring The OptoScanling,

Tone Decoding and Increased Scanning Speed for the Pro-2035

Introducing the OptoScan535, the next generation in computer controlled interface boards for the Radio Shack series o scanners. A Pro-2035 with a Op oScan535 is not only faster than an unmedified Pro-2035, it is faster than any other scanner using computer control And that's just scratching the surface.

The OptoScan535 comes with two builtin CI-V interface convertor jacks, eliminating the need for an external convertor box . The OptoScan535 modification provides decoding on screen of CTCSS DCS, and DTMF (Touch Tone®).

In addition to the speed and perfor mance computer control offers, the OptoScan535 can also be used with the revolutionary Scout™. The Scout Reaction Tune™ leature allows the Scout to simultaneously tune the Pro-2035 through the CI-V port the OptoScan535 modification provides

- Computer control of the Pro-2035
- Decodes CTCSS, DCS and DTMF tones
   Two built-in CI-V data ports
- Use with the Scout<sup>™</sup> for Reaction Tune
- Supported by Probe, Scanstar, Scancat, ScannerWear for Windows, Radio Manager for Windows and WAVE for Mac
- Import files from PerCon FCC database
- Records frequencies into memory locations while unattended
- AM, FM-Narrowband and FM Wideband modes are supported
- Includes Hardware, Computer serial cable, and Demonstration software

We don't make scanners, we make them more fun to use

not included

CC50 Deluxe Vinyl Opto Case. Holds Laptop, OS535

Accessories. \$39



5821 NE 14th Avenue Fort Lauderdale, Florida 33334

Ask about our ScanBlaster Systems; Including the Scout™, OptoScan456 or 535 and an array of accessories at great savings.

Contact Factory for shipping prices. Visa, Master Card, & C.O.D. (cash or money order only) All prices and specifications are subject to change without notice or obligation.

Tel; (305) 771-2050 Fax: (305) 771-2052

® Order Line: (800) 327-5912

Made in the U.S.A

CIRCLE 43 ON FREE INFORMATION CARD